

SAINT THOMAS SPORTS PARK

460 Great Circle Rd. Nashville, TN 37228 615-565-4000 (same for training camp)



TRAINING CAMP

· Saint Thomas Sports Park

NISSAN STADIUM/TICKET OPERATIONS

One Titans Way
Nashville, TN 37213
615-565-4200 (Ticket Dept.)
615-565-4300 (Nissan Stadium Administration)
(69,143 capacity)

TITANS COMMUNICATIONS

615-565-4100

Robbie Bohren Senior Director of Communications

Jim Wyatt Senior Writer/Editor

Dwight Spradlin Director of Media Relations
Jared Puffer Media Relations Manager

Kate Guerra Team Publicist

Kim Smith Media Relations Coordinator

Lucas Medeiros Seasonal Media Relations Assistant

TITANS' OFFICIAL WEBSITE

www.TennesseeTitans.com

MOBILE APP

apps.yinzcam.com/nfl/ten

SOCIAL MEDIA

Facebook: @titans Instagram: @titans TikTok: @titans Twitter: @titans YouTube: /titans

ONLINE MEDIA GUIDE

www.TennesseeTitans.com/mediaguide

TITANS COLORS

Titans Blue (Pantone 279), Titans Navy (289), Titans Red (186), Titans Silver (877 metallic), White, DK Steel Grey (425), Wolf Grey (429)

DIVISION/CONFERENCE/LEAGUE TITLES

- Two AFL Championships (1960, 1961)
- One AFC Championship (1999)
- Four AFL Eastern Division Championships (1960, 1961, 1962, 1967)
- Three AFC South Division Championships (2002, 2008, 2020)
- Three AFC Central Division Championships (1991, 1993, 2000)
- Four AFL Championship Game Appearances (1960, 1961, 1962, 1967)
- Five AFC Championship Game Appearances (1978, 1979, 1999, 2002, 2019)
- One Super Bowl Appearance (XXXIV)
- 24 Playoff Appearances (1960, 1961, 1962, 1967, 1969, 1978, 1979, 1980, 1987, 1988, 1989, 1990, 1991, 1992, 1993, 1999, 2000, 2002, 2003, 2007, 2008, 2017, 2019, 2020)

TITANS/OILERS ALL-TIME RECORD

Regular Season:	451-475-6
Home:	258-206-2
Road:	193-269-4
As Titans:	184-168-0
As Oilers:	267-307-6
Postseason:	17-22
Home:	6-6
Road:	11-15
Super Bowl (XXXIV):	0-1

2021 TITANS SCHEDULE

PRESEASON

Day	Date	Opponent	Kickoff	TV
Fri.	Aug. 13	at Atlanta	6 p.m.	WKRN
Sat.	Aug. 21	at Tampa Bay	6:30 p.m.	WKRN
Sat.	Aug. 28	CHICAGO	6 p.m.	WKRN/NFLN

REGULAR SEASON

Day	Date	Opponent	Kickoff	TV	
Sun.	Sept. 12	ARIZONA	Noon	CBS	
Sun.	Sept. 19	at Seattle	3:25 p.m.	CBS	
Sun.	Sept. 26	INDIANAPOLIS	Noon	CBS	
Sun.	Oct. 3	at New York Jets	Noon	CBS	
Sun.	Oct. 10	at Jacksonville	Noon*	CBS	
Mon.	Oct. 18	BUFFALO	7:15 p.m.	ESPN	
Sun.	Oct. 24	KANSAS CITY	Noon*	CBS	
Sun.	Oct. 31	at Indianapolis	Noon*	CBS	
Sun.	Nov. 7	at Los Angeles Rams	7:20 p.m.*	NBC	
Sun.	Nov. 14	NEW ORLEANS	Noon*	CBS	-
Sun.	Nov. 21	HOUSTON	Noon*	CBS	
Sun.	Nov. 28	at New England	Noon*	CBS	
Sun.	Dec. 5	Bye			
Sun.	Dec. 12	JACKSONVILLE	Noon*	CBS	
Sun.	Dec. 19	at Pittsburgh	Noon*	CBS	
Thu.	Dec. 23	SAN FRANCISCO	7:20 p.m.	NFLN	
Sun.	Jan. 2	MIAMI	Noon*	CBS	
Sun.	Jan. 9	at Houston	Noon*	CBS	

All kickoff times Central

* Time, TV subject to change

FRANCHISE TIMELINE

1960-1996 Houston Oilers

1997 Team Relocates from Houston to Nashville
 1997 Tennessee Oilers (Liberty Bowl, Memphis)
 1998 Tennessee Oilers (Vanderbilt Stadium, Nashville)
 1999-Present Tennessee Titans (Nissan Stadium, Nashville)

FRANCHISE CAREER RECORD HOLDERS

Rushing Yards	Eddie George (1996–2003)	10,009
Passing Yards	Warren Moon (1984-1993)	33,685
Receiving Yards	Ernest Givins (1986–1994)	7,935
Receptions	Ernest Givins (1986–1994)	542
Interceptions	Jim Norton (1960-1968)	45
Sacks	Elvin Bethea (1968–1983)	105
Field Goals	Al Del Greco (1991–2000)	246
Points	Al Del Greco (1991-2000)	1,060
Touchdowns	Eddie George (1996–2003)	74
Wins (Coach)	Jeff Fisher (1994–2010)	147
Wins (QB)	Steve McNair (1995–2005)	81

FRANCHISE SEASON RECORD HOLDERS

	DOIN NEGOTIO HOLDENG	
Rushing Yards	Derrick Henry (2020)	2,027
Passing Yards	Warren Moon (1991)	4,690
Receiving Yards	Charlie Hennigan (1961)	1,746
Receptions	Charlie Hennigan (1964)	101
Interceptions	Fred Glick (1963)	12
	Mike Reinfeldt (1979)	12
Sacks	Elvin Bethea (1973)	17
Field Goals	Al Del Greco (1998)	36
Points	Ryan Succop (2017)	136
	Al Del Greco (1998)	136
Touchdowns	Earl Campbell (1979)	19

MEDIA GUIDE TABLE OF CONTENTS

TEAM INFORMATION (2-5)	Derrick Henry	RECORDS (299-338)
Fingertip Information 2	Brian Hill	All-Pro and Pro Bowl Leaders 300
Table of Contents	Cody Hollister	League Season Leaders 300
Staff Directory4-5	Amani Hooker	Leaders by Category 301-305
J. 100.00.	Tommy Hudson	Year-by-Year Leaders
TITANO EVECUTIVEO (0.40)	Chris Jackson	Individual Records
TITANS EXECUTIVES (6-12)	Jackrabbit Jenkins	
Amy Adams Strunk7-8	Jan Johnson	Team Records
Burke Nihill		Two-Point Conversions
Jon Robinson	Marcus Johnson	Shutouts
Gil Beverly	Ben Jones	Game-Winning Field Goals 329
	Chris Jones	All-Time Return Touchdowns 330-331
Adolpho Birch III	Julio Jones	Top Performances
Ryan Cowden	Brandon Kemp	100-Yard Rushing Games 331-333
Vin Marino	Brett Kern	
		300-Yard Passing Games
COACHING STAFF (13-34)	Mason Kinsey	100-Yard Receiving Games 334-336
	DeShone Kizer	Career 100- and 300-Yard Games 336-337
Mike Vrabel	Kendall Lamm	Top Performances by Teammates 337-338
Shane Bowen	Harold Landry III162-165	Largest Win/Loss Margins 338
Todd Downing	Taylor Lewan	
Craig Aukerman 18	Kalija Lipscomb	LUCTORY (000 E45)
Brian Bell	David Long Jr	HISTORY (339-515)
Scott Booker19	Greg Mabin	Year-by-Year Stats, 1960-2020 340-400
Kylan Butler 20		Preseason
	Justin March	All-Time Summary 401
Keith Carter	Tucker McCann177	Year-by-Year Results 401-403
Ryan Crow	Racey McMath	Titans vs. the NFL
Tony Dews	Jeremy McNichols 179-181	
Matt Edwards	Quenton Meeks	Summary
Erik Frazier	Elijah Molden	Team-by-Team Results
Mondray Gee	Daniel Munyer	Titans and the NFL Draft 411-425
Jim Haslett	•	All-Time First-Rounders 411-412
	Larrell Murchison	All-Time Selections 412-424
Jason Houghtaling	Elijah Nkansah	Picks by University 425
Zak Kuhr	Kevin Peterson	Trade History, 1997-2021
Anthony Midget 26-27	Jared Pinkney	-
Rob Moore	David Quessenberry194-195	Free Agency History
Pat O'Hara	Dillon Radunz	All-Time Coaches Roster 435
Frank Piraino 29	Wyatt Ray198-199	Head Coaches Summary 436
Jim Schwartz	Josh Reynolds	All-Time Player Roster 437-446
Luke Steckel	-	All-Time Jersey Numbers 446-454
	Monty Rice	Practice Squad Players 454-456
John Streicher	Derick Roberson	NFL Europa Players
Mike Sullivan	Chester Rogers	Starting Quarterback Summary 457
Kenechi Udeze	Rodger Saffold III	
Terrell Williams	Ty Sambrailo	Year-by-Year Starting Quarterbacks 458-463
	Jeffery Simmons	Honors
VETEDANC 9 DDAET DICKS (25 220)	Maurice Smith	All-Pro Selections 464-467
VETERANS & DRAFT PICKS (35-238)	Geoff Swaim	Pro Bowl Selections 468-469
Rosters		Miscellaneous Honors 469-472
Alphabetical	Ryan Tannehill	Titans/Oilers Hall of Fame 472
Numerical	Teair Tart231-232	Pro Football Hall of Famers 473-483
Pronunciation Guide 39	Rashad Weaver	Retired Jersey Numbers
Positional	Nick Westbrook-Ikhine 235-236	
How They Were Built 42	Logan Woodside	Oilers Logo History
Paul Adams		Stadium History 486
	DOOMIE EDEE ACENTS (220 242)	Historical Highlights 487-504
Ola Adeniyi	ROOKIE FREE AGENTS (239-243)	Win/Loss Records 505-507
Denico Autry	Cole Banwart 240	Home/Away Records 505
Cameron Batson 50-52	Tory Carter	Month-by-Month Records 506
B.J. Bello	Adam Coon	Situational Win-Loss Records 507
Khari Blasingame 55-56	Miller Forristall	Primetime Results 507-508
Breon Borders	Blake Haubeil	Overtime History
Brady Breeze	Chandon Herring	Hottest/Coldest Games 511
Aaron Brewer 61	Naquan Jones	
A.J. Brown		All-Time Offensive Yards/Rankings 512
Fred Brown	Briley Moore	All-Time Defensive Yards/Rankings 513
	Mekhi Sargent	Attendance
Jayon Brown	James Smith	
Kevin Byard		PLAYOFF HISTORY (516-551)
Trevon Coley	2020 REVIEW (244-298)	Franchise Playoff Game History517
Morgan Cox		,
Dane Cruikshank 81-83	2020-21 Transactions	All-Time Playoff Leaders 518
Nate Davis	Participation Chart	Individual Records 519-523
Christian DiLauro	Regular Season Stats	Team Records
Bud Dupree	Regular Season Defensive Stats 251	Big Days/Playoffs
	Postseason Stats 252	Game Summaries
Darrynton Evans	Postseason Defensive Stats 253	2.1 2.1 2.1 2.1 2.1 2.1 2.1 2.1 2.1 2.1
Rashaan Evans	Game-by-Game Team Stats254-255	
Caleb Farley	Postseason Game-by-Game Team Stats . 256	
Matthias Farley98-99		
	Game-by-Game Starters 257	
Anthony Firkser	Game-by-Game Starters	
Anthony Firkser	Game-by-Game Individual Stats 258-277	
	Game-by-Game Individual Stats	
Dez Fitzpatrick 103-104 Kristian Fulton 105-106	Game-by-Game Individual Stats 258-277	
Dez Fitzpatrick	Game-by-Game Individual Stats	

TITANS STAFF DIRECTORY

OWNERSHIP

Amy Adams Strunk Chairman, Board of Directors

Kenneth S. Adams, IV . . Board of Directors

Barclay Adams Susan Lewis

GENERAL MANAGER

Jon Robinson Executive Vice President/General Manager

HEAD COACH

Mike Vrabel Head Coach

EXECUTIVE LEADERSHIP

Burke Nihill President and CEO

Gil Beverly Senior Vice President/Chief Marketing &

Revenue Officer

Adolpho Birch III Senior Vice President/Business Affairs and Chief

Legal Officer

Shannon Myers Vice President, Finance & Controller Adam Nuse Vice President, Business Operations

Daniel Werly General Counsel

COACHING

Craig Aukerman Special Teams

Brian Bell Strength & Conditioning Assistant

Scott Booker Safeties

Shane Bowen Defensive Coordinator
Kylan Butler Offensive Assistant
Keith Carter Offensive Line
Ryan Crow Outside Linebackers
Tony Dews Running Backs
Todd Downing Offensive Coordinator
Matt Edwards Assistant Special Teams
Erik Frazier Offensive Skill Assistant

Mondray Gee Strength & Conditioning Assistant

Jim Haslett Inside Linebackers
Jason Houghtaling ... Offensive Line Assistant
Zak Kuhr Inside Linebackers Assistant

Anthony Midget Secondary
Rob Moore Wide Receivers
Pat O'Hara Quarterbacks

Frank Piraino Strength and Conditioning Jim Schwartz Senior Defensive Assistant

Luke Steckel Tight Ends

John Streicher Coordinator of Football Development

Mike Sullivan Assistant Offensive Line Kenechi Udeze Defensive Line Assistant

Terrell Williams Defensive Line

FOOTBALL ADMINISTRATION

Jon Robinson Executive Vice President/General Manager
Vin Marino Vice President of Football Administration
Max Curtis Executive Assistant to EVP & General Manager/
Football Administration Coordinator

PLAYER PERSONNEL

Ryan Cowden Vice President of Player Personnel
Monti Ossenfort Director of Player Personnel
Brian Gardner Director of Pro Scouting
Jon Salge Director of College Scouting
Kevin Turks Assistant Director of Pro Scouting

 Jay Thomas
 Personnel Analyst

 Mike Boni
 National Scout

 Dale Thompson
 National Scout

 Blaise Taylor
 Pro Scout

 Brandon Taylor
 Pro Scout

 Casey Callahan
 College Scout

 Patrick Callaway
 College Scout

 T.J. Earley
 College Scout

 Matt Miller
 College Scout

 Tom Roth
 College Scout

Wes Slay College Scout

Rob Riederer Pro Scouting Coordinator Patrick Woo Scouting Coordinator Mical Johnson Scouting Assistant

PLAYER ENGAGEMENT

Chic Ejiasi Director of Player Engagement

James Mitchell Team Chaplain

EQUIPMENT

Joey Barranco Head Equipment Manager
Paul Noska ... Equipment Manager
Matt Thompson ... Equipment Assistant
John Bartlett ... Equipment Assistant
Jerome Kline ... Equipment Assistant

VIDEO

Anthony Pastrana Director of Football Technology

Craig Patterson Assistant Video Director

Ben Lawson Video Assistant

TEAM OPERATIONS

Brent Akers Director of Team Operations

Chris Matusek Team Operations and Football Facility Manager

Luke Morrow Team Operations Assistant

MEDICAL STAFF

Todd Toriscelli Director of Sports Medicine
Matt Gregg Associate Head Athletic Trainer

Adrian Dixon Assistant Athletic Trainer / Rehabilitation Coordinator

Dr. Thomas Byrd Team Physician Dr. Daniel Lamar . . . Team Physician Dr. Damon Petty . . . Team Physician Dr. Craig Rutland . . Team Physician Dr. John Williams . . Team Physician Dr. John Zvijac . . . Team Physician

BROADCASTING

Mike Keith Vice President of Broadcasting

Amie Wells Broadcasting Manager

COMMUNICATIONS

Robbie Bohren Senior Director of Communications

Jim Wyatt Senior Writer/Editor
Dwight Spradlin Director of Media Relations
Jared Puffer Media Relations Manager

Kate Guerra Team Publicist

Kim Smith Media Relations Coordinator Lucas Medeiros Seasonal Media Relations Assistant

COMMUNITY IMPACT

Ralph Ockenfels Vice President of Business Development Tina Tuggle Vice President of Community Impact

Josh Corey Football Outreach Manager

Jackie Pfeiffer Gameday Entertainment & Community Impact Manager

Susanna Adams Community Impact Coordinator Natalie Johnson Community Impact Assistant

Justin Sullivan Mascot Coordinator

T-Rac Mascot

CORPORATE PARTNERSHIPS

Gary Treangen. Vice President, Head of Corporate Partnerships

& Activation

Brad McClanahan Senior Director of Corporate Partnerships

Tate Kelly..... Director of Corporate Partnerships

Lynne McCracken Client Services Manager

McKenzie Benoit Client Services & Activation Manager Patrick Scully Corporate Partnerships Manager

4

TITANS STAFF DIRECTORY Amanda Lockwood Corporate Partnerships Activation Coordinator **SECURITY** Kaity Diskerud Partnerships Services Associate John Albertson. Director of Security Shin Nagahama..... Partnerships Sales Associate Jeb Johnston Security Coordinator CREATIVE, CONTENT & EVENT PRODUCTION STADIUM EVENTS AND EXPERIENCE Surf Melendez Vice President/Executive Creative Director Ashlee Stokely...... Senior Director of Stadium Events & Experience David Schindler Senior Director/Executive Producer of Event Rachel Guymon..... Stadium Event Sales Manager Presentation & Production Ginny Needham. Stadium Events Manager Nik Conklin Director of Video Content Skylan Morris..... Stadium Event Services Coordinator Brian Myers Director of Production and Broadcast Technology Haley Schaafsma Stadium Event Services Coordinator Steve Wisinski...... Content Producer, Live Events & Broadcast Keith Bremer Stadium Experience Coordinator Ashley Farrell. Broadcast & Digital Producer Austin Kindred Stadium Experience Coordinator Bill Flanagan Video Content Producer Todd Gray Video Content Producer **STADIUM OPERATIONS** Matt Unger..... Digital Media Content Associate Producer Bob Flynn Vice President of Facilities and Game Day Operations Donald Page Team Photographer David Haywood Guest Safety Director Lauren Lott Graphic Designer Derek Amelunke Audio/Visual Manager Julia Perkins Project Manager Floyd Hyde Stadium Safety Manager Jeff Rhinehart Facilities Manager **FINANCE** George Sargent..... Engineering Manager Shannon Myers Vice President, Finance & Controller John Williams Stadium Operations Manager Cam Cooper Director of Financial Planning & Analysis Scot Baldwin Electrician Shereme Siewnarine . . . Senior Director, Finance Anthony King..... Audio/Visual Technician Ryan Thramer Assistant Director, Finance Tim Young Diagnostics Technician Shannon McPeters Payroll/Accounting Services David Maynor Maintenance Technician Nick Hahn Accounting Manager Jose Reyes Maintenance Technician Justin Holt Accounting Manager Jerry Woodall. Maintenance Technician Wade McManus. Accounting Manager James Bohling..... Operations Technician Ben Rutter Accounting Specialist Clifford Thomas Operations Technician Marterrio Johnson Stadium Operations Assistant **GENERAL** James Peterson. Stadium Operations Assistant Carter Speers Administrative Project Manager Amanda Birk Business Office Manager **TICKETS** Jeni Zahn..... Stadium Office Manager Brooke Ellenberger Vice President of Ticketing Andy Bradshaw Senior Director of Premium Sales & Hospitality **GROUNDS** Stephanie Atkins Director of Ticket Services Terry Porch Sports Field Manager Jim Rice..... Director of Ticket Sales Michael Henry Sports Field Coordinator Chris Sprunger Director of Ticket Operations Dudley Johnson. Sports Field Assistant Katie Grubbs Premium Services Manager Zachary McPherson . . . Sports Field Assistant Ali MirRasekhian Premium Sales Manager Drew Silver Premium Sales Manager Chris Olson Sports Field Assistant Joey Thomas..... Sports Field Assistant Matt Youtsey Ticket Operations Manager Cooper Fazio..... Ticket Operations Manager - Events **HUMAN RESOURCES** Matt Mango Group Sales Manager Allie Lessmiller. Director of Human Resources Joey Meredith Inside Sales Manager Hailey Langowski. Human Resources Generalist Lauren Dilger..... Ticket Operations Coordinator - Finance Taylor Dawson..... Ticket Office Specialist INFORMATION TECHNOLOGY Bryanna Graham Account Executive - Group Sales Russ Hudson..... Vice President of Information Technology Cole Horan Account Executive – Group Sales Canton Cooper Director of Information Technology Natalie Page Account Executive - Group Sales Scott Campbell Network Manager Ben Stefaniak Account Executive - Group Sales Tramaine Parks Senior Account Executive - Ticket Sales Paul Fenner..... Information Systems Manager Colton Belmondo..... Information Technology Assistant Justin Ventline Senior Account Executive – Ticket Sales Willie Nelson Information Systems Assistant Carli Anderson..... Account Executive – Ticket Sales Adam Bondi..... Lead Developer of Football Technology Kevin Coleman Account Executive – Ticket Sales Jordan Johnson..... Account Executive – Ticket Sales Seth Suckow Account Executive - Ticket Sales Daniel Werly General Counsel Brandon Yunker..... Account Executive - Ticket Sales Jorene Martin. Legal Project Manager Jacob Carli. Account Executive - Season Ticket Memberships Timara Gore Account Executive - Season Ticket Memberships **MARKETING** Ryan Logan Account Executive - Season Ticket Memberships Jennifer Hinkle..... Senior Director, Marketing & Digital Strategy Daniella Bernasconi. . . . Account Executive - Club Memberships Nate Bain..... Director of Social Media & Influencer Marketing Strategy Erica Schuelke. Account Executive - Club Memberships Alex Knodel Director, Marketing & Business Intelligence Easton Cornelius Inside Sales Executive Jeff Harding Assistant Director, Digital Platforms Sara Gonzalez. Inside Sales Executive AJ Lacefield..... Manager, Email Marketing Nick Gorski Inside Sales Executive

5

Mike Scharfenberg Inside Sales Executive

Cameron Vinson Inside Sales Executive

Tommy Francis Manager, CRM

Casey Dant Data Analyst

Sara DeVene..... Coordinator, CRM

Jourdan Gottlieb Coordinator, Social Media Claire Stefanelli Coordinator, Digital Platforms



EXECUTIVES

AMY ADAMS STRUNK

CONTROLLING OWNER AND CHAIRMAN, BOARD OF DIRECTORS

Amy Adams Strunk assumed the role of controlling owner of the team in March 2015. She also serves as the co-chairman of the franchise's Board of Directors.

In her time as controlling owner Strunk has transformed the franchise through her vision, commitment and decisions that have set the team on an ascending trajectory. She hired Jon Robinson as General Manager and Mike Vrabel as Head Coach, while installing Steve Underwood first and then Burke Nihill to the position of President/CEO. Additionally, she has annually committed significant resources to upgrade Nissan Stadium and the team's practice facility, Saint Thomas Sports Park. Strunk also continues to grow the administrative staff for the franchise with significant additions across all departments.

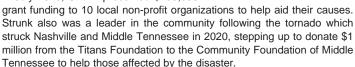
All those changes translated to success on the field as the Titans went from a three-win team in 2015, to posting five consecutive winning seasons, playoff berths in three of the last four years, a trip to the AFC Championship game in 2019 and a division title in 2020. It was the franchise's first division title since 2008, first appearance in the AFC Championship game since 2002, and the streak of five consecutive winning seasons is the longest in the "Titans era" (1999-present).

In the spring of 2018, she collaborated with Nashville city officials to secure the 2019 NFL Draft for downtown Nashville. By any measure, the 2019 NFL Draft was the most successful in NFL history, drawing a record 600,000 fans to downtown Nashville over the three-day event and setting television ratings records. The Draft resulted in \$224 million in economic impact and \$133 million in direct spending for the Tennessee economy, which were both NFL high-water marks. In June of 2019, Strunk was honored by the Tennessee Sports Hall of Fame as the "Tennessean of the Year," for her role in bring the NFL Draft to Nashville and her work to transform the franchise into a consistent winner.



Amy Adams Strunk was named the 2019 Tennessean of the Year by the Tennessee Sports Hall of Fame.

Three years ago, the Titans launched the "We Stand For" campaign, designed to bring attention to the causes that are important to the team's players, coaches and executives. In July 2019, Strunk presented \$450,000 in



In 2019, the team broke ground on a significant addition to Saint Thomas Sports Park, which doubles the facility footprint and will allow all departments to be under one roof, after spending many years spread out over multiple locations. Additionally, the team has refurbished a number of football areas that previously were untouched since the building opened in 1999.

One of the daughters of Titans franchise founder K.S. "Bud" Adams, Jr., Strunk was raised on football and is proud of her father's role in founding the American Football League as well as the decades of leadership he provided not only to the Titans franchise, but also to the National Football League. Her goal is to build upon that legacy and establish the Titans as one of the league's elite franchises.

An independent businesswoman for more than 30 years, Strunk is the owner and president of both Kenada Farms and the Little River Oil and Gas Company. She has been significantly involved in the family's farming and ranching businesses, including serving as the vice president of Bud Adams Ranches, Inc. These ventures provided her valuable knowledge about customer service as well as the opportunity to manage a diverse range of employees and business operations, and these experiences have shaped her management style.

"I believe in hiring good people and letting them do their jobs," said Strunk. "Everything should revolve around what's best for the Titans and not around the owner. While I talk frequently with the leaders of the Titans as I do with all of our family's companies, the people in our football operations need the control and latitude necessary to create an exciting and competitive team.

"Our business staff needs the same freedom in order for our organization to reach its full potential and to continue to create a first-class fan experience at Nissan Stadium. Decisions will always be made based on what is the best for the team to reach our goals of becoming one of the elite franchises of the NFL and enriching the communities of Nashville and Middle Tennessee.

"Nashville is one of the most dynamic and rapidly growing cities in the nation with a very promising future," said Strunk. "We are proud to be a part of Nashville and Middle Tennessee, and we want the Titans to be a leader in providing opportunities for people and businesses in the city and the region to achieve their dreams."

Engaged in the process of improving all aspects of the franchise, Strunk has the best interest of the football team and the fans on her mind as she makes her decisions. As evidence of that engagement, the Titans have become one of the best home teams in the NFL, posting a 25-11 home mark in the last 36 games leading into the 2021 season.

In 2016, Strunk was appointed to the NFL's Hall of Fame Committee. Her appointment continues a family legacy, as her father was a long-time member of the committee. Additionally, in 2017, Strunk was named to the



Strunk announced an expansion of Saint Thomas Sports Park in December 2019.

Board of Trustees for the Pro Football Hall of Fame. In 2018, she added an appointment to the NFL's Super Bowl and Major Event Advisory Committee.

A graduate of the University of Texas with a degree in history, Strunk is an avid horse enthusiast whose other interests include farming, ranching, tennis and a variety of other outdoor activities. She also served as a volunteer coach of both the boys and girls varsity tennis teams at her daughter's high school.

Never one to turn down a challenge, during the 2017 offseason, Strunk accepted an invitation to skydive with members of the Army's Golden Knights to kick off draft week.

Strunk is married to her husband Bill. She has three children — Tracy, Tommy, and Blanche, who are all avid sports fans and outdoor enthusiasts.

BURKE NIHILL

PRESIDENT AND CEO

Burke Nihill is in his sixth season with the Titans and his second as the team's President and CEO. Prior to becoming President and CEO in May of 2020, he was elevated in February to Senior Vice President-Business Operations & Chief Legal Officer. He originally joined the organization as General Counsel in 2016 and was elevated to Vice President and General Counsel in 2019.

His first season as the team President and CEO was one of change and progress on many fronts. Taking over as President in the middle of the COVID-19 pandemic, he guided the franchise through a variety of challenges. The Titans were one of only 14 NFL teams to host fans for the majority of their games and it was the culmination of months of preparation to host fans safely. His work on the future for the franchise overlapped last year's specific challenges, as he oversaw the work on the new expansion to the team's practice facility and the remodeling of existing spaces in the original building. Additionally, Nihill has been at the forefront of the discussions with Metro Nashville government and the State of Tennessee about a potential development around the stadium campus and a re-imagined Nissan Stadium.

In his previous roles with the team, Nihill oversaw the club's legal and human resources functions and worked on club initiatives related to state and local government, company culture, and general business planning and strategy for both the Titans and Nissan Stadium. During his time with the Titans, he has participated in the negotiation of club contracts with team sponsors, media rights partners, stadium vendors, and major concert and event promoters. Nihill was instrumental in Nashville's effort to secure and execute the 2019 NFL Draft.

Before joining the Titans, Nihill gained 15 years of professional experience in several industries. He held legal and management roles at VMware, an international software company based in Silicon Valley. Prior

to VMware, he served as Associate General Counsel at OfficeMax Incorporated and as a private attorney at a Chicago law firm.

Nihill received his bachelor's degree in Business Administration from Illinois Wesleyan University and his law degree with honors from Chicago-Kent College of Law.

Nihill resides in Franklin, Tenn., with his wife, Holly, and their three children, Emma, Jack, and Chase.



Burke Nihill was named Titans President and CEO in 2020.

JON ROBINSON

EXECUTIVE VICE PRESIDENT/GENERAL MANAGER

Jon Robinson enters his sixth season as the team's general manager. He was hired in January of 2016 and was promoted in 2017 to executive vice president/general manager.

Robinson's work in his first five years helped the team go from three wins in the season prior to his arrival to five consecutive winning seasons, earning playoff berths in three of the past four seasons, a spot in the 2019 AFC Championship Game and an AFC South division title in 2020. Robinson also is the only general manger during the "Titans era" (1999-present) to oversee five consecutive winning seasons. Currently, the Titans, Seattle and Kansas City are the only NFL teams without a losing season from 2016 to 2020. In re-constructing the roster during his tenure with the team, Robinson has selected 43 players in the draft, engineered 26 trades, made 11 waiver claims and hundreds of free agent signings.

In preparing for the 2021 season, Robinson made key additions to bolster both sides of the ball by signing free agents outside linebacker Bud Dupree, defensive lineman Denico Autry and cornerback Janoris Jenkins and trading for wide receiver Julio Jones. The draft saw the addition of cornerback Caleb Farley and offensive lineman Dillon Radunz in the first two rounds.

In 2020, Robinson assembled a team that captured the first division title (11-5 record) and hosted their first home playoff game since 2008. Tennessee did so while navigating the challenges associated with the COVID-19 pandemic. Coming off a successful 2019 campaign, Robinson locked up running back Derrick Henry and quarterback Ryan Tannehill to long-term contracts headed into the 2020 season. Those two keyed an offense that ranked second in the NFL in total offense (396.4 yards/gm) and fourth in scoring offense (30.7 points/gm). The Titans yardage total was the most in franchise history and Henry became just the eighth player in NFL history to surpass 2,000-rushing yards in a season (2,027).

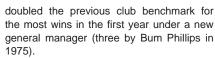
In the 2019 offseason, Robinson added key veterans to bolster the roster, engineering a trade with Miami that brought Tannehill to the team, while also adding guard Rodger Saffold, wide receiver Adam Humphries and outside linebacker Cameron Wake. Robinson also was able to keep two key contributors on the roster, re-signing safety Kenny Vaccaro and punter Brett Kern. On draft day, Robinson added Mississippi State defensive lineman Jeffery Simmons in the first round and wide receiver A.J. Brown from Ole Miss in the second round.

Early in the 2018 unrestricted free agent signing period, Robinson targeted a pair of former New England Patriots: cornerback Malcolm Butler and running back Dion Lewis. During the 2018 NFL Draft, Robinson used trades to move up three times as he selected linebackers Rashaan Evans and Harold Landry.

During the 2017 offseason, Robinson used free agency to address needs on defense and special teams. Most notably, he spearheaded deals for cornerback Logan Ryan (New England), safety Johnathan Cyprien (Jacksonville) and special teams Pro Bowler Brynden Trawick (Oakland).

In the 2017 NFL Draft, Robinson spent first-round picks on wide receiver Corey Davis (fifth overall) and cornerback Adoree' Jackson (18th overall). It marked the first time the franchise had a pair of first-round draft selections since 1987. Overall, the members of the 2017 draft class combined for 76 games played and 42 starts as rookies.

In his first year as an NFL general manager, Robinson's leadership and decision-making helped the Titans triple their win total from the previous season, finishing 9-7 in 2016 after a 3-13 finish in 2015. The six-win improvement tied for the most in franchise history (1967 and 1974) and | Jon Robinson is in his sixth season with the Titans.





Within the first four months at his post, Robinson pulled the trigger on several key personnel decisions. On March 9, 2016, he made his first major acquisition, swapping fourth-round draft picks with the Philadelphia Eagles in exchange for running back DeMarco Murray. The trade provided major dividends in 2016, as Murray led the AFC and ranked third in the NFL with 1,287 rushing yards.

Around the same time, Robinson began to work the free agent market. Ben Jones and wide receiver Rishard Matthews highlighted the haul, and both were instrumental in helping to transform the Titans offense into the 11th-ranked unit in the NFL in 2016. Jones started all 16 games and keyed a rushing attack that ranked third in the league, while Matthews set career highs with 65 receptions (tied for the team lead), a team-high 945 receiving yards and a team-high nine touchdown receptions. The latter number tied for sixth in the NFL and tied for ninth in franchise history.

On April 14, 2016, two weeks before the NFL Draft, Robinson and the Titans dealt the first overall pick to the Los Angeles Rams in one of the biggest trades in recent NFL history. The Titans gave up the No. 1 pick and a fourth-rounder in order to receive the 15th overall pick, two secondrounders and a third-rounder in 2016, plus the Rams' first- and third-round picks in 2017. From 1990-2015, there were seven trades involving the No. 1 overall pick, but this was the first since 2004, when the San Diego Chargers selected Eli Manning with the first pick and dealt his rights to the New York Giants.

The Titans had their hands at one point or another on 17 selections in the 2016 draft due to five different trades (including one trade in 2015), and in the end, they ended up with a class of 10 players, including four of the top 45 picks. Robinson swung a draft-day trade with the Cleveland Browns to move back up to the eighth slot to choose Michigan State tackle Jack Conklin.

All 10 members of Robinson's first draft class played in at least one game in 2016. They accumulated a total of 110 games played and 38 starts, including 16 starts at right tackle by Conklin. The eighth-overall pick capped his successful rookie campaign by being named first-team All-Pro by Associated Press. Other rookies in 2016 who made significant contributions included Henry, safety Kevin Byard and fifth-round wide receiver Tajaé Sharpe. Byard earned first-team All-Pro honors and a Pro Bowl berth in his second season.





Robinson engineered a trade for Julio Jones during the 2021 offseason.

Robinson arrived in Tennessee with a wide range of experience from working his way up on the personnel side of the NFL. From 2014–2015, he served as director of player personnel for the Buccaneers and oversaw both college and pro departments as the team rebuilt its roster. The 2015 Buccaneers draft class made a significant impact, including four rookie starters: quarterback Jameis Winston, tackle Donovan Smith, guard Ali Marpet and linebacker Kwon Alexander.

Prior to joining Tampa Bay, Robinson spent 12 years with the New England Patriots, including his last five years (2009-13) as the director of college scouting. In the five years heading up their college scouting, the Patriots added a number of key components to their roster that won the Super Bowl

in 2014, including wide receiver Julian Edelman, defensive back Devin McCourty, tight end Rob Gronkowski, tackle Nate Solder and defensive end Chandler Jones. He joined the Patriots as an area scout in 2002, a role he served for four seasons. Robinson then spent two years (2006-07) as a regional scout, before being promoted to assistant director of college scouting in 2008 and then director of college scouting in 2009. In his time scouting for the Patriots the team won 10 division titles, four conference titles and two Super Bowls (2003, 2004).

Robinson played three years at Southeast Missouri State as a defensive lineman after starting his college career at the Air Force Academy. Following his college career as a player, he spent one season (1998) coaching at his alma mater and three years (1999-2001) coaching at Nicholls State.

A native of Union City, Tenn., Robinson and his wife, Jaimie, have two daughters, Taylor and Bailey.

He and his wife are deeply involved in the Juvenile Diabetes Research Foundation (JDRF), as the disease affects their oldest daughter, Taylor. In 2018, the Robinsons chaired the JDRF Gala in Nashville which raised over 1.8 million dollars for diabetes research.

Jon Robinson's Career Timeline:

2017-21: Tennessee Titans - Executive Vice President/General Manager

2016: Tennessee Titans - General Manager

2014-15: Tampa Bay Buccaneers - Director of Player Personnel2009-13: New England Patriots - Director of College Scouting

2008: New England Patriots - Assistant Director of College Scouting2006-07: New England Patriots - Regional Scout

2002-05: New England Patriots - Regional Scott 1999-2001: Nicholls State - Assistant Coach

1998: Southeast Missouri State - Assistant Coach

GIL BEVERLY

SENIOR VICE PRESIDENT/CHIEF MARKETING & REVENUE OFFICER

Gil Beverly enters his third season with the Titans and his second as Senior Vice President/Chief Marketing & Revenue Officer. In his role, he directs Ticketing, Marketing, Corporate Partnerships and Digital Communications. He joined the team in 2019 as team's Vice President of Brand, Marketing & Communications.

Working with local and national health experts, the Titans were one of a handful of NFL teams to host fans for the majority of the 2020 season at limited capacity. With the challenges associated with a season being played during a pandemic, Beverly's team found new ways to connect with fans at home. The team hosted a Virtual Draft Party around the NFL Draft and launched a variety of content series that gave fans an inside look at players' lives away from the football field. The organization also debuted a brand campaign called "Tennessee Tough" that illustrated the resiliency, unity and hope of Tennessee community. The campaign featured video assets as well as a new downtown mural spanning over 130 feet. As COVID-19 restrictions eased, the Titans hosted several in-person 'Celebrate 615' events in tribute to the city of Nashville.

In his first season with the Titans, Beverly challenged and guided departments to find innovative ways to engage with fans. Highlights on the marketing side included a joint venture with Lipscomb University on the development and launch of the cartoon character "Titan Man," a series of Pop Up Shop parties to introduce new merchandise to a younger demographic and "Titans Art Rush," an art show that featured Titans-centric photos and artwork. On the ticketing side, the team introduced a digital season ticket for new fans, the "Fireball Fast Pass," and a season ticket member reward program, "The 22nd Element."

Before joining the Titans, Beverly worked as Vice President, Partnership Solutions for Learfield IMG-College. In this role he oversaw the development of marketing & sponsorship programs across over 200

collegiate athletics departments and other related sports properties. In doing so, he helped to create and drive partnerships with a range of Fortune 500 companies including Allstate, Nissan and State Farm, among others.

Prior to his experience at Learfield, Beverly served as Vice President College Sports Marketing for ESPN. In doing so, he was involved in development of sponsorship architecture and promotional strategy around various media properties including the College Football Playoff, SEC Network, College GameDay and Tournament Challenge, among others.

A native of Evanston, III., Beverly graduated from the undergraduate division of the Wharton School of Business at the University of Pennsylvania. He then went on to secure his MBA from the Warsaw Sports Marketing Center at the University of Oregon.



ADOLPHO BIRCH III

SENIOR VICE PRESIDENT/BUSINESS AFFAIRS & CHIEF LEGAL OFFICER

Adolpho Birch III is in his second season with the Titans as Senior Vice President, Business Affairs & Chief Legal Officer. He joined the organization in 2020 after spending 23 years at the NFL headquarters in New York.

Birch's responsibilities with the Titans include legal affairs, government relations, community impact and business planning and strategy.

In his first season with the team, he took on an important role in the organization's on-going discussions with Metro Nashville government and the state of Tennessee on the potential development of the stadium campus and a re-imagined Nissan Stadium. He also has been a catalyst on re-defining priorities for the team's Community Impact department moving forward.

As an advisor to Commissioners Paul Tagliabue and Roger Goodell, Birch served in many senior-level roles throughout his time at the league office, prior to joining the Titans.

From 2015 to 2020, Birch served as the NFL's Senior Vice President of Labor Policy & League Affairs. His broad range of duties covered labor negotiations, litigation matters, government relations, player engagement, employee development and the league's critical response team. He helped develop, administer and enforce policies respecting the integrity of the game and the reputation of the league, including those on substances of abuse, performance-enhancing drugs, gambling and criminal misconduct.

Working with government officials, he also advanced the NFL's legislative, political and regulatory interests on key issues such as youth concussion laws, the league's tax status and the FCC's blackout rule.

In supervising the NFL's player engagement efforts, which encompass a number of programs to support player and employee off-field success, he helped improve access to continuing education, financial education, career development and clinical assistance.

Additionally, he served on several executive working groups and crossorganizational committees including those related to sponsorship, legalized sports betting, media advertising policy and disaster relief. Birch began his career with the NFL as Labor Relations Counsel from 1997 to 2007. His primary responsibility in that role was the enforcement of the league's Collective Bargaining Agreement, including player

and club contract and injury grievances, benefit matters and salary cap disputes. He later was promoted to Vice President of Labor Policy and Player Development (2007–2010), Senior Vice President of Law and Labor Policy (2010–2012), and Senior Vice President of Labor Policy and Government Affairs (2012–2014).

Prior to his work in the league office, Birch clerked for the Honorable Thomas A. Wiseman, Jr., Chief Judge of the U.S. District Court for the Middle District of Tennessee. He then worked in private practice in Houston as an associate at Fulbright & Jaworski and later a labor and litigation boutique.

A Nashville native and graduate of Father Ryan High School, Birch attended Vanderbilt University Law School as a Patricia Roberts Harris Scholar, serving on the Editorial Board of the Vanderbilt Law Review and earning his juris doctorate in 1991. He did his undergraduate work at Harvard University, where he graduated with honors in government.

Birch is involved with several professional and philanthropic organizations, including Vanderbilt University Board of Trust (Secretary); Sports Lawyers Association (Board of Directors); Partnership for Clean Competition (Board of Governors); Business of Sports School, New York City (Industrial Advisory Board); and Why Not Sports? (Advisory Board).

His father, A.A. Birch, Jr., was the first African-American Chief Justice of the Tennessee Supreme Court and became the first judge to serve at every level of the Tennessee judiciary. In 2006, the city of Nashville named its new criminal justice building after him.

RYAN COWDEN

VICE PRESIDENT OF PLAYER PERSONNEL

Ryan Cowden is in his 22nd NFL season and his sixth with the Titans. In 2018, he was promoted to Vice President of Player Personnel. He originally joined the franchise as the Director of Player Personnel.

Cowden oversees all areas of the scouting department, both college and pro, including advance scouting, free agency preparation, and evaluation of players in the NFL and all other professional leagues. In addition, he assists with college scouting and preparation for the NFL Draft.

He joined the Titans in 2016 after 16 years with the Carolina Panthers. In Carolina, Cowden last held the title of Assistant Director of College Scouting, a position he held for two years. Prior to that role, he served as the team's National Scout/Senior College Scout for two years (2012-14) and was a national scout from 2008-12.

Cowden originally joined the Panthers as a scouting assistant in 2000. He became an area scout in 2001 and was responsible for the southeast area from 2001-07. During his time in Carolina, the franchise won two NFC

titles, five division crowns and advanced to the playoffs six times.

Cowden and his wife, Dana, have a son, Noah, and a daughter, London.



VIN MARINO

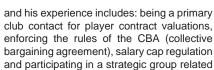
VICE PRESIDENT OF FOOTBALL ADMINISTRATION

Vincent Marino is in his 15th season with the Titans and 11th as Vice President of Football Administration in 2021. He originally joined the organization in 2007 as the Senior Director of Football Administration after spending 18 years at the NFL offices in New York.

Marino's primary responsibilities include the management of the Titans' salary cap and player contract negotiations. He interacts closely with Titans General Manager Jon Robinson on numerous football-related issues.

Marino also serves as the Titans liaison with the NFL office regarding labor and contract issues as well as player personnel matters. In 2014, he was selected to participate in the prestigious NFL's Career Development Symposium at the Wharton School of Business in Philadelphia. Currently, he is a member of the NFL Player Insurance Trust; and additionally, he sits on the appeals panels for the NFL Player Tuition Assistance Plan and the NFL Severance Pay Plan.

During his time with the NFL's Management Council, Marino spent eight years in the Player Personnel Department (Analyst, 1990-95; Manager/Player Personnel, 1995-98) and eight years in Labor Operations (Sr. Manager of Labor Operations, 1998-03), the last three as the Director of Labor Operations (2003-06). Marino gained expertise in various capacities



department, where he spent two years.

and participating in a strategic group related to forming the CBA between the league and the players.

Additionally, he has assisted the league in Super Bowl game operations and has served as a replay communicator at numerous games during his tenure. He originally joined the NFL as an assistant in the Public Relations

Born and raised in the Bronx, N.Y., Marino graduated from the Bronx High School of Science and went on to earn summa cum laude honors from Fordham University. While at Fordham, he earned a communications degree and is a member of Phi Beta Kappa.

Marino and his wife, Nikoleta, have two sons: Nikolas and Alexander.





COACHING STAFF

MIKE VRABEL

HEAD COACH

Mike Vrabel is in his fourth season with the Titans after being named head coach on Jan. 20, 2018. He became the 19th head coach in franchise history.

In 2020, the Titans made their second consecutive playoff appearance under Vrabel, who tied Jack Pardee (1990 to 1992) for the most wins (31) and best winning percentage (.596; 31-21) in franchise history over a head coach's first three seasons with the organization. The Titans won the 2020 AFC South title with an 11-5 record in the regular season, claiming their best record and first division title since going 13-3 in 2008. They finished with a 5-1 record within the division and a 6-2 mark in road games, all while navigating the challenges of the COVID-19 pandemic.

The Titans led the NFL in 2020 with a plus-11 turnover differential. Their 23 takeaways ranked seventh in the NFL, while their 12 turnovers were the second-fewest in the league and tied for the ninth-lowest number since the NFL went to a 16-game schedule in 1978.

The Titans tied for second place in total offense (396.4 yards per game) and ranked fourth in scoring offense (30.7 points per game) in 2020. They became the first team in NFL history to generate at least 2,500 rushing yards (2,690) and 3,500 net passing yards (3,653) while surrendering 25 or fewer sacks (25). Their 6,343 total yards and 381 first downs established franchise records, while their 491 points amounted to the organization's second-best total. The Titans joined the 1997 Detroit Lions as the only teams in NFL history to feature a 2,000-yard rusher (2,027 by Derrick Henry), a 3,000-yard passer (3,819 by Ryan Tannehill) and a 1,000-yard receiver (1,075 by A.J. Brown).

Situationally, Vrabel's teams fared well among the NFL leaders in his first three seasons as head coach. From 2018 to 2020, their .935 winning percentage (29-2) in regular season games in which they had a fourth-quarter lead ranked second in the NFL behind the New Orleans Saints (.974). In the same time period, the Titans had a .643 winning percentage in three-point games (9-5), good for fifth in the league. The Titans and Saints were the only clubs to win at least three overtime contests in the regular season from 2018 to 2020, and neither suffered a loss.

The Titans were called for 267 penalties from 2018 through 2020, which was the second-fewest total in the NFL. Only the New England Patriots (249) fared better.

Also from 2018 to 2020, the Titans were a top-10 team in scoring defense.



They allowed opponents to score 22.4 points per game during that time period, the eighth-lowest average in the NFL.

In 2019, Vrabel led the franchise to the AFC

Championship game for the first time since 2002, after posting his second consecutive 9-7 mark in the regular season. His 20 wins over the first two seasons were the second most in franchise history (Pardee, 21 wins) and he became the first head coach to win multiple playoff games within the first two years. The 2019 Titans became just the third team since 1990 to start the season 2-4 or worse and reach the Championship Game (2002, Titans and 1996, Jacksonville).

The 2019 squad ranked in the NFL's top 10 in scoring margin (eighth, +71), turnover margin (sixth, +6), offensive yards per play (fourth, 6.12), rushing offense (third, 138.9 yards per game), red-zone efficiency (first, 75.6 percent), total touchdowns (tied for third, 54) and third-down defense (eight, 36.3 percent). Individually, Derrick Henry led the NFL in rushing, Ryan Tannehill was the league's highest rated passer and A.J. Brown was the NFL's leading rookie receiver.

In his first season as a head coach, Vrabel guided the Titans to a 9-7 record and to within one game of a playoff berth, all while navigating one of the NFL's toughest schedules. The Titans played a league-high nine games during the regular season against seven eventual playoff teams, and their four wins against playoff clubs tied for the most in the league. Only New England, the Los Angeles Rams and Carolina had as many. The Titans committed only 82 penalties in 2018. Not only was that number the best in franchise history over a 16-game season, it was the lowest total by an NFL team since 2014.

The Titans improved from having the 13th-ranked NFL defense in 2017 to an eighth-overall ranking in 2018 (333.4 yards allowed per game). They finished third in scoring defense at 18.9 points allowed per game, recording their best mark since 2008. The 2018 Titans defense also ranked second in the red zone (44.7 touchdown percentage), 10th on third down (36.6 percent), sixth in passing defense (216.9 yards per game), second in touchdowns allowed (32) and first in fourth-quarter defense (65.9 yards per game).

The 2018 Titans offense relied heavily upon a strong running attack. Averaging 126.4 rushing yards per game, the team upgraded from the NFL's 15th-ranked rushing offense the year before Vrabel arrived to the seventh-ranked rushing offense in 2018.

Vrabel ascended quickly to his position as a head coach following a 14-year playing career as a linebacker with the Pittsburgh Steelers (1997-2000), New England Patriots (2001-08) and Kansas City Chiefs (2009-10). He spent three years as an assistant coach at Ohio State (2011-13) and four years on the Houston Texans staff (2014-17), including 2017 as the defensive coordinator, before he was hired to his current post by Titans controlling owner Amy Adams Strunk.

Vrabel's accomplishments as a player included three Super Bowl wins (2001, 2003 and 2004), one Pro Bowl selection (2007) and an All-Pro honor (2007). He appeared in 206 NFL games and totaled 57 sacks, 496 tackles, 11 interceptions (one returned for a touchdown), 20 forced fumbles and nine fumble recoveries. A cerebral and versatile athlete, he also saw action as a tight end and totaled 10 touchdown receptions. Additionally, his teams advanced to the playoffs eight times (20 postseason games), with Vrabel recording eight postseason sacks and two additional postseason touchdown receptions.

Vrabel has spent his football life around accomplished leaders. After entering the NFL as a player in 1997, he played or coached under Bill



Belichick, Bill Cowher, Romeo Crennel, Urban Meyer and Bill O'Brien. He gleaned attributes from each that helped form his philosophies as a head coach.

Upon arriving in Tennessee, Vrabel stated: "We want to build a culture around winning, competitiveness and toughness. Everything we do is going to be geared towards winning and being physical. We want to prepare our players so they know what to do, which will allow them to play fast and aggressive."

Vrabel likewise made his own indelible impression on the same group of coaches. Upon the trade of Vrabel from the Patriots to the Chiefs in 2009, Belichick, who coached Vrabel his entire time in New England, made this comment: "Mike Vrabel epitomizes everything a coach could seek in a professional football player: toughness, intelligence, playmaking, leadership, versatility and consistency at the highest level. Behind the scenes, Mike's wit and personality is one of the things we have all enjoyed about coming to work every day. The toughest aspect of my job is the day I stop coaching people like Mike, who did everything in his power to contribute to team success. Of all the players I have coached in my career, there is nobody I enjoyed working with more than Mike."

Vrabel joined the Titans after four seasons with O'Brien at the Houston Texans, spending the first three seasons (2014-16) coaching linebackers and one year (2017) as the team's defensive coordinator. During his time in Houston, the Texans built one of the top defenses in the NFL and experienced tremendous success as a team, earning division titles in 2015 and 2016.

In 2017, Vrabel's first year as a defensive coordinator, the Texans finished the campaign with 19 players on injured reserve. Despite the setbacks, he led the defense to the fifth-best third-down percentage in the NFL and a franchise-record 3.97 yards per carry by opponents. Houston also had 18 different players record at least half a sack and 26 players tally at least one tackle for loss.

As the Texans linebackers coach from 2014-16, Vrabel helped mold several top-notch performers within his position group, including Jadeveon Clowney, Whitney Mercilus, Benardrick McKinney and Brian Cushing. During those three seasons, the Texans defense ranked third in the NFL in yards allowed per game (319.9) and net passing yards (218.4). Houston also ranked first in third-down defense (33.6 percent), fourth in opponent completion percentage (59.5) and sixth in points allowed per game (19.8).

The 2016 Texans ranked number one in the NFL – for the first time in franchise history – in total defense, surrendering only 301.3 yards per game. The defense also gave up the fewest first downs per game (17.0) and second-fewest net passing yards per game in the league (201.6). Clowney, Mercilus and McKinney all earned second-team All-Pro honors,

while Clowney was named to the Pro Bowl for the first time in his career after posting then personal bests with 52 tackles, six sacks, 16 tackles for loss and 17 quarterback hits. Mercilus led the team in sacks for the first time in his career with 7.5 quarterback takedowns and tied for the NFL lead with four defensive fumble recoveries. McKinney led the team with a then career-high 129 tackles and became the second player in franchise history with over 100 tackles and five sacks in a season.

The 2015 Texans had the top third-down defense in the NFL, allowing a 28.5 percent conversion rate, which was the lowest percentage in franchise history and the lowest by any NFL team since the 2003 Titans (27.7 percent). The 2015 defense also set a franchise mark with 45 sacks – 22.5 of which came from Vrabel's linebacking corps. The 2015 squad also finished third in the NFL in net yards per game (310.2) and net passing yards allowed per game (210.4) and tied for seventh in points allowed per game (19.6). Cushing's 110 tackles led the linebacking corps and were the third-highest mark of his career. Mercilus enjoyed the best year of his career as he set a personal high with 12 sacks.

Prior to joining the NFL coaching ranks, Vrabel transitioned immediately from an NFL player to college coach. He started as the linebacker coach at Ohio State in 2011 and coached the defensive line from 2012–2013. In 2012, the Buckeyes finished the season undefeated at 12-0, and Vrabel was named Big Ten Recruiter of the Year by ESPN.com. That same season, he coached four Ohio State defensive linemen who were either drafted into the NFL or signed free agent contracts.

Vrabel was selected by the Pittsburgh Steelers in the third round (91st overall) of the 1997 NFL Draft after playing four years at Ohio State (1993-96). With the Buckeyes, he was a dominant performer, earning back-to-back All-American honors and becoming the first two-time winner of the Big Ten Conference Defensive Lineman of the Year Award (1995 and 1996). He graduated from Ohio State with a degree in exercise science.

A native of Akron, Ohio, Vrabel attended Walsh Jesuit High School. He and his wife, Jennifer, have two sons: Tyler and Carter.

Mike Vrabel's Coaching Timeline:

2018-21: Head Coach, Tennessee Titans2017: Defensive Coordinator, Houston Texans

2014-16: Linebackers, Houston Texans
2012-13: Defensive Line, Ohio State
2011: Linebackers, Ohio State

Mike Vrabel's Playing Timeline:

2009-10: Linebacker, Kansas City Chiefs
2001-08: Linebacker, New England Patriots
1997-2000: Linebacker, Pittsburgh Steelers
1993-96: Defensive End, Ohio State



SHANE BOWEN

DEFENSIVE COORDINATOR

Shane Bowen is in his fourth season with the Titans and his sixth season coaching in the NFL. He was promoted to defensive coordinator in 2021 after spending his first three seasons with the Titans as outside linebackers coach.

In 2020, Bowen added defensive play-caller to his responsibilities. The Titans defense ranked seventh in the NFL with 23 takeaways, which tied for the most by a Titans defense since 2013 (25). The Titans also tallied 15 interceptions, which ranked seventh in the NFL and the most by the Titans since 2012 (19).

With Bowen as his position coach for the first three seasons of his career, outside linebacker Harold Landry III totaled a team-high 19 sacks from 2018 through 2020. Other than Jevon Kearse (36.0), Landry III produced the highest sack total by a Titans/Oilers player in his first three NFL seasons since individual sacks became an official NFL statistic in 1982. In 2020, Landry led the team with a career-high 32 quarterback pressures and a career-high 10 tackles for loss.

Among Titans outside linebackers in 2019, Landry III (nine sacks) and Kamalei Correa (five) achieved career highs in sacks, while undrafted rookie Derick Roberson added three sacks.

In 2018, the Titans defense ranked eighth overall (333.4 yards per game), third in points allowed (18.9 per game), 10th on third down (36.6 percent) and second in the red zone (44.7 touchdown percentage). Bowen helped two rookies—Landry III, a second-round draft pick, and undrafted free agent Sharif Finch—combine for six sacks.

Bowen joined the Titans after spending two seasons with the Houston Texans as a defensive assistant. In 2017, despite being beset by key injuries, the Texans ranked fifth in third-down defense and set a franchise record for fewest yards per carry by opponents (3.97). In 2016, he was part of a coaching staff that produced the NFL's top-ranked defense (301.3 yards allowed per game) for the first time in franchise history. The 2016 squad, which also gave up the fewest first downs (17.0) and second-fewest net passing yards (201.6) per game, won the AFC South Division and advanced to the Divisional Playoff Round.

Before joining the Texans, Bowen was hired by Kennesaw State University in 2013 as one of the first coaches to help launch the school's new football program. The team's first season was 2015, and with Bowen serving as linebackers coach, the Owls went 6-5 in the Big South Conference.

Bowen spent the 2012 campaign as a defensive graduate assistant at Ohio State. He assisted with the defensive line, a unit that produced two first-team All-Big Ten selections and the conference's Defensive

Player of the Year, former Texans outside linebacker John Simon. The Buckeyes concluded the year with a 12-0 mark and ranked No. 3 nationally.

The 2012 season at Ohio State was the first time Bowen and current Titans head coach Mike Vrabel were on the same staff. They reunited from 2016-17 with the Texans.

Bowen began his coaching career as a student assistant at Georgia Tech after an injury ended his playing career during his junior season. He finished the year assisting with the linebackers before being named an offensive graduate assistant in 2010. He held that position for two years before leaving for Ohio State.

Bowen was a three-year letterman at Georgia Tech, where he played outside linebacker. He started 10 games and had a streak of 38 consecutive games played before an injury sidelined him for the remainder of his junior season. He helped the Yellow Jackets win Atlantic Coast Conference (ACC) Coastal Division titles in 2006 and 2008. The team also played in three consecutive bowl games, participating in the 2007 Gator Bowl, 2007 Humanitarian Bowl and 2008 Chick-fil-A Bowl.

Bowen, named to the Dean's List three times while at Georgia Tech, earned a Bachelor of Science degree in business management in 2009, and a master's degree in workforce development and education from Ohio State in 2014. He is a native of Pickerington, Ohio.

He and his wife, Courtney, have a daughter, Harper Belle, and a son, Brooks.

Shane Bowen's Coaching Timeline:

2021: Defensive Coordinator, Tennessee Titans
2018-20: Outside Linebackers, Tennessee Titans
2016-17: Defensive Assistant, Houston Texans

2013-15: Linebackers, Kennesaw State

2012: Defensive Graduate Assistant, Ohio State
2010-11: Offensive Graduate Assistant, Georgia Tech
2009: Assistant Linebackers, Georgia Tech

TODD DOWNING

OFFENSIVE COORDINATOR

Todd Downing enters his third season with the Titans, his 21st NFL season and his 23rd season in coaching. He was promoted to offensive coordinator in 2021 after initially joining the Titans in 2019 as tight ends coach.

While Downing coached the tight ends from 2019 to 2020, their 21 touchdowns tied for the third-highest total in the NFL among tight end groups. Over those two seasons the Titans tight ends also produced the league's seventh-best receiving yardage total (1,915) and tied for the eighth-best reception total (170).

Among their peers in 2020, the Titans tight end corps ranked second in total touchdowns (14), third in touchdown receptions (12), sixth in receptions (94) and ninth in receiving yards (967). Jonnu Smith tied the franchise single-season record for tight ends with eight touchdown catches, which also tied for third place in the NFL in 2020. Emerging playmaker Anthony Firkser also set career highs with 39 receptions and 387 yards. The tight end corps, which also featured MyCole Pruitt and Geoff Swaim, played a pivotal role in Derrick Henry's 2,027-yard rushing season.

In Downing's initial campaign with the team, the Titans tight ends totaled 76 receptions and seven touchdowns as a group. Downing helped Smith set career highs in receptions (35) and yards (439). Firkser (15 games) and Pruitt (10 starts) also saw the most extensive playing time of their careers, as Pro Bowl veteran Delanie Walker was limited to only seven total games due to injuries. The tight ends played an integral role in the Titans finishing third in the NFL in rushing offense (138.9 yards per game).

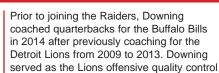
Downing joined the Titans after spending 2018 with the Minnesota Vikings as tight ends coach. In his one season with Downing, Pro Bowl tight end Kyle Rudolph posted the second highest reception (64) and yardage totals (634) of his eight-year career. Downing was initially hired as a senior offensive assistant in the spring before being named the tight ends coach near the start of training camp.

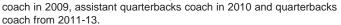
Downing served as the Raiders offensive coordinator in 2017 after spending two years as quarterbacks coach. During his Raiders tenure, he helped Derek Carr earn three consecutive Pro Bowl berths (2015-17).

In 2016, Downing helped the Raiders offense finish sixth in the NFL in total offense (373.3 yards per game) while Carr enjoyed a career year. Carr finished with 3,937 yards on 357-of-560 passing (63.8 percent) with 28 touchdowns, six interceptions and a passer rating of 96.7. In Week 8 against Tampa Bay, he set the franchise record with 513 passing yards in the team's overtime victory, the second time a Downing-coached quarterback surpassed 500 yards in a game (Matthew Stafford on Jan. 1, 2012).

Carr's 2016 campaign was highlighted by seven fourth quarter/overtime comeback and game-winning drives in 2016. His seven such games ranked second in the NFL in 2016 and set a new franchise single-season record. Carr also became the first quarterback in NFL history with five game-winning touchdown passes in the fourth quarter/overtime in a single season. He was named the Castrol Edge Clutch Performer of the Year.

In his first season with Oakland, Downing helped Carr post one of the most prolific passing campaigns in team history on his way to becoming the first quarterback to represent the Raiders in the Pro Bowl since 2002. For his efforts with the position group in 2015, Downing was named Pro Football Focus' Quarterbacks Coach of the Year. Raiders quarterbacks combined for the second-most passing touchdowns (34) and the third-most passing yards (4,129) in team history.





In Downing's three seasons as quarterbacks coach in Detroit, Stafford started all 48 games and passed for at least 4,600 yards and 20 touchdowns each year, including a 5,000-yard, 41-touchdown season in 2011, which led to the Lions' first playoff berth since 1999. Under Downing's tutelage, Stafford went on to become the franchise leader in attempts, completions and passing yards, and he ranked second in touchdowns with 109 by the end of 2013.

Before working exclusively with quarterbacks, Downing served as a defensive assistant and assistant special teams coach with the St. Louis Rams in 2006 and 2007. In 2008, he was named assistant secondary/ defensive quality control coach in St. Louis.

Downing got his start in the NFL with Minnesota, where he worked as an intern and coaching assistant from 2001-02 and as a football systems analyst from 2003-04. He was named offensive quality control coach for the Vikings in 2005. He helped the Vikings achieve top-five offfensive finishes in three years (2003-05) and a playoff appearance in 2004.

Before he entered the NFL ranks, Downing began his coaching career with his high school alma mater, Eden Prairie High School, from 1999 to 2000. In 2000, he helped lead the Eagles to the Minnesota Class 5-A State Title.

Downing studied business communications at the University of Minnesota. He played quarterback for a semi-pro team, the Minnesota Maulers, from 2000-03.

Todd Downing's Coaching Timeline:

2021: Offensive Coordinator, Tennessee Titans

2019-20: Tight Ends, Tennessee Titans2018: Tight Ends, Minnesota Vikings

2017: Offensive Coordinator, Oakland Raiders

2015-16: Quarterbacks, Oakland Raiders
2014: Quarterbacks, Buffalo Bills
2011-13: Quarterbacks, Detroit Lions

2010: Assistant Quarterbacks, Detroit Lions2009: Offensive Quality Control, Detroit Lions

2008: Assistant Secondary/Quality Control, St. Louis Rams2006-07: Defensive Assistant/Assistant Special Teams, St. Louis Rams

2005: Quality Control – Offense, Minnesota Vikings 2003-04: Football Systems Analyst, Minnesota Vikings

2001-02: Intern/Assistant, Minnesota Vikings

1999-2000: Assistant Coach, Eden Prairie (Minn.) High School

CRAIG AUKERMAN

SPECIAL TEAMS

Craig Aukerman enters his fifth season with the Titans and his fourth season as special teams coach. The 2021 campaign is his 12th NFL season and his 22nd year coaching. He originally joined the Titans in 2017 as assistant special teams coach.

In 2020, Aukerman managed three punters, two kickers and two long snappers who saw playing time during the season. Punter Brett Kern's 59.5 percent (22 of 37) of punts placed inside the 20 was the best of any player with at least 30 punts in a season since 1991. Stephen Gostkowski's seven 50-yard field goals established a new franchise record, and Gostkowski's 46 extra points ranked fourth in club annals.

In 2019, Tennessee tied New England for the NFL lead with four total blocked kicks and punts (three field goals and one extra point). It was the team's highest number of total blocks in its "Titans era" (1999 to present). The Titans' three blocked field goals in 2019 were the most in the NFL and the most by the club since 1997.

Also in 2019, the Titans finished fourth in the NFL in net punting. Kern was named to his third consecutive Pro Bowl, and he added first-team Associated Press All-Pro honors. His 37 punts inside the 20 led the NFL, and his 43.1-yard net average ranked second in team history.

The 2019 Titans tied for sixth place in the NFL with only 14 special teams penalties, following a season in 2018 with just nine special teams penalties, which ranked second in the NFL behind Minnesota (eight). From 2000 through 2018, the lowest previous single-season penalty total for the Titans special teams units was 14 infractions in 2002. Only the Vikings had fewer total special teams flags than the Titans from 2018-19.

In 2018, the Titans set a new NFL record for kickoff return average (32.0), becoming the first team in NFL history to average more than 30.0 yards per kickoff return in a season. Darius Jennings' 31.7-yard kickoff return average set a new individual franchise record, and his 94-yard touchdown return at Miami was one of two special teams touchdowns on the season. The other came on a fake punt against Houston on a 66-yard touchdown pass from Kevin Byard to Dane Cruikshank.

Kern's 41.7-yard net average ranked second in team annals at the time (surpassed in 2019). His 39 punts placed inside the 20-yard line set a franchise record, and his 52.7 percent of punts (39 of 74) placed inside the 20 led the NFL.

In 2017, with Aukerman serving as assistant special teams coach, Kern's 44.6-yard net average ranked second in NFL history, and his 49.7-yard gross average was eighth in league annals. Both numbers led the NFL.

Additionally, kicker Ryan Succop tied a franchise record with 136 points during the season, while his 35 field goals tied for second place in team history.

Aukerman joined the Titans after four seasons (2013-16) with the San Diego Chargers, first as an assistant special teams coach (2013-15) and then as the special teams coordinator (2016). In 2016, second-year kicker Josh Lambo led the NFL in touchbacks (67) and rookie punter Drew Kaser ranked 10th in the NFL for average (46.3).

Aukerman broke into the NFL as a defensive assistant for the Denver Broncos in 2010 and then joined the Jacksonville Jaguars in the same capacity in 2011. In 2012, he was an assistant special teams coach with the Jaguars.

Aukerman has 10 years of coaching experience on the collegiate level. He spent time coaching at Kent State (2009), Miami (Ohio) (2005-08 & 2001-02), Western Kentucky (2003-04) and University of Findlay (Ohio) (2000).

He was a two-time NAIA All-America at the University of Findlay, where he played defensive back and wide receiver from 1995-98.

Aukerman and his wife, Summer, have two sons: Cayden and Bryce.

Craig Aukerman's Coaching Timeline:

Special Teams, Tennessee Titans 2018-21:

Assistant Special Teams, Tennessee Titans 2017: 2016: Special Teams Coordinator, San Diego Chargers 2013-15: Assistant Special Teams, San Diego Chargers 2012: Assistant Special Teams, Jacksonville Jaguars 2011: Defensive Assistant, Jacksonville Jaguars 2010: Defensive Assistant, Denver Broncos

2009: Linebackers. Kent State

2005-08: Linebackers & Co-Special Teams Coordinator, Miami (Ohio) 2003-04: Linebackers & Special Teams Coordinator, Western Kentucky

2001-02: Graduate Assistant, Miami (Ohio)

Wide Receivers, University of Findlay (Ohio) 2000:

BRIAN BELL

STRENGTH AND CONDITIONING ASSISTANT

Brian Bell is in his fourth season as a strength and conditioning assistant | in Houston. with the Titans and his seventh season coaching in the NFL.

In 2020, Bell was part of a coaching staff that earned its second consecutive playoff appearance. The Titans won the 2020 AFC South title with an 11-5 record in the regular season, claiming their best record and first division title since going 13-3 in 2008. The 2019 Titans advanced to the AFC Championship Game for the first time since 2002.

Prior to joining the Titans, Bell spent three seasons with the Houston Texans as assistant strength and conditioning coach. He was a member of back-to-back AFC South division championships in his first two campaigns | Bell was a tight end and fullback at Kent State from 2002-06. In 2007, Bell

Bell was an assistant strength and conditioning coach at Penn State from 2012-

Prior to accepting his position with the Texans, Bell was co-owner of The Athletic Factory, a sports performance center in Bowie, Md. From 2011-12, he served as the head football strength and conditioning coach at his high school alma mater, DeMatha Catholic, in Hyattsville, Md.





signed with the Washington Football Team as an undrafted free agent and served on the team's practice squad.

Bell and his wife, Crystal, have two daughters, Logan and Parker, and a son, Brian Jr.

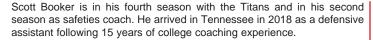
Brian Bell's Coaching Timeline:

2018-21: Strength and Conditioning Assistant, Tennessee Titans
2015-17: Assistant Strength and Conditioning, Houston Texans
2012-13: Assistant Strength and Conditioning, Penn State
2011-12: Head Strength and Conditioning, DeMatha Catholic

High School

SCOTT BOOKER

SAFETIES



In 2020, safety Kevin Byard led the team and set a career high with 111 tackles, while second-year safety Amani Hooker emerged as a playmaker for the defense, tying for the team lead with four interceptions. As a unit, the Titans defense ranked seventh in the NFL with 15 interceptions, which was most by the Titans since 2012.

In 2019, Booker helped Byard and Kenny Vaccaro solidify themselves as one of the NFL's top safety duos. Each safety started all 16 games, a first for the team since 2010. Byard's five interceptions tied for the second-highest total among all NFL safeties, and only four teams had more interceptions from their safeties than the six combined from Byard and Vaccaro during the regular season. In the playoffs, Byard and Vaccaro each notched an interception in a divisional round win at Baltimore.

As a defensive assistant focused on the safeties in 2018, Booker helped Byard accumulate four interceptions and worked to acclimate Vaccaro to the Titans defense after the veteran was added during training camp. The Titans ranked sixth in the NFL in passing defense (216.9 yards per game), and they ranked eighth in the league with an opponent passer rating of 88.4.

Prior to joining the Titans, Booker coached safeties and special teams for Nebraska in 2017.

Booker spent seven years at Notre Dame, first as an offensive intern from 2010-11 and then as tight ends and special teams coordinator from 2012-16. During his time in South Bend, the Fighting Irish participated in six bowl games, including the 2012 BCS National Championship Game and the 2015 Fiesta Bowl. In 2012, tight end Tyler Eifert won the John Mackey Award and was a consensus first team All-American. Eifert, along with tight ends Ben Koyack and Troy Niklas, were all drafted in the NFL after playing under Booker.

On special teams under Booker's watch, kicker Kyle Brindza set Notre Dame career records for field goals (57), field-goal attempts (81) and 50-yard field goals (four), while also establishing the top three single-

season point totals by a kicker in Irish history. From 2015-16, Booker's special teams units scored six touchdowns, including four in 2015, which was the most by a Notre Dame team since 2000. The previous year (2014), Notre Dame led the nation in blocked kicks.

Booker was the secondary coach at Western Kentucky in 2009 after playing and coaching under former Titans defensive coordinator Dean Pees at Kent State. After playing in the secondary for the Golden Flashes when Pees was the head coach, he joined the coaching staff as a graduate assistant from 2003-04 and then served as the secondary coach from 2005-08. In that time, he developed a pair of NFL Draft picks in Jack Williams and Usama Young and helped Kent State rank first or second in the MAC in pass efficiency defense, pass defense and interceptions in 2006.

The Pittsburgh, Pa., native was a four-year letter winner for the Golden Flashes from 1999 to 2002, and he was named to the MAC all-academic team in 2001. He earned his bachelor's in business administration from Kent State in 2003, and his master's in sport studies in 2006.

He and his wife, Jennifer, have one daughter, Morgan.

Scott Booker's Coaching Timeline:

2020-21: Safeties, Tennessee Titans

2018-19: Defensive Assistant, Tennessee Titans

2017: Safeties and Special Teams Coordinator, Nebraska2012-16: Tight Ends and Special Teams Coordinator, Notre Dame

2010-11: Offensive Intern, Notre Dame
2009: Secondary, Western Kentucky
2005-08: Defensive Backs, Kent State
2003-04: Graduate Assistant, Kent State

KYLAN BUTLER

OFFENSIVE ASSISTANT

Kylan Butler joined the Titans for the 2021 season as part of the NFL Bill Walsh Diversity Coaching Fellowship after seven years coaching at the collegiate level.

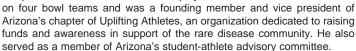
Prior to his arrival in Tennessee, Butler spent two seasons coaching wide receivers at Morehead State University. He also served as co-special teams coordinator in 2019 and was promoted to associate head coach for 2020-21.

After Morehead State's fall 2020 season was postponed due to the COVID-19 pandemic, the team played in the spring of 2021. Butler helped wide receiver BJ Byrd earn unanimous first-team All-Pioneer League honors as the senior finished as the conference's leader with eight touchdown receptions.

Butler spent two years at Glenville (W.Va.) State College, first as running backs coach in 2017 and then as offensive coordinator/wide receivers coach in 2018.

Butler began his coaching career at his alma mater, the University of Arizona, breaking in with Rich Rodriguez's staff in 2014 and spending three total seasons as an offensive graduate assistant. He worked with the receivers while assisting with all facets of the offense and recruiting as part of two bowl teams and one division championship team (2014).

A native of Antioch, Calif., he won a state championship at De La Salle High School prior to his career at Arizona. Butler appeared in 35 career games as a running back and on special teams for the Wildcats. He played



Butler earned his bachelor's degree in social behavior and human understanding in May 2013 and earned his master's in educational psychology in December 2016.

He and his girlfriend, Brianna Dahlquist, have a daughter, Morgan.

Kylan Butler's Coaching Timeline:

2021: Offensive Assistant, Tennessee Titans

2020: Associate Head Coach/Wide Receivers, Morehead State
 2019: Wide Receivers /Co-Special Teams Coordinator, Morehead State

2018: Offensive Coordinator/Wide Receivers, Glenville State

2017: Running Backs, Glenville State

2014-16: Offensive Graduate Assistant, University of Arizona

KEITH CARTER

OFFENSIVE LINE

Keith Carter is in his fourth season as the Titans offensive line coach, his ninth season coaching in the NFL and his 16th total season in coaching.

In 2020, while using three different starting left tackles, the Titans had the NFL's second-ranked rushing offense (168.1 yards per game), and the unit's 25 sacks allowed was the sixth-best number in the league. Three of the team's regulars on the offensive line by the end of the season established new career highs in starts: right tackle Dennis Kelly (16), left tackle David Quessenberry (six) and right guard Nate Davis (16). The unit helped Derrick Henry (2,027 rushing yards) lead the NFL in rushing for the second consecutive year and record the fifth-highest single-season rushing total in NFL history.

In 2019, the Titans offense finished third in the NFL in rushing (138.9 yards per game) with Henry leading the league in rushing yards (1,540). The offensive line protected NFL Comeback Player of the Year Ryan Tannehill as the veteran quarterback led the NFL with a 117.5 passer rating. Thirdround rookie Nate Davis started 15 consecutive games (including playoffs) at right quard.

In 2018, a season in which the offense implemented a new blocking scheme, the Titans used five different starting offensive line combinations due to injuries. Nevertheless, the Titans had the seventh-ranked rushing offense in the NFL (126.4 yards per game), as Henry finished second in the AFC with 1,059 rushing yards and placed third in the NFL with 12 rushing touchdowns. Left tackle Taylor Lewan was named to the Pro Bowl following the 2018 campaign.

Carter joined the Titans after three campaigns with the Atlanta Falcons. He spent 2015 and 2016 as Atlanta's assistant offensive line coach and 2017 as the running backs coach. The 2017 Falcons tied for the

NFL's seventh-best rushing average (4.30 yards per carry) and tied for the 11th-highest total of carries of at least 10 yards (50). Running backs Devonta Freeman and Tevin Coleman combined for 1,493 yards and 12 rushing touchdowns.

The offensive line for the 2016 NFC Champion Falcons protected NFL MVP quarterback Matt Ryan (4,944 passing yards and 38 touchdowns) and paved the way for the fifth-best rushing attack in the NFL (120.5 yards per game).

Prior to joining the Falcons, Carter was the offensive line/run game coach in 2014 at San Jose State, where the Spartans ran for 1,696 yards and 11 touchdowns while averaging 141.3 yards per game on the ground.

Carter tallied two seasons (2012-13) as the offensive quality control coach for the Seattle Seahawks, including Seattle's march to a Super Bowl XLVIII Championship at the end of the 2013 campaign.

Additionally, Carter had coaching stops at the University of San Diego (tight ends, 2009; offensive line, 2010-11), University of Redlands (offensive line, 2007-08), Wagner College (tight ends, 2006) and UCLA (undergraduate assistant, 2005). He played tight end, H-back and fullback at UCLA (2001-04).



A native of Downingtown, Pa., he is the grandson of Pro Football Hall of Fame defensive end Gino Marchetti, who spent 13 years with the Baltimore Colts.

He and his wife, Kristin, have two daughters: Kayla and Kamryn.

Keith Carter's Coaching Timeline:

2018-21: Offensive Line, Tennessee Titans
2017: Running Backs, Atlanta Falcons
2015-16: Assistant Offensive Line, Atlanta Falcons

2014: Offensive Line/Run Game, San Jose State
2012-13: Offensive Quality Control, Seattle Seahawks
2010-11: Offensive Line, University of San Diego
2009: Tight Ends, University of San Diego
2007-08: Offensive Line, University of Redlands

2006: Tight Ends, Wagner College2005: Undergraduate Assistant, UCLA

RYAN CROW

OUTSIDE LINEBACKERS

Ryan Crow is in his fourth season with the Titans and his first year as outside linebackers coach. He arrived in Tennessee in 2018 following seven seasons in the college coaching ranks. After serving as a defensive assistant for his first two seasons with the Titans, he was the assistant special teams coach in 2020.

In 2020, Crow assisted with a special teams unit that was forced to use three punters, two kickers and two long snappers in games. Punter Brett Kern's 59.5 percent (22 of 37) of punts placed inside the 20 was the best of any player with at least 30 punts in a season since 1991. Stephen Gostkowski's seven 50-yard field goals established a new franchise record, and Gostkowski's 46 extra points ranked fourth in club annals.

With Crow working on the defensive side of the ball from 2018 through 2019, the Titans ranked fifth in the NFL in scoring defense (19.8 points per game). The 2018 unit finished sixth in the league in passing defense (216.9 yards per game), and the 2019 Titans were eighth in third-down defense (36.3 percent).

In 2017, Crow was a graduate assistant at Ohio State, where he primarily worked with linebackers.

Prior to his time in Columbus, Crow spent three seasons at Baldwin Wallace University. He worked with the offensive line in 2014 and was promoted to offensive coordinator/offensive line coach for the 2015 and 2016 campaigns.

He also logged three years of experience at Purdue, beginning in 2011 as the Boilermakers assistant strength coach and then as a graduate assistant working with the offensive line from 2012-13.

A native of Findlay, Ohio, Crow went from a walk-on to a scholarship linebacker at Bowling Green State University (2007-10). He graduated from BGSU with a degree in exercise science in 2011 and joined the University of Florida for one spring as a strength intern.

He and his wife, Holly, reside in Nashville.



2021: Outside Linebackers, Tennessee Titans
2020: Assistant Special Teams, Tennessee Titans
2018-19: Defensive Assistant, Tennessee Titans
2017: Graduate Assistant/Defense, Ohio State

2015-16: Offensive Coordinator/Offensive Line Coach, Baldwin Wallace

University

2014: Offensive Line Coach, Baldwin Wallace University
 2012-13: Graduate Assistant/Offensive Line, Purdue
 2011: Assistant Strength & Conditioning Coach, Purdue

2011: Strength Intern, Florida

TONY DEWS

RUNNING BACKS

Tony Dews is in his fourth season with the Titans as running backs coach after spending 20 years in the college coaching ranks. He has experience coaching every offensive and defensive position group other than quarterbacks during his career.

From 2018 through 2020, Dews' first three seasons with the Titans, no NFL player had more rushing attempts, yards or touchdowns than Tennessee's Derrick Henry, who carried the football 896 times for 4,626 yards with 45 scores in that period.

The 2020 Titans fielded the NFL's second-ranked rushing offense (168.1 yards per game), while Henry became the first player since LaDainian Tomlinson (2006-07) to lead the NFL in rushing yards in consecutive years. Henry, who produced the eighth 2,000-yard rushing season in

league history, ranked fifth on the league's all-time single-season leaderboard and set a franchise record with 2,027 rushing yards. His 17 rushing touchdowns set a career high and finished as the second-best total in

franchise history behind Earl Campbell's 19 rushing touchdowns in 1979. Among a slew of accolades, Henry was named the Associated Press NFL Offensive Player of the Year.

In 2019, the Titans offense finished third in the NFL in rushing (138.9 yards per game). Henry was named to the Pro Bowl and added second-team Associated Press All-Pro honors after leading the NFL with 1,540 rushing yards, which also was the fourth-highest total in franchise history. With 16 rushing touchdowns, Henry tied for the NFL lead (Aaron Jones) and at the





time ranked second in team history (19 by Campbell in 1979). Over the final six games of the regular season plus three playoff appearances, Henry registered seven 100-yard games. During a three-game stretch (Dec. 29 at Houston, Jan. 4 at New England and Jan. 11 at Baltimore), he became the first player in NFL history to rush for at least 180 yards in three consecutive regular season and/or postseason games.

In 2018, the Titans finished with the NFL's seventh-ranked rushing offense (126.4 yards per game) after Dews helped implement a new scheme. Henry ranked second in the AFC with 1,059 rushing yards and third in the NFL with 12 rushing touchdowns. Henry's 238 rushing yards against Jacksonville on Dec. 6 set a new franchise record and made up the highest single-game total in the NFL since 2012. In the same game, Henry became the second player in NFL history (Tony Dorsett) with a 99-yard touchdown run.

Additionally, Dion Lewis' 517 rushing yards in 2018 were the second most of his career, and his 59 receptions and 400 receiving yards set career highs. Lewis' 917 scrimmage yards made up the second-highest total of his career.

In 2017, Dews was the running backs coach at West Virginia University. Under his tutelage, Justin Crawford totaled 1,061 rushing yards (5.6 avg.) and seven touchdowns, while the Mountaineers rushed for 1,954 yards as an offense.

The 2017 campaign was Dews' third stint at West Virginia. He originally arrived in Morgantown as a graduate assistant in 1999 and worked with the offensive line and defensive backs through 2001. Then, in 2007, he returned to coach the wide receivers.

Dews spent five years (2012-16) at the University of Arizona coaching wide receivers. He was a part of four consecutive bowl teams from 2012-15, and in 2016, three of his receivers averaged more than 15 yards per reception, while four had at least 20 receptions.

Dews coached tight ends at the University of Pittsburgh in 2011, following a three-year stint at Michigan as wide receivers coach (2008-10). He also spent time as the linebackers coach at UNLV (2006); special teams coordinator/tight ends (2005) and tackles/tight ends coach (2004) at Central Michigan; defensive line coach at Holy Cross (2003); offensive line coach at California (Pa.) (2002); and defensive line coach at Millersville (1998).

A native of Reston, Va., Dews played tight end at Liberty University from 1992-95 and was the Flames' leading receiver among tight ends his final two years. He graduated from Liberty in 1997 and earned a master's degree from West Virginia in 2001.

He and his wife, Tamika, have four daughters: Savannah, Sierra, Sydney and Sienna.

Tony Dews' Coaching Timeline:

2018-21: Running Backs, Tennessee Titans
2017: Running Backs, West Virginia
2012-16: Wide Receivers, University of Arizona

2011: Tight Ends/Recruiting Coordinator, University of Pittsburgh2008-10: Wide Receivers/Punt Team Coordinator, Michigan

2007: Wide Receivers, West Virginia2006: Linebackers/Special Teams, UNLV

2005: Special Teams Coordinator/Tight Ends, Central Michigan

2004: Tackles/Tight Ends, Central Michigan

2003: Defensive Line, Holy Cross2002: Offensive Line, California (Pa.)

1999-2001: Graduate Assistant/Offensive Line/Defensive Backs, West

Virginia

1998: Defensive Line, Millersville

MATT EDWARDS

ASSISTANT SPECIAL TEAMS

Matt Edwards is in his fourth season with the Titans and his third year as assistant special teams coach. He joined the team in 2018 after spending 15 years coaching in the college ranks.

Edwards returns to assistant special teams coach for 2021 after holding the title for each of his first two campaigns in Tennessee. He served as defensive assistant in 2020. The 2020 Titans defense ranked seventh in the NFL with 23 takeaways, which tied for the most by a Titans defense since 2013 (25). The unit also tallied 15 interceptions, which ranked seventh in the NFL and was the most by the Titans since 2012 (19).

With Edwards focused on special teams in 2019, the Titans tied New England for the NFL lead with four total blocked kicks and punts (three field goals and one extra point). It was the team's highest number of total blocks in its "Titans era" (1999 to present). Additionally, punter Brett Kern was named to his third consecutive Pro Bowl, and he added first-team Associated Press All-Pro honors. His 37 punts inside the 20 led the NFL, and his 43.1-yard net average ranked second in team history.

In 2018, the Titans became the first team in NFL history to average more than 30.0 yards per kickoff return, setting a new NFL record with a 32.0-yard average. Darius Jennings' 31.7-yard kickoff return average set a new individual franchise record. Kern ranked second in team history with a 41.7-yard net average and set a team record with 39 punts inside the 20. His 52.7 percent of punts (39 of 74) placed inside the 20 led the NFL.

The Titans had only nine special teams penalties in 2018, ranking second behind the Minnesota Vikings (eight).

In his 15 seasons of college coaching,

Edwards mentored 13 players who went on to play professional football. From 2014 through 2017, Edwards served as the defensive coordinator at Tiffin University. He helped Tiffin to consecutive winning seasons (8-3 in 2016 and 6-5 in 2017) in his final two years there. In 2017, the Dragons led the Great Lakes Intercollegiate Athletic Conference in sacks (3.0 per game) and tackles for loss (8.7 per game), ranking 19th and eighth, respectively, in all of Division II. Opposing offenses only managed to convert 31 percent of third downs, ranking second in the conference and 20th in Division II.

Edwards served as special teams coordinator and coached the defensive line at Florida Atlantic University in 2013. The FAU defense finished 11th nationally in total defense, broke four sack records and finished bowl eligible.

In 2011, Edwards returned to his alma mater and coached the Miami Redhawks' defensive ends for one season before taking on the responsibility of special teams coordinator and linebackers coach in 2012.

After beginning his coaching career in 2003 as the linebackers coach at the College of Wooster, Edwards spent the next seven seasons working



at Kent State, initially as a graduate assistant (2004-05) and then as the defensive line coach (2006-10).

Edwards played his college football at Miami (Ohio), where he served as a linebacker and defensive end and was named a team captain during his senior season. He earned his bachelor's degree in sport organization in 2002.

He and his wife, Mary, have four sons: Andrew, Luke, Nathan and William.

Matt Edwards' Coaching Timeline:

2021: Assistant Special Teams, Tennessee Titans
2020: Defensive Assistant, Tennessee Titans
2018-19: Assistant Special Teams, Tennessee Titans

2014-17: Defensive Coordinator, Tiffin

2013: Defensive Line/Special Teams Coordinator, Florida Atlantic2012: Linebackers/Special Teams Coordinator, Miami (Ohio)

2011: Defensive Ends, Miami (Ohio)2006-10: Defensive Line, Kent State

2004-05: Defensive Graduate Assistant/Video Coordinator, Kent State

2003: Linebackers, College of Wooster

ERIK FRAZIER

OFFENSIVE SKILL ASSISTANT

Erik Frazier is in his first season with the Titans in 2021 after spending seven years coaching in the college ranks.

Frazier has had three previous stints in the NFL as a participant in the Bill Walsh Diversity Coaching Fellowship program, including stops with the Kansas City Chiefs (2017), Minnesota Vikings (2018) and the New York Giants (2019).

From 2019 to 2020, Frazier was the wide receivers coach and passing game coordinator at Montana State. The 2019 Bobcats advanced to the FCS playoff semifinals and finished with a No. 4 national ranking, as wide receiver Kevin Kassis received third team All-Conference recognition. Wide receiver Travis Jonsen was a first team All-Big Sky All-Purpose selection prior to joining the Tampa Bay Buccaneers. The university's 2020 campaign was canceled due to the COVID-19 pandemic.

Frazier spent 2018 as the wide receivers coach at Western Illinois, where he helped construct a Leathernecks passing attack that produced three receivers with at least 600 receiving yards and three receivers with at least 40 catches. Senior Isaiah LeSure (615 receiving yards) was named second team All-Missouri Valley Football Conference, while junior receiver John Brunner (625 receiver yards) was named to the All-MVFC Newcomer Team.

Following a season as wide receivers coach at Dayton in 2016, Frazier worked as a graduate assistant at Northwestern University in 2017, helping the Wildcats finish second in the Big 10 West and ending the campaign as Music City Bowl champions.

From 2014 to 2015, he coached at Delaware Valley, initially as receivers coach in 2014 before adding quarterbacks to his responsibilities the

following season. Under Frazier's watch in 2014, wide receiver Rasheed Bailey earned first team All-MAC, first team All-America and Maxwell Award Tri-State Player of the Year honors prior to a professional career in

the NFL and CFL. In 2015, Delaware Valley wide receiver Tyler Bing was a second team All-MAC selection.

Frazier earned Division II All-America honors as a wide receiver and team captain at Kutztown University in 2011. During the same season he also won first team All-Pennsylvania State Athletic Conference and third team Don Hansen All-Region recognition, leading the team to its first PSAC championship in school history. In 2010, he was named second team All-PSAC and second team Daktronics All-Region.

He received his bachelor's degree in sports management from Kutztown in 2011, followed by a master's in policy studies from Delaware Valley in 2016.

Frazier is a native of Philadelphia, Pa., and married to Christina.

Erik Frazier's Coaching Timeline:

2021: Offensive Skill Assistant, Tennessee Titans

2019-20: Wide Receivers/Passing Game Coordinator, Montana State

2018: Wide Receivers, Western Illinois
2017: Graduate Assistant, Northwestern
2016: Wide Receivers, Dayton

2015: Quarterbacks/Wide Receivers, Delaware Valley

2014: Wide Receivers, Delaware Valley

MONDRAY GEE

STRENGTH AND CONDITIONING ASSISTANT

Mondray Gee enters his third season with the Titans, his 21st NFL season and his 22nd season in coaching.

Gee joined the Titans after spending nine seasons with the Seattle Seahawks (2010-18), where he served as an assistant strength and conditioning coach.

In 2020, Gee was part of a coaching staff that earned its second consecutive playoff appearance. The Titans won the 2020 AFC South title with an 11-5 record in the regular season, claiming their best record and first division title since going 13-3 in 2008. The 2019 Titans advanced to the AFC Championship Game for the first time since 2002.

During his time with the Seahawks, in conjunction with working with all of the players, Gee worked alongside the athletic training staff to conduct rehabilitation programs for players returning from injured reserve and/ or the team's physically unable to perform list. Gee helped manage the return to the field of nine injured players. He was in charge of the rookie orientation lifting program and organized the weekly wellness programs for the specialists. The Seahawks earned playoff berths in seven of his nine seasons there, including back-to-back Super Bowl appearances, a Super Bowl XLVII victory following the 2013 season, and an NFC title the following year. Collectively during his tenure in Seattle, the Seahawks won four NFC West titles, two NFC Championships, and won 10 or more games in six of nine seasons.

From 2008-09, Gee was a strength and conditioning assistant with the Green Bay Packers, working with players on improving power development, speed, recovery, regeneration and flexibility. His stint in Green Bay followed seven seasons (2001-07) with the Detroit Lions as a strength and conditioning assistant.

Gee also worked in many capacities at Michigan State from 1996 to 2001. With the Spartans, he assisted the strength and conditioning department and the football team, working with several future NFL and

NBA players. He worked as an intern as an undergrad and served as a graduate assistant from 2000-01.

In the summer of 1999, Gee interned for the Chicago Cubs Class A affiliate, the Lansing Lugnuts.

Gee earned a bachelor's degree in kinesiology education from Michigan State in 1999 and added a master's degree in athletic administration in 2002. In 2010, he achieved a Level 1 certification through USA Weightlifting, the governing body of the U.S. Olympic weightlifting team.

Gee, pronounced like the letter 'G,' served on the 2014 Gatorade advisory board along with fellow NFL strength coaches, athletic trainers and nutritionists.

His cousin, Karl Williams, played for the Tampa Bay Buccaneers and Arizona Cardinals.

He is a native of Detroit, Mich.

Mondray Gee's Coaching Timeline:

2019-21: Strength and Conditioning Assistant, Tennessee Titans
2010-18: Assistant Strength and Conditioning, Seattle Seahawks
2008-09: Strength and Conditioning Assistant, Green Bay Packers
2001-07: Strength and Conditioning Assistant, Detroit Lions

2000-01: Graduate Assistant, Strength & Conditioning, Michigan State

JIM HASLETT

INSIDE LINEBACKERS

Jim Haslett is in his second season with the Titans, his 26th season as an NFL coach and his 33rd overall year in coaching. Additionally, he was an NFL linebacker for nine years prior to his coaching career.

In 2020, inside linebacker Rashaan Evans started all 16 games for the second consecutive season and finished third on the defense with 96 tackles. Jayon Brown was leading the team with 76 total tackles and was on pace for a career high prior placed on injured reserve 10 games into the campaign.

Haslett (pronounced "HAZ-lett") arrived in Tennessee after most recently spending three seasons (2016-18) as the linebackers coach for the Cincinnati Bengals. He came to the Titans with 12 total seasons of NFL coordinating experience, and he has been an NFL head coach for seven campaigns, including a six-year run with the New Orleans Saints (2000-05) and an interim head coaching position with the St. Louis Rams in 2008. With New Orleans, he earned Associated Press Coach of the Years honors in 2000.

Haslett's tenure as defensive coordinator in Pittsburgh coincided with the first three seasons of current Titans head coach Mike Vrabel's playing career. They were together with the Steelers from 1997 through 1999.

Haslett holds the distinction of being the only person recognized as a College Football Hall of Fame member (as a player), an Associated Press NFL Defensive Rookie of the Year and an AP NFL Coach of the Year.

otball
r), an kie of Year.

The backers fought through a rails ranked sixth in the NFL in fear pages (211.2 yeards per game)

From 2017 to 2018, the Cincinnati linebackers fought through a rash of injuries. Nevertheless, the 2017 Bengals ranked sixth in the NFL in fewest yards per play (5.0), eighth against the pass (211.2 yards per game) and sixth in red-zone defense (46.4 percent). Vincent Rey (team-leading 84 tackles in 2017), Nick Vigil (77) and Vontaze Burfict (69) all finished in the top five on the team in tackles that season, despite missing a combined 13 games. Vigil then set a career high with 84 total stops in 2018.

In 2016, Haslett's first in Cincinnati, the linebackers helped the Bengals defense rank eighth in the NFL in fewest points allowed per game (19.7) and seventh in red-zone defense (51.0 touchdown percentage).

Haslett spent 2015 as a consultant to the Penn State University football program after five years (2010-14) as defensive coordinator with the Washington Football Team. In Washington, he worked under head coach Mike Shanahan for the first four seasons and head coach Jay Gruden for one campaign.

Haslett was head coach of the St. Louis Rams for the last 12 games of 2008, after opening the season as defensive coordinator. Once Scott Linehan was released after an 0-4 start, he directed the team's only two victories on the year.

Haslett's New Orleans record was 46-52, including 1-1 in postseason. He ranks third in Saints history in career wins. He was named Associated Press NFL Coach of the Year in 2000, when he took over the Saints and raised them from a 3-13 finish in 1999 to a 10-6 record and the NFC South title. The Saints' 31-28 wild card playoff win that season over St. Louis was the first postseason victory in New Orleans franchise history.

Haslett was also a head coach in the developmental United Football League in 2009, leading the Florida Tuskers to a 6-0 record before the team lost in overtime in the league championship game to a Las Vegas club coached by former New York Giants head coach Jim Fassel.

His first NFL coaching job was as linebackers coach for the Los Angeles Raiders (1993-94) before serving in the same capacity with the Saints in 1995. In 1996, the Saints promoted him to defensive coordinator, and he joined the Steelers the following season as coordinator.

He received his start in coaching at the University of Buffalo for three seasons (1988-90) before joining the World League of American Football's Sacramento Surge as defensive coordinator for two seasons (1991-92). A Pittsburgh native, Haslett was a four-time Little All-America defensive

player as a linebacker and defensive end at Indiana (Pa.) University. After entering the NFL as a player in 1979 as a second-round draft choice of the Buffalo Bills, he earned AP Defensive Rookie of the Year honors in 1979 and All-Pro honors in 1980. He played eight seasons (1979-86) for the Bills and later was named to the franchise's Silver Anniversary Team. He closed his playing career in 1987 with the N.Y. Jets.

He and his wife, Beth, have three children: Kelsey, Libby and Chase. Chase currently serves on the Dallas Cowboys coaching staff.

Jim Haslett's Coaching Timeline:

2020-21: Inside Linebackers, Tennessee Titans

2016-18: Linebackers, Cincinnati Bengals

2015: Football Consultant, Penn State University2010-14: Defensive Coordinator, Washington Redskins

2009: Head Coach, Florida Tuskers (UFL)

2008: Head Coach, St. Louis Rams (Final 12 games)

2006-08: Defensive Coordinator, St. Louis Rams 2000-05: Head Coach. New Orleans Saints

1997-99: Defensive Coordinator, Pittsburgh Steelers1996: Defensive Coordinator, New Orleans Saints

1995: Linebackers, New Orleans Saints1993-94: Linebackers, Los Angeles Raiders

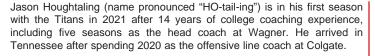
1991-92: Defensive Coordinator, Sacramento Surge (WLAF)

1989-90: Defensive Coordinator, University of Buffalo

1988: Linebackers, University of Buffalo

JASON HOUGHTALING

OFFENSIVE LINE ASSISTANT



Houghtaling had three different stints at Wagner, gaining experience as a running backs coach (2006), offensive line coach (2007-09), offensive coordinator (2011-12) and associate head coach/offensive coordinator (2014) prior to his tenure as head coach from 2015 to 2019.

During his time as Wagner's head coach, he coached 28 All-Northeast Conference selections, including Greg Senat, who he helped develop into a sixth-round pick in the 2018 NFL Draft by the Baltimore Ravens, and Matt Diaz, who was signed by the Titans as a rookie free agent in 2018. Houghtailing's teams also produced a two-time conference Defensive Player of the Year in Cam Gill and the nation's second-leading rusher in 2018 in Ryan Fulse.

In Houghtaling's three total seasons as Wagner's offensive coordinator, the Seahawks amassed a 16-6 NEC record with a pair of league titles.

Known as "Hoss" to players and fellow coaches, Houghtaling was a Wagner assistant coach from 2006 to 2009, before becoming head coach at Hudson Valley Community College in 2010. Following one season as head coach of the Vikings, he returned to Wagner as offensive coordinator in 2011, where he spent two seasons, including the 2012 NEC Championship campaign. He spent 2013 as the offensive coordinator at Cornell before heading back to Wagner the next season.

During the 2013 campaign at Cornell, Houghtaling coached quarterback Jeff Mathews, who led the Ivy League in attempts, completions and passing yards, before signing a rookie free agent contract with the Atlanta Falcons.

In 2012, Houghtaling tutored Wagner's record-setting quarterback Nick Doscher, who finished his career ranked first in school history and second in conference history with 8,404 yards of total offense. Doscher's

6,100 passing yards also established a team record. Additionally, the team's running back, Dominique Williams, would eventually enter the NFL.

A native of Windsor, N.Y., Houghtaling got his start in coaching at his high school alma mater, Windsor Central High School, where he spent two seasons working with the offensive line and linebackers. He then went to Milford Academy (Berlin, N.Y.) for two seasons as defensive coordinator, defensive line coach, and strength and conditioning coach.

A 2004 graduate of the University of Binghamton with a degree in history, Houghtaling earned a master's in education from Wagner in 2009. He originally attended Lafayette as a defensive lineman before injuries cut short his playing career and he transferred to Binghamton.

He and his wife, Mary, are the parents of two daughters: Abbie and Emma.

Jason Houghtaling's Coaching Timeline:

2021: Offensive Line Assistant, Tennessee Titans

2020: Offensive Line, Colgate **2015-19:** Head Coach, Wagner

2014: Associate Head Coach/Offensive Coordinator, Wagner

2013: Offensive Coordinator, Cornell
2011-12: Offensive Coordinator, Wagner
2010: Head Coach, Hudson Valley
2007-09: Offensive Line, Wagner
2006: Running Backs, Wagner

ZAK KUHR

INSIDE LINEBACKERS ASSISTANT

Zak Kuhr (pronounced "COOR") is in his second season coaching in the NFL. He was hired in 2020 as a quality control coach to work with the Titans defense and became the inside linebackers assistant in 2021.

Prior to joining the Titans, Kuhr spent the 2019 season at the University of Texas with head coach Tom Herman. The Longhorns finished with an 8-5 record, including a win in the Valero Alamo Bowl. They were 25th in the final Associated Press Top 25 rankings.

Kuhr was with head coach Everett Withers for two years at Texas State (2017-18). In his first season with the Bobcats, during which time he was the co-offensive coordinator and running backs coach, Texas State's offense averaged over 389 yards of total offense and nearly 23 points during the final five games after netting just 304 yards and 13.4 points per contest in the first seven games. Kuhr also coached a trio of running backs (Anthony Taylor, Anthony Smith and Robert Brown, Jr.) who combined for over 1,200 yards and five touchdowns. He was promoted to assistant head coach/offensive coordinator/running backs coach for the 2018 season.

Before his time at Texas State, Kuhr had a one-year stop in 2016 at Rutgers, where he was the Scarlet Knights' running backs coach.

After spending 2013 as a graduate assistant at Old Dominion, where he worked with the running backs and special teams, Kuhr completed two campaigns (2014-15) on the coaching staff at James Madison. He served as the co-offensive coordinator and running backs coach for the Dukes in 2015 after being hired as running backs coach the previous year. In 2015, James Madison finished with a 9-3 record, advanced to the second round of the FCS playoffs, leading the country in third-down efficiency (54 percent) while ranking second in scoring offense (44.3 points per game) and third in total offense (528.8 yards per game).

He was an intern under Urban Meyer at Ohio State for two seasons (2011-12), working with running backs and special teams units. It was there that he first worked with current Titans head coach Mike Vrabel, who was an

assistant for the Buckeyes at the time. Kuhr helped mentor running back Carlos Hyde, who went on to earn All-American honors.

A native of Jacksonville, Fla., Kuhr launched his coaching career in his hometown at a young age. He first worked as an assistant coach at Mandarin High School and Westside High School, where he served as offensive coordinator. He then spent two seasons (2009-10) as special teams coordinator at Edward Waters College.

Kuhr earned his bachelor's degree in sports management at Florida in 2013.

Zak Kuhr's Coaching Timeline:

2021: Inside Linebackers Assistant, Tennessee Titans

2020: Quality Control, Tennessee Titans

2019: Assistant Coach, Texas

2018: Assistant Head Coach/Offensive Coordinator/Running Backs,

Texas State

2017: Co-Offensive Coordinator/Running Backs, Texas State

2016: Running Backs, Rutgers

2015: Co-Offensive Coordinator/Running Backs, James Madison

2014: Running Backs, James Madison2013: Graduate Assistant, Old Dominion

2011-12: Intern, Ohio State

2009-10: Special Teams Coordinator, Edward Waters

ANTHONY MIDGET

SECONDARY

Anthony Midget is in his second year with the Titans as secondary coach and his eighth total season coaching in the NFL. He also has seven seasons of college coaching experience.

In 2020, Titans defense ranked seventh in the NFL with 15 interceptions. Cornerback Malcolm Butler's five combined interceptions in the regular season and postseason tied for fourth in the league. Meanwhile, safety Kevin Byard led the defense and set a career high with 111 tackles.

Prior to his arrival in Tennessee, Midget was Houston's secondary coach for two years (2018-19) following four seasons as the team's assistant secondary coach (2014-17).

In 2019, Midget directed a defensive backfield that incorporated several new pieces, helping the Texans capture their second consecutive AFC South title and their fourth in five years. They added safety Tashaun Gipson Sr. and cornerback Bradley Roby in free agency, while corners Vernon Hargreaves and Gareon Conley were acquired during the season. Meanwhile, safety Justin Reid continued to flourish in only his second NFL season.

In Midget's first season overseeing Houston's secondary in 2018, the Texans allowed 19.8 points per game, including an NFL-best 17.3 points

per game from Weeks 5-17. Reid quickly blossomed into an impact player in his rookie season, appearing in all 16 games and becoming the first rookie to post a stat line of 81 total tackles, three interceptions

(including one returned 101 yards for a touchdown), 10 passes defensed, one quarterback hit, two tackles for loss, one forced fumble, two fumble recoveries and seven special teams tackles since each stat became officially tracked by the NFL. Midget also helped veteran Kareem Jackson record the best season of his nine-year career with a career-high 17 passes defensed and two interceptions.

In 2017, Houston tied with Cincinnati, Miami and Pittsburgh for the NFL lead with three different defensive backs posting at least one interception and at least one sack—Jackson, Marcus Gilchrist and Eddie Pleasant. Houston had seven different players record an interception.

The Texans won back-to-back AFC South championships in 2015-16 and put together three consecutive winning seasons (2014-16) for the first time in franchise history. Houston's 7-1 record at home and 5-1 record in the division in 2016 both tied franchise records. The team also advanced to the AFC Divisional Round for the first time since 2012.



The Texans finished the 2016 season with the NFL's top-ranked defense for the first time in franchise history, surrendering an average of only 301.3 total net yards per game. They also gave up the fewest first downs (17.0) and second-fewest net passing yards (201.6) per game. Houston was the only team in the NFL to not allow a 300-yard passer in 2016. Safety Quintin Demps led all NFL safeties with a career-high six interceptions, which also tied for the second-most in a single season in Texans history. Cornerback A.J. Bouye set single-season career highs with 62 total tackles and 16 passes defensed, and he became the first player in team history with a pick in back-to-back postseason games.

In 2015, the Texans defense finished third in the NFL in net yards (310.2) and net passing yards allowed per game (210.4), tied for third in passes defensed (90) and tied for seventh in points allowed per game (19.6). The Texans also allowed the fifth-lowest opponent completion percentage (59.0) in the league. They led the league on third down (28.5 percent), surrendering the lowest opponent third-down percentage by any NFL team since the 2003 Titans (27.7).

In 2014, the Texans secondary was involved in 22 of Houston's 34 takeaways and had seven players with either a forced fumble, fumble recovery or interception. The group accounted for nine forced fumbles, five fumble recoveries, 16 interceptions and three interceptions returned for touchdowns.

Prior to joining the Texans, Midget spent the 2013 season at Penn State, where he held the role of safeties coach for head coach Bill O'Brien. In his lone year at the school, Penn State's pass defense efficiency ranked fifth in the Big Ten, and the Nittany Lions joined Ohio State as the only two teams to have three players rank in the top 20 of passes defensed in the conference.

From 2008 through 2012, Midget served as secondary coach and special teams coordinator (2008-11) before becoming defensive coordinator (2012)

at Georgia State. During his tenure, he worked with kick returner Albert Wilson, who led the Colonial Athletic Association with a 25.9 kickoff return average en route to being selected CAA Co-Special Teams Player of the Year in 2012. Midget was also instrumental in the development of punter Lain Vance, who was a third team All-American in 2010.

Midget joined the collegiate coaching ranks as a graduate assistant at Virginia Tech, his alma mater, helping the Hokies win the 2007 Atlantic Coast Conference title. He began his coaching career at Lake Worth (Fla.) High School, where he served as an assistant coach for four seasons (2003-06).

As a player, Midget was a four-year letterman and a three-year starter at cornerback at Virginia Tech. As a senior in 1999, he earned third team All-American honors and first team All-Big East honors, helping the Hokies reach the BCS National Championship Game. He also was named to the Big East All-Academic team and the Athletic Director's Honor Roll. Midget was selected by the Atlanta Falcons in the fifth round (134th overall) of the 2000 NFL Draft.

Midget and his wife, Tresica, have two daughters, Anaiya and Kaylin, and one son, Jalen.

Anthony Midget's Coaching Timeline:

2020-21: Secondary, Tennessee Titans **2018-19:** Secondary, Houston Texans

2014-17: Assistant Secondary, Houston Texans2013: Safeties, Penn State

2012: Defensive Coordinator, Georgia State

2008-11: Secondary/Special Teams Coordinator, Georgia State

2007: Graduate Assistant, Virginia Tech

2003-06: Assistant Coach, Lake Worth (Fla.) High School

ROB MOORE

WIDE RECEIVERS

Rob Moore is in his fourth season with the Titans as wide receivers coach, his 20th NFL season as a player or coach, and his 13th total season in coaching.

Under Moore's tutelage from 2019 to 2020, wide receiver A.J. Brown totaled 122 receptions for 2,126 yards (17.4 avg.) with 19 touchdown catches. Brown became the 11th player to reach 1,000 receiving yards in each of his first two NFL seasons, the first player to do so since Michael Thomas (2016-17), and the only player in Titans/Oilers history other than Bill Groman (1960-61) to accomplish the feat.

In 2020, Brown was selected to his first Pro Bowl after leading the team with 70 receptions, 1,075 receiving yards and 11 touchdown catches in 14 games (12 starts). He tied for fifth place in the NFL in touchdown receptions and joined Drew Bennett (11 in 2004) as the only players in the team's "Titans era" (since 1999) with 10 or more touchdown receptions in a season. Additionally, wide receiver Corey Davis set career highs with 984 receiving yards and five touchdowns and tied his career high with 65 catches.

In 2019, the Titans offense ranked fourth in the NFL in yards per play (6.12) and first in red zone efficiency (75.6 percent). Along the way, Moore helped Brown, a second-round draft pick, put together one of the best seasons by a rookie in franchise annals. Brown led the 2019 NFL rookie class in receiving yards (1,051), tied for the rookie lead in touchdown receptions (eight), and ranked fifth among rookies in receptions (52). Among all rookies in franchise history, Brown ranked third in receiving yards and fifth in receptions, and he tied for the third-highest receiving touchdown total. Among all NFL players in 2019—rookies and veterans—Brown

finished second in receiving average (20.2), behind only the Los Angeles Chargers' Mike Williams (20.4).

Moore oversaw the development of a youthful group in 2018 that included Davis in his second year and and third-year veteran Tajaé Sharpe. Davis led the offense with 65 receptions, 891 receiving yards and four touchdowns, seeing dramatic increases from his rookie campaign (34 catches for 375 yards). His yardage total ranked ninth among all AFC wide receivers.

Prior to arriving in Tennessee, Moore spent three seasons (2015-17) as the Oakland Raiders wide receivers coach. In Oakland, he worked with Amari Cooper and Michael Crabtree, who combined for 435 receptions, 5,446 receiving yards, 43 touchdowns and 17 100-yard games during their three seasons together. With seven touchdowns by Cooper and eight from Crabtree in 2017, the two became the first Raiders teammates since Tim Brown and Rick Dudley from 1997-99 to have at least five touchdown receptions apiece in three consecutive seasons.

In 2016, Cooper (1,153 yards) and Crabtree (1,003) became the first pair of Raiders wide receivers to surpass 1,000 receiving yards in the same season since 2001. Cooper became only the third player in NFL history to surpass 1,000 receiving yards and 70 receptions in each of his first two seasons (2015-16) in the league, joining Odell Beckham Jr. and Marques Colston.

In his first season in Oakland, Moore was charged with overseeing the rookie development of Cooper, the team's first-round draft selection in



2015. Cooper set franchise rookie records for receptions (72), receiving yards (1,070) and 100-yard games (five), and his reception total was the highest by any NFL wide receiver 21 years old or younger. Additionally, firstyear player and former undrafted wide receiver Seth Roberts accounted for five touchdown receptions.

After coaching five seasons at the collegiate level, Moore joined the Buffalo Bills in 2014 to help mentor a youthful wide receiving corps. Moore helped rookie Sammy Watkins, the team's fourth-overall pick in the 2014 NFL Draft, total 65 receptions for 982 yards and six touchdowns, setting the team's rookie records for receptions and yards. Second-year receiver Robert Woods set new personal bests with 65 catches for 699 yards and five touchdowns, while another young receiver, Chris Hogan, set career highs with 41 receptions, 426 yards and four touchdowns.

As wide receivers coach for four years at Syracuse (2010-13), Moore helped the Orange to three bowl victories. Under his tutelage, wide receiver Alec Lemon finished his career ranked first in the Orange record books for all-time receptions (201) and second in all-time receiving yards (1,780).

Moore got his start in coaching at Montclair (N.J.) High School from 2002-03, working with wide receivers, and in 2009, he became the wide receivers coach for Phoenix (Ariz.) Junior College. He also spent time working as a consultant for Protect Management and Athlete's Performance, training athletes for the NFL Draft, such as future draft picks Robert Meachem, Dwayne Bowe, Vernon Davis, Golden Tate and Arrelious Benn.

Moore played 12 years as a wide receiver in the NFL after being selected by the New York Jets in the first round of the 1990 Supplemental Draft. He spent five seasons with New York Jets (1990-94) and seven years with the Arizona Cardinals (1995-2001). His career totals included 153 games, 146 starts, 628 receptions, 9,368 receiving yards and 49 touchdowns. He was named to the Pro Bowl following the 1994 and 1997 campaigns, the latter of which he led the NFL with 1,584 receiving yards en route to being named All-Pro.

A native of Hempstead, N.Y., Moore played collegiately at Syracuse from 1987-89, starting all three seasons. He set team records for receiving yards per game (75.8) and career touchdown receptions (22) while going to three consecutive bowl games. He was on Syracuse's undefeated (11-0-1) team in 1987. In 1999, he was named to Syracuse's All-Century Team.

He is married to Candice and has five children: son Satchel and daughters Dakota, Savoy, Meadow and Charlie.

Rob Moore's Coaching Timeline:

2018-21: Wide Receivers, Tennessee Titans Wide Receivers, Oakland Raiders 2015-17: 2014: Wide Receivers, Buffalo Bills 2010-13: Wide Receivers, Syracuse

2009: Wide Receivers, Phoenix (Ariz.) JC

PAT O'HARA

QUARTERBACKS

Pat O'Hara is in his fourth season with the Titans as quarterbacks coach after spending the previous three seasons (2015-17) with the Houston

O'Hara brings a deep and varied set of experiences to the Titans, with a playing career as a quarterback that spanned 16 years in the NFL, World League and the Arena Football League. Additionally, he spent 10 years coaching in the AFL, including multiple stints as a head coach.

Under O'Hara's guidance in 2020, quarterback Ryan Tannehill ranked fifth in the NFL with a 106.5 passer rating, which was second in franchise history behind Tannehill's own 2019 record (117.5). Tannehill produced top-five numbers on several other franchise single-season lists in 2020, including 40 total touchdowns (first), 3,819 passing yards (third), 33 touchdown passes (tied for second), 65.5 completion percentage (fourth) and 7.9 yards per attempt (tied for fifth).

In 2019, O'Hara was part of a staff that turned the season around from a 2-4 start to the team's first AFC Championship Game appearance in 17 seasons. The Titans traded for Tannehill during the 2019 offseason, and in Week 7 he recorded his first start for the club. Tannehill subsequently set single-season franchise records and led the NFL with a 117.5 passer rating and a passing average of 9.6 yards per attempt. His passer rating was the fourth-highest figure in NFL history among qualifiers. Additionally, he set a club record and placed third in the NFL with a 70.3 completion percentage. He capped the season by winning the Associated Press Comeback Player of the Year Award in addition to Pro Bowl honors.

In 2018, O'Hara helped guide guarterback Marcus Mariota to a singleseason franchise record with a 68.9 completion percentage (228 of 331), shattering the previous record of 65.6 percent by Cody Carlson in 1992. Mariota also finished 2018 with a career-best average of 7.64 yards per attempt (2,528 passing yards), a career-best 357 rushing yards and a career-low eight interceptions. At Houston, he completed 22 of 23 passes to rank second in NFL history with a single-game completion rate of 95.7 percent.

In his time with the Texans, O'Hara was an offensive assistant and helped coach quarterbacks. In 2017, rookie quarterback Deshaun Watson completed 61.8 percent of his passes for 1,699 yards and 19

touchdowns in only seven games before suffering a season-ending injury. Watson set NFL records for most passing touchdowns (19) through a player's first seven career games in NFL history and most passing touchdowns (18 in Weeks 3-8) by a rookie over any five-game span in NFL history. Watson recorded three games with four-or-more passing touchdowns, joining Fran Tarkenton (1961) as the only rookies in NFL history to do so. He also became the fifth quarterback and first rookie in NFL history to have a five-game stretch of at least 225 passing yards and at least 20 rushing yards.

The Texans won the AFC South in 2015 and 2016 with back-to-back 9-7 records. In 2015, Houston became the first NFL team since 1950 to earn a trip to the postseason with four different starting quarterbacks winning at least one regular season game.

Before joining the Texans, O'Hara spent the 2014 AFL offseason as the director of player personnel for the Jacksonville Sharks, following 10 seasons coaching arena football. He was the head coach for the Los Angeles Avengers (2009), Tri-Cities Fever (AF2, 2009), Orlando Predators (2010-11) and New Orleans VooDoo (2012-14).

While still playing quarterback in the Arena League, O'Hara began his coaching career in 1996 as the quarterbacks coach at Point Loma High School in California. Two years later, he became the quarterbacks coach for New Smyrna Beach (Fla.) High School and was eventually named offensive coordinator at Olympia (Fla.) High School in 2001. O'Hara got his first AFL coaching job as the offensive coordinator of the Tampa Bay Storm in 2005 and held the unique position of a player-coach. Eventually, O'Hara retired as a player in 2007 and landed his first head coaching job with the Los Angeles Avengers (AFL) in 2009.



As a player, O'Hara spent six seasons in Orlando and helped lead the Predators to wins in ArenaBowls XII and XIV. He then joined the Toronto Phantoms in 2001 and the Tampa Bay Storm in 2003, helping lead the Storm to a win in ArenaBowl XVII.

O'Hara attended the University of Southern California, where he played quarterback for the Trojans under head coach Larry Smith. After Rodney Peete left in 1989, O'Hara was poised to take over as USC's starting quarterback until a knee injury ended his junior season just 10 days before the first game.

After graduating from USC with a degree in public administration, O'Hara was drafted by the Tampa Bay Buccaneers in the 10th round of the 1991 NFL Draft. Following the 1991 season, he was allocated to the World League of American Football's Ohio Glory. He then spent the 1992 and 1993 seasons with the San Diego Chargers before heading to training camp with the Washington Football Team in 1994.

O'Hara has done consulting work in the film industry, coordinating and choreographing football action scenes for movies such as "The Longest Yard," "Invincible," "We Are Marshall" and "The Game Plan." His work includes coaching actors Adam Sandler, Mark Wahlberg and Dwayne "The Rock" Johnson. He appeared on screen in "The Waterboy," "Any Given Sunday," and "The Game Plan."

O'Hara served as an analyst for CBS Sports Network on AFL broadcasts from 2014-18. Additionally, he has worked as a television football analyst for Spectrum Sports/Bright House Sports Network covering Florida High School football and served as the color analyst for the University of Central Florida IMG Radio Network.

A native of Santa Monica (Calif.), O'Hara and his wife, Billie, have two sons: Tyler and Trace.

Pat O'Hara's Coaching Timeline:

2018-21: Quarterbacks, Tennessee Titans

2017: Offensive Assistant/Quarterbacks, Houston Texans

2015-16: Offensive Assistant, Houston Texans

2014: Director of Player Personnel, Jacksonville Sharks (AFL)

2012-14: Head Coach, New Orleans VooDoo (AFL) 2010-11: Head Coach, Orlando Predators (AFL) Head Coach, Tri-Cities Fever (AF2) 2009: Head Coach, Los Angeles Avengers (AFL) 2009: 2007-08: Offensive Coordinator, Tampa Bay Storm (AFL) Offensive Coordinator, Tampa Bay Storm (AFL) 2005: 2001-03: Offensive Coordinator, Olympia (Fla.) High School 1998-00: Quarterbacks, New Smyrna Beach (Fla.) High School 1996: Quarterbacks, Point Loma (Calif.) High School

FRANK PIRAINO

STRENGTH AND CONDITIONING

Frank Piraino is in his third season as strength and conditioning coach with the Titans. He arrived in Tennessee with 16 years of experience in the collegiate ranks developing the strength and conditioning of athletes.

In 2020, Piraino was part of a coaching staff that earned its second consecutive playoff appearance. The Titans won the 2020 AFC South title with an 11-5 record in the regular season, claiming their best record and first division title since going 13-3 in 2008. The 2019 Titans advanced to the AFC Championship Game for the first time since 2002.

Piraino joined the Titans after serving as head strength and conditioning coach for football at Boston College, where he spent six total seasons (2013-18).

Piraino joined head coach Steve Addazio at Boston College after spending two seasons (2011-12) as his head strength and conditioning coach at Temple and one year as the head strength and conditioning coach for football at Marshall (2010).

He served on the strength and conditioning staff at the University of Florida for five years (2005-09), during a stretch when Florida won a pair of national championships (2006 and 2008) under head coach Urban Meyer.

Piraino also spent time at Notre Dame (2004), Michigan State (2003-04) and Walsh Jesuit (Cuyahoga Falls, Ohio) High School (2000-03), as well as an internship with the Cleveland Indians (2000-01).



A native of Cleveland, Ohio, Piraino earned his bachelor's degree at the University of Akron and later earned a master's degree from Michigan State.

He and his wife, Evan, have one son, Milo.

Frank Piraino's Coaching Timeline:

2019-21: Strength and Conditioning, Tennessee Titans
2013-18: Head Strength and Conditioning, Boston College
2011-12: Head Strength and Conditioning, Temple
2010: Head Strength and Conditioning, Marshall
2005-09: Strength and Conditioning, Florida
2004: Strength and Conditioning, Notre Dame

Graduate Assistant, Michigan State

2000-03: Assistant Coach, Walsh Jesuit (Cuyahoga Falls, Ohio) High

School

2003-04:

JIM SCHWARTZ

SENIOR DEFENSIVE ASSISTANT

Jim Schwartz is in his 28th NFL season and his 11th campaign with the Titans. He rejoined the team in 2021 as senior defensive assistant after previously serving on the staff from 1999 to 2008, including eight years as defensive coordinator.

Schwartz brings to the Titans 14 total years of experience as an NFL defensive coordinator and an additional four years as the head coach of the Detroit Lions (2009-13).

From 2016 to 2020, Schwartz was the defensive coordinator with the Philadelphia Eagles. During his five seasons in Philadelphia, the Eagles ranked third in third-down defense (35.9 percent), sixth in red-zone defense (52.7 percent), third in rushing defense (99.1 yards per game) and seventh in sacks (208).

In 2020, the Eagles defense ranked third in the NFL with 49 sacks, and in 2019, the team led the NFL in forcing three-and-out drives (27.5 percent). The defense featured a pair of Pro Bowl selections in defensive end Brandon Graham and defensive tackle Fletcher Cox.

In 2019, Philadelphia forced the highest percentage of opponent three-andout drives (27.5 pct.) in the NFL and ranked third in rushing defense (90.1 ypg), fourth in third-down defense (34.2 pct.) and 10th in yards allowed per game (331.7). Including playoffs, the Eagles allowed 17-or-fewer points in eight of the last 10 games of the season.

Philadelphia finished first in the league in red zone defense (44.6 pct.) and ranked sixth in third-down defense (35.3 pct.) and seventh in rushing defense (96.9 ypg) in 2018. Schwartz's defensive line, led by Cox, a first-team All-Pro with a career-high 10.5 sacks, produced more sacks (36.5) than any other defensive line in the NFL.

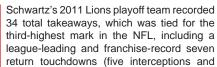
During the Super Bowl LII-winning campaign in 2017, the Eagles allowed the fewest rushing yards per game (79.2) in the NFL, ranked third in third-down defense (32.2 pct.) and produced the fourth-most takeaways (31). Philadelphia also allowed its fewest touchdowns (31) and rushing touchdowns (seven) since the 2008 campaign. In the playoffs, the defense played a pivotal role, surrendering only 10 points in the Divisional Round and seven points in the NFC Championship.

In 2016, Schwartz's first season with the Eagles, he guided the team's transition from a 3-4 to a 4-3 defensive and oversaw a unit that ranked third in the NFL in red zone defense (45.1 pct.). The defensive front featured two All-Pro honorees in Cox and Graham (led the NFL with 78 combined sacks, hurries and knockdowns) and Jordan Hicks led all NFL linebackers with five interceptions (career high).

In his lone season with the Buffalo Bills (2014), Schwartz directed a defense that notched a league-high 54.0 sacks and held opponents to a league-best 33.2 percent third-down conversion rate. The Bills ranked second in both scoring defense (16.9 ppg) and opponent quarterback rating (74.5). Schwartz also tutored a talented defensive line that saw Mario Williams (14.5), Marcell Dareus (10.0) and Jerry Hughes (10.0) set career highs in sacks, with Dareus, Williams and Kyle Williams collecting Pro Bowl honors at the end of the season.

Schwartz earned his first head coaching job in 2009, when he was hired by Detroit after the team went 0-16 in 2008. The Lions drafted Matthew Stafford in Schwartz's first offseason and the team saw steady improvement under his direction over the next three seasons, including a 10-6 record in 2011 that resulted in the team's first postseason appearance since the 1999 campaign.

In 2013, Detroit's defense led the league in opponent third-down conversion rate (30.3 pct.) and boasted the NFL's second-best red zone defense (161 points allowed and 38.1 pct. touchdown efficiency).



two fumbles). That year's defensive unit also finished third in the NFL in third-down conversion rate (67.3 pct.). Led by defensive end Cliff Avril and defensive tackle Ndamukong Suh, Detroit's defensive line accounted for 35.0 sacks, the fourth-most by a defensive line that season.

Prior to his tenure in Detroit, Schwartz spent 10 seasons with the Titans and served as the team's defensive coordinator from 2001-08. In those 10 seasons, the Titans made an appearance in Super Bowl XXXIV, played in two AFC Championship Games, captured three division titles and earned six playoff berths.

In Schwartz's eight-year run as Tennessee's defensive coordinator, Titans defenses boasted a number of Pro Bowl selections, including Keith Bulluck, Kevin Carter, Cortland Finnegan, Albert Haynesworth, Chris Hope, Jevon Kearse and Kyle Vanden Bosch.

From 2007-08, the Titans accumulated a 23-9 record in the regular season, including a league-best 13-3 mark in 2008. In those two seasons combined, Tennessee's defense ranked fifth in sacks (84.0), third in interceptions (42) and fourth in forced fumbles (39). Also during that span, the Titans surrendered the second-fewest points in the NFL (531) and the fourth fewest total yards in the league (9,363).

Before taking over as defensive coordinator, Schwartz served as Tennessee's linebackers and third-down package coach in 2000. That season, the Titans boasted the league's top third-down defense, as the unit allowed just a 30.8 percent conversion rate.

Schwartz was originally hired by the Titans in 1999 as a defensive assistant after serving in the same capacity for the Baltimore Ravens during the 1996-98 seasons.

After coaching in the college ranks for four years from 1989-1992, Schwartz entered the NFL in 1993 as a college/pro scout for the Cleveland Browns. While in Cleveland, he worked with then-Browns head coach Bill Belichick and members of the Cleveland personnel department, including George Kokinis, Michael Lombardi, Ozzie Newsome, Scott Pioli and Phil Savage.

A native of Baltimore, Md., Schwartz attended Georgetown University, where he was a four-year letter winner at linebacker and earned his degree in economics. In 1988, Schwartz was named a team captain for the Hoyas and earned Division III CoSIDA/GTE Academic All-America and All-America honors.

Schwartz and his wife, Kathy, have three children: Christian, Allison and Maria.

Jim Schwartz's Coaching Timeline:

2021: Senior Defensive Assistant, Tennessee Titans
2016-20: Defensive Coordinator, Philadelphia Eagles
2014: Defensive Coordinator, Buffalo Bills

2009-13: Head Coach, Detroit Lions

2001-08: Defensive Coordinator, Tennessee Titans
2000: Linebackers/Third Down, Tennessee Titans
1999: Defensive Assistant, Tennessee Titans
1996-98: Defensive Assistant, Baltimore Ravens
1993-95: College/Pro Scout, Cleveland Browns

1992: Linebackers, Colgate

1991: Secondary, North Carolina Central
1990: Graduate Assistant, Minnesota
1989: Graduate Assistant, Maryland



LUKE STECKEL

TIGHT ENDS

Luke Steckel is in his ninth season with the Titans and his eighth as an assistant coach. He was promoted to tight ends coach in 2021 following three years as offensive assistant.

In 2020, Steckel was part of an offensive staff that helped the Titans rank second overall (396.4 yards per game), second in rushing (168.1) and fourth in scoring (30.7 points per game).

In 2019, Steckel worked with the Titans wide receivers throughout the offseason and preseason. Second-round draft pick A.J. Brown would go on to lead the 2019 NFL rookie class in receiving yards (1,051), tie for the rookie lead in touchdown receptions (eight), rank fifth among rookies in receptions (52), and place second among all NFL players in receiving average (20.2).

During the 2019 regular season, Steckel's focus was on the quarterbacks. His work contributed to the success of the NFL's Comeback Player of the Year, Ryan Tannehill, who set single-season franchise records and led the NFL with a 117.5 passer rating and a passing average of 9.6 yards per attempt. The Titans offense ranked fourth in the NFL in yards per play (6.12) and first in red zone efficiency (75.6 percent).

In 2018, Steckel helped develop a youthful group of wide receivers. Second-year talent Corey Davis led the offense with 65 receptions, 891 receiving yards and four touchdowns, seeing dramatic increases from his rookie campaign (34 catches for 375 yards). His yardage total ranked ninth among all AFC wide receivers.

Steckel was initially hired by the Titans in 2013 as the assistant to the head coach and then began helping with the running backs the following year. In 2016, he worked with Arthur Smith and the tight ends, and in 2017, he served as assistant wide receivers coach.

Prior to joining the Titans, Steckel spent four seasons with the Cleveland Browns as the assistant to the head coach. In that capacity, he handled a variety of duties for the head coach and the coaching staff.





Steckel was a three-year letterman as a linebacker at Princeton (2004-06), where he earned a degree in political economy. As a senior, he served as team captain and led the Tigers to a 9-1 record and the Ivy League Championship.

Born in Boston, he is the son of former Titans offensive coordinator Les Steckel. Luke Steckel went to Brentwood (Tenn.) High School, where he helped the team to a 5A State Championship as team captain in his senior season.

He and his wife, Lindsay, reside in Nashville.

Luke Steckel's Coaching Timeline:

2021: Tight Ends, Tennessee Titans

2018-20: Offensive Assistant, Tennessee Titans
2017: Assistant Wide Receivers, Tennessee Titans
2014-16: Offensive Assistant, Tennessee Titans

2013: Assistant to the Head Coach, Tennessee Titans2009-12: Assistant to the Head Coach, Cleveland Browns

JOHN STREICHER

COORDINATOR OF FOOTBALL DEVELOPMENT

John Streicher is in his fourth season with the Titans and his second season as coordinator of football development. He joined the club in 2018 as the assistant to head coach Mike Vrabel.

In 2020, Streicher was part of a coaching staff that earned its second consecutive playoff appearance under Mike Vrabel, whose 31 total wins and .596 winning percentage (31-21) from 2018 to 2020, including the regular season and postseason, each tied Jack Pardee's results (31-21 from 1990 to 1992) for the best in franchise history over a head coach's first three seasons. The Titans won the 2020 AFC South title with an 11-5 record in the regular season, claiming their best record and first division title since going 13-3 in 2008. The 2019 Titans advanced to the AFC Championship Game for the first time since 2002.

Prior to his arrival in Tennessee, Streicher spent two years (2016-17) as Texas State's director of football operations. There he managed the day-to-day operations of the program and oversaw recruiting under Bobcats head coach Everett Withers.

From 2014-15, Streicher served on James Madison's football staff. He was promoted to the director of football operations and player personnel in 2015 after originally joining JMU as special assistant to the head coach.

Streicher went to James Madison after spending six seasons on the football staff at Ohio State. He worked the first four years as an equipment manager and his final two years as a student assistant with the defensive staff.



A native of Cincinnati, Ohio, Streicher earned his bachelor's degree in 2012 and his master's degrees in 2014 at Ohio State.

He and his wife, Caroline, reside in Nashville.

John Streicher's Coaching Timeline:

2020-21: Coordinator of Football Development, Tennessee Titans

2018-19: Assistant to Head Coach, Tennessee Titans **2016-17:** Director of Football Operations, Texas State

2015: Director of Football Operations and Player Personnel, James

Madison

2014: Special Assistant to the Head Coach, James Madison

2012-13: Student Assistant/Defense, Ohio State

MIKE SULLIVAN

ASSISTANT OFFENSIVE LINE

Mike Sullivan is in his 19th year as an NFL coach and his eighth season with the Titans. He has worked with the Titans offensive line since joining the club in 2014. Having played the position for a number of years within the NFL, Sullivan brings experience and insight to his position.

In 2020, while using three different starting left tackles, the Titans had the NFL's second-ranked rushing offense (168.1 yards per game), and the unit's 25 sacks allowed was the sixth-best number in the league. Three of the team's regulars on the offensive line by the end of the season established new career highs in starts: right tackle Dennis Kelly (16), left tackle David Quessenberry (six) and right guard Nate Davis (16). The unit helped Derrick Henry lead the NFL in rushing (2,027 yards) for the second consecutive year and record the fifth-highest single-season rushing total in NFL history.

In 2019, the Titans offense finished third in the NFL in rushing (138.9 yards per game) with Henry leading the league in rushing (1,540 yards). The offensive line protected NFL Comeback Player of the Year Ryan Tannehill as the veteran quarterback led the NFL with a 117.5 passer rating. Thirdround rookie Nate Davis started 15 consecutive games (including playoffs) at right guard.

In 2018, Sullivan's efforts with the offensive line contributed to the NFL's seventh-ranked rushing offense (126.4 yards per game), despite the team utilizing five different starting line combinations due to injuries. Henry finished second in the AFC with 1,059 rushing yards and placed third in the NFL with 12 rushing touchdowns. Left tackle Taylor Lewan was named to his third consecutive Pro Bowl following the 2018 campaign.

In 2016, the revamped Titans offensive line gained a reputation as one of the best lines in the NFL. Lewan earned his first Pro Bowl berth while rookie right tackle Jack Conklin earned first-team Associated Press All-Pro honors. The line paved the way for the AFC's leading rusher, DeMarco Murray (1,287 rushing yards), and allowed the seventh-lowest sack total in the NFL (28).

In his first two years (2014-15), the offensive line group dealt with a myriad of injuries, which forced a number of different starting combinations during his time working with the group. Despite some of the hardships, Lewan earned All-Rookie honors from the Pro Football Writers of America for his play in limited starts in 2014.

In 2013, Sullivan coached two of the Cleveland Browns linemen to Pro Bowl selections – tackle Joe Thomas and center Alex Mack.

Sullivan's third stint with the Browns was preceded by four seasons as an offensive line coach for the San Diego Chargers. His coaching helped lead the Chargers offensive unit to average 1,640 rushing yards and 13

rushing touchdowns per season. He also guided guard Kris Dielman to three Pro Bowl selections (2009, 2010, 2011) and Louis Vasquez to PFW/PFWA All-Rookie team in 2009.

Prior to joining the Chargers, Sullivan coached for the Browns on two separate occasions: first from 2001-04 as an assistant offensive line coach and then from 2007-08 as offensive line coach. His second stint with the team helped produce two consecutive Pro Bowl selections for Thomas.

Sullivan also has three seasons of college coaching experience, first as a graduate assistant for his alma mater, the University of Miami (Fla.), in 2000 and then as the offensive line coach for Western Michigan from 2005-06. His coaching career began abroad in 1997, his first of five campaigns coaching in Germany, France and Spain for teams within the European Federation of American Football.

A four-year starter (48 games) for the Miami Hurricanes from 1987-90, Sullivan played both guard and tackle collegiately before being drafted in the sixth round of the 1991 NFL Draft by the Dallas Cowboys. He was a member of two National Title teams in 1987 and 1989 and was inducted into the University of Miami Sports Hall of Fame in 2009. Sullivan would go on to play a total of 48 NFL games, all for the Tampa Bay Buccaneers from 1992-95.

A Chicago native and graduate of St. Francis de Sales High School, he was inducted into the Chicago Catholic League Hall of Fame in April 2020.

He and his wife, Carole, have three children: daughter Teagan and sons Patrick and John.

Mike Sullivan's Coaching Timeline:

2019-21: Assistant Offensive Line, Tennessee Titans
2018: Offensive Assistant, Tennessee Titans
2014-17: Assistant Offensive Line, Tennessee Titans
2013: Offensive Line, Cleveland Browns
2009-12: Offensive Line, San Diego Chargers
2007-08: Offensive Line, Cleveland Browns
2005-06: Offensive Line, Western Michigan University

2001-04: Assistant Offensive Line, Cleveland Browns2000: Graduate Assistant, University of Miami (Fla.)

KENECHI UDEZE

DEFENSIVE LINE ASSISTANT

Kenechi Udeze is in his first season with the Titans and his second full season as a coach in the NFL. He additionally has five years of NFL playing experience and 10 years coaching in the college ranks.

Udeze's previous NFL coaching experience came in 2012, when he was the assistant defensive line coach with the Seattle Seahawks. He also had two stints in the NFL as a participant in the Bill Walsh Diversity Coaching Fellowship program, working with the defensive lines during training camp and preseason with the Minnesota Vikings (2013) and the Buffalo Bills (2015).

Udeze joined the Titans after spending the 2020 season as the linebackers coach at Vanderbilt University.

In 2019, he was a defensive analyst for Louisiana State University and defensive coordinator Dave Aranda during the team's 15-0 campaign. The Tigers, who capped the season with a victory over Clemson in the College Football Playoff title game, finished the season ranked fifth nationally with 17 interceptions and placed 15th in turnover margin.

Prior to joining LSU, Udeze served on the staff at his alma mater, the University of Southern California, from 2015-18. He first joined the coaching staff as an assistant strength and conditioning coach in 2015 and then coached the defensive line for the next three seasons.

In 2017, USC led the nation in sacks (46) and was fourth nationally in red zone defense. Defensive lineman Rasheem Green was an All-Pac-12 first-team choice and was a third-round pick in the 2018 NFL Draft.

He began his coaching career as an assistant strength and conditioning coach at Washington from 2009 to 2011, also working with the defensive line during his time there. He then went to the Seahawks in 2013, followed by a season as the assistant strength and conditioning coach at the University of Pittsburgh.

As a player, Udeze was selected by the Minnesota Vikings in the first round (20th overall) of the 2004 NFL Draft. He started 47 of 51 games in his four years (2004-07) with the Vikings, compiling 117 tackles, 11 sacks, three fumble recoveries and two forced fumbles.

In 2008, Udeze was diagnosed with acute lymphoblastic leukemia and spent the season on injured reserve. After receiving chemotherapy and a bone marrow transplant from his brother, he was voted by his Vikings teammates as the club recipient of the 2008 NFL Ed Block Courage Award. As a result of the cancer and treatment, he retired in 2009 and immediately launched his coaching career at Washington.

A native of Los Angeles, Udeze was a starter at defensive end for the University of Southern California from 2001 to 2003. He tied an NCAA record with 14 forced fumbles and also produced 135 tackles, 51 tackles for loss, 28 sacks and three fumble recoveries during his career. As a senior in 2003, he earned consensus first team All-America honors during the Trojans' national championship run, leading the nation with 16.5 sacks and ranking fourth with 26 tackles for loss. He later received his bachelor's degree in sociology from USC in 2010.

He and his wife, Katherine, have a daughter, Bailey.

Kenechi Udeze's Coaching Timeline:

2021: Defensive Line Assistant, Tennessee Titans

2020: Linebackers, Vanderbilt

2019: Defensive Analyst, Louisiana State **2016-18:** Defensive Line, Southern California

2015: Assistant Strength and Conditioning, Southern California2014: Assistant Strength and Conditioning, University of Pittsburgh

2012: Assistant Defensive Line, Seattle Seahawks

2009-11: Assistant Strength and Conditioning, University of Washington

TERRELL WILLIAMS

DEFENSIVE LINE

Terrell Williams is in his fourth season with the Titans as defensive line coach. It is his 24th season in coaching and his 10th campaign in the NFL.

Under Williams' guidance, defensive tackle Jeffery Simmons continued to emerge as one of the NFL's top young talents in 2020. Simmons ranked second on the team with 19 quarterback pressures and became the first player in the franchise's "Titans era" (since 1999) to post at least three fumble recoveries, three sacks and five passes defensed in the same season.

In 2019, Williams helped acclimate Simmons to the NFL as a first-round pick, while veteran Jurrell Casey earned his fifth consecutive Pro Bowl berth after posting five sacks and a team-high 30 quarterback pressures. The Titans rebounded from a 2-4 start to make the franchise's first AFC Championship Game in 17 years.


In Williams' first season with the Titans, Casey was named to the Pro Bowl after leading the defense with seven sacks. The Titans defense ranked eighth overall (333.4 yards per game), third in points allowed (18.9 per

game), 10th on third down (36.6 percent) and second in the red zone (44.7 touchdown percentage).

Prior to his arrival in Tennessee, Williams'

most recent stop was three years (2015-17) with the Miami Dolphins coaching the defensive line. During Williams' three seasons with the Dolphins, defensive end Cameron Wake tallied 29 sacks, which was the eighth-highest total by a player in that period, while Ndamukong Suh totaled the eighth-highest number of sacks (15.5) among defensive tackles. Wake's nine forced fumbles tied for fifth in the NFL over the same span.

In 2016, Williams helped the Dolphins to their most successful season in eight years, winning 10 games and earning their first playoff berth since 2008. Both Suh and Wake earned Pro Bowl selections. Wake returned from an Achilles injury at 34 years old and had one of the most dominant seasons of his eight-year NFL career, finishing third in the AFC and tied for sixth in the NFL with 11.5 sacks. Miami won nine of its final 11 games, and in those 11 contests, Wake was second in the NFL with 10.5 sacks. Suh





posted five sacks, and his 72 total tackles set a career high and ranked third among all interior defensive linemen in the league.

In 2015, Williams' first season with Miami, he helped the Dolphins defensive line become one of just four NFL teams to have three players with at least six sacks – seven by Wake, six by Suh and 7.5 by defensive end Olivier Vernon. Wake posted four sacks in a win at Tennessee (10/18), tied for the fifth-most sacks in a single game in club history. Vernon finished the 2015 campaign with 36 quarterback hits, the third-most in the NFL, and tied for fourth among all players with 18 tackles for loss. Among all defensive tackles, Suh was second with 11.5 tackles for loss. He also was tied for fourth among players at his position with 20 quarterback hits.

Williams spent three seasons as the defensive line coach for the Oakland Raiders (2012-14). In 2014, Williams' unit helped the defense rank eighth in the NFL in fewest rushing yards allowed per play (3.97) and finished second in the NFL in stuffs (tackles recorded at or behind the line of scrimmage) with 54.

Prior to joining the Raiders, Williams spent two seasons (2010-11) as defensive line coach at Texas A&M. During his tenure, the Aggies advanced to a pair of bowl games, including a win over Northwestern in the Meineke Car Care Bowl of Texas in 2011. The Aggies led the nation with 51 sacks in 2011 and finished third nationally with an average of eight tackles for loss per game. In 2010, Williams helped lead the Aggies to a share of the program's first Big 12 South crown in more than a decade and a berth in the Cotton Bowl.

From 2006 through 2009, Williams was the defensive line coach at Purdue. During his time with the Boilermakers, he coached the entire line each year with the exception of 2008, when he focused solely on the defensive end position. Williams tutored future NFL lineman Anthony Spencer, who led the NCAA in tackles for loss and was a first team All-American before becoming a first-round pick of the Dallas Cowboys. He also coached future NFL players Cliff Avril, Alex McGee, Mike Neal, Ryan Kerrigan, Kawann Short and Ryan Baker.

Williams coached the defensive line at Akron from 2004 through 2005. During that period, the Zips won the Mid-American Conference Championship Game (2005) and played in the Motor City Bowl, both marking firsts in program history. Williams spent two years (2002-03) as the defensive line coach at Youngstown State and served on the coaching staff at North Carolina A&T from 1999-2001. He got his start in coaching working with the defensive line at Fort Scott Community College during the 1998 season.

Williams had three summer internships in the NFL during his college coaching tenure. During the summer of 1999, he assisted the Jacksonville Jaguars with the defensive line, and he had a similar role with the Seattle Seahawks in 2007 and with the Dallas Cowboys in 2008.

A native of Los Angeles, Williams played nose guard at East Carolina and helped the Pirates to a Liberty Bowl victory over Stanford in 1995. He transferred to East Carolina from West Los Angeles College and earned a bachelor's degree in communications with a minor in history.

He and his wife, Tifini, have two sons: Tahj and Tyson, who passed away in 2012.

Terrell Williams' Coaching Timeline:

2018-21: Defensive Line, Tennessee Titans
2015-17: Defensive Line, Miami Dolphins
2012-14: Defensive Line, Oakland Raiders
2010-11: Defensive Line, Texas A&M
2006-09: Defensive Line, Purdue
2004-05: Defensive Line, Akron

2002-03: Defensive Line, Youngstown State1999-2001: Defensive Line, North Carolina A&T1998: Defensive Line, Fort Scott CC



VETERANS AND DRAFT PICKS

Tennessee Titans 2021 Media Guide Veterans and Draft Picks

22. Adenyi, Ola OLB 6-1 248 91/29/7 4 Toledo For Bend County, Texas FA21	TENNESSEE TITANS ALPHABETICAL ROSTER									
73 Adams, Paul T 6.5 315 517/95 1 Missouri Nashurik, Tunn. FA-20	NO.	NAME	POS.	HT.	WT.	BIRTHDATE	E EXP.	COLLEGE	HOMETOWN	ACQUIRED
88	73	Adams, Paul	Т	6-5	315					
67 Barbon, Cameron R 6 4 288 82/19/7 R Iowa Ottoonnoon Cong. Oka FA-21 53 Bello, B.J. LB 6-3 229 10/31/94 4 Illinois State New Lenox, Ill. FA-21 43 Bollo, B.J. LB 6-3 229 10/31/94 4 Illinois State New Lenox, Ill. FA-21 48 Blasingame, Khari FARPB 6-0 19 7/22/95 3 Duke Statesville, NLC. FA-20 18 Brezze, Bardy 6-0 19 7/22/95 3 Duke Statesville, NLC. FA-20 18 Brewer, Aaron GC 6-1 226 60/3097 3 Mississippi State Dalles, Texas FA-20 18 Brown, Fred WR 6-1 195 60/3097 3 Mississippi State Dalles, Texas Dalles, Texas <td>92</td> <td>Adeniyi, Ola</td> <td>OLB</td> <td>6-1</td> <td>248</td> <td>9/12/97</td> <td>4</td> <td>Toledo</td> <td>Fort Bend County, Texas</td> <td>FA-'21</td>	92	Adeniyi, Ola	OLB	6-1	248	9/12/97	4	Toledo	Fort Bend County, Texas	FA-'21
13 Batton, Cameron WR 5-8 175 12/20/95 4 Texas Tech Oklahomo City, Okla. FA-18	96	Autry, Denico	DL	6-5	285	7/15/90	8	Mississippi State	Albemarle, N.C.	UFA (IND)-'21
Section Sect	67	Banwart, Cole	G	6-4	298	8/21/97	R	lowa	Ottosen, Iowa	FA-'21
Blasingame, Khair FB/RB 6-0 233 71/396 3 Vanderbilt New Marked, Ala. FA/19	13	Batson, Cameron	WR	5-8	175	12/20/95	4	Texas Tech	Oklahoma City, Okla.	FA-'18
39 Sorders, Breon	53	Bello, B.J.	LB	6-3	229	10/31/94	4	Illinois State	New Lenox, III.	FA-'21
33 Breze, Brady S	41	Blasingame, Khari		6-0	233	7/1/96	3	Vanderbilt		
Ele Brewer, Aaron G/C 6-1 224 10/28/87 2 Texas State Dallas, Texas FA-20 22 Brown, Fred WR 6-1 195 12/1/33 2 Mississippi Statfvelle, Miss. D2-19 32 Brown, Fred WR 6-1 195 12/1/33 2 Mississippi State Lackson, Miss. FA-21 31 Byard, Kevin S 5-11 212 2/16/98 6 Middle Tennessee State Luthonia, Ga. D3-16 44 Carter, Tory FB 6-0 229 3/16/99 R Louisiana State Valdosta, Ga. FA-21 78 Coor, Adam G 6-5 294 11/14/94 R Michigan Fowferville, Mich. FA-21 20 Cruikshank, Dane DB 6-1 209 4/27/95 4 Arizona Chino-Hills, Calif. D5-18 40 Duyree, Bud OLB 6-2 294 1/11/94 1 Illinois <td< td=""><td></td><td>•</td><td></td><td>6-0</td><td></td><td>7/22/95</td><td>3</td><td>Duke</td><td>,</td><td></td></td<>		•		6-0		7/22/95	3	Duke	,	
11 Brown, A.J. WR 6-1 226 6/30/97 3 Mississippi Starkville, Miss D2-19	33		S	6-0	197	10/9/97	R	Oregon	-	D6b-'21
82 Brown, Fred WR 6-1 195 121/193 2 Mississippi State Jackson, Miss. FA-21 31 Byard, Kevin S 5-11 212 817/83 6 Middle Tennessee State Lithonia, Ga. D3-16 47 Carter, Tory FB 8-0 229 316/99 R Lusiana State Valdosta, Ga. FA-21 76 Coon, Adam G 6-5 294 117/4994 R Michigan Fowerville, Mich. FA-21 76 Coon, Adam G 6-5 294 117/4994 R Michigan Fowerville, Mich. FA-21 60 Cox, Morgan LS 6-6 233 428/96 21 Tennessee Collieville, Fann. UFA (BAL)-21 80 Olzuri, Christian T 6-6 30 A17/1994 1 Illinois Uninotown, Ohio FA-21 40 Dupree, Bud OLB 6-4 269 2/12/93 7 Kentucky Irviniton, Ga. UFA (PTP-21 50 Evans, Darrynton RB 5-10 <td></td> <td>· · · · · · · · · · · · · · · · · · ·</td> <td></td> <td></td> <td></td> <td></td> <td></td> <td></td> <td>·</td> <td></td>		· · · · · · · · · · · · · · · · · · ·							·	
55 Brown, Jayon LB 6-0 226 22,805 5 UCLA Long Beach, Calif. D5-17 31 Byard, Kewn S 5-11 212 817/89 R Louisiana State Valdosta, Ga. P3-16 44 Carter, Tory FB 6-0 229 316/99 R Louisiana State Valdosta, Ga. FA-21 780 Coon, Adam G 6-5 294 11/14/94 R Mchigan Fowlerville, Mich. FA-21 46 Cox, Morgan LS 6-4 233 42/87/86 12 Tennessee Colliverille, Mich. FA-21 61 Davis, Nate G 6-3 316 92/39/86 3 Charlotte Ashburn, Va. D3-19 48 Dupree, Bud OLB 6-4 289 21/293 7 Kentucky Invinton, Ga. UFA (PIT)-21 54 Evans, Rashaan LB 6-2 232 11/18/85 4 Alabama Aubtama Au								• • •		
31 Byard, Kevin S		·							•	
44									•	
97 Coley, Trevon 97 Coley, Trevon 97 Coley, Trevon 98 G-55 994 111/14/94 R 98 Michigan 18 G-57 98 Coox, Adam 98 G-55 994 111/14/94 R 18 Michigan 19 Fowlerville, Mich. 19 Fowlerville, Mich. 19 Gruikshank, Dane 19 G-64 19 42/785 A 19 Arizona 19 Collierville, Tenn. 19 Collierville, Mich. 20 Collierville, Mich. 21 Collierville, Mich. 22 Collierville, Mich. 23 Collierville, Mich. 24 Collierville, Mich. 25 Collierville, Mich. 26 Collierville, Mich. 26 Collierville, Mich. 27 Collierville, Mich. 27 Collierville, Mich. 28 Collierville, Mich. 29 Collierville, Mich. 20 Collierville, Mich. 20 Collierville, Mich. 20 Collierville, Mich. 20 Collierville, Mich. 26 Colliervi		•								
Transport Tran										
48 Cox, Morgan LS 6-4 233 4/26/86 12 Tennessee Collishant, Dane IDB 6-1 209 4/27/86 64 Davis, Nate G 6-3 316 9/23/96 3 Charlotte Ashburn, Va. D3-19 690 Disuro, Christian T 6-6 300 11/11/194 1 Illinois Univortown, Ohio FA-21 48 Dupree, Bud OLB 6-4 269 21/29/3 7 Kentucky Invintion, Ga. LFA (PIT)-21 48 Degree, Barrynton RB 6-10 203 7/998 2 Appalachian State Oak Hill, Fla. D3-20 5 Evans, Rashan LB 6-2 223 11/19/98 R Virginia Tech Maiden, N.C. UFA (PIT)-21 12 Farley, Matthias S 5-511 209 7/15/59 4 Harbard Charlotte, N.C. UFA (NV)-21 86 Firkser, Anthony TE 6-2 246 2/19/95 4 Harvard Manalapan, N.J. FA-21 4 Forri		•							•	
29 Cruikshank, Dane DB 6-1 209 4/27/95 4 Arizona Chino Hills, Calif. D5-18								-	•	
64 Davis, Nate G 6-3 316 9/23/96 3 Charlotte Ashburn, Va. D3-19 950 DiLauro, Christian T 6-6 300 11/11/94 1 Illinois Uniontown, Ohio FA-21 48 Dupree, Bud OLB 6-4 269 21/12/93 7 Kentucky Invintion, Ga. UFA (PIT)-21 320 Evans, Darrynton RB 5-10 203 7/19/98 2 Appalachian State Oak Hill, Fila. D3-20 44 Evans, Rashaan LB 6-2 221 11/8/95 4 Alabama Auburn, Ala. D1-18 3 Farley, Caleb CB 6-2 296 21/79/8 R Virginia Tech Maiden, N.C. D1-21 16 Firkser, Anthony TE 6-2 246 21/9/95 4 Harvard Manalapan, N.J. FA-21 16 Firkser, Anthony TE 6-2 208 12/17/97 R Louisvalle Farrington Hillis, Milk,		, 0							·	
Separate Process Pro		•							•	
Mathematical Number									•	
230 Evans, Darrynton RB 6-10 203 7/9/98 2 Appalachian State Oak Hill, Fla, D3-'20		•							·	
54 Evans, Rashaan LB 6-2 232 11/8/95 4 Alabama Auburn, Ala D1-'18 3 Farley, Caleb CB CB 197 11/2/98 R Virginia Tech Maiden, N.C. UFA (NYJ)-'21 21 Farley, Mathias S 5-11 299 71/5/92 6 Notre Dame Charlotte, N.C. UFA (NYJ)-'21 186 Firkser, Anthony TE 6-2 246 2/19/95 4 Harvard Manalapan, N.J. FA-'18 10 Fitzpatrick, Dez WR 6-2 208 12/17/97 R Louisvile Farmington Hills, Mich. D4-'21 42 Forristall, Miller TE 6-5 239 3/11/98 R Alabama Cartersville, Ga. FA-'21 4 Haubeli, Blake K 6-4 233 4/5/99 R Ohio State Bufflow, NY. FA-'21 78d Hamilton IV, Woodrow DT 6-3 315 12/20/92 3 Mississippi Raleigh, Miss. FA-'21 24 Henry, Derrick		•						•	· ·	` '
Section Sect								• •	•	
21 Farley, Matthias S 5-11 209 7/15/92 6 Notre Dame Charlotte, N.C. UFA (NYJ)*21 86 Firkser, Anthony TE 6-2 246 2/19/95 4 Harvard Manalapan, N.J. FA*18 10 Fitzpatrick, Dez WR 6-2 208 12/17/97 R Louisville Farmington Hills, Mich. D4*2 26 Futton, Kristian CB 5-11 197 9/3/98 2 Louisiana State New Orleans, La. D2*20 4 Haubell, Blake K 6-4 233 4/5/99 R Ohlo State Buffalo, N.Y. FA*21 78d Hamilton IV, Woodrow DT 6-3 315 12/20/92 3 Mississippi Raleigh, Miss. FA*21 22 Henry, Derrick RB 6-3 247 1/4/94 2 South Florida Tampa, Fla. FA*21 25 Hill, Brian RB 6-1 219 11/9/95 S Brigham Young		•							·	
86 Firkser, Anthony TE 6-2 246 2/19/95 4 Harvard Manalapan, N.J. FA-'16 10 Fitzpatrick, Dez WR 6-2 208 12/17/97 R Louisville Farmington Hills, Mich. D4a-'21 26 Fulton, Kristian CB 5-11 197 9/3/98 2 Louisiana State New Orleans, La. D2-'20 4 Haubeil, Blake K 6-4 233 4/5/99 R Ohio State Buffalo, N.Y. FA-'21 304 Hentino II, Woodrow DT 6-2 296 10/7/94 2 South Florida Tampa, Fla. FA-'21 20 Henring, Chandon DL 6-7 307 10/27/95 R Brigham Young Gilbert, Ariz. FA-'21 16 Hollister, Cody WR 6-4 216 11/18/93 3 Arkansas Bend, Ore. FA-'19 16 Hollister, Cody WR 6-4 216 11/18/93 3 Arkansas </td <td></td>										
Fitzpatrick, Dez WR 6-2 208 12/17/97 R Louisville Farmington Hills, Mich. D4a-'21		• .							•	
Forristall, Miller TE 6-5 239 3/11/98 R Alabama Cartersville, Ga. FA-21									•	
26 Fulton, Kristian CB 5-11 197 9/3/98 2 Louisiana State New Orleans, La. D2-'20 4 Haubeil, Blake K 6-4 233 4/5/99 R Ohio State Buffalo, N.Y. FA-'21 78d Hamilton IV, Woodrow DT 6-3 315 12/20/92 3 Missispipi Raleigh, Miss. FA-'21 90 Hector, Bruce DT 6-2 296 10/7/94 2 South Florida Tampa, Fla. FA-'21 22 Henry, Derrick RB 6-3 247 1/4/94 6 Alabama Yulee, Fla. D2c-'16 88 Herring, Chandon OL 6-7 307 10/27/95 R Brigham Young Gilbert, Ariz. FA-'21 25 Hill, Brian RB 6-1 219 11/3/95 5 Wyoming Belleville, III. FA-'21 26 Hulson, Tommy TE 6-3 255 2/22/97 1 Arizona State San Jose, Calif.<		•								
4 Haubeil, Blake K 6-4 233 4/5/99 R Ohio State Buffalo, N.Y. FA-21 78d Hamilton IV, Woodrow DT 6-3 315 12/20/92 3 Mississippi Raleigh, Miss. FA-21 90 Hector, Bruce DT 6-2 296 107/794 2 South Florida Tampa, Fla. FA-21 22 Henry, Derrick RB 6-3 247 1/4/94 6 Alabama Yulee, Fla. D2c-'16 86 Herring, Chandon OL 6-7 307 10/27/95 R Brigham Young Gilbert, Ariz. FA-'21 16 Hollister, Cody WR 6-4 216 11/18/93 3 Arkansas Bend, Ore. FA-'21 16 Hollister, Cody WR 6-4 216 11/18/93 3 Arkansas Bend, Ore. FA-'21 16 Hollister, Cody WR 6-4 216 11/18/93 3 Arkansas Bend, Ore. FA-'21 <		•								
78d Hamilton IV, Woodrow DT 6-3 315 12/20/92 3 Mississippi Raleigh, Miss. FA-'21 90 Hector, Bruce DT 6-2 296 10/7/94 2 South Florida Tampa, Fla. FA-'21 22 Henry, Derrick RB 6-3 247 1/4/94 6 Alabama Yulee, Fla. D2c-'16 68 Herring, Chandon OL 6-7 307 10/27/95 R Brigham Young Gilbert, Ariz. FA-'21 25 Hill, Brian RB 6-1 219 11/9/95 5 Wyoming Belleville, Ill. FA-'21 16 Hollister, Cody WR 6-4 216 11/18/93 3 Arkansas Bend, Ore. FA-'19 37 Hooker, Amani DB 5-10 190 6/14/98 3 Iowa Minneapolis, Minn. D4-'19 38 Jackson, Chris DB 5-10 190 10/12/98 1 Arizona State San Jose, Calif. FA-'20 47 Johnson, Jan LB 6-2 231		· · · · · · · · · · · · · · · · · · ·							· · · · · · · · · · · · · · · · · · ·	
90 Hector, Bruce DT 6-2 296 10/7/94 2 South Florida Tampa, Fla. FA-'21 22 Henry, Derrick RB 6-3 247 1/4/94 6 Alabama Yulee, Fla. D2c-'16 8 Herring, Chandon OL 6-7 307 10/27/95 R Brigham Young Gilbert, Ariz. FA-'21 25 Hill, Brian RB 6-1 219 11/9/95 5 Wyoming Belleville, III. FA-'21 16 Hollister, Cody WR 6-4 216 11/18/93 3 Arkansas Bend, Ore. FA-'19 37 Hooker, Amani DB 5-11 210 6/14/98 3 lowa Minneapolis, Minn. D4-'19 89 Hudson, Tommy TE 6-3 255 2/22/97 1 Arizona State San Jose, Calif. FA-'20 35 Jackson, Chris DB 5-10 193 4/13/98 2 Marshall Tallahassee, Fla. D7b-'20 20 Jenkins, Janoris CB 5-10 190 10/29/88 10 North Alabama Pahokee, Fla. FA-'21 47 Johnson, Jan LB 6-2 231 4/9/96 1 Penn State Mohnton, Pa. FA-'21 88 Johnson, Marcus WR 6-1 207 8/5/94 4 Texas Clear Springs, Texas FA-'20 95 Jones, Abry DT 6-4 318 9/8/91 9 Georgia Warner Robins, Ga. FA-'21 20 Jones, Ben C 6-3 308 7/2/89 10 Georgia Brent, Ala. UFA (HOU)-'16 21 Jones, Julio WR 6-3 220 2/8/89 11 Alabama Foley, Ala. UFA (HOU)-'16 22 Jones, Julio WR 6-3 220 2/8/89 11 Alabama Foley, Ala. T(ATL)-'21 69d Jones, Naquan DT 6-3 313 2/5/98 R Michigan State Evanston, III. FA-'21 14 Kizer, DeShone QB 6-4 235 1/3/96 4 Notre Dame Toledo, Ohio FA-'20 14 Kizer, DeShone QB 6-4 235 1/3/96 4 Boston College Demorest, Ga. FA-'20 15 Lamm, Kendall T 6-5 310 6/5/92 7 Appalachian State Matthews, N.C. D2-'18 16 Lipscomb, Kalija WR 6-1 201 10/6/97 1 Vanderbilt New Orleans, La. FA-'21 17 Lewan, Taylor T 6-7 309 7/22/91 8 Michigan Cave Creek, Ariz. D1-'14 18 Lipscomb, Kalija WR 6-1 201 10/6/97 1 Vanderbilt New Orleans, La. FA-'21 19 Lipscomb, Kalija WR 6-1 201 10/6/97 1 Vanderbilt New Orleans, La. FA-'21 19 Lipscomb, Kalija WR 6-1 201 10/6/97 1 Vanderbilt New Orleans, La. FA-'21 10 Long Jr., David LB 5-11 228 7/5/93 7 Akron Danville, III. FA-'21 10 Long Jr., David LB 5-11 228 7/5/93 7 Akron Danville, III. FA-'21		·								
22 Henry, Derrick RB 6-3 247 1/4/94 6 Alabama Yulee, Fla. D2c-'16 68 Herring, Chandon OL 6-7 307 10/27/95 R Brigham Young Gilbert, Ariz. FA-'21 15 Hill, Brian RB 6-1 219 11/9/95 5 Wyoming Belleville, Ill. FA-'21 16 Hollister, Cody WR 6-4 216 11/18/93 3 Arkansas Bend, Ore. FA-'19 37 Hooker, Amani DB 5-11 210 6/14/98 3 lowa Minneapolis, Minn. D4-'19 38 Hudson, Tommy TE 6-3 255 2/22/97 1 Arizona State San Jose, Calif. FA-'20 35 Jackson, Chris DB 5-10 190 10/29/88 10 North Alabama Pahokee, Fla. D7b-'20 20 Jenkins, Janoris CB 5-10 190 10/29/88 10 North Alabama Pa		•						• • •	-	
68 Herring, Chandon OL 6-7 307 10/27/95 R Brigham Young Gilbert, Ariz. FA-'21 25 Hill, Brian RB 6-1 219 11/9/95 5 Wyoming Belleville, III. FA-'21 16 Hollister, Cody WR 6-4 216 11/18/93 3 Arkansas Bend, Ore. FA-'19 37 Hokker, Amani DB 5-11 210 6/14/98 3 lowa Minneapolis, Minn. D4-'19 89 Hudson, Tommy TE 6-3 255 2/22/97 1 Arizona State San Jose, Calif. FA-'20 35 Jackson, Chris DB 5-10 193 4/13/98 2 Marshall Tallahassee, Fla. D7b-'20 20 Jenkins, Janoris C8 5-10 190 10/29/88 10 North Alabama Pahokee, Fla. FA-'21 47 Johnson, Jan LB 6-2 231 4/9/96 1 Penstet Mohnto		•							•	
25 Hill, Brian RB 6-1 219 11/9/95 5 Wyoming Belleville, III. FA-'21 16 Hollister, Cody WR 6-4 216 11/18/93 3 Arkansas Bend, Ore. FA-'19 37 Hooker, Amani DB 5-11 210 6/14/98 3 lowa Minneapolis, Minn. D4-'19 89 Hudson, Tommy TE 6-3 255 2/22/97 1 Arizona State San Jose, Calif. FA-'20 35 Jackson, Chris DB 5-10 190 10/29/88 10 North Alabama Pahokee, Fla. FA-'21 47 Johnson, Jan LB 6-2 231 4/9/96 1 Penn State Mohnton, Pa. FA-'21 47 Johnson, Marcus WR 6-1 207 8/5/94 4 Texas Clear Springs, Texas FA-'21 95 Jones, Abry DT 6-4 318 9/8/91 9 Georgia Brent, Ala.		•							•	
16 Hollister, Cody WR 6-4 216 11/18/93 3 Arkansas Bend, Ore. FA-'19 37 Hooker, Amani DB 5-11 210 6/14/98 3 lowa Minneapolis, Minn. D4-'19 38 Hudson, Tommy TE 6-3 255 2/22/97 1 Arizona State San Jose, Calif. FA-'20 35 Jackson, Chris DB 5-10 193 4/13/98 2 Marshall Tallahassee, Fla. D7b-'20 20 Jenkins, Janoris CB 5-10 190 10/29/88 10 North Alabama Pahokee, Fla. FA-'21 47 Johnson, Jan LB 6-2 231 4/9/96 1 Penn State Mohnton, Pa. FA-'21 47 Johnson, Marcus WR 6-1 207 8/5/94 4 Texas Clear Springs, Texas FA-'21 48 Johnson, Marcus WR 6-1 207 8/5/94 4 Texas Clear Sprin									•	
37 Hooker, Amani DB 5-11 210 6/14/98 3 Iowa Minneapolis, Minn. D4-'19 89 Hudson, Tommy TE 6-3 255 2/22/97 1 Arizona State San Jose, Calif. FA-'20 35 Jackson, Chris DB 5-10 193 4/13/98 2 Marshall Tallahassee, Fla. D7b-'20 20 Jenkins, Janoris CB 5-10 190 10/29/88 10 North Alabama Pahokee, Fla. FA-'21 47 Johnson, Jan LB 6-2 231 4/9/96 1 Penn State Mohnton, Pa. FA-'21 88 Johnson, Marcus WR 6-1 207 8/5/94 4 Texas Clear Springs, Texas FA-'20 95 Jones, Abry DT 6-4 318 9/8/91 9 Georgia Warner Robins, Ga. FA-'21 40 Jones, Chris CB 6-0 200 8/13/95 3 Nebraska Jacksonvi		•								
89 Hudson, Tommy TE 6-3 255 2/22/97 1 Arizona State San Jose, Calif. FA-'20 35 Jackson, Chris DB 5-10 193 4/13/98 2 Marshall Tallahassee, Fla. D7b-'20 20 Jenkins, Janoris CB 5-10 190 10/29/88 10 North Alabama Pahokee, Fla. FA-'21 47 Johnson, Jan LB 6-2 231 4/9/96 1 Penn State Mohnton, Pa. FA-'21 88 Johnson, Marcus WR 6-1 207 8/5/94 4 Texas Clear Springs, Texas FA-'20 95 Jones, Abry DT 6-4 318 9/8/91 9 Georgia Warner Robins, Ga. FA-'21 60 Jones, Abry DT 6-4 318 9/8/91 9 Georgia Brent, Ala. UFA (HOU)-'16 23 Jones, Chris CB 6-0 200 8/13/95 3 Nebraska Jacksonvil		, ,								
35 Jackson, Chris DB 5-10 193 4/13/98 2 Marshall Tallahassee, Fla. D7b-'20 20 Jenkins, Janoris CB 5-10 190 10/29/88 10 North Alabama Pahokee, Fla. FA-'21 47 Johnson, Jan LB 6-2 231 4/9/96 1 Penn State Mohnton, Pa. FA-'21 88 Johnson, Marcus WR 6-1 207 8/5/94 4 Texas Clear Springs, Texas FA-'20 95 Jones, Abry DT 6-4 318 9/8/91 9 Georgia Warner Robins, Ga. FA-'21 60 Jones, Ben C 6-3 308 7/2/89 10 Georgia Brent, Ala. UFA (HOU)-'16 23 Jones, Chriis CB 6-0 200 8/13/95 3 Nebraska Jacksonville, Fla. FA-'21 24 Jones, Julio WR 6-3 313 2/5/98 R Michigan State Evanston,										
20 Jenkins, Janoris CB 5-10 190 10/29/88 10 North Alabama Pahokee, Fla. FA-'21 47 Johnson, Jan LB 6-2 231 4/9/96 1 Penn State Mohnton, Pa. FA-'21 88 Johnson, Marcus WR 6-1 207 8/5/94 4 Texas Clear Springs, Texas FA-'20 95 Jones, Abry DT 6-4 318 9/8/91 9 Georgia Warner Robins, Ga. FA-'21 60 Jones, Ben C 6-3 308 7/2/89 10 Georgia Brent, Ala. UFA (HOU)-'16 23 Jones, Chris CB 6-0 200 8/13/95 3 Nebraska Jacksonville, Fla. FA-'21 23 Jones, Julio WR 6-3 220 2/8/89 11 Alabama Foley, Ala. T (ATL)-'21 69d Jones, Naquan DT 6-3 313 2/5/98 R Michigan State Evanston, Ill.										
47 Johnson, Jan LB 6-2 231 4/9/96 1 Penn State Mohnton, Pa. FA-'21 88 Johnson, Marcus WR 6-1 207 8/5/94 4 Texas Clear Springs, Texas FA-'20 95 Jones, Abry DT 6-4 318 9/8/91 9 Georgia Warner Robins, Ga. FA-'21 60 Jones, Ben C 6-3 308 7/2/89 10 Georgia Brent, Ala. UFA (HOU)-'16 23 Jones, Chris CB 6-0 200 8/13/95 3 Nebraska Jacksonville, Fla. FA-'21 23 Jones, Julio WR 6-3 220 2/8/89 11 Alabama Foley, Ala. T (ATL)-'21 69d Jones, Naquan DT 6-3 313 2/5/98 R Michigan State Evanston, III. FA-'21 66 Kern, Brett P 6-2 214 2/17/86 14 Toledo Grand Island, N.Y.		· · · · · · · · · · · · · · · · · · ·							•	
88 Johnson, Marcus WR 6-1 207 8/5/94 4 Texas Clear Springs, Texas FA-'20 95 Jones, Abry DT 6-4 318 9/8/91 9 Georgia Warner Robins, Ga. FA-'21 60 Jones, Ben C 6-3 308 7/2/89 10 Georgia Brent, Ala. UFA (HOU)-'16 23 Jones, Chris CB 6-0 200 8/13/95 3 Nebraska Jacksonville, Fla. FA-'21 2 Jones, Julio WR 6-3 220 2/8/89 11 Alabama Foley, Ala. T (ATL)-'21 69d Jones, Naquan DT 6-3 313 2/5/98 R Michigan State Evanston, III. FA-'21 66 Kern, Brett P 6-2 214 2/17/86 14 Toledo Grand Island, N.Y. W (DEN)-'09 12 Kinsey, Mason WR 5-10 198 8/29/98 1 Berry College Demorest, Ga		•							•	
95 Jones, Abry DT 6-4 318 9/8/91 9 Georgia Warner Robins, Ga. FA-'21 60 Jones, Ben C 6-3 308 7/2/89 10 Georgia Brent, Ala. UFA (HOU)-'16 23 Jones, Chris CB 6-0 200 8/13/95 3 Nebraska Jacksonville, Fla. FA-'21 2 Jones, Julio WR 6-3 220 2/8/89 11 Alabama Foley, Ala. T (ATL)-'21 69d Jones, Naquan DT 6-3 313 2/5/98 R Michigan State Evanston, Ill. FA-'21 66 Kemp, Brandon T 6-6 317 1/18/97 1 Valdosta State Atlanta, Ga. FA-'20 66 Kern, Brett P 6-2 214 2/17/86 14 Toledo Grand Island, N.Y. W (DEN)-'09 12 Kinsey, Mason WR 5-10 198 8/29/98 1 Berry College Demorest, Ga. FA-'21 14 Kizer, DeShone QB 6-4 235 1/3/96 4 Notre Dame Toledo, Ohio FA-'20 15 Lamm, Kendall T 6-5 310 6/5/92 7 Appalachian State Matthews, N.C. UFA (CLE)-'21 15 Landry III, Harold OLB 6-2 252 6/5/96 4 Boston College Spring Lake, N.C. D2-'18 17 Lewan, Taylor T 6-7 309 7/22/91 8 Michigan Cave Creek, Ariz. D1-'14 19 Lipscomb, Kalija WR 6-1 201 10/6/97 1 Vanderbilt New Orleans, La. FA-'21 19 Lipscomb, Kalija WR 6-1 201 10/6/97 1 Vanderbilt New Orleans, La. FA-'21 19 Lipscomb, Kalija WR 6-1 201 10/6/97 1 Vanderbilt New Orleans, La. FA-'21 19 Lipscomb, Kalija WR 6-1 201 10/6/97 1 Vanderbilt New Orleans, La. FA-'21 19 Lipscomb, Greg CB 6-2 200 6/25/94 5 lowa Fort Lauderdale, Fla. FA-'21 19 March, Justin LB 5-11 228 7/5/93 7 Akron Danville, III. FA-'21									·	
60 Jones, Ben C 6-3 308 7/2/89 10 Georgia Brent, Ala. UFA (HOU)-'16 23 Jones, Chris CB 6-0 200 8/13/95 3 Nebraska Jacksonville, Fla. FA-'21 2 Jones, Julio WR 6-3 220 2/8/89 11 Alabama Foley, Ala. T (ATL)-'21 69d Jones, Naquan DT 6-3 313 2/5/98 R Michigan State Evanston, III. FA-'21 66 Kemp, Brandon T 6-6 317 1/18/97 1 Valdosta State Atlanta, Ga. FA-'20 6 Kern, Brett P 6-2 214 2/17/86 14 Toledo Grand Island, N.Y. W (DEN)-'09 12 Kinsey, Mason WR 5-10 198 8/29/98 1 Berry College Demorest, Ga. FA-'21 14 Kizer, DeShone QB 6-4 235 1/3/96 4 Notre Dame Toledo, Ohio<		· ·							1 0 /	
23 Jones, Chris CB 6-0 200 8/13/95 3 Nebraska Jacksonville, Fla. FA-'21 2 Jones, Julio WR 6-3 220 2/8/89 11 Alabama Foley, Ala. T (ATL)-'21 69d Jones, Naquan DT 6-3 313 2/5/98 R Michigan State Evanston, Ill. FA-'21 66 Kemp, Brandon T 6-6 317 1/18/97 1 Valdosta State Atlanta, Ga. FA-'20 6 Kern, Brett P 6-2 214 2/17/86 14 Toledo Grand Island, N.Y. W (DEN)-'09 12 Kinsey, Mason WR 5-10 198 8/29/98 1 Berry College Demorest, Ga. FA-'21 14 Kizer, DeShone QB 6-4 235 1/3/96 4 Notre Dame Toledo, Ohio FA-'20 71 Lamm, Kendall T 6-5 310 6/5/92 7 Appalachian State Matthews, N.C. UFA (CLE)-'21 58 Landry III, Harold								•	•	
2 Jones, Julio WR 6-3 220 2/8/89 11 Alabama Foley, Ala. T (ATL)-'21 69d Jones, Naquan DT 6-3 313 2/5/98 R Michigan State Evanston, III. FA-'21 66 Kemp, Brandon T 6-6 317 1/18/97 1 Valdosta State Atlanta, Ga. FA-'20 6 Kern, Brett P 6-2 214 2/17/86 14 Toledo Grand Island, N.Y. W (DEN)-'09 12 Kinsey, Mason WR 5-10 198 8/29/98 1 Berry College Demorest, Ga. FA-'21 14 Kizer, DeShone QB 6-4 235 1/3/96 4 Notre Dame Toledo, Ohio FA-'20 71 Lamm, Kendall T 6-5 310 6/5/92 7 Appalachian State Matthews, N.C. UFA (CLE)-'21 58 Landry III, Harold OLB 6-2 252 6/5/96 4 Boston College Spring Lake, N.C. D2-'18 77 Lewan, Taylor <td< td=""><td></td><td></td><td></td><td></td><td></td><td></td><td></td><td></td><td></td><td></td></td<>										
69d Jones, Naquan DT 6-3 313 2/5/98 R Michigan State Evanston, III. FA-'21 66 Kemp, Brandon T 6-6 317 1/18/97 1 Valdosta State Atlanta, Ga. FA-'20 6 Kern, Brett P 6-2 214 2/17/86 14 Toledo Grand Island, N.Y. W (DEN)-'09 12 Kinsey, Mason WR 5-10 198 8/29/98 1 Berry College Demorest, Ga. FA-'21 14 Kizer, DeShone QB 6-4 235 1/3/96 4 Notre Dame Toledo, Ohio FA-'20 71 Lamm, Kendall T 6-5 310 6/5/92 7 Appalachian State Matthews, N.C. UFA (CLE)-'21 58 Landry III, Harold OLB 6-2 252 6/5/96 4 Boston College Spring Lake, N.C. D2-'18 77 Lewan, Taylor T 6-7 309 7/22/91 8 Michigan Cave Creek, Ariz. D1-'14 19 Lipscomb, Kalija WR		•							,	
66 Kemp, Brandon T 6-6 317 1/18/97 1 Valdosta State Atlanta, Ga. FA-'20 6 Kern, Brett P 6-2 214 2/17/86 14 Toledo Grand Island, N.Y. W (DEN)-'09 12 Kinsey, Mason WR 5-10 198 8/29/98 1 Berry College Demorest, Ga. FA-'21 14 Kizer, DeShone QB 6-4 235 1/3/96 4 Notre Dame Toledo, Ohio FA-'20 71 Lamm, Kendall T 6-5 310 6/5/92 7 Appalachian State Matthews, N.C. UFA (CLE)-'21 58 Landry III, Harold OLB 6-2 252 6/5/96 4 Boston College Spring Lake, N.C. D2-'18 77 Lewan, Taylor T 6-7 309 7/22/91 8 Michigan Cave Creek, Ariz. D1-'14 19 Lipscomb, Kalija WR 6-1 201 10/6/97 1 Vanderbilt	69d	•								, ,
6 Kern, Brett P 6-2 214 2/17/86 14 Toledo Grand Island, N.Y. W (DEN)-'09 12 Kinsey, Mason WR 5-10 198 8/29/98 1 Berry College Demorest, Ga. FA-'21 14 Kizer, DeShone QB 6-4 235 1/3/96 4 Notre Dame Toledo, Ohio FA-'20 71 Lamm, Kendall T 6-5 310 6/5/92 7 Appalachian State Matthews, N.C. UFA (CLE)-'21 58 Landry III, Harold OLB 6-2 252 6/5/96 4 Boston College Spring Lake, N.C. D2-'18 77 Lewan, Taylor T 6-7 309 7/22/91 8 Michigan Cave Creek, Ariz. D1-'14 19 Lipscomb, Kalija WR 6-1 201 10/6/97 1 Vanderbilt New Orleans, La. FA-'21 51 Long Jr., David LB 5-11 227 10/12/96 3 West Virgi	66							•		
12 Kinsey, Mason WR 5-10 198 8/29/98 1 Berry College Demorest, Ga. FA-'21 14 Kizer, DeShone QB 6-4 235 1/3/96 4 Notre Dame Toledo, Ohio FA-'20 71 Lamm, Kendall T 6-5 310 6/5/92 7 Appalachian State Matthews, N.C. UFA (CLE)-'21 58 Landry III, Harold OLB 6-2 252 6/5/96 4 Boston College Spring Lake, N.C. D2-'18 77 Lewan, Taylor T 6-7 309 7/22/91 8 Michigan Cave Creek, Ariz. D1-'14 19 Lipscomb, Kalija WR 6-1 201 10/6/97 1 Vanderbilt New Orleans, La. FA-'21 51 Long Jr., David LB 5-11 227 10/12/96 3 West Virginia Cincinnati, Ohio D6-'19 32d Mabin, Greg CB 6-2 200 6/25/94 5 lowa <td>6</td> <td>Kern, Brett</td> <td>Р</td> <td></td> <td></td> <td></td> <td>14</td> <td></td> <td>·</td> <td></td>	6	Kern, Brett	Р				14		·	
14 Kizer, DeShone QB 6-4 235 1/3/96 4 Notre Dame Toledo, Ohio FA-'20 71 Lamm, Kendall T 6-5 310 6/5/92 7 Appalachian State Matthews, N.C. UFA (CLE)-'21 58 Landry III, Harold OLB 6-2 252 6/5/96 4 Boston College Spring Lake, N.C. D2-'18 77 Lewan, Taylor T 6-7 309 7/22/91 8 Michigan Cave Creek, Ariz. D1-'14 19 Lipscomb, Kalija WR 6-1 201 10/6/97 1 Vanderbilt New Orleans, La. FA-'21 51 Long Jr., David LB 5-11 227 10/12/96 3 West Virginia Cincinnati, Ohio D6-'19 32d Mabin, Greg CB 6-2 200 6/25/94 5 lowa Fort Lauderdale, Fla. FA-'21 45 March, Justin LB 5-11 228 7/5/93 7 Akron	12	•							· · · · · · · · · · · · · · · · · · ·	
71 Lamm, Kendall T 6-5 310 6/5/92 7 Appalachian State Matthews, N.C. UFA (CLE)-'21 58 Landry III, Harold OLB 6-2 252 6/5/96 4 Boston College Spring Lake, N.C. D2-'18 77 Lewan, Taylor T 6-7 309 7/22/91 8 Michigan Cave Creek, Ariz. D1-'14 19 Lipscomb, Kalija WR 6-1 201 10/6/97 1 Vanderbilt New Orleans, La. FA-'21 51 Long Jr., David LB 5-11 227 10/12/96 3 West Virginia Cincinnati, Ohio D6-'19 32d Mabin, Greg CB 6-2 200 6/25/94 5 lowa Fort Lauderdale, Fla. FA-'21 45 March, Justin LB 5-11 228 7/5/93 7 Akron Danville, III. FA-'21		•							·	
58 Landry III, Harold OLB 6-2 252 6/5/96 4 Boston College Spring Lake, N.C. D2-'18 77 Lewan, Taylor T 6-7 309 7/22/91 8 Michigan Cave Creek, Ariz. D1-'14 19 Lipscomb, Kalija WR 6-1 201 10/6/97 1 Vanderbilt New Orleans, La. FA-'21 51 Long Jr., David LB 5-11 227 10/12/96 3 West Virginia Cincinnati, Ohio D6-'19 32d Mabin, Greg CB 6-2 200 6/25/94 5 Iowa Fort Lauderdale, Fla. FA-'21 45 March, Justin LB 5-11 228 7/5/93 7 Akron Danville, Ill. FA-'21	71	· ·							· · · · · · · · · · · · · · · · · · ·	
77 Lewan, Taylor T 6-7 309 7/22/91 8 Michigan Cave Creek, Ariz. D1-'14 19 Lipscomb, Kalija WR 6-1 201 10/6/97 1 Vanderbilt New Orleans, La. FA-'21 51 Long Jr., David LB 5-11 227 10/12/96 3 West Virginia Cincinnati, Ohio D6-'19 32d Mabin, Greg CB 6-2 200 6/25/94 5 Iowa Fort Lauderdale, Fla. FA-'21 45 March, Justin LB 5-11 228 7/5/93 7 Akron Danville, Ill. FA-'21		•						• • • • • • • • • • • • • • • • • • • •	•	
19 Lipscomb, Kalija WR 6-1 201 10/6/97 1 Vanderbilt New Orleans, La. FA-'21 51 Long Jr., David LB 5-11 227 10/12/96 3 West Virginia Cincinnati, Ohio D6-'19 32d Mabin, Greg CB 6-2 200 6/25/94 5 Iowa Fort Lauderdale, Fla. FA-'21 45 March, Justin LB 5-11 228 7/5/93 7 Akron Danville, III. FA-'21	77							-		
51 Long Jr., David LB 5-11 227 10/12/96 3 West Virginia Cincinnati, Ohio D6-'19 32d Mabin, Greg CB 6-2 200 6/25/94 5 lowa Fort Lauderdale, Fla. FA-'21 45 March, Justin LB 5-11 228 7/5/93 7 Akron Danville, III. FA-'21		· ,							•	
32d Mabin, Greg CB 6-2 200 6/25/94 5 lowa Fort Lauderdale, Fla. FA-'21 45 March, Justin LB 5-11 228 7/5/93 7 Akron Danville, III. FA-'21	51								· ·	
45 March, Justin LB 5-11 228 7/5/93 7 Akron Danville, III. FA-'21	32d	-						· ·	·	
	45								·	
	7	McCann, Tucker	K	6-0	218	11/10/97	1	Missouri	O'Fallon, III.	FA-'20

					VIA A		(60V=VVVV=	
	TEN	INESS	33111	TANS ALF	'HAB	ETICAL ROSTER	ICUNTINUEDI	
81 McMath, Racey	WR	6-3	217	6/14/99	R	Louisiana State	New Orleans, La.	D6a-'21
28o McNichols, Jeremy	RB	5-9	205	12/26/95	2	Boise State	Santa Margarita, Calif.	FA-'20
40 Meeks, Quenton	CB	6-1	209	6/20/97	3	Stanford	San Diego, Calif.	FA-'21
24 Molden, Elijah	CB	5-10	192	1/30/99	R	Washington	West Linn, Ore.	D3b-'21
49 Moore, Briley	TE	6-4	240	1/13/98	R	Kansas State	Blue Springs, Mo.	FA-'21
52 Munyer, Daniel	С	6-1	305	3/4/92	4	Colorado	Harbor City, Calif.	FA-'19
91 Murchison, Larrell	DL	6-2	297	4/24/97	2	North Carolina State	Elizabethtown, N.C.	D5-'20
79 Nkansah, Elijah	OL	6-5	315	12/28/94	1	Toledo	Mason, Ohio	W (IND)-'21
28d Peterson, Kevin	CB	5-11	185	3/22/94	4	Oklahoma State	Wagoner, Okla.	FA-'21
84 Pinkney, Jared	TE	6-4	255	8/21/97	1	Vanderbilt	Norcross, Ga.	FA-'21
72 Quessenberry, David	OL	6-5	310	8/24/90	3	San Jose State	La Jolla, Calif.	FA-'18
75 Radunz, Dillon	OL	6-6	301	3/28/98	R	North Dakota State	Becker, Minn.	D2-'21
57 Ray, Wyatt	OLB	6-3	255	10/24/96	2	Boston College	Boca Raton, Fla.	FA-'20
18 Reynolds, Josh	WR	6-3	196	2/16/95	5	Texas A&M	San Antonio, Texas	UFA (LAR)-'21
56 Rice, Monty	LB	6-0	233	1/8/99	R	Georgia	Huntsville, Ala.	D3a-'21
50 Roberson, Derick	OLB	6-3	250	11/15/95	3	Sam Houston State	San Antonio, Texas	FA-'19
80 Rogers, Chester	WR	6-0	184	1/12/94	5	Grambling State	Huntsville, Ala.	FA-'20
76 Saffold III, Rodger	G	6-5	325	6/6/88	12	Indiana	Bedford, Ohio	UFA (LAR)-'19
70 Sambrailo, Ty	Т	6-5	311	3/10/92	7	Colorado State	Watsonville, Calif.	FA-'20
38o Sargent, Mekhi	RB	5-8	208	10/8/97	R	lowa	Key West, Fla.	FA-'21
98 Simmons, Jeffery	DT	6-4	305	7/28/97	3	Mississippi State	Macon, Miss.	D1-'19
59 Skipper, Tuzar	OLB	6-3	246	6/5/95	2	Toledo	Norwich, Conn.	FA-'20
8 Smith, James	Р	6-5	231	8/24/94	R	Cincinnati	Wangaratta, Australia	FA-'21
38d Smith, Maurice	DB	6-0	194	6/14/95	3	Georgia	Sugar Land, Texas	FA-'20
87 Swaim, Geoff	TE	6-4	260	9/16/93	7	Texas	Chico, Calif.	FA-'20
17 Tannehill, Ryan	QB	6-4	217	7/27/88	10	Texas A&M	Big Spring, Texas	T (MIA)-'19
93 Tart, Teair	DT	6-2	304	2/28/97	2	Florida International	Philadelphia, Pa.	FA-'20
99 Weaver, Rashad	OLB	6-4	259	11/10/97	R	Pittsburgh	Fort Lauderdale, Fla.	D4b-'21
15 Westbrook-Ikhine, Nich	k WR	6-2	211	3/21/97	2	Indiana	Lake Mary, Fla.	FA-'20
5 Woodside, Logan	QB	6-1	213	1/27/95	2	Toledo	Frankfort, Ky.	FA-'19

Active Roster Count: 90 As of July 22, 2021

	TENNESSEE TITANS NUMERICAL ROSTER													
NO.	NAME	POS.	HT.	WT.	AGE	EXP.	COLLEGE	HOMETOWN	ACQUIRED					
2	Julio Jones	WR	6-3	220	32	11	Alabama	Foley, Ala.	T (ATL)-'21					
3	Caleb Farley	CB	6-2	197	22	R	Virginia Tech	Maiden, N.C.	D1-'21					
4	Blake Haubeil	K	6-4	233	22	R	Ohio State	Buffalo, N.Y.	FA-'21					
5	Logan Woodside	QB	6-1	213	26	2	Toledo	Frankfort, Ky.	FA-'19					
6	Brett Kern	Р	6-2	214	35	14	Toledo	Grand Island, N.Y.	W (DEN)-'09					
7	Tucker McCann	K	6-0	218	23	1	Missouri	O'Fallon, III.	FA-'20					
8	James Smith	Р	6-5	231	26	R	Cincinnati	Wangaratta, Australia	FA-'21					
10	Dez Fitzpatrick	WR	6-2	208	23	R	Louisvile	Farmington Hills, Mich.	D4a-'21					
11	A.J. Brown	WR	6-1	226	24	3	Mississippi	Starkville, Miss.	D2-'19					
12	Mason Kinsey	WR	5-10	198	22	1	Berry College	Demorest, Ga.	FA-'21					
13	Cameron Batson	WR	5-8 175 25 4 Texas Tech		Oklahoma City, Okla.	FA-'18								
14	DeShone Kizer	QB	6-4	235	25	4	Notre Dame	Toledo, Ohio	FA-'20					
15	Nick Westbrook-Ikhine	WR	6-2	211	211 24 2 Indiana		Lake Mary, Fla.	FA-'20						
16	Cody Hollister	WR	6-4	6-4 216 27 3 Arkansas				Bend, Ore.	FA-'19					
17	Ryan Tannehill	QB	6-4	217	32	10	Texas A&M	Big Spring, Texas	T (MIA)-'19					
18	Josh Reynolds	WR	6-3	196	26	5	Texas A&M	San Antonio, Texas	UFA (LAR)-'21					
19	Kalija Lipscomb	WR	6-1	201	23	1	Vanderbilt	New Orleans, La.	FA-'21					
20	Janoris Jenkins	CB	5-10	190	32	10	North Alabama	Pahokee, Fla.	FA-'21					
21	Matthias Farley	S	5-11	209	29	6	Notre Dame	Charlotte, N.C.	UFA (NYJ)-'21					
22	Derrick Henry	RB	6-3	247	27	6	Alabama	Yulee, Fla.	D2c-'16					
23	Chris Jones	СВ	6-0	200	25	3	Nebraska	Jacksonville, Fla.	FA-'21					
24	Elijah Molden	СВ	5-10	192	22	R	Washington	West Linn, Ore.	D3b-'21					
25	Brian Hill	RB	6-1	219	25	5	Wyoming	Belleville, III.	FA-'21					
26	Kristian Fulton	CB	5-11	197	22	2	Louisiana State	New Orleans, La.	D2-'20					
280	Jeremy McNichols	RB	5-9	205	25	2	Boise State	Santa Margarita, Calif.	FA-'20					

		TE	NNES	SEE T	ITAN	S NUMER	ICAL ROSTER (CI	DNTINUED)	
284	Kevin Peterson	СВ	5-11	185	27	4	Oklahoma State	Wagoner, Okla.	FA-'21
29	Dane Cruikshank	DB	6-1	209	26	4	Arizona	Chino Hills, Calif.	D5-'18
31	Kevin Byard	S	5-11	212	27	6	Middle Tennessee State	Lithonia, Ga.	D3-16
	Darrynton Evans	RB	5-10	203	23	2	Appalachian State	Oak Hill, Fla.	D3-'20
	Greg Mabin	CB	6-2	200	27	5	Iowa	Fort Lauderdale, Fla.	FA-'21
33	Brady Breeze	S	6-0	197	23	R	Oregon	Lake Oswego, Ore.	D6b-'21
35	Chris Jackson	DB	5-10	193	23	2	Marshall	Tallahassee, Fla.	D7b-'20
37	Amani Hooker	DB	5-11	210	23	3	lowa	Minneapolis, Minn.	D4-'19
		RB	5-8	208	23	R	lowa	Key West, Fla.	FA-'21
	Maurice Smith	DB	6-0	195	26	3	Georgia	Sugar Land, Texas	FA-'21
39	Breon Borders	CB	6-0	189	26	3	Duke	Statesville, N.C.	FA-'20
40	Quenton Meeks	CB	6-1	209	24	3	Stanford	San Diego, Calif.	FA-'21
41	Khari Blasingame	FB/RB	6-0	233	25	3	Vanderbilt	New Market, Ala.	FA-'19
42	Miller Forristall	TE	6-5	239	23	R	Alabama	Cartersville, Ga.	FA-'21
44	Tory Carter	FB	6-0	229	22	R	Louisiana State	Valdosta, Ga.	FA-'21
45	Justin March	LB	5-11	228	28	7	Akron	Danville, III.	FA-'21
46	Morgan Cox	LS	6-4	233	35	12	Tennessee	Collierville, Tenn.	UFA (BAL)-'21
47	Jan Johnson	LB	6-2	231	25	1	Penn State	Mohnton, Pa.	FA-'21
48	Bud Dupree	OLB	6-4	269	28	7	Kentucky	Irwinton, Ga.	UFA (PIT)-'21
49	Briley Moore	TE	6-4	240	23	R	Kansas State	Blue Springs, Mo.	FA-'21
50	Derick Roberson	OLB	6-3	250	25	3	Sam Houston State	San Antonio, Texas	FA-'19
51	David Long Jr.	LB	5-11	227	24	3	West Virginia	Cincinnati, Ohio	D6-'19
52	Daniel Munyer	С	6-1	305	29	4	Colorado	Harbor City, Calif.	FA-'19
53	B.J. Bello	LB	6-3	229	26	4	Illinois State	New Lenox, III.	FA-'21
54	Rashaan Evans	LB	6-2	232	25	4	Alabama	Auburn, Ala.	D1-'18
55	Jayon Brown	LB	6-0	226	26	5	UCLA	Long Beach, Calif.	D5-'17
56	Monty Rice	LB	6-0	233	22	R	Georgia	Huntsville, Ala.	D3- 17 D3a-'21
57	Wyatt Ray	OLB	6-3	255	24	2	Boston College	Boca Raton, Fla.	FA-'20
58	Harold Landry III	OLB	6-2	252	25	4	Boston College	Spring Lake, N.C.	D2-'18
59	Tuzar Skipper	OLB	6-3	246	26	2	Toledo	Norwich, Conn.	FA-'20
60	Ben Jones	C	6-3	308	32	10	Georgia	Brent, Ala.	UFA (HOU)-'16
62	Aaron Brewer	G/C	6-1	274	23	2	Texas State	Dallas, Texas	FA-'20
64	Nate Davis	G	6-3	316	24	3	Charlotte	Ashburn, Va.	D3-'19
66	Brandon Kemp	T	6-6	317	24	1	Valdosta State	Atlanta, Ga.	FA-'20
67	Cole Banwart	G	6-4	298	23	R	lowa	Ottosen, Iowa	FA-'21
68	Chandon Herring	OL	6-7	307	25	R	Brigham Young	Gilbert, Ariz.	FA-'21
	Christian DiLauro	T	6-6	300	26	1	Illinois	Uniontown, Ohio	FA-'21
	Naguan Jones	DT	6-3	313	23	R	Michigan State	Evanston, III.	FA-'21
70	Ty Sambrailo	T T	6-5	311	29	7	Colorado State	Watsonville, Calif.	FA-'20
71	Kendall Lamm	T	6-5	310	29	7	Appalachian State	Matthews, N.C.	UFA (CLE)-'21
72	David Quessenberry	OL	6-5	305	30	3	San Jose State	La Jolla, Calif.	FA-'18
73	Paul Adams	T	6-5	315	26	1	Missouri	Nashville, Tenn.	FA-'20
75	Dillon Radunz	OL	6-6	301	23	R	North Dakota State	Becker, Minn.	D2-'21
76	Rodger Saffold III	G	6-5	325	33	12	Indiana	Bedford, Ohio	UFA (LAR)-'19
77	Taylor Lewan	T	6-7	309	30	8	Michigan	Cave Creek, Ariz.	D1-'14
		G	6-5	294	26	R	Michigan	Fowlerville, Mich.	FA-'21
78d	Woodrow Hamilton IV	_	6-3	315	28	3	Mississippi	Raleigh, Miss.	FA-'21
79	Elijah Nkansah	OL	6-5	315	26	1	Toledo	Mason, Ohio	W (IND)-'21
80	Chester Rogers	WR	6-0	184	27	5	Grambling State	Huntsville, Ala.	FA-'20
81	Racey McMath	WR	6-3	217	22	R	Louisiana State	New Orleans, La.	D6a-'21
82	Fred Brown	WR	6-1	195	27	2	Mississippi State	Jackson, Miss.	FA-'21
84	Jared Pinkney	TE	6-4	255	23	1	Vanderbilt	Norcross, Ga.	FA-'21
86	Anthony Firkser	TE	6-2	246	26	4	Harvard	Manalapan, N.J.	FA-'18
87	Geoff Swaim	TE	6-4	260	27	7	Texas	Chico, Calif.	FA-'20
88	Marcus Johnson	WR	6-1	207	26	5	Texas	Clear Springs, Texas	FA-'20
89	Tommy Hudson	TE	6-3	255	24	1	Arizona State	San Jose, Calif.	FA-'20
90	Bruce Hector	DT	6-2	296	26	2	South Florida	Tampa, Fla.	FA-'21
91	Larrell Murchison	DL	6-2	297	24	2	North Carolina State	Elizabethtown, N.C.	D5-'20
92	Ola Adeniyi	OLB	6-1	248	23	4	Toledo	Fort Bend County, Texas	FA-'21
93	Teair Tart	DT	6-2	304	24	2	Florida International	Philadelphia, Pa.	FA-'20
55	. Jan Talt		J 2	JU-T		_	onaa miomailonai	aaoipina, i a.	20

		T	SAINES	SEE T	ITANS	NUME	RICAL ROSTER	(CONTINUED)	
95	Abry Jones	DT	6-4	318	29	9	Georgia	Warner Robins, Ga.	FA-'21
96	Denico Autry	DL	6-5	285	31	8	Mississippi State	Albemarle, N.C.	UFA (IND)-'21
97	Trevon Coley	DT	6-1	300	27	5	Florida Atlantic	Miramar, Fla.	FA-'21
98	Jeffery Simmons	DT	6-4	305	23	3	Mississippi State	Macon, Miss.	D1-'19
99	Rashad Weaver	OLB	6-4	259	23	R	Pittsburgh	Fort Lauderdale, Fla.	D4b-'21

Active Roster Count: 90 As of July 22, 2021

HEAD COACH: MIKE VRABEL

ASSISTANT COACHES: SHANE BOWEN (defensive coordinator), TODD DOWNING (offensive coordinator), CRAIG AUKERMAN (special teams), BRIAN BELL (strength and conditioning assistant), SCOTT BOOKER (safeties), KEITH CARTER (offensive line), RYAN CROW (outside linebackers), TONY DEWS (running backs), MATT EDWARDS (assistant special teams), ERIK FRAZIER (offensive skill assistant), MONDRAY GEE (strength and conditioning assistant), JIM HASLETT (inside linebackers), JASON HOUGHTALING (offensive line assistant), ZAK KUHR (inside linebackers assistant), ANTHONY MIDGET (secondary), ROB MOORE (wide receivers), PAT O'HARA (quarterbacks), FRANK PIRAINO (strength and conditioning), JIM SCHWARTZ (senior defensive assistant), LUKE STECKEL (tight ends), JOHN STREICHER (coordinator of football development), MIKE SULLIVAN (assistant offensive line), KENECHI UDEZE (defensive line assistant), TERRELL WILLIAMS (defensive line)

HOW ACQUIRED KEY: FA (free agent), UFA (unrestricted free agent), RFA (restricted free agent), D (draft pick), W (waivers), T (trade)

PRONUNCIATION GUIDE

OLA ADENIYI (OH-la ah-DAY-nee); Cole BANWART (BAN-wert); Kevin BYARD (BY-urd); TREVON Coley (truh-VON); Dane CRUIKSHANK (CROOK-shank); MATTHIAS Farley (ma-THIGH-us); Anthony FIRKSER (FERK-sir); Blake HAUBEIL (HAW-bill); Taylor LEWAN (leh-WAHN); David QUES-SENBERRY (KWESS-en-berry); Dillon RADUNZ (RAY-dinz); Derick ROBERSON (ROW-ber-son); Ty SAMBRAILO (sam-BRI-low); TUZAR Skipper (TWO-zahr); Ryan TANNEHILL (TAN-uh-hill); TEAIR Tart (tee-AIR); Nick Westbrook-IKHINE (uh-KEEN-uh)




			TI	CANS	POSITIO	NAL	ROSTER - OFFE	NSE	
QUAI	RTERBACKS (3)								
14	Kizer, DeShone	QB	6-4	235	1/3/96	4	Notre Dame	Toledo, Ohio	FA-'20
17	Tannehill, Ryan	QB	6-4	217	7/27/88	10	Texas A&M	Big Spring, Texas	T (MIA)-'19
5	Woodside, Logan	QB	6-1	213	1/27/95	2	Toledo	Frankfort, Ky.	FA-'19
RUNI	NING BACKS (7)								
41	Blasingame, Khari	FB/RB	6-0	233	7/1/96	3	Vanderbilt	New Market, Ala.	FA-'19
44	Carter, Tory	FB	6-0	229	3/16/99	R	Louisiana State	Valdosta, Ga.	FA-'21
32	Evans, Darrynton	RB	5-10	203	7/9/98	2	Appalachian State	Oak Hill, Fla.	D3-'20
22	Henry, Derrick	RB	6-3	247	1/4/94	6	Alabama	Yulee, Fla.	D2c-'16
25	Hill, Brian	RB	6-1	219	11/9/95	5	Wyoming	Belleville, III.	FA-'21
28	McNichols, Jeremy	RB	5-9	205	12/26/95	2	Boise State	Santa Margarita, Calif.	FA-'20
38	Sargent, Mekhi	RB	5-8	208	10/8/97	R	Iowa	Key West, Fla.	FA-'21
MUDE	: DEOEN/EDO (40)								
	ERECEIVERS (13) Batson, Cameron	WR	5-8	175	12/20/95	4	Texas Tech	Oklahoma City, Okla.	FA-'18
13 11	Brown, A.J.	WR	6-1	226	6/30/97	4 3	Mississippi	Starkville, Miss.	D2-'19
82	Brown, Fred	WR	6-1	195	12/1/93	2	Mississippi State	Jackson, Miss.	FA-'21
10	Fitzpatrick, Dez	WR	6-2	208	12/1/93	R	Louisvile	Farmington Hills, Mich.	D4a-'21
16	Hollister, Cody	WR	6-4	216	11/18/93	3	Arkansas	Bend, Ore.	FA-'19
88	Johnson, Marcus	WR	6-1	207	8/5/94	4	Texas	Clear Springs, Texas	FA-'20
2	Jones, Julio	WR	6-3	220	2/8/89	11	Alabama	Foley, Ala.	T (ATL)-'21
12	Kinsey, Mason	WR	5-10	198	8/29/98	1	Berry College	Demorest, Ga.	FA-'21
19	Lipscomb, Kalija	WR	6-1	201	10/6/97	1	Vanderbilt	New Orleans, La.	FA-'21
81	McMath, Racey	WR	6-3	217	6/14/99	R	Louisiana State	New Orleans, La.	D6a-'21
18	Reynolds, Josh	WR	6-3	196	2/16/95	5	Texas A&M	San Antonio, Texas	UFA (LAR)-'21
80	Rogers, Chester	WR	6-0	184	1/12/94	5	Grambling State	Huntsville, Ala.	FA-'20
15	Westbrook-Ikhine, Nick		6-2	211	3/21/97	2	Indiana	Lake Mary, Fla.	FA-'20
	.,							7,	
TIGH	T ENDS (6)								
86	Firkser, Anthony	TE	6-2	246	2/19/95	4	Harvard	Manalapan, N.J.	FA-'18
42	Forristall, Miller	TE	6-5	239	3/11/98	R	Alabama	Cartersville, Ga.	FA-'21
89	Hudson, Tommy	TE	6-3	255	2/22/97	1	Arizona State	San Jose, Calif.	FA-'20
49	Moore, Briley	TE	6-4	240	1/13/98	R	Kansas State	Blue Springs, Mo.	FA-'21
84	Pinkney, Jared	TE	6-4	255	8/21/97	1	Vanderbilt	Norcross, Ga.	FA-'21
87	Swaim, Geoff	TE	6-4	260	9/16/93	7	Texas	Chico, Calif.	FA-'20
	<u>rens (2)</u>	0	0.0	200	7/0/00	40	O	Drant Ala	LIEA (LIOLI) 246
60 52	Jones, Ben	C C	6-3 6-1	308 305	7/2/89	10	Georgia	Brent, Ala.	UFA (HOU)-'16
52	Munyer, Daniel	C	6-1	305	3/4/92	4	Colorado	Harbor City, Calif.	FA-'19
GUAI	RDS (6)								
67	Banwart, Cole	G	6-4	298	8/21/97	R	lowa	Ottosen, Iowa	FA-'21
62	Brewer, Aaron	G/C	6-1	274	10/28/97	2	Texas State	Dallas, Texas	FA-'20
78	Coon, Adam	G	6-5	294	11/14/94	R	Michigan	Fowlerville, Mich.	FA-'21
64	Davis, Nate	G	6-3	316	9/23/96	3	Charlotte	Ashburn, Va.	D3-'19
79	Nkansah, Elijah	OL	6-5	315	12/28/94	1	Toledo	Mason, Ohio	W (IND)-'21
76	Saffold III, Rodger	G	6-5	325	6/6/88	12	Indiana	Bedford, Ohio	UFA (LÁR)-'19
								·	,
TACK	(LES (9)								
73	Adams, Paul	Т	6-5	315	5/17/95	1	Missouri	Nashville, Tenn.	FA-'20
69	DiLauro, Christian	Т	6-6	300	11/11/94	1	Illinois	Uniontown, Ohio	FA-'21
68	Herring, Chandon	OL	6-7	307	10/27/95	R	Brigham Young	Gilbert, Ariz.	FA-'21
66	Kemp, Brandon	T	6-6	317	1/18/97	1	Valdosta State	Atlanta, Ga.	FA-'20
71	Lamm, Kendall	Т	6-5	310	6/5/92	7	Appalachian State	Matthews, N.C.	UFA (CLE)-'21
77	Lewan, Taylor	Т	6-7	309	7/22/91	8	Michigan	Cave Creek, Ariz.	D1-'14
72	Quessenberry, David	OL	6-5	310	8/24/90	3	San Jose State	La Jolla, Calif.	FA-'18
75	Radunz, Dillon	OL	6-6	301	3/28/98	R	North Dakota State	Becker, Minn.	D2-'21
70	Sambrailo, Ty	Т	6-5	311	3/10/92	7	Colorado State	Watsonville, Calif.	FA-'20
1.00	ONADDED (4)								
	SNAPPER (1)	10	6.4	222	4/06/06	40	Tonnocces	Collianvilla Tara	LIEA /DAL\ 204
46	Cox, Morgan	LS	6-4	233	4/26/86	12	Tennessee	Collierville, Tenn.	UFA (BAL)-'21
DI AC	CEKICKERS (2)								
<u>PLAC</u> 4	Haubeil, Blake	K	6-4	233	4/5/99	R	Ohio State	Buffalo, N.Y.	FA-'21
7	McCann, Tucker	K	6-0	218	11/10/97	1	Missouri	O'Fallon, Ill.	FA-21 FA-'20
,	MODAINI, TUCKEI	13	0-0	210	11/10/31	'	MISSOUII	O i anori, iii.	17-20

TITANS POSITIONAL ROSTER - DEFENSE **DEFENSIVE LINEMEN (9)** Autry, Denico DL 6-5 285 7/15/90 8 Mississippi State Albemarle, N.C. UFA (IND)-'21 97 Coley, Trevon DT 300 7/13/94 5 Florida Atlantic Miramar, Fla. 6-1 FA-'21 78 Hamilton IV, Woodrow DT 6-3 315 12/20/92 3 Mississippi Raleigh, Miss. FA-'21 90 Hector, Bruce DT 6-2 296 10/7/94 2 South Florida Tampa, Fla. FA-'21 95 Jones, Abry DT 6-4 318 9/8/91 9 Georgia Warner Robins, Ga. FA-'21 DT 6-3 R Michigan State 69 Jones, Naquan 313 2/5/98 Evanston, III. FA-'21 91 6-2 297 4/24/97 2 North Carolina State Elizabethtown, N.C. D5-'20 Murchison, Larrell DL 98 DL 6-4 305 3 Mississippi State D1-'19 Simmons, Jeffery 7/28/97 Macon, Miss. Philadelphia, Pa. 93 Tart, Teair DT 6-2 304 2/28/97 2 Florida International FA-'20 **LINEBACKERS (14)** OLB 92 Adeniyi, Ola 6-1 248 9/12/97 4 Toledo Fort Bend County, Texas FA-'21 53 Bello, B.J. LB 6-3 229 10/31/94 4 Illinois State New Lenox, III. FA-'21 LB 2/26/95 55 Brown, Jayon 6-0 226 5 **UCLA** Long Beach, Calif. D5-'17 48 Dupree, Bud OLB 6-4 269 2/12/93 7 Kentucky Irwinton, Ga. UFA (PIT)-'21 54 LB 6-2 D1-'18 Evans, Rashaan 232 11/8/95 4 Alabama Auburn, Ala. 47 LB 6-2 231 4/9/96 Penn State Mohnton, Pa. FA-'21 Johnson, Jan 1 58 Landry III, Harold OLB 6-2 252 6/5/96 4 **Boston College** Spring Lake, N.C. D2-'18 51 Long Jr., David LB 5-11 227 10/12/96 3 West Virginia Cincinnati, Ohio D6-'19 Danville, III. 45 March, Justin LB 5-11 228 7/5/93 7 Akron FA-'21 2 57 Rav. Wvatt **OLB** 6-3 255 10/24/96 **Boston College** Boca Raton, Fla. FA-'20 56 Rice, Monty LB 6-0 233 1/8/99 R Georgia Huntsville, Ala. D3a-'21 OLB Sam Houston State 50 Roberson, Derick 6-3 250 11/15/95 3 San Antonio, Texas FA-'19 59 Skipper, Tuzar OLB 6-3 246 6/5/95 2 Toledo Norwich, Conn. FA-'20 99 Weaver, Rashad OLB 259 11/10/97 R Pittsburgh Fort Lauderdale, Fla. D4b-'21 6-4 **CORNERBACKS (10)** СВ 6-0 Statesville, N.C. 39 Borders, Breon 189 7/22/95 3 Duke FA-'20 3 Farley, Caleb CB 6-2 197 11/2/98 R Virginia Tech Maiden, N.C. D1-'21 26 Fulton, Kristian CB 5-11 197 9/3/98 2 Louisiana State New Orleans, La. D2-'20 Marshall Jackson, Chris 2 Tallahassee, Fla. 35 DB 5-10 193 4/13/98 D7b-'20 20 Jenkins, Janoris CB 5-10 190 10/29/88 10 North Alabama Pahokee, Fla. FA-'21 23 Jones, Chris CB 6-0 200 8/13/95 3 Nebraska Jacksonville, Fla. FA-'21 32 Mabin, Greg CB 6-2 200 6/25/94 5 Iowa Fort Lauderdale, Fla. FA-'21 40 Meeks, Quenton CB 6-1 209 6/20/97 3 Stanford San Diego, Calif. FA-'21 24 5-10 R Molden, Elijah CB 192 1/30/99 Washington West Linn, Ore. D3b-'21 28 4 Oklahoma State Wagoner, Okla. Peterson, Kevin CB 5-11 185 3/22/94 FA-'21 **SAFETIES (6)** 33 Breeze, Brady S 6-0 197 10/9/97 R Oregon Lake Oswego, Ore. D6b-'21 31 Byard, Kevin S 5-11 212 8/17/93 6 Middle Tennessee State Lithonia, Ga. D3-'16 29 Cruikshank, Dane DB 6-1 209 4/27/95 4 Arizona Chino Hills, Calif. D5-'18 3 37 DB 5-11 Hooker, Amani 210 6/14/98 Iowa Minneapolis, Minn. D4-'19 21 Farley, Matthias S 5-11 209 7/15/92 6 Notre Dame UFA (NYJ)-'21 Charlotte, N.C. 38 DB Smith, Maurice 6-0 194 6/14/95 3 Georgia Sugar Land, Texas FA-'20 PUNTERS (2) W (DEN)-'09 6 Kern, Brett Р 6-2 214 2/17/86 14 Toledo Grand Island, N.Y. Р 8 Smith, James 6-5 231 8/24/94 R Cincinnati Wangaratta, Australia FA-'21

As of July 22, 2021

		HOW THE TITANS WERE BUILT	
YEAR	DRAFTEES (24)	FREE AGENTS (62)	TRADES/WAIVERS (4)
2021	CB Caleb Farley (1) OL Dillon Radunz (2) LB Monty Rice (3a) CB Elijah Molden (3b) WR Dez Fitzpatrick (4a) OLB Rashad Weaver (4b) WR Racey McMath (6a) S Brady Breeze (6b)	LB Jan Johnson (FA) TE Jared Pinkney (FA) WR Mason Kinsey (FA) DB Maurice Smith (FA) CB Breon Borders (FA) WR Marcus Johnson (FA) DL Denico Autry (UFA-IND) LS Morgan Cox (UFA-BAL) OLB Bud Dupree (UFA-PIT) CB Janoris Jenkins (FA) T Kendall Lamm (UFA-CLE) OLB Ola Adeniyi (FA) WR Josh Reynolds (UFA-NYJ) LB B.J. Bello (FA) DT Woodrow Hamilton IV (FA) DT Bruce Hector (FA) CB Chris Jones (FA) WR Fred Brown (FA) RB Brian Hill (FA) CB Greg Mabin (FA) CB Greg Mabin (FA) CB Quenton Meeks (FA) FB Tory Carter (FA) TE Cole Banwart (FA) G Miller Forristall (FA) K Blake Haubeil (FA) DT Naquan Jones (FA) RB Mekhi Sargent (FA) TE Briley Moore (FA) RB Mekhi Sargent (FA) T Christian DiLauro (FA) T Christian DiLauro (FA) DT Trevon Coley (FA) DT Trevon Coley (FA) DT Abry Jones (FA) G Adam Coon (FA) CB Kevin Peterson (FA)	OL Elijah Nkansah (W-IND) WR Julio Jones (T-ATL)
2020	CB Kristian Fulton (2) RB Darrynton Evans (3) DL Larrell Murchison (5) CB Chris Jackson (7b)	T Ty Sambrailo (FA) C Aaron Brewer (FA) TE Tommy Hudson (FA) T Brandon Kemp (FA) K Tucker McCann (FA) DT Teair Tart (FA) WR Nick Westbrook-Ikhine (FA) OLB Wyatt Ray (FA) TE Geoff Swaim (FA) RB Jeremy McNichols (FA) OLB Tuzar Skipper (FA) WR Chester Rogers (FA) T Paul Adams (FA) C Daniel Munyer (FA) QB DeShone Kizer (FA)	
2019	DT Jeffery Simmons (1) WR A.J. Brown (2) G Nate Davis (3) DB Amani Hooker (4) LB David Long Jr. (6)	G Rodger Saffold III (UFA-LAR) QB Logan Woodside (FA) OLB Derick Roberson (FA) WR Cody Hollister (FA) FB/RB Khari Blasingame (FA)	QB Ryan Tannehill (T-MIA)
2018	LB Rashaan Evans (1) OLB Harold Landry III (2) DB Dane Cruikshank (5)	WR Cameron Batson (FA) TE Anthony Firkser (FA) OL David Quessenberry (FA)	
2017	LB Jayon Brown (5)		
2016	RB Derrick Henry (2c) S Kevin Byard (3)	C Ben Jones (UFA-HOU)	
2014	T Taylor Lewan (1)		
2009			P Brett Kern (W-DEN)



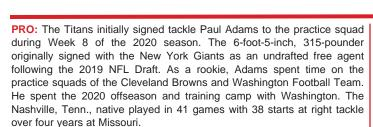
73 ADAMS

TACKLE • 6'5" • 315 LBS • COLLEGE: MISSOURI

ACQUIRED: FREE AGENT - 2020 • NFL EXPERIENCE (NFL/TITANS): 1/1

HOMETOWN: NASHVILLE, TENN.

GAMES PLAYED/GAMES STARTED: 0/0 (PLAYOFFS: 0/0)



TITANS TIDBITS:

- Adams is a Nashville native who played high school football at Christ Presbyterian Academy. He was awarded the Tennessee Titans' Mr. Football award after his senior season in 2013, which is given to the best high school players in the state.
- În high school, Adams was a big Taylor Lewan fan. He went to a taping of Titans Tonight where Lewan was guest hosting and the two met in person. Adams subsequently picked No. 77 when he went off to Missouri.

CAREER TRANSACTIONS:

- The Nashville, Tenn., native originally signed with the New York Giants as a rookie free agent on May 2, 2019.
- Waived by the Giants on Aug. 31, 2019.
- Signed by the Cleveland Browns to the team's practice squad on Sept. 2, 2019
- Waived by the Browns on Sept. 7, 2019.
- Signed by the Washington Football Team to the team's practice squad on Oct. 21, 2019.
- Waived by Washington on Sept. 5, 2020.
- Signed by the Titans to the team's practice squad on Oct. 27, 2020.
- Re-signed by the Titans on Jan. 11, 2021.

SEASON RECAPS:

2020 (0/0 - Tennessee): Joined the Titans practice squad in Week 8 and remained on the practice squad for the duration of the campaign.

2019 (0/0 - Cleveland; 0/0 - Washington): Spent time on the practice squads of the Cleveland Browns and Washington Football Team.

COLLEGE:


- In four seasons at Missouri (2015-18), Adams appeared in 41 games with 38 consecutive starts at right tackle. He was a two-year captain.
- As a senior (2018), started all 13 games at right tackle and was named a team captain. Was part of an offensive line that ranked 11th nationally and second in the SEC in fewest sacks allowed with 1.08 per game.
- As a junior (2017), started all 13 games at right tackle and was named a team captain. Was part of an offensive line that ranked fifth nationally and led the SEC in fewest sacks allowed with one per game.
- As a sophomore (2016), started all 12 games at right tackle.
- As a redshirt freshman (2015), saw action in three games.
- As a freshman (2014), redshirted.
- · Majored in parks, recreation and tourism at Missouri.

PERSONAL:

- Attended Christ Presbyterian Academy (Tenn.) where he helped lead the Lions to a 14-1 record and a Class 3A State Championship appearance as a senior in 2013
- Earned the Tennessee Titans' Mr. Football award after his senior season.
- Also recorded 41 tackles and eight tackles for loss as a senior.
- Ranked the No. 12 overall recruit in Tennessee by Rivals.
- · Also played basketball for CPA.
- Son of Tim and Ashley Adams.
- Follow Adams on Twitter and Instagram at @paul_adams77.
- Born Paul Adams on May 17, 1995 in Nashville, Tenn.

PAUL ADAMS' NFL STATISTICS

REGU	LAR SEASON			
Year	Team	GP	GS	
2019	CLE/WAS	PS	PS	
2020	TEN	PS	PS	
NFL T	otals	0	0	



92 ADENIYI

OUTSIDE LINEBACKER • 6'1" • 248 LBS • COLLEGE: TOLEDO

ACQUIRED: FREE AGENT - 2021 • NFL EXPERIENCE (NFL/TITANS): 4/1

HOMETOWN: FORT BEND COUNTY, TEXAS

GAMES PLAYED/GAMES STARTED: 32/1 (PLAYOFFS: 1/0)



PRO: Ola Adeniyi is an outside linebacker that has excelled on special teams coverage units during his NFL career. The 6-foot-1-inch, 248-pounder joined the Titans as a free agent in 2021 after spending his first three seasons with the Pittsburgh Steelers organization. Adeniyi, a former rookie free agent, will look to make his biggest impact as a core member of the Titans' special teams units, as well as provide veteran depth in the linebacking corps.

CAREER HIGHLIGHTS:

• In 2020, Adeniyi appeared in 15 games for the Steelers and tallied career-highs with 16 tackles and eight special teams stops.

TITANS TIDBITS:

- Adeniyi was born in Lagos, Nigeria. His mother wanted the best possible life for her family so she moved Ola and his brother, Olamide, to Dallas, Texas when he was eight years old. He was raised in Fort Bend County, Texas.
- · His full name Olasunkanmi means "my wealth is coming."

CAREER TRANSACTIONS:

- The Lagos, Nigeria, native was originally signed by the Pittsburgh Steelers as a rookie free agent on April 28, 2018.
- Signed by the Titans as a free agent on March 23, 2021.

SEASON RECAPS:

2020 (15/1, 1/0 - Pittsburgh): Saw action in 15 games with a start at outside linebacker. Posted a career-best 16 tackles on defense and a career-high eight special teams tackles on coverage units. Was inactive for one game. Played in his first career postseason contest and registered a stop on defense.

- Against Cincinnati (11/15), forced a Bengals' fumble on Pittsburgh's opening punt of the game that was recovered by the Steelers at the Bengals 32-yard line, setting up a field goal for Chris Boswell.
- At Cleveland (1/3), made his first career start at outside linebacker and collected a tackle.

2019 (16/0 - Pittsburgh): Saw action as a reserve in all 16 games, playing mostly on special teams. Registered six tackles and forced two fumbles on special teams coverage units. Posted two stops on defense.

- Against Indianapolis (11/3), forced a fumble on special teams that was recovered by Johnny Holton.
- At Cincinnati (11/24), notched a forced fumble on special teams and two special teams tackles.

2018 (1/0 - Pittsburgh): Saw action as a reserve in one contest and registered one tackle as a rookie. Was placed on the injured reserve/designated for return list on Sept. 3. Activated from injured reserve/designated for return on Dec. 1. Was inactive for the final four regular season games.

 Against L.A. Chargers (12/2), made his NFL debut as a reserve outside linebacker and collected a tackle.

COLLEGE

- Saw action in 34 games with 25 starts at Toledo (2015-17) and totaled 118 tackles, 28 tackles for loss, 12.5 sacks, three forced fumbles, a fumble recovery and a pass defensed in his career.
- As a junior (2017), named second team All-MAC after leading the team and finishing third in MAC with 20 tackles for loss and registering a teamhigh 8.5 sacks. Finished the year with 66 tackles which tied for fourth on

the team. Led the team in tackles in three games and had at least one tackle for loss in all but one game.

- As a sophomore (2016), started 12 games at "Leo" defensive end where he registered 49 tackles, second-most among team's down linemen.
 Ranked third on the squad with four sacks and tied for third on team with eight tackles for loss.
- As a redshirt freshman (2015), played in seven games as a reserve and recorded three tackles.
- As a freshman (2014), redshirted.
- · Majored in marketing at Toledo.

PERSONAL:

- Attended George Bush (Fort Bend County, Texas) High School.
- As a senior (2013), played linebacker and recorded 76 tackles, 18 tackles for losss and five sacks.
- · Has a brother, Olamide.
- His full name is pronounced OH-la-suhn-KAHN-mee ah-DAY-nee.
- Follow Adeniyi on Twitter and Instagram at @Love_Ola_9.
- Born Olasunkanmi Adeniyi on Sept. 12, 1997 in Lagos, Nigeria.

	OLA ADENIYI'S NFL STATISTICS																		
REGUI	LAR SEASON	1		TAC	KLES						INT	ERCE	PTIO	NS		FUN	/IBLE	S	
Year	Team	GP	GS	Tot	Solo	Asst	Sk	Yds	QBP	TFL	No	Yds	Lg	TD	PD	FF	FR	Yds	SpT
2018	Pittsburgh	1	0	1	0	1	0.0	0.0	0	0	0	0	0	0	0	0	0	0	0
2019	Pittsburgh	16	0	2	1	1	0.0	0.0	0	0	0	0	0	0	0	0	0	0	6
2020	Pittsburgh	15	1	16	11	5	0.0	0.0	0	1	0	0	0	0	0	0	0	0	8
NFL Totals 32 1			1	19	12	7	0.0	0.0	0	1	0	0	0	0	0	0	0	0	14
DI AVC)EE6			TAC	VI EC						INIT	EDCE	DTIO	VIC.		ELIN	ADI E	c	
					KLES							ERCE					/IBLE	_	
<u>Year</u>	Team	GP	<u>GS</u>	Tot	Solo	Asst	Sk	Yds	QBP	TFL	No	Yds	Lg	<u>TD</u>	PD	FF	FR	Yds	SpT
2020	Pittsburgh	1	0	1	1	0	0.0	0.0	0	0	0	0	0	0	1	0	0	0	1

0.0

Single-Game Highs

NFL Totals

Tackles - 2 (Four times, last vs. Washington 12/7/20) Tackles For Loss - 1 at N.Y. Giants (9/14/20)

1 0 1

1

0.0

Playoff Single-Game Highs

Tackles - 1 vs. Cleveland (1/10/21) Passes Defensed - 1 vs. Cleveland (1/10/21) Special Teams Tackles - 1 vs. Cleveland (1/10/21)

0 0

1 0

0

0

1

0

0 0

<u>Additional Statistics</u> Special Teams Forced Fumbles - 2 (2019), 1 (2020)



96 AUTRY

DEFENSIVE LINEMAN • 6'5" • 285 LBS • COLLEGE: MISSISSIPPI STATE ACQUIRED: UNRESTRICTED FREE AGENT (IND) - 2021
NFL EXPERIENCE (NFL/TITANS): 8/1 • HOMETOWN: ALBEMARLE, N.C.
GAMES PLAYED/GAMES STARTED: 96/56 (PLAYOFFS: 4/3)



PRO: Seeking a physical and disruptive defensive lineman, the Titans signed Denico Autry as an unrestricted free agent from the rival Indianapolis Colts early in the 2021 offseason. The 6-foot-5-inch, 285-pounder amassed 216 tackles, 30.5 sacks and 50 tackles for loss in his first seven NFL campaigns (2014-20) with the Oakland Raiders and Colts. Autry, a former rookie free agent, offers an impressive combination of size, athleticism and power on the defensive front and also excels on special teams where he has recorded eight career blocked kicks.

CAREER HIGHLIGHTS:

- In 2020, Autry collected 7.5 sacks, nine tackles for loss and 10 quarterback hits in 14 games with the Colts.
- In his first campaign with the Colts in 2018, Autry led the squad with a career-best nine sacks to go along with 13 tackles for loss, two forced fumbles and a fumble recovery.
- In 2015, Autry led the NFL with three blocked kicks on special teams, posting the most blocks in a season by a single player since 2011. He has eight career blocked kicks (five extra point attempts, two field goals and one punt).

TITANS TIDBITS:

- Coming out of Albemarle (N.C.) High School, Autry did not have the collegiate opportunities he initially desired and attended East Mississippi Community College (EMCC). The football program has been featured in a popular Netflix documentary series titled, Last Chance U, which focuses on players' last chance to prove themselves to Division I programs. Autry played for EMCC from 2010-11 and helped the Lions to a 12-0 season and an NJCAA national championship title while being named an NJCAA Football All-America first-team selection his sophomore year. Following his career at EMCC, Autry signed with Mississippi State amid offers from Alabama, Auburn, Florida, Florida State, Ole Miss, Southern California and Texas among others.
- Denico's brother, Lee, played defensive line at EMCC before transferring to Mississippi State as well. He signed with the Chicago Bears as a rookie free agent in 2020 and also spent time with the Los Angeles Chargers and Las Vegas Raiders during his rookie campaign.

CAREER TRANSACTIONS:

- The Albemarle, N.C., native was originally signed by the Oakland Raiders as a rookie free agent on May 20, 2014.
- Waived by the Raiders on Aug. 30, 2014 and signed to the team's practice squad two days later.
- Signed by the Raiders to their active roster from the team's practice squad on Oct. 25, 2014.
- Signed by the Indianapolis Colts as an unrestricted free agent on March 15, 2018.
- Signed by the Titans as an unrestricted free agent on March 19, 2021.

SEASON RECAPS:

2020 (14/13, 1/1 - Indianapolis): Appeared in 14 games with 13 starts and recorded 33 tackles, 7.5 sacks, nine tackles for loss and 10 quarterback hits. Spent two games on the reserve/COVID-19 list. Started the lone postseason contest and registered four tackles, including 1.5 sacks, two quarterback hits and a forced fumble.

- At Jacksonville (9/13), recorded two sacks of Gardner Minshew on opening day. It was his first multi-sack game since Week 2 of 2019 at Tennessee.
- At Detroit (11/1), tallied two sacks of Matthew Stafford in the victory.
- Against Baltimore (11/8), recorded two tackles including a sack of Lamar

Jackson

- At Tennessee (11/12), collected four tackles, including a 10-yard sack of Ryan Tannehill. It was his third consecutive game with a sack.
- Against Houston (12/20), accumulated four tackles, including 1.5 sacks.
- At Buffalo (1/9), started and tallied four tackles, 1.5 sacks and a forced fumble.

2019 (14/14 - Indianapolis): Started all 14 games he appeared in and tallied 32 tackles, 3.5 sacks, four tackles for loss, four passes defensed and a forced fumble. Was inactive for the final two games of the season.

- At Tennessee (9/15), posted four solo tackles, two sacks of Marcus Mariota and a forced fumble.
- Against Tennessee (12/1), collected a season-best six tackles with a sack and two quarterback hits.

2018 (12/11, 2/2 - Indianapolis): Played in 12 games with 11 starts and notched 37 tackles, a career-high and team-leading nine sacks, 13 tackles for loss, two forced fumbles, a fumble recovery, a pass defensed, a blocked extra point and a blocked field goal. Was inactive for four contests. Started two postseason games and had four tackles, a sack and two tackles for loss.

- Against Houston (9/30), posted a season-best nine tackles with two sacks, two more tackles for loss and two quarterback hits.
- Against Tennessee (11/18), collected a seven-yard sack of Marcus Mariota late in the second quarter.
- At Jacksonville (12/2), registered seven tackles, including a career-best three sacks for losses of 18 yards, four quarterback hits and two forced fumbles.
- At Houston (12/9), notched four tackles, including two sacks in the victory.
- Against Dallas (12/16), recorded a sack in the third consecutive game by dropping Dak Prescott for a 10-yard loss late in the fourth quarter. Blocked a 48-yard field goal attempt by Brett Maher early in the first quarter.
- At Kansas City (1/12), posted four tackles, including a five-yard sack of Patrick Mahomes on fourth-and-five in the third quarter.

2017 (16/3 - Oakland): Played in all 16 games with three starts and totaled 35 tackles. Set then career-highs with five sacks and seven passes defensed.

- Against N.Y. Jets (9/17), contributed three tackles, a half sack and a pass defensed. Split a sack with Mario Edwards Jr., bringing down Josh McCown for a four-yard loss in the third quarter.
- Against Kansas City (10/19), tallied two tackles and a half sack in the victory. Teamed with Khalil Mack to take down Alex Smith late in the fourth quarter, forcing a punt and getting the ball back to the Raiders' offense to drive down the field for the game-winning score.
- Against Denver (11/26), posted one of the most productive games of his career, tallying three tackles and a career-high two sacks. Brought down Paxton Lynch for a nine-yard loss in the second quarter to force a punt. Dropped Lynch again in the third quarter for an eight-yard loss to force a punt.
- Against N.Y. Giants (12/3), tallied three tackles, a sack and a pass defensed in the victory. Brought down Geno Smith for a three-yard loss in the fourth quarter to force a field goal attempt.
- At Kansas City (12/10), made his first start of the season and tallied two passes defensed.
- At Philadelphia (12/25), posted his fifth sack of the season, dropping Nick Foles for a 16-yard loss in the fourth quarter.
- At L.A. Chargers (12/31), blocked an extra point attempt by Nick Rose in the second quarter.

2016 (16/7, 1/0 - Oakland): Saw playing time in all 16 games for the first time in his career and totaled 37 tackles, while adding 2.5 sacks, three passes defensed and the first two fumble recoveries of his career.

- At Tennessee (9/25), teamed with Shilique Calhoun to take down Marcus Mariota for a two-yard sack.
- At Baltimore (10/2), tallied three assisted tackles and registered his first career fumble recovery following a Bruce Irvin sack-fumble of Joe Flacco in the fourth quarter.
- Against Carolina (11/27), tied a then career best with five tackles.
 Blocked a PAT attempt in the third quarter, his fourth career blocked kick.
- Against Buffalo (12/4), racked up two tackles and his first full sack of the season. His sack came during the fourth quarter on the Bills' last-chance drive
- At Kansas City (12/8), notched two tackles and one fumble recovery in his fourth start of the year. Pounced on a loose ball after Khalil Mack's stripsack of Alex Smith.
- At San Diego (12/18), notched his second sack in three games by taking Philip Rivers down for an eight-yard loss.
- At Houston (1/7), played in his first career postseason contest, recording three tackles and a pass defensed.

2015 (14/8 - Oakland): Played in 14 games with eight starts, including starting the final seven games of the season. Totaled 29 tackles with three sacks and four passes defensed. Led the NFL with three blocked kicks on special teams, posting the most blocks in a season by a single player since 2011.

- At Cleveland (9/27), batted down a pass at the line of scrimmage on Cleveland's final drive of the game for his first career pass defensed.
- At Chicago (10/4), blocked a first quarter PAT attempt on special teams.
 Also posted three tackles.
- Against N.Y. Jets (11/1), posted a then career-high five tackles and recorded his first career sack.
- At Detroit (11/22), started at defensive end and notched his second sack of the season.
- At Tennessee (11/29), tipped a Marcus Mariota pass on the game's first play from scrimmage. Blocked his second PAT attempt of the season in the first guarter.
- Against Green Bay (12/20), credited with three tackles. Blocked his third kick of the season, deflecting a 49-yard field goal attempt by Mason Crosby in the fourth quarter.
- Against San Diego (12/24), recorded his first career safety with a sack of Philip Rivers. Also credited with three tackles and a pass defensed.

2014 (10/0 - Oakland): Saw action in 10 games as a rookie and notched 13 tackles, three tackles for loss and two special teams stops. Spent first six games on the practice squad before being signed to the active roster on Oct. 25.

- At Cleveland (10/26), made his NFL debut, seeing significant action on defense and notched two tackles.
- At Seattle (11/2), came free up the middle on a third-quarter punt, blocking a Jon Ryan effort that was recovered in the end zone by Brice Butler for a Raiders touchdown. Added a tackle on kickoff coverage.
- Against Denver (11/9), recorded a personal-best two solo tackles.

COLLEGE:

- Played in 26 games with 23 starts for Mississippi State and finished his two-year Bulldogs career with 73 total tackles, 16 tackles for loss, six sacks and three forced fumbles. Spent his first two collegiate seasons at East Mississippi Community College where he was an NJCAA All-American and national champion.
- As a senior (2013), started all 13 games for the Bulldogs. Finished second on the team with 6.5 tackles for loss. Collected 31 tackles, two sacks and eight quarterback hurries.
- As a junior (2012), signed with Mississippi State and played in all 13 games with 10 starts. Tallied 42 tackles, 9.5 tackles for loss, four sacks, two forced fumbles and an interception. Came on strong in the final four games of the season, totaling four tackles for loss, two sacks, two forced fumbles, three quarterback hurries, one interception and a pass breakup.
- Attended East Mississippi Community College during his first two collegiate seasons (2010-2011) and collected 141 total tackles, 16.5 sacks and 24 tackles for loss.
- As a sophomore (2011), helped lead Lions to 12-0 record, state championship and NJCAA national title. Named 2011 NJCAA Football All-America first team after posting 81 tackles with 13 tackles for loss, 11 sacks

and 41 quarterback hurries. Also credited with four pass breakups and a pair of forced fumbles.

PERSONAL:

- Attended Albemarle (N.C.) High School, where he was a standout twoway player at defensive end and tight end.
- As a senior, led Albemarle to a 12-2 record and totaled 142 tackles, nine sacks, five forced fumbles and four fumble recoveries.
- Named the All-SNAP Defensive Player of the Year, as well as the Rocky River Conference Defensive Player of the Year. Played in the NCAA East-West All-Star game.
- Born Denico Autry on July 15, 1990 in Albemarle, N.C.

DENICO AUTRY'S	GAME-BY-GAME
2014 Oakland Raiders Date Opp W/L P/S Tot Solo Asst Sk - Yds QBP TFL Int - Yds -TD PD FF FR - Yds SpT	2018 Indianapolis Colts Date Opp W/L P/S Tot Solo Asst Sk - Yds QBP TFL Int - Yds -TD PD FF FR - Yds SpT
Sept 7 @ NYJ L PS Sept 14 Hou L PS	Sept 9 Cin L S 1 1 0 0.0 0.0 0 0 0 0 0 0 0 0 0
Sept 21 @ NE L PS	Sept 16 @ Was W IA Sept 23 @ Phi L IA
Sept 28 Mia L PS Oct 12 SD L PS	Sept 30 Hou L S 9 7 2 2.0 5.0 2 4 0 0 0 0 0 0 0 0 0 O Ct 4 @ NE L S 3 1 2 0.0 0.0 0 1 0 0 0 0 0 0 0 0
Oct 19 Ari L PS Oct 26 @ Cle L p 2 1 1 0.0 0.0 0 0 0 0 0 0 0 0 NA	Oct 14 @ NYJ L IA Oct 21 Buf W IA
Nov 2 @ Sea L p 0 0 0 0.0 0.0 0 0 0 0 0 0 0 0 0 0 NA Nov 9 Den L p 2 2 0 0.0 0.0 1 0 0 0 0 0 0 0 0 NA	Oct 28 @ Oak W S 2 1 1 0.0 0.0 0 0 0 0 0 0 0 0 0 0 0 0 0 0
Nov16 @ SD L p 2 1 1 0.0 0.0 0 1 0 0 0 0 0 0 NA Nov20 KC W p 2 1 1 0.0 0.0 0 0 0 0 0 0 0 0 NA	Nov 18 Ten W S 2 2 0 1.0 7.0 1 1 0 0 0 0 0 0 0 0 Nov 25 Mia W S 3 2 1 0.0 0.0 1 0 0 0 0 0 0 1 0 0
Nov 30 @ StL L p 1 1 0 0.0 0.0 0 1 0 0 0 0 0 0 NA Dec 7 SF W p 0 0 0 0.0 0.0 0 0 0 0 0 0 0 0 0 NA	Dec 2 @ Jax L S 7 6 1 3.0 18.0 4 3 0 0 0 0 2 0 0 0 Dec 9 @ Hou W S 4 3 1 2.0 18.0 2 2 0 0 0 0 0 0 0 0
Dec 14 @ KC L p 1 0 1 0.0 0.0 0 0 0 0 0 0 0 0 0 NA Dec 21 Buf W p 1 1 0 0.0 0.0 0 0 0 0 0 0 0 0 NA	Dec 16 Dal W S 1 1 0 1.0 10.0 1 0 0 0 0 0 0 0 0 0 Dec 23 NYG W S 2 1 1 0.0 0.0 0 1 0 0 0 0 0 0 0 0
Dec 28 @ Den L p 2 1 1 0.0 0.0 0 1 0	Dec 30 @ Ten W S 1 1 0 0.0 0.0 0 0 0 0 0 1 0 0 0 0 0 Totals 10-6 12/11 37 28 9 9.0 58.0 11 13 0 0 0 1 2 1 0 0
2015 Oakaland Raiders	Playoffs Jan 5 @ Hou W S 0 0 0 0.0 0.0 0 0 0 0 0 0 0 0 0
Date Opp W/L P/S Tot Solo Asst Sk - Yds QBP TFL Int-Yds-TD PD FF FR-Yds SpT Sept 13 Cin L p 1 0	Jan 12 @ KC L S 4 2 2 1.0 5.0 3 2 0 <
Sept 20 Bal W p 4 3 1 0.0 0.0 0 0 0 0 0 0 0 0 0 0 0 Sept 27 @ Cle W p 1 1 0 0.0 0.0 1 1 0 0 0 1 0 0 0	2019 Indianapolis Colts
Oct 4 @ Chi L p 3 2 1 0.0 0.0 1 0 0 0 0 0 0 0 0 0 0 0 0 0 0	Date Opp W/L P/S Tot Solo Asst Sk - Yds QBP TFL Int - Yds - TD PD FF FR - Yds SpT Sept 8 @ LAC L S 4 2 2 0.5 3.0 1 0 0 0 0 0 0 0 0
Oct 25 @ SD W IA Nov1 NYJ W p 5 3 2 1.0 3.0 2 2 0 0 0 0 0 0 0	Sept 15 @ Ten W S 4 4 0 2.0 20.0 2 2 0 0 0 0 1 0 0 0
Nov 8 @ Pit L S 0 0 0 0.0 0.0 0 0 0 0 0 0 0 0 0	Sept 29 Oak L S 1 1 0 0.0 0.0 1 0 0 0 1 0 0 0
Nov 22 @ Det L S 3 3 0 1.0 8.0 1 1 0 0 0 0 0 0 0	Oct 6 @ KC W S 2 1 1 0.0 0.0 1 0 0 0 0 0 0 0 0 0 0 0 0 0
Nov 29 @ Ten W S 0 0 0 0.0 0.0 0 0 0 0 0 1 0 0 0 0 0 0 0	Oct 27 Den W S 3 3 0 0.0 0.0 1 0 0 0 0 0 0 0 0 0 0 Nov 3 @ Pit L S 0 0 0 0.0 0.0 0 0 0 0 0 0 0 0 0 0 0
Dec 13 @ Den W S	Nov 10 Mia L S 1 0 1 0.0 0.0 1 0 0 0 0 2 0 0 0 0 Nov 17 Jax W S 0 0 0 0.0 0.0 1 0 0 0 0 0 0 0 0 0
Dec 24 SD W S 3 2 1 1.0 6.0 1 1 0 0 0 1 0 0 0 0 0 0 0 0 0 0 0 0 0	Nov 21 @ Hou L S 3 1 2 0.0 0.0 0 1 0 0 0 0 0 0 0 0 0 0 0 0 0 0
Totals 7-9 14/8 29 19 10 3.0 17.0 7 6 0 0 0 4 0 0 0 0	Dec 8 @ TB L S 4 2 2 0.0 0.0 0 0 0 0 0 0 0 0 0 0 0 0 0 0
2016 Oakland Raiders Date Opp W/L P/S Tot Solo Asst Sk - Yds QBP TFL Int - Yds -TD PD FF FR - Yds SpT	Dec 22 Car W IA Dec 29 @ Jax L IA
Sept 11 @ NO W p 4 2 2 0.0 0.0 0	Totals 7-9 14/14 32 20 12 3.5 28.5 11 4 0 0 0 4 1 0 0 0
Sept 25 @ Ten W p 2 0 2 0.5 1.0 1 0	2020 Indianapolis Colts Date Opp W/L P/S Tot Solo Asst Sk - Yds QBP TFL Int - Yds -TD PD FF FR - Yds SpT
Oct 9 SD W p 0 0 0 0.0 0.0 0 0 0 0 0 0 0 0 0 0 0 0	Sept 13 @ Jax L S 2 2 0 2.0 9.0 2 2 0
Oct 23 @ Jax W p 1 1 0 0.0 0.0 0 0 0 0 0 1 0 0 0 0 Oct 30 @ TB W S 3 3 0 0.0 0.0 0 0 0 0 0 0 0 0 0 0 0	Sept 27 NYJ W S 5 4 1 0.0 0.0 1 0 0 0 0 0 0 0 0 0 OCt 4 @ Chi W S 0 0 0 0.0 0.0 0 0 0 0 0 0 0 0 0 0
Nov 6 Den W S 4 3 1 0.0 0.0 1 0 0 0 1 0 0 0 0 Nov 21 Hou W p 2 0 2 0.0 0.0 0 2 0 0 0 1 0 0 0	Oct 11 @ Cle L S 7 3 4 0.0 0.0 0 1 0 0 0 0 0 0 0 0 Oct 18 Cin W S 1 0 1 0.0 0.0 0 0 0 0 0 0 0 0 0
Nov 27 Car W p 5 2 3 0.0 0.0 0 0 0 0 0 0 0 0 0 0 0 0 0 0 0	Nov 1 @ Det W S 2 2 0 2.0 14.0 2 2 0 0 0 0 0 0 0 0 0 0 Nov 8 Bal L S 2 1 1 1.0 1.0 1 1 0 0 0 0 0 0 0 0
Dec 8 @ KC L S 1 1 0 0.0 0.0 0 0 0 0 0 0 0 1 0 0 Dec 18 @ SD W S 1 1 0 1.0 8.0 1 2 0 0 0 0 0 0 0 0 0 0	Nov 12 @ Ten W S 4 2 2 1.0 10.0 1 1 0 0 0 0 0 0 0 0 0 Nov 22 GB W R/C
Dec 24 Ind W S 0 0 0 0.0 0.0 0 0 0 0 0 0 0 0 0 0 0 0	Nov 29 Ten L R/C
Totals 12-4 16/7 37 22 15 2.5 9.0 4 6 0 0 0 3 0 2 0 0 Playoffs	Dec 13 @ LV W S 0 0 0 0.0 0.0 0 0 0 0 0 0 0 0 0
Jan 7 @ Hou L p 3 2 1 0.0 0.0 0 2 0 0 0 1 0 0 0	Dec 20 Hou W S 4 3 1 1.5 9.5 2 1 0 0 0 0 0 0 0 0 0 Dec 27 @ Pit L S 3 1 2 0.0 0.0 0 0 0 0 0 0 0 0 0 0 0
Totals 0-1 1/0 3 2 1 0.0 0.0 0 2 0 0 0 1 0 0 0 0 2017 Oakland Raiders	Jan 3 Jax W S 1 0 1 0.0 0.0 1 0 0 0 0 0 0 0 0 0 0 0 0
Date Opp W/L P/S Tot Solo Asst Sk - Yds QBP TFL Int - Yds -TD PD FF FR - Yds SpT Sept 10 @ Ten W p 0 0 0 0 0 0 0 0 0	Playoffs Jan 9
Sept 17 NYJ W p 3 2 1 0.5 2.0 1 0 0 0 1 0 0 0 0	Totals 0-1 1/1 4 2 2 1.5 20.5 2 1 0 0 0 1 0 0 0
Oct 1 @ Den L p 3 2 1 0.0 0.0 1 0 0 0 0 0 0 0 0	
Oct 8 Bal L p 2 2 0 0.0 0.0 1 0 0 0 1 0 0 0 0 0 0 0 0 0 0	
Oct 19 KC W p 2 2 0 0.5 5.5 1 0 0 0 0 0 0 0 0 0 0 O O Ct 29 @ Buf L p 1 0 1 0.0 0.0 0 0 0 0 0 0 0 0 0 0 0 0 0	
Nov 5 @ Mia W p 4 2 2 0.0 0.0 0 1 0 0 0 1 0 0 0 0 Nov 19 NE L p 1 1 0 0.0 0.0 0 1 0 0 0 0 0 0 0 0	
Nov 26 Den W p 3 3 0 2.0 17.0 2 2 0 0 0 0 0 0 0 0 Dec 3 NYG W p 3 2 1 1.0 3.0 1 1 0 0 0 1 0 0 0	
Dec 10 @ KC L S 0 0 0 0.0 0.0 0 0 0 0 0 0 2 0 0 0 0 Dec 17 Dal L p 3 1 2 0.0 0.0 0 0 0 0 0 0 0 0 0 0 0	
Dec 25 @ Phi L S 1 1 0 1.0 16.0 2 1 0	
Totals 6-10 16/3 35 25 10 5.0 43.5 9 9 0 0 0 7 0 0 0 0	

					DEN	IICO	AU	TRY	S NE	L S	ATL	STIC	:5						
REGU	LAR SEASON			TAC	KLES						INT	ERCE	PTIOI	NS		FUN	/IBLES	S	
Year	Team	GP	GS	Tot	Solo	Asst	Sk	Yds	QBP	TFL	No	Yds	Lg	TD	PD	FF	FR	Yds	SpT
2014	Oakland	10	0	13	8	5	0.0	0.0	1	3	0	0	Ō	0	0	0	0	0	2
2015	Oakland	14	8	29	19	10	3.0	17.0	7	6	0	0	0	0	4	0	0	0	0
2016	Oakland	16	7	37	22	15	2.5	9.0	4	6	0	0	0	0	3	0	2	0	0
2017	Oakland	16	3	35	25	10	5.0	43.5	9	9	0	0	0	0	7	0	0	0	0
2018	Indianapolis	12	11	37	28	9	9.0	58.0	11	13	0	0	0	0	1	2	1	0	0
2019	Indianapolis	14	14	32	20	12	3.5	28.5	11	4	0	0	0	0	4	1	0	0	0
2020	Indianapolis	14	13	33	20	13	7.5	43.5	10	9	0	0	0	0	0	0	0	0	0_
NFL T	otals	96	56	216	142	74	30.5	199.5	53	50	0	0	0	0	19	3	3	0	2

PLAY	OFFS			TAC	KLES						INT	ERCE	PTIO	NS		FUN	/IBLE	S	
Year	Team	GP	GS	Tot	Solo	Asst	Sk	Yds	QBP	TFL	No	Yds	Lg	TD	PD	FF	FR	Yds	SpT
2016	Oakland	1	0	3	2	1	0.0	0.0	0	2	0	0	0	0	1	0	0	0	0
2018	Indianapolis	2	2	4	2	2	1.0	5.0	3	2	0	0	0	0	0	0	0	0	0
2020	Indianapolis	1	1	4	2	2	1.5	20.5	2	1	0	0	0	0	0	1	0	0	0
NFL T	otals	4	3	11	6	5	2.5	25.5	5	5	0	0	0	0	1	1	0	0	0

Single-Game Highs

Tackles - 9 vs. Houston (9/30/18)

Sacks - 3 at Jacksonville (12/2/18)

Forced Fumbles - 2 at Jacksonville (12/2/18)

Fumble Recovery - 1 (Three times, last vs. Miami, 11/25/18)

Pass Defensed - 2 (Twice, last vs. Miami, 11/10/19)

Tackles for Loss - 4 vs. Houston (9/30/18)

Additional Career Statistics

Safety - 1 vs. San Diego (12/24/15)

Blocked PAT - 2 (2015), 1 (2016), 1 (2017), 1 (2018)

Blocked Field Goal - 1 (2015), 1 (2018)

Blocked Punt - 1 (2014)

Playoff Single-Game Highs


Tackles - 4 (Three times, last at Buffalo, 1/9/21)

Sacks - 1.5 at Buffalo (1/9/21)

Forced Fumbles - 1 at Buffalo (1/9/21)

Passes Defensed - 1 at Houston (1/7/17)

Tackles for Loss - 2 (Twice, last at Kansas City, 1/12/19)



13 BATSON

WIDE RECEIVER • 5'8" • 175 LBS • COLLEGE: TEXAS TECH

ACQUIRED: FREE AGENT - 2018 • NFL EXPERIENCE (NFL/TITANS): 4/4

HOMETOWN: OKLAHOMA CITY, OKLA.

GAMES PLAYED/GAMES STARTED: 23/3 (PLAYOFFS: 1/0)



PRO: The Titans signed Cameron Batson as a rookie free agent following the 2018 NFL Draft. The 5-foot-8-inch, 180-pounder is a shifty route-runner with good burst and run-after-catch ability. The Texas Tech product also has experience in the return game having brought back both kickoffs and punts during his collegiate career. In four seasons with the Red Raiders, Batson collected 157 receptions for 1,499 yards and 14 touchdowns, while returning 22 kickoffs for 417 yards and 65 punts for 394 yards.

CAREER HIGHLIGHTS:

- In 2020, Batson set career-bests in receptions (12), receiving yards (100), receiving touchdowns (one), rushing attempts (four), rushing yards (20), kickoff returns (11), and kickoff return yards (231). He made his postseason debut and caught one six-yard pass.
- In 2018, Batson made the Titans' active roster out of training camp as a rookie free agent. He appeared in 11 games with two starts at wide receiver and posted eight catches for 82 yards.

TITANS TIDBITS:

- Batson was the valedictorian of his class at Millwood (Okla.) High School, and at Texas Tech, he graduated cum laude with his accounting degree in just over three years. His valedictorian speech he had 52 in his graduating class focused on his class, along with his past, and his journey.
- Batson wasn't necessarily expecting to make the team's 53-man roster as a rookie free agent in 2018. So when he walked into general manager Jon Robinson's office during cutdown day, he was expecting the worst. But things took a nice turn, and then something happened even the GM had never experienced before. Robinson told Batson he'd made the team's 53-man roster, and an impromptu prayer broke out. "I sat there and prayed," Batson said, "and Jon bowed his head with me. He said, "That's the first time anyone had ever done that.' ... I just wanted to give God the glory, with everything that is going on good or bad, because without Him nothing is possible."
- He has a dog named Kookie, and runs an Instagram account for her @ms.kookiemonster.
- Batson was roommates with Kansas City Chiefs quarterback Patrick Mahomes at Texas Tech.

CAREER TRANSACTIONS:

- The Oklahoma City, Okla., native was signed by the Titans as an undrafted free agent on May 11, 2018.
- Waived by the Titans on Sept. 17, 2018 and signed to the team's practice squad a day later.
- Signed by the Titans to their active roster from the practice squad on Oct. 10, 2018.
- Waived by the Titans on Sept. 7, 2020 and signed to the team's practice squad two days later.
- Signed by the Titans to their active roster from the practice squad on Nov. 7, 2020.

SEASON RECAPS:

2020 (12/1, 1/0): Saw action in 12 games with one start at wide receiver and posted 12 catches for 100 yards with a touchdown. Returned 11 kickoffs for 231 yards and fair caught a punt. Appeared as a reserve in the postseason contest and caught one pass for six yards. Spent four weeks on the team's practice squad, including one week on the reserve/COVID-19 list. Was elevated to the active roster from the practice squad on gameday three times before joining the active roster for the remainder of the season

on Nov. 7. Scored his first career touchdown against Cleveland (12/6/20).

- Against Jacksonville (9/20), returned to the lineup for the first time since 2018 and snared two passes for 26 yards. Rushed once for 11 yards on a jet sweep.
- Against Chicago (11/8), played as a reserve at wide receiver and caught one pass for six yards. Registered his first career kickoff return for 23 yards in the fourth quarter.
- Against Indianapolis (11/12), played as a reserve at wide receiver and snared two passes for eight yards. Returned two kickoffs for 60 yards. Kickstarted the Titans' initial touchdown drive with a 35-yard return on the opening kickoff of the game.
- At Baltimore (11/22), saw action as a reserve at wide receiver and caught two passes for 21 yards. Rushed for four yards on a direct snap. Returned three kickoffs for 47 yards. Kept the Titans' opening scoring drive alive with a 14-yard catch on third-and-11 in the first stanza.
- At Indianapolis (11/29), played as a reserve at wide receiver and rushed once for five yards out of the Wildcat formation. Returned one kickoff for 18 yards. Extended the Titans' fourth touchdown drive by taking a direct snap and gaining five yards off right end on third-and-one late in the second quarter.
- Against Cleveland (12/6), saw action as a reserve at wide receiver and caught three passes for 14 yards with his first career touchdown reception. Returned four kickoffs for 83 yards. Made a leaping eight-yard touchdown grab along the sideline in the end zone for his first career score with less than a minute remaining in the contest.
- Against Baltimore (1/10), played as a reserve at wide receiver and caught one pass for six yards in his postseason debut.

2019 (0/0, 0/0): Spent the entire season on injured reserve after getting injured during training camp.

2018 (11/2): Appeared in 11 games with two starts at wide receiver as a rookie and recorded eight receptions for 82 yards. Carried the ball once for one yard. Returned three punts for four yards. Collected a special teams tackle on coverage units. Was inactive for two games. Spent three weeks on the team's practice squad. Saw action in his first career NFL game against Baltimore (10/14/18). Made his first career reception at L.A. Chargers in London (10/21/18). Made his first career start at Indianapolis (11/18/18).

- Against Baltimore (10/14), made his NFL debut as a reserve on special teams and returned one punt for zero yards.
- At Los Angeles Chargers in London (10/21), played as a reserve at wide receiver and hauled in his first NFL reception for no gain.
- At Dallas (11/5), saw action as a reserve at wide receiver and hauled in two receptions for 21 yards. Kept the Titans' second touchdown drive alive with a 12-yard grab on third-and-seven in the second quarter.
- Against New England (11/11), played as a reserve at wide receiver and collected two receptions for 36 yards. Hauled in a 26-yard reception with a toe-drag catch along the sideline in the third guarter.
- At Indianapolis (11/18), made his first career start at wide receiver and caught one pass for five yards. Rushed once for one yard.
- At Houston (11/26), saw action as a reserve at wide receiver and hauled in one reception for 13 yards. Collected a special teams stop on coverage units.
- Against N.Y. Jets (12/2), started at wide receiver and caught one pass for seven yards.

COLLEGE:

Appeared in 50 games over four seasons at Texas Tech and totaled 157

receptions for 1,499 yards and 14 touchdowns. Also returned 22 kickoffs | for touchdowns. for 417 yards and returned 65 punts for 394 yards.

- · As a senior (2017), saw action in all 13 games with nine starts. Set a single-season career-high with 924 all-purpose yards. Caught 59 passes for 487 yards and five touchdowns. Returned 14 kicks for 308 yards and 17 punts for 91 yards. Also rushed six times for 38 yards. Named a semifinalist for the Campbell Award given to the best football scholarathlete in the nation and named first-team Academic All-Big 12.
- As a junior (2016), appeared in all 12 games with 10 starts and his 60 receptions ranked second on the team and his 644 receiving yards ranked fourth on the squad. Scored eight touchdowns on the season. Returned 13 kickoffs for 308 yards and 17 punts for 157 yards. Named first-team Academic All-Big 12.
- As a sophomore (2015), saw action in all 13 games and finished the season with 29 receptions for 327 yards and one touchdown. Returned 13 punts for 81 yards. Named Academic All-Big 12 first-team honoree.
- As a true freshman (2014), played in 12 games and tallied nine receptions for 41 yards. Returned 18 punts for 65 yards.
- · Graduated cum laude with a degree in accounting in 2017 from Texas

PERSONAL:

- · Attended Millwood (Okla.) High School where he was named the Oklahoma Gatorade State Player of the Year and The Oklahoman's firstteam All-State selection.
- As a senior, passed for over 2,000 yards, rushed for over 1,200 yards and returned four punts for touchdowns. As a defensive back, tallied 48 tackles and 19 career interceptions, including five interceptions he returned

- · Helped guide his high school basketball team to a state championship as a junior.
- · Son of Ericka Batson and Willie Batson III and has twin sisters, Caira and Carmen.
- Follow Batson on Twitter at @KillaCam_3_.
- Follow Batson on Instagram at @Camb 13.
- Born Cameron Malik Batson on Dec. 20, 1995 in Oklahoma City, Okla.

						CAME	RON	BA	rson	i's g <i>i</i>	M	E-B	Y-G	AME					
2018 Ten	nesse	e Titans			RE	CEIVING				2020 Teni	nesse	e Titans			RE	CEIVING			
Date		Opp.	W/L	P/S	No	Yds	Avg	Lg	TD	Date		Орр.	W/L	P/S	No	Yds	Avg	Lg	TD
Sept 9	@	Mia	L	IA				_		Sept 14	@	Den	W	PS			_	_	
Sept 16		Hou	W	IA						Sept 20		Jax	W	р	2	26	13.0	18	0
Sept 23	@	Jax	W	PS						Sept 27	@	Min	W	Š	0	0	-	0	0
Sept 30		Phi	W	PS						Oct 13		Buf	W	R/C					
Oct 7	@	Buf	L	PS						Oct 18		Hou	W	р	1	13	13.0	13	0
Oct 14		Bal	L	р	0	0	-	0	0	Oct 25		Pit	L	PS					
Oct 21	@	LAC	L	p p	1	0	0.0	0	0	Nov 1	@	Cin	L	PS					
Nov 5	@	Dal	W	p p	2	21	10.5	12	0	Nov 8		Chi	W	р	1	6	6.0	6	0
Nov 11		NE	W	p p	2	36	18.0	26	0	Nov 12		Ind	L	p	2	8	4.0	5	0
Nov 18	@	Ind	L	Ś	1	5	5.0	5	0	Nov 22	@	Bal	W	р	2	21	10.5	14	0
Nov 26	@	Hou	L	р	1	13	13.0	13	0	Nov 29	@	Ind	W	p	0	0	-	0	0
Dec 2		NYJ	W	Ś	1	7	7.0	7	0	Dec 6		Cle	L	p	3	14	4.7	8t	1
Dec 6		Jax	W	р	0	0	-	0	0	Dec 13	@	Jax	W	p	0	0	-	0	0
Dec 16	@	NYG	W	p p	0	0	-	0	0	Dec 20		Det	W	p	0	0	-	0	0
Dec 22		Was	W	p p	0	0	-	0	0	Dec 27	@	GB	L	p	1	12	12.0	12	0
Dec 30		Ind	L	p p	0	0	-	0	0	Jan 3	@	Hou	W	p p	0	0	-	0	0
Totals			9-7	11/2	8	82	10.3	26	0	Totals			11-5	12/1	12	100	8.3	18	1
										Playoffs									
										Jan 10		Bal	L	р	1	6	6.0	6	0
										Totals			0-1	1/0	1	6	6.0	6	0
										I									

		CAMERON BATSON'S NFL STATISTICS														
REGUI	LAR SEASON				RECE	EIVING				RUSH	ING					
Year	Team	GP	GS	No	Yds	Avg	Lg	TD	Att	Yds	Avg	Lg	TD			
2018	Tennessee	11	2	8	82	10.3	26	0	1	1	1.0	1	0			
2019	Tennessee	0	0			Inj	ured Res	serve								
2020	Tennessee	12	1	12	100	8.3	18	1	4	20	5.0	11	0			
NFL To	otals	23	3	20	182	9.1	26	1	5	21	4.2	11	0			
									•							
REGUI	LAR SEASON		PUNT RETURNS KICKOFF RETURNS													
Year	Team	No	FC	Yds	Avg	Lg	TD	No	Yds	Avg	Lg	TD				
2018	Tennessee	3	1	4	1.3	5	0	0	0	-	0	0				
2019	Tennessee				Inj	jured Res	serve									
2020	Tennessee	0	1	0	-	0	0	11	231	21.0	35	0				
NFL To	otals	3	2	4	1.3	5	0	11	231	21.0	35	0				
PLAYO	OFFS				RECE	EIVING				RUSH	ING					
Year	Team	GP	GS	No	Yds	Avg	Lg	TD	Att	Yds	Avg	Lg	TD			
2020	Tennessee	1	0	1	6	6.0	6	0	0	0	-	0	0			
NFL To	otals	1	0	1	6	6.0	6	0	0	0	-	0	0			
PLAYO	OFFS		PU	INT RET	URNS			KIC	KOFF RE	TURNS						
Year	Team	No	FC	Yds	Avg	Lg	TD	No	Yds	Avg	Lg	TD				
2020	Tennessee	0	0	0	0.0	0	0	0	0	-	0	0				
NFL To	otals	0	0	0	0.0	0	0	0	0	-	0	0				
Single	Como Highs	Discrete Single Come Highs														

Single-Game Highs

Receptions - 3 vs. Cleveland (12/6/20)

Receiving Yards - 36 vs. New England (11/11/18)

Long Reception - 26 vs. New England (11/11/18)

Receiving Touchdown - 1 vs. Cleveland (12/6/20)

Rushes - 1 (Five times, last vs. Cleveland 12/6/20)

Rushing Yards - 11 vs. Jacksonville (9/20/20)

Long Rush - 11 vs. Jacksonville (9/20/20)

Kickoff Returns - 4 vs. Cleveland (12/6/20)

Kickoff Return Yards - 83 vs. Cleveland (12/6/20)

Kickoff Return Long - 35 vs. Indianapolis (11/12/20)

Punt Returns - 2 vs. Jacksonville (12/6/18)

Punt Return Yards - 4 vs. Jacksonville (12/6/18)

Punt Return Long - 5 vs. Jacksonville (12/6/18)

Playoff Single-Game Highs

Receptions - 1 vs. Baltimore (1/6/21)

Receiving Yards - 6 vs. Baltimore (1/6/21)

Long Reception - 6 vs. Baltimore (1/6/21)

Additional Career Statistics

Special Teams Tackles - 1 (2018)

Fumble Recovery - 1 (2020)



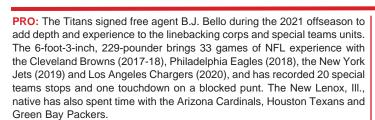
53 BELLO

LINEBACKER • 6'3" • 229 LBS • COLLEGE: ILLINOIS STATE

ACQUIRED: FREE AGENT - 2021 • NFL EXPERIENCE (NFL/TITANS): 4/1

HOMETOWN: NEW LENOX, ILL.

GAMES PLAYED/GAMES STARTED: 33/0 (PLAYOFFS: 1/0)



TITANS TIDBITS:

• Born Amin Babajide Bello, Bello is the first member of his family to be born in the United States, with his family having immigrated from Nigeria.

CAREER HIGHLIGHTS:

- In 2020, Bello tallied a career-high seven special teams stops.
- In 2019, scored his first career touchdown on a 14-yard return after recovering a blocked punt.

CAREER TRANSACTIONS:

- The New Lenox, Ill., native originally signed with the Cleveland Browns as a rookie free agent following the 2017 NFL Draft.
- Waived by the Browns on Sept. 1, 2017.
- Signed by the Browns to the team's practice squad on Sept. 4, 2017.
- Signed by the Browns to the team's active roster off of the practice squad on Sept. 8, 2017.
- Waived by the Browns on Sept. 1, 2018.
- Signed by the Arizona Cardinals to the team's practice squad on Sept. 3, 2018.
- · Waived by the Cardinals on Sept. 18, 2018.
- Signed by the Philadelphia Eagles to the team's practice squad on Oct. 16, 2018.
- Signed by the Eagles to the team's active roster off of the practice squad on Dec. 14, 2018.
- Waived by the Eagles on June 5, 2019.
- Signed by the Houston Texans on July 27, 2019.
- Waived by the Texans on Sept. 4, 2019.
- Signed by the Green Bay Packers to the team's practice squad on Oct. 1, 2019.
- Waived by the Packers on Oct. 4, 2019.
- · Signed by the New York Jets on Oct. 30, 2019.
- Waived by the Jets on Nov. 7, 2019.
- Signed by the Jets on Nov. 12, 2019.
- Waived by the Jets on Sept. 1, 2020.
- Signed by the Los Angeles Chargers to the team's practice squad on Sept. 30, 2020.
- Signed by the Chargers to the team's active roster off of the practice squad on Dec. 17, 2020.
- Signed by the Titans on April 22, 2021.

SEASON RECAPS:

2020 (6/0 - Los Angeles Chargers): Waived by the Jets during roster cuts and signed by the Chargers to the team's practice squad during Week 4. Appeared in six games on the season and totaled a career-best seven special teams stops.

 Against Denver (12/27), posted a season-high three special teams tackles.

2019 (8/0 - N.Y. Jets): Waived by the Texans during roster cuts and spent

Week 5 on the Green Bay Packers practice squad. Signed by the Jets during Week 9 and appeared in eight contests. Totaled five special teams tackles and returned one blocked punt for a 14-yard touchdown.

 At Baltimore (12/12), recovered a blocked punt and returned the ball for a 14-yard score.

2018 (3/0, 1/0 - Philadelphia): Waived by the Browns during roster cuts and spent Weeks 1-3 on the Arizona Cardinals practice squad. Signed by the Eagles to the team's practice squad during Week 7. Elevated to the Eagles active roster during Week 15, appeared in the team's final three games and totaled two special teams tackles. Made his postseason debut and appeared in one contest. Was inactive for one playoff game.

- At Los Angeles Rams (12/16), made his Eagles debut and totaled one special teams stop.
- At Chicago (1/6/19), made his postseason debut.

2017 (16/0 - Cleveland): Appeared in all 16 games and posted one quarterback pressure and six special teams tackles.

• Against Pittsburgh (9/10), made his NFL debut and posted one special teams tackle.

COLLEGE:


- Finished his career at Illinois State (2016) where he played in all 12 games with 11 starts and led the team in sacks (6.0), tackles for loss (9.5), and forced fumbles (two). Added 72 tackles, four passes defensed, and six quarterback pressures. Transferred to Illinois State from Illinois, where he appeared in 21 games over three seasons (2013-15) and recorded 13 tackles and one pass defensed.
- As a senior (2016), saw action in all 12 games and made 11 starts. Tallied a team-high 6.0 sacks, 9.5 tackles for loss and two forced fumbles. Added 72 tackles, four passes defensed, and six quarterback pressures in his lone season at Illinois State. Was a MVFC All-Newcomer Team selection.
- As a junior (2015), appeared in eight games and totaled six tackles and one pass defensed at Illinois.
- As a sophomore (2014), saw action in nine games and recorded three tackles.
- As a redshirt freshman (2013), appeared in four games and posted four tackles.
- As a freshman (2012), redshirted.
- Earned a degree in community health at the University of Illinois prior to transferring to Illinois State.

PERSONAL:

- Attended Lincoln-Way West (III.) High School where he was named allarea by the Joliet Herald News after totaling 81 tackles, three tackles for loss, one interception and one forced fumble as a senior.
- · Also earned all-state accolades as a track athlete.
- Son of Adebukola and Lawrence Bello.
- Has two siblings.
- Follow Bello on Twitter @bj_bello and on Instagram @bj_bello5.
- Born Amin Babajide Bello on Oct. 31, 1994 in New Lenox, III.

2017 (1)	veland B	rowr																	1 0040 11	Vl. !																
				T-4 C	A	4	CI.	Vda	ODD	TEI	lm4	٧٨٠	TD	DD.		-D '	امام	от		ew York Jo		D/O	T			01	V I.	000			v 1.		-		- V	
Date Sept 10	Opp	L VV/L	P/S	Tot S	010 A	()	0.0	0.0	QBP 0	1 FL	IIIt ·	rus	טו- 0	0	0	0	0	opı_	Date	Opp		P/S	Tot S		-	_	- Yds		IFL	int -	Yas -	יווי	עץ	<u> </u>	-K - Y	ds SpT
Sept 17		Ĺ	p p	0	0	0	0.0	0.0	0	0	0	0	0	0	0	0	0	0	Nov 3	@ Mia @ Was	L	p	0	0	0	0.0	0.0	0	0	0	0	0	0	0	0	0 1
Sept 17	@ Ind	L	p D	0	0	0	0.0	0.0	0	0	٥	٥	0	٥	٥	٥	0	2	Nov 17 Nov 24			р	0	0	0	0.0	0.0	0	0	0	0	0	0	0	0	0 2
Oct 1	Cin	L		0	0	0	0.0	0.0	0	0	0	٥	0	٥	0	0	0	0	1	Oak	W	р	0	0	0	0.0	0.0	0	0	0	0	0	0	0	0	0 1
Oct 8	NYJ	L	p p	0	0	0	0.0	0.0	0	0	0	0	0	٥	0	0	0	0	Dec 1	@ Cin Mia	L	p	0	0	0	0.0	0.0	0	0	0	0	0	0	0	0	0 1
Oct 15	@ Hou	Ĺ	p D	0	0	0	0.0	0.0	0	0	٥	0	0	٥	٥	0	0	1	Dec 8 Dec 12	@ Bal	W	р	0	0	0	0.0	0.0	0	0	0	0	0	0	0	0	0 0
Oct 22	Ten	Ĺ	р	0	0	0	0.0	0.0	0	0	0	٥	0	٥	0	0	0	0	Dec 12	⊕ bai Pit	W	р	-	-				•	0	0	0	0	0	0	0	0 0
Oct 29	Min	ī	D	0	0	0	0.0	0.0	0	0	٥	0	٥	٥	٥	٥	0	0	Dec 22 Dec 29	@ Buf		р	0	0	0	0.0	0.0	0	0	0	0	0	0	0	0	
Nov 12	@ Det	i	p D	0	0	0	0.0	0.0	0	0	0	٥	0	٥	٥	n	0	1		₩ Dui	W	р 8/0	0	0	0 0	0.0	0.0	0	0	0	0	0	0	0	0	0 0 0 5
Nov 12	Jax	Ĺ	p D	0	0	0	0.0	0.0	0	0	٥	٥	0	٥	٥	٥	0	0	Totals		5-3	0/0	U	U	U	0.0	0.0	U	U	U	U	U	U	U	U	U D
Nov 19	@ Cin	L	þ	0	0	0	0.0	0.0	0	0	0	٥	0	٥	0	0	0	0	2020 1		Cha															
Dec 3	@ LAC	Ĺ	р	0	0	0	0.0	0.0	0	0	0	٥	0	٥	0	0	0	0		s Angeles		rgers P/S	T-4 C	ala /		el.	Vda	ODD	TEI	Int	Vطم	TD	חח		-D V	da Cat
Dec 10	GB	ī	р	0	0	0	0.0	0.0	0	0	٥	0	٥	٥	٥	0	0	1	Date Oct 4	Opp @ TB	VV/L		100 3	OIO F	ISSI	ЭK	- rus	UDP	IFL	int-	rus -	עוי	רט	FF F	-K - 10	ds SpT
Dec 10	Bal	i	p D	0	0	0	0.0	0.0	1	0	0	٥	0	٥	0	0	0	0	Oct 12	@ NO	L															
Dec 17	@ Chi	ī	р	0	0	0	0.0	0.0	0	0	٥	0	٥	٥	0	0	0	0	Oct 12	Jax	W															
Dec 24	@ Pit	i	p D	0	0	0	0.0	0.0	0	0	0	0	0	0	0	0	0	0	Nov 1	@ Den	L															
Totals	⊕ I II	0-16	_	0	0	0	0.0	0.0	1	0	0	0	0	0	0	0		_		LV		PS														
		0.0	. 0, 0	•	•	•		0.0											Mov 9																	
iolais												•	-	٠	U	U	0	6	Nov 8																	
	zona Car	dinals	:/Phila	delphi	a Eag	les						·		·	U	U	U	ь	Nov 15	@ Mia	L	PS	0	٥	0	0.0	0.0	٥	٥	0	0	٥	0	0	٥	0 1
2018 Ari	zona Car Onn						Sk	- Yds	ORP	TFI	Int -	. Yds	-TD	·			•		Nov 15 Nov 22	@ Mia NYJ	L W	PS p	0	0	0	0.0	0.0	0	0	0	0	0	0	0	0	0 1
2018 Ari Date	Орр	W/L	P/S				Sk	- Yds	QBP	TFL	Int ·	· Yds	-TD	·			•		Nov 15 Nov 22 Nov 29	@ Mia NYJ @ Buf	W L	PS p p	0	0	0	0.0	0.0	0	0	0	0	0	0	0	0	0 1
2018 Ari Date Sept 9	Opp Was	W/L L	P/S PS				Sk	- Yds	QBP	TFL	Int ·	Yds	-TD	·			•		Nov 15 Nov 22 Nov 29 Dec 6	@ Mia NYJ @ Buf NE	W L L	PS p p PS	0	0	0	0.0	0.0	0	-	0	0 0	0	0	0 0	0 0	
2018 Ari Date Sept 9	Орр	W/L L L	P/S PS PS	Tot S	Solo A	sst								PD	FF	FR-	•		Nov 15 Nov 22 Nov 29 Dec 6 Dec 13	@ Mia NYJ @ Buf NE Atl	W L L	PS p p PS p	0	0	0	0.0	0.0	0	-	0 0	0 0	0 0	0 0 0	0 0	0 0	0 1
2018 Ari Date Sept 9 Sept 16	Opp Was @ LAR	W/L L L Sig	P/S PS PS Ined by	Tot S	Solo A	sst			QBP					PD	FF	FR-	•		Nov 15 Nov 22 Nov 29 Dec 6 Dec 13 Dec 17	@ Mia NYJ @ Buf NE Atl @ LV	L W L W W (O)	PS p p PS p	0 0 0	0 0 0	0 0	0.0 0.0 0.0	0.0	0 0 0	0 0	0 0 0 0 0	0 0 0 0 0	0 0 0 0 0	0 0 0 0 0	0 0 0 0 0	0 0 0 0 0	0 1
2018 Ari Date Sept 9 Sept 16 Oct 21	Opp Was @ LAR Car	W/L L Sig L	P/S PS PS gned by PS	Tot S	Solo A	sst								PD	FF	FR-	•		Nov 15 Nov 22 Nov 29 Dec 6 Dec 13 Dec 17 Dec 27	@ Mia NYJ @ Buf NE Atl @ LV \ Den	L W L W W (O1	PS p PS p PS p P	0 0 0 0	0 0 0 0	0 0 0 0	0.0 0.0 0.0 0.0	0.0 0.0 0.0 0.0	0 0 0	0 0 0	0 0 0 0 0 0	0 0 0 0	0 0 0 0	0 0 0	0 0 0 0 0 0	0 0 0 0 0 0	0 1 0 0 0 1 0 3
2018 Ari Date Sept 9 Sept 16	Opp Was @ LAR	W/L L L Sig	P/S PS PS gned by PS PS	Tot S	Solo A	sst								PD	FF	FR-			Nov 15 Nov 22 Nov 29 Dec 6 Dec 13 Dec 17 Dec 27 Jan 3	@ Mia NYJ @ Buf NE Atl @ LV	L W L W W (OT W	PS p p PS p T) p	0 0 0 0	0 0 0	0 0 0 0 0	0.0 0.0 0.0 0.0 0.0	0.0 0.0 0.0 0.0 0.0	0 0 0 0	0 0	0 0 0 0 0	0 0 0 0 0	0 0 0 0 0	0 0 0 0 0	0 0 0 0 0	0 0 0 0 0	0 1 0 0 0 1 0 3 0 1
2018 Ari Date Sept 9 Sept 16 Oct 21 Oct 28	Opp Was @ LAR Car @ Jax	W/L L Sig L W L	P/S PS pned by PS PS PS	Tot S	Solo A	sst								PD	FF	FR-			Nov 15 Nov 22 Nov 29 Dec 6 Dec 13 Dec 17 Dec 27	@ Mia NYJ @ Buf NE Atl @ LV \ Den	L W L W W (OT W	PS p PS p PS p P	0 0 0 0	0 0 0 0 0	0 0 0 0	0.0 0.0 0.0 0.0	0.0 0.0 0.0 0.0	0 0 0	0 0 0 0 0	0 0 0 0 0 0	0 0 0 0 0 0	0 0 0 0 0 0	0 0 0 0	0 0 0 0 0 0	0 0 0 0	0 1 0 0 0 1 0 3
2018 Ari Date Sept 9 Sept 16 Oct 21 Oct 28 Nov 11	Opp Was @ LAR Car @ Jax Dal	W/L L Sig L W	P/S PS pned by PS PS PS PS PS	Tot S	Solo A	sst								PD	FF	FR-			Nov 15 Nov 22 Nov 29 Dec 6 Dec 13 Dec 17 Dec 27 Jan 3	@ Mia NYJ @ Buf NE Atl @ LV \ Den	L W L W W (OT W	PS p p PS p T) p	0 0 0 0	0 0 0 0 0	0 0 0 0 0	0.0 0.0 0.0 0.0 0.0	0.0 0.0 0.0 0.0 0.0	0 0 0 0	0 0 0 0 0	0 0 0 0 0	0 0 0 0 0 0	0 0 0 0 0	0 0 0 0	0 0 0 0 0 0	0 0 0 0	0 1 0 0 0 1 0 3 0 1
2018 Ari Date Sept 9 Sept 16 Oct 21 Oct 28 Nov 11 Nov 18	Opp Was @ LAR Car @ Jax Dal @ NO	W/L L Sig L W L L	P/S PS pned by PS PS PS PS PS PS	Tot S	Solo A	sst								PD	FF	FR-			Nov 15 Nov 22 Nov 29 Dec 6 Dec 13 Dec 17 Dec 27 Jan 3	@ Mia NYJ @ Buf NE Atl @ LV \ Den	L W L W W (OT W	PS p p PS p T) p	0 0 0 0	0 0 0 0 0	0 0 0 0 0	0.0 0.0 0.0 0.0 0.0	0.0 0.0 0.0 0.0 0.0	0 0 0 0	0 0 0 0 0	0 0 0 0 0	0 0 0 0 0	0 0 0 0 0 0	0 0 0 0	0 0 0 0 0	0 0 0 0	0 1 0 0 0 1 0 3 0 1
2018 Ari Date Sept 9 Sept 16 Oct 21 Oct 28 Nov 11 Nov 18 Nov 25 Dec 3	Opp Was @ LAR Car @ Jax Dal @ NO NYG	W/L L Sig L W L L	P/S PS PS pned by PS PS PS PS PS PS PS	Tot S	Solo A	sst								PD	FF	FR-			Nov 15 Nov 22 Nov 29 Dec 6 Dec 13 Dec 17 Dec 27 Jan 3	@ Mia NYJ @ Buf NE Atl @ LV \ Den	L W L W W (OT W	PS p p PS p T) p	0 0 0 0	0 0 0 0 0	0 0 0 0 0	0.0 0.0 0.0 0.0 0.0	0.0 0.0 0.0 0.0 0.0	0 0 0 0	0 0 0 0 0	0 0 0 0 0 0	0 0 0 0 0 0	0 0 0 0 0 0	0 0 0 0	0 0 0 0 0 0	0 0 0 0	0 1 0 0 0 1 0 3 0 1
2018 Ari Date Sept 9 Sept 16 Oct 21 Oct 28 Nov 11 Nov 18 Nov 25	Opp Was @ LAR Car @ Jax Dal @ NO NYG Was	W/L L Sig L W L L W W	P/S PS PS pned by PS PS PS PS PS PS PS	Tot S	Solo A	sst								PD	FF	FR-			Nov 15 Nov 22 Nov 29 Dec 6 Dec 13 Dec 17 Dec 27 Jan 3	@ Mia NYJ @ Buf NE Atl @ LV \ Den	L W L W W (OT W	PS p p PS p T) p	0 0 0 0	0 0 0 0 0	0 0 0 0 0	0.0 0.0 0.0 0.0 0.0	0.0 0.0 0.0 0.0 0.0	0 0 0 0	0 0 0 0 0	0 0 0 0 0 0	0 0 0 0 0 0	0 0 0 0 0 0	0 0 0 0	0 0 0 0 0 0	0 0 0 0	0 1 0 0 0 1 0 3 0 1
2018 Ari Date Sept 9 Sept 16 Oct 21 Oct 28 Nov 11 Nov 18 Nov 25 Dec 3 Dec 9	Opp Was @ LAR Car @ Jax Dal @ NO NYG Was @ Dal	W/L L Sig L W L L W U L W U U W U U U U U U U U U	P/S PS PS Ined by PS PS PS PS PS PS PS PS PS	Tot S	Solo A	sst Iphia	Eagle	s to the	e team's	s pract				PD	FF , 201	FR-	Yds		Nov 15 Nov 22 Nov 29 Dec 6 Dec 13 Dec 17 Dec 27 Jan 3	@ Mia NYJ @ Buf NE Atl @ LV \ Den	L W L W W (OT W	PS p p PS p T) p	0 0 0 0	0 0 0 0 0	0 0 0 0 0	0.0 0.0 0.0 0.0 0.0	0.0 0.0 0.0 0.0 0.0	0 0 0 0	0 0 0 0 0	0 0 0 0 0 0	0 0 0 0 0 0	0 0 0 0 0 0	0 0 0 0	0 0 0 0 0 0	0 0 0 0	0 1 0 0 0 1 0 3 0 1
2018 Ari Date Sept 9 Sept 16 Oct 21 Oct 28 Nov 11 Nov 18 Nov 25 Dec 3 Dec 9 Dec 16	Opp Was @ LAR Car @ Jax Dal @ NO NYG Was @ Dal @ LAR Hou	W/L L Sig L W L L W W W W W	P/S PS PS Ined by PS	Tot S y the P	o 0	sst Iphia	0.0 0.0	0.0 0.0	e team's	s pract	ice s	quad (on O	PD cct. 16	0 0	FR - '	Yds : 0 0 0	1 1	Nov 15 Nov 22 Nov 29 Dec 6 Dec 13 Dec 17 Dec 27 Jan 3	@ Mia NYJ @ Buf NE Atl @ LV \ Den	L W L W W (OT W	PS p p PS p T) p	0 0 0 0	0 0 0 0 0	0 0 0 0 0	0.0 0.0 0.0 0.0 0.0	0.0 0.0 0.0 0.0 0.0	0 0 0 0	0 0 0 0 0	0 0 0 0 0 0	0 0 0 0 0 0	0 0 0 0 0 0	0 0 0 0	0 0 0 0 0 0	0 0 0 0	0 1 0 0 0 1 0 3 0 1
2018 Ari Date Sept 9 Sept 16 Oct 21 Oct 28 Nov 11 Nov 18 Nov 25 Dec 3 Dec 9 Dec 16 Dec 23 Dec 30	Opp Was @ LAR Car @ Jax Dal @ NO NYG Was @ Dal @ LAR	W/L L Sig L W L L W W W W W	P/S PS	Tot S y the P	olo A	sst Iphia	Eagle:	s to the	e team's	s pract	0 0	quad (0 0	0 0	PD ct. 16	FF , 201	8. 0 0	Yds :	SpT 1	Nov 15 Nov 22 Nov 29 Dec 6 Dec 13 Dec 17 Dec 27 Jan 3	@ Mia NYJ @ Buf NE Atl @ LV \ Den	L W L W W (OT W	PS p p PS p T) p	0 0 0 0	0 0 0 0 0	0 0 0 0 0	0.0 0.0 0.0 0.0 0.0	0.0 0.0 0.0 0.0 0.0	0 0 0 0	0 0 0 0 0	0 0 0 0 0 0	0 0 0 0 0 0	0 0 0 0 0 0	0 0 0 0	0 0 0 0 0 0	0 0 0 0	0 1 0 0 0 1 0 3 0 1
2018 Ari Date Sept 9 Sept 16 Oct 21 Oct 28 Nov 11 Nov 18 Nov 25 Dec 3 Dec 9 Dec 16 Dec 23 Dec 30 Totals	Opp Was @ LAR Car @ Jax Dal @ NO NYG Was @ Dal @ LAR Hou @ Was	W/L L Sig L W L L W W W W W W	P/S PS	y the P	O O O	sst Iphia	0.0 0.0 0.0	0.0 0.0 0.0	e team's 0 0 0	o 0 0 0	0 0 0	0 0 0	on O	PD ct. 16	0 0 0 0	8. 0 0 0	0 0 0	1 1 0	Nov 15 Nov 22 Nov 29 Dec 6 Dec 13 Dec 17 Dec 27 Jan 3	@ Mia NYJ @ Buf NE Atl @ LV \ Den	L W L W W (OT W	PS p p PS p T) p	0 0 0 0	0 0 0 0 0	0 0 0 0 0	0.0 0.0 0.0 0.0 0.0	0.0 0.0 0.0 0.0 0.0	0 0 0 0	0 0 0 0 0	0 0 0 0 0 0	0 0 0 0 0 0 0	0 0 0 0 0 0	0 0 0 0	0 0 0 0 0 0	0 0 0 0	0 1 0 0 0 1 0 3 0 1
2018 Ari Date Sept 9 Sept 16 Oct 21 Oct 28 Nov 11 Nov 18 Nov 25 Dec 3 Dec 9 Dec 16 Dec 23 Dec 30	Opp Was @ LAR Car @ Jax Dal @ NO NYG Was @ Dal @ LAR Hou @ Was	W/L L Sig L W L L W W W W W W	P/S PS PS Ined by PS	Tot \$	O O O	0 0 0 0	0.0 0.0 0.0 0.0	0.0 0.0 0.0 0.0	0 0 0 0	0 0 0	0 0 0	0 0 0 0	0 0 0 0	PD ct. 16	0 0 0 0	6 0 0 0 0 0 0 0 0 0 0 0 0 0 0 0 0 0 0 0	0 0 0 0	1 1 0 2	Nov 15 Nov 22 Nov 29 Dec 6 Dec 13 Dec 17 Dec 27 Jan 3	@ Mia NYJ @ Buf NE Atl @ LV \ Den	L W L W W (OT W	PS p p PS p T) p	0 0 0 0	0 0 0 0 0	0 0 0 0 0	0.0 0.0 0.0 0.0 0.0	0.0 0.0 0.0 0.0 0.0	0 0 0 0	0 0 0 0	0 0 0 0 0 0	0 0 0 0 0 0 0	0 0 0 0 0 0	0 0 0 0	0 0 0 0 0 0 0	0 0 0 0	0 1 0 0 0 1 0 3 0 1
2018 Ari Date Sept 9 Sept 16 Oct 21 Oct 28 Nov 11 Nov 18 Nov 25 Dec 3 Dec 9 Dec 16 Dec 23 Dec 30 Totals Playoffs	Opp Was @ LAR Car @ Jax Dal @ NO NYG Was @ Dal @ LAR Hou @ Was	W/L L Sig L W L L W W W C C C C C C C C C C C C C	P/S PS	Tot \$	O O O	0 0 0 0	0.0 0.0 0.0 0.0	0.0 0.0 0.0 0.0	e team's 0 0 0	0 0 0	0 0 0	0 0 0 0	0 0 0 0	PD ct. 16	0 0 0 0	6 0 0 0 0 0 0 0 0 0 0 0 0 0 0 0 0 0 0 0	0 0 0 0	1 1 0 2	Nov 15 Nov 22 Nov 29 Dec 6 Dec 13 Dec 17 Dec 27 Jan 3	@ Mia NYJ @ Buf NE Atl @ LV \ Den	L W L W W (OT W	PS p p PS p T) p	0 0 0 0	0 0 0 0 0	0 0 0 0 0	0.0 0.0 0.0 0.0 0.0	0.0 0.0 0.0 0.0 0.0	0 0 0 0	0 0 0 0	0 0 0 0 0 0	0 0 0 0 0 0	0 0 0 0 0 0	0 0 0 0	0 0 0 0 0 0 0	0 0 0 0	0 1 0 0 0 1 0 3 0 1
2018 Ari Date Sept 9 Sept 16 Oct 21 Oct 28 Nov 11 Nov 18 Nov 25 Dec 3 Dec 9 Dec 16 Dec 23 Dec 30 Totals Playoffs Date	Opp Was @ LAR Car @ Jax Dal @ NO NYG Was @ Dal @ LAR Hou @ Was Opp	W/L L Sig L W L W W W W W W W W W W W W W W W W	P/S PS PS Ined by PS	Tot \$ 0 0 0 0 Tot \$	O O O O	0 0 0 0	0.0 0.0 0.0 0.0 0.0	0.0 0.0 0.0 0.0	0 0 0 0	0 0 0 0	0 0 0 0	0 0 0 0	0 0 0 0	PD	0 0 0 0 0	0 0 0 0	0 0 0 0 0	1 1 0 2	Nov 15 Nov 22 Nov 29 Dec 6 Dec 13 Dec 17 Dec 27 Jan 3	@ Mia NYJ @ Buf NE Atl @ LV \ Den	L W L W W (OT W	PS p p PS p T) p	0 0 0 0	0 0 0 0 0	0 0 0 0 0	0.0 0.0 0.0 0.0 0.0	0.0 0.0 0.0 0.0 0.0	0 0 0 0	0 0 0 0	0 0 0 0 0 0	0 0 0 0 0 0 0	0 0 0 0 0 0	0 0 0 0	0 0 0 0 0 0 0	0 0 0 0	0 1 0 0 0 1 0 3 0 1

REGU	LAR SEASON			TAC	KLES						INT	ERCE	PTIOI	NS		FUN	IBLE	S	
Year	Team	GP	GS	Tot	Solo	Asst	Sk	Yds	QBP	TFL	No	Yds	Lg	TD	PD	FF	FR	Yds	SpT
2017	Cleveland	16	0	0	0	0	0.0	0.0	1	0	0	0	0	0	0	0	0	0	6
2018	ARI/PHI	3	0	0	0	0	0.0	0.0	0	0	0	0	0	0	0	0	0	0	2
2019	N.Y. Jets	8	0	0	0	0	0.0	0.0	0	0	0	0	0	0	0	0	0	0	5
2020	L.A. Chargers	s 6	0	0	0	0	0.0	0.0	0	0	0	0	0	0	0	0	0	0	7
NFL T	otals	33	0	0	0	0	0.0	0.0	1	0	0	0	0	0	0	0	0	0	20
PLAY	OFFS			TAC	CKLES	6			I	NTER	CEPT	IONS		FUN	IBLES	6			
	Team	GP	GS	Tot	Solo	Asst	Sk	Yds	QBP	TFL	No	Yds	Lg	TD	PD	FF	FR	Yds	SpT
<u>Year</u>			0	0	0	0	0.0	0.0	0	0	0	0	Ō	0	0	0	0	0	0
<u>Year</u> 2018	Philadelphia	1							•	0	0	0	•	•	•	_	0	0	0
		1	0	0	0	0	0.0	0.0	0	U	U	U	0	0	0	0	U	U	•



BLASINGAME

FULLBACK/RUNNING BACK • 6'0" • 233 LBS • COLLEGE: VANDERBILT ACQUIRED: FREE AGENT - 2019 • NFL EXPERIENCE (NFL/TITANS): 3/3

HOMETOWN: NEW MARKET, ALA.

GAMES PLAYED/GAMES STARTED: 21/10 (PLAYOFFS: 4/2)



PRO: The Titans signed fullback/running back Khari Blasingame off the Minnesota Vikings' practice squad during the 2019 season to provide depth in the backfield and on special teams. Blasingame originally signed with the Vikings as a rookie free agent following the 2019 NFL Draft and spent the first 10 weeks of his rookie campaign on the club's practice squad. The 6-foot, 233-pounder appeared in 21 games with 10 starts for the Titans during his first two seasons (2019-20) with the team. He amassed 997 rushing yards and 15 rushing scores as well as 35 catches for 380 yards and two receiving touchdowns during his collegiate career at Vanderbilt.

CAREER HIGHLIGHTS:

 In 2020, Blasingame saw action a career-high 15 games with seven starts at fullback and helped Derrick Henry become the eighth player in NFL history to eclipse 2,000 rushing yards in a season.

TITANS TIDBITS:

- After his football career, Blasingame's goal is to become the CEO of a
 hospital or health care system. Once there, he wants to focus on improving
 health care outcomes for disadvantaged populations. He earned his
 undergraduate degree in medicine, health and society from Vanderbilt
 in 2017 and received his master's degree in education during the 2021
 offseason, after playing his final collegiate season in 2018 as a graduate
 student.
- Blasingame enjoys playing the saxophone.
- Blasingame originally started his Vanderbilt career at linebacker before transitioning to running back as a sophomore in 2016.

CAREER TRANSACTIONS:

- The New Market, Ala., native was originally signed by the Minnesota Vikings as a rookie free agent on May 3, 2019.
- Waived by the Vikings on Aug. 31, 2019 and signed to the team's practice squad a day later.
- Signed by the Titans to their active roster from the Minnesota Vikings' practice squad on Nov. 13, 2019.

SEASON RECAPS:

2020 (15/7, 1/1 - Tennessee): Played in 15 games with seven starts at fullback and helped Derrick Henry become the eighth player in NFL history to eclipse 2,000 rushing yards in a season. Caught four passes for 39 yards out of the backfield and registered three special teams tackles on coverage units. Missed one contest on the reserve/COVID-19 list. Tied for the team lead in special teams tackles twice in 2020 (vs. IND, vs. CLE).

- At Denver (9/14), saw action as a reserve at fullback and snared one catch for five yards.
- Against Houston (10/18), started at fullback and helped open holes for Titans' rushers to gain 263 yards on the ground, including 212 rushing yards by Derrick Henry.
- At Cincinnati (11/1), saw action as a reserve at fullback and snared a reception for five yards. Returned one kickoff for 11 yards.
- Against Indianapolis (11/12), started at fullback and snared one pass for 13 yards. Registered a special teams tackle on coverage units.
- At Indianapolis (11/29), started at fullback and blocked for Titans' rushers to gain 229 yards on 45 carries.
- At Jacksonville (12/13), saw action at fullback and helped open holes for Titans' rushers to gain 249 yards on the ground, including a 215-yard performace by Derrick Henry.
- Against Detroit (12/20), started at fullback and helped block for Titans' ball carriers to gain 195 yards and score three touchdowns on the ground.

• At Houston (1/3), played as a reserve at fullback and blocked for Derrick Henry to gain a franchise-record 250 rushing yards in the Titans' division-clinching victory and in the process become the eighth player in NFL history to eclipse 2,000 rushing yards in a season.

2019 (6/3, 3/1 - Tennessee): Saw action in six games with three starts at fullback during his rookie campaign. Caught four passes for 54 yards and collected two special teams tackles. Played in all three postseason contests with a start at fullback and notched two special teams tackles and a forced fumble on coverage units. Spent the first 10 weeks of the season on the Minnesota Vikings' practice squad before being signed by the Titans to their active roster on Nov. 13, 2019. Tied for the team lead in special teams tackles twice in 2019 (at IND, at NE). Made his first career start in his NFL debut against Jacksonville (11/24/19).

- Against Jacksonville (11/24), started at fullback in his NFL debut.
 Notched a special teams tackle on coverage units.
- At Indianapolis (12/1), played as a reserve at fullback and on special teams. Tied for the team lead with a special teams tackle on coverage units.
- At Oakland (12/8), saw action as a reserve at fullback and snared two receptions for 47 yards. Helped open holes for Titans' rushers to gain 161 yards on the ground. Set up the Titans' opening score with his first career catch, a 24-yard reception, in the first quarter. Got the Titans offense some breathing room with a 23-yard catch to the Tennessee 34-yard line in the third quarter.
- Against Houston (12/15), played as a reserve at fullback and caught one pass for no gain.
- Against New Orleans (12/22), started at fullback and helped the Titans amass 149 rushing yards on 26 carries.
- At Houston (12/29), started at fullback and caught one pass for seven yards. Helped open holes for Titans' rushers to gain 245 yards on the ground.
- At New England (1/4), started at fullback in his first career postseason game and blocked for Derrick Henry to amass 182 rushing yards. Tied for the team lead with a special teams tackle and a forced fumble on coverage units
- At Baltimore (1/11), played as a reserve at fullback and helped open holes for Derrick Henry to collect a franchise postseason record 195 yards on the ground. Played as a reserve on special teams and collected a tackle on coverage units.

COLLEGE:

- Helped revitalize Vanderbilt's football program, advancing to Independence Bowl against N.C. State in 2016 and Texas Bowl against Baylor in 2018.
 Capped his collegiate career with CoSIDA Academic All-District honors in 2017 and 2018 and SEC Academic Honor Roll recognition from 2015-17.
- As a graduate student (2018), played in all 13 games with two starts and rushed for 401 yards and five touchdowns on 96 attempts, while adding 25 receptions for 320 yards and a score.
- As a junior (2017), participated in 11 games with one start at running back.
 As the top reserve to Commodores all-time leading rusher Ralph Webb, produced 147 yards on 45 carries.
- As a sophomore (2016), after moving from linebacker to running back in spring drills, played in all 13 games at running back and on special team return units. Finished the season second on the squad with 449 rushing yards and 10 rushing touchdowns on 97 carries. Also registered four receptions.
- As a redshirt freshman (2015), played in 11 games, contributing at inside linebacker and on special teams.

- In 2014, did not see action as a true freshman.
- Earned an undergraduate degree in medicine, health and society from Vanderbilt in May 2017 and a Master's of Education from Vanderbilt's Peabody College in May 2021.

PERSONAL:

- Named second team All-State as a defensive back at Buckhorn (Huntsville, Ala.) High School.
- As a senior, posted 64 solo tackles and pair of interceptions as a safety.
 Also rushed for 966 yards and 10 touchdowns.
- · Started at cornerback during junior and sophomore seasons.
- Played baseball and did sprints and jumps on the track and field squad at Buckhorn.
- · Served as school ambassador and member of National Honor Society.
- Son of Stanley and Tara Blasingame and has an older sister, Camara.

Born Khari Thomas Blasingame on July 1, 1996 in Huntsville, Ala.

2019 Tei	nnes	ssee Tir	tans			RU	SHING	MI	AIN			ECEIVI		AN				ssee Ti		1-6	AIV	RU
Date		Opp	W/L	P/S	Att	Yds	Avg	Lg	TD	No	Yds	Avg	Lg	TD	Da	e		Opp	W/L	P/S	Att	Yds
Nov 24		Jax	W	S	0	0	-	0	0	0	0	-	0	0	Se	ot 14	@	Den	W	р	0	0
Dec 1	@	Ind	W	р	0	0	-	0	0	0	0	-	0	0	Se	ot 20		Jax	W	Š	0	0
Dec 8	@	Oak	W	p	0	0	-	0	0	2	47	23.5	24	0	Se	ot 27	@	Min	W	р	0	0
Dec 15		Hou	L	p	0	0	-	0	0	1	0	0.0	0	0	Oc	13		Buf	W	R/C		
Dec 22		NO	L	S	0	0	-	0	0	0	0	-	0	0	Oc	18		Hou	W	S	0	0
Dec 29	@	Hou	W	S	0	0	-	0	0	1	7	7.0	7	0	Oc	25		Pit	L	р	0	0
Totals			4-2	6/3	0	0	-	0	0	4	54	13.5	24	0	No	/ 1	@	Cin	L	p	0	0
Playoffs															No	/ 8		Chi	W	S	0	0
Jan 4	@	NE	W	S	0	0	-	0	0	0	0	-	0	0	No	/ 12		Ind	L	S	0	0
Jan 11	@	Bal	W	р	0	0	-	0	0	0	0	-	0	0	No	/ 22	@	Bal	W	S	0	0
Jan 19	@	KC	L	p	0	0	-	0	0	0	0	-	0	0	No	/ 29	@	Ind	W	S	0	0
Totals			2-1	3/1	0	0	-	0	0	0	0		0	0	De	6 0		Cle	L	р	0	0
															ь.	- 40	•	la	14/		0	

2020 Ter	nes	see Ti	tans			RU:	SHING				R	ECEIVI	NG	
Date		Opp	W/L	P/S	Att	Yds	Avg	Lg	TD	No	Yds	Avg	Lg	TD
Sept 14	@	Den	W	р	0	0	-	0	0	1	5	5.0	5	0
Sept 20		Jax	W	Š	0	0	-	0	0	0	0	-	0	0
Sept 27	@	Min	W	р	0	0	-	0	0	0	0	-	0	0
Oct 13		Buf	W	R/C										
Oct 18		Hou	W	S	0	0	-	0	0	0	0	-	0	0
Oct 25		Pit	L	р	0	0	-	0	0	0	0	-	0	0
Nov 1	@	Cin	L	p p	0	0	-	0	0	1	5	5.0	5	0
Nov 8		Chi	W	S	0	0	-	0	0	0	0	-	0	0
Nov 12		Ind	L	S	0	0	-	0	0	1	13	13.0	13	0
Nov 22	@	Bal	W	S	0	0	-	0	0	0	0	-	0	0
Nov 29	@	Ind	W	S	0	0	-	0	0	1	16	16.0	16	0
Dec 6		Cle	L	р	0	0	-	0	0	0	0	-	0	0
Dec 13	@	Jax	W	p p	0	0	-	0	0	0	0	-	0	0
Dec 20		Det	W	S	0	0	-	0	0	0	0	-	0	0
Dec 27	@	GB	L	р	0	0	-	0	0	0	0	-	0	0
Jan 3	@	Hou	W	p p	0	0	-	0	0	0	0	-	0	0
Totals			11-5	15/7	0	0		0	0	4	39	9.8	16	0
Playoffs														
Jan 10		Bal	L	S	0	0	-	0	0	0	0	-	0	0
Totals			0-1	1/1	0	0		0	0	0	0	-	0	0

			K	HARI	BLAS	INGAI	ME'S	NFL S1	ATIST	ICS				
REGU	LAR SEASON				RUSI	HING				RECE	IVING			
Year	Team	GP	GS	No	Yds	Avg	Lg	TD	Att	Yds	Avg	Lg	TD	
2019	Tennessee	6	3	0	0	-	Ō	0	4	54	13.5	24	0	
2020	Tennessee	15	7	0	0	-	0	0	4	39	9.8	16	0	
NFL T	otals	21	10	0	0	-	0	0	8	93	11.6	24	0	
PLAY	OFFS				RUSI	HING				RECE	IVING			
Year	Team	GP	GS	Att	Yds	Avg	Lg	TD	No	Yds	Avg	Lg	TD	
2019	Tennessee	3	1	0	0	-	0	0	0	0	-	0	0	
2020	Tennessee	1	1	0	0	-	0	0	0	0	-	0	0	
NFL T	otals	4	2	0	0	-	0	0	0	0	-	0	0	

Single-Game Highs


Receptions - 2 at Oakland (12/8/19) Receiving Yards - 47 at Oakland (12/8/19) Long Reception - 24 at Oakland (12/8/19)

Additional Statistics

Special Teams Tackles - 2 (2019), 3 (2020) Kickoff Returns - 1 for 11 yards at Cincinnati (11/1/20)

Additional Playoff Statistics

Special Teams Tackles - 2 (2019) Special Teams Forced Fumble - 1 at New England (1/4/20)



39 BREON BORDERS

CORNERBACK • 6'0" • 189 LBS • COLLEGE: DUKE

ACQUIRED: FREE AGENT - 2020 • NFL EXPERIENCE (NFL/TITANS): 3/2

HOMETOWN: STATESVILLE, N.C.

GAMES PLAYED/GAMES STARTED: 19/6 (PLAYOFFS: 0/0)

PRO: The Titans signed veteran cornerback Breon Borders to the practice squad during Week 3 of the 2020 season to bring experience to the secondary. The 6-foot, 189-pounder originally signed with the Oakland Raiders as a rookie free agent following the 2017 NFL Draft and has also spent time with the Buffalo Bills, Houston Texans, Jacksonville Jaguars, Washington Football Team, Pittsburgh Steelers and Miami Dolphins. The Statesville, N.C., native started five games for the Titans in 2020 and posted 27 tackles, one tackle for loss, one interception and six passes

CAREER HIGHLIGHTS:

• In 2020, Borders started a career-high five contests in his first season with the Titans. He tallied career-bests in tackles (27), tackles for loss (one), interceptions (one) and passes defensed (six).

TITANS TIDBITS:

defensed.

- As a child growing up in Statesville, N.C., Borders faced immense adversity at a young age. From birth until he was almost seven, Borders was raised by his grandmother, Yvonne Bennett, until his 'immediate family went to prison for drugs,' Bennett included. 'That kind of devastated me,' Borders said. 'It was like a drug chain...When one person went down, everybody went down.' To Borders, Bennett was '...my world. She was my everything.' Borders went to live with his great aunt and Bennett's sister, Sandra Reid, until he was 14. 'Even though it's a messed up situation, I feel like that situation prepared me for life. For seven years, I didn't see my mom, dad, my grandma, my brother. From seven to 14, it was a huge lesson that I had to overcome. When I did, I felt like I could get past anything.'
- Borders can play the piano.
- His dream job outside of sports would be the CEO of an after-school athletic program.

CAREER TRANSACTIONS:

- The Statesville, N.C., native was signed by the Oakland Raiders as an undrafted free agent on May 5, 2017.
- Waived by the Raiders on Sept. 2, 2017 and signed to the team's practice squad a day later.
- Signed by the Buffalo Bills to their active roster on Dec. 16, 2017.
- Waived by Buffalo on Sept. 1, 2018.
- Signed by the Houston Texans to the team's practice squad on Sept. 11, 2018.
- Waived by Houston on Oct. 2, 2018.
- Signed by the Jacksonville Jaguars to the team's practice squad on Oct. 25, 2018
- Signed by the Jaguars to the team's active roster off of the practice squad on Dec. 22, 2018.
- Waived by the Jaguars on Dec. 3, 2019.
- Signed by the Jaguars to the team's practice squad on Dec. 5, 2019.
- Signed by the Washington Football Team to their active roster on Dec. 24, 2019.
- Waived by Washington on March 23, 2020.
- Signed by the Pittsburgh Steelers on April 16, 2020.
- Waived by the Steelers on Aug. 11, 2020.
- Claimed off of waivers by the Miami Dolphins on Aug. 12, 2020.
- Waived by the Dolphins on Sept. 5, 2020.
- Signed by the Titans to the team's practice squad on Sept. 21, 2020.
- Signed by the Titans to their active roster from the practice squad on Nov.

7, 2020

- Waived by the Titans on Feb. 25, 2021.
- Signed by the Titans on March 1, 2021.

SEASON RECAPS:

2020 (6/5 - Tennessee): Played in six games with five starts at cornerback in his first season with the Titans and registered 27 tackles, an interception, a stop for loss and six passes defensed. Spent four weeks on the team's practice squad, including two weeks on the practice squad reserve/ COVID-19 list. Was elevated to the active roster from the practice squad on gameday once before joining the active roster on Nov. 7. Placed on injured reserve on Dec. 12 missing the final four regular season games and the postseason contest. Led the team in passes defensed twice in 2020 (at IND, vs. CLE). Collected his first career interception at Indianapolis (11/29/20).

- At Cincinnati (11/1), made his Titans debut as a reserve at cornerback and posted three tackles.
- Against Chicago (11/8), made his first start with the Titans at cornerback and tallied a career-high nine tackles with a pass defensed. Defended a pass intended for Darnell Mooney in the final stanza.
- At Indianapolis (11/29), started at cornerback and recorded two tackles, his first career interception and another pass defensed. Halted a Colts' drive by intercepting a Philip Rivers pass intended for Zach Pascal on thirdand-10 in the third stanza.
- Against Cleveland (12/6), started at cornerback and tallied six tackles, including a stop for loss and two passes defensed. Stuffed Nick Chubb for a one-yard loss on a rush off right guard late in the first quarter. Broke up a deep pass intended for Rashard Higgins in the second quarter. Deflected a deep pass intended for Higgins early in the final quarter.

2019 (11/1 - Jacksonville; 1/0 - Washington): Saw action in 12 games with one start on the season, including 11 contests and one start for Jacksonville and one game for Washington. Tallied seven tackles and one fumble recovery. Was inactive for one game while with the Jaguars.

 Against Houston (11/3), made his first career start and notched a careerbest six tackles and his first career fumble recovery.

2018 (1/0 - Jacksonville): Played in one game for Jacksonville and was inactive for another. Spent seven games on the Jaguars practice squad and three games on the Houston Texans practice squad. Spent the offseason and training camp with the Buffalo Bills but was waived during roster cuts.

• At Miami (12/23), made his NFL debut.

2017 (0/0 - Oakland; 0/0 Buffalo): Was inactive for three games while with the Bills. Spent 13 games on the Oakland Raiders practice squad.

COLLEGE:

- Played in 49 games with 35 starts over four seasons (2013-16) at Duke. Totaled 148 tackles, 7.0 tackles for loss, 1.0 sack, 46 passes defensed, 12 interceptions, one forced fumble, two fumble recoveries and one blocked field goal. Finished his career ranked third in passes defensed and tied for sixth in interceptions in program history.
- As a senior (2016), started nine games and recorded 27 tackles, 2.5 tackles for loss, two interceptions, one forced fumble and one fumble recovery. Earned third team All-ACC honors from the league's coaches.
- As a junior (2015), started all 13 games and posted 56 tackles, 4.0 tackles for loss, 1.0 sack and a team-leading three interceptions. Led Duke in interceptions for the third consecutive season and became the third player in school history to lead the team in interceptions in freshman, sophomore

snaps with 1,118.

- As a sophomore (2014), started all 13 games and posted 39 tackles, 0.5 tackle for loss, a team-high three interceptions, one fumble recovery and one blocked field goal.
- As a freshman (2013), played in all 14 games and registered 26 tackles and a team-leading four interceptions. Set the Duke freshman record for interceptions.
- · Majored in cultural anthropology at Duke.

PERSONAL:

• Attended Statesville (N.C.) High School where he posted 91 tackles,

and junior seasons. Earned Duke's Iron Devil Award for playing the most | seven interceptions, three forced fumbles and two fumble recoveries for touchdowns as a senior.

- · Also lettered in basketball and track and field, and was a three-time allconference and all-county selection in track and field.
- Son of Chaketa Borders and Kaseem Miller.
- Has a son, Breon Jr., and a daughter, Ashley.
- Born Breon Borders on July 22, 1995 in Statesville, N.C.

	ffalo Bills	,			ام ۸۰	~ 4	CI,	Yds C	י מס	E1 1	nt V	lo Tr	חם נ	cc	. v.	do Crt			sonville								ODE	TEI	lt	V.I.	TD	DD.		FD \	/-1- 4	٥.
Date Sept 10	Opp @ Ten	W F		101 50	IO AS	St	5K -	ras c	(BP I	FL I	nt - Yo	15 -11	טיין נ	FF F1	< - Y(as Spi			- 111	W/L			010	Asst			QBP	IFL	Int -	Yds	-וט	רע	FF_	FR-Y		-
Sept 17	NYJ	WF															Sept		KC	L	р	0	0	0	0.0	0.0	0	0	0	0	0	0	0	0	0	
Sept 24	@ Was	L F															Sept		@ Hou	L	р	0	0	0	0.0	0.0	0	0	0	0	0	0	0	0	0	
Oct 1	@ Den	LF															Sept		Ten		IA	0	^	^	0.0	0.0		^	^	٥	0	^	^	^	٥	
Oct 8	Bal	LF															Sept		@ Den	W	р	0	0	0	0.0	0.0	0	0	0	0	0	0	0	0	0	
Oct 15	LAC	LF															Oct 6		@ Car	L	р	0	0	0	0.0	0.0	0	0	0	0	0	0	0	0	0	
																	Oct 1		NO	L	р	0	0	0	0.0	0.0	0	0	0	0	0	0	0	0	0	
Oct 19	KC Post	W F															Oct 2		@ Cin	W	р	0	0	0	0.0	0.0	0	0	0	0	0	0	0	0	0	
Oct 29	@ Buf	L F															Oct 2		NYJ	W	р	1	0	1	0.0	0.0	0	0	0	0	0	0	0	0	0	
Nov 5	@ Mia	WF															Nov 3		Hou	L	S	6	6	0	0.0	0.0	0	0	0	0	0	0	0	1	0	
lov 19	NE	L F															Nov 1		@ Ind	L	р	0	0	0	0.0	0.0	0	0	0	0	0	0	0	0	0	
lov 26	Den	W F	-														Nov 2		@ Ten	L	р	0	0	0	0.0	0.0	0	0	0	0	0	0	0	0	0	
Dec 3	NYG	W F															Dec 1		TB	L	р	0	0	0	0.0	0.0	0	0	0	0	0	0	0	0	0	
Dec 10	@ KC	L F															Dec 8		LAC	_	PS															
				ed by t	he Bu	ffalo	Bills to	the tea	m's act	ive ro	ster or	Dec.	16, 2	017			Dec 1		@ Oak	W	PS															
Dec 17	Mia	W															Dec 2	2	@ Atl	L	PS															
Dec 24	@ NE	L																			Sig	ned by	/ Was	shingt	on to t	he tean	n's activ	e rost	er on	Dec.	24, 2	2019				
Dec 31	@ Mia	W															_ Dec 2	9	@ Dal	L	р	0	0	0	0.0	0.0	0	0	0	0	0	0	0	0	0	
F-4-1-		0.0	0/0	0	0	0	0.0	0.0	Λ	0	0	0 (0 0	0	0	0 0	Total	6		5-11	12/1	7	6	1	0.0	0.0	0	0	0	٥	0	0	0	1	0	
Totals		8-8	0/0	U	U	v	0.0	0.0	v		-																•	•	٠	۰	•				٠	
	uston Te			•	•	•	0.0	0.0	v								2020	Tonn		itane							·	·	·	٠	·				٠	
	uston Te	kans, J	lackso	nville	Jagua	ırs		Yds Q	BP T	FL I	nt - Yo	ds -TI) PD	FF FI	R - Yo	ds SpT			iessee T Opp		s P/S	Tot S	Solo	Asst	Sk	- Yds	QBP	TFL	Int -	Yds	-TD	PD	FF	FR - Y	·	Sp
2018 Ho Date		kans, J	lackso P/S	nville	Jagua	ırs			BP T	FL I	nt - Yo	ls -TI) PD	FF F	R - Yo	ds SpT	Date		Орр	W/L	P/S	Tot S	Solo	Asst	Sk	- Yds	QBP	TFL	Int -	Yds	-TD	PD	FF	FR - Y	·	Sp
2018 Ho Date Sept 16	Opp @ Ten	kans, J W/L	lackso P/S	nville	Jagua	ırs			BP T	FL I	int - Yo	ds -TI) PD	FF FI	₹ - Yo	ds SpT	Date Sept :	27	Opp @ Min	W/L W	P/S PS	Tot S	Solo	Asst	Sk	- Yds	QBP	TFL	Int -	Yds	-TD	PD	FF	FR - Y	·	Sp
O18 Ho Date Sept 16 Sept 23	Opp @ Ten NYG	kans, J W/L L F	lackso P/S PS	nville	Jagua	ırs			BP T	FL I	int - Yo	ds -T[) PD	FF FI	R - Yo	ds SpT	Date Sept 1	27	Opp @ Min Buf	W/L W W	P/S PS PS	Tot S	Solo	Asst	Sk	- Yds	QBP	TFL	Int -	Yds	-TD	PD	FF	FR - Y	·	Sp
O18 Ho Date Sept 16 Sept 23	Opp @ Ten	kans, J W/L L F L F W F	lackso P/S PS PS	nville . Tot So	Jagua Io As	nrs st	Sk -									ds SpT	Date Sept 2 Oct 12	27 3	Opp @ Min	W/L W W	P/S PS PS PS	Tot S	Solo	Asst	Sk	- Yds	QBP	TFL	Int-	Yds	-TD	PD	FF	FR - Y	·	Sp
018 Ho Date Sept 16 Sept 23 Sept 30	Opp @ Ten NYG	kans, J W/L L F L F W F	lackso P/S PS PS PS ned by	nville . Tot So	Jagua Io As	nrs st	Sk -	Yds C								ds SpT	Date Sept 1	?7 } }	Opp @ Min Buf Hou Pit	W/L W W	P/S PS PS PS	Tot S	Solo a	Asst 1	Sk		QBP 0	TFL 0	Int-	Yds	-TD	PD	FF	FR - Y	·	Sp
CO18 Ho Date Sept 16 Sept 23 Sept 30 Oct 28	Opp @ Ten NYG @ Ind Phi	kans, J W/L L F L F W F Sigr L F	lackso P/S PS PS PS ned by	nville . Tot So	Jagua Io As	nrs st	Sk -	Yds C								ds SpT	Date Sept 2 Oct 1: Oct 2: Nov 1	?7 } }	Opp @ Min Buf Hou Pit @ Cin	W/L W W W L L	P/S PS PS PS PS PS	3	2 7	1	0.0	0.0	0	TFL	Int -	Yds 0	-TD	PD 0 1	FF 0	FR - Y	'ds \$	•
2018 Ho Date Sept 16 Sept 23 Sept 30 Oct 28 Nov 11	Opp @ Ten NYG @ Ind Phi @ Ind	kans, J W/L L F W F Sigr L F L F	P/S PS PS PS Ped by PS	nville . Tot So	Jagua Io As	nrs st	Sk -	Yds C								ds SpT	Date Sept: Oct 1: Oct 1: Oct 2: Nov 1 Nov 8	27 3 3	Opp @ Min Buf Hou Pit @ Cin Chi	W/L W W	P/S PS PS PS PS PS S	3 9	2 7	1 2	0.0	0.0 0.0	0 0	TFL 0	Int -	• Yds	-TD	PD 0 1 0	FF 0 0 0	0 0 0	/ds :	•
2018 Ho Date Sept 16 Sept 23 Sept 30 Oct 28 Nov 11 Nov 18	Opp @ Ten NYG @ Ind Phi @ Ind Pit	W/L L F W F Sigr L F L F	lackso P/S PS PS ned by PS PS	nville . Tot So	Jagua Io As	nrs st	Sk -	Yds C								ds SpT	Date Sept 1 Oct 1 Oct 2 Nov 1 Nov 8 Nov 1	27 3 3 5 5 5	Opp @ Min Buf Hou Pit @ Cin Chi	W/L W W W L L	P/S PS PS PS PS S S	3 9 5	2 7 5	1 2 0	0.0 0.0 0.0	0.0 0.0 0.0	0	TFL 0 0 0	0 0 0	• Yds	-TD	PD 0 1 0 1	FF 0 0 0 0	0 0 0	/ds :	
2018 Ho Date Sept 16 Sept 23 Sept 30 Oct 28 Nov 11 Nov 18	Opp @ Ten NYG @ Ind Phi @ Ind Pit @ Buf	Kans, J W/L L F L F W F Sigr L F L F L F	lackso P/S PS PS PS ned by PS PS PS	nville . Tot So	Jagua Io As	nrs st	Sk -	Yds C								ds SpT	Date Sept 1 Oct 1 Oct 2 Nov 1 Nov 8 Nov 1 Nov 2	27 3 3 5	@ Min Buf Hou Pit @ Cin Chi Ind @ Bal	W/L W W L L W L	P/S PS PS PS PS S S S	3 9 5 2	2 7 5 2	1 2 0 0	0.0 0.0 0.0 0.0	0.0 0.0 0.0 0.0	0 0	TFL 0 0 0 0 0 0 0 0 0 0 0 0 0 0 0 0 0 0 0	0 0 0 0	Yds 0 0 0 0 0	-TD	PD 0 1 0 1 2	FF 0 0 0 0 0	0 0 0 0	/ds :	•
2018 Ho Date Sept 16 Sept 23 Sept 30 Oct 28 Nov 11 Nov 18 Nov 25 Dec 2	Opp @ Ten NYG @ Ind Phi @ Ind Pit @ Buf Ind	Kans, J W/L L F W F Sigr L F L F L F	Jackso P/S PS PS Des Des Des Des Des Des Des Des Des Des	nville . Tot So	Jagua Io As	nrs st	Sk -	Yds C								ds SpT	Date Sept 1 Oct 1 Oct 2 Nov 1 Nov 8 Nov 1 Nov 2 Nov 2	27 3 3 5 5	©pp @ Min Buf Hou Pit @ Cin Chi Ind @ Bal @ Ind	W/L W W W L L	P/S PS PS PS PS S S S	3 9 5 2 2	2 7 5 2 2	1 2 0 0 0	0.0 0.0 0.0 0.0 0.0	0.0 0.0 0.0 0.0	0 0 0 0	TFL 0 0 0 0 0 0 1	0 0 0 0	0 0 0 0 0	-TD 0 0 0 0 0	PD 0 1 0 1 2 2 2	0 0 0 0	0 0 0 0	0 0 0 0 0	
2018 Ho Date Sept 16 Sept 23 Sept 30 Oct 28 Nov 11 Nov 18 Nov 25 Dec 2 Dec 6	@ Ten NYG @ Ind Phi @ Ind Pit @ Buf Ind @ Ten	Kans, J W/L L F W F Sigr L F L F L F U F	Jackso P/S PS PS PS PS PS PS PS PS PS PS PS PS PS	nville . Tot So	Jagua Io As	nrs st	Sk -	Yds C								ds SpT	Date Sept 1 Oct 1 Oct 2 Nov 1 Nov 8 Nov 1 Nov 2 Nov 2 Dec 6	27 3 3 3 5 5	Opp @ Min Buf Hou Pit @ Cin Chi Ind @ Bal @ Ind Cle	W/L W W L L W L	P/S PS PS PS PS S S S	3 9 5 2	2 7 5 2	1 2 0 0 0 2	0.0 0.0 0.0 0.0 0.0	0.0 0.0 0.0 0.0 0.0	0 0 0 0	0 0 0 0 0	0 0 0 0 1	0 0 0 0 0	0 0 0 0 0	PD 0 1 0 1 2 2	0 0 0 0 0	0 0 0 0 0	/ds :	
2018 Ho Date Sept 16 Sept 23 Sept 30 Oct 28 Nov 11 Nov 18 Nov 25 Dec 2 Dec 6 Dec 16	©pp @ Ten NYG @ Ind Phi @ Ind Pit @ Buf Ind @ Ten Was	Kans, J W/L L F W F Sigr L F L F L F U F L F	lackso P/S PS PS PS PS PS PS PS PS PS PS PS PS PS	nville . Tot So	Jagua Ilo As	irs st ville J	Sk -	Yds C	team's	practi			Oct.	25, 2018	3		Date Sept: Oct 1: Oct 2: Nov 1 Nov 8 Nov 1 Nov 2 Nov 2 Dec 6 Dec 1	27 3 3 3 5 5	Opp @ Min Buf Hou Pit @ Cin Chi Ind @ Bal @ Ind Cle @ Jax	W/L W W L L W L	P/S PS PS PS PS S S S	3 9 5 2 2	2 7 5 2 2	1 2 0 0 0 2	0.0 0.0 0.0 0.0 0.0	0.0 0.0 0.0 0.0 0.0	0 0 0 0	0 0 0 0 0	0 0 0 0 1	0 0 0 0 0	0 0 0 0 0	PD 0 1 0 1 2 2	0 0 0 0 0	0 0 0 0	0 0 0 0 0	
CO18 Ho Date Sept 16 Sept 23 Sept 30 Oct 28 Nov 11 Nov 18 Nov 25 Dec 2 Dec 6 Dec 16 Dec 23	© Ten NYG @ Ind Phi @ Ind Pit @ Buf Ind @ Ten Was @ Mia	Kans, J W/L L F W F Sigr L F L F L F L F U F W F U F	lackso P/S PS PS PS PS PS PS PS PS PS PS PS PS PS	nville . Tot So	Jagua Io As	irs st ville J	Sk -	Yds C						25, 2018		ds SpT	Date Sept : Oct 1: Oct 2: Nov 1 Nov 8 Nov 1 Nov 2 Dec 6 Dec 1 Dec 2	27 3 3 3 5 5 2 2 9	Opp @ Min Buf Hou Pit @ Cin Chi Ind @ Bal @ Ind Cle @ Jax Det	W/L W W L L W L	P/S PS PS PS PS S S S	3 9 5 2 2	2 7 5 2 2	1 2 0 0 0 2	0.0 0.0 0.0 0.0 0.0	0.0 0.0 0.0 0.0 0.0	0 0 0 0	0 0 0 0 0	0 0 0 0 1	0 0 0 0 0	0 0 0 0 0	PD 0 1 0 1 2 2	0 0 0 0 0	0 0 0 0	0 0 0 0 0	
2018 Ho Date Sept 16 Sept 23 Sept 30 Oct 28 Nov 11 Nov 18 Nov 25 Dec 2	©pp @ Ten NYG @ Ind Phi @ Ind Pit @ Buf Ind @ Ten Was	Kans, J W/L L F W F Sigr L F L F L F U F L F	lackso P/S PS	nville . Tot So	Jagua Ilo As	ors st	Sk -	Yds C	team's	practi			Oct. :	25, 201	3		Date Sept: Oct 1: Oct 2: Nov 1 Nov 8 Nov 1 Nov 2 Nov 2 Dec 6 Dec 1 Dec 2 Dec 2	27 3 3 3 5 5 2 2 9 9	Opp @ Min Buf Hou Pit @ Cin Chi Ind @ Bal @ Ind Cle @ Jax	W/L W W L L W L	P/S PS PS PS PS S S S	3 9 5 2 2	2 7 5 2 2	1 2 0 0 0 2	0.0 0.0 0.0 0.0 0.0	0.0 0.0 0.0 0.0 0.0	0 0 0 0	0 0 0 0 0	0 0 0 0 1	0 0 0 0 0	0 0 0 0 0	0 1 0 1 2 2	0 0 0 0 0	0 0 0 0	0 0 0 0 0	Sp


					BRE	ON E	OR	DER	s' N	FL S	TAT	ISTI	CS						
REGU	LAR SEASON	l		TAC	KLES						INT	ERCE	PTIOI	NS		FUN	/IBLE	S	
Year	Team	GP	GS	Tot	Solo	Asst	Sk	Yds	QBP	TFL	No	Yds	Lg	TD	PD	FF	FR	Yds	SpT
2017	Buf/Oak	0	0	0	0	0	0.0	0.0	0	0	0	0	0	0	0	0	0	0	0
2018	Hou/Jax	1	0	0	0	0	0.0	0.0	0	0	0	0	0	0	0	0	0	0	0
2019	Jax/Was	12	1	7	6	1	0.0	0.0	0	0	0	0	0	0	0	0	1	0	0
2020	Tennessee	6	5	27	22	5	0.0	0.0	0	1	1	0	0	0	6	0	0	0	0
NFL T	otals	19	6	34	28	6	0.0	0.0	0	1	1	0	0	0	6	0	1	0	0
Cinala	Como Higho								Into	raantia	no 1	ot Ind	lionon	olio (1	1/20/	20)			

Single-Game Highs

Tackles - 9 vs. Chicago (11/8/20)

Fumble Recovery - 1 vs. Houston (11/3/18)

Interceptions - 1 at Indianapolis (11/29/20) Passes Defensed - 2 (Twice, last vs. Cleveland 12/6/20)



33 BREEZE

SAFETY • 6'0" • 197 LBS • COLLEGE: OREGON

ACQUIRED: 6TH ROUND - 2021 • NFL EXPERIENCE: ROOKIE

HOMETOWN: LAKE OSWEGO, ORE.

GAMES PLAYED/GAMES STARTED: 0/0 (PLAYOFFS: 0/0)

PRO: The Titans selected Brady Breeze in the sixth round (215th overall) of the 2021 NFL Draft. The 6-foot, 197-pounder is an instinctive player with a knack for finding the football and capable of developing into a key special teams player. The Lake Oswego, Ore., native totaled 95 tackles, three interceptions, eight passes defensed, one forced fumble and one fumble recovery over three seasons (2017-19) at Oregon. In his final season at Oregon in 2019, he was named the 2020 Rose Bowl Defensive MVP. He tied for the most defensive touchdowns in the nation with three, and was one of eight FBS players since 2000 with two fumble returns for a touchdown and a pick-six in the same season.

CAREER HIGHLIGHTS:

- Breeze was named the 2020 Rose Bowl Defensive MVP after totaling a career-high 11 tackles, one forced fumble and one fumble recovery for a touchdown in the contest against Wisconsin.
- In 2019, Breeze became one of eight FBS players since 2000 with two fumble recoveries returned for scores and an interception returned for a touchdown in the same season. His three defensive touchdowns tied for the most in the nation in 2019.
- While at Oregon, Breeze made an impact playing special teams. 'I wasn't getting much playing time early on in college but kept quiet and grinded through it. I made sure to play all the special teams, and that ended up being one of the reasons I got drafted,' Breeze said. 'Every single year I played at Oregon, I played every single special teams, all phases of the game and everything. I really took pride in that.'

TITANS TIDBITS:

- Breeze comes from a football family. His father, Jim Breeze, was a receiver and punt returner at Arizona State and Southern Oregon. His uncle, Chad Cota, played safety at Oregon and in the NFL. His cousin, Chase Cota, plays wide receiver for UCLA, cousin Carson Cota plays tight end at Arizona, and cousin Mason Montgomery plays linebacker at Cal-Poly.
- Breeze has known teammate Elijah Molden his entire life. Breeze's uncle, Chad Cota, and Molden's father Alex were teammates at Oregon and later in the NFL for New Orleans.
- During COVID, Breeze honed in practicing the ukelele. 'We went to Hawaii for spring break on a family vacation. We were there right when COVID hit, and so as a family we just decided to stay. All seven of us ended up living in Hawaii for almost two months at an Airbnb for really cheap because there was nobody else to rent out the house there.'
- At his Pro Day, Breeze raised \$6,000 in 'Reps for Rare Diseases' pledge drive to help bring awareness to diabetes, of which his grandmother battles.
- He was recruited by the Oregon baseball team before the Oregon football team when he was in high school. Even after committing to the football team, he was presented the opportunity to play centerfield for the Ducks. Ultimately, he decided to focus solely on football.

CAREER TRANSACTIONS:

• The Lake Oswego, Ore., native was selected by the Titans in the sixth round (215th overall) of the 2021 NFL Draft.

COLLEGE:

• In three seasons at Oregon (2017-19), Breeze appeared in 38 games with four starts. He tallied 95 tackles, three interceptions with one returned for a touchdown, eight passes defensed, one forced fumble and four fumble recoveries with two returned for scores.

AS A SENIOR (2020), opted out.

- AS A JUNIOR (2019), saw action in 14 games and made four starts. Tallied 62 tackles, two interceptions with one returned for a touchdown, five passes defensed, one forced fumble and four fumble recoveries with two returned for scores. His three defensive touchdowns tied for the most in the nation during 2019 and he became one of eight FBS players since 2000 with a pick-six and two fumble recovery returns in the same season. Named Rose Bowl Defensive MVP. Earned Pac-12 all-conference first team recognition on special teams by the league's coaches and PFF All-Pac-12 second team honors. Named to USA Today's All-Bowl team.
- Against Wisconsin in the Rose Bowl (1/1/20), posted a career-high 11 tackles, one forced fumble that led to Oregon's game-winning touchdown, and one 31-yard fumble recovery for a touchdown. Earned Rose Bowl Defensive MVP honors. Became the first FBS player since 2000 with 10+ tackles, a forced fumble and a fumble recovery for a touchdown in a bowl game.

AS A SOPHOMORE (2018), played in all 13 games and recorded 10 tackles. Played primarily on special teams.

AS A REDSHIRT FRESHMAN (2017), played in 11 games and registered 23 tackles, one quarterback pressure, one interception and two passes defensed.

- At Washington (11/4), tallied three tackles, his first career interception and one pass defensed.
- Redshirted in 2016.
- Graduated from Oregon in March 2020 with a degree in business and economics.

PERSONAL:

- Attended Central Catholic (Ore.) High School, where he was named a two-time first-team all-state defensive back by The Oregonian, and was a back-to-back Mt. Hood Conference Defensive Player of the Year. Helped lead Central Catholic to an 8-3 record as a senior, and helped guide the team to two Mt. Hood Conference titles and the Oregon 6A state championship in 2014.
- As a senior, totaled 58 tackles, one interception and two fumble recoveries on defense, and on offense tallied 458 rushing yards (7.6 avg.) and six touchdowns, caught 10 passes for 179 yards and two touchdowns, and added one passing touchdown.
- As a junior, accumulated 42 tackles and three interceptions in addition to contributing 175 rushing yards and 172 yards receiving.
- Transferred to Central Catholic prior to his junior season from South Medford High School. Earned second-team all-conference honors as a sophomore at South Medford High School while recording 79 tackles and five interceptions.
- Rated a four-star prospect and the top player in Oregon by Rivals, tabbed the No. 162 overall prospect in the class and the No. 9 safety by Rivals, and finished as the No. 2 player in Oregon and No. 288 overall recruit in the 247Sports composite rating.
- Breeze also played centerfield in high school, and participated in basketball at South Medford High School.
- · Has three brothers and one younger sister.
- Son of Jim and Christy Breeze.
- Follow Breeze on Twitter and Instagram @bradybreeze.
- Born Braden James Breeze on Oct. 9, 1997 in Medford, Ore.

				BR	RADY	BRI	EEZ	E'S	COL	LEGI	E ST	ATIS	STIC	S					
SEASO	ON			TAC	KLES						INT	ERCE	PTIO	NS		FUN	/IBLE	S	
Year	Team	GP	GS	Tot	Solo	Asst	Sk	Yds	QBP	TFL	No	Yds	Lg	TD	PD	FF	FR	Yds	
2017	Oregon	11	0	23	15	8	0.0	0.0	1	0	1	0	0	0	2	0	0	0	
2018	Oregon	13	0	10	7	3	0.0	0.0	0	0	0	0	0	0	0	0	0	0	
2019	Oregon	14	4	62	43	19	0.0	0.0	0	0	2	32	32	1	0	1	4	45	
2020	Oregon				(COVID-	-19 Op	ot-Out											
Totals		38	4	95	65	30	0.0	0.0	1	0	3	32	32	1	2	1	4	45	

Single-Game Highs


Tackles - 11 vs Wisconsin (1/1/20)

Interceptions - 1 (Three times, last vs. Utah 12/6/19)
Passes Defensed - 1 (Twice, last at Washington 11/4/17)

Forced Fumbles - 1 vs. Wisconsin (1/1/20)

Fumble Recoveries - 1 (Four times, last vs. Wisconsin 1/1/20)

Veterans and Draft Picks Tennessee Titans 2021 Media Guide



BREWE

GUARD/CENTER • 6'1" • 295 LBS • COLLEGE: TEXAS STATE

ACQUIRED: FREE AGENT - 2020 • NFL EXPERIENCE (NFL/TITANS): 2/2

HOMETOWN: DALLAS, TEXAS

GAMES PLAYED/GAMES STARTED: 12/1 (PLAYOFFS: 0/0)

• As a junior (2018), started 12 games with six starts at center and six

PRO: The Titans signed Aaron Brewer as a rookie free agent following the 2020 NFL Draft. He earned a roster spot and played 12 games with one start as a rookie, providing depth at guard and center. The 6-foot-1-inch, 295-pounder appeared in 48 games with 47 consecutive starts over four seasons (2016-19) at Texas State, where he registered starts at all five offensive line positions.

TITANS TIDBITS:

- · As an extremely versatile athlete, Brewer has even taught himself to do backflips.
- In college, he registered at least one start at all five positions along the offensive line.

CAREER TRANSACTIONS:

• The Dallas, Texas, native was signed by the Titans as a rookie free agent on May 7, 2020.

SEASON RECAPS:

2020 (12/1, 0/0): Played in 12 games with one start at left guard during his rookie campaign. Was inactive for one contest and dressed but did not play in three games. Missed the postseason contest while on the reserve/ COVID-19 list. Made his NFL debut at Denver (9/14/20). Started his first career NFL contest at Baltimore (11/22/20).

- At Denver (9/14), saw action as a reserve in his first NFL contest.
- Against Buffalo (10/13), saw limited action as a reserve tight end in the jumbo package.
- Against Indianapolis (11/12), played as a reserve at center late in the game and as an extra tight end.
- At Baltimore (11/22), made his first career NFL start at left guard and helped open holes for Titans' ball carriers to gain 173 yards on the ground.
- At Jacksonville (12/13), played as a reserve at left guard in the second half.
- At Green Bay (12/27), saw limited action at left guard late in the fourth quarter.
- At Houston (1/3), entered the game as a reserve at left guard in the third quarter after Rodger Saffold III left with an injury. Blocked for Derrick Henry to gain a franchise-record 250 rushing yards in the Titans' division-clinching victory and in the process become the eighth player in NFL history to eclipse 2,000 rushing yards in a season.
- Against Baltimore (1/10), missed the game while on reserve/COVID-19.

COLLEGE:

- In four seasons at Texas State (2016-19), appeared in 48 games with 47 consecutive starts along the offensive line. Brewer recorded starts at center, left guard, right guard, left tackle and right tackle.
- As a senior (2019), started all 12 games at right tackle. Earned All-Sun Belt second team recognition.

- starts at left tackle. Named to the All-Sun Belt first team Offense by Pro Football Focus and earned honorable mention All-Sun Belt recognition by the league's coaches and media.
- As a sophomore (2017), started all 12 games on the offensive line. Made five starts at center, five games at right guard and two games at left tackle. Earned All-Sun Belt second team honors by Phil Steele and All-Sun Belt third team recognition by the league's coaches and media.
- At Arkansas State (11/18), caught one pass for seven yards.
- As a freshman (2016), played in 12 games and made 11 starts on the offensive line. Started seven games at left guard and four games at center. Earned All-Sun Belt third team honors by Phil Steele and All-Sun Belt honorable mention recognition by the league's coaches and media.
- · Majored in general studies at Texas State.

PERSONAL:

- Attended Skyline (Texas) High School where he earned All-District 9-6A First-Team honors at guard.
- · Rated a two-star recruit by Rivals.
- · Also competed in track and field.
- · Son of Thedra and Keith Brewer.
- Follow Brewer on Twitter and Instagram @bigtime_ab.
- Born Aaron Jamal Brewer on Oct. 28, 1997 in Dallas, Texas.

AARON BREWER'S NFL STATISTICS

REGULAR SEASON Year Team GP GS 2020 Tennessee 12 1 **NFL Totals PLAYOFFS GP** GS Year Team


Starts Breakdown:

Tennessee

2020 - LG 1

NFL Totals

2020



BROWN

WIDE RECEIVER • 6'1" • 226 LBS • COLLEGE: MISSISSIPPI

ACQUIRED: 2ND ROUND - 2019 • NFL EXPERIENCE (NFL/TITANS): 3/3

HOMETOWN: STARKVILLE, MISS.

GAMES PLAYED/GAMES STARTED: 30/23 (PLAYOFFS: 4/4)



Pro Bowl: 2020

PRO: The Titans selected A.J. Brown in the second round (51st overall) of the 2019 NFL Draft. The 6-foot-1-inch, 226-pounder owns a complete skill set as a wide receiver, excelling in route-running, blocking, and the ability to get open and catch the ball. In 2020, the Ole Miss product garnered his first career Pro Bowl selection after leading the team with 70 receptions, 1,075 receiving yards and 11 receiving scores. As a rookie in 2019, he led all NFL rookies in receiving yards (1,051) and total touchdowns (nine), while his 20.2-yard receiving average ranked second among all NFL players behind only Los Angeles Chargers veteran Mike Williams (20.4).

CAREER HIGHLIGHTS:

- Brown became the 11th player to reach 1,000 receiving yards in each of his first two NFL seasons (2019-20). Became the fifth NFL player since 1970 with at least 2,000 receiving yards and 19 receiving touchdowns in their initial two seasons.
- In 2019, Brown was selected to his first career Pro Bowl after leading the team with a career-best 70 receptions, a career-high 1,075 receiving yards and tying a "Titans era" (1999-present) record with 11 receiving touchdowns.
- In 2019, Brown led the Titans in every major receiving category, totaling 52 catches for 1,051 yards and eight touchdowns. Among all rookies in franchise history, he ranked third in receiving yards and fifth in receptions, and he tied for the third-highest receiving touchdown total.
- Brown led the 2019 NFL rookie class in receiving yards and total touchdowns, and he tied for the rookie lead in touchdown receptions. He also placed fifth among rookies in receptions. Among all NFL players in 2019—rookies and veterans—Brown finished second in receiving average (20.2), behind only the Los Angeles Chargers' Mike Williams (20.4).
- In his first NFL game at Cleveland on Sept. 8, 2019, he recorded three catches for 100 yards, becoming the franchise's first player with 100 receiving yards in his first career game since Sid Blanks on Sept. 12, 1964.
 In 2018, Brown started all 12 games in his final season at Ole Miss and set
- school single-season records in receiving yards (1,320) and catches (85). He led the SEC in both categories.

TITANS TIDBITS:

- Brown was selected in the 19th round of the 2016 Major League Baseball Draft by the San Diego Padres as a centerfielder, and he participated in the team's extended spring training program each summer from 2016-18.
- He has a dog, Bentley Juan Brown, and runs an Instagram account for him @bentleyjuan1.
- During a pre-draft visit to San Francisco, Brown was able to link up and work out with Hall of Fame NFL receiver and fellow Mississippian Jerry Rice. Rice took Brown on the horse trail at Edgewood Park in Redwood City, known as one of Rice's training sites, where the pair ran hills as part of their work out. Brown's hometown Starkville, Miss., and Rice's hometown Crawford, Miss., are a 30-minute drive apart.
- In every sport Brown played growing up, he wore jersey No. 1.
- Brown names the 2017 Egg Bowl as his most memorable college football moment. "Playing against Mississippi State in my hometown," he says, "Everything was great. We won, and I had six catches for 167 yards and one touchdown." After reaching the end zone, Brown yelled to the crowd, "This is my city."
- Brown briefly stopped playing football during junior high and his freshman year of high school. He returned to the field his sophomore year after his high school coach suggested he play again.
- · He enjoys shooting pool in his free time.

 His transition from college to the pros was made easier due to his older sister, Reva, already living in Nashville before he was drafted by the Titans.

CAREER TRANSACTIONS:

• The Starkville, Miss., native was selected by the Titans in the second round (51st overall) the 2019 NFL Draft.

SEASON RECAPS:

2020 (14/12, 1/1): Selected to his first career Pro Bowl. Led the team with 11 receiving touchdowns and tied Drew Bennett (11 touchdowns in 2004) for the most touchdown catches in a season in the team's "Titans era." Played in 14 games with 12 starts at wide receiver and led the team with a career-best 70 receptions and a career-high 1,075 receiving yards. Also returned an onside kick 42 yards for a touchdown. Became the 11th player to reach 1,000 receiving yards in each of his first two NFL seasons. Became the fifth NFL player since 1970 with at least 2,000 receiving yards and 19 receiving touchdowns in their initial two seasons. Was inactive for two games. Started the postseason contest and led the team with six catches and 83 receiving yards with a touchdown. Led or tied for the team lead in receptions nine times in 2020 (vs. BUF, vs. PIT, vs. CHI, at IND, at JAX, vs. DET, at GB, at HOU, vs. BAL). Led the team in receiving yards eight times in 2020 (vs. BUF, vs. PIT, vs. CHI, at IND, at JAX, at GB, at HOU, vs. BAL). Had at least one touchdown reception in 11 of the 15 games in which he has appeared in 2020, including the postseason. Has eight career 100-yard receiving performances, including four in 2020 (vs. PIT, vs. CHI, at JAX, at HOU). Became the franchise's third player to eclipse 1,500 career receiving yards before his 24th birthday at 23 years and 131 days old against Chicago (11/8/20). Became the fourth player in franchise history with at least eight touchdown receptions in back-to-back seasons.

- Against Buffalo (10/13), returned to the lineup as a reserve at wide receiver and led the team with seven receptions and 82 receiving yards with a touchdown. Got the Titans on the board early in the first quarter by getting open down the left sideline for a 16-yard touchdown grab in the end zone. Extended the Titans' third touchdown drive by drawing a defensive pass interference penalty on third-and-four late in the second quarter.
- Against Houston (10/18), started at wide receiver and snared five passes for 58 yards with two touchdowns. Registered the 10th and 11th touchdown receptions of his career. In doing so, he became the franchise's first player since the 1970 AFL-NFL merger to reach 10 career touchdown receptions in less than 20 career games. Increased the Titans lead to 14-0 with a six-yard touchdown reception late in the opening quarter. Sent the game to overtime with a seven-yard touchdown grab in the end zone with four seconds left to play in regulation.
- Against Pittsburgh (10/25), started at wide receiver and led the team with career-high tying 153 yards on six catches with a touchdown. Got open over the middle and hauled in a 73-yard catch-and-run touchdown in the third quarter.
- At Cincinnati (11/1), started at wide receiver and collected four receptions for 24 yards with a touchdown. Cut the Bengals' lead to 24-14 by breaking tackles on the way to a nine-yard touchdown reception in the fourth quarter.
- Against Chicago (11/8), started at wide receiver and led the team with four catches and 101 receiving yards with a score. Set up the Titans' opening field goal with a 38-yard catch-and-run reception down to the Bears' 28-yard line in the first quarter. Extended the Titans' first touchdown drive with a 17-yard catch on third-and-six in the second quarter. Got open down the left sideline and hauled in a 40-yard touchdown strike for a 10-0 advantage in the second stanza.
- At Baltimore (11/22), started at wide receiver and snared four receptions

for 62 yards with a score. Drew a 39-yard pass interference penalty during the Titans' opening scoring drive in the first quarter. Bulldozed his way into the end zone for a 14-yard touchdown on third-and-10 with 2:26 remaining in the fourth quarter.

- At Indianapolis (11/29), started at wide receiver and led the team with four catches and 98 receiving yards with a touchdown. Scored another touchdown on a 42-yard kickoff return. Became the first player in franchise history with a receiving touchdown and a kickoff return touchdown in the same game. Gave the Titans a 14-7 advantage by getting loose over the middle for a 69-yard catch-and-run touchdown late in the opening stanza. Sealed the victory by hauling in an onside kick and racing 42 yards for a touchdown late in the fourth quarter.
- At Jacksonville (12/13), started at wide receiver and led the team with seven catches and 112 receiving yards with a touchdown. Gave the Titans an early 7-0 lead with a one-handed grab for 37-yard touchdown reception on a flea-flicker in the first quarter. Reached 100 career receptions on a 13-yard reception in the second quarter.
- Against Detroit (12/20), started at wide receiver and tied for the team lead with five catches for 44 yards with a touchdown. Extended the Titans' opening touchdown drive with a six-yard catch on third-and-two in the first quarter. Got open for a two-yard touchdown pass and a 39-18 lead in the fourth quarter. Converted a third-and-four with a 12-yard reception during the Titans' final touchdown drive in the final stanza.
- At Houston (1/3), started at wide receiver and led the team with a career-high 10 receptions for a team-best 151 receiving yards with a touchdown in the Titans' division-clinching victory. Increased the Titans lead to 17-6 with a four-yard touchdown grab in the second quarter. Extended the Titans' opening touchdown drive of the second half with a 29-yard grab on third-and-eight in the third quarter. Kept the Titans' season-long 19-play scoring drive alive with a pair of third-down conversions in the fourth quarter: an 11-yard catch on third-and-six and a five-yard reception on third-and-four. Set up the Titans' game-winning field goal with a 52-yard deep bomb to the Texans' 23-yard line with 10 seconds remaining in the game.
- Against Baltimore (1/10), started at wide receiver and led the team with six receptions and 83 receiving yards with a touchdown. Extended the Titans' opening touchdown drive with a 28-yard grab on third-and-three in the first stanza. Gave the Titans an early 7-0 lead with a 10-yard touchdown reception in the opening quarter.

2019 (16/11, 3/3): Received all-rookie first team honors from the Pro Football Writers Association. Appeared in all 16 games with 11 starts at wide receiver. Led the team with 52 receptions, 1,051 receiving yards and eight receiving touchdowns. Led all NFL rookies with 1,051 receiving yards, ranked fifth among all rookies with 52 receptions and tied for first among all NFL rookies with eight touchdown receptions. Led all NFL rookies with five 100-yard receiving games in 2019. His 20.2-yard receiving average in 2019 ranked second among all qualifying NFL players. Also rushed three times for 60 yards with a rushing score. Started all three postseason contests and notched five catches for 64 yards to go along with one rush for nine yards. Led the team in receiving yards eight times (at CLE, at ATL, at CAR, vs. JAX, at IND, at OAK, vs. HOU, at HOU). Led or tied for the team lead in receptions six times (vs. LAC, vs. JAX, at IND, at OAK, vs. HOU, at HOU). Made his first career start in his NFL debut at Cleveland (9/8/19). Collected his first two receiving touchdowns at Atlanta (9/29/19). Became the first rookie in the "Titans era" (1999-present) to have five 100-yard receiving games. Became the first rookie in the "Titans era" (1999-present) with at least five touchdown receptions—he finished with eight. Ranked third in team history for receiving yards by a rookie, fifth in franchise history for receptions by a rookie and tied for third in franchise history for touchdown receptions by a rookie. Posted his fourth touchdown reception of the season of at least 50 yards at Houston (12/29/19), the first rookie to do so since Randy Moss (five in 1998). Named the AFC Offensive Rookie of the Month for December, after hauling in 21 receptions for 470 yards with four

- At Cleveland (9/8), started at wide receiver in his NFL debut and snared three catches for a team-best 100 yards. With his 100 receiving yards, he became the franchise's first player with 100 receiving yards in his first career game since Sid Blanks on Sept. 12, 1964. Got the Titans' opening scoring drive rolling with his first career reception, a 47-yard catch-and-run play, in the first quarter. Kickstarted the Titans' scoring drive early in the third quarter with a 51-yard reception over the middle.
- At Atlanta (9/29), led the team with 94 receiving yards on three catches, including a team-high two touchdowns. Became the first Titans rookie with two or more touchdown receptions in a game since Chris Sanders against the Denver Broncos on Nov. 26, 1995. Gave the Titans an early 7-0 lead

with a 55-yard catch-and-run touchdown on the first play of the second possession. Made an acrobatic, toe-drag 11-yard touchdown reception in the corner of the end zone late in the first quarter.

- Against L.A. Chargers (10/20), tied for the team lead with six catches for 64 yards. Totaled three receptions for 42 yards during the Titans' touchdown drive late in the second quarter.
- Against Tampa Bay (10/27), gave the Titans a 27-23 lead with an eightyard touchdown grab on third-and-eight midway through the fourth quarter.
- At Carolina (11/3), led the team with 81 receiving yards on four catches. Extended the Titans' second touchdown drive with a beautiful over the shoulder catch on a 35-yard bomb.
- Against Jacksonville (11/24), led the team with four catches and a then career-high 135 receiving yards with a touchdown. Kickstarted the Titans' touchdown drive to open the second half with a 35-yard catch early in the third quarter. Increased the Titans lead to 35-3 with a career-long 65-yard catch-and-run touchdown in the third stanza.
- At Oakland (12/8), started at wide receiver and led the team with five catches, a career-high 153 receiving yards and two receiving scores. Gave the Titans a 14-7 advantage with a career-long 91-yard touchdown grab early in the second quarter. His 91-yard touchdown reception was the fourth-longest touchdown catch in franchise history and the longest since 1965. Increased the Titans lead to 21-14 with a physical 16-yard touchdown catch on third-and-13 in the second quarter.
- Against Houston (12/15), started at wide receiver and led the team with a career-high eight catches and 114 receiving yards with a touchdown. Got open deep and hauled in a 60-yard reception down the right sideline in the opening quarter. Extended the Titans' initial touchdown drive with a pair of third-down conversions: a nine-yard catch on third-and-five and an 11-yard reception on third-and-three in the third quarter. Evened the score at 14-14 with a five-yard touchdown grab early in the fourth quarter.
- Against New Orleans (12/22), started at wide receiver and hauled in a 34-yard catch to go along with a 49-yard rushing touchdown. Extended the Titans lead to 14-0 with a 49-yard touchdown jaunt on a reverse in the first quarter.
- At Houston (12/29), started at wide receiver and led the team with 124 receiving yards while tying for the team lead with four receptions and a receiving touchdown. Evened the score at 7-7 with a 51-yard catch-and-run touchdown down the right sideline on third-and-five in the opening quarter. Eclipsed 1,000 yards receiving for the season with a 24-yard grab from Marcus Mariota during the Titans' second touchdown drive. Set up the Titans' fourth touchdown with a 47-yard catch over double coverage down to the Houston one-yard line early in the fourth quarter.
- At New England (1/4), started at wide receiver in his first career postseason game and caught one pass for four yards.
- At Baltimore (1/11), started at wide receiver and hauled in one reception for nine yards.
- At Kansas City (1/19), started at wide receiver and grabbed three receptions for 51 yards. Kickstarted the Titans' first scoring drive with a 37-yard reception over the middle on the second play from scrimmage.

COLLEGE

- In three seasons at Ole Miss (2016-18), appeared in 36 games and made 25 starts. He became the program's all-time leading receiver with 2,984 yards, ranked third in school history with 189 receptions, and placed fifth all-time with 19 touchdowns. Brown averaged 15.8 yards per catch and 82.9 yards per game, and he tallied the most 100-yard receiving games in Ole Miss history with 12. He became the third player in school history to top 1,000 yards in a single season and the only receiver in Ole Miss history to tally 60 or more receptions in back-to-back seasons.
- As a junior (2018), played and started all 12 games and set career highs and Ole Miss single-season receiving records with 85 receptions and 1,320 yards. His 1,320 receiving yards led the SEC, were seventh in the nation, and broke the Ole Miss record for single-season receiving yards that he had set in 2017. He added six touchdowns on the year. Brown had six games of 100-plus yards and caught seven or more passes in seven contests. Earned All-America honors from FWAA (second team), Phil Steele (second team), Associated Press (third team), and All-SEC first team honors (Associated Press, coaches). Named a Biletnikoff Award semifinalist and was a finalist for the C Spire Conerly Trophy.
- As a sophomore (2017), played and started all 12 games and caught 75 passes for 1,254 yards and a career-high 11 touchdowns. His 11 scores tied Ole Miss' single-season school record, led the SEC and ranked 11th in the nation. Posted six 100-yard games and became the third receiver in Ole Miss history to record a 1,000-yard season. Brown's 1,254 receiving yards

led the SEC, ranked 10th in the nation, and broke the school record for a single season. Scored two touchdowns in four different contests. Earned All-America honors from Phil Steele (second team), Associated Press (third team), All-SEC first team honors (coaches, Associated Press, Phil Steele) and second team honors (Athlon). He was the 2017 recipient of the C Spire Conerly Trophy, and was a semifinalist for the Biletnikoff Award.

- Established an Ole Miss single-game record with 233 receiving yards at South Alabama (9/1/17) and tied a team record with 14 receptions against Louisiana (11/11/17).
- As a freshman (2016), played in all 12 games with one start as a true freshman. He finished fifth on the team with 29 catches and 412 yards, and added a pair of touchdowns. He ranked fourth among SEC freshman with 2.4 catches per game and fifth with 34.4 receiving yards per game.
- Majored in broadcast journalism and minored in criminal justice and education at Ole Miss.

PERSONAL:

- Attended Starkville (Miss.) High School, where he was an Under Armour All-America selection and a consensus 4-star prospect by the major recruiting services.
- Ranked the No. 45 overall recruit by Scout, No. 47 by 24/7 Sports, No. 53 by Rivals, and No. 66 by ESPN.
- As a senior, caught 83 passes for 1,371 yards and 13 touchdowns en route to leading Starkville to a 6A state championship.
- Named first team All-State by USA Today, The Clarion-Ledger, and the Mississippi Association of Coaches.
- Became the second player ever to be selected to both the Under Armour football and baseball All-American games.
- Also played baseball and basketball in high school. Brown batted over .360 for the Yellowjackets.
- List of favorites: (movie) "Bad Boys"; (TV show) "Martin"; (musician)

"Kevin Gates"; (dessert) chocolate cake.

- Has two older sisters.
- Son of Arthur Brown, Josette Robertson and Mellisa Smith.
- Follow Brown on Twitter at @Brown1arthur.
- Follow Brown on Instagram at @1k_alwaysopen.
- Born Arthur Juan Brown on June 30, 1997 in Starkville, Miss.

2000								NO	GAME	ت.		AWI	_					
55EE	Titans			RE	CEIVING				2020 Ten	nesse	e Titans			RE	CEIVING			
	Орр.	W/L	P/S	No	Yds	Avg	Lg	TD	Date		Орр.	W/L	P/S	No	Yds	Avg	Lg	TD
0	Cle	W	S	3	100	33.3	51	0	Sept 14	@	Den	W	S	5	39	7.8	12	0
	Ind	L	S	3	25	8.3	11	0	Sept 20		Jax	W	IA					
0	Jax	L	S	1	4	4.0	4	0	Sept 27	@	Min	W	IA					
0	Atl	W	р	3	94	31.3	55t	2	Oct 13		Buf	W	р	7	82	11.7	16t	1
	Buf	L	S	2	27	13.5	14	0	Oct 18		Hou	W	S	5	58	11.6	18	2
0	Den	L	S	2	23	11.5	13	0	Oct 25		Pit	L	S	6	153	25.5	73t	1
	LAC	W	р	6	64	10.7	16	0	Nov 1	@	Cin	L	S	4	24	6.0	9t	1
	TB	W	p	2	11	5.5	8t	1	Nov 8		Chi	W	S	4	101	25.3	40t	1
0	Car	L	p	4	81	20.3	35	0	Nov 12		Ind	L	р	1	21	21.0	21	0
	KC	W	S	1	17	17.0	17	0	Nov 22	@	Bal	W	S	4	62	15.5	25	1
	Jax	W	р	4	135	33.8	65t	1	Nov 29	@	Ind	W	S	4	98	24.5	69t	1
0	Ind	W	Š	3	45	15.0	16	0	Dec 6		Cle	L	S	4	87	21.8	40	0
0	Oak	W	S	5	153	30.6	91t	2	Dec 13	@	Jax	W	S	7	112	16.0	37t	1
	Hou	L	S	8	114	14.3	60	1	Dec 20		Det	W	S	5	44	8.8	14	1
	NO	L	S	1	34	34.0	34	0	Dec 27	@	GB	L	S	4	43	10.8	12	0
0	Hou	W	S	4	124	31.0	51t	1	Jan 3	@	Hou	W	S	10	151	15.1	52	1
		9-7	16/11	52	1,051	20.2	91t	8	Totals			11-5	14/12	70	1,075	15.4	73t	11
									Playoffs									
0	NE	W	S	1	4	4.0	4	0	Jan 10		Bal	L	S	6	83	13.8	28	11
0	Bal	W	S	1	9	9.0	9	0	Totals			0-1	1/1	6	83	13.8	28	1
0	KC	L	S	3	51	17.0	37	0										
		2-1	3/3	5	64	12.8	37	0										
		Cle Ind Jax Atl Buf Den LAC TB Car KC Jax Ind Oak Hou NO Hou	Cle W Ind L Jax L Atl W Buf L Den L LAC W TB W Car L KC W Jax W Ind W Oak W Hou L NO L Hou W 9-7 NE W Bal W KC L	Cle W S Ind L S Jax L S Atl W P Buf L S Den L S LAC W P TB W P Car L P KC W S Jax W P Ind W S Oak W S Hou L S NO L S Hou W S 9-7 16/11 NE W S Bal W S KC L S	Cle W S 3 Ind L S 3 Jax L S 1 Atl W P 3 Buf L S 2 Den L S 2 LAC W P 6 TB W P 2 Car L P 4 KC W S 1 Jax W P 4 Ind W S 3 Oak W S 5 Hou L S 8 NO L S 1 Hou W S 4 9-7 16/11 52 NE W S 1 Bal W S 1 KC L S 3	Cle W S 3 100 Ind L S 3 25 Jax L S 1 4 Atl W p 3 94 Buf L S 2 27 Den L S 2 23 LAC W p 6 64 TB W p 2 11 Car L p 4 81 KC W S 1 17 Jax W p 4 135 Ind W S 3 45 Oak W S 5 153 Hou L S 8 114 NO L S 1 34 Hou W S 4 124 9-7 16/11 52 1,051 NE W S 1 9 KC L S 3 51	Cle W S 3 100 33.3 Ind L S 3 25 8.3 Jax L S 1 4 4.0 Atl W p 3 94 31.3 Buf L S 2 27 13.5 Den L S 2 23 11.5 LAC W p 6 64 10.7 TB W p 2 11 5.5 Car L p 4 81 20.3 KC W S 1 17 17.0 Jax W p 4 135 33.8 Ind W S 3 45 15.0 Oak W S 5 153 30.6 Hou L S 8 114 14.3 NO L S 1 34	Cle W S 3 100 33.3 51 Ind L S 3 25 8.3 11 Jax L S 1 4 4.0 4 Atl W p 3 94 31.3 55t Buf L S 2 27 13.5 14 Den L S 2 23 11.5 13 LAC W p 6 64 10.7 16 TB W p 2 11 5.5 8t Car L p 4 81 20.3 35 KC W S 1 17 17.0 17 Jax W p 4 135 33.8 65t Ind W S 3 45 15.0 16 Oak W S 5 153 30.6 <	Cle W S 3 100 33.3 51 0 Ind L S 3 25 8.3 11 0 Jax L S 1 4 4.0 4 0 Atl W p 3 94 31.3 55t 2 Buf L S 2 27 13.5 14 0 Den L S 2 27 13.5 14 0 Den L S 2 23 11.5 13 0 LAC W p 6 64 10.7 16 0 TB W p 2 11 5.5 8t 1 Car L p 4 81 20.3 35 0 KC W S 1 17 17.0 17 0 Jax W P 4	Cle W S 3 100 33.3 51 0 Sept 14 Ind L S 3 25 8.3 11 0 Sept 20 Jax L S 1 4 4.0 4 0 Sept 27 Atl W p 3 94 31.3 55t 2 Oct 13 Buf L S 2 27 13.5 14 0 Oct 18 Den L S 2 23 11.5 13 0 Oct 25 LAC W p 6 64 10.7 16 0 Nov 1 TB W p 2 11 5.5 8t 1 Nov 8 Car L p 4 81 20.3 35 0 Nov 12 KC W S 1 17 17.0 17 0 Nov 22 Jax <td>Cle W S 3 100 33.3 51 0 Sept 14 @ Ind L S 3 25 8.3 11 0 Sept 20 Jax L S 1 4 4.0 4 0 Sept 27 @ Atl W p 3 94 31.3 55t 2 Oct 13 Buf L S 2 27 13.5 14 0 Oct 18 Den L S 2 23 11.5 13 0 Oct 25 LAC W p 6 64 10.7 16 0 Nov 1 @ TB W p 2 11 5.5 8t 1 Nov 8 Car L p 4 81 20.3 35 0 Nov 12 KC W S 1 17 17.0 17 0</td> <td>Cle W S 3 100 33.3 51 0 Sept 14 @ Den Ind Ind L S 3 25 8.3 11 0 Sept 20 Jax Jax L S 1 4 4.0 4 0 Sept 27 @ Min Atl W p 3 94 31.3 55t 2 Oct 13 Buf Buf L S 2 27 13.5 14 0 Oct 18 Hou Den L S 2 23 11.5 13 0 Oct 25 Pit LAC W p 6 64 10.7 16 0 Nov 1 @ Cin TB W p 2 11 5.5 8t 1 Nov 8 Chi Car L p 4 81 20.3 35 0 Nov 12 Ind KC</td> <td>Cle W S 3 100 33.3 51 0 Sept 14 @ Den W Ind L S 3 25 8.3 11 0 Sept 20 Jax W Jax L S 1 4 4.0 4 0 Sept 27 @ Min W Atl W p 3 94 31.3 55t 2 Oct 13 Buf W Buf L S 2 27 13.5 14 0 Oct 18 Hou W Den L S 2 23 11.5 13 0 Oct 25 Pit L LAC W p 6 64 10.7 16 0 Nov 1 @ Cin L TB W p 2 11 5.5 8t 1 Nov 8 Chi W Nov 12 Ind L</td> <td>Cle W S 3 100 33.3 51 0 Sept 14 @ Den W S Ind L S 3 25 8.3 11 0 Sept 20 Jax W IA Jax L S 1 4 4.0 4 0 Sept 27 @ Min W IA Atl W P 3 94 31.3 55t 2 Oct 13 Buf W P Buf L S 2 27 13.5 14 0 Oct 18 Hou W S Den L S 2 23 11.5 13 0 Oct 25 Pit L S LAC W p 6 64 10.7 16 0 Nov 1 @ Cin L S LAC W p 2 11 5.5 8t <t< td=""><td>Cle W S 3 100 33.3 51 0 Sept 14 @ Den W S 5 Ind L S 3 25 8.3 11 0 Sept 20 Jax W IA Jax L S 1 4 4.0 4 0 Sept 20 Jax W IA Atl W P 3 94 31.3 55t 2 Oct 13 Buf W P 7 Buf L S 2 27 13.5 14 0 Oct 18 Hou W S 5 Den L S 2 23 11.5 13 0 Oct 25 Pit L S 6 LAC W p 6 64 10.7 16 0 Nov 1 W Ind W S 4 Car L p 4<</td><td>Cle W S 3 100 33.3 51 0 Sept 14 @ Den W S 5 39 Ind L S 3 25 8.3 111 0 Sept 20 Jax W IA Jax L S 1 4 4.0 4 0 Sept 27 @ Min W IA Atl W p 3 3 94 31.3 55t 2 Oct 13 Buf W p 7 82 Buf L S 2 27 13.5 14 0 Oct 18 Hou W S 5 5 58 Den L S 2 23 11.5 13 0 Oct 25 Pit L S 6 153 LAC W p 6 6 64 10.7 16 0 Nov 1 @ Cin L S 4 24 TB W p 2 11 5.5 8t 1 Nov 8 Chi W S 4 101 Car L p 4 81 20.3 35 0 Nov 12 Ind L p 1 21 KC W S 1 17 17.0 17 0 Nov 22 @ Bal W S 4 62 Jax W p 4 135 33.8 65t 1 Nov 29 @ Ind W S 4 98 Ind W S 3 4 45 15.0 16 0 Dec 6 Cle L S 4 87 Oak W S 5 153 30.6 91t 2 Dec 13 @ Jax W S 7 112 Hou L S 8 114 14.3 60 1 Dec 20 Det W S 5 44 NO L S 1 34 34.0 34 0 Dec 27 @ GB L S 4 43 Hou W S 4 124 31.0 51t 1 9-7 16/11 52 1,051 20.2 91t 8 Bal W S 1 9 9.0 9 0 Totals NE W S 1 4 4 4.0 4 0 Jan 10 Bal L S 6 83 KC L S 3 51 17.0 37 0</td><td>Cle W S 3 100 33.3 51 0 Sept 14 @ Den W S 5 39 7.8 Ind L S 3 25 8.3 11 0 Sept 20 Jax W IA Jax L S 1 4 4.0 4 0 Sept 27 @ Min W IA Atl W p 3 3 94 31.3 55t 2 Oct 13 Buf W p 7 7 82 11.7 Buf L S 2 27 13.5 14 0 Oct 18 Hou W S 5 58 11.6 Den L S 2 27 11.5 13 0 Oct 25 Pit L S 6 153 25.5 LAC W p 6 6 64 10.7 16 0 Nov 1 @ Cin L S 4 24 6.0 TB W p 2 111 5.5 8t 1 Nov 8 Chi W S 4 101 25.3 Car L p 4 81 20.3 35 0 Nov 12 Ind L p 1 21 21.0 KC W S 1 1 17 17.0 17 0 Nov 22 @ Bal W S 4 62 15.5 Jax W p 4 135 33.8 65t 1 Nov 29 @ Ind W S 4 98 24.5 Oak W S 5 153 30.6 91t 2 Dec 6 Cle L S 4 87 21.8 NO L S 8 114 14.3 60 1 Dec 20 Det W S 5 44 88 NO L S 8 114 14.3 60 1 Dec 20 Det W S 5 44 8.8 NO L S 1 34 34.0 34 0 Dec 20 Det W S 5 44 8.8 NO L S 1 34 34.0 34 0 Dec 20 Det W S 5 44 8.8 NO L S 1 34 34.0 34 0 Dec 20 Det W S 5 5 44 8.8 NO L S 1 34 34.0 34 0 Dec 20 Det W S 5 5 44 8.8 NO L S 1 4 4 4.0 4 0 Dec 20 Det W S 5 5 44 8.8 NO L S 1 4 4 4.0 4 0 Dec 20 Det W S 5 5 44 8.8 NO L S 1 4 4 4.0 4 0 Dec 20 Det W S 5 5 44 8.8 NO L S 1 34 34.0 34 0 Dec 27 @ GB L S 4 43 10.8 Hou W S 3 1 44 4.0 4 0 Bal L S 6 83 13.8 KC L S 3 51 17.0 37 0</td><td> Cle</td></t<></td>	Cle W S 3 100 33.3 51 0 Sept 14 @ Ind L S 3 25 8.3 11 0 Sept 20 Jax L S 1 4 4.0 4 0 Sept 27 @ Atl W p 3 94 31.3 55t 2 Oct 13 Buf L S 2 27 13.5 14 0 Oct 18 Den L S 2 23 11.5 13 0 Oct 25 LAC W p 6 64 10.7 16 0 Nov 1 @ TB W p 2 11 5.5 8t 1 Nov 8 Car L p 4 81 20.3 35 0 Nov 12 KC W S 1 17 17.0 17 0	Cle W S 3 100 33.3 51 0 Sept 14 @ Den Ind Ind L S 3 25 8.3 11 0 Sept 20 Jax Jax L S 1 4 4.0 4 0 Sept 27 @ Min Atl W p 3 94 31.3 55t 2 Oct 13 Buf Buf L S 2 27 13.5 14 0 Oct 18 Hou Den L S 2 23 11.5 13 0 Oct 25 Pit LAC W p 6 64 10.7 16 0 Nov 1 @ Cin TB W p 2 11 5.5 8t 1 Nov 8 Chi Car L p 4 81 20.3 35 0 Nov 12 Ind KC	Cle W S 3 100 33.3 51 0 Sept 14 @ Den W Ind L S 3 25 8.3 11 0 Sept 20 Jax W Jax L S 1 4 4.0 4 0 Sept 27 @ Min W Atl W p 3 94 31.3 55t 2 Oct 13 Buf W Buf L S 2 27 13.5 14 0 Oct 18 Hou W Den L S 2 23 11.5 13 0 Oct 25 Pit L LAC W p 6 64 10.7 16 0 Nov 1 @ Cin L TB W p 2 11 5.5 8t 1 Nov 8 Chi W Nov 12 Ind L	Cle W S 3 100 33.3 51 0 Sept 14 @ Den W S Ind L S 3 25 8.3 11 0 Sept 20 Jax W IA Jax L S 1 4 4.0 4 0 Sept 27 @ Min W IA Atl W P 3 94 31.3 55t 2 Oct 13 Buf W P Buf L S 2 27 13.5 14 0 Oct 18 Hou W S Den L S 2 23 11.5 13 0 Oct 25 Pit L S LAC W p 6 64 10.7 16 0 Nov 1 @ Cin L S LAC W p 2 11 5.5 8t <t< td=""><td>Cle W S 3 100 33.3 51 0 Sept 14 @ Den W S 5 Ind L S 3 25 8.3 11 0 Sept 20 Jax W IA Jax L S 1 4 4.0 4 0 Sept 20 Jax W IA Atl W P 3 94 31.3 55t 2 Oct 13 Buf W P 7 Buf L S 2 27 13.5 14 0 Oct 18 Hou W S 5 Den L S 2 23 11.5 13 0 Oct 25 Pit L S 6 LAC W p 6 64 10.7 16 0 Nov 1 W Ind W S 4 Car L p 4<</td><td>Cle W S 3 100 33.3 51 0 Sept 14 @ Den W S 5 39 Ind L S 3 25 8.3 111 0 Sept 20 Jax W IA Jax L S 1 4 4.0 4 0 Sept 27 @ Min W IA Atl W p 3 3 94 31.3 55t 2 Oct 13 Buf W p 7 82 Buf L S 2 27 13.5 14 0 Oct 18 Hou W S 5 5 58 Den L S 2 23 11.5 13 0 Oct 25 Pit L S 6 153 LAC W p 6 6 64 10.7 16 0 Nov 1 @ Cin L S 4 24 TB W p 2 11 5.5 8t 1 Nov 8 Chi W S 4 101 Car L p 4 81 20.3 35 0 Nov 12 Ind L p 1 21 KC W S 1 17 17.0 17 0 Nov 22 @ Bal W S 4 62 Jax W p 4 135 33.8 65t 1 Nov 29 @ Ind W S 4 98 Ind W S 3 4 45 15.0 16 0 Dec 6 Cle L S 4 87 Oak W S 5 153 30.6 91t 2 Dec 13 @ Jax W S 7 112 Hou L S 8 114 14.3 60 1 Dec 20 Det W S 5 44 NO L S 1 34 34.0 34 0 Dec 27 @ GB L S 4 43 Hou W S 4 124 31.0 51t 1 9-7 16/11 52 1,051 20.2 91t 8 Bal W S 1 9 9.0 9 0 Totals NE W S 1 4 4 4.0 4 0 Jan 10 Bal L S 6 83 KC L S 3 51 17.0 37 0</td><td>Cle W S 3 100 33.3 51 0 Sept 14 @ Den W S 5 39 7.8 Ind L S 3 25 8.3 11 0 Sept 20 Jax W IA Jax L S 1 4 4.0 4 0 Sept 27 @ Min W IA Atl W p 3 3 94 31.3 55t 2 Oct 13 Buf W p 7 7 82 11.7 Buf L S 2 27 13.5 14 0 Oct 18 Hou W S 5 58 11.6 Den L S 2 27 11.5 13 0 Oct 25 Pit L S 6 153 25.5 LAC W p 6 6 64 10.7 16 0 Nov 1 @ Cin L S 4 24 6.0 TB W p 2 111 5.5 8t 1 Nov 8 Chi W S 4 101 25.3 Car L p 4 81 20.3 35 0 Nov 12 Ind L p 1 21 21.0 KC W S 1 1 17 17.0 17 0 Nov 22 @ Bal W S 4 62 15.5 Jax W p 4 135 33.8 65t 1 Nov 29 @ Ind W S 4 98 24.5 Oak W S 5 153 30.6 91t 2 Dec 6 Cle L S 4 87 21.8 NO L S 8 114 14.3 60 1 Dec 20 Det W S 5 44 88 NO L S 8 114 14.3 60 1 Dec 20 Det W S 5 44 8.8 NO L S 1 34 34.0 34 0 Dec 20 Det W S 5 44 8.8 NO L S 1 34 34.0 34 0 Dec 20 Det W S 5 44 8.8 NO L S 1 34 34.0 34 0 Dec 20 Det W S 5 5 44 8.8 NO L S 1 34 34.0 34 0 Dec 20 Det W S 5 5 44 8.8 NO L S 1 4 4 4.0 4 0 Dec 20 Det W S 5 5 44 8.8 NO L S 1 4 4 4.0 4 0 Dec 20 Det W S 5 5 44 8.8 NO L S 1 4 4 4.0 4 0 Dec 20 Det W S 5 5 44 8.8 NO L S 1 34 34.0 34 0 Dec 27 @ GB L S 4 43 10.8 Hou W S 3 1 44 4.0 4 0 Bal L S 6 83 13.8 KC L S 3 51 17.0 37 0</td><td> Cle</td></t<>	Cle W S 3 100 33.3 51 0 Sept 14 @ Den W S 5 Ind L S 3 25 8.3 11 0 Sept 20 Jax W IA Jax L S 1 4 4.0 4 0 Sept 20 Jax W IA Atl W P 3 94 31.3 55t 2 Oct 13 Buf W P 7 Buf L S 2 27 13.5 14 0 Oct 18 Hou W S 5 Den L S 2 23 11.5 13 0 Oct 25 Pit L S 6 LAC W p 6 64 10.7 16 0 Nov 1 W Ind W S 4 Car L p 4<	Cle W S 3 100 33.3 51 0 Sept 14 @ Den W S 5 39 Ind L S 3 25 8.3 111 0 Sept 20 Jax W IA Jax L S 1 4 4.0 4 0 Sept 27 @ Min W IA Atl W p 3 3 94 31.3 55t 2 Oct 13 Buf W p 7 82 Buf L S 2 27 13.5 14 0 Oct 18 Hou W S 5 5 58 Den L S 2 23 11.5 13 0 Oct 25 Pit L S 6 153 LAC W p 6 6 64 10.7 16 0 Nov 1 @ Cin L S 4 24 TB W p 2 11 5.5 8t 1 Nov 8 Chi W S 4 101 Car L p 4 81 20.3 35 0 Nov 12 Ind L p 1 21 KC W S 1 17 17.0 17 0 Nov 22 @ Bal W S 4 62 Jax W p 4 135 33.8 65t 1 Nov 29 @ Ind W S 4 98 Ind W S 3 4 45 15.0 16 0 Dec 6 Cle L S 4 87 Oak W S 5 153 30.6 91t 2 Dec 13 @ Jax W S 7 112 Hou L S 8 114 14.3 60 1 Dec 20 Det W S 5 44 NO L S 1 34 34.0 34 0 Dec 27 @ GB L S 4 43 Hou W S 4 124 31.0 51t 1 9-7 16/11 52 1,051 20.2 91t 8 Bal W S 1 9 9.0 9 0 Totals NE W S 1 4 4 4.0 4 0 Jan 10 Bal L S 6 83 KC L S 3 51 17.0 37 0	Cle W S 3 100 33.3 51 0 Sept 14 @ Den W S 5 39 7.8 Ind L S 3 25 8.3 11 0 Sept 20 Jax W IA Jax L S 1 4 4.0 4 0 Sept 27 @ Min W IA Atl W p 3 3 94 31.3 55t 2 Oct 13 Buf W p 7 7 82 11.7 Buf L S 2 27 13.5 14 0 Oct 18 Hou W S 5 58 11.6 Den L S 2 27 11.5 13 0 Oct 25 Pit L S 6 153 25.5 LAC W p 6 6 64 10.7 16 0 Nov 1 @ Cin L S 4 24 6.0 TB W p 2 111 5.5 8t 1 Nov 8 Chi W S 4 101 25.3 Car L p 4 81 20.3 35 0 Nov 12 Ind L p 1 21 21.0 KC W S 1 1 17 17.0 17 0 Nov 22 @ Bal W S 4 62 15.5 Jax W p 4 135 33.8 65t 1 Nov 29 @ Ind W S 4 98 24.5 Oak W S 5 153 30.6 91t 2 Dec 6 Cle L S 4 87 21.8 NO L S 8 114 14.3 60 1 Dec 20 Det W S 5 44 88 NO L S 8 114 14.3 60 1 Dec 20 Det W S 5 44 8.8 NO L S 1 34 34.0 34 0 Dec 20 Det W S 5 44 8.8 NO L S 1 34 34.0 34 0 Dec 20 Det W S 5 44 8.8 NO L S 1 34 34.0 34 0 Dec 20 Det W S 5 5 44 8.8 NO L S 1 34 34.0 34 0 Dec 20 Det W S 5 5 44 8.8 NO L S 1 4 4 4.0 4 0 Dec 20 Det W S 5 5 44 8.8 NO L S 1 4 4 4.0 4 0 Dec 20 Det W S 5 5 44 8.8 NO L S 1 4 4 4.0 4 0 Dec 20 Det W S 5 5 44 8.8 NO L S 1 34 34.0 34 0 Dec 27 @ GB L S 4 43 10.8 Hou W S 3 1 44 4.0 4 0 Bal L S 6 83 13.8 KC L S 3 51 17.0 37 0	Cle

				A	J. BRO	OWN'S	NFL	STATIS	STICS					
REGU	LAR SEASON				REC	EIVING				RUSH	IING			
Year	Team	GP	GS	No	Yds	Avg	Lg	TD	Att	Yds	Avg	Lg	TD	
2019	Tennessee	16	11	52	1,051	20.2	91t	8	3	60	20.0	49t	1	
2020	Tennessee	14	12	70	1,075	15.4	73t	11	0	0	-	0	0	
NFL T	otals	30	23	122	2,126	17.4	91t	19	3	60	20.0	49t	1	
PLAY	OFFS				REC	EIVING				RUSH	IING			
Year	Team	GP	GS	No	Yds	Avg	Lg	TD	Att	Yds	Avg	Lg	TD	
2019	Tennessee	3	3	5	64	12.8	37	0	1	9	9.0	9	0	
2020	Tennessee	1	1	6	83	13.8	28	1	0	0	-	0	0	
NFL T	otals	4	4	11	147	13.4	37	1	1	9	9.0	9	0	

Single-Game Highs

Receptions - 10 at Houston (1/3/21)

Receiving Yards - 153 (Twice, last vs. Pittsburgh 10/25/20)

Long Reception - 91t at Oakland (12/8/19)

Receiving Touchdowns - 2 (Three times, last vs. Houston 10/18/20)

Rushing Attempts - 1 (Three times, last vs. New Orleans

12/22/19)

Rushing Yards - 49 vs. New Orleans (12/22/19)

Long Rush - 49t vs. New Orleans (12/22/19)

Rushing Touchdowns - 1 vs. New Orleans (12/22/19)

Playoff Single-Game Highs

Receptions - 6 vs. Baltimore (1/10/21)

Receiving Yards - 83 vs. Baltimore (1/10/21)

Long Reception - 37 at Kansas City (1/19/20)

Receiving Touchdowns - 1 vs. Baltimore (1/10/21)

Rushing Attempts - 1 at Baltimore (1/11/20)


Rushing Yards - 9 at Baltimore (1/11/20)

Long Rush - 9 at Baltimore (1/11/20)

Additional Career Statistics

Kickoff Returns - 1 for 42-yard touchdown at Indianapolis (11/29/20)

Misc. Tackles - 1 (2019), 1 (2020)



82 BROWN

WIDE RECEIVER • 6'1" • 195 LBS • COLLEGE: MISSISSIPPI STATE ACQUIRED: FREE AGENT - 2021 • NFL EXPERIENCE (NFL/TITANS): 2/1

HOMETOWN: JACKSON, MISS.

GAMES PLAYED/GAMES STARTED: 14/1 (PLAYOFFS: 0/0)



PRO: The Titans signed Fred Brown as a free agent during the 2021 offseason. He arrived in Tennessee with 14 games (one start) of NFL experience, all with the Denver Broncos. After originally entering the NFL as an undrafted free agent with the Indianapolis Colts in 2017, he also spent time with the Los Angeles Rams before joining the Broncos for the 2019 and 2020 campaigns. The 6-foot-1-inch, 195-pounder appeared in 34 total games in three seasons at Mississippi State.

CAREER HIGHLIGHTS:

• In 2019, Brown saw action in 13 games with one start for the Broncos. He caught two passes for 21 yards and also tied for third on the team with five special teams tackles.

TITANS TIDBITS:

• In 2020, Brown donated new jerseys to the football team at his high school alma mater, Jim Hill High School in Jackson, Miss.

CAREER TRANSACTIONS:

- The Jackson, Miss., native was signed by the Indianapolis Colts as an undrafted free agent on June 15, 2017.
- Waived by Indianapolis on Sept. 2, 2017.
- Signed by Indianapolis to the team's practice squad on Sept. 3, 2017.
- Waived by Indianapolis on Sept. 19, 2017.
- Signed by L.A. Rams to the team's practice squad on Sept. 27, 2017.
- Re-signed by the Rams on Jan. 8, 2018.
- Waived by the Rams on Aug. 31, 2018.
- Signed by Denver Broncos on Dec. 31, 2018.
- Waived by Denver on Aug. 31, 2019 and signed to the team's practice squad the following day.
- Signed by Denver from the practice squad to the active roster on Sept. 24, 2019.
- Waived by Denver on Sept. 5, 2020 and signed to the practice squad the following day.
- Re-signed by Denver on Jan. 4, 2021.
- Waived by Denver on Feb. 2, 2021.
- Signed by the Titans as a free agent on May 4, 2021.

SEASON RECAPS:

2020 (1/0 - Denver): Spent the entire season on Denver's practice squad, appearing in one game (Nov. 1 against the Los Angeles Chargers) as a COVID-19 replacement.

2019 (13/1 - Denver): Appeared in 13 games (one start) with Denver, making two catches for 21 yards (10.5 avg.) and tying for third place on the team with five special teams tackles. He spent time on Denver's practice squad before being promoted to the active roster on Sept. 24.

- Against Tennessee (10/13), recorded his first career catch for five yards.
- At Indianapolis (10/27), registered his first career start and hauled in a 16-yard pass.

2018 (0/0): Spent training camp with the Los Angeles Rams but was not on an active roster during the season.

2017 (0/0 - Indianapolis, 0/0 - L.A. Rams): Spent time on the practice squad for the Colts and Rams.

COLLEGE:

- In three seasons at Mississippi State (2013-15), he recorded 50 catches for 785 yards.
- As a junior (2015), saw action in 12 games, tallying 27 receptions for 412 yards and three touchdowns.
- During his sophomore season (2014), recorded three catches for a career-high 69 yards and one touchdown against No. 6 Texas A&M.
- As a redshirt freshman (2013), saw action in eight games and caught five passes for 74 yards.
- Redshirted in 2012.
- Majored in human sciences.

PERSONAL:

- Attended Jim Hill (Jackson, Miss.) High School, where he finished with 419 total receiving yards and five touchdowns as a senior. Also returned 20 kickoffs for 380 yards.
- Ranked the No. 25 overall player in Mississippi by Rivals.com.
- Follow Brown on Twitter at @DowntownFBrown_.
- Son of Ronnie and Janie Brown
- Born Frederick Brown on Dec. 1, 1993 in Jackson, Miss.

						FR	ED B	ROV	VN'S	GAM	E-l	BY-(MA£	E					
2019 Den	ver B	roncos				REC	EIVING			2020 Den	ver B	roncos				REC	EIVING		
Date		Орр.	W/L	P/S	No	Yds	Avg	Lg	TD	Date		Opp.	W/L	P/S	No	Yds	Avg	Lg	TD
Sept 9	@	Oak	L	PS			_			Sept 14		Ten	L	PS				_	
Sept 15		Chi	L	PS						Sept 20	@	Pit	L	PS					
Sept 22	@	GB	L	PS						Sept 27		TB	L	PS					
Sept 29	_	Jax	L	р	0	0	-	-	0	Oct 1	@	NYJ	W	PS					
Oct 6	@	LAC	W	p	0	0	-	-	0	Oct 18	@	NE	W	PS					
Oct 13	_	Ten	W	D	1	5	5.0	5	0	Oct 25	_	KC	L	PS					
Oct 17		KC	ï	p	0	0	-	-	0	Nov 1		LAC	W	р	0	0	-	-	0
Oct 27	@	Ind	ī	S	1	16	16.0	16	0	Nov 8	@	Atl	1	PS	·	·			ŭ
Nov 3	•	Cle	w	р	0	0	-	-	0	Nov 15	@	LV	ī	PS					
Nov 17	@	Min	ï	p	0	0	_		0	Nov 22	•	Mia	w	PS					
Nov 24	@	Buf	ī		0	0			0	Nov 29		NO	1	PS					
Dec 1	w.	LAC	W	p p	0	0	-	-	0	Dec 6	@	KC	Ī	PS					
Dec 1	@	Hou	W		0	0	-	-	0	Dec 13	@	Car	W	PS					
Dec 8	@	KC	VV	p	0	0	-	-	0	Dec 13	w	Buf	V V	PS					
	w		\L	p	-	0	-	-	-		@	LAC	L	PS					
Dec 22		Det	W	р	0	0	-	-	0	Dec 27	@		L						
Dec 29		Oak	W	р	0	0		-	0	Jan 3		LV	L	PS	4	40	40.0	40	
Totals			7-9	13/1	2	21	10.5	16	0	Totals			11-5	2/0	1	12	12.0	12	0


	FRED BROWN'S NFL STATISTICS																	
REGU	LAR SEASON				RECI	EIVING			RUSHING									
Year	Team	GP	GS	No	Yds	Avg	Lg	TD	Att	Yds	Avg	Lg	TD					
2017	Indianapolis	0	0		Pr	actice So	quad											
2019	Denver	13	1	2	21	10.5	16	0	0	0	-	-	0					
2020	Denver	1	0	0	0	-	-	0	0	0	-	-	0					
NFL T	otals	14	1	2	21	10.5	16	0	0	0	-	-	0					

Single-Game Highs

Receptions - 1 (Twice, last at Indianapolis 10/27/19)
Receiving Yards - 16 at Indianapolis (10/27/19)
Long Reception - 16 at Indianapolis (10/27/19)

Additional Statistics

Special Teams Tackles - 5 (2019) Punt Returns - 1 for 0 yards (2019)



55 BROWN

LINEBACKER • 6'0" • 226 LBS • COLLEGE: UCLA

ACQUIRED: 5TH ROUND - 2017 • NFL EXPERIENCE (NFL/TITANS): 5/5

HOMETOWN: LONG BEACH, CALIF.

GAMES PLAYED/GAMES STARTED: 56/33 (PLAYOFFS: 4/2)

PRO: The Titans selected Jayon Brown in the fifth round of the 2017 NFL Draft. He was re-signed by the club as an unrestricted free agent in 2021. The 6-foot, 226-pound defender possesses tremendous speed for the position and excels at covering tight ends and running backs. A three-down linebacker, Brown is one of the Titans' top defensive playmakers and leaders, often serving as the defensive signal caller. In 2019, he ranked third on the team with a career-high 117 tackles after finishing second on the squad with 107 total tackles and six sacks in 2018.

CAREER HIGHLIGHTS:

- In 2020, Brown led the team with 76 tackles through the first 10 games of the season but spent the remainder of the campaign on injured reserve.
- In 2019, Brown started a career-best 14 games and ranked third on the team with a career-high 117 tackles and fourth on squad with nine passes defensed.
- In 2018, Brown finished second on the defense with 107 tackles and six sacks, and his 18 quarterback pressures tied for the second-highest total on the team. He was one of only six NFL linebackers with at least six sacks, one interception, one forced fumble and one fumble recovery during the season.
- Against Indianapolis on Dec. 30, 2018, Brown recorded his first career interception and returned the ball 22 yards for his first career touchdown.
 He later recorded a forced fumble and fumble recovery, and in doing so, he became the third NFL player in 2018 to record an interception for a touchdown, a forced fumble and a fumble recovery in the same game (Bobby Wagner, Khalil Mack). Brown became the first Titans player to accomplish the feat since at least 1993.
- As a rookie in 2017, Brown appeared in every game as the team's nickel linebacker. He registered 67 tackles, which tied for the 10th-highest total by a "Titans era" rookie (1999–present) and ranked fifth among the team's rookie linebackers in that span.

TITANS TIDBITS:

- Brown spent time as a child in the YMCA's after-school care program in Long Beach, Calif., and he is using those experiences to drive his involvement in the Nashville community. He launched the Jayon Brown MVP Program in conjunction with the YMCA's Community Action Program (YCAP), which helps at-risk and underserved youth in the Nashville area by closing the opportunity gap. Each week, Brown's program identifies a student in YCAP who exemplifies the core principles set forth in what he calls the "55 Game Plan." That student receives four tickets to an upcoming Titans game. "I lay out a game plan for them, which is to be a good student in the classroom, listen to your teachers, do your homework, make good choices, and live a healthy lifestyle," Brown said. "And I compare my life to theirs I have to learn the playbook each and every week, be a good teammate, listen to my coaches, be coachable, go home and watch film, be healthy, work out, and play football."
- Brown went to the same California high school, Long Beach Poly, as former Titans great Jurrell Casey. Brown's older brother, Juwuan, was Jurrell's teammate there.
- He likes spending as much time as possible with his dogs, "a mutt named Lou" and a Rottweiler named Kali. He also enjoys puzzles and watching movies
- Former Long Beach Poly and New England Patriots star Willie McGinest is a close friend of the Brown family.
- Brown's younger brother, Joshua, is a defensive end at the University of Arizona, and his two older brothers also played college football. Jason

played linebacker at Idaho, while Juwuan was a defensive lineman at Southern Oregon.

CAREER TRANSACTIONS:

- The Long Beach, Calif., native was selected by the Titans in the fifth round (155th overall) of the 2017 NFL Draft.
- Re-signed by the Titans as an unrestricted free agent on March 23, 2021.

SEASON RECAPS:

2020 (10/10): Started 10 games at linebacker and posted 76 tackles, which led the team when he was placed on injured reserve on Nov. 24. Tied for second on the squad with eight passes defensed. Registered a sack, an interception, five tackles for loss, four quarterback pressures and two forced fumbles. Missed the final six regular season games and the postseason contest while on injured reserve. Led or tied for the team lead in tackles five times in 2020 (at MIN, vs. HOU, vs. PIT, at CIN, vs. CHI). Tied for the team lead in sacks once in 2020 (vs. CHI). Led or tied for the team lead in passes defensed twice in 2020 (vs. PIT, vs. IND).

- At Denver (9/14), started at linebacker and collected five tackles, including a stop for loss. Stonewalled Nick Vannett for a six-yard loss on a short pass in the opening stanza.
- Against Jacksonville (9/20), started at linebacker and posted seven tackles, including a stop for loss, a quarterback pressure and a pass defensed. Broke up a pass intended for Chris Thompson in the first quarter. Dropped Chris Thompson for a three-yard loss on a short pass late in the second quarter.
- At Minnesota (9/27), started at linebacker and led the team with eight tackles with two quarterback pressures and a pass defensed. Broke up a pass intended for Dalvin Cook in the first quarter. Stuffed Alexander Mattison for no gain on a rush off left tackle in the third quarter.
- Against Buffalo (10/13), started at linebacker and tallied five tackles and a forced fumble. Stripped the ball from T.J. Yeldon in the second quarter, but the fumble was recovered by the Bills.
- Against Houston (10/18), started at linebacker and led the team with 10 tackles, including a stop for loss. Teamed with Kevin Byard to stonewall David Johnson for a two-yard loss on a rush off right tackle in the third stanza. Combined with Kenny Vaccaro to stuff Johnson for no gain on a rush up the middle in the fourth quarter.
- Against Pittsburgh (10/25), started at linebacker and tied for the team lead with eight tackles and a career-high four passes defensed, including an interception. Intercepted a Ben Roethlisberger pass that was batted by Jeffery Simmons at the line of scrimmage late in the third quarter. Deflected a pass intended for JuJu Smith-Schuster late in the third stanza. Broke up a pass intended for Smith-Schuster in the fourth quarter. Dislodged a pass intended for Smith-Schuster in the end zone that was then intercepted by Amani Hooker late in the final quarter.
- At Cincinnati (11/1), started at linebacker and led the team with 12 tackles.
 Stuffed Giovani Bernard to no gain on a short pass early in the first quarter.
 Stonewalled Joe Burrow for no gain on a quarterback sneak late in the second stanza. Combined with Rashaan Evans to stop Samaje Perine for a one-yard loss on a rush off right guard in the fourth quarter.
- Against Chicago (11/8), started at linebacker and tallied a team-high 11 tackles, including a sack, a quarterback pressure, a forced fumble and pass defensed. Halted the Bears' opening drive by combining with Jack Crawford to stuff David Montgomery on a fourth-and-one rush in the first quarter. Dropped Nick Foles for a six-yard sack in the second quarter. Deflected a Foles pass in the final stanza. Forced an Anthony Miller fumble that was recovered by Jeffery Simmons in the fourth quarter.
- Against Indianapolis (11/12), started at linebacker and collected seven

tackles and a pass defensed. Defended a tipped pass intended for Nyheim Hines in the second quarter.

 At Baltimore (11/22), started at linebacker and totaled three tackles, including a stop for loss before leaving the game with an injury late in the second quarter. Combined with Desmond King to stuff Mark Ingram II for no gain on a rush off right tackle in the first quarter. Stonewalled Lamar Jackson for a three-yard loss on a run up the middle in the second quarter.

2019 (14/14, 2/2): Started a career-best 14 games at linebacker. Ranked third on the team with a career-high 117 tackles and fourth on squad with nine passes defensed. Also notched a sack, an interception, seven quarterback pressures, four stops for loss and a fumble recovery for a touchdown. Was inactive for two games. Started two postseason games at linebacker and collected eight tackles and a pass defensed. Was inactive for a postseason contest. Led the team in tackles five times in 2019 (vs. IND, at JAX, vs. JAX, at IND, vs. NO). Led or tied for the team lead in passes defensed four times in 2019 (at CLE, vs. TB, at IND, at KC).

At Cleveland (9/8), started at linebacker and collected three tackles, two passes defensed and a quarterback pressure. Deflected a pass intended for Rashard Higgins and the ball was almost intercepted on the opening play from scrimmage in the first quarter. Batted down a pass intended for Demetrius Harris midway through the second quarter.

- Against Indianapolis (9/15), started at linebacker and led the team with 10 tackles, while adding a pass defensed. Teamed with Rashaan Evans to stuff Marlon Mack for no gain on a rush off right guard late in the fourth quarter.
- At Jacksonville (9/19), started at linebacker and led the team with 11 tackles, including a stop for loss and a quarterback pressure. Teamed with Jurrell Casey to stuff Leonard Fournette for no gain on a rush up the middle in the second quarter.
- At Atlanta (9/29), started at linebacker and registered nine tackles, a sack, three quarterback pressures, a stop for loss and a pass defensed. Tipped a pass intended to Julio Jones in the second quarter. Halted a Falcons' drive by dropping Matt Ryan for a one-yard sack on fourth-and-four late in the final stanza.
- Against Buffalo (10/6), started at linebacker and notched eight tackles.
 Ended a Bills' drive by stopping Josh Allen for a one-yard rush on fourth-and-two in the first quarter.
 Stuffed T.J. Yeldon for no gain on a short pass early in the second quarter.
- At Denver (10/13), started at linebacker and recorded a tackle before leaving the game early in the first quarter with an injury.
- Against Tampa Bay (10/27), started at linebacker and tallied seven tackles and tied for the team lead with a career-best three passes defensed. Broke up a pass intended for Dare Ogunbowale in the second stanza. Knocked out a pass intended for Peyton Barber along the sideline in the third quarter.
- Against Jacksonville (11/24), started at linebacker and led the team with a career-high 16 tackles with a quarterback pressure.
- At Indianapolis (12/1), started at linebacker and led the team with 10 tackles and a pass defensed. Broke up a pass intended for Jack Doyle in the fourth quarter.
- At Oakland (12/8), started at linebacker and amassed seven tackles, a stop for loss and a fumble recovery returned for a touchdown. Flew over the line and stuffed Alec Ingold for a one-yard loss on a first-and-goal rush from the one-yard line late in the second quarter. Scooped up a Darren Waller fumble along the sideline that was forced by Tye Smith and raced 47 yards for a touchdown early in the fourth quarter.
- Against Houston (12/15), started at linebacker and totaled 11 tackles and an interception. Halted a potential Texans' scoring drive by intercepting a Deshaun Watson pass in the end zone after it was initially batted in the air by Jeffery Simmons at the line of scrimmage.
- Against New Orleans (12/22), started at linebacker and led the team with 11 tackles, including a stop for loss and a quarterback pressure. Stopped Alvin Kamara for a two-yard loss on a short pass late in the second quarter.
- At New England (1/4), started at linebacker and posted three tackles before leaving the game in the second quarter with an injury. Combined with Rashaan Evans to stonewall Sony Michel for no gain on a rush off right tackle in the opening quarter.
- At Kansas City (1/19), started at linebacker and registered five tackles and a pass defensed. Broke up a pass intended for Damien Williams in the third quarter.

2018 (16/9): Played in all 16 games with nine starts at linebacker. Ranked second on the squad with 107 tackles and six sacks and tied for second on the team with 18 quarterback pressures. Collected six tackles for loss, an interception he returned for a touchdown, seven passes defensed, two

forced fumbles, a fumble recovery and a special teams tackle. Led the team in tackles three times (vs. PHI, at BUF, at LAC). Led or tied for the team lead in sacks five times (vs. PHI, at BUF, at LAC, at DAL, vs. NYJ). Tied for the team lead in passes defensed four times (vs. PHI, at IND, vs. NYJ, vs. IND). Tied for the team lead in quarterback pressures twice (at BUF, vs. NYJ). Made his first career NFL start at linebacker against Philadelphia (9/30/18).

- Against Philadelphia (9/30), made his first career start at linebacker and led the team with 11 tackles, including a sack, a stop for loss, four quarterback pressures and a pass defensed. Combined with Jurrell Casey to stonewall Jay Ajayi for no gain on a rush off right end early in the second quarter. Teamed with Brian Orakpo to stuff Wendell Smallwood for a three-yard loss on a short pass late in the second stanza. Dropped Carson Wentz for a 10-yard sack on the first play of the fourth quarter.
- At Buffalo (10/7), started at linebacker and led the team with 11 tackles, a sack, two stops for loss and two quarterback pressures. Sniffed out an end around and stopped Ray-Ray McCloud for a three-yard loss in the first quarter. Forced the Bills to settle for a field goal by sacking Josh Allen for a five-yard loss on third-and-five late in the third quarter.
- At Los Angeles Chargers in London (10/21), saw action as a reserve at linebacker and led the team with eight tackles, including a sack, a stop for loss and a quarterback pressure. Sacked Philip Rivers for a one-yard loss late in the third quarter. Stuffed Austin Ekeler for no gain on a rush off left tackle in the final stanza.
- At Dallas (11/5), saw significant action as a reserve at linebacker and posted four tackles, including a sack, forced fumble and a quarterback pressure. Stonewalled Ezekiel Elliott for a three-yard loss on a rush off right guard in the first quarter. Ended a Cowboys' drive by strip-sacking Dak Prescott on third-and-13 and the loose ball was recovered by Wesley Woodyard at the Dallas 40-yard line.
- Against New England (11/11), started at linebacker and notched four tackles, a half sack and a quarterback pressure. Ended a Patriots' drive by combining with Wesley Woodyard to sack Tom Brady for a five-yard loss on third-and-nine on the opening drive of the third quarter.
- At Houston (11/26), saw action as a reserve at linebacker and recorded seven tackles, including a half sack, a stop for loss and a quarterback pressure. Halted a Texans' drive by combining with Derrick Morgan to drop Deshaun Watson for an 11-yard sack on third-and-two in the first quarter.
- Against N.Y. Jets (12/2), started at linebacker and tallied five tackles, including a sack, a quarterback pressure and a pass defensed. Dropped Josh McCown for a one-yard sack in the third quarter. Deflected a pass intended for Chris Herndon in the third quarter. Halted a Jets' drive by stuffing Trenton Cannon for no gain on a run off right end late in the fourth quarter.
- At N.Y. Giants (12/16), played as a reserve at linebacker and posted three tackles and a pass defensed in the Titans' first shutout win since 2000. Broke up a pass intended for Evan Engram late in the second quarter.
- Against Indianapolis (12/30), started at linebacker and registered nine tackles, an interception returned for a score, another pass defensed, a forced fumble and a fumble recovery. Became the third NFL player in 2018 to record an interception for a touchdown, a forced fumble and a fumble recovery in the same game. Brown became the first Titans player to accomplish the feat since at least 1993. Intercepted an Andrew Luck pass that was intended for Nyheim Hines and raced 22 yards for a touchdown in the second quarter. Halted a Colts' drive by breaking up a third-and-one pass intended for Eric Ebron in the second quarter. Stunted a potential Colts' scoring drive by forcing and recovering a Marlon Mack fumble in the second quarter.

2017 (16/0, 2/0): Played in all 16 games as a reserve linebacker in his rookie campaign and posted 67 tackles, 1.5 sacks, six quarterback pressures, two tackles for loss, four passes defensed, a fumble recovery and two special teams tackles. Saw action in both postseason contests and notched five tackles and a pass defensed. Appeared in his first career NFL game against Oakland (9/10/17). Tied for the team lead in sacks once (at SF). Tied for the team lead in passes defensed twice (at JAX, vs. IND). Tied for the team lead in special teams tackles twice (vs. SEA, at PIT).

- Against Oakland (9/10), played as a reserve at linebacker in his NFL debut and posted four tackles. Stuffed Michael Crabtree for no gain on a short pass in the third quarter.
- Against Indianapolis (10/16), recorded four tackles and a team-high two passes defensed. Ended a Colts' drive by breaking up a third-and-five pass intended for Jack Doyle in the third quarter. Defended a third-and-20 pass intended for Doyle in the fourth stanza.
- Against Baltimore (11/5), collected a then-career-best six tackles.

- At Pittsburgh (11/16), notched five tackles, including a stop for loss. Tied for the team lead with a special teams tackle on coverage units. Stopped Le'Veon Bell for a one-yard loss on a short pass in the second quarter.
- At Indianapolis (11/26), registered three tackles, including a half sack and two quarterback pressures. Halted a Colts' drive by combining with Derrick Morgan to sack Jacoby Brissett for a three-yard sack on third-and-12 in the first quarter.
- At Arizona (12/10), tallied a season-high seven tackles.
- At San Francisco (12/17), posted five tackles, including a sack, two quarterback pressures and a stop for loss. Stuffed Carlos Hyde for no gain on a rush off right end late in the second quarter. Dropped Jimmy Garoppolo for a sack in the fourth quarter.
- Against Jacksonville (12/31), tallied two tackles and a fumble recovery.
 Recovered a Keelan Cole fumble that was forced by Adoree' Jackson late in the second quarter.
- At Kansas City (1/6), recorded three tackles in his first career postseason game.

COLLEGE:

- In four seasons at UCLA (2013-16), Brown appeared in 49 games with 21 starts and totaled 220 tackles, three sacks, nine tackles for loss, three interceptions, 15 passes defensed, one forced fumble and four fumble recoveries. He started 21 games over his final two seasons and totaled nine games with double-digit tackles.
- As a senior (2016), played and started 12 games and led the Bruins with 119 tackles, which tied for 16th on the all-time school single-season list. Added 2.5 sacks, seven tackles for loss (ranked third on team), three interceptions (ranked third on team), 23 passes defensed and two fumble recoveries. Named first-team All-Pac-12 Conference. Ranked ninth in the country and led the Pac-12 with 9.9 total tackles per game. Tied for 10th in the Pac-12 in interceptions. Became the first UCLA player with 100 tackles

in a season since Eric Kendricks (149) in 2014.

- As a junior (2015), saw action in 12 games with nine starts, entering the starting lineup after an injury to Myles Jack. Went on to lead the team with 93 tackles and ranked second on the squad with six passes defensed.
- As a sophomore (2014), saw action in 12 games, primarily as a special teams player. Credited with two tackles on the year. Returned five kickoffs for 42 total yards.
- As a freshman (2013), appeared in all 13 games as a special teams player and reserve linebacker and made six tackles on the season.
 Presented with the John Boncheff, Jr. Award for Rookie of the Year on special teams at the team's annual banquet. Earned a spot on the Athletic Director's Academic Honor Roll.
- Graduated from UCLA in spring 2017 with a degree in political science.

PERSONAL:

- Attended Long Beach (Calif.) Poly High School, where he became a
 three-star recruit according to Scout.com and Rivals.com. Ranked as the
 No. 87 outside linebacker in the nation according to Scout.com and the No.
 17 OLB in the West. Rated as ESPN.com's No. 122 outside linebacker in
 the nation and the No. 156-rated recruit in the state of California. Earned
 PrepStar All-West Region honors.
- As a senior, helped lead his team to 12-4 and was credited with 112 tackles and 11.5 tackles for loss. Named CIF Pac-5 Division Defensive Player of the Year, a first-team All-CIF Pac-5 Division selection and Long Beach Press-Telegram's Dream Team.
- List of favorites: (TV show) "Game of Thrones"; (movies) "Interstellar" and "Friday"; (musicians) Future and Rae Sremmurd; (food) Mexican food; and (guilty pleasure) Flamin' Hot Cheetos.
- Follow Brown on Twitter and Instagram at @JayonBrown12.
- Born Jayon Lee Brown on Feb. 26, 1995 in Long Beach, Calif.

JAYON BROWN'S GAME-BY-GAME																																			
2017 Tennessee Titans 2019 Tennessee Titans																																			
Date	Opp		P/S	Tot S	Solo A	Asst	Sk	- Yds	QBP	TFL	Int - Y	Yds -	TD F	D F	F FR	- Yds	SnT	Date	Opp		P/S	Tot S	Solo /	A e e t	Sk	- Yds	QBP	TEI	Int -	Vde -	TD I	ם חפ	E ED	- Yds	SnT
Sept 10	Oak	L	D	4	3	1	0.0	0.0	0	0	0	0	0		0 () ()		Sept 8	@ Cle	W	S	3	2	1	0.0	0.0	1	0	0	1 u 3	0		0 0		0
Sept 17	@ Jax	W	D	3	1	2	0.0	0.0	0	0	0	0	0	1	0 () 0	0	Sept 15	Ind	ï	S	10	8	2	0.0	0.0	0	0	0	0	0	1	0 0	•	0
Sept 24	Sea	W	D	5	3	2	0.0	0.0	0	0	0	0	0	0	0 () 0	1	Sept 19	@ Jax	Ĺ	S	11	9	2	0.0	0.0	1	1	0	0	0	0	0 0	0	0
Oct 1	@ Hou	Ĺ	p	5	3	2	0.0	0.0	1	0	0	0	0	0	0 () 0	0	Sept 29	@ Atl	W	S	9	6	3	1.0	1.0	3	1	0	0	0	1	0 0	0	0
Oct 8	@ Mia	L	p	1	1	0	0.0	0.0	0	0	0	0	0	0	0 () 0	0	Oct 6	Buf	ï	S	8	7	1	0.0	0.0	0	0	0	0	0	0	0 0	0	0
Oct 16	Ind	W	p	4	2	2	0.0	0.0	1	0	0	0	0	2	0 () 0	0	Oct 13	@ Den	Ē	S	1	1	0	0.0	0.0	0	0	0	0	0	0	0 0	0	0
Oct 22	@ Cle	W	p	5	3	2	0.0	0.0	0	0	0	0	0	0	0 () 0	0	Oct 20	LAC	W	IA	•		-	• • •	• • •	•	-		•	•			•	•
Nov 5	Bal	W	p	6	5	1	0.0	0.0	0	0	0	0	0	0	0 () 0	0	Oct 27	TB	W	S	7	7	0	0.0	0.0	0	0	0	0	0	3	0 0	0	0
Nov 12	Cin	W	p	6	4	2	0.0	0.0	0	0	0	0	0	0	0 () 0	0	Nov 3	@ Car	Ĺ	S	9	7	2	0.0	0.0	0	0	0	0	0		0 0		
Nov 16	@ Pit	L	р	5	3	2	0.0	0.0	0	1	0	0	0	0	0 (0 (1	Nov 10	KC	W	IA														
Nov 26	@ Ind	W	p	3	1	2	0.5	1.5	2	0	0	0	0	0	0 (0 (0	Nov 24	Jax	W	S	16	11	5	0.0	0.0	1	0	0	0	0	0	0 0	0	0
Dec 3	Hou	W	p	1	0	1	0.0	0.0	0	0	0	0	0	1	0 () 0	0	Dec 1	@ Ind	W	S	10	7	3	0.0	0.0	0	0	0	0	0	1	0 0	0	0
Dec 10	@ Ari	L	p	7	3	4	0.0	0.0	0	0	0	0	0	0	0 (0 (0	Dec 8	@ Oak	W	S	7	3	4	0.0	0.0	0	1	0	0	0	0	0 1	47t	0
Dec 17	@ SF	L	p	5	5	0	1.0	0.0	2	1	0	0	0	0	0 () 0	0	Dec 15	Hou	Ĺ	S	11	8	3	0.0	0.0	0	0	1	0	0	1	0 0	0	0
Dec 24	LAR	L	p	5	3	2	0.0	0.0	0	0	0	0	0	0	0 (0 (0	Dec 22	NO	L	S	11	10	1	0.0	0.0	1	1	0	0	0	0	0 0	0	0
Dec 31	Jax	W	p	2	2	0	0.0	0.0	0	0	0	0	0	0	0 1	0	0	Dec 29	@ Hou	W	S	4	3	1	0.0	0.0	0	0	0	0	0	0	0 0	0	0
Totals		9-7	16/0	67	42	25	1.5	1.5	6	2	0	0	0	4	0 1	0	2	Totals		9-7	14/14	117	89	28	1.0	1.0	7	4	1	0	0	9	0 1	47t	0
Playoffs																		Playoffs																	
Jan 6	@ KC	W	р	3	2	1	0.0	0.0	0	0	0	0	0	0	0 (0 (0	Jan 4	@ NE	W	S	3	3	0	0.0	0.0	0	0	0	0	0	0	0 0	0	0
Jan 13	@ NE	L	p	2	2	0	0.0	0.0	0	0	0	0	0	1	0 (0	0	Jan 11	@ Bal	W	IA														
Totals		1-1	2/0	5	4	1	0.0	0.0	0	0	0	0	0	1	0 (0	0	Jan 19	@ KC	L	S	5	5	0	0.0	0.0	0	0	0	0	0	1	0 0	0	0
																		Totals		2-1	2/2	8	8	0	0.0	0.0	0	0	0	0	0	1	0 0	0	0
2018 Ten	2018 Tennessee Titans																																		
Date	Date Opp W/L P/S Tot Solo Asst Sk - Yds QBP TFL Int - Yds -TD PD FF FR - Yds SpT 2020 1														2020 Te	nnessee '	Titan	S																	
Sept 9	@ Mia	L	р	6	5	1	0.0	0.0	0	0	0	0	0	•	0 () 0	•	Date	Opp	W/L		Tot S	Solo A	Asst	Sk	- Yds	QBP	TFL	Int -	Yds -	TD I	PD F	F FR	- Yds	SpT
Sept 16	Hou	W	р	4	2	2	0.0	0.0	2	0	0	0	0	-	0 () 0	-	Sept 14	@ Den	W	S	5	2	3	0.0	0.0	0	1	0	0	0	0	0 0	•	0
Sept 23	@ Jax	W	р	6	5	1	0.0	0.0	0	1	0	0	0	0	0 () 0		Sept 20	Jax	W	S	7	3	4	0.0	0.0	1	1	0	0	0	1	0 0	0	0
Sept 30	Phi	W	S	11	9	2	1.0	10.0	4	1	0	0	0	1	0 () 0	-	Sept 27	@ Min	W	S	8	6	2	0.0	0.0	2	0	0	0	0	1	0 0	0	0
Oct 7	@ Buf	L	S	11	8	3	1.0	3.0	2	2	0	0	0	0	0 () 0	-	Oct 13	Buf	W	S	5	3	2	0.0	0.0	0	0	0	0	0	0	1 0	0	0
Oct 14	Bal	L	S	8	4	4	0.0	0.0	2	0	0	0	0	0	0 () 0	-	Oct 18	Hou	W	S	10	4	6	0.0	0.0	0	1	0	0	0	0	0 0	0	0
Oct 21	@ LAC		р	8	7	1	1.0	1.0	1	1	0	0	0	0	0 () 0	-	Oct 25	Pit	L	S	8	7	1	0.0	0.0	0	1	0	0	0	4	0 0	0	0
Nov 5	@ Dal	W	р	4	3	1	1.0	2.0	1	0	0	0	0	0	1 () 0	-	Nov 1	@ Cin	L	S	12	7	5	0.0	0.0	0	0	0	0	0	0	0 0	0	0
Nov 11	NE	W	S	4	2	2	0.5	2.5	1	0	0	0	0	0	0 () 0	-	Nov 8	Chi	W	S	11	6	5	1.0	6.0	1	1	0	0	0	1	1 0	0	0
Nov 18	@ Ind	L	S	7	4	3	0.0	0.0	0	0	0	0	0	1	0 (0	-	Nov 12	Ind	L	S	7	5	2	0.0	0.0	0	0	0	0	0		0 0	0	0
Nov 26	@ Hou	L	p	6	4	2	0.5	5.5	1	1	0	0	0	0	0 () 0	-	Nov 22	@ Bal	W	S	3	2	1_	0.0	0.0	0	1	0	0	0	0	0 0	0	0
Dec 2	NYJ	W	S	5	4	1	1.0	1.0	1	0	0	0	0	1	0 () 0	-	Nov 29	@ Ind					Р	Placed	on injur	ed rese	rve or	n Nov.	24, 2	020				
Dec 6	Jax	W	S	6	4	2	0.0	0.0	3	0	0	0	0	1	0 () 0	-	Dec 6	Cle																
Dec 16	@ NYG		p	3	3	0	0.0	0.0	0	0	0	0	0		0 (-	Dec 13	@ Jax																
Dec 22	Was	W	S	9	6	3	0.0	0.0	0	0	0	0	0	•	0 (Dec 20	Det																
Dec 30	Ind	L	S	9	6	3	0.0	0.0	0	0	1	22	1	2	1 1	7		Dec 27	@ GB																
Totals		9-7	16/9	107	76	31	6.0	25.0	18	6	1	22	1	7	2 1	1 7	1	Jan 3	@ Hou		404-			•		• •		-		_	_	_			
																		Totals		7-3	10/10	76	45	31	1.0	6.0	4	5	1	0	0	8	2 0	0	0

	JAYON BROWN'S NFL STATISTICS																		
REGU	LAR SEASON		TAC	KLES						INT	ERCE	PTIOI	NS	FUN					
Year	Team	GP GS		Tot	Solo	Solo Asst		Yds	QBP	TFL	No	Yds	Lg	TD	PD	FF	FR	Yds	SpT
2017	Tennessee	16	0	67	42	25	1.5	1.5	6	2	0	0	0	0	4	0	1	0	2
2018	Tennessee	16	9	107	76	31	6.0	25.0	18	6	1	22	22t	1	7	2	1	7	1
2019	Tennessee	14	14	117	89	28	1.0	1.0	7	4	1	0	0	0	9	0	1	47t	0
2020	Tennessee	10	10	76	45	31	1.0	6.0	4	5	1	0	0	0	8	2	0	0	0
NFL T	otals	56	33	367	252	115	9.5	33.5	35	17	3	22	22t	1	28	4	3	47t	3
PLAY	OFFS			TAC	KLES						INT	ERCE	PTIOI	NS		FUN	/IBLE	S	
Year	Team	GP	GS	Tot	Solo	Asst	Sk	Yds	QBP	TFL	No	Yds	Lg	TD	PD	FF	FR	Yds	SpT
2017	Tennessee	2	0	5	4	1	0.0	0.0	0	0	0	0	0	0	1	0	0	0	0
2019	Tennessee	2	2	8	8	0	0.0	0.0	0	0	0	0	0	0	1	0	0	0	0
NFL Totals		4	2	13	12	1	0.0	0.0	0	0	0	0	0	0	2	0	0	0	0

Single-Game Highs

9/23/18)


Tackles - 16 vs. Jacksonville (11/24/19)
Sacks - 1 (Eight times, last vs. Chicago 11/8/20)
Interceptions - 1 (Three times, last vs. Pittsburgh 10/25/20)
Quarterback Pressures - 4 vs. Philadelphia (9/30/18)
Passes Defensed - 4 vs. Pittsburgh (10/25/20)
Forced Fumble - 1 (Four times, last vs. Chicago 11/8/20)
Fumble Recovery - 1 (Three times, last at Oakland 12/8/19)
Special Teams Tackles - 1 (Three times, last at Jacksonville

Playoff Single-Game Highs

Tackles - 5 at Kansas City (1/19/20)
Passes Defensed - 1 (Twice, last at Kansas City 1/19/20)

Additional Statistics

Touchdowns - 2 (22-yard interception return vs. Indianapolis, 12/30/18; 47-yard fumble return at Oakland, 12/8/19)



31 BYARD

SAFETY • 5'11" • 212 LBS • COLLEGE: MIDDLE TENNESSEE STATE ACQUIRED: 3RD ROUND - 2016 • NFL EXPERIENCE (NFL/TITANS): 6/6

HOMETOWN: LITHONIA, GA.

GAMES PLAYED/GAMES STARTED: 80/71 (PLAYOFFS: 6/6)



Captain: 2019, 2020



Pro Bowl: 2017



Community Man of the Year: 2020

PRO: The Titans selected Kevin Byard with the first pick of the third round in the 2016 NFL Draft, and he is now considered one of the top safeties in the NFL. Following his second season, during which he tied for the NFL lead in interceptions (eight) and led the NFL in total takeaways (10), he was named first-team Associated Press All-Pro and earned his first Pro Bowl berth. From 2017 through 2019, no player had more interceptions than Byard, who totaled 17. The 5-foot-11-inch, 212-pound defender was named a team captain for the defense for the first time in 2019. A product of Middle Tennessee State University, Byard has a reputation as a sideline-to-sideline, ball-hawking safety who plays with tremendous intelligence and effort.

CAREER HIGHLIGHTS:

- In 2020, Byard was named the team's Walter Payton Man of the Year for his work in the community.
- Byard led the team and set a career-high in 2020 with 111 tackles.
- From 2017 through 2020, Byard ranked second in the NFL with 18 interceptions, behind only Miami's Xavien Howard.
- From 2017 through 2019, Byard led the NFL with 17 interceptions.
- In 2019, Byard led the team in interceptions (five) for the third consecutive season, while starting every contest for the third consecutive season.
- In 2018, Byard led the team with four interceptions and ranked third on the team with 96 tackles and 10 passes defensed.
- In 2017, Byard was named to the Pro Bowl and earned first-team Associated Press All-Pro honors after tying Detroit's Darius Slay for the NFL lead with eight interceptions. He added a pair of fumble recoveries to pace the league with 10 total takeaways.
- His eight interceptions in 2017 tied for seventh in franchise history and made up the highest total by any franchise player since Oilers cornerback Richard Johnson picked off eight passes in 1990.
- In 2016, Byard saw action in all 16 games with seven starts and compiled 63 tackles, a sack, five tackles for loss, three quarterback pressures, four passes defensed and 10 special teams tackles. His seven starts were the most by a Titans rookie safety since Michael Griffin (10) in 2007.

TITANS TIDBITS:

- In July 2020, Byard was named the official spokesperson for the United Way of Greater Nashville. His first order of business was to participate in the organization's virtual Stuff the Bus school supply drive.
- During the 2020 season, Byard assisted his wife, Clarke, in the unintentional home birth of their son, Kevin Leon Byard IV. 'It's one of those deals where we just couldn't make it to the hospital,' Byard said. 'We weren't planning on having the baby at the house.' Byard said Clarke started having mild contractions on the evening of August 23. Around 10:30 p.m., she woke up and things escalated quickly. Then, she started having more severe contractions while on the bathroom floor. The baby was due on August 24th. 'I kind of got up, I wasn't really panicking, but I was scrambling to get some clothes on, helping her try to get dressed,' Byard recalled. 'Her mom was downstairs, so I called her up.' Byard then got the car ready, as Clarke started moving around. Byard called the doula and said, 'meet us at the hospital,' but with things changing, it became, 'meet us at the house.' With the doula being 30 minutes away from the Byard's home, she provided instructions. The first: 'Let's try and get her in the bathtub.' But by this time, Byard said his son's 'head was already poking out.' At this point, Byard said his wife was on her hands and knees. 'The (doula) said, "Tell her to start pushing, the baby is coming," Byard recalled. 'His face was pointing upward, so I could see his face was real purple. I was nervous about that, so the doula told me to support his head.' About

10 or 15 minutes later, he was holding Kevin IV in his arms. 'Once he got his head out, his shoulders and everything just kind of slipped out,' Byard said. 'And I kind of caught him in my arms. He waited about five seconds, he coughed about two or three times, and started crying.' Byard has said it is a story he will be able to tell his son for the rest of his days.

- Byard credits his mother, Artina Stanley, for much of his success. Following a divorce when Byard was in ninth grade, his mother moved with the children from Philadelphia to Atlanta. Although it was a financial struggle, Stanley worked long hours to make sure her children received what they needed. Byard claims he and his older brother "had to grow up really fast" as they helped their mother with taking care of the younger kids in the family. In May 2020, Byard was able to accomplish a goal of helping to purchase his mother her "forever home."
- During the 2019 offseason, Byard hosted 200-plus youngsters at the inaugural Kevin Byard Football Camp at Ensworth School. He plans to hold the camp—which is free—every year.
- The Titans had an inside track in their scouting of Byard. Titans general manager Jon Robinson received glowing reports on Byard from his friend and MTSU recruiting coordinator Steve Ellis. When Robinson was a linebackers coach at Nicholls State, Ellis was one of his pupils, and the two remained close through the years. Additionally, Patrick Callaway, college scout for the Titans, was Byard's high school teammate.
- Byard says his football role models are Ed Reed, Brian Dawkins and Troy Polamalu.
- Byard has aspirations to travel the world, and his bucket list includes setting foot on every continent.

CAREER TRANSACTIONS:

• The Lithonia, Ga., native was selected by the Titans in the third round (64th overall) of the 2016 NFL Draft.

SEASON RECAPS:

2020 (16/16, 1/1): Started all 16 games at safety and led the team with a career-high 111 tackles. Posted an interception, two quarterback pressures, a stop for loss, seven passes defensed and a forced fumble. Started the postseason contest and collected five tackles and a pass defensed. Ranks second in the NFL with 18 regular season interceptions since the beginning of the 2017 season. Led or tied for the team lead in tackles four times in 2020 (at DEN, vs. IND, at JAX, at GB). Led or tied for the team lead in passes defensed three times in 2020 (at DEN, at CIN, vs. DET). Tied for the team lead in quarterback pressures once in 2020 (at CIN).

- At Denver (9/14), started at safety and led the team with nine tackles. Also posted his first career forced fumble and a pass defensed. Gave the Titans offense great field position by forcing a Melvin Gordon III fumble that was recovered by Jeffery Simmons at the Broncos' 23-yard line early in the second quarter. Stuffed Gordon III for no gain on a rush off left end in the final stanza. Broke up a pass intended for Noah Fant late in the fourth quarter.
- At Minnesota (9/27), started at safety and registered four tackles and a pass defensed. Sealed the victory by popping loose a deep pass intended for Adam Thielen that was then intercepted by Amani Hooker late in the fourth quarter.
- Against Houston (10/18), started at safety and produced eight tackles. Stopped Brandin Cooks for no gain on a short pass near the goalline in the third quarter. Teamed with Jayon Brown to stonewall David Johnson for a two-yard loss on a rush off right tackle in the third stanza.
- Against Indianapolis (11/12), started at safety and led the team with 10

tackles. Teamed with Kenny Vaccaro to stuff Jonathan Taylor for no gain on a rush off left guard in the third quarter.

- At Baltimore (11/22), started at safety and totaled seven tackles and a pass defensed. Broke up a pass intended for Mark Andrews in the end zone in the first quarter.
- At Jacksonville (12/13), started at safety and led the team with 11 tackles.
- Against Detroit (12/20), started at safety and produced 11 tackles, including his first interception of the season, a stop for loss and another pass defensed. Teamed with David Long Jr. to stuff Adrian Peterson for a one-yard loss on a rush off left guard in the first quarter. Broke up a pass intended for T.J. Hockenson late in the first quarter. Intercepted a Chase Daniel pass intended for Danny Amendola late in the fourth quarter.
- At Green Bay (12/27), started at safety and tied for the team lead with nine tackles
- Against Baltimore (1/10) in the Wild Card game, started at safety and posted five tackles, a pass defensed and a quarterback pressure. Ended a Ravens' drive by breaking up a third-and-five pass intended for Mark Andrews in the first quarter.

2019 (16/16, 3/3): Started all 16 games for the third consecutive season and led the team and tied for fourth in the NFL with five interceptions. Tied for second on the squad with 10 passes defensed. Also posted 91 tackles, including two stops for loss, a quarterback pressure and five special teams tackles. Also caught one pass for 11 yards in 2019. Started all three postseason contests and registered 20 tackles, an interception and a special teams tackle. Led or tied for the team lead in passes defensed four times (at ATL, vs. BUF, at IND, at HOU).

- At Cleveland (9/8), collected seven tackles and an interception. Intercepted a Baker Mayfield pass intended for Odell Beckham Jr. and returned it 28 yards early in the fourth quarter.
- At Atlanta (9/29), registered eight tackles and a team-best two passes defensed. Broke up a pass intended for Austin Hooper late in the third quarter.
- Against Buffalo (10/6), notched seven tackles and two passes defensed, including an interception. Set up the Titans' touchdown by intercepting a Josh Allen third-and-five pass in the third quarter. Halted a Bills' drive by knocking down a third-and-six pass intended for Dawson Knox late in the third quarter.
- At Denver (10/13), recorded three tackles and an interception. Notched a special teams tackle on coverage units. Halted a Broncos' drive by intercepting Joe Flacco's deep pass intended for Noah Fant and returning it 25 yards in the third quarter.
- Against L.A. Chargers (10/20), posted eight tackles and a pass defensed.
 Posted his first career reception on a fake punt. Halted the Chargers' opening drive by breaking up a fourth-and-two pass intended for Hunter Henry. Extended the Titans' opening scoring drive with an 11-yard reception from Brett Kern on the fake punt on fourth-and-eight in the opening stanza.
- Against Jacksonville (11/24), notched a season-high 11 tackles and a special teams tackle on coverage units.
- At Indianapolis (12/1), posted four tackles, an interception and a quarterback pressure. Intercepted a Jacoby Brissett pass and returned it 21 yards to the Colts' 14-yard line setting up a Titans' field goal in the third quarter.
- At Houston (12/29), recorded six tackles and an interception. Intercepted an A.J. McCarron pass intended for Jordan Akins late in the fourth quarter.
 At New England (1/4), posted five tackles. Tied for the team lead with a special teams tackle on coverage units.
- At Baltimore (1/11), recorded 11 tackles and an interception. Intercepted a Lamar Jackson pass intended for Mark Andrews and returned it 31 yards setting up the Titans' opening touchdown in the first quarter. Stuffed Andrews for no gain on a short pass in the right flat early in the fourth quarter.
- At Kansas City (1/19), registered four tackles.

2018 (16/16): Started all 16 games for the second consecutive season and led the team with four interceptions. Ranked third on the team with 96 tackles and 10 passes defensed. Collected two sacks, four quarterback pressures and six special teams tackles. Also posted a 66-yard touchdown pass on a fake punt. Led the team in tackles once (vs. WAS). Tied for the team lead in passes defensed six times (at MIA, vs. PHI, at DAL, vs. NE, at NYG, vs. WAS). Tied for the team lead in quarterback pressures once (vs. NYJ). Tied for the team lead in sacks once (at NYG). Set a career-high with 16 tackles against Washington (12/22/18).

 Against Houston (9/16), tallied four tackles. Gave the Titans a 7-0 lead with a 66-yard touchdown pass to Dane Cruikshank on a fake punt early in

the first quarter. It was the longest touchdown pass by a defensive player in the Super Bowl era. Byard became the first primarily defensive player in franchise history to record a touchdown pass. Posted a special teams stop on coverage units.

- Against Philadelphia (9/30), tied a then career-high with 10 tackles, and added a quarterback pressure and a pass defensed.
- Against Baltimore (10/14), amassed five tackles, an interception and two quarterback pressures. Registered two special teams stops on coverage units. Teamed with Jayon Brown to stop Hayden Hurst for no gain on a jet sweep in the first quarter. Collected his first interception of the season on a Joe Flacco pass that was deflected by Logan Ryan late in the second quarter.
- At Dallas (11/5), posted five tackles with an interception. Stuffed Ezekiel Elliott for a one-yard loss on a rush off right end early in the first quarter. Halted a potential Cowboys' scoring drive by intercepting a pass intended for Amari Cooper in the back of the end zone in the first quarter.
- Against New England (11/11), notched five tackles and two passes defensed. Halted a Patriots' drive by knocking down a third-and-four pass intended for Jacob Hollister in the third quarter.
- Against Jacksonville (12/6), amassed three tackles, including a sack and a quarterback pressure. Ended a Jaguars' drive by sacking Cody Kessler for an eight-yard loss on third-and-nine in the first quarter.
- At N.Y. Giants (12/16), posted three tackles, including a sack, an interception and another pass defensed in the Titans' first shutout win since 2000. Collected a special teams tackle on coverage units. Ended the first half by sacking Eli Manning for a 10-yard loss on third-and-10. Halted a potential Giants' scoring drive by intercepting an Eli Manning pass intended for Russell Shepard on third-and-20 in the third quarter. Sealed the shutout by breaking up a fourth-and-goal pass intended for Evan Engram late in the fourth quarter.
- Against Washington (12/22), led the team with a career-best 16 tackles, an interception and another pass defensed. Broke up a deep pass over the middle intended for Michael Floyd in the third quarter. Intercepted a Josh Johnson third-and-three pass intended for Josh Doctson late in the fourth quarter.

2017 (16/16, 2/2): Selected first-team Associated Press All-Pro at safety and named to his first career Pro Bowl. Started all 16 games and tied for the NFL lead with eight interceptions. Ranked second on the team with 18 passes defensed and third on the squad with a career-high 87 tackles. Notched three quarterback pressures, four tackles for loss and two fumble recoveries. Started both postseason contests and led the team with 16 tackles. Named AFC Defensive Player of the Week after tallying eight tackles and two interceptions against Jacksonville (12/31/17). Named AFC Defensive Player of the Week after tying a single-game franchise record with three interceptions at Cleveland (10/22/17). His eight interceptions in 2017 were the most by any franchise player since Oilers cornerback Richard Johnson picked off eight passes in 1990. Collected his first career NFL interception at Houston (10/1/17). Tied a career-high with 10 tackles at Houston (10/1/17). Led or tied for the team lead in passes defensed six times (at JAX, at HOU, at CLE, vs. CIN, at PIT, vs. JAX).

- At Jacksonville (9/17), collected nine tackles and a pass defensed. Combined with Derrick Morgan to stonewall Leonard Fournette for no gain on a rush off left end in the second quarter. Halted a Jaguars' drive by batting down a pass intended for Marcedes Lews on third-and-14 in the third quarter.
- At Houston (10/1), tied a career-high with 10 tackles while posting a teambest two passes defensed, including his first career interception. Broke up a pass intended for DeAndre Hopkins in the second quarter. Halted a potential Texans' scoring drive by intercepting a Deshaun Watson pass intended for DeAndre Hopkins just before halftime.
- At Miami (10/8), totaled four tackles, including two stops for loss and a fumble recovery. Stuffed Jarvis Landry for no gain on a short pass in the first quarter. Recovered a Jay Ajayi fumble that was forced by Adoree' Jackson and returned it six yards in the second quarter. Stuffed Ajayi for a one-yard loss on a rush off right guard in the final stanza.
- At Cleveland (10/22), named AFC Defensive Player of the Week after posting two tackles, including a stop for loss and a career-high three interceptions. Tied a single-game franchise record with three interceptions and the feat had only happened nine previous times in team annals. Stonewalled Duke Johnson for a three-yard loss on a short pass in the second quarter. Halted a potential Browns' scoring drive by intercepting a DeShone Kizer pass intended for Rashard Higgins late in the second quarter. Intercepted Kizer for a second time by jumping in front of a pass intended for Bryce Treggs early in the third quarter. Collected his third

interception of the afternoon by picking off a Cody Kessler pass intended for David Njoku on third-and-13 in the fourth quarter.

- Against Baltimore (11/5), collected six tackles, two interceptions and another pass defensed. With three interceptions at Cleveland and two interceptions against the Ravens, became the first player in franchise history to record five interceptions in a two-game span. Intercepted a Joe Flacco pass intended for Breshad Perriman after Logan Ryan deflected the ball in the first quarter. Hauled in his second interception of the afternoon by picking off a deep pass intended for Benjamin Watson early in the third quarter. Batted down a deep pass intended for Mike Wallace in the end zone late in the fourth quarter.
- At Indianapolis (11/26), registered four tackles and a fumble recovery. Set up the Titans' first touchdown by pouncing on a Marlon Mack fumble on the Colts' four-yard line in the third quarter.
- Against Jacksonville (12/31), named AFC Defensive Player of the Week after tallying eight tackles and two interceptions. Picked off a Blake Bortles pass intended for Allen Hurns on third-and-nine early in the fourth quarter. Sealed the victory by intercepting a Bortles pass intended for James O'Shaughnessy with 10 seconds left in the game.
- At Kansas City (1/6), started at safety and recorded six tackles in his first career postseason game. Stuffed Kareem Hunt for no gain on a short pass in the left flat in the second quarter.
- At New England (1/13), started at safety and finished second on the team with 10 tackles. Teamed with Avery Williamson to stop James White for no gain on a rush up the middle early in the second quarter.

2016 (16/7): Played in all 16 games with seven starts as a rookie and finished fifth on the team with 63 tackles. Ranked second on the squad with 10 special teams tackles. Collected a sack, five tackles for loss, three quarterback pressures and four passes defensed. Led or tied for the team lead in tackles twice in 2016 (at SD, vs. GB). Tied for the team lead in passes defensed twice in 2016 (vs. IND, at SD). Led or tied for the team lead in special teams tackles seven times in 2016 (vs. MIN, at DET, at MIA, vs. JAX, at SD, at CHI, vs. DEN). Appeared in his first career NFL game against Minnesota (9/11/16). Made his first NFL start at safety against Green Bay (11/13/16).

- Against Minnesota (9/11), made his NFL debut as a reserve safety and collected four tackles, including a stop for loss. Notched a special teams tackle on coverage units. Burst through the line and stuffed Adrian Peterson for a five-vard loss on a rush off right tackle at the end of the third quarter.
- Against Jacksonville (10/27), played significant snaps as a reserve at safety and posted five tackles, including two stops for loss. Tied for the team lead with a special teams tackle. Pounced on Chris Ivory for no gain after the running back recovered his own fumble late in the first quarter.
 Stuffed Blake Bortles for a one-yard loss on a rush off left end in the final quarter.
- At San Diego (11/6), saw significant action as a reserve at safety and tied for the team lead with a career-best 10 tackles, including a stop for loss and a pass defensed. Tied for the team lead with a special teams tackle on coverage units. Ended a Chargers' drive by breaking up a third-and-two pass intended for Antonio Gates late in the second quarter. Stuffed Melvin Gordon for a two-yard loss on a rush off left guard late in the second quarter.
- Against Green Bay (11/13), made his first career NFL start at safety and notched a team-leading nine tackles, including a sack. Ended a Packers' drive by registering his first career sack when he dropped Aaron Rodgers for an eight-yard loss on third-and-eight in the opening stanza.
- At Chicago (11/27), started at safety and registered seven tackles. Led the team with two special teams tackles on coverage units. Defended a deep pass intended for Cameron Meredith in the fourth quarter.
- Against Denver (12/11), started at safety and collected five tackles, two quarterback pressures and a pass defensed. Tied for the team lead with a special teams stop.
- Against Houston (1/1), started at safety and registered five tackles, including a stop for loss and a pass defensed. Broke up a pass intended for Alfred Blue in the first quarter. Stuffed Jonathan Grimes for no gain on a rush off left tackle on the final play of the first quarter. Stuffed Alfred Blue for no gain on a third-and-goal rush off right tackle in the fourth quarter.

COLLEGE:

During a four-year career at Middle Tennessee State, he appeared in 49 games and notched 46 starts at safety. He set school records with 19 career interceptions, 377 interception return yards and four interception returns for touchdowns. He finished sixth in MTSU history with 312 career tackles.

- In 49 career games, he had a hand in 25 turnovers (19 interceptions, five forced fumbles and one fumble recovery). Had 17 additional career passes defensed and five tackles for loss. He was twice named first-team All-Conference USA.
- As a senior (2015), appeared in 12 games with nine starts as a permanent team captain. Ranked fourth on the team with 66 tackles and led the squad with four interceptions and six additional pass breakups. Ranked second among safeties with 718 snaps played. Named first-team All-Conference USA for the second consecutive season. Against North Texas on Nov. 21, 2015, he set the Middle Tennessee State record with his 18th career interception. He picked off another pass the following week to finish his career with 19 interceptions.
- As a junior (2014), played and started all 12 games and led the team with six interceptions. Ranked fourth on the team with 66 tackles, including three tackles for loss, and added four pass breakups, two forced fumbles and a blocked kick. Ranked seventh nationally and first in Conference USA in interceptions. Played a team-high 980 snaps. Named first-team All-Conference USA.
- As a sophomore (2013), played and started all 13 games. Registered a career-best 106 tackles to finish second on the team. Led the team with five interceptions. Also finished with an additional five pass breakups, a forced fumble and a fumble recovery. Equaled his own school mark with two interceptions returned for touchdowns. Led the team with 996 snaps played. Voted honorable mention All-Conference USA.
- As a redshirt freshman (2012), started all 12 games and led the team with four interceptions. Tied for third on the team with 74 tackles and added two pass breakups, two forced fumbles and a hurry. Equaled the school record with two interception returns for touchdowns and set the single-season record for interception return yards with 167. Led the entire team with 925 total snaps played and had 80 or more snaps four times. Named FWAA Freshman All-American, second-team All-SBC. Against Troy (11/24), forced three turnovers in win with two interceptions and a forced fumble to go with a pass breakup and six tackles. Second pick went for 77 yards and game-winning score late in fourth quarter. Named the SBC Defensive Player of the Week and the College Performance Awards National Defensive Back of the Week.
- As a freshman (2011), redshirted.
- Graduated in May 2015 with a degree in liberal studies.

- He splits time between Nashville and Lithonia, Ga., with his wife, Clarke, their daughter, Eliana, and their son, Kevin Leon Byard IV.
- Attended M.L. King (Lithonia, Ga.), where as a senior he totaled 94 tackles, two interceptions, two blocked punts, and two fumble recoveries on defense. On offense, he recorded 35 receptions for 723 yards and six touchdowns, as well as 245 rushing yards and two rushing touchdowns. Also returned 12 kickoffs for 350 yards and a touchdown.
- Voted Class AAAAA first-team all-state by the Atlanta Journal Constitution and the Associated Press. Earned all-region honors on offense and defense, while also garnering all-area and all-county accolades.
- · Also lettered in track as a high school athlete.
- Byard has three brothers and three sisters and is the second oldest of the group.
- List of favorites: (TV show) "Martin"; (movie) "Wolf of Wall Street" and "Paid in Full"; (musician or band) Future; (food) Philadelphia cheesesteaks and hot wings; (childhood sports teams) Philadelphia 76ers; (athlete as a child) Allen Iverson; and (guilty pleasure) late-night snacks.
- Follow Byard on Twitter at @KevinByard.
- Follow Byard on Instagram at @kb31_savage.
- Born Kevin Leon Byard Jr. on Aug. 17, 1993 in Philadelphia, Pa.

KEVIN BYARD'S GAME-BY-GAME											
2016 Tennessee Titans	Nov 26 @ Hou L S 4 2 2 0.0 0.0 0 0 0 0 0 0 0 0 1										
Date Opp W/L P/S Tot Solo Asst Sk - Yds QBP TFL Int - Yds -TD PD FF FR - Yds SpT	Dec 2 NYJ W S 5 2 3 0.0 0.0 1 0 0 0 0 0 0 0 1										
Sept 11 Min L p 4 3 1 0.0 0.0 0 1 0 0 0 0 0 0 1	Dec 6 Jax W S 3 2 1 1.0 8.0 1 0 0 0 0 0 0 0 0										
Sept 18 @ Det W p 2 2 0 0.0 0.0 0 0 0 0 0 0 0 0 0 2 Sept 25 Oak L p 3 3 0 0.0 0.0 0 0 0 0 0 0 0 0 0 1	Dec 16 @ NYG W S										
Oct 2 @ Hou L p 1 1 0 0.0 0.0 0 0 0 0 0 0 0 0 0 0	Dec 22 Was W S 16 10 6 0.0 0.0 0 0 1 1 0 2 0 0 0 0 Dec 30 Ind L S 10 6 4 0.0 0.0 0 0 0 0 0 0 0 0 0 0										
Oct 9 @ Mia W p 2 2 0 0.0 0.0 0 0 0 0 0 0 0 0 1	Totals 9-7 16/16 96 64 32 2.0 18.0 4 0 4 1 0 10 0 0 6										
Oct 16 Cle W p 2 2 0 0.0 0.0 0 0 0 0 0 0 0 0 0											
Oct 23 Ind L p 0 0 0 0.0 0.0 0 0 0 0 1 0 0 0 0	2019 Tennessee Titans										
Oct 27 Jax W p 5 3 2 0.0 0.0 0 2 0 0 0 0 0 0 1 Nov 6 @ SD L p 10 5 5 0.0 0.0 0 1 0 0 0 1 0 0 0 1	Date Opp W/L P/S Tot Solo Asst Sk - Yds QBP TFL Int- Yds -TD PD FF FR- Yds SpT Sept 8 © Cle W S 7 3 4 0.0 0.0 0 0 1 28 0 1 0 0 0 0										
Nov 13 GB W S 9 7 2 1.0 8.0 0 0 0 0 0 0 0 0 0 0	Sept 15 Ind L S 4 4 0 0.0 0.0 0 0 0 0 0 0 0 0 0 1										
Nov 20 @ Ind L S 2 1 1 0.0 0.0 0 0 0 0 0 0 0 0 0	Sept 19 @ Jax L S 5 4 1 0.0 0.0 0 1 0 0 0 0 0 0 0										
Nov 27 @ Chi W S 7 4 3 0.0 0.0 0 0 0 0 0 0 0 0 2	Sept 29 @ Atl W S 8 5 3 0.0 0.0 0 0 0 0 2 0 0 0 0										
Dec 11 Den W S 5 3 2 0.0 0.0 2 0 0 0 1 0 0 0 1	Oct 6 Buf L S 7 5 2 0.0 0.0 0 0 1 5 0 2 0 0 0 0										
Dec 18 @ KC W S	Oct 13 @ Den L S 3 3 0 0.0 0.0 0 0 1 25 0 1 0 0 0 1										
Jan 1 Hou W S 5 2 3 0.0 0.0 0 1 0 0 0 1 0 0 0 0	Oct 20 LAC W S 8 4 4 0.0 0.0 0 0 0 0 0 1 0 0 0 0 O O O O O O O O O										
Totals 9-7 16/7 63 42 21 1.0 8.0 3 5 0 0 0 4 0 0 0 10	Nov 3 @ Car L S 6 3 3 0.0 0.0 0 0 0 0 0 1 0 0 0 1										
	Nov 10 KC W S 6 5 1 0.0 0.0 0 0 0 0 0 0 0 0 0										
2017 Tennessee Titans	Nov 24 Jax W S 11 4 7 0.0 0.0 0 0 0 0 0 0 0 0 1										
Date Opp W/L P/S Tot Solo Asst Sk - Yds QBP TFL Int-Yds -TD PD FF FR-Yds SpT Sept 10 Oak L S 9 7 2 0.0 0.0 1 0	Dec1 @ Ind W S										
Sept 17 @ Jax W S 9 8 1 0.0 0.0 0 0 0 0 0 1 0 0 0 0 0 0	Dec 8 @ Oak W S 8 5 3 0.0 0.0 0 0 0 0 0 0 0 0 0 0 0 0 0 0 0										
Sept 24 Sea W S 1 0 1 0.0 0.0 1 0 0 0 1 0 0 0 0	Dec 22 NO L S 3 3 0 0.0 0.0 0 0 0 0 0 0 0 0 1										
Oct 1 @ Hou L S 10 5 5 0.0 0.0 0 0 1 7 0 2 0 0 0 0	Dec 29 @ Hou W S 6 4 2 0.0 0.0 0 0 1 0 0 1 0 0 0										
Oct 8 @ Mia L S 4 3 1 0.0 0.0 0 2 0 0 0 0 1 6 0	Totals 9-7 16/16 91 57 34 0.0 0.0 1 2 5 79 0 10 0 0 0 5										
Oct 16 Ind W S 3 3 0 0.0 0.0 0 0 0 0 0 0 0 0 0 0 0 O O O O	Playoffs										
Oct 22 @ Cle W S 2 2 0 0.0 0.0 0 1 3 60 0 3 0 0 0 0 Nov 5 Bal W S 6 4 2 0.0 0.0 0 0 2 33 0 3 0 0 0 0	Jan 4 @ NE W S										
Nov 12 Cin W S 5 3 2 0.0 0.0 0 1 0 0 0 2 0 0 0 0	Jan 19 @ KC L S 4 3 1 0.0 0.0 0 0 0 0 0 0 0 0 0										
Nov 16 @ Pit L S 1 1 0 0.0 0.0 0 0 0 0 3 0 0 0 0	Totals 2-1 3/3 20 15 5 0.0 0.0 0 0 1 31 0 1 0 0 0 1										
Nov 26 @ Ind W S 4 3 1 0.0 0.0 0 0 0 0 0 0 1 0 0											
Dec 3 Hou W S 8 6 2 0.0 0.0 0 0 0 0 0 1 0 0 0 0 0 0 0 0 0 0	2020 Tennessee Titans										
Dec 10 @ Ari L S 6 4 2 0.0 0.0 0 0 0 0 0 0 0 0 0 0 0 0 0 0 0	Date Opp W/L P/S Tot Solo Asst Sk - Yds QBP TFL Int - Yds - TD PD FF FR - Yds SpT Sept 14 @ Den W S 9 8 1 0.0 0.0 0 0 0 0 1 1 0 0										
Dec 24 LAR L S 6 4 2 0.0 0.0 1 0 0 0 0 0 0 0 0	Sept 20 Jax W S 3 2 1 0.0 0.0 0 0 0 0 0 0 0 0 0										
Dec 31 Jax W S 8 7 1 0.0 0.0 0 0 2 30 0 2 0 0 0 0	Sept 27 @ Min W S 4 1 3 0.0 0.0 0 0 0 0 1 0 0 0 0										
Totals 9-7 16/16 87 64 23 0.0 0.0 3 4 8 130 0 18 0 2 6 0	Oct 13 Buf W S 2 2 0 0.0 0.0 0 0 0 0 1 0 0 0										
Playoffs Jan 6 @ KC W S 6 5 1 0.0 0.0 0 0 0 0 0 0 0 0 0	Oct 18 Hou W S 8 6 2 0.0 0.0 0 0 0 0 0 0 0 0 0 0 0 0 0 0 0										
Jan 6 @ KC W S 6 5 1 0.0 0.0 0 0 0 0 0 0 0 0 0 0 Jan 13 @ NE L S 10 9 1 0.0 0.0 0 0 0 0 0 0 0 0 0 0	Oct 25 Pit L S 6 6 0 0.0 0.0 0 0 0 0 0 0 0 0 0 0 0 0 Nov 1 @ Cin L S 7 4 3 0.0 0.0 1 0 0 0 0 1 0 0 0 0										
Totals 1-1 2/2 16 14 2 0.0 0.0 0 0 0 0 0 0 0 0 0 0	Nov8 Chi W S 7 4 3 0.0 0.0 1 0 0 0 0 0 0 0 0										
	Nov 12 Ind L S 10 6 4 0.0 0.0 0 0 0 0 0 0 0 0 0										
2018 Tennessee Titans	Nov 22 @ Bal W S 7 5 2 0.0 0.0 0 0 0 0 1 0 0 0										
Date Opp W/L P/S Tot Solo Asst Sk -Yds QBP TFL Int-Yds -TD PD FF FR-Yds SpT Sept 9 @ Mia L S 5 4 1 0.0 0	Nov 29 @ Ind W S 7 7 0 0.0 0.0 0 0 0 0 0 0 0 0 0 0										
Sept 9 @ Mia L S 5 4 1 0.0 0.0 0	Dec 6 Cle L S 6 4 2 0.0 0.0 0 0 0 0 0 0 0 0 0 0 0 0 Dec 13 @ Jax W S 11 8 3 0.0 0.0 0 0 0 0 0 0 0 0 0 0 0										
Sept 23 @ Jax W S 2 1 1 0.0 0.0 0 0 0 0 0 0 0 0 0 0 0	Dec 20 Det W S 11 6 5 0.0 0.0 0 1 1 0 0 2 0 0 0 0										
Sept 30 Phi W S 10 7 3 0.0 0.0 1 0 0 0 1 0 0 0 0	Dec 27 @ GB L S 9 6 3 0.0 0.0 0 0 0 0 0 0 0 0 0										
Oct 7 @ Buf L S 7 6 1 0.0 0.0 0 0 0 0 0 0 0 0 0	Jan 3 @ Hou W S 4 4 0 0.0 0.0 0 0 0 0 0 0 0 0 0 0										
Oct 14 Bal L S 5 2 3 0.0 0.0 1 0 1 0 0 1 0 0 0 2 Oct 21 @ LAC L S 4 2 2 0.0 0.0 0 0 0 0 0 0 0 0 0 0	Totals 11-5 16/16 111 79 32 0.0 0.0 2 1 1 0 0 7 1 0 0 0										
Oct 21 @ LAC L S	Playoffs Jan 10 Bal L S 5 2 3 0.0 0.0 1 0 0 0 1 0										
Nov11 NE W S 5 4 1 0.0 0.0 0 0 0 0 2 0 0 0 0	Totals 0-1 1/1 5 2 3 0.0 0.0 1 0 0 0 1 0 0 0 0										
Nov 18 @ Ind L S 8 7 1 0.0 0.0 0 0 0 0 0 0 0 0 0											

					KE	VIN	BYA	RD'	S NF	L ST	ATI	STIC	S						
REGU	LAR SEASON	ı		TAC	KLES						INT	ERCE	PTIO	NS		FUN	/BLES	S	
Year	Team	GP	GS	Tot	Solo	Asst	Sk	Yds	QBP	TFL	No	Yds	Lg	TD	PD	FF	FR	Yds	SpT
2016	Tennessee	16	7	63	42	21	1.0	8.0	3	5	0	0	Ō	0	4	0	0	0	10
2017	Tennessee	16	16	87	64	23	0.0	0.0	3	4	8	130	33	0	18	0	2	6	0
2018	Tennessee	16	16	96	64	32	2.0	18.0	4	0	4	1	1	0	10	0	0	0	6
2019	Tennessee	16	16	91	57	34	0.0	0.0	1	2	5	79	28	0	10	0	0	0	5
2020	Tennessee	16	16	111	79	32	0.0	0.0	2	1	1	0	0	0	7	1	0	0	0
NFL T	otals	80	71	448	306	142	3.0	26.0	13	12	18	210	33	0	49	1	2	6	21
																		_	

PLAY	OFFS			TAC	KLES						INT	ERCE	PTIO	NS		FUN	/IBLE	S	
Year	Team	GP	GS	Tot	Solo	Asst	Sk	Yds	QBP	TFL	No	Yds	Lg	TD	PD	FF	FR	Yds	SpT
2017	Tennessee	2	2	16	14	2	0.0	0.0	0	0	0	0	Ō	0	0	0	0	0	0
2019	Tennessee	3	3	20	15	5	0.0	0.0	0	0	1	31	31	0	1	0	0	0	1
2020	Tennessee	1	1	5	2	3	0.0	0.0	1	0	0	0	0	0	1	0	0	0	0
NFL T	otals	6	6	41	31	10	0.0	0.0	1	0	1	31	31	0	2	0	0	0	1

Single-Game Highs

Tackles - 16 vs. Washington (12/22/18) Interceptions - 3 at Cleveland (10/22/17)

Sacks - 1 (Three times, last at N.Y. Giants 12/16/18)

Tackles for Loss - 2 (Twice, last at Miami 10/8/17)

Quarterback Pressures - 2 vs. Denver (12/11/16)

Forced Fumble - 1 at Denver (9/14/20)

Fumble Recovery - 1 (Twice, last at Indianapolis 11/26/17)
Passes Defensed - 3 (Three times, last at Pittsburgh 11/16/17)

Special Teams Tackles - 2 (Three times, last at Pittsburgh 11/16/1

. 10/14/18)

Playoff Single-Game Highs

Tackles - 11 at Baltimore (1/11/20) Interceptions - 1 at Baltimore (1/11/20)

Passes Defensed - 1 (Twice, last vs. Baltimore 1/10/21) Special Teams Tackles - 1 at New England (1/4/20)

Additional Statistics

Pass Attempts - 1 for 66 yards and a touchdown vs. Houston (9/16/18)

Receptions - 1 for 11 yards vs. L.A. Chargers (10/20/19)



97 COLEY

DEFENSIVE TACKLE • 6'1" • 300 LBS • COLLEGE: FLORIDA ATLANTIC ACQUIRED: FREE AGENT - 2021 • NFL EXPERIENCE (NFL/TITANS): 5/1

HOMETOWN: MIRAMAR, FLA.

GAMES PLAYED/GAMES STARTED: 44/31 (PLAYOFFS: 0/0)

PRO: The Titans signed free agent Trevon (truh-VON) Coley during the 2021 offseason to add experience to the defensive line rotation. The 6-foot-1-inch, 300-pounder has appeared in 44 games with 31 starts over four seasons with the Cleveland Browns (2017-18), Indianapolis Colts (2019), and Arizona Cardinals (2020). He has totaled 100 tackles, 3.5 sacks, 14.0 tackles for loss, two passes defensed, seven quarterback hurries and two forced fumbles over his career. The Miramar, Fla., native played four seasons at Florida Atlantic (2012-15), and started all 48 games.

CAREER HIGHLIGHTS:

• In 2017, Coley started a career-high 15 games and tallied career-best marks in tackles (41), sacks (2.0), tackles for loss (seven), quarterback hurries (four) and passes defensed (two).

TITANS TIDBITS:

- · Coley started collecting pens in high school.
- · Coley has supported anger management for My Cause My Cleats.
- Cousin, Rohan Davey, played quarterback for the New England Patriots from 2002-04.

CAREER TRANSACTIONS:

- The Miramar, Fla., native originally signed with the Baltimore Ravens as a rookie free agent following the 2016 NFL Draft.
- Waived by the Ravens on Aug. 29, 2016.
- Signed by the Washington Football Team to the team's practice squad on Nov. 30, 2016.
- Waived by Washington on Dec. 13, 2016.
- Signed by the Cleveland Browns to the team's practice squad on Dec. 15, 2016.
- Waived by the Browns on Sept. 1, 2019.
- Signed by the Ravens to the team's practice squad on Sept. 3, 2019.
- Signed by the Indianapolis Colts to the team's active roster off of the Ravens practice squad on Oct. 1, 2019.
- Signed with the Arizona Cardinals on March 25, 2020.
- Waived by the Cardinals on Sept. 5, 2020 and signed to the team's practice squad a day later.
- Signed by the Cardinals to the team's active roster off of the practice squad on Nov. 14, 2020.
- Waived by the Cardinals on Dec. 12, 2020.
- Claimed by the New York Jets off waivers from the Cardinals on Dec. 14, 2020.
- Signed by the Titans on June 3, 2021.

SEASON RECAPS:

2020 (6/2 - Arizona; 0/0 - N.Y. Jets): Saw action in six games with two starts for the Cardinals and tallied 14 tackles, one sack, three tackles for loss and two quarterback hurries. Waived by the Cardinals during Week 15 and claimed by the New York Jets but did not appear in a game.

 At New England (11/29), started at defensive tackle and recorded four tackles, one sack, one tackle for loss and one quarterback hurry.

2019 (7/0 - Indianapolis; 0/0 - Baltimore): Appeared in seven contests and posted six tackles. Was inactive for four games. Did not play in one contest. Spent Weeks 1-4 on the Baltimore Ravens practice squad before being signed to the Colts active roster.

• At Jacksonville (12/29), tallied a season-high three tackles.

2018 (16/14 - Cleveland): Saw action in all 16 games and made 14 starts. Amassed 39 tackles, 0.5 sack, four tackles for loss, one quarterback hurry and one fumble recovery.

- Against Baltimore (10/7), started at defensive tackle and posted four tackles, 0.5 sack, one tackle for loss, one quarterback hurry and one fumble recovery.
- At Tampa Bay (10/21), registered the club's first safety since 2014 on a one-yard tackle for loss.
- At Houston (12/2), recorded a career-high seven tackles.

2017 (15/15 - Cleveland): Appeared in 15 contests made a career-high 15 starts at defensive tackle. Totaled 41 tackles, two sacks, seven tackles for loss, four quarterback hurries, two passes defensed and one fumble recovery. Was inactive for one game.

- Against Cincinnati (10/1), posted four tackles, one sack, one tackle for loss and one quarterback hurry.
- Against Baltimore (12/17), notched three tackles, one sack, one tackle for loss and one quarterback hurry.

2016 (0/0 - Washington; 0/0 - Cleveland): Spent time on the practice squads of the Washington Football Team and Cleveland Browns.

COLLEGE:

- Played four seasons at Florida Atlantic (2012-15) and started all 48 games played. Totaled 195 tackles, 12.5 sacks and one interception.
- As a senior (2015), started all 12 games and amassed 66 tackles, two passes defensed and two fumble recoveries. Earned All-Conference USA first team recognition, was named team captain, and was named team MVP
- As a junior (2014), started all 12 games and posted 53 tackles, the most of any defensive lineman on the team. Also notched 4.0 sacks, two passes defensed, one interception and one fumble recovery.
- As a sophomore (2013), started all 12 games and posted 37 tackles and 3.5 sacks.
- As a freshman (2012), started all 12 games and tallied 39 tackles and 1.5 sacks.
- · Graduated from Florida Atlantic with a degree in sociology.

- Attended Miramar (Fla.) High School where he earned second-team allstate recognition, first-team all-county honors, and was a team captain for the state championship runner up team.
- Son of Albert and Myrtle Coley.
- Follow Coley on Instagram @trex_13 and on Twitter @TrevonColey.
- Born Trevon Coley on July 13, 1994 in Miramar, Fla.

Veterans and Draft Picks Tennessee Titans 2021 Media Guide

TREVON COLEY'S DEFENSIVE GAME-BY-GAME 2017 Cleveland Browns 2019 Baltimore Ravens, Indianapolis Colts																שפ	33	:N5I	VE	G/	MA	ΙΞ÷	В		5/4	W	-								
2017 Cle	veland E	Browns																2019 Ba	Itimore R	aven	s, India	napoli	is Co	olts											
Date	Opp	W/L I		Tot So	olo A	sst	Sk	- Yds	QBP	TFL	Int -	Yds -	TD F	PD I	FF	R - Yds	SpT	Date	Opp	W/L	P/S	Tot S	olo	Asst	Sk	- Yds	QBP	TFL	Int -	Yds ·	-TD	PD	FF F	R - Yo	s SpT
Sept 10	Pit	L :	S	1	1	0	0.0	0.0	0	0	0	0	0	0	0	0 0	0	Sept 8	@ Mia	W	PS														
Sept 17	@ Bal	L :	S	4	4	0	0.0	0.0	0	0	0	0	0	0	0	1 7	0	Sept 15	Ari	W	PS														
Sept 24	@ Ind	L :	S	5	2	3	0.0	0.0	0	1	0	0	0	0	0	0 0	0	Sept 22	@ KC	L	PS														
Oct 1	Cin	L :	S	4	2	2	1.0	4.0	1	1	0	0	0	0	0	0 0	0	Sept 29	Cle	L	PS														
Oct 8	NYJ	L :	S	1	0	1	0.0	0.0	0	0	0	0	0	0	0	0 0	0				Sign	ned to	the I	ndiana	apolis	Colts ac	tive ros	ter on	Oct.	1, 20	19				
Oct 15	@ Hou	L :	S	1	1	0	0.0	0.0	0	1	0	0	0	0	0	0 0	0	Oct 6	@ KC	WE)NP °														
Oct 22	Ten	L :	S	3	1	2	0.0	0.0	0	0	0	0	0	0	0	0 0	0	Oct 20	Hou	W	IA														
Oct 29	Min	L I	Α															Oct 27	Den	W	D	0	0	0	0.0	0.0	0	0	0	0	0	0	0	0	0 0
Nov 12	@ Det	L S	S	2	1	1	0.0	0.0	0	1	0	0	0	2	0	0 0	0	Nov 3	@ Pit	L	D	0	0	0	0.0	0.0	0	0	0	0	0	0	0	0	0 0
Nov 19	Jax	L :	S	4	2	2	0.0	0.0	0	0	0	0	0	0	0	0 0	0	Nov 10	Mia	Ĺ	D	0	0	0	0.0	0.0	0	0	0	0	0	0	0	0	0 0
Nov 26	@ Cin	L S	S	3	2	1	0.0	0.0	0	0	0	0	0	0	0	0 0	0	Nov 17	Jax	W	D	1	1	0	0.0	0.0	0	0	0	0	0	0	0	0	0 0
Dec 3	@ LAC	L S	S	4	3	1	0.0	0.0	1	1	0	0	0	0	0	0 0	0	Nov 21	@ Hou	Ĺ	ΙÁ			-					-		-	-			
Dec 10	GB	L :	S	2	0	2	0.0	0.0	0	0	0	0	0	0	0	0 0	0	Dec 1	Ten	Ĺ	IA														
Dec 17	Bal	L :	S	3	2	1	1.0	9.0	1	1	0	0	0	0	0	0 0	0	Dec 8	@ TB	Ĺ	IA														
Dec 24	@ Chi	L :	S	1	1	0	0.0	0.0	1	0	0	0	0	0	0	0 0	0	Dec 16	@ NO	Ĺ	D	1	1	0	0.0	0.0	0	0	0	0	0	0	0	0	0 0
Dec 31	@ Pit	L :	S	3	2	1	0.0	0.0	0	1	0	0	0	0	0	0 0	0	Dec 22	Car	W	D	1	1	0	0.0	0.0	0	0	0	0	0	0	0	0	0 0
Totals		0-16 1	5/15	41	24	17	2.0	13.0	4	7	0	0	0	2	0	1 7	0	Dec 29	@ Jax	ï	D	3	0	3	0.0	0.0	0	0	0	0	0	0	0		0 0
																		Totals	0 00	7-9	7/0	6	3	3	0.0	0.0	0	0	0	0	0	0	0		0 0
2018 Cle	veland E	Browns																																	
Date	Opp	W/L I	P/S	Tot So	olo A	sst	Sk	- Yds	QBP	TFL	Int -	Yds -	TD F	PD I	FF	R - Yds	SpT	2020 Ar	zona Car	dinal	s, N.Y.	Jets													
Sept 9	Pit	T	S	3	1	2	0.0	0.0	0	0	0	0	0	0	0	0 0	0	Date	Opp	W/L	P/S	Tot S	olo	Asst	Sk	- Yds	QBP	TFL	Int -	Yds -	-TD	PD	FF F	R - Yo	s SpT
Sept 16	@ NO	L	S	3	1	2	0.0	0.0	0	0	0	0	0	0	0	0 0	0	Sept 13	@ SF	W	PS														
Sept 20	NYJ	W S	S	2	1	1	0.0	0.0	0	0	0	0	0	0	0	0 0	0	Sept 20	Was	W	PS														
Sept 30	@ Oak	L :	S	4	1	3	0.0	0.0	0	0	0	0	0	0	0	0 0	0	Sept 27	Det	L	PS														
Oct 7	Bal	W S	S	4	1	3	0.5	2.0	1	1	0	0	0	0	0	1 0	0	Oct 4	@ Car	L	PS														
Oct 14	LAC	L :	S	2	2	0	0.0	0.0	0	1	0	0	0	0	0	0 0	0	Oct 11	@ NYJ	W	PS														
Oct 21	@ TB	L :	S	1	1	0	0.0	0.0	0	1	0	0	0	0	0	0 0	0	Oct 19	@ Dal	W	р	3	1	2	0.0	0.0	0	0	0	0	0	0	0	0	0 0
00121	@ Pit	L :	S	3	2	1	0.0	0.0	0	0	0	0	0	0	0	0 0	0	Oct 25		W (O	Γ) p	1	0	1	0.0	0.0	0	0	0	0	0	0	0	0	0 0
Oct 28	₩ FIL		S	3	2	1	0.0	0.0	0	0	0	0	0	0	0	0 0	0	Nov 8	Mia	Ĺ	PS														
	KC	L	0	U				0.0	0	Λ	0	0	0	0	0	0 0	0	Nov 15	Buf	W	р	3	2	1	0.0	0.0	1	2	0	0	0	0	0	0	0 0
Oct 28	_		S	0	0	0	0.0	0.0	U	U	•						^	Nov 19	@ Sea	- 1	Ś	2	2	0	0.0	0.0	0	۸	0			^	۸	0	0 0
Oct 28 Nov 4	KC	W			0	0	0.0	0.0	0	0	0	0	0	0	0	0 0	0											U	U	U	U	U	U		
Oct 28 Nov 4 Nov 11	KC Atl	W S	S		0 1 1	-			-	0	0	0	0	0	0	0 0	0	Nov 29	@ NE	Ĺ	S	4	3	1	1.0	2.0	1	1	0	0	0	0	0	0	0 0
Oct 28 Nov 4 Nov 11 Nov 25	KC Atl @ Cin	W S	S p		0 1 1 0	0	0.0	0.0	0	0 0	0 0	0 0 0	0 0	0 0	0	-	•		@ NE	L	-	4	3	1		2.0	1	1	0	0	0	0	0	•	0 0
Oct 28 Nov 4 Nov 11 Nov 25 Dec 2	KC Atl @ Cin @ Hou	W S	S p S		0 1 1 0 2	0	0.0	0.0	0	0 0 0 0	0 0 0 0	0 0 0	0 0 0	0 0 0	0 0 0	0 0	0	Nov 29 Dec 6		L	S p	4 1 by the	1	•	0.0		1	1 0 Arizon	0 0 0 a on I	0 0 0 Dec.	0 0 0 14, 2	0 0 0	0	•	
Oct 28 Nov 4 Nov 11 Nov 25 Dec 2 Dec 9	KC Atl @ Cin @ Hou Car	W S	S p S	0 1 7 1	1 1 0	0 6 1	0.0 0.0 0.0	0.0 0.0 0.0	0 0	0 0 0 1	0 0 0 0 0	0 0 0 0	0 0 0 0	0 0 0 0	0 0 0 0	0 0	0	Dec 6	@ NE LAR		S p aimed b		1	•	0.0	2.0	1	1 0 Arizon	0 0 0 a on I	0 0 0 Dec.	0 0 0 14, 2	0 0 0 020	0	•	
Oct 28 Nov 4 Nov 11 Nov 25 Dec 2 Dec 9 Dec 15	KC Atl @ Cin @ Hou Car @ Den	W S	S p S p	0 1 7 1 4	1 1 0 2	0 6 1 2	0.0 0.0 0.0 0.0	0.0 0.0 0.0 0.0	0 0 0 0	0 0 0 0 1 0	0 0 0 0 0 0	0 0 0 0 0	0 0 0 0 0	0 0 0 0 0	•	0 0 0 0 0 0	0 0		@ NE	W	S p aimed b		1	•	0.0	2.0	1	1 0 Arizon	0 0 a on I	0 0 0 Dec.	0 0 0 14, 2	0 0 0 020	0	•	
Oct 28 Nov 4 Nov 11 Nov 25 Dec 2 Dec 9 Dec 15 Dec 23	KC Atl @ Cin @ Hou Car @ Den Cin	W S	S p S p S S	0 1 7 1 4 0	1 1 0 2	0 6 1 2	0.0 0.0 0.0 0.0 0.0	0.0 0.0 0.0 0.0 0.0	0 0 0 0	•	0 0 0 0 0	•	•	•	•	0 0 0 0 0 0 0 0	0 0 0 0	Dec 6 Dec 20 Dec 27	@ NE LAR @ LAR Cle	W	S p aimed t R/EX		1	•	0.0	2.0	1	1 0 Arizon	0 0 0 a on I	0 0 0 Dec.	0 0 0 14, 2	0 0 0 020	0 0	•	
Oct 28 Nov 4 Nov 11 Nov 25 Dec 2 Dec 9 Dec 15 Dec 23 Dec 30	KC Atl @ Cin @ Hou Car @ Den Cin	W : W : W : W : L : S	S p S p S S	0 1 7 1 4 0	1 1 0 2 0 1	0 6 1 2 0	0.0 0.0 0.0 0.0 0.0 0.0	0.0 0.0 0.0 0.0 0.0 0.0	0 0 0 0 0	0	0 0 0 0 0	0	0	0	0	0 0 0 0 0 0 0 0	0 0 0 0	Dec 6 Dec 20	@ NE LAR @ LAR	W	S p aimed t R/EX IA IA		1	•	0.0	2.0	1	1 0 Arizon		0 0 0 Dec.	0 0 0 14, 20	0 0 0 020	0 0	0	

					TRE	VON	CO	LEY'	S Ni	FL S	TATI	STIC	CS						
REGU	LAR SEASON	1		TAC	KLES						INT	ERCE	PTIO	NS		FUN	/IBLE	S	
Year	Team	GP	GS	Tot	Solo	Asst	Sk	Yds	QBP	TFL	No	Yds	Lg	TD	PD	FF	FR	Yds	SpT
2017	Cleveland	15	15	41	24	17	2.0	13.0	4	7	0	0	0	0	2	0	1	7	0
2018	Cleveland	16	14	39	17	22	0.5	2.0	1	4	0	0	0	0	0	0	1	0	0
2019	BAL/IND	7	0	6	3	3	0.0	0.0	0	0	0	0	0	0	0	0	0	0	0
2020	ARI/NYJ	6	2	14	9	4	1.0	2.0	2	3	0	0	0	0	0	0	0	0	0
NFL T	otals	44	31	100	53	47	3.5	17.0	7	14	0	0	0	0	2	0	2	7	0

Single-Game Highs
Tackles - 7 at Houston (12/2/18)
Sacks - 1 (Three times, last at New England 11/29/29)
Fumble Recovery - 1 (Twice, last vs. Baltimore 10/7/18)



46 COX

LONG SNAPPER • 6'4" • 235 LBS • COLLEGE: TENNESSEE
ACQUIRED: UNRESTRICTED FREE AGENT (BAL) - 2021
NFL EXPERIENCE (NFL/TITANS): 12/1 • HOMETOWN: COLLIERVILLE, TENN.
GAMES PLAYED/GAMES STARTED: 165/0 (PLAYOFFS: 10/0)





Pro Bowl: 2015, 2016, 2019, 2020

PRO: The Titans signed unrestricted free agent Morgan Cox during the 2021 offseason to add a veteran presence and experience to the long snapping position. In his first 11 NFL seasons, the 6-foot-4-inch, 235-pounder appeared in 165 regular season games and was selected to four Pro Bowls as a member of the Baltimore Ravens. The Collierville, Tenn., native was originally signed as a rookie free agent by the Ravens following the 2010 NFL Draft.

CAREER HIGHLIGHTS:

- Cox, a four-time Pro Bowler, spent his first 11 NFL seasons (2010-20) with the Baltimore Ravens and appeared in 165 games and 10 postseason contests with the club.
- In 2011, Cox earned the team's Ed Block Courage Award after returning from a significant injury suffered in 2010.

TITANS TIDBITS:

- March 7, 2013 was proclaimed "Morgan Cox Day" in his hometown of Collierville, Tenn.
- Cox played an integral part in the Baltimore Ravens' social justice initiatives. In 2018, he participated in the announcement of the HVAC donation from the Players' Social Justice Fund at Lakewood Elementary in Baltimore. In 2017, Cox took part in a police ride along with law enforcement officials in West Baltimore to meet with local youth and discuss topics surrounding social justice.
- Cox's wife, Lauren, is an actress and has appeared in Baltimore filmed TV shows "House of Cards" and "Veep" and on the drama "To-Do."
- Cox served as his high school's newspaper sports editor his final two years at Evangelical Christian High School in Memphis.

CAREER TRANSACTIONS:

- The Collierville, Tenn., native was originally signed by the Baltimore Ravens as a rookie free agent on May 6, 2010.
- Signed by the Titans as an unrestricted free agent on March 19, 2021.

SEASON RECAPS:

2020 (15/0, 2/0 - Baltimore): Earned his fourth career Pro Bowl selection, helped Justin Tucker record his fifth consecutive season with at least 130 points, tying the NFL record of consecutive seasons with 130-plus points. Tucker connected on 26 of 29 field goals (89.7 percent) and was 52 of 53 on extra points (98.1 percent). Also snapped on all 51 of Sam Koch's 51 punts, who produced a 44.5 gross average and 42.5 net average. Koch was the NFL's only punter to place at least 20 punts (22) inside in the 20-yard line and have no more than one touchback.

- At Cleveland (12/14), snapped to holder Sam Koch on Justin Tucker's 55-yard game-winning field goal with two seconds remaining to give Baltimore a 45-42 lead in the victory.
- At Tennessee (1/10), snapped for Justin Tucker who drilled two of three field goals, including a 51-yarder to give Baltimore a 20-13 lead in the fourth quarter.

2019 (16/0, 1/0 - Baltimore): Selected to his third career Pro Bowl. Saw action in all 16 games and helped Justin Tucker record his fourth consecutive season scoring 141 points, connecting on 28 of 29 field goal attempts and 57 of 59 extra points. The Ravens produced the NFL's No. 1 scoring offense (33.2 ppg) and set a franchise record for points (531).

- Against Arizona (9/15), snapped for Justin Tucker to connect on all three field goal attempts, hitting from 33, 28 and 51 yards in the 23-17 win.
- At Pittsburgh (10/6), snapped for Justin Tucker, who kicked a 46-yard field goal in overtime to seal the Ravens' victory in the 26-23 win.

- Against Cincinnati (10/13), snapped for Justin Tucker, who booted a 40-yard field goal to become the fastest kicker in NFL history (118 games) to score 1,000 career points in the 23-17 victory.
- Against San Francisco (12/1), snapped for Justin Tucker, who nailed a 49-yard boot that marked his second game-winning field goal of the season.

2018 (16/0, 1/0 - Baltimore): Played in all 16 games and snapped on 65 punts, 36 extra points and 39 field goal attempts, helping the Ravens once again produce one of the NFL's top kicking units with Sam Koch and Justin Tucker. Also posted a special teams tackle.

- Against Buffalo (9/9), snapped on two made field goals from Justin Tucker and helped Sam Koch register five punts for 257 yards (51.4 gross avg.), including three punts inside the 20, in the 47-3 season-opening win.
- Against Denver (9/23), snapped on each of Justin Tucker's two 52-yard field goals in the 27-14 win. Tucker now has six-career games with multiple 50-plus-yard field goals, the most in NFL history.
- At L.A. Chargers (12/22), snapped on three made field goals, including a season-long-tying 56-yarder from Justin Tucker. Recorded a special teams tackle in the victory.

2017 (16/0 - Baltimore): Appeared in all 16 games. Snapped on punts and kicks, helping Sam Koch place a franchise-record and NFL-best 40 punts inside the 20-yard line and Justin Tucker make 34 of 37 field goals (91.9 percent), tying his franchise record of 141 points.

- At Cincinnati (9/10), snapped on two made field goals from Justin Tucker and helped Sam Koch register six punts for 250 yards (41.3 gross avg), including two punts inside the 20-yard line, in the 20-0 season-opening victory.
- Against Chicago (10/15), handled snapping duties, helping Justin Tucker connect on three field goals and Sam Koch boot seven punts for 386 yards (55.0 avg.).
- At Minnesota (10/22), snapped on three made field goals, including a season-long 57-yarder from Justin Tucker. Added a special teams tackle on coverage.
- At Green Bay (11/19), served as the long snapper and helped Sam Koch place five of seven punts inside the 20, in a shutout victory.
- At Cleveland (12/17), handled snapping duties, helping Sam Koch place four punts inside the 20-yard line, including three punts inside the five-yard line.

2016 (16/0 - Baltimore): Earned his second straight Pro Bowl nod after handling all snapping duties and helping Justin Tucker score a franchise record 141 points by connecting on 37 of 38 field goal attempts (lone miss was a block), including 10 of 10 from 50-plus yards. Helped Tucker earn a second Pro Bowl invitation and become a unanimous first-team All-Pro selection.

- Against Cincinnati (11/27), snapped on four made field goals from Justin Tucker, who became the first kicker in NFL history to make three field goals of 50-plus yards in the first half of a game.
- Against Philadelphia (12/18), appeared in his 100th career game.

2015 (16/0 - Baltimore): Named to his first career Pro Bowl after snapping on 74 punts, 29 extra points and 40 field goal attempts. Helped Sam Koch earn first career Pro Bowl invite with 46.7 gross and 42.9 net averages.

 At Miami (12/6), snapped on two field goals and an extra point from Justin Tucker, who became the fastest kicker in NFL history to reach the 500point milestone (60 games).

2014 (7/0 - Baltimore): Saw action in the first seven games of the season, snapping on 21 punts, extra points and 18 field goal attempts, before being placed on injured reserve on Oct. 20.

• Against Atlanta (10/19), snapped on punts, field goal attempts and extra points before leaving the game with a knee injury in the 29-7 victory.

2013 (16/0 - Baltimore): Played in all 16 games for the third consecutive season and snapped on 91 punts, 41 field goal attempts and 26 extra points. Tied a career high with two special teams stops.

• At Detroit (12/16), snapped on a franchise-record six made field goals, including a franchise record 61-yard game-winner by Justin Tucker, in the 18-16 victory.

2012 (16/0, 4/0 - Baltimore): Saw action in all 16 games at long snapper and tied a career-high with two special teams tackles while snapping on 83 punts, 42 extra points and 33 field goal attempts. Played in all four postseason games, snapping on 16 extra points, 22 punts and four field goal attempts in the Ravens' Super Bowl XLVII title run.

 Against Oakland (11/11), snapped on a franchise-record extra points, punts and field goal attempts, and was a part of the successful fake field goal attempt that Sam Koch ran in for a touchdown in the 55-20 win.

2011 (16/0, 2/0 - Baltimore): Saw action in all 16 games for the first time in his career and snapped on 73 punts, 40 extra point attempts and 39 field goal attempts. Appeared as a reserve in both postseason contests.

 Against Pittsburgh (9/11), snapped on punts, field goal attempts and extra points, including a fake punt Sam Koch ran in for a two-point conversion.

2010 (15/0 - Baltimore): Saw action in 15 games and posted two special teams tackles before being placed on injured reserve on Dec. 29 missing the final regular season game.

- At N.Y. Jets (9/13), snapped on six punts and a field goal attempt in his NFL debut.
- At Cleveland (12/26), snapped on three punts, both extra point attempts and two field goal attempts after significantly injuring his knee in the second quarter.

COLLEGE:

- Played 38 games in three seasons as the primary long snapper at Tennessee.
- As a senior (2009), handled deep snapper duties on punts, extra points and field goals, the third consecutive year in which he served that role.
 Often led the charge down field on punts and finished the season with three tackles.
- As a junior (2008), saw action in 12 games. Served as Tennessee's deep snapper for all punts and placements for the second year in a row. Contributed four tackles on special teams, tying for seventh in that category.
- As a sophomore (2007), saw action as the deep snapper in all 14 games and helped placekicker Daniel Lincoln to All-America status and consensus Freshman All-SEC honors.
- In 2006, was a squad member.
- As a true freshman (2005), redshirted.
- · Graduated with a degree in accounting from Tennessee.

PERSONAL:

- Attended Evangelical Christian (Memphis, Tenn.) High School, helping guide the Eagles to a state championship appearance as a senior and the semifinal game as a junior.
- As a senior, played center and long snapper earning All-State honorable mention and the Memphis Commercial Appeal Best of Preps Award.
- Began his role as the deep snapper during his junior season of high school.
- Played on the defensive and offensive lines as freshman and sophomore.
- Follow Cox on Twitter and Instagram at @morgancox46.
- Born Morgan Cox on April 26, 1986 in Collierville, Tenn.

MORGAN COX'S NFL STATISTICS

		=			
				SpT	
Year	Team	GP	GS	Tackles	
2010	Baltimore	15	0	1	
2011	Baltimore	16	0	0	
2012	Baltimore	16	0	2	
2013	Baltimore	16	0	2	
2014	Baltimore	7	0	0	
2015	Baltimore	16	0	0	
2016	Baltimore	16	0	2	
2017	Baltimore	16	0	1	
2018	Baltimore	16	0	1	
2019	Baltimore	16	0	0	
2020	Baltimore	15	0	2	
NFL T	otals	165	0	11	


PLAYOFFS

REGULAR SEASON

				SpT	
Year	Team	GP	GS	Tackles	
2011	Baltimore	2	0	0	
2012	Baltimore	4	0	0	
2018	Baltimore	1	0	0	
2019	Baltimore	1	0	0	
2020	Baltimore	2	0	0	
NFL T	otals	10	0	0	

Additional Statistics

Fumble Recovery - 1 (2013)



29 CRUIKSHANK

DEFENSIVE BACK • 6'1" • 209 LBS • COLLEGE: ARIZONA

ACQUIRED: 5TH ROUND - 2018 • NFL EXPERIENCE (NFL/TITANS): 4/4

HOMETOWN: CHINO HILLS, CALIF.

GAMES PLAYED/GAMES STARTED: 30/0 (PLAYOFFS: 3/0)



PRO: The Titans traded up to select Dane Cruikshank with the 152nd overall pick in the fifth round of the 2018 NFL Draft. The 6-foot-1 inch, 209-pound defender possesses above average size and speed for a defensive back, and was coveted for his versatility, having played safety, and both inside and outside cornerback at Arizona. Cruikshank established himself as a core special teams contributor in Tennessee after notching 18 special teams stops in his first two seasons, including a career-high 10 in 2019, blocking one extra point and one field goal, and catching a touchdown pass on a fake punt from 2018-19.

CAREER HIGHLIGHTS:

- From 2018-19, Cruikshank's 18 total special teams tackles ranked second on the squad.
- In 2019, Cruikshank totaled a career-high 10 special teams tackles, which ranked second on the team, and blocked one extra point and one field goal.
- In 2018, scored his first career touchdown with a 66-yard reception on a fake punt against Houston (9/16) and was named AFC Special Teams Player of the Week.

TITANS TIDBITS:

- Cruikshank credits his grandparents and his mother for his success in life. "My grandparents have provided for their whole family, and they've helped everyone in the family be successful at whatever they choose to do. My mom, (Beverley Jackson, a hair stylist) she's been able to raise her kids by working hard and never taking days off. She loves us and gives us everything we need."
- Growing up a Southern California fan, his most memorable college football moment was playing the Trojans in the Coliseum. Cruikshank posted 10 tackles and one interception in the contest.
- Cruikshank's nickname is 'Smoove.' He wore jersey No. 2 in high school, earning the nickname '2 Smoove.' which was then shortened to Smoove.
- He lists owning his own business as a goal on his bucket list. He would one day like to open his own training facility.

CAREER TRANSACTIONS:

 The Chino Hills, Calif., native was selected by the Titans in the fifth round (152nd overall) of the 2018 NFL Draft.

SEASON RECAPS:

2020 (2/0): Played in two games as a reserve and posted his first career interception and a special teams tackle. Was inactive for one contest. Placed on injured reserve on Sept. 6, where he spent the first five games of the regular season. Activated from injured reserve designated for return on Oct. 24. Placed on season-ending injured reserve on Nov. 11, missing the final eight regular season games and the postseason contest. Collected his first career interception against Pittsburgh (10/25/20).

- Against Pittsburgh (10/25), returned to the lineup as a reserve on special teams. Saw limited snaps at safety and collected his first career interception.
 Registered his first career interception when Ben Roethlisberger attempted a deep pass into the end zone just before halftime.
- Against Chicago (11/8), played as a reserve on special teams and notched a stop on coverage units before leaving the game in the second quarter with an injury.

2019 (16/0, 3/0): Saw action as a reserve in all 16 games and ranked second on the team with a career-best 10 special teams tackles to go along with a blocked extra point and a blocked field goal. Saw action as a reserve in all three postseason contests and notched a pass defensed on defense.

Tied for the team lead in special teams tackles four times in 2019 (vs. IND, vs. BUF, at CAR, at OAK).

- Against Indianapolis (9/15), tied for the team lead with two special teams tackles on coverage units.
- At Carolina (11/3), saw action as a reserve on special teams and tied for the team lead with two tackles on coverage units. Kept it a two-possession game by blocking an extra point early in the fourth quarter.
- Against Jacksonville (11/24), saw action as a reserve on special teams and notched two tackles on coverage units.
- At Indianapolis (12/1), played as a reserve on special teams and blocked a field goal. Shot through the line and blocked an Adam Vinatieri 46-yard field goal with the ball being scooped up by Tye Smith and returned 63 yards for a touchdown to give the Titans a 24-17 lead late in the fourth quarter.
- At Oakland (12/8), played as a reserve on special teams and tied for the team lead with a special teams tackle on coverage units.
- At New England (1/4), played as a reserve on special teams in his first career postseason game.
- At Baltimore (1/11), saw action as a reserve defensive back and recorded a pass defensed. Halted a potential Ravens' scoring drive by breaking up a fourth-and-five pass intended for Mark Andrews late in the fourth quarter.
- At Kansas City (1/19), played as a reserve on special teams and as an extra defensive back in the dime package.

2018 (12/0): Played in 12 games as a reserve in his rookie campaign and ranked fourth on the squad with eight special teams tackles. Collected a 66-yard touchdown reception on a fake punt and a 39-yard kickoff return on a reverse. Registered two tackles on defense. Was inactive for four games. Led or tied for the team lead in special teams tackles four times in 2018 (vs. HOU, at BUF, at LAC, vs. IND). Led the team in receiving yards once in 2018 (vs. HOU). Saw action in his first career NFL game at Miami (9/9/18). Named AFC Special Teams Player of the Week after leading the team with two special teams tackles and notching a 66-yard touchdown reception on a fake punt against Houston (9/16/18).

- At Miami (9/9), made his NFL debut as a reserve on special teams and notched a stop on coverage units.
- Against Houston (9/16), named AFC Special Teams Player of the Week after leading the team with two special teams tackles and notching a touchdown on a fake punt. Gave the Titans a 7-0 lead with a 66-yard touchdown reception from Kevin Byard on a fake punt early in the first quarter. Cruikshank became the first primarily defensive player in team annals to record a touchdown reception.
- At Jacksonville (9/23), saw action as a reserve on special teams. Snuffed out a fake punt and slowed down Corey Grant allowing LeShaun Sims to make the tackle short of the first down in the first quarter.
- Against Baltimore (10/14), played as a reserve at safety and amassed two tackles. Stuffed Nick Boyle for a one-yard loss on a short pass in the fourth quarter.
- At Los Angeles Chargers in London (10/21), led the team with two special teams tackles on coverage units.
- Against Indianapolis (12/30), played as a reserve on special teams and tied for the team lead with a tackle on coverage units. Returned the opening kickoff 39 yards after taking a reverse from Darius Jennings.

COLLEGE:

 During a two-year career at Arizona, he started all 25 games at 'spur' safety and cornerback. Cruikshank recorded 135 tackles, 1.5 sacks, seven tackles for loss, 17 passes defensed, one forced fumble and intercepted five passes for 68 yards.

- Prior to Arizona, he played two seasons at Citrus College.
- As a senior (2017), started all 13 games after switching to spur safety from cornerback. Ranked fifth on the team with 75 tackles. Also posted 1.5 sacks, 5.5 tackles for loss, eight passes defensed, one forced fumble and three interceptions for 65 yards as a Wildcat. Voted as a team captain by his teammates.
- As a redshirt junior (2016), started all 13 games at cornerback in his first season at Arizona and finished fourth on the team in tackles with 60. Tied for the team lead with a pair of interceptions. Also tallied 1.5 tackles for loss and nine passes defensed.
- As a junior (2015), redshirted after transferring to Arizona.
- As a sophomore (2014), saw action in 10 games as an Owl and notched 45 tackles, a tackle for loss, four passes defensed and one interception for 29 yards. Named first-team all-state.
- As a freshman (2013), appeared in all 11 games for Citrus College and posted five tackles and one forced fumble. Caught four passes for 147 yards and one touchdown, and added five kick returns for 103 yards.
- Graduated in May 2017 from Arizona with a degree in general studies.

- Attended Ayala (Chino Hills, Calif.), High School where he played cornerback, safety, wide receiver, running back and return specialist.
- · Also ran track as a high school athlete.
- List of favorites: (TV show) "Power"; (movies) "Friday," "Black Panther" and "Avengers: Infinity War"; (musician or band) Meek Mill, Drake, Migos and YoungBoy; (food) seafood; (childhood sports team) Los Angeles Lakers; and (guilty pleasure) peach cobbler or sour candy.
- He has three siblings, two older sisters and one younger brother.
- Follow Cruikshank on Twitter and Instagram at @Dane2Smoove.
- Born Dane Ashton Cruikshank on April 27, 1995 in Los Angeles, Calif.

2018 Ten	nessee 1	Titans	5																Dec 8	@ Oak	W	D	0	0	0	0.0	0.0	0	0	0	í	0 /	0 (0 0	0	0	
Date	Opp	W/L	P/S	Tot S	iolo A	sst	Sk	- Yds	QBP	TFL	Int -	Yds -	-TD	PD	FF	FR - '	Yds \$	SpT	Dec 15	Hou	L	p	0	0	0	0.0	0.0	0	0	0	ſ	0 1	0 () (0	0	
Sept 9	@ Mia	L	р	0	0	0	0.0	0.0	0	0	0	0	0	0	0	0	0	1	Dec 22	NO	L	p	0	0	0	0.0	0.0	0	0	0	ſ	0 1	0 () (0	0	
Sept 16	Hou	W	p p	0	0	0	0.0	0.0	0	0	0	0	0	0	0	0	0	2	Dec 29	@ Hou	W	p	0	0	0	0.0	0.0	0	0	0	(0 (0 0) (0	0	
Sept 23	@ Jax	W	p	0	0	0	0.0	0.0	0	0	0	0	0	0	0	0	0	0	Totals		9-7	16/0	0	0	0	0.0	0.0	0	0	0	ſ	0 (0 0	0 0	0	0	
Sept 30	Phi	W	p	0	0	0	0.0	0.0	0	0	0	0	0	0	0	0	0	0	Playoffs																		
Oct 7	@ Buf	L	p	0	0	0	0.0	0.0	0	0	0	0	0	0	0	0	0	1	Jan 4	@ NE	W	D	0	0	0	0.0	0.0	0	0	0	ſ	0 1	0 () (0	0	
Oct 14	Bal	L	p	2	2	0	0.0	0.0	0	0	0	0	0	0	0	0	0	0	Jan 11	@ Bal	W	p	0	0	0	0.0	0.0	0	0	0	() (0 1	1 0	0	0	
Oct 21	@ LAC	L	p	0	0	0	0.0	0.0	0	0	0	0	0	0	0	0	0	2	Jan 19	@ KC	L	p	0	0	0	0.0	0.0	0	0	0	(0 (0 (0 0	0	0	
Nov 5	@ Dal	W	p	0	0	0	0.0	0.0	0	0	0	0	0	0	0	0	0	0	Totals		2-1	3/0	0	0	0	0.0	0.0	0	0	0	- (0 (0 1	1 0	0	0	
Nov 11	NE	W	ΙÀ																																		
Nov 18	@ Ind	L	р	0	0	0	0.0	0.0	0	0	0	0	0	0	0	0	0	0	2020 Tei	nessee 1	Titans	6															
Nov 26	@ Hou	L	ΙÀ																Date	Орр	W/L	P/S	Tot S	olo A	sst	Sk	- Yds	QBP	TFL	Int	- Yd	s -TI) PC) FF	FR-	Yds	S
Dec 2	NYJ	W	IA																Sept 14	@ Den	W	IR															
Dec 6	Jax		IA																Sept 20	Jax	W	IR															
Dec 16	@ NYG	W	p	0	0	0	0.0	0.0	0	0	0	0	0	0	0	0	0	1	Sept 27	@ Min	W	IR															
Dec 22	Was	W	p	0	0	0	0.0	0.0	0	0	0	0	0	0	0	0	0	0	Oct 13	Buf	W	IR															
Dec 30	Ind	L	р	0	0	0	0.0	0.0	0	0	0	0	0	0	0	0	0	1	Oct 18	Hou	W	IR															
Totals		9-7	12/0	2	2	0	0.0	0.0	0	0	0	0	0	0	0	0	0	8	Oct 25	Pit	L	p	0	0	0	0.0	0.0	0	0	1	13	3 (0 1	1 0	0	0	
																			Nov 1	@ Cin	L	IA															
2019 Ten																			Nov 8	Chi	W	p	0	0	0	0.0	0.0	0	0	0	(0 (0 0	0 0	0	0	
Date	Орр		P/S	Tot S	iolo A	sst			QBP	TFL	Int -	Yds -	-TD	PD	FF	FR - '	Yds S		Nov 12	Ind					Ρ	laced (on injure	ed rese	rve o	n Nov	/ . 11,	, 202	.0				
Sept 8	@ Cle	W	р	0	0	0	0.0	0.0	0	0	0	0	0	0	0	0	0	0	Nov 22	@ Bal																	
Sept 15	Ind	L	p	0	0	0	0.0	0.0	0	0	0	0	0	0	0	0	0	2	Nov 29	@ Ind																	
Sept 19	@ Jax	L	p	0	0	0	0.0	0.0	0	0	0	0	0	0	0	0	0	0	Dec 6	Cle																	
Sept 29	@ Atl	W	p	0	0	0	0.0	0.0	0	0	0	0	0	0	0	0	0	0	Dec 13	@ Jax																	
Oct 6	Buf	L	p	0	0	0	0.0	0.0	0	0	0	0	0	0	0	0	0	1	Dec 20	Det																	
Oct 13	@ Den	L	p	0	0	0	0.0	0.0	0	0	0	0	0	0	0	0	0	1	Dec 27	@ GB																	
Oct 20	LAC	W	p	0	0	0	0.0	0.0	0	0	0	0	0	0	0	0	0	0	Jan 3	@ Hou																	_
Oct 27	TB	W	p	0	0	0	0.0	0.0	0	0	0	0	0	0	0	0	0	0	Totals		6-2	2/0	0	0	0	0.0	0.0	0	0	1	13	3 (0 1	1 0	0	0	
Nov 3	@ Car	L	p	0	0	0	0.0	0.0	0	0	0	0	0	0	0	0	0	2																			
Nov 10	KC	W	p	0	0	0	0.0	0.0	0	0	0	0	0	0	0	0	0	0																			
Nov 24	Jax	W	р	0	0	0	0.0	0.0	0	0	0	0	0	0	0	0	0	2																			

				D	ANE	CRU	IIKS	IAH	IK'S	NFL	. ST	ATIS	TIC	S					
REGU	LAR SEASON	l		TAC	KLES						INT	ERCE	PTIO	NS		FUN	/IBLE	S	
Year	Team	GP	GS	Tot	Solo	Asst	Sk	Yds	QBP	TFL	No	Yds	Lg	TD	PD	FF	FR	Yds	SpT
2018	Tennessee	12	0	2	2	0	0.0	0.0	0	0	0	0	0	0	0	0	0	0	8
2019	Tennessee	16	0	0	0	0	0.0	0.0	0	0	0	0	0	0	0	0	0	0	10
2020	Tennessee	2	0	0	0	0	0.0	0.0	0	0	1	13	13	0	1	0	0	0	1
NFL T	otals	30	0	2	2	0	0.0	0.0	0	0	1	13	13	0	1	0	0	0	19
DI AV)EE8			TAC	KI EG						INIT	EDCE	DTIO	NC		EIIN	/IDI E	9	

PLAY	OFFS			TAC	KLES						INT	ERCE	PTIO	NS		FUN	/IBLES	S	
Year	Team	GP	GS	Tot	Solo	Asst	Sk	Yds	QBP	TFL	No	Yds	Lg	TD	PD	FF	FR	Yds	SpT
2019	Tennessee	3	0	0	0	0	0.0	0.0	0	0	0	0	0	0	1	0	0	0	0
NFL T	otals	3	0	0	0	0	0.0	0.0	0	0	0	0	0	0	1	0	0	0	0

Single-Game Highs

Tackles - 2 vs. Baltimore (10/14/18) Interceptions - 1 vs. Pittsburgh (10/25/20) Special Teams Tackles - 2 (Five times, last vs. Jacksonville, 11/24/19)

Playoff Single-Game Highs

Passes Defensed - 1 at Baltimore (1/11/20)

Additional Statistics

Receptions - 1 for 66 yards and a touchdown vs. Houston (9/16/18)

Kickoff Returns - 1 for 39 yards vs. Indianapolis (12/30/18)

Blocked Extra Point - 1 at Carolina (11/3/19) Blocked Field Goal - 1 at Indianapolis (12/1/19)



64 DAVIS

OFFENSIVE LINEMAN • 6'3" • 316 LBS • COLLEGE: CHARLOTTE
ACQUIRED: 3RD ROUND - 2019 • NFL EXPERIENCE (NFL/TITANS): 3/3

HOMETOWN: ASHBURN, VA.

GAMES PLAYED/GAMES STARTED: 29/28 (PLAYOFFS: 4/4)



PRO: The Titans selected Nate Davis in the third round (82nd overall) of the 2019 NFL Draft. The 6-foot-3-inch, 316-pounder brings quick feet and physicality to the trenches of the offensive line. The Ashburn, Va., native started 28 consecutive regular season games at right guard from the final 12 games of his rookie campaign through the 2020 season. He also started four postseason contests in his first two seasons.

CAREER HIGHLIGHTS:

- In 2020, Davis started all 16 games at right guard as part of an offense that tied for the second-overall ranking in the NFL (396.4 yards per game), finished second in rushing (168.1), and allowed the sixth-fewest sacks (25).
 Davis helped pave the way for Derrick Henry to produce the NFL's eighth all-time 2,000-yard rushing season (2,027).
- As a rookie in 2019, Davis appeared in 13 games with 12 starts at right guard, assuming starting duties in Week 5. Davis also started all three playoff games.

TITANS TIDBITS:

- Growing up, Davis was 'always a pretty big kid.' He played on the offensive or defensive line during Pop Warner, and estimates that in the fourth grade he weighed around 200 pounds.
- Davis was invited to the 2019 Senior Bowl, which he credits for helping him during the draft process. He went head-to-head with defensive linemen from larger conferences, and as an athlete from a smaller conference, he credits his performance at the Senior Bowl for helping put his name into the conversation ahead of the draft.
- Davis' father purchased him a fishing rod as a child and would take him to the pond near their home in Ashburn, Va., to fish and relax.
- Davis is a car enthusiast who has a knack for identifying the year, make and model of a car. He lists his dream car as a Rolls-Royce.

CAREER TRANSACTIONS:

 The Ashburn, Va., native was selected by the Titans in the third round (82nd overall) of the 2019 NFL Draft.

SEASON RECAPS:

2020 (16/16, 1/1 - Tennessee): Started all 16 games at right guard and helped Derrick Henry become the eighth player in NFL history to eclipse 2,000 rushing yards in a season. Started the postseason contest at right guard.

- At Denver (9/14), started at right guard and was a part of an offensive front that allowed the Titans to amass 377 total yards. Member of a line that allowed just one sack on 43 pass attempts.
- Against Buffalo (10/13), started at right guard and was a part of an offensive line that blocked for Titans' rushers to gain 139 yards on the ground while not allowing a sack on 28 pass attempts.
- Against Houston (10/18), started at right guard and helped the offense become the first unit in NFL history to have a passer reach 350 yards (364 by Ryan Tannehill) and a rusher reach 200 yards (212 by Derrick Henry) in a game.
- At Cincinnati (11/1), started at right guard and blocked for Titans' rushers to gain 218 yards on 29 carries.
- At Indianapolis (11/29), started at right guard and blocked for Titans' rushers to gain 229 yards on 45 carries. Member of an offensive front that allowed just one sack on 22 pass attempts.
- At Jacksonville (12/13), started at right guard and helped open holes for Titans' rushers to gain 249 yards on the ground, including a 215-yard performace by Derrick Henry.

- Against Detroit (12/20), started at right guard and helped block for Titans' ball carriers to gain 195 yards and score three touchdowns on the ground.
- At Houston (1/3), started at right guard and blocked for Derrick Henry to gain a franchise-record 250 rushing yards in the Titans' division-clinching victory and in the process become the eighth player in NFL history to eclipse 2,000 rushing yards in a season.
- Against Baltimore (1/10), started at right guard.

2019 (13/12, 3/3): Played in 13 games with 12 starts at right guard and helped Derrick Henry lead the NFL with 1,540 rushing yards. Was inactive for the first three regular season contests. Started all three postseason contests at right guard. Appeared in his first career NFL contest at Atlanta (9/29/19). Made his first career NFL start against Buffalo (10/6/19).

- At Atlanta (9/29), made his NFL debut as a reserve at right guard. Was a part of an offensive front that did not allow a sack on 27 pass attempts, while opening holes for Titans' ball carriers to gain 138 yards on the ground.
- Against Buffalo (10/6), started his first career NFL contest at right guard.
- Against Kansas City (11/10), started at right guard and helped open holes for Titans' rushers to gain 225 yards on the ground.
- Against Jacksonville (11/24), started at right guard and blocked for Titans' ball carriers to gain 219 rushing yards.
- At Indianapolis (12/1), started at right guard and helped open holes for Derrick Henry to collect 149 rushing yards on 26 carries.
- At Oakland (12/8), started at right guard and was a part of an offensive front that blocked for Titans' ball carriers to gain 161 yards on the ground, while also not allowing a sack on 27 pass attempts.
- Against Houston (12/15), started at right guard and was a member of an offensive line that opened holes for Titans' rushers to gain 163 yards on the ground.
- Against New Orleans (12/22), started at right guard and helped the Titans amass 149 rushing yards on 26 carries.
- At Houston (12/29), started at right guard and was a part of an offensive front that blocked for Derrick Henry to amass 211 yards on the ground and become the NFL's leading rusher in 2019.
- At New England (1/4), started at right guard in his first career postseason game and was a member of an offensive front that opened holes for Derrick Henry to collect 182 yards on the ground.
- At Baltimore (1/11), started at right guard and was a part of an offensive line that blocked for Derrick Henry to collect a franchise postseason record 195 rushing yards.

COLLEGE:

- In four seasons at Charlotte (2015-18), Davis appeared in 41 career games with 37 starts. A four-year starter on the offensive line, Davis started at guard from 2015-17 before switching to right tackle for his senior season in 2018.
- As a senior (2018), appeared in eight games with seven starts at tackle.
 Blocked for the league's fifth-best rushing attack which averaged 159.9 yards per game. Helped create lanes for running back Benny LeMay to record a 1,000-yard season. Earned First Team All-C-USA recognition by Phil Steele and Second Team All-C-USA recognition by the league's coaches. Named Charlotte's Best Offensive Player for 2018 by SB Nation.
- As a junior (2017), started all 12 games at right guard. Helped the 49ers rushing offense rank eighth in C-USA, averaging 166.2 yards per game. Was part of an offensive line that ranked fifth in sacks allowed with 22. Earned Honorable Mention All-C-USA honors.
- As a sophomore (2016), saw action in nine games with eight starts at right guard and helped the 49ers run game rank sixth in C-USA averaging 176.2 yards per game. Earned Honorable Mention All-C-USA honors.

- As a freshman (2015), appeared in all 12 games with 10 starts at right quard.
- · Redshirted in 2014.
- Majored in Africana studies and minored in American studies at Charlotte.

PERSONAL:

- Attended Stone Bridge (Va.) High School and was a first team all-state and 5A North All-Region First Team lineman. Davis was a four-year letterman in high school.
- Helped lead the Bulldogs to a Liberty District Championship as a senior in 2014.
- In 2013, he was named team MVP, captain, and first team All-Liberty conference en route to helping the Bulldogs win the Virginia AAA Div. 5 Championship.
- Has one older sister, Kimberley.
- · Son of Ken and Natalie Davis.
- Follow Davis on Twitter at @Nate_Davis73.
- Follow Davis on Instagram at @Nate.Davis64.
- List of favorites: (TV show) "Black-ish"; (movie) "The Dark Knight"; (musician) Drake; (food) chicken wings; and (dessert) ice cream.
- Born Nathaniel Matthew Eugene Davis on Sept. 23, 1996 in York, Maine.

NATE DAVIS' NFL STATISTICS

REGU	LAR SEASON			
Year	Team	GP	GS	
2019	Tennessee	13	12	
2020	Tennessee	16	16	
NFL T	otals	29	28	

PLAYOFFS


Year	Team	GP	GS	
2019	Tennessee	3	3	
2020	Tennessee	1	1	
NFI T	otals	4	4	

Starts Breakdown:

2019 - RG 12 (Playoffs - RG 3); 2020 - RG 16 (Playoffs - RG 1)

Additional Career Statistics

Misc. Tackles - 3 (2019)



69 CHRISTIAN DILAURO

TACKLE • 6'6" • 300 LBS • COLLEGE: ILLINOIS

ACQUIRED: FREE AGENT - 2021 • NFL EXPERIENCE (NFL/TITANS): 1/1

HOMETOWN: UNIONTOWN, OHIO

GAMES PLAYED/GAMES STARTED: 0/0 (PLAYOFFS: 0/0)



TITANS TIDBITS:

- His father, Matt, and his uncle, Joe, both played collegiate football at Toledo.
- The Wounded Warrior Project has special meaning to him due to his grandfather being a veteran.
- · He lists "How I Met Your Mother" as his favorite TV show.

with 38 starts during his career at the University of Illinois.

CAREER TRANSACTIONS:

- The Uniontown, Ohio, native originally signed with the Cleveland Browns as a rookie free agent on May 4, 2018.
- Waived by the Browns on Sept. 1, 2018 and signed to the Browns' practice squad the following day.
- Released by the Browns on Sept. 4, 2018.
- Signed by the San Francisco 49ers to the team's practice squad on Sept. 26, 2018.
- Re-signed by the 49ers on Dec. 31, 2018.
- Waived by the 49ers on 49ers on Aug. 21, 2019.
- Signed by the Houston Texans on Aug. 25, 2019.
- Waived by the Texans on Aug. 31, 2019.
- Signed to the Texans' practice squad on Sept. 25, 2019.
- Released by the Texans on Oct. 1, 2019.
- Signed by the Pittsburgh Steelers to the team's practice squad on Oct. 15, 2019.
- Re-signed by the Steelers on Dec. 30, 2019.
- Waived by the Steelers on Sept. 5, 2020.
- Signed by the Titans as a free agent on May 26, 2021.

SEASON RECAPS:

2019 (0/0 - Houston; 0/0 - Pittsburgh): Spent time on the practice squads of the Houston Texans and Pittsburgh Steelers.

2018 (0/0 - San Francisco): Spent the final 13 games of the season on the 49ers' practice squad.

COLLEGE:

- Started 38 of 48 games played at Illinois, seeing action at both the guard and tackle positions. Started 31 straight games from 2014 to 2017.
- Played in all 12 games with seven starts as a senior in 2017.
- Started all 12 games at tackle as a junior in 2016. Named to Athlon Sports preseason All-Big Ten third team.
- Started all 12 games at right tackle as a sophomore in 2015.
- Named to ESPN.com's Big Ten All-Freshman team and named an Academic All-Big Ten honoree in 2014. Saw action in 12 games, including starts at right tackle in the final seven contests.
- Redshirted the 2013 season after enrolling early to participate in 2013 spring practices.
- · Earned his degree in agricultural accounting.

PERSONAL:

- Attended Green (Ohio) High School, where he earned first team All-Suburban League honors as a junior and second team as a senior.
 Awarded honorable mention All-Northeast Ohio as a senior. Played tight end and defensive line.
- As a senior in high school, recorded 21 receptions for 198 yards and one touchdown, along with 27 tackles, one interception and two pass breakups.
- As a junior in high school, logged 19 receptions for 290 yards and one score with 37 tackles and two sacks.
- Also was first team All-Suburban League in track and field as a junior in shot put and discus.
- · Son of Matt and Shawna DiLauro.
- · Enjoys golfing, baseball and playing Fortnite.
- Follow DiLauro on Twitter and Instagram at @cjdilauro67.
- Born Christian Joseph DiLauro on Nov. 11, 1994.

CHRISTIAN DILAURO'S NFL STATISTICS

REGULAR SEASON

Year	Team	GP	GS	
2018	CLE/SF	PS	PS	
2019	HOU/PIT	PS	PS	
NFL T	otals	0	0	



48 DUPREE

OUTSIDE LINEBACKER • 6'4" • 269 LBS • COLLEGE: KENTUCKY ACQUIRED: UNRESTRICTED FREE AGENT (PIT) - 2021
NFL EXPERIENCE (NFL/TITANS): 7/1 • HOMETOWN: IRWINTON, GA. GAMES PLAYED/GAMES STARTED: 81/66 (PLAYOFFS: 6/6)



PRO: The Titans entered the 2021 NFL free agency period looking to add pass rushing talent and an edge presence from the outside linebacker spot in their 3-4 defensive alignment. The club found just that when they signed veteran Bud Dupree as an unrestricted free agent on March 19, 2021. The 6-foot-4-inch, 269-pounder arrives in Tennessee having registered 39.5 career sacks and 64 quarterback hits in six seasons (2015-20) with the Pittsburgh Steelers. The University of Kentucky product was originally drafted by the Steelers in the first round (22nd overall) of the 2015 NFL Draft.

CAREER HIGHLIGHTS:

- In 2019, Dupree set a single-season career-high and ranked tied for ninth in the NFL with 11.5 sacks. He also set a single-season career-high and ranked tied for fourth in the NFL with 16 tackles for loss.
- In 2018, Dupree collected 42 tackles, 5.5 sacks, 13 quarterback hits, three passes defensed, a forced fumble and an interception returned for a touchdown
- Dupree finished his Steelers career with 39.5 sacks, which is the 10th most in franchise history.

TITANS TIDBITS:

- Dupree has a street named after him, Bud Dupree Drive, in his hometown of Toomsboro. Ga.
- Dupree wore uniform No. 2 at the University of Kentucky because: "I'm trying to be No. 1, but I am working like I am No. 2."

CAREER TRANSACTIONS:

- The Irwinton, Ga., native was selected by the Pittsburgh Steelers in the first round (22nd overall) of the 2015 NFL Draft.
- Signed by the Steelers as the franchise tag player on April 23, 2020.
- Signed by the Titans as an unrestricted free agent on March 19, 2021.

SEASON RECAPS:

2020 (11/11, 0/0 - Pittsburgh): Started 11 games before an injury ended his season. Posted 31 tackles and ranked second on the team in forced fumbles (two), third in sacks (eight), fourth in tackles for loss (eight) and fourth in quarterback hits (15). Placed on injured reserve on Dec. 3.

- At N.Y. Giants (9/14), finished the game with four tackles, two tackles for loss, a quarterback hit and a pass defensed. Deflected a pass from Daniel Jones that was picked off in the end zone by Cameron Heyward.
- Against Denver (9/20), registered two tackles, three quarterback hits and strip-sacked Drew Lock in the first quarter, which resulted in a Steelers' takeaway and led to a touchdown for Pittsburgh on the ensuing drive.
- Against Houston (9/27), recorded two tackles, 1.5 sacks and two quarterback hits. Collected his fourth multi-sack game of his career.
- Against Philadelphia (10/11), registered two tackles, two quarterback hits and split a sack of Carson Wentz with Stephon Tuitt.
- Against Cleveland (10/18), registered the fifth multi-sack game of his career, taking down Baker Mayfield twice. Surpassed Kevin Greene and Lawrence Timmons to take over 10th-place on the Steelers' all-time sacks list.
- At Baltimore (11/1), registered four solo tackles and strip-sacked Lamar Jackson in the first quarter at the Steelers' 13-yard line.
- Against Cincinnati (11/15), notched three tackles, two quarterback hits, a tackle for loss and a sack. Sacked Joe Burrow for a seven-yard loss in the fourth quarter on third down.
- At Jacksonville (11/22), posted three tackles, two quarterback hits, a tackle for loss and a nine-yard sack of Jake Luton.

• Against Baltimore (12/2), recorded five solo tackles and two tackles for losss. Left the game in the fourth quarter with an injury and did not return.

2019 (16/16 - Pittsburgh): Started all 16 games for the first time in his career and recorded career-highs in tackles (68), solo tackles (49), sacks (11.5 - marking his first career double-digit sack season), quarterback hits (17), tackles for loss (16), passes defensed (three - tied in 2018), forced fumbles (four) and fumble recoveries (two). Ranked either first or second on the team in sacks (second), tackles for loss (first) and forced fumbles (second). His 11.5 sacks ranked ninth in the NFL in 2019. His 16 tackles for loss ranked fourth in the NFL in 2019. T.J. Watt (14.5) and Dupree (11.5) were one of three duos in the NFL with at least 11.5 sacks apiece in 2019. Watt and Dupree along with Aaron Donald and Dante Fowler were the only two sets of teammates in the NFL with at least 11.5 sacks, 16 quarterback hits and 14 tackles for loss apiece in 2019. Watt and Dupree became the sixth Steelers tandem in franchise history with 10 or more sacks in a single season and first since James Harrison (10.5) and LaMarr Woodley (10.0) in 2010.

- At New England (9/8), registered a seven-yard sack of Tom Brady in the third quarter and registered four solo tackles, including two tackles for loss.
- Against Cincinnati (9/30), posted six tackles and recorded a strip-sack of Andy Dalton that was recovered by T.J. Watt in the second quarter.
- Against Baltimore (10/6), produced five tackles and recorded a sack for the second week in a row, taking down Lamar Jackson in overtime to set up third-and-long for the Ravens.
- Against Miami (10/28), tallied five tackles and sacked Ryan Fitzpatrick in the second quarter.
- Against Indianapolis (11/3), recorded three solo tackles, three quarterback hits, two sacks, two tackles for loss, a forced fumble and a fumble recovery.
 Became the fourth player in the NFL this season to have at least two sacks, a forced fumble, a fumble recovery and three quarterback hits in the same game (joining Chandler Jones, Arizona; Nick Bosa, San Francisco; and teammate T.J. Watt). Recorded the second multiple sack game of his career (had 2.5 sacks at Buffalo on Dec. 11, 2016).
- At Cleveland (11/14), recorded four tackles, including two tackles for loss.
- At Cincinnati (11/24), posted two solo tackles, a tackle for loss and stripsacked Ryan Finley, recovering his own forced fumble, within three minutes of the end of the game to seal the Steelers' win.
- Against Cleveland (12/1), registered six tackles, 1.5 sacks, two quarterback hits, a pass defensed and a forced fumble.
- At Arizona (12/8), posted five tackles, three tackles for loss and a fouryard sack of Kyler Murray.
- At N.Y. Jets (12/22), tallied seven tackles, with two tackles for loss and added a one-yard sack of Sam Darnold, registering the first double-digit sack season of his NFL career.
- At Baltimore (12/29), registered four solo tackles with a tackle for loss, two quarterback hits and a sack of Robert Griffin III.

2018 (16/15 - Pittsburgh): Played in all 16 games with 15 starts and recorded a then career-high 42 tackles. Added 5.5 sacks, 13 quarterback hits, three passes defensed, a forced fumble and an interception, which he returned for a touchdown.

- At Cleveland (9/9), registered a sack and forced fumble on Tyrod Taylor on the final play of the first half.
- At Tampa Bay (9/24), picked off Ryan Fitzpatrick in the second quarter and returned the first interception of his NFL career 10 yards for a touchdown. Added a four-yard sack in the third quarter.
- Against Baltimore (9/30), sacked Joe Flacco in the second quarter for a six-yard loss.

third quarter.

- · Against Carolina (11/8), brought down Cam Newton for an 11-yard sack in the third quarter.
- At Oakland (12/9), recorded five tackles and brought down Derek Carr for a seven-yard sack, the 20th of his NFL career.

2017 (15/15, 1/1 - Pittsburgh): Started 15 games at outside linebacker and recorded 40 tackles and a then career-high six sacks. Added seven quarterback hits, a pass defensed and a fumble recovery. Was inactive for the regular season opener. Started the postseason contest and tallied four tackles.

- · Against Minnesota (9/17), made his season debut and recorded a sack of Case Keenum for a loss of 11 yards.
- · Against Cincinnati (10/22), posted his third sack of the season, bringing down Andy Dalton for a loss of 13 yards in the fourth quarter.
- At Indianapolis (11/12), totaled four tackles, a 13-yard sack of Jacoby Brissett and three tackles for loss.
- At Cincinnati (12/4), established a single-season career high with his fifth sack, bringing down Andy Dalton in the fourth guarter.
- At Houston (12/25), made six tackles and recovered a fumble forced by Cameron Heyward in the second quarter, the first defensive fumble recovery of his NFL career.

2016 (7/4, 3/3 - Pittsburgh): Saw action in seven games with four starts and posted 24 tackles, 4.5 sacks, six quarterback hits, a forced fumble and a pass defensed. Was activated from the team's reserve/injured; designated for return list on Nov. 19. Led all AFC linebackers with 4.5 sacks in December/January. Started all three postseason contests and recorded 15 tackles, a half sack and a pass defensed.

- · At Buffalo (12/11), made his first start of the season and recorded his first career multi-sack game (2.5), taking down Tyrod Taylor.
- Against Baltimore (12/25), collected four tackles, including a six-yard sack of Joe Flacco.
- · Against Cleveland (1/1), recorded a sack and forced fumble on Robert Griffin III.
- · Against Miami (1/8), split a sack with James Harrison in the AFC Wild Card game.

2015 (16/5, 2/2 - Pittsburgh): Played in all 16 games with five starts as a rookie and registered 26 tackles, four sacks, six quarterback hits and a pass defensed. His four sacks tied for fifth among NFL rookies. Became the first rookie since 2013 to record at least one sack in each of his first two NFL games. Started both postseason contests and collected six tackles. Earned the Joe Greene Great Performance Award given annually to the Steelers' top rookie. Named to Gil Brandt's 2015 NFL All-Rookie Team and was selected to the PFWA's All-AFC Team.

- At New England (9/10), made his NFL debut, recording his first career sack on Tom Brady in the first quarter.
- · Against San Francisco (9/20), recorded his second sack of the season becoming the first Steelers rookie to have sacks in back-to-back games since 2007 (LaMarr Woodley).
- At San Diego (10/12), collected two tackles and sacked Philip Rivers for a four-yard loss.
- · Against Cincinnati (11/1), brought down Andy Dalton for a sack, tying LaMarr Woodley for the third-most sacks by a Steelers rookie since sacks became an official statistic in 1982.
- At Seattle (11/29), made his first career NFL start at outside linebacker and posted a tackle.

COLLEGE:

- Played in 47 games with 38 starts at Kentucky (2011-14) and finished with 247 tackles, 23.5 sacks, 38.0 tackles for loss and four forced fumbles.
- · Ranked second in Wildcat history at the time he left school with 23.5 career sacks.
- Earned All-SEC honorable mention each of his final three seasons (2012-14), playing both defensive end and linebacker throughout his Kentucky career. Finished in the top-10 in the SEC in quarterback sacks three straight years (2012-14).
- As a senior (2014), was voted team captain and started all 12 games. Notched 74 tackles, 12.5 tackles for loss, eight sacks and his first career interception which he returned for a game-winning touchdown.
- As a junior (2013), started all 11 games he played and finished second on the team with 61 tackles, adding a team-best 9.5 tackles for loss and seven sacks. Also forced two fumbles, had three quarterback hurries and

 At Baltimore (11/4), split a sack with Vince Williams of Joe Flacco in the a pass breakup. Had a tackle for loss or a sack in eight of the 11 games and finished the season sixth in the SEC in sacks.

- As a sophomore (2012), started all 12 games and totaled 91 tackles, which ranked 10th in the SEC. Posted 12.5 tackles for loss and 6.5 quarterback sacks, ranking seventh in the league in both categories.
- As a freshman (2011), played in all 12 games, starting the last three and recorded 21 tackles, 14 of which came in his three starting assignments. Collected 2.5 quarterback sacks, two pass breakups and a fumble recovery.
- Graduated with a degree in community and leadership development from Kentucky in 2015.

- · Attended Wilkinson County (Irwinton, Ga.) High School and was a fouryear starter at tight end and three-year starter at defensive end.
- · As a senior, was named first team All-State as chosen by the Georgia Sports Writers Association and the Atlanta Journal-Constitution. Totaled more than 1,000 receiving yards with 10 touchdowns, to go along with 62 tackles and 10.0 quarterback sacks.
- His team went 11-3 his senior year and 10-4 as a sophomore, advancing to the Class-A state semifinals each season.
- · Was also a basketball standout in high school, helping lead Wilkinson County to the Class-A state championship his senior year.
- Is a member of the Future Business Leaders of America.
- Follow Dupree on Twitter and Instagram at @Bud_Dupree.
- Born Alvin "Bud" Dupree, Jr. on Feb. 12, 1993 in Macon, Ga.

BUD DUPREE'S DEFEN	ISIVE GAME-BY-GAME
2015 Pittsburgh Steelers	2018 Pittsburgh Steelers
Date Opp W/L P/S Tot Solo Asst Sk - Yds QBP TFL Int - Yds -TD PD FF FR - Yds SpT	Date Opp W/L P/S Tot Solo Asst Sk - Yds QBP TFL Int- Yds -TD PD FF FR - Yds SpT
Sept 10 @ NE L p 2 2 0 1.0 0.0 1 0 0 0 0 0 0 0 0	Sept 9 @ Cle T S 5 4 1 1.0 8.0 2 1 0 0 0 2 1 0 0 0
Sept 20 SF W p 4 3 1 1.0 3.0 1 1 0 0 0 0 0 0 0 0	Sept 16 KC L S 2 2 0 0.0 0.0 0 0 0 0 0 0 0 0 0
Sept 27 @ StL W p 2 0 2 0.0 0.0 0 0 0 0 0 0 0 0 0 0 0 0 0	Sept 24 @TB W S 3 2 1 1.0 4.0 3 1 1 10 1 1 0 0 0 0
Oct 1 Bal L p 3 2 1 0.0 0.0 0 0 0 0 0 0 0 0 0 0 0 0 0 0 0	Sept 30 Bal L S 1 1 0 1.0 6.0 1 1 0 <
Oct 18 Ari W p 1 0 1 0.0 0.0 0 0 0 0 0 0 0 0 0	Oct 14 @ Cin W S 2 2 0 0.0 0.0 0 0 0 0 0 0 0 0 0
Oct 25 @ KC L p 1 1 0 0.0 0.0 0 1 0 0 0 1 0 0 0	Oct 28 Cle W S 4 1 3 0.0 0.0 2 0 0 0 0 0 0 0 0
Nov 1 Cin L p 1 1 0 1.0 0.0 1 0 0 0 0 0 0 0 0	Nov 4 @ Bal W S 1 0 1 0.5 3.5 1 0 0 0 0 0 0 0 0
Nov 8 Oak W p 0 0 0 0.0 0.0 0 0 0 0 0 0 0 0 0	Nov 8 Car W S 2 2 0 1.0 11.0 1 2 0 0 0 0 0 0 0
Nov 15 Cle W p 3 2 1 0.0 0.0 1 0 0 0 0 0 0 0 0	Nov 18 @ Jax W S 3 3 0 0.0 0.0 0 1 0 0 0 0 0 0 0
Nov 29 @ Sea L S	Nov 25 @ Den L S 0 0 0 0.0 0.0 0 0 0 0 0 0 0 0 0 0 0 0
Dec 13 @ Cin W S 1 0 1 0.0 0.0 1 0 0 0 0 0 0 0 0 0	Dec 2 LAC L S 4 3 1 0.0 0.0 1 1 0 0 0 0 0 0 0 0 Dec 9 @ Oak L S 4 2 2 1.0 7.0 0 0 0 0 0 0 0 0 0 0
Dec 20 Den W p 1 0 1 0.0 0.0 0 0 0 0 0 0 0 0 0	Dec 16 NE W S 0 0 0 0.0 0.0 0 0 0 0 0 0 0 0 0 0
Dec 27 @ Bal L S	Dec 23 @ NO L p 2 2 0 0.0 0.0 1 0 0 0 0 0 0 0
Jan 3 @ Cle W S 2 2 0 0.0 0.0 0 0 0 0 0 0 0 0 0	Dec 30 Cin W S 3 3 0 0.0 0.0 1 0 0 0 0 0 0 0 0
Totals 10-6 16/5 26 17 9 4.0 7.0 6 4 0 0 0 1 0 0 0	Totals 9-6-1 16/15 42 30 12 5.5 39.5 13 8 1 10 1 3 1 0 0 0
Playoffs Jan 9 @ Cin W S 3 2 1 0.0 0.0 0 1 0 0 0 0 0 0 0	2019 Pittsburgh Steelers
Jan 17 @ Den L S 3 2 1 0.0 0.0 0 1 0 0 0 0 0 0 0	Date Opp W/L P/S Tot Solo Asst Sk - Yds QBP TFL Int- Yds -TD PD FF FR - Yds SpT
Totals 1-1 2/2 6 4 2 0.0 0.0 0 2 0 0 0 0 0 0 0	Sept 8 @ NE L S 4 4 0 1.0 7.0 1 2 0 0 0 0 0 0 0
	Sept 15 Sea L S 4 2 2 0.0 0.0 2 0 0 0 0 0 0 0 0
2016 Pittsburgh Steelers	Sept 22 @ SF L S 3 3 0 0.0 0.0 1 1 0 0 0 1 0 0 0
Date Opp W/L P/S Tot Solo Asst Sk - Yds QBP TFL Int - Yds -TD PD FF FR - Yds SpT	Sept 30 Cin W S 6 5 1 1.0 11.0 1 0 0 0 0 1 0 0 0
Activated from injured reserve/designated for return on Nov. 19 Nov 20 @ Cle W p 0 0 0.0 0.0 0 0 0 0 0 0 0 0 0 0 0 0	Oct 6 Bal L S 5 4 1 1.0 4.0 1 1 0 0 0 1 0 0 0 0 Oct 13 @ LAC W S 2 1 1 0.0 0.0 0 1 0 0 0 0 0 0 0 0
Nov 24 @ Ind W p 2 2 0 0.0 0.0 1 0 0 0 0 0 0 0 0	Oct 28 Mia W S 5 3 2 1.0 0.0 1 1 0 0 0 0 0 0 0 0
Dec 4 NYG W p 2 2 0 0.0 0.0 0 0 0 0 0 0 0 0	Nov 3 Ind W S 3 3 0 2.0 15.0 3 2 0 0 0 0 1 1 0 0
Dec 11 @ Buf W S 6 5 1 2.5 11.0 3 3 0 0 0 0 0 0 0	Nov 10 LAR W S 4 3 1 0.0 0.0 0 0 0 0 0 0 0 0 0
Dec 18 @ Cin W S 3 2 1 0.0 0.0 0 1 0 0 0 0 0 0 0	Nov 14 @ Cle L S 6 4 2 0.0 0.0 0 2 0 0 0 0 0 0 0
Dec 25 Bal W S 4 3 1 1.0 6.0 1 1 0 0 0 1 0 0 0 0	Nov 24 @ Cin W S 2 2 0 1.0 8.0 1 0 0 0 0 1 1 0 0
Jan 1 Cle W S 7 5 2 1.0 7.0 1 0 0 0 0 1 0 0 0 0 Totals 7-0 7/4 24 19 5 4.5 24.0 6 5 0 0 0 1 1 0 0 0	Dec1 Cle W S 6 4 2 1.5 7.0 2 0 0 0 0 1 1 0 0 0 Dec8 @ Ari W S 5 4 1 1.0 4.0 1 3 0 0 0 0 0 0 0
Playoffs	Dec 8 @ Ari W S
Jan 8 Mia W S 6 3 3 0.5 3.0 2 0 0 0 0 0 0 0	Dec 22 @ NYJ L S 6 2 4 1.0 1.0 1 2 0 0 0 0 0 0 0
Jan 15 @ KC W S 4 4 0 0.0 0.0 1 0 0 0 1 0 0 0 0	Dec 29 @ Bal L S 4 4 0 1.0 0.0 2 1 0 0 0 0 0 0 0
Jan 22 @ NE L S 5 3 2 0.0 0.0 0 1 0 0 0 0 0 0 0	Totals 8-8 16/16 68 49 19 11.5 57.0 17 16 0 0 0 3 4 2 0 0
Totals 2-1 3/3 15 10 5 0.5 3.0 3 1 0 0 0 1 0 0 0	anna Pire I. and Breaters
2017 Pittsburgh Steelers	2020 Pittsburgh Steelers Date Opp W/L P/S Tot Solo Asst Sk - Yds QBP TFL Int - Yds -TD PD FF FR - Yds SpT
Date Opp W/L P/S Tot Solo Asst Sk - Yds QBP TFL Int - Yds -TD PD FF FR - Yds SpT	Sept 14 @ NYG W S 4 3 1 0.0 0.0 1 2 0 0 0 1 0 0 0 0
Sept 10 @ Cle W IA	Sept 20 Den W S 2 1 1 1.0 8.0 3 0 0 0 0 1 0 0 0
Sept 17 Min W S 2 1 1 1.0 11.0 1 1 0 0 0 1 0 0 0 0	Sept 27 Hou W S 3 1 2 1.5 3.0 2 0 0 0 0 0 0 0 0
Sept 24 @ Chi L S	Oct 11 Phi W S 2 0 2 0.5 5.0 2 0 0 0 0 0 0 0 0 0 0 0 0 0 0 0 0 0 0
Oct 1 @ Bal W S	Oct 18 Cle W S 4 4 0 2.0 13.0 2 2 0 0 0 0 0 0 0 0 O O O O O O O O O
Oct 15 @ KC W S 1 1 0 0.0 0.0 0 0 0 0 0 0 0 0 0	Nov1 @ Bal W S 4 4 0 1.0 1.0 0 0 0 0 0 0 1 0 0 0
Oct 22 Cin W S 3 1 2 1.0 13.0 1 1 0 0 0 0 0 0 0	Nov 8 @ Dal W S 1 1 0 0.0 0.0 1 0 0 0 0 0 0 0 0
Oct 29 @ Det W S 4 3 1 0.0 0.0 0 0 0 0 0 0 0 0 0	Nov 15 Cin W S 3 2 1 1.0 7.0 2 1 0 0 0 0 0 0 0
Nov 12 @ Ind W S 4 4 0 1.0 13.0 1 3 0 0 0 0 0 0 0	Nov 22 @ Jax W S 3 2 1 1.0 9.0 2 1 0 0 0 1 0 0 0
Nov 16 Ten W S 2 1 1 0.0 0.0 0 0 0 0 0 0 0 0 0 0 0 0 0 0	Dec 2 Bal W S 5 5 0 0.0 0.0 0 2 0 0 0 0 0 0 0
Nov 26 GB W S 4 3 1 0.0 0.0 0 0 0 0 0 0 0 0 0 0 0 0 0 0 0	Dec 7 Was Placed on injured reserve on Dec. 3, 2020 Totals 11-0 11/11 31 23 8 8.0 46.0 15 8 0 0 2 2 0 0 0
Dec 10 Bal W S 1 1 0 0.0 0.0 0 0 0 0 0 0 0 0 0 0	Totals 11-0 11/11 31 23 8 8.0 46.0 15 8 0 0 0 2 2 0 0 0
Dec 17 NE L S 2 2 0 1.0 7.0 1 2 0 0 0 0 0 0 0	
Dec 25 @ Hou W S 6 5 1 0.0 0.0 0 0 0 0 0 0 1 0 0	
Dec 31 Cle W S 0 0 0 0.0 0.0 0 0 0 0 0 0 0 0 0 0 0	
Totals 13-3 15/15 40 31 9 6.0 56.0 7 12 0 0 0 1 0 1 0 0	
Playoffs Jan 14 Jax L S 4 3 1 0.0 0.0 0	
Totals 0-1 1/1 4 3 1 0.0 0.0 0 0 0 0 0 0 0 0 0 0	

					BU	יט טו	UPR	133	NF	L 51.	AIIS	SIIC	5						
REGU	LAR SEASON	1		TAC	KLES						INT	ERCE	PTIO	NS		FUN	/IBLE	S	
Year	Team	GP	GS	Tot	Solo	Asst	Sk	Yds	QBP	TFL	No	Yds	Lg	TD	PD	FF	FR	Yds	SpT
2015	Pittsburgh	16	5	26	17	9	4.0	7.0	6	4	0	0	0	0	1	0	0	0	0
2016	Pittsburgh	7	4	24	19	5	4.5	24.0	6	5	0	0	0	0	1	1	0	0	0
2017	Pittsburgh	15	15	40	31	9	6.0	56.0	7	12	0	0	0	0	1	0	1	0	0
2018	Pittsburgh	16	15	42	30	12	5.5	39.5	13	8	1	10	10t	1	3	1	0	0	0
2019	Pittsburgh	16	16	68	49	19	11.5	57.0	17	16	0	0	0	0	3	4	2	0	0
2020	Pittsburgh	11	11	31	23	8	8.0	46.0	15	8	0	0	0	0	2	2	0	0	0
NFL T	otals	81	66	231	169	62	39.5	229.5	64	53	1	10	10t	1	11	8	3	0	0

PLAY	OFFS			TAC	KLES						INT	ERCE	PTIO	NS		FUN	IBLE:	S	
Year	Team	GP	GS	Tot	Solo	Asst	Sk	Yds	QBP	TFL	No	Yds	Lg	TD	PD	FF	FR	Yds	SpT
2015	Pittsburgh	2	2	6	4	2	0.0	0.0	0	2	0	0	0	0	0	0	0	0	0
2016	Pittsburgh	3	3	15	10	5	0.5	3.0	3	1	0	0	0	0	1	0	0	0	0
2017	Pittsburgh	1	1	4	3	1	0.0	0.0	0	0	0	0	0	0	0	0	0	0	0
NFL T	otals	6	6	25	17	8	0.5	3.0	3	3	0	0	0	0	1	0	0	0	0

Single-Game Highs

Tackles - 7 vs. Cleveland (1/1/17) Sacks - 2.5 at Buffalo (12/11/16)

Interceptions - 1 at Tampa Bay (9/24/18)

Forced Fumbles - 1 (Eight times, last at Baltimore 11/1/20)

Fumble Recovery - 1 (Three times, last at Cincinnati 11/24/19)

Passes Defensed - 2 at Cleveland (9/9/18)


Playoff Single-Game Highs

Tackles - 6 vs. Miami (1/8/17) Sacks - 0.5 vs. Miami (1/8/17)

Passes Defensed - 1 at Kansas City (1/15/17)

Additional Statistics

Touchdown - 1 (10-yard interception return at Tampa Bay, 9/24/18)



DARRYNTON

ACQUIRED: 3RD ROUND - 2020 • NFL EXPERIENCE (NFL/TITANS): 2/2

HOMETOWN: OAK HILL, FLA.

RUNNING BACK • 5'10" • 203 LBS • COLLEGE: APPALACHIAN STATE GAMES PLAYED/GAMES STARTED: 5/0 (PLAYOFFS: 1/0)

PRO: The Titans selected Darrynton Evans in the third round (93rd overall) of the 2020 NFL Draft. The 5-foot-10-inch, 203-pounder brings a complete skill set to the running back corps, excelling in rushing between the tackles, blocking, and the ability to catch the ball out of the backfield. The Appalachian State product has also shown big-play ability having posted 11 rushes of at least 50 yards in his final two seasons for the Mountaineers. As a junior in 2019, Evans scored 24 total touchdowns which ranked third nationally.

CAREER HIGHLIGHTS:

 As a rookie, Evans saw action in five games and carried the ball 14 times for 54 yards, and caught two passes for 27 yards with a touchdown. He also returned nine kickoffs for 206 yards.

TITANS TIDBITS:

- In 2019, Evans' mother, Evelyn, a retired probation officer for the Department of Corrections, was diagnosed with endometrial cancer. Luckily, doctors caught it early, but she couldn't come to his games for half of the season because of treatment and needing to be close to home. But once she was cleared to attend, she didn't miss another game. At the NFL Scouting Combine in February, Evans raised money and brought awareness to ECANA (Endometrial Cancer Action Network for African-Americans) by getting pledges for every inch of his vertical leap. He raised more than \$3,200 with a vertical of 37 inches.
- · Evans grew up with and went to high school with San Francisco 49ers running back Raheem Mostert, Tampa Bay Buccaneers safety D'Cota Dixon and Washington linebacker Cole Holcolmb. Mostert, who led the NFC champion 49ers in rushing in 2019, was among the first to reach out to Evans on social media during the draft, tweeting three simple words: "We built different!"
- · Evans got a headstart on the Titans' playbook during his final season at Appalachian State. Every year, the Mountaineer coaches study one NFL offense and incorporate some of its principles into their own playbook. It just so happened that App State chose the Titans prior to the 2019 season.
- Evans earned a grade point average of 3.34 and was tabbed the Sun Belt's Top Scholar by Street & Smith magazine.
- Evans enjoys playing video games, particularly NBA2K, Call of Duty and Madden, solving rubix cubes and producing music in his spare time.

CAREER TRANSACTIONS:

. The Oak Hill, Fla., native was selected by the Titans in the third round (93rd overall) of the 2020 NFL Draft.

SEASON RECAPS:

2020 (5/0, 1/0): Played in five games as a rookie and rushed 14 times for 54 yards. Caught two passes for 27 yards with a touchdown. Returned nine kickoffs for 206 yards and added a special teams tackle. Was inactive for three games. Placed on injured reserve on Oct. 15 and missed eight games. Activated from injured reserve designated to return on Dec. 7. Played as a reserve in the postseason contest and rushed once for one yard, while returning two kickoffs for 46 yards. Tied for the team lead in special teams tackles once in 2020 (at HOU). Made his NFL debut at Minnesota (9/27/20). Scored his first career touchdown on a three-yard reception against Detroit (12/20/20).

- At Minnesota (9/27), played as a reserve at running back in his first NFL contest and carried the ball three times for nine yards.
- · Against Buffalo (10/13), saw action as a reserve at running back and rushed twice for 12 yards before leaving the contest in the second stanza

with an injury.

- Against Detroit (12/20), returned to the lineup as a reserve at running back and carried the ball eight times for 30 yards. Caught two passes for 27 yards with his first career score. Set up a Titans' touchdown with a 24-yard catch down to the Lions' five-yard line in the fourth quarter. Gave the Titans a 46-25 lead with his first career touchdown on a three-yard scoring catch late in the final stanza.
- At Green Bay (12/27), played as a reserve at running back and as a kickoff returner. Rushed once for three yards and returned six kickoffs for 145 yards.
- At Houston (1/3), saw action as a reserve at kick returner and on special teams coverage units in the Titans' division-clinching victory. Returned one kickoff for 16 yards. Notched a special teams stop on punt coverage. Against Baltimore (1/10), played as a reserve on special teams and saw limited snaps at running back in his postseason debut. Carried the ball once for one yard. Returned two kickoffs for 46 yards.

COLLEGE:

- In three on-field seasons at Appalachian State (2016, 2018-19), Evans appeared in 39 games and made 22 starts. He was a two-time All-Sun Belt first-team selection, and was the Sun Belt's Offensive Player of the Year in 2019 after posting 1,480 rushing yards and scoring 24 total touchdowns. Evans was a two-time Sun Belt Championship Game MVP and MVP of the 2019 New Orleans Bowl. He finished his career with 2,884 rushing yards (ninth all-time at Appalachian State) despite being the primary running back for just 23 career games. Set school records for most career rushes without a fumble (482) and single-season rushes without a fumble (255 in 2019). Had 4,642 all-purpose yards, including 1,439 yards on kickoff returns and 319 yards as a receiver, plus 14 passing yards on a forward-flipped jet sweep. Scored 34 total touchdowns with 25 rushing, six receiving and a program-record three as a kick returner. Totaled 11 runs of at least 50 yards in his final two seasons.
- As a junior (2019), named Sun Belt Offensive Player of the Year after producing 2,064 all-purpose yards, including 1,480 rushing on 255 carries, 198 receiving yards on 21 catches and 386 yards on 16 kickoff returns. Scored 24 total touchdowns (18 rushing, five receiving, one on a kickoff return) to rank third nationally, tie the Sun Belt's single-season record and post the second-highest single-season total in Appalachian State history. Joined Stanford's Christian McCaffrey (2015) and East Carolina's Chris Johnson (2007) as the only FBS players this millennium with at least 1,400 rushing yards, five touchdown receptions and a kickoff return for a score in the same season. Made watch lists for Maxwell, Doak Walker Award and Paul Hornung awards.
- · As a redshirt sophomore (2018), named first-team All-Sun Belt after registering a league-leading 1,187 rushing yards on 179 attempts, even though he didn't become the team's primary running back until Game 5, following a season-ending injury to starter Jalin Moore. His 6.6-yards per carry was the third-best season average in Appalachian State history for a player with at least 150 attempts. His nine touchdowns included seven rushing, one receiving and one via a kickoff return. Caught 12 passes for 87 yards. Returned 15 kickoffs for 490 yards with a score. As the primary back over the final nine games, rushed for 1,060 yards for an average of 117.8 yards per game. Led the Sun Belt at 91.3 rushing yards per game and second at 135.7 all-purpose yards per game. Rushed for more than 100 yards in seven of the last nine games.
- As a sophomore (2017), redshirted.
- As a freshman (2016), played in the final 12 games of the season, contributing as a kickoff returner and as a backup running back. Rushed for 217 yards on 48 carries and hauled in six passes for 34 yards. Returned

25 kickoffs for 563 yards with a touchdown. Finished with 814 all-purpose vards.

• Graduated with a degree in communication studies with a minor in sports science and coaching from Appalachian State.

PERSONAL:

- Attended New Smyrna Beach (Fla.) High School and was named honorable-mention 6A All-State and first-team All-Area as a team captain and two-time team MVP.
- Rushed for more than 1,600 yards and 25 touchdowns over his final two high school seasons despite missing six games due to injury.
- As a senior (2105), recorded 940 rushing yards and nine touchdowns in just seven games. Participated in Central Florida East-West All-Star game.
- As a junior (2014), had a breakout campaign, rushing for nearly 700 yards and 16 touchdowns before suffering a broken thumb that forced him to miss the final three games of the season.
- Was an honor roll student and member of the National Honor Society.
- Also participated in track (100, long jump, 200, 4x100), and played basketball.
- Son of Darry and Evelyn Evans and has two older sisters, Kristen and Dasmine, and an older brother, Darryl II.
- Follow Evans on Twitter and Instagram at @ItzLiveee
- Born Darrynton L.A. Evans on July 9, 1998 in Daytona Beach, Fla.

2020 Ter	nes	see Tit	ans			RU:	SHING				R	ECEIVI	NG		Dec 6		Cle	L	IR					- 1					
Date		Opp	W/L	P/S	Att	Yds	Avg	Lg	TD	No	Yds	Avg	Lg	TD	Dec 13	@	Jax	W	IA										
Sept 14	@	Den	W	IA				_					Ĭ		Dec 20		Det	W	р	8	30	3.8	9	0	2	27	13.5	24	1
Sept 20		Jax	W	IA											Dec 27	@	GB	L	p	1	3	3.0	3	0	0	0	-	0	0
Sept 27	@	Min	W	р	3	9	3.0	4	0	0	0	-	0	0	Jan 3	@	Hou	W	p p	0	0	-	0	0	0	0	-	0	0
Oct 13		Buf	W	p	2	12	6.0	9	0	0	0	-	0	0	Totals			11-5	5/0	14	54	3.9	9	0	2	27	13.5	24	1
Oct 18		Hou	W	ΙŔ											Playoffs	6													
Oct 25		Pit	L	IR											Jan 10		Bal	L	р	1	1	1.0	1	0	0	0	-	0	0
Nov 1	@	Cin	L	IR											Totals			0-1	1/0	1	1	1.0	1	0	0	0		0	0
Nov 8		Chi	W	IR																									
Nov 12		Ind	L	IR																									
Nov 22	@	Bal	W	IR																									
Nov 29	@	Ind	W	IR																									

				DARR	YNTO	N EVA	NS' N	FL STA	ATISTIC	CS					
REGU	LAR SEASON				RUSI	HING				RECE	IVING				
Year	Team	GP	GS	No	Yds	Avg	Lg	TD	Att	Yds	Avg	Lg	TD		
2020	Tennessee	5	0	14	54	3.9	9	0	2	27	13.5	24	1		
NFL T	otals	5	0	14	54	3.9	9	0	2	27	13.5	24	1		
REGU	REGULAR SEASON PUNT RETURNS KICKOFF RETURNS Year Team No FC Yds Avg Lg TD No Yds Avg Lg														
Year	Team	No	FC	Yds	Avg	Lg	TD	No	Yds	Avg	Lg	TD			
2020	Tennessee	0	0	0	-	0	0	9	206	22.9	31	0			
NFL T	otals	0	0	0	-	0	0	9	206	22.9	31	0			
PLAY	nees				RUSI	IING				RECE	IVING				
Year	Team	GP	GS	No	Yds	Avg	Lq	TD	Att	Yds	Avg	Lq	TD		
2020	Tennessee	1	0	1	1	1.0	9	0	0	0		 0	0		
NFL T		1	0	1	1	1.0	1		0	0		0	0		
							- 1	0	U	U	-				
	o.u.o	'	U		•	1.0	1	U	1 0	U	-	U	Ū		
PLAY				JNT RET	-	1.0	'	•	KOFF RE		-	v	Ū		
PLAY(Year		No			-	Lg	TD	•			- Lg	TD	Ü		
	OFFS	•	Pl	JNT RET	URNS		-	KIC	KOFF RE	TURNS	Lg 25	·			
Year	OFFS Team Tennessee	No	Pl FC	JNT RET Yds	URNS Avg	Lg	TD	KIC No	KOFF RE	TURNS Avg		TD			

Single-Game Highs

Rushes - 8 vs. Detroit (12/20/20)

Rushing Yards - 30 vs. Detroit (12/20/20)

Long Rush - 9 (Twice, last 8 vs. Detroit 12/20/20)

Receptions - 2 vs. Detroit (12/20/20)

Receiving Yards - 27 vs. Detroit (12/20/20)

Long Reception - 24 vs. Detroit (12/20/20)

Touchdowns - 1 vs. Detroit (12/20/20)

Kickoff Returns - 6 at Green Bay (12/27/20)

Kickoff Return Yards - 145 at Green Bay (12/27/20)

Long Kickoff Return - 31 at Green Bay (12/27/20)

Playoff Single-Game Highs

Rushes - 1 vs. Baltimore (1/10/21)

Rushing Yards - 1 vs. Baltimore (1/10/21)

Long Rush - 1 vs. Baltimore (1/10/21)

Kickoff Returns - 2 vs. Baltimore (1/10/21)

Kickoff Return Yards - 46 vs. Baltimore (1/10/21)

Long Kickoff Return - 25 vs. Baltimore (1/10/21)

Additional Statistics

Special Teams Tackles - 1 (2020)



54 RASHAAN EVANS

LINEBACKER • 6'2" • 232 LBS • COLLEGE: ALABAMA

ACQUIRED: 1ST ROUND - 2018 • NFL EXPERIENCE (NFL/TITANS): 4/4

HOMETOWN: AUBURN, ALA.

GAMES PLAYED/GAMES STARTED: 47/39 (PLAYOFFS: 4/4)

PRO: The Titans traded up to select Rashaan Evans with the 22nd overall pick in the first round of the 2018 NFL Draft. The 6-foot-2 inch, 232-pound defender was identified as a playmaker that could quickly bolster the linebacking corps and develop into a leader on defense. He appeared in all but one game in his first three campaigns, including starts at inside linebacker in every game from 2019 to 2020. He led the Titans defense with 139 tackles and 11 tackles for loss in his second season.

CAREER HIGHLIGHTS:

- In 2020, Evans started every game for the second consecutive season and finished third on the defense with 96 tackles.
- In 2019, Evans started every game during the regular season and playoffs. He led the team with 139 tackles and 11 tackles for loss.
- As a rookie in 2018, Evans played in 15 games with seven starts at inside linebacker and totaled 63 tackles, six quarterback pressures, two tackles for loss and three passes defensed.

TITANS TIDBITS:

- Upon being drafted by Tennessee, Evans was reunited with former Crimson Tide teammate Derrick Henry. Henry phoned Evans immediately after he was selected with the 22nd pick to congratulate him.
- He has two pregame rituals. Evans prays before each game and pulls grass from the field early in pregame to get a feel for the turf.
- His nickname is 'Razor, because I cut up.'
- At Alabama, Evans shared the field with his brother, Alex, a member of the Crimson Tide spirit squad.
- Two of his football role models are DeMarcus Ware and Lawrence Taylor.
 He met Ware, who also is from Auburn, Ala., at the 2018 NFL Draft. He later had a chance to meet Taylor during a trip to Miami and calls each experience an "amazing moment."
- Growing up in rural Alabama, Evans would chase wild horses to work on improving his speed and athleticism.
- Evans' father, Alan, was a star running back at Auburn. Evans' mother, Chenavis, received four degrees from Auburn, including her doctorate. Evans' older sister was a cheerleader at Auburn, and despite the family ties including his cousins attending Auburn, Evans stuck with his gut and instead chose Alabama.

CAREER TRANSACTIONS:

 The Auburn, Ala., native was selected by the Titans in the first round (22nd overall) of the 2018 NFL Draft.

SEASON RECAPS:

2020 (16/16, 1/1): Started all 16 games at linebacker and finished third on the team with 96 tackles. Registered a half sack, a stop for loss, six quarterback pressures, five passes defensed and a fumble recovery. Started the postseason contest and notched nine tackles, including a stop for loss. Led the team in tackles twice in 2020 (vs. BUF, at BAL). Led or tied for the team lead in quarterback pressures three times in 2020 (at BAL, vs. CLE, at GB). Tied for the team lead in passes defensed twice in 2020 (at JAX, at HOU).

- At Minnesota (9/27), registered seven tackles and a fumble recovery.
 Recovered a Dalvin Cook fumble that was forced by Johnathan Joseph and returned it 25 yards to the Vikings' 20-yard line setting up a Titans' field goal in the opening quarter.
- Against Buffalo (10/13), led the team with eight tackles.
- Against Houston (10/18), produced seven tackles and a quarterback pressure. Combined with Jeffery Simmons to stuff David Johnson for no

gain on a goalline rush in the second quarter. Shot through the line and stuffed David Johnson for no gain on a goalline rush in the fourth quarter.

- Against Chicago (11/8), tallied four tackles, including a half sack and a quarterback pressure. Teamed with DaQuan Jones to drop Nick Foles for a sack early in the fourth quarter.
- Against Indianapolis (11/12), collected six tackles. Finished off a goalline stand by stuffing Jordan Wilkins for no gain on a fourth-down rush off right guard in the third quarter.
- At Baltimore (11/22), led the team with nine tackles. Combined with Harold Landry III to stuff Lamar Jackson for no gain on a rush early in the fourth quarter.
- Against Cleveland (12/6), tallied six tackles, including a stop for loss and a quarterback pressure. Teamed with Jeffery Simmons to stonewall Kareem Hunt for a one-yard loss on a rush up the middle in the opening stanza.
- At Jacksonville (12/13), notched eight tackles, two passes defensed and a quarterback pressure. Ended a Jaguars' drive by breaking up a third-and-four pass intended for Laviska Shenault Jr. late in the first quarter. Batted down a deep pass intended for Keelan Cole Sr. in the second stanza.
- At Houston (1/3), notched four tackles and a pass defensed in the Titans' division-clinching victory. Deflected a pass intended for David Johnson in the first quarter.
- Against Baltimore (1/10), started at linebacker and posted nine tackles, including a stop for loss and a quarterback pressure. Stonewalled J.K. Dobbins for a six-yard loss on a short pass in the second quarter.

2019 (16/16, 3/3): Started all 16 games at linebacker and led the team with a career-best 139 tackles and 11 stops for loss. Also posted 2.5 sacks, 11 quarterback pressures, a pass defensed and a fumble recovery he returned for a touchdown. Started all three postseason contests and recorded 22 tackles, two quarterback pressures and three stops for loss. Led the team in tackles seven times (at ATL, vs. BUF, at DEN, vs. LAC, vs. TB, at CAR, at NE). Tied for the team lead in sacks twice (vs. KC, vs. JAX).

- At Atlanta (9/29), led the team with 10 tackles, a half sack, a stop for loss and two quarterback pressures. Combined with Isaiah Mack to drop Matt Ryan for a five-yard sack in the final quarter.
- Against Buffalo (10/6), led the team with 10 tackles, including a stop for loss. Stonewalled Frank Gore for a one-yard loss in the first quarter.
- At Denver (10/13), led the team with 11 tackles. Forced the Broncos to kick a field goal by stonewalling Phillip Lindsay for no gain on a third-and-one rush in the second quarter.
- Against L.A. Chargers (10/20), led the team with 11 tackles, including a stop for loss and a quarterback pressure. Combined with Logan Ryan to stuff Melvin Gordon for a two-yard loss on a rush off right guard in the opening quarter. Combined with Jeffery Simmons to stop Gordon for no gain on first-and-goal during the final goal-line stand.
- Against Tampa Bay (10/27), led the team with a career-best 14 tackles, including a stop for loss. Shot through the line and stuffed Dare Ogunbowale for a two-yard loss on a third-and-four rush up the middle in the second quarter.
- At Carolina (11/3), led the team with 12 tackles to go along with a quarterback pressure.
- Against Kansas City (11/10), registered seven tackles, a sack, two stops for loss, two quarterback pressures and a fumble recovery he returned for a touchdown. Stopped Darwin Thompson for a one-yard loss on a rush off left end in the second quarter. Scooped up a Damien Williams' fumble that was forced by David Long Jr. and raced 53 yards for a touchdown, his first career score, in the second stanza. Halted a Chiefs' drive by dropping Patrick Mahomes for a five-yard sack on third-and-two late in the fourth quarter.

 Against Jacksonville (11/24), notched three tackles, a sack, a stop for loss and a quarterback pressure. Dropped Nick Foles for a six-yard sack late in the fourth quarter.

- Against New Orleans (12/22), started at linebacker and produced 10 tackles, including two stops for loss. Stuffed Alvin Kamara for a one-yard loss on a rush up the middle in the first quarter. Stopped Deonte Harris for no gain on a short pass in the fourth quarter. Teamed with Matt Dickerson to stonewall Latavius Murray for a one-yard loss on a rush off left guard in the final quarter.
- At New England (1/4), started at linebacker in his first career postseason game and led the team with 12 tackles, including a team-high three tackles for loss. Stuffed Rex Burkhead for a one-yard loss on a rush off left guard in the first quarter. Combined with Jayon Brown to stonewall Sony Michel for no gain on a rush off right tackle in the opening quarter. Stopped Michel for a one-yard loss on a first-and-goal rush off left tackle during the Titans' goal-line stand in the second quarter. Shot through the line and stuffed Michel for a two-yard loss on a third-and-goal rush during the Titans' goal-line stand in the second quarter.
- At Baltimore (1/11), recorded nine tackles and two quarterback pressures.
 Stopped Mark Ingram II for no gain on a rush off right guard in the opening quarter.
- At Kansas City (1/19), started at linebacker but was in and out of the lineup because of injury. Registered a tackle on defense.

2018 (15/7): Played in 15 games with seven starts at linebacker as a rookie. Collected 63 tackles, six quarterback pressures, two tackles for loss and three passes defensed. Was inactive for one contest. Led the team in tackles twice (vs. BAL, vs. NYJ). Tied for the team lead in passes defensed once (vs. PHI). Saw action in his first career NFL game against Houston (9/16/18). Made his first career start at Jacksonville (9/23/18).

- Against Houston (9/16), made his NFL debut on special teams.
- At Jacksonville (9/23), made his first career start at linebacker and posted a tackle.
- Against Philadelphia (9/30), saw significant action as a reserve at linebacker and notched four tackles, a quarterback pressure and a pass defensed.
- Against Baltimore (10/14), started at linebacker and led the team with nine tackles, including a stop for loss. Combined with Brian Orakpo to stuff Alex Collins for a one-yard loss on a rush off right end in the first quarter.
 Stopped Gus Edwards for no gain on a rush off right tackle late in the fourth quarter.
- Against New England (11/11), played as a reserve at linebacker and notched two tackles, two quarterback pressures and a pass defensed.
 Combined with Austin Johnson to stop Sony Michel for no gain on a rush up the middle in the second quarter.
- At Houston (11/26), started at linebacker and recorded seven tackles and a quarterback pressure. Halted a Texans' drive by stuffing Alfred Blue for no gain on a third-and-one rush early in the fourth quarter.
- Against N.Y. Jets (12/2), played as a reserve at linebacker and led the team with eight tackles. Stuffed Isaiah Crowell for no gain on a rush off right guard in the second quarter. Ended a Jets' drive by stonewalling Crowell for no gain on a run up the middle on third-and-two in the second stanza. Stopped Elijah McGuire for no gain on a rush off right tackle in the fourth quarter.
- Against Jacksonville (12/6), saw action as a reserve at linebacker and amassed five tackles and a quarterback pressure. Shot through the line and stonewalled Leonard Fournette for no gain on a fourth-and-goal rush from the one-yard line in the second quarter. Combined with Adoree' Jackson to stuff Carlos Hyde for a two-yard loss on a short pass in the second quarter.
- At N.Y. Giants (12/16), started at linebacker and posted five tackles, including a stop for loss and a quarterback pressure in the Titans' first shutout win since 2000. Stuffed Saquon Barkley for no gain on a rush up the middle late in the first quarter. Stonewalled Barkley for a four-yard loss on a rush off left end to begin the second half.
- Against Washington (12/22), played as a reserve at linebacker and totaled six tackles. Halted a drive by combining with Jayon Brown to stuff Adrian Peterson for no gain on a third-and-one rush off left guard in the first quarter.
- Against Indianapolis (12/30), saw action as a reserve at linebacker and registered three tackles and a pass defensed. Broke up a third-and-10 pass intended for T.Y. Hilton late in the second quarter.

COLLEGE:

• In four seasons at Alabama (2014-17), Evans appeared in 53 games

- with 14 starts and totaled 152 tackles, 15.0 sacks, 23.5 tackles for loss, five passes defensed, 19 quarterback hurries, two forced fumbles and two fumble recoveries. He started 14 games over his final two seasons and appeared in three CFP National Championship contests with two victories.
- As a senior (2017), played and started 12 games and tied for the team lead in tackles with 74. He led the Crimson Tide with 13 tackles for loss despite missing a pair of games due to injury. Also posted seven quarterback hurries, six sacks, three passes defensed, one forced fumble and one fumble recovery. Named First Team All-American by the AFCA, Associated Press First Team All-SEC and Second Team All-SEC by conference coaches. Chosen as one of 15 semifinalists for the Butkus Award. Tabbed to the Nagurski Trophy Preseason Watch Lists and earned Second Team Preseason All-American recognition by Phil Steele.
- As a junior (2016), saw action in 14 games with two starts in his first season at inside linebacker, entering the starting lineup after an injury to Shaun Dion Hamilton. Totaled 53 tackles, four sacks, 4.5 tackles for loss, two passes defensed, six quarterback hurries, one forced fumble and one fumble recovery.
- As a sophomore (2015), saw action in 14 games as outside linebacker and on special teams. Totaled 10 tackles, four sacks, four tackles for loss and three quarterback hurries.
- As a freshman (2014), appeared in 13 games as a true freshman and totaled 15 tackles, a sack, two tackles for loss and three quarterback hurries.
- · Graduated from Alabama in December 2017 with a degree in psychology.

- Attended Auburn (Ala.) High School where he became a five-star prospect. Ranked as the No. 2 outside linebacker in the nation and No. 52 overall player by ESPN. Rated as ESPN's No. 4 player in Alabama and No. 30 player in the Southeast Region. Named First Team 6A All-State by the Alabama Sports Writers Association as a senior, and named ASWA 6A Lineman of the Year.
- As a senior, finished with 77 tackles, 17.5 sacks, five passes defensed, three forced fumbles, one fumble recovery and one blocked punt.
- · Son of Chenavis and Alan Evans.
- Evans is the second oldest of five children. He has one younger brother and three sisters.
- List of favorites: (TV show) "Martin"; (movies) "Transformers"; (musicians) Green Day, Boys II Men, James Brown, Michael Jackson, Prince, Jodeci; (song on his pregame playlist) "No Heart" by 21 Savage; (athlete as a child) LeBron James; (food) chicken fettuccine; and (guilty pleasure) cheesecake.
- Follow Evans on Twitter at @616evans4.
- Follow Evans on Instagram at @r.blade .
- Born Alan Rashaan Evans on Nov. 8, 1995 in Auburn, Ala.

									R	AS	SH.	AA	N	Ξ	V	A	NS	5'	D	EF	ENS	VE	G	A	M	3	BY.	G	AM	Ε									
2018 Te	nnesse	Tita	ıns																		Dec 22	NO	1	S	1	0	6 4	0.0	0.0	0	2	0	0	0	0	0	0	0	0
Date	Opp			P/S	Tot S	Solo	Asst		Sk -	. Yds	QBP	TFI	Int -	Yds -	TD	PD	FF	FR -	Yds :	SnT	Dec 29	@ Ho	ı W				4 3	0.0		0	1	0	0	0	0	0	0	0	0
Sept 9	@ Mia		_	IA		00.0	71001		,,,	1 40	ςυ.			· uo					. 40	ор.	Totals	© 110		7 16/	16 13	_	4 55			11	11	0	0	0	1	0	_	53t	0
Sept 16		· V	_	D	0	0	0	0	.0	0.0	0	0	0	0	0	0	0	0	0	0	Playoffs	3	•			•			10.0	•••		٠	٠	٠	•	٠	•		·
Sept 23	@ Jax	(V	V	Ś	1	1	0	0	.0	0.0	0	0	0	0	0	0	0	0	0	0	Jan 4	@ NE	W	S	1	2	8 4	0.0	0.0	0	3	0	0	0	0	0	0	0	0
Sept 30	Phi	٧	V	р	4	2	2	0	.0	0.0	1	0	0	0	0	1	0	0	0	0	Jan 11	@ Bal	W			9	8 1	0.0	0.0	2	0	0	0	0	0	0	0	0	0
Oct 7	@ But	Ĺ		S	6	5	1	0	.0	0.0	0	0	0	0	0	0	0	0	0	0	Jan 19	@ KC	L	S		1	0 1	0.0	0.0	0	0	0	0	0	0	0	0	0	0
Oct 14	Bal	L		S	9	8	1	0	.0	0.0	0	1	0	0	0	0	0	0	0	0	Totals		2-1	1 3/3	3 2	2 1	6 6	0.0	0.0	2	3	0	0	0	0	0	0	0	0
Oct 21	@ LA	C L		S	2	1	1	0	.0	0.0	0	0	0	0	0	0	0	0	0	0	1																		
Nov 5	@ Da	V	V	S	4	2	2	0	.0	0.0	0	0	0	0	0	0	0	0	0	0	2020 Te	nnessee	Tita	าร															
Nov 11	NE	٧	V	р	2	2	0	0	.0	0.0	2	0	0	0	0	1	0	0	0	0	Date	Орр	W/	L P/	S To	t Sol	o Asst	SI	- Yds	QBP	TFL	Int -	Yds	-TD	PD	FF	FR - ۱	ds S	βpT
Nov 18	@ Ind	L		p	1	1	0	0	.0	0.0	0	0	0	0	0	0	0	0	0	0	Sept 14	@ Der	n W	S		1	0 1	0.0	0.0	0	0	0	0	0	0	0	0	0	0
Nov 26	@ Ho	u L		S	7	4	3	0	.0	0.0	1	0	0	0	0	0	0	0	0	0	Sept 20	Jax	W	S		7	6 1	0.0	0.0	0	0	0	0	0	0	0	0	0	0
Dec 2	NYJ	٧	V	р	8	6	2	0	.0	0.0	0	0	0	0	0	0	0	0	0	0	Sept 27	@ Mir	W	S		7	4 3	0.0	0.0	0	0	0	0	0	0	0	1	25	0
Dec 6	Jax	٧	V	р	5	4	1	0	.0	0.0	1	0	0	0	0	0	0	0	0	0	Oct 13	Buf	W	S		8	6 2	0.0	0.0	0	0	0	0	0	0	0	0	0	0
Dec 16	@ NY	G V	V	S	5	4	1	0	.0	0.0	1	1	0	0	0	0	0	0	0	0	Oct 18	Hou	W	S		7	5 2	0.0	0.0	1	0	0	0	0	0	0	0	0	0
Dec 22	Was	٧	V	р	6	2	4	0	.0	0.0	0	0	0	0	0	0	0	0	0	0	Oct 25	Pit	L	S		5	2 3	0.0	0.0	0	0	0	0	0	1	0	0	0	0
Dec 30	Ind	L		р	3	0	3	0	.0	0.0	0	0	0	0	0	1	0	0	0	0	Nov 1	@ Cin	L	S		7	3 4	0.0	0.0	0	0	0	0	0	0	0	0	0	0
Totals		9-	7	15/7	63	42	21	0	.0	0.0	6	2	0	0	0	3	0	0	0	0	Nov 8	Chi	W	S		4	1 3	0.5	0.5	1	0	0	0	0	0	0	0	0	0
																					Nov 12	Ind	L	S		6	4 2	0.0		0	0	0	0	0	0	0	0	0	0
2019 Te	nnesse	e Tita	ıns																		Nov 22	@ Bal	W	S		9	5 4	0.0	0.0	1	0	0	0	0	0	0	0	0	0
Date	Орр			P/S	Tot S	Solo	Asst			Yds	QBP	TFL	Int -	Yds -	TD	PD	FF	FR -	Yds	SpT	Nov 29	@ Ind	W	-		4	3 1	0.0		0	0	0	0	0	1	0	0	0	0
Sept 8	@ Cle	١V	V	S	8	6	2	0	.0	0.0	0	0	0	0	0	1	0	0	0	0	Dec 6	Cle	L	S		6	3 3	0.0		1	1	0	0	0	0	0	0	0	0
Sept 15		L		S	6	4	2	0	.0	0.0	0	1	0	0	0	0	0	0	0	0	Dec 13	@ Jax	W			8	6 2	0.0	0.0	1	0	0	0	0	2	0	0	0	0
Sept 19	@ Jax		_	S	7	2	5			0.0	1	0	0	0	0	0	0	0	0	0	Dec 20	Det	W			-	5 3	0.0		0	0	0	0	0	0	0	0	0	0
Sept 29	@ Atl	٧	V	S	10	8	2	0	.5	2.5	2	1	0	0	0	0	0	0	0	0	Dec 27	@ GB	L	S		5	3 2	0.0	0.0	1	0	0	0	0	0	0	0	0	0
Oct 6	Buf	L		S	10	8	2	0	.0	0.0	0	1	0	0	0	0	0	0	0	0	Jan 3	@ Ho		_			3 1	0.0		0	0	0	0	0	1	0	0	0	0_
Oct 13	@ De		-	S	11	7	4	0		0.0	0	0	0	0	0	0	0	0	0	0	Totals		11-	5 16/	16 9	6 5	9 37	0.5	0.5	6	1	0	0	0	5	0	1	25	0
Oct 20	LAC	V		S	11	8	3	0	.0	0.0	1	1	0	0	0	0	0	0	0	0	Playoffs																		
Oct 27	TB	٧	V	S	14	6	8	0		0.0	0	1	0	0	0	0	0	0	0	0	<u>Jan 10</u>	Bal	L	S		-	5 4	0.0		1	1	0	0	0	0	0	0	0	0_
Nov 3	@ Ca		-	S	12	9	3	0	.0	0.0	1	0	0	0	0	0	0	0	0	0	Totals		0-1	1 1/°	1	9	5 4	0.0	0.0	1	1	0	0	0	0	0	0	0	0
Nov 10	KC	٧		S	7	3	4	1		5.0	2	2	0	0	0	0	0	1	53t	0																			
Nov 24	Jax	٧		S	3	1	2	1		6.0	1	1	0	0	0	0	0	0	0	0	1																		
Dec 1	@ Ind			S	4	2	2	0	.0	0.0	1	0	0	0	0	0	0	0	0	0	1																		
Dec 8	@ Oa	k V	V	S	7	5	2	0		0.0	0	0	0	0	0	0	0	0	0	0																			
Dec 15	Hou	L	-	S	12	5	7	0	.0	0.0	2	0	0	0	0	0	0	0	0	0																			
																					I																		

					RAS	НАА	NE	VAN	S' N	FL S	TAT	ISTI	CS						
REGU	LAR SEASON			TAC	KLES						INT	ERCE	PTIOI	NS		FUN	/IBLE	S	
Year	Team	GP	GS	Tot	Solo	Asst	Sk	Yds	QBP	TFL	No	Yds	Lg	TD	PD	FF	FR	Yds	SpT
2018	Tennessee	15	7	63	42	21	0.0	0.0	6	2	0	0	-	0	3	0	0	0	0
2019	Tennessee	16	16	139	84	55	2.5	13.5	11	11	0	0	0	0	1	0	1	53t	0
2020	Tennessee	16	16	96	59	37	0.5	0.5	6	1	0	0	0	0	5	0	1	25	0
NFL T	otals	47	39	298	185	113	3.0	14.0	22	4.4	0	0	^	•	9	0	2	53t	0
	Otais	47	39	290	100	113	3.0	14.0	23	14	U	U	0	0	9	U	2	331	U
PLAY		41	33		KLES		3.0	14.0	23	14	J	U ERCE			9		∠ /BLE		U
PLAY(<u>Year</u>		GP	GS	TAC	KLES		Sk		QBP	TFL	J	·			PD		_		·
	OFFS			TAC	KLES						INT	ERCE	PTIOI	NS		FUN	/BLE	S	·
Year	OFFS Team	GP	GS	TAC Tot	KLES Solo	Asst	Sk	Yds	QBP	TFL	INT No	ERCE Yds	PTIOI Lg	NS TD	PD	FUN	/IBLE	S Yds	SpT
Year 2019	OFFS Team Tennessee Tennessee	GP	GS	TAC Tot	KLES Solo	Asst 6	Sk	Yds 0.0	QBP	TFL	INT No	ERCE Yds	PTIOI Lg 0	NS TD	PD 0	FUN	/IBLE	S Yds 0	SpT 0

Single-Game Highs

Tackles - 14 vs. Tampa Bay (10/27/19)

Sacks - 1 (Twice, last vs. Jacksonville 11/24/19)

Tackles for Loss - 2 (Twice, last vs. New Orleans 12/22/19)

Quarterback Pressures - 2 (Four times, vs. Houston 12/15/19)

Fumble Recovery - 1 (Twice, last at Minnesota 9/27/20)

Passes Defensed - 2 at Jacksonville (12/13/20)

Playoff Single-Game Highs


Tackles - 12 at New England (1/4/20)

Tackles For Loss - 3 at New England (1/4/20)

Additional Statistics

Touchdowns - 1, 53-yard fumble return vs. Kansas City (11/10/19)

Veterans and Draft Picks Tennessee Titans 2021 Media Guide



CALEB

CORNERBACK • 6'2" • 197 LBS • COLLEGE: VIRGINIA TECH ACQUIRED: 1ST ROUND - 2021 • NFL EXPERIENCE: ROOKIE

HOMETOWN: MAIDEN, N.C.

GAMES PLAYED/GAMES STARTED: 0/0 (PLAYOFFS: 0/0)

PRO: The Titans selected Caleb Farley with the 22nd overall pick in the first round of the 2021 NFL Draft. The 6-foot-2 inch, 197-pound defender possesses a rare combination of size and speed for an athlete at his position. The Maiden, N.C., native only began playing cornerback as a redshirt freshman at Virginia Tech after switching from wide receiver. He took to his new position quickly, intercepting six passes in 24 games with the Hokies.

CAREER HIGHLIGHTS:

- In 2019, Farley's final season at Virginia Tech, he was named first team All-ACC after he led the conference with 16 passes defensed. His four interceptions tied for second place in the conference.
- Farley intercepted two passes in his first collegiate game—and his first game ever playing cornerback—at Florida State on Sept. 3, 2018.

TITANS TIDBITS:

- · Farley credits his late mother, Robin Farley, for instilling in him the faith that has carried him through hard times. Robin lost her life to breast cancer on Jan. 2, 2018, but not before providing him lessons that continue to instruct his life. "She filled my heart with the love of God," Caleb says, "and that's why I am where I am today."
- · Growing up he was a big fan of boxer Floyd Mayweather and made it a point to watch all of Mayweather's fights.
- · Farley was the third Virginia Tech cornerback selected in the first round in the NFL's "common draft" era (since 1967), joining DeAngelo Hall (2004) and Kyle Fuller (2014). At the age of nine, he met Hall at a youth track-andfield event and got Hall to sign one of the medals he won. He still has the memento.
- · Farley is a movie buff. His favorites include "Braveheart," "Troy" and "The Count of Monte Cristo."

CAREER TRANSACTIONS:

• The Maiden, N.C., native was selected by the Titans in the first round (22nd overall) of the 2021 NFL Draft.

• During two seasons at Virginia Tech, Farley appeared in 24 games with 23 starts, seeing action in his redshirt sophomore and redshirt junior campaigns. His career totals included six interceptions, 25 passes defensed, 56 tackles, one sack, two quarterback hits and seven kickoff returns for 152 yards (21.7 avg.). He was a medical redshirt as a true freshman and opted out of the 2020 campaign due to COVID-19 concerns.

AS A REDSHIRT JUNIOR (2020), opted out of the season during the COVID-19 pandemic.

AS A REDSHIRT SOPHOMORE (2019), started all 11 games in which he appeared. Named first team All-ACC after leading the conference with 16 passes defensed and tying for second in the conference with four interceptions. Also totaled 20 tackles and a quarterback hit.

- At Boston College (8/31), tied a career high with four tackles and also had two pass breakups.
- Against Furman (9/14), registered an interception.
- At Miami (10/5), recorded a pair of interceptions.
- · Against North Carolina (10/19), posted a career-best four passes defensed.
- At Georgia Tech (11/16), recorded his first career touchdown on a 17-yard interception return.

AS A REDSHIRT FRESHMAN (2018), appeared in 13 games with 12 starts. Earned honorable mention for the Mayo Clinic Comeback Player of the Year Award. Registered 36 tackles, one tackle for loss, one sack, two interceptions, nine passes defensed and one quarterback hit. Also added seven kickoff returns for 152 total yards (21.7 avg.).

• At Florida State (9/3), registered a sack and two interceptions against the 19th-ranked Seminoles in his first collegiate game. Named ACC Defensive Back of the Week.

AS A TRUE FRESHMAN (2017), redshirted.

· Majored in communication studies at Virginia Tech.

- · Attended Maiden (N.C.) High School, where he played quarterback for the Blue Devils. His 124 career touchdowns ranked sixth in the state's record book at the time of his graduation.
- As a senior in 2016, he was named the Southern District 7 Player of the Year. Earned second team All-State honors and set a Maiden school record for rushing in a single season with 2,574 yards. Rushed for 37 touchdowns in addition to his 1,776 passing yards and 21 passing touchdowns. His 58 total touchdowns in a single season ranked third in North Carolina history. Set the state record for touchdowns in a game twice, in back-to-back games, with eight in each contest.
- As a junior, passed for 1,831 yards and 20 touchdowns and rushed for 1,534 yards and 18 touchdowns.
- Also participated in track and field (100, 200, 4x100, long jump) and basketball (point guard).
- Follow Farley on Twitter at @lamCalebFarley and on Instagram at @cr_farley.
- · Son of Robert and Robin Farley.
- Has a dog, a Presa Canario named Legend.
- Has one brother, Joshua, who competed in track and field at Appalachian
- Born Caleb Ray Farley on Nov. 2, 1998 in Maiden, N.C.


				CA	LEE	FAF	RLEY	ľS (OLI	LEGE	ST	ATIS	TIC	S					
SEASO	ON			TAC	KLES						INT	ERCE	PTIO	NS		FUN	1BLE	S	
Year	Team	GP	GS	Tot	Solo	Asst	Sk	Yds	QBP	TFL	No	Yds	Lg	TD	PD	FF	FR	Yds	
2017	Virginia Tech	0	0			F	Redshi	rted											
2018	Virginia Tech	13	12	36	29	7	1.0	2	1	1	2	0	0	0	9	0	0	0	
2019	Virginia Tech	11	11	20	14	6	0.0	0	1	0	4	14	17t	1	16	0	0	0	
2020	Virginia Tech	0	0			CO\	/ID-19	Opt-C	Out										
Totals		24	23	56	43	13	1.0	2	2	1	6	14	17t	1	25	0	0	0	

<u>Single-Game Highs</u> Tackles - 4 (Two times, last at Boston College 8/31/19) Interceptions - 2 (Two times, last at Miami 10/5/19)

Sacks - 1 at Florida State (9/3/18)

Passes Defensed - 4 vs. North Carolina (10/1919)

<u>Additional Statistics</u>
Kickoff Returns - 7 for 152 yards (2018); 2 for 3 yards (2019) Rushing - 1 for 2 yards (2018)



21 FARLEY

SAFETY • 5'11" • 209 LBS • COLLEGE: NOTRE DAME ACQUIRED: UNRESTRICTED FREE AGENT (NYJ) - 2021 NFL EXPERIENCE (NFL/TITANS): 6/1 • HOMETOWN: CHARLOTTE, N.C. GAMES PLAYED/GAMES STARTED: 66/18 (PLAYOFFS: 0/0)



PRO: The Titans signed Matthias Farley as an unrestricted free agent during the 2021 offseason to add depth and experience in the secondary and on special teams units. The 5-foot-11-inch, 209-pound safety amassed 132 tackles, three interceptions, 14 passes defensed, two forced fumbles and a fumble recovery, while adding 27 tackles on special teams in his first five NFL seasons (2016-20) with the Indianapolis Colts and N.Y. Jets.

CAREER HIGHLIGHTS:

- In 2020, Farley was named a team captain for the Jets and led the team with seven special teams tackles.
- In 2017, Farley started 15 games at safety for the Colts and posted a career-high 95 tackles to go along with two interceptions, seven passes defensed, a forced fumble and a fumble recovery.

TITANS TIDBITS:

- Farley did not start playing football until his junior year of high school. He played soccer his first two years at Christian High School in Charlotte, N.C.
- Farley is a two-time recipient of the prestigous N.Y. Jets Marty Lyons Award (2019-2020) given by the community relations staff to the player who gives from the heart through charity and community involvement.

CAREER TRANSACTIONS:

- The Charlotte, N.C., native was originally signed by the Arizona Cardinals as a rookie free agent on May 2, 2016.
- · Waived by the Cardinals on Sept. 3, 2016.
- Claimed off waivers by the Indianapolis Colts on Sept. 4, 2016.
- Waived by the Colts on Aug. 26, 2019.
- Signed by the N.Y. Jets as a free agent on Aug. 30, 2019.
- Released by the Jets on Sept. 5, 2020 and re-signed by the team two days later.
- Signed by the Titans as an unrestricted free agent on March 30, 2021.

SEASON RECAPS:

2020 (16/2 - N.Y. Jets): Selected as a team captain by his teammates prior to the start of the season. Appeared in all 16 games with two starts at safety. Registered 16 tackles, three passes defensed and a team-best seven special teams stops.

 At Seattle (12/13), started at safety and posted a season-high eight tackles.

2019 (13/0 - N.Y. Jets): Appeared in 13 games primarily on special teams in his first season with the Jets. Collected a career-best eight special teams tackles.

 Against N.Y. Giants (11/10), posted two special teams tackles on coverage units.

2018 (5/1 - Indianapolis): Saw action in five games with a start at safety. Was placed on injured reserve on Oct. 12, 2018. Registered 17 tackles, an interception, four passes defensed and a forced fumble. Notched two special teams tackles.

 At New England (10/4), recorded six tackles and picked off a Tom Brady pass intended for Chris Hogan in the third quarter. Deflected a Brady pass intended for Rob Gronkowski that was then intercepted by Najee Goode late in the third quarter.

2017 (16/15 - Indianapolis): Appeared in all 16 games for the second consecutive season with 15 starts at safety. Finished third on the squad with a career-best 95 tackles. Notched two interceptions, seven passes

defensed, a forced fumble and a fumble recovery. Added three special teams tackles.

- At L.A. Rams (9/10), made his first career start at safety and posted 10 tackles.
- At Seattle (10/1), collected 10 tackles and snared his first career interception off of Russell Wilson in the second quarter.
- Against Jacksonville (10/22), notched four tackles, a forced fumble and a fumble recovery.
- At Buffalo (12/10), posted nine tackles and an interception of Joe Webb late in the fourth quarter.

2016 (16/0 - Indianapolis): Appeared in all 16 games as a reserve during his rookie campaign. Played 80 percent of the Colts' special teams snaps, the 10th most in the league. Registered four tackles on defense and seven special teams stops.

- Against Detroit (9/11), made his NFL debut as a reserve on special teams.
- At N.Y. Jets (12/5), collected two special teams tackles on coverage units.

COLLEGE:

- Played in 52 games with 26 starts in four seasons at Notre Dame and recorded 192 tackles, 9.5 tackles for loss, 3.5 sacks, eight interceptions, 13 passes defensed and a forced fumble. Collected 40 or more tackles in all four years with the Fighting Irish.
- As a senior (2015), appeared in all 13 games with three starts and collected 41 tackles, one forced fumble, an interception and two passes defensed.
- As a junior (2014), saw action in 13 games with four starts and set career highs with 53 tackles, 6.5 tackles for loss, 3.5 sacks, four interceptions and five passes defensed. His four interceptions tied for the team lead and he ranked second on the team in sacks.
- As a sophomore (2013), played in 13 games with eight starts and recorded 49 tackles, two interceptions and five passes defensed.
- As a redshirt freshman (2012), moved to safety and started a career-high 11 of 13 games played in his first year on defense. Helped Notre Dame finish the regular season 12-0 and earn spot in BCS National Championship Game. Tallied 49 tackles, two tackles for loss and an interception.
- As a freshman (2011), redshirted while beginning his collegiate career as a wide receiver.
- Graduated in May 2015 with a degree in Film, Television and Theatre from Notre Dame.

- Attended Christian (Charlotte, N.C.) High School where he helped lead team to a state title as a senior after they were state runners-up during his junior season.
- As a senior, earned All-State honors as a wide receiver and all-county honors as a defensive back from the Charlotte Observer as a senior.
 Registered 10 touchdown catches on offense and totaled 49 tackles and an interception on defense.
- Follow Farley on Twitter at @mfarley41.
- Born Matthias Farley on July 15, 1992 in Charlotte, N.C.

				N	IATT	HIAS	FA	RLE	Y'S	NFL	STA	TIST	ics	;					
REGU	LAR SEASON			TAC	KLES						INT	ERCE	PTIOI	NS		FUN	/IBLES	S	
Year	Team	GP	GS	Tot	Solo	Asst	Sk	Yds	QBP	TFL	No	Yds	Lg	TD	PD	FF	FR	Yds	SpT
2016	Indianapolis	16	0	4	4	0	0.0	0.0	NA	NA	0	0	Ō	0	0	0	0	0	7
2017	Indianapolis	16	15	95	58	37	0.0	0.0	NA	NA	2	9	9	0	7	1	1	0	3
2018	Indianapolis	5	1	17	10	7	0.0	0.0	NA	NA	1	7	7	0	4	1	0	0	2
2019	N.Y. Jets	13	0	0	0	0	0.0	0.0	NA	NA	0	0	0	0	0	0	0	0	8
2020	N.Y. Jets	16	2	16	6	10	0.0	0.0	NA	NA	0	0	0	0	3	0	0	0	7
NFL T	otals	66	18	132	78	54	0.0	0.0	NA	NA	3	16	9	0	14	2	1	0	27


Single-Game Highs

Tackles - 10 (Three times, last vs. Denver 12/14/17)

Interceptions - 1 (Three times, last at New England 10/4/18) Forced Fumble - 1 (Twice, last vs. Cincinnati 9/9/18)

Fumble Recovery - 1 vs. Jacksonville (10/22/17)

Passes Defensed - 2 (Three times, last vs. Cleveland 12/27/20)



86 FIRKSER

TIGHT END • 6'2" • 246 LBS • COLLEGE: HARVARD

ACQUIRED: FREE AGENT - 2018 • NFL EXPERIENCE (NFL/TITANS): 4/4

HOMETOWN: MANALAPAN, N.J.

GAMES PLAYED/GAMES STARTED: 43/2 (PLAYOFFS: 4/0)



PRO: The Titans signed Anthony Firkser during the 2018 offseason to add competition and depth to the tight end position. The 6-foot-2-inch, 246-pounder out of Harvard appeared in 16 contests with one start during his third season in Tennessee in 2020. He was originally signed as a rookie free agent by the New York Jets following the 2017 NFL Draft and has also spent time on the Kansas City Chiefs practice squad.

CAREER HIGHLIGHTS:

- In 2020, Firkser appeared in all 16 games for the first time in his career and finished the season with career-highs in receptions (39) and receiving yards (387) to go along with one touchdown.
- Firkser recorded his first career 100-yard game in 2020 against Houston (10/18). He caught a career-high eight passes for 113 yards and one touchdown, including a career-long catch of 45.
- In his second season with the Titans, Firkser appeared in 15 games and posted 14 receptions for 204 yards with a touchdown.
- In 2019, Firkser made his postseason debut and appeared in all three games while leading the team with two touchdown catches. He became the first NFL player from Harvard to score a touchdown in a postseason game.
- In 2018, Firkser made his NFL debut against Houston (9/16) and scored his first career touchdown against New York Jets (12/2). He appeared in 12 contests on the season.

TITANS TIDBITS:

- In June 2021, Firkser hosted the Anthony Firkser Football Camp, a kids skills camp in Nashville, which benefitted the Caring Hearts organization that aims to help those living in poverty in Nashville and Mexico.
- Firkser grew up playing basketball and both roller and ice hockey at elite levels and didn't begin playing football until his sophomore year of high school.
- In the offseason, Firkser volunteers with his former high school football coach to help train and give advice to aspiring young football players in his hometown community of Manalapan, N.J.

CAREER TRANSACTIONS:

- The Manalapan, N.J., native was originally signed by the New York Jets as an undrafted free agent on May 5, 2017.
- Released by the Jets on Sept. 2, 2017.
- Signed by the Kansas City Chiefs to the team's practice squad on Nov. 29, 2017.
- Signed by the Chiefs to a future's contract on Jan. 8, 2018.
- Released by the Chiefs on April 30, 2018.
- Signed by the Titans as a free agent on May 14, 2018 following a rookie minicamp tryout.
- Waived by the Titans on Sept. 17, 2018 and signed to the team's practice squad a day later.
- Signed by the Titans to their active roster from the practice squad on Oct. 9, 2018.

SEASON RECAPS:

2020 (16/1, 1/0 - Tennessee): Played in all 16 games with a start at tight end and ranked fourth on the team with a career-high 39 receptions and a career-best 387 receiving yards with a touchdown. Played as a reserve in the postseason contest and caught two passes for 44 yards. Registered a career-best eight receptions and 113 receiving yards against Houston (10/18/20). Led the team lead in receptions once in 2020 (vs. HOU). Led the team in receiving yards once in 2020 (vs. HOU).

· Against Jacksonville (9/20), played as a reserve at tight end and snared

four catches for 45 yards. Extended the Titans' second touchdown drive with a 14-yard grab on third-and-six in the first quarter. Hauled in a 16-yard pass setting up a 51-yard Stephen Gostkowski field goal as time expired in the first half. Drew a key pass interference penalty on third-and-five during during the game-winning scoring drive in the fourth quarter.

- Against Buffalo (10/13), started at tight end and hauled in three passes for 19 yards. Kept the Titans' third touchdown drive alive with a 12-yard catch on third-and-four in the second quarter.
- Against Houston (10/18), played as a reserve at tight end and led the team with career-bests in receptions (8) and receiving yards (118) to go along with a touchdown. Totaled two catches for 30 yards during the game-tying drive late in the fourth quarter. Gave the Titans a 7-0 lead with a seven-yard touchdown catch in the opening stanza. Kept the Titans' third touchdown drive alive with a five-yard grab on third-and-five in the second quarter. Hauled in a career-long 45-yard reception over the middle in the third quarter.
- Against Chicago (11/8), saw action as a reserve at tight end and caught three passes for 19 yards. Extended the Titans' first touchdown drive with a nine-yard catch on third-and-seven in the second quarter. Extended the Titans' final touchdown drive with a 12-yard reception on third-and-four in the final stanza.
- Against Indianapolis (11/12), played as a reserve at tight end and caught one pass for five yards. Kept a Titans' scoring drive alive with a five-yard catch on third-and-two early in the second quarter.
- At Baltimore (11/22), saw action as a reserve at tight end and hauled in four receptions for 33 yards. Hauled in a 12-yard catch on third-and-10 late in the third quarter to extend a Titans' scoring drive.
- Against Cleveland (12/6), saw action as a reserve at tight end and grabbed five receptions for 51 yards. Extended a Titans' touchdown drive in the fourth quarter with a six-yard grab on third-and-five.
- Against Detroit (12/20), saw action as a reserve at tight end and snared one reception for 20 yards. Converted a critical third-and-11 to extend a touchdown drive with 20-yard reception late in the third quarter.
- At Houston (1/3), saw action as a reserve at tight end and snared two receptions for 18 yards in the Titans' division-clinching victory. Extended the Titans' opening touchdown drive of the second half with a 12-yard catch on third-and-10 in the third quarter.
- Against Baltimore (1/10), played as a reserve at tight end and snared two receptions for 44 yards. Extended the Titans' opening touchdown drive with a nine-yard grab on third-and-four. Kept the Titans' second scoring drive alive with a 35-yard catch-and-run reception on third-and-one in the first quarter.

2019 (15/1, 3/0 - Tennessee): Saw action in 15 games with one start at tight end and hauled in 14 passes for 204 yards with a touchdown. Was inactive for one contest. Played as a reserve in all three postseason games and snared three receptions for 45 yards with a team-best two receiving touchdowns. Tied for the team lead in receptions twice in 2019 (at IND, at NE). Led the team in receiving yards once in 2019 (at NE).

- At Denver (10/13), played as a reserve at tight end and snared one reception for 25 yards. Made a leaping 25-yard grab over the middle on third-and-12 late in the fourth quarter.
- Against L.A. Chargers (10/20), saw action as a reserve at tight end and hauled in one pass for 27 yards. Helped set up a Titans' touchdown with a 27-yard catch late in the third stanza.
- Against Tampa Bay (10/27), played as a reserve at tight end and hauled in three receptions for 43 yards.
- Against Kansas City (11/10), played as a reserve at tight end and snared three receptions for 36 yards with a touchdown. Cut the Chiefs' lead to

10-7 with a diving nine-yard touchdown catch in the second quarter. Set up the game-winning score with a 20-yard grab over the middle with less than a minute remaining in the fourth quarter.

- At Indianapolis (12/1), saw action as a reserve at tight end and tied for the team lead with three catches for 22 yards. Extended the Titans' opening touchdown drive with a four-yard grab on third-and-two in the first quarter.
- At Oakland (12/8), played as a reserve at tight end and hauled in one reception for 39 yards. Set up a Titans' field goal attempt with a career-long 39-yard reception late in the second quarter.
- Against Houston (12/15), made his first career start at tight end and posted one catch for seven yards.
- At New England (1/4), played as a reserve at tight end in his postseason debut and tied for the team lead with two catches for a team-best 23 yards and a touchdown. Became the first NFL player from Harvard to score a touchdown in a postseason game. Gave the Titans a 7-3 lead with a 12-yard touchdown grab on third-and-10 in the first quarter. Converted a key third-and-eight with an 11-yard catch along the sideline allowing the offense to run more clock late in the fourth quarter.
- At Kansas City (1/19), played as a reserve at tight end and snared a touchdown. Cut the Chiefs' lead to 35-24 with a 22-yard touchdown reception in the final quarter.

2018 (12/0 - Tennessee): Played in 12 games in his first season with the Titans. Collected 19 receptions for 225 yards with a touchdown. Was inactive for one contest. Spent three weeks on the team's practice squad early in the season. Tied for the team lead in receptions twice in 2018 (vs. BAL, vs. NYJ). Tied for the team lead in receiving yards once in 2018 (at IND). Saw action in his first career NFL game against Houston (9/16/18). Registered his first career touchdown against N.Y. Jets (12/2/18).

- Against Houston (9/16), made his NFL debut as a reserve tight end and on special teams.
- Against Baltimore (10/14), played as a reserve at tight end and tied for the team lead with two receptions for 25 yards. Snared his first career reception on an 18-yard pass on third-and-six in the second quarter.
- Against New England (11/11), saw action as a reserve at tight end and hauled in one reception for 11 yards. Extended the Titans' third touchdown drive with a leaping, 11-yard grab on third-and-two late in the second quarter.
- At Indianapolis (11/18), played as a reserve at tight end and tied for the team lead with 44 receiving yards on three catches. Extended the Titans' touchdown drive with a 28-yard reception on third-and-eight in the fourth quarter.
- At Houston (11/26), saw action as a reserve at tight end and set career highs with four receptions and 52 receiving yards.
- Against N.Y. Jets (12/2), played as a reserve at tight end and snared three catches for 42 yards with his first career touchdown. Cut the Jets' lead to 16-6 with his first career touchdown, a 12-yard reception, just before halftime. Hauled in a 25-yard catch during the Titans' game-winning touchdown drive.
- Against Jacksonville (12/6), saw action as a reserve at tight end and snagged three passes for 27 yards. Kept the Titans' initial touchdown drive of the second half alive with a 10-yard catch on third-and-eight in the third quarter.
- Against Washington (12/22), saw action as a reserve at tight end and hauled in two receptions for 16 yards. Kept the Titans' second scoring drive alive with a 12-yard catch-and-run reception on third-and-11 in the second quarter.

2017 (0/0 - Kansas City): Spent training camp with the Jets but was released prior to the start of the regular season. Signed to the Chiefs practice squad for the final five weeks of the regular season and during the playoffs.

COLLEGE:

- Appeared in 29 games with 24 starts over four seasons at Harvard (2013-16) and caught 99 passes for 1,559 yards and 14 touchdowns. Ranks 12th all-time in school history in receptions, ninth all-time in receiving yards and sixth all-time in touchdown receptions. Named to the All-Ivy League second team as both a junior and sophomore.
- As a senior (2016), started all 10 games for Harvard and made 45 receptions for 702 yards and seven touchdowns.
- As a junior (2015), started nine games and caught 22 passes for 372 yards and three touchdowns. Named to the All-Ivy League second team for the second consecutive season.
- As a sophomore (2014), appeared in 10 games for Harvard and made 32 catches for 485 yards and four touchdowns. Tied for first on the team in touchdown receptions and ranked second on the squad in both catches and yards. Named to the All-Ivy second team.
- As a freshman (2013), did not see game action.
- Graduated from Harvard in 2017 with a degree in applied mathematics.

- Attended Manalapan (N.J.) High School, where he was named All-Shore Offensive Player of the Year as a senior wide receiver. Also was a two-time All-Shore first team selection.
- Set Manalapan's records in receptions (110), receiving yards (2,118) and touchdown receptions (19).
- · Was also a four-year letter winner in basketball.
- He enjoys pencil drawings, jigsaw puzzles and playing online collectible card games.
- Brother, Josh, played football at Wagner.
- · Son of Alex and Donna Firkser.
- Follow Firkser on Instagram at @asapfirk.
- Born Anthony Paul Firkser on Feb. 19, 1995 in Manalapan, N.J.

					1	ANTH	ONY	FIR	KSEF	r's g/	AM	E-B	Y-G	AME					
2018 Ten	nesse	e Titans			RE	CEIVING				Dec 15		Hou	L	S	1	7	7.0	7	0
Date		Opp.	W/L	P/S	No	Yds	Avg	Lg	TD	Dec 22		NO	L	р	0	0	-	0	0
Sept 9	@	Mia	L	IA						Dec 29	@	Hou	W	p p	1	5	5.0	5	0
Sept 16		Hou	W	р	0	0	-	0	0	Totals			9-7	15/1	14	204	14.6	39	1
Sept 23	@	Jax	W	PS						Playoffs									
Sept 30		Phi	W	PS						Jan 4	@	NE	W	р	2	23	11.5	12t	1
Oct 7	@	Buf	L	PS						Jan 11	@	Bal	W	р	0	0	-	0	0
Oct 14		Bal	L	p	2	25	12.5	18	0	Jan 19	@	KC	L	р	1	22	22.0	22t	11
Oct 21	@	LAC	L	р	0	0	-	0	0	Totals			2-1	3/0	3	45	15.0	22t	2
Nov 5	@	Dal	W	р	0	0	-	0	0										
Nov 11	_	NE	W	р	1	11	11.0	11	0	2020 Ten	nesse					CEIVING			
Nov 18	@	Ind	L	р	3	44	14.7	28	0	Date		Орр.	W/L	P/S	No	Yds	Avg	Lg	TD
Nov 26	@	Hou	L	р	4	52	13.0	20	0	Sept 14	@	Den	W	р	2	5	2.5	6	0
Dec 2		NYJ	W	р	3	42	14.0	25	1	Sept 20	_	Jax	W	р	4	45	11.3	16	0
Dec 6		Jax	W	р	3	27	9.0	16	0	Sept 27	@	Min	W	р	0	0	-	0	0
Dec 16	@	NYG	W	р	0	0	-	0	0	Oct 13		Buf	W	S	3	19	6.3	12	0
Dec 22 Dec 30		Was Ind	W	p	2	16 8	8.0 8.0	12	0	Oct 18		Hou	W	р	8	113	14.1	45	1
		ina	9-7	p 12/0	19	225	8.0 11.8	8 28	0 1	Oct 25		Pit	L	р	2	7	3.5	4	0
Totals			9-7	12/0	19	223	11.0	20	1	Nov 1	@	Cin	L	р	2	36	18.0	26	0
2019 Ten	20000	a Titans			DE	CEIVING				Nov 8		Chi	W	р	3	19	6.3	12	0
Date	16226	Opp.	W/L	P/S	No	Yds	Avg	Lg	TD	Nov 12	_	Ind	L	р	1	5	5.0	5	0
Sept 8	@	Cle	W	г/ 3 D	0	0	Avy	0	0	Nov 22	@	Bal	W	р	4	33	8.3	12	0
Sept 15	۳	Ind	1	р	0	0		0	0	Nov 29	@	Ind	W	р	0	0	-	0	0
Sept 19	@	Jax	ī	р	0	0		0	0	Dec 6	_	Cle	L	р	5	51	10.2	14	0
Sept 29	@	Atl	W	ΙÄ	v	v		Ü	v	Dec 13	@	Jax	W	р	1	5	5.0	5	0
Oct 6		Buf	ï	D	0	0		0	0	Dec 20	_	Det	W	р	1	20	20.0	20	0
Oct 13	@	Den	Ē	D	1	25	25.0	25	0	Dec 27	@	GB	L	р	1	11	11.0	11	0
Oct 20	_	LAC	W	D	1	27	27.0	27	0	Jan 3	@	Hou	W	р	2	18	9.0	12	0
Oct 27		ТВ	W	D	3	43	14.3	23	0	Totals			11-5	16/1	39	387	9.9	45	1
Nov 3	@	Car	L	p	0	0		0	0	Playoffs									
Nov 10	-	KC	W	р	3	36	12.0	20	1	<u>Jan 10</u>		Bal	L	р	2	44	22.0	35	0
Nov 24		Jax	W	p	0	0	-	0	0	Totals			0-1	1/0	2	44	22.0	35	0
Dec 1	@	Ind	W	р	3	22	7.3	13	0										
Dec 8	@	Oak	W	р	1	39	39.0	39	0										
										<u> </u>									

				ANTHO	DNY F	IRKSE	R'S N	IFL ST	ATISTI	CS				
REGU	LAR SEASON				REC	EIVING				RUSH	ING			
Year	Team	GP	GS	No	Yds	Avg	Lg	TD	Att	Yds	Avg	Lg	TD	
2017	Kansas City					Pr	actice So	quad				_		
2018	Tennessee	12	0	19	225	11.8	28	1	0	0	-	0	0	
2019	Tennessee	15	1	14	204	14.6	39	1	0	0	-	0	0	
2020	Tennessee	16	1	39	387	9.9	45	1	0	0	-	0	0	
NFL T	otals	43	2	72	816	11.3	45	3	0	0	-	0	0	
PLAY	OFFS				REC	EIVING				RUSH	ING			
Year	Team	GP	GS	No	Yds	Avg	Lg	TD	Att	Yds	Avg	Lg	TD	
2019	Tennessee	3	0	3	45	15.0	22t	2	0	0	-	0	0	
2020	Tennessee	1	0	2	44	22.0	35	0	0	0	-	0	0	
NFL T	otals	4	0	5	89	17.8	35	2	0	0	-	0	0	

Single-Game Highs

Receptions - 8 vs. Houston (10/18/20) Receiving Yards - 113 vs. Houston (10/18/20) Long Reception - 45 vs. Houston (10/18/20)

Touchdowns - 1 (Three times, last vs. Houston 10/18/20)

Playoff Single-Game Highs


Receptions - 2 (Twice, last vs. Baltimore 1/10/21)
Receiving Yards - 44 vs. Baltimore (1/10/21)

Long Reception - 35 vs. Baltimore (1/10/21)

Touchdowns - 1 (Twice, last at Kansas City 1/19/20)

Additional Career Statistics

Misc. Tackles - 1 (2020)



FITZPATRICK

WIDE RECEIVER • 6'2" • 203 LBS • COLLEGE: LOUISVILLE

ACQUIRED: 4TH ROUND - 2021 • NFL EXPERIENCE (NFL/TITANS): ROOKIE

HOMETOWN: FARMINGTON HILLS, MICH.

GAMES PLAYED/GAMES STARTED: 0/0 (PLAYOFFS: 0/0)



PRO: The Titans selected Dez Fitzpatrick in the fourth round (109th overall) of the 2021 NFL Draft. The 6-foot-2-inch, 203-pounder brings a complete skill set to the wide receiver corps, excelling in route-running, stretching the defense in the vertical pass game, blocking in the run game and gaining yards after the catch. The Louisville product has also shown a knack for finding the end zone having posted 21 receiving touchdowns in his four seasons with the Cardinals.

CAREER HIGHLIGHTS:

- Fitzpatrick finished his Louisville career in the Top 10 in all-time Cardinals history with 154 receptions (ninth), 2,589 receiving yards (sixth) and 21 receiving touchdowns (fifth).
- As a senior in 2020, Fitzpatrick collected a career-best 833 receiving yards on 43 receptions with three touchdowns.
- As a redshirt freshman in 2017, Fitzpatrick excelled with Louisville signal caller Lamar Jackson under center. He set a collegiate career-high with 45 receptions for 699 yards and tied a Cardinals freshman record with a team-best nine touchdown grabs.

TITANS TIDBITS:

- Fitzpatrick's father, Greg, was a former CFL defensive back and played collegiately at Central State University.
- Fitzpatrick is a skilled juggler. He has mastered the technique of juggling one-handed off a wall.
- Growing up in Michigan, Fitzpatrick likes to ski and snowboard when he is away from the gridiron.
- Fitzpatrick is a childhood friend of and grew up playing football with L.A. Rams wide receiver Trishton Jackson.

CAREER TRANSACTIONS:

 The Farmington Hills, Mich., native was selected by the Titans in the fourth round (109th overall) of the 2021 NFL Draft.

COLLEGE:

 Played four seasons at Louisville (2017-20) and recorded 154 receptions for 2,589 yards with 21 touchdowns during his career. His 154 receptions ranked ninth in Louisville annals and his 2,589 receiving yards ranked sixth in Cardinals history. He tied for fifth in program history with 21 career touchdown catches and tied for 10th in team annals with eight 100-yard receiving games. Fitzpatrick averaged 16.8 yards a reception for his career.

AS A SENIOR (2020), appeared in 11 games with nine starts and finished the season with 43 catches for 833 yards and three touchdowns.

- Against Western Kentucky (9/12), caught four passes for 110 yards, including a 70-yard touchdown.
- Against Virginia Tech (10/31), caught five passes for a then career-best 158 yards, including a career-long 82 yard touchdown reception.
- At Virginia (11/14), led the Cardinals with five receptions for 71 yards.
- At Boston College (11/28), had his best career output with 182 yards on eight catches with a score. Hauled in a 69-yard touchdown pass from Malik Cunningham late in the fourth quarter.

AS A JUNIOR (2019), played in 13 games with 12 starts and finished second on the team with 35 receptions for 635 yards and six touchdowns.

- At Florida State (9/21), caught seven passes for 133 yards, including a then career-long 74-yard touchdown.
- Against Boston College (10/5), grabbed five passes for 108 yards and a

touchdown.

- At Wake Forest (10/12), totaled five receptions for 125 yards and two touchdowns. Scored on receptions of 15 and 50 yards in the 62-59 victory.
- At North Carolina State (11/16), made four catches for 72 yards, including a 43-yard touchdown.

AS A SOPHOMORE (2018), played in 12 games with six starts and finished second on the team with 31 receptions for 422 yards and three touchdowns.

- At Virginia (9/22), led the team with five receptions for 62 yards in the loss, including an 18-yard reception.
- Against Florida State (9/29), caught four passes for 45 yards with a touchdown. Scored on a three-yard reception with 10 seconds remaining in the second guarter.
- Against Georgia Tech (10/5), recorded four receptions for 58 yards, including a 42-yard touchdown reception.
- At Syracuse (11/9), posted two catches for 56 yards with a touchdown.
 Scored on a 13-yard touchdown throw from Jawon Pass.

AS A REDSHIRT FRESHMAN (2017), saw action in all 13 games with seven starts and finished second on the team with 45 catches for 699 yards and a team-best nine touchdown catches which tied a Louisville freshman record. Played alongside Heisman trophy finalist Lamar Jackson. Named All-ACC honorable mention.

- Against Purdue (9/2), caught four passes for 95 yards and a touchdown. His first collegiate touchdown was a 20-yard reception in the fourth quarter to put the Cardinals ahead 32-28.
- At North Carolina (9/9), grabbed four receptions for 78 yard and a pair of touchdowns.
- At North Carolina State (10/5), had season-highs of 10 catches and 134 yards. His 10 receptions tied Ibn Green's freshman record, first set against North Carolina on Nov. 9, 1996. His 134 receiving yards were the most by a freshman since 2005, when Mario Urrutia had 138 against Florida Atlantic on Oct. 1.
- Against Boston College (10/14), totaled seven receptions for 127 yards and a score.

AS A FRESHMAN (2016), redshirted.

 Graduated in the summer of 2021 with a degree in communications from Louisville.

- Attended Waterford Mott (Mich.) High School after transferring from Farmington (Mich.) High School.
- As a senior, recorded 60 receptions for 1,317 yards and 23 touchdowns at wide receiver. The 23 receiving touchdowns ranked him second all-time in the state of Michigan — three shy of the Michigan High School Athletic Association record. Totaled seven interceptions from his cornerback spot, returning two for touchdowns. Credited with 50 tackles and broke up 12 passes in his final high school campaign.
- Led Mott to only its fifth playoff appearance in the 48-year history of the program. Eclipsed 100 yards receiving in every game and averaged more than two touchdowns per game.
- Was one of five finalists for the Michigan High School Football Player of the Year honor and was named the 2015 MLive Detroit Overall Player of the Year.
- Also ran track as a freshman.
- Dez's younger brother, Christian, is a wide receiver at Louisville and for the first time in their football careers the brothers were teammates during


the 2020 Cardinals campaign.

- Follow Fitzpatrick on Twitter at @dezfitz8.
- Follow Fitzpatrick on Instagram at @dezz2x.
- Born Desmond Emil Fitzpatrick on Dec. 17, 1997 in Pontiac, Mich.

			DE	Z FIT	ZPATR	ICK'S	COLI	LEGE S	TATIS	rics				
					RECI	EIVING				RUSH	IING			
Year	Team	GP	GS	No	Yds	Avg	Lg	TD	Att	Yds	Avg	Lg	TD	
2017	Louisville	13	7	45	699	15.5	48	9	0	0	-	0	0	
2018	Louisville	12	6	31	422	13.6	43	3	0	0	-	0	0	
2019	Louisville	13	12	35	635	18.1	74t	6	0	0	-	0	0	
2020	Louisville	11	9	43	833	19.4	82t	3	0	0	-	0	0	
Colleg	je Totals	49	34	154	2,589	16.8	82t	21	0	0	-	0	0	

Single-Game Highs

Receptions - 10 at North Carolina State (10/5/17) Receiving Yards - 182 at Boston College (11/28/20) Long Reception - 82t vs. Virginia Tech (10/31/20) Receiving Touchdowns - 2 (Three times, last at Wake Forest 10/12/19)



26 KRISTIAN FULTON

CORNERBACK • 5'11" • 197 LBS • COLLEGE: LOUISIANA STATE
ACQUIRED: 2ND ROUND - 2020 • NFL EXPERIENCE (NFL/TITANS): 2/2

HOMETOWN: NEW ORLEANS, LA.

GAMES PLAYED/GAMES STARTED: 6/2 (PLAYOFFS: 1/0)



PRO: The Titans selected Kristian Fulton with the 61st overall pick in the second round of the 2020 NFL Draft. The 5-foot-11 inch, 197-pound defender displays excellent speed when defending vertical routes and has the versatility to play both outside and in the slot. As a rookie in 2020, Fulton saw action in six games and notched 16 tackles, a sack and an interception. The New Orleans, La., native helped guide Louisiana State to a CFP National Championship title as a senior in 2019.

CAREER HIGHLIGHTS:

 As a senior in 2019, Fulton helped LSU secure a National Championship victory over Clemson with a career-high six tackles and one pass defensed.
 He earned second-team All-SEC honors as a senior.

TITANS TIDBITS:

- Fulton and his older brother, Keith, opened an urban wear boutique in Nashville called The Trenches in March 2021. The store which is located on Buchanan Street features a unique blend of fashion, footwear and art. None of the clothing brands in The Trenches are mainstream names. Instead, the store features rising designers from New Orleans and other cities across the country. A large variety of sneakers make up another part of the boutique's unique formula.
- Fulton's older brother, Keith, played wide receiver at Louisiana State. Kristian and Keith were teammates in 2018.
- Fulton wears jersey No. 26 to fuel his competitive fire. "It just reminds me every day that I had eight corners selected before me," Fulton told the Official Titans Podcast. Two plus six equals eight, "So, if you add it up, it's a reminder for me every day."
- His grandfather, Louis Fulton, passed away from coronavirus complications on April 6, 2020, just 18 days before Fulton was drafted.
- Fulton was college roommates with current Titans wide receiver Racey McMath while they were at Louisiana State.

CAREER TRANSACTIONS:

 The New Orleans, La., native was selected by the Titans in the second round (61st overall) of the 2020 NFL Draft.

SEASON RECAPS:

2020 (6/2, 1/0): Played in six games with two starts at cornerback as a rookie and registered 16 tackles, an interception and a sack. Was inactive for three games. Placed on injured reserve on Oct. 31 and missed seven games. Activated from injured reserve designated to return on Dec. 15. Saw action as a reserve in the postseason contest. Made his NFL debut at Denver (9/14/20). Collected his first career interception against Jacksonville (9/20/20). Made his first career start against Houston (10/18/20). Tied for the team lead in sacks once in 2020 (at MIN).

- At Denver (9/14), played as a reserve at cornerback in his first NFL contest and collected four tackles.
- Against Jacksonville (9/20), saw action as a reserve at cornerback and posted three tackles and his first career NFL interception. Registered his first career interception off a deflected Gardner Minshew II pass and raced 44 yards to the Jaguars' 30-yard line setting up the Titans second touchdown.
- At Minnesota (9/27), played as a reserve at cornerback and registered two tackles, a sack and a quarterback pressure. Posted his first career sack by dropping Kirk Cousins for a seven-yard loss in the final quarter.
- Against Houston (10/18), made his first career start at cornerback and produced three tackles.
- Against Pittsburgh (10/25), started at cornerback and registered three

tackles before leaving the game late in the second quarter with an injury.

- At Houston (1/3), returned to the lineup as a reserve at cornerback and notched a tackle in the Titans' division-clinching victory.
- Against Baltimore (1/10), played as a reserve at cornerback in his postseason debut.

COLLEGE:

- During a three-year career at Louisiana State, played in 28 games with 25 starts and totaled 65 tackles, two tackles for loss, 25 passes defensed, two interceptions and one forced fumble.
- As a senior (2019), started all 15 games and posted 38 tackles, one tackle for loss, 15 passes defensed and one interception. Earned second team All-SEC by the Associated Press.
- As a junior (2018), started 10 games and tallied 25 tackles, one tackle for loss, 10 passes defensed, one interception and one forced fumble.
- As a sophomore (2017), did not see game action.
- As a freshman (2016), appeared in three games and totaled two tackles.
- Graduated from Louisiana State in December 2019 with a degree in sports administration.

- Attended Archbishop Rummel (Metairie, La.) High School where he was a five-star prospect by 247Sports and a four-star prospect by Rivals, Scouts and ESPN.
- Listed as the No. 1 overall prospect in Louisiana by Rivals and 247 Sports, and the No. 3 corner in the nation by ESPN and Scout.
- Earned Defensive Player of the Year honors on the New Orleans Times Picayune All-Metro list as a senior.
- Named the New Orleans Advocate's Defensive Player of the Year as a junior after tallying 11 interceptions.
- Also played basketball and ran track (hurdles, long jump and triple jump).
- List of favorites: (TV show) "Snowfall," "Power," "Ozark," and "Martin"; (movies) "Harlem Nights," "Maze Runner," and "Harry Potter"; (musicians) Meek Mill and Kodak Black.
- Follow Fulton on Twitter and Instagram at @Kriss1_.
- Son of Michelle and Keith Fulton.
- Has two brothers and one sister.
- Born Kristian Michael Shaw Fulton on Sept. 3, 1998 in New Orleans, La.


Veterans and Draft Picks Tennessee Titans 2021 Media Guide

							K	RIS	STI	A۱	1	FU	4	C	N	ľ	S [DE	FENS	SIVI	E (A	MI	ā	BY	-G	AM	E									
2020 Ter	nessee	Titans	6																Dec 6	Cle	L	IR															
Date	Opp	W/L	P/S	Tot S	Solo A	Asst	Sk	- Yds	QBP	TFL	Int -	Yds ·	TD	PD	FF	FR-	Yds	SpT	Dec 13	@ Jax	W	IR															
Sept 14	@ Den	W	р	4	3	1	0.0	0.0	0	0	0	0	0	0	0	0	0	0	Dec 20	Det	W	IA															
Sept 20	Jax	W	р	3	3	0	0.0	0.0	0	0	1	44	0	1	0	0	0	0	Dec 27	@ GB	L	IA															
Sept 27	@ Min	W	p	2	2	0	1.0	7.0	1	1	0	0	0	0	0	0	0	0	Jan 3	@ Hou	W	р	1	1	0	0.0	0.0	0	0	0	0	0	0	0	0	0	0
Oct 13	Buf	W	R/C																Totals		11-5	6/2	16	14	2	1.0	7.0	1	1	1	44	0	1	0	0	0	0
Oct 18	Hou	W	S	3	3	0	0.0	0.0	0	0	0	0	0	0	0	0	0	0	Playoffs	5																	
Oct 25	Pit	L	S	3	2	1	0.0	0.0	0	0	0	0	0	0	0	0	0	0	Jan 10	Bal	L	D	0	0	0	0.0	0.0	0	0	0	0	0	0	0	0	0	0
Nov 1	@ Cin	L	IR																Totals		0-1	1/0	0	0	0	0.0	0.0	0	0	0	0	0	0	0	0	0	0
Nov 8	Chi	W	IR																10		• •		-	-	-	***		•	-	-	-	-		•	-	•	•
Nov 12	Ind	L	IR																																		
Nov 22	@ Bal	W	IR																1																		
Nov 29	@ Ind	W																	1																		
																			I																		

				ŀ	(RIS	TIAN	FU	LTO	N'S I	NFL:	STA	TIST	ics						
REGU	LAR SEASON			TAC	KLES						INT	ERCE	PTIOI	NS		FUN	/IBLE	S	
Year	Team	GP	GS	Tot	Solo	Asst	Sk	Yds	QBP	TFL	No	Yds	Lg	TD	PD	FF	FR	Yds	SpT
2020	Tennessee	6	2	16	14	2	1.0	7.0	1	1	1	44	44	0	1	0	0	0	0
NFL T	otals	6	2	16	14	2	1.0	7.0	1	1	1	44	44	0	1	0	0	0	0
																•			
DI 43//																		_	
PLAY(OFFS			TAC	CKLES	i					INT	ERCE	PHOI	NS		FUN	IBLE	S	
Year	OFFS Team	GP	GS		Solo Solo		Sk	Yds	QBP	TFL	INT No	ERCE Yds	PHOI Lg	NS <u>TD</u>	PD	FUN	FR FR	S <u>Yds</u>	SpT
		GP	GS				Sk	Yds 0.0	QBP	TFL 0					PD			_	SpT 0
Year	Team Tennessee	GP 1		Tot		Asst			-		No	Yds	Lg	TD				Yds	

Interceptions - 1 vs. Jacksonville (9/20/20)
Interception Long - 44 vs. Jacksonville (9/20/20)
Passes Defensed - 1 vs. Jacksonville (9/20/20)

Sacks - 1 at Minnesota (9/27/20)



78 WOODROW HAMILTONIV

DEFENSIVE TACKLE • 6'3" • 315 LBS • COLLEGE: MISSISSIPPI ACQUIRED: FREE AGENT - 2021 • NFL EXPERIENCE (NFL/TITANS): 3/1

HOMETOWN: RALEIGH, MISS.

GAMES PLAYED/GAMES STARTED: 7/1 (PLAYOFFS: 1/0)



Super Bowl: 2016

PRO: The Titans signed free agent Woodrow Hamilton IV during the 2021 offseason to add depth to the defensive line rotation. The 6-foot-3-inch, 315-pounder has seven games of NFL experience with the New England Patriots, New Orleans Saints and Carolina Panthers, and has totaled six tackles and one fumble recovery, and has also spent time with the New York Giants. The Raleigh, Miss., native originally signed with the Patriots as an undrafted free agent following the 2016 NFL Draft. Hamilton appeared in 47 games with 23 starts over four seasons (2012-15) at Ole Miss and amassed 83 tackles, three sacks and one pass defensed.

CAREER HIGHLIGHTS:

 In 2020, Hamilton appeared in a career-best five games and tallied three tackles and one fumble recovery.

TITANS TIDBITS:

- · Hamilton's nickname is 'Woody.'
- He began his career playing Pee-Wee football, but stopped participating
 after his mother, Lisa Barnes, didn't want him to play. While in junior high,
 coaches noticed Woodrow throwing the shot put while participating in track
 and field, and began recruiting him back to the football field. Hamilton's
 uncles had to convince his mom to sign permission papers, but at age 12,
 Hamilton began playing football again.
- Hamilton has said one thing he loves about football is 'How it makes us guys turn into men. Things like being on time when you're supposed to and doing what you're supposed to. Like others, we make mistakes but I feel like football can make you out to be a good, presentable man at the end of the day.'

CAREER TRANSACTIONS:

- The Raleigh, Miss., native originally signed with the New England Patriots as a rookie free agent following the 2016 NFL Draft.
- Waived by the Patriots on Sept. 3, 2016 and signed to the team's practice squad a day later.
- Signed by the Patriots to their active roster from the practice squad on Oct. 8, 2016.
- Waived by the Patriots on Dec. 21, 2016.
- Signed by the Patriots to the team's practice squad on Dec. 27, 2016.
- Waived by the Patriots on Sept. 2, 2017.
- Signed by the New Orleans Saints to the team's practice squad on Oct. 10. 2017.
- Signed by the Saints to their active roster from the practice squad on Jan. 10, 2018.
- · Waived by the Saints on Aug. 31, 2018.
- Signed by the Saints to the team's practice squad on Sept. 3, 2018.
- Waived by the Saints on Sept. 27, 2018.
- Signed by the New York Giants to the team's practice squad on Dec. 12, 2018.
- Signed by the Carolina Panthers to a future's contract on Dec. 31, 2018.
- Waived by the Panthers on Aug. 30, 2019.
- Signed by the Panthers on Nov. 27, 2019.
- Waived by the Panthers on Sept. 5, 2020 and signed to the team's practice squad a day later.
- Signed by the Panthers to their active roster from the practice squad on Oct. 17, 2020.
- Waived by the Panthers on Nov. 7, 2020.
- Signed by the Panthers to the team's practice squad on Nov. 10, 2020.
- Signed by the Panthers to their active roster from the practice squad on Dec. 12, 2020.
- Waived by the Panthers on Feb. 12, 2021.

• Signed by the Titans on April 23, 2021.

SEASON RECAPS:

2020 (5/0 - Carolina): Saw action in a career-high five games and totaled three tackles and one fumble recovery. Was inactive for three contests. Spent a portion of the season on the team's practice squad.

• At Tampa Bay (9/20), posted one tackle and one fumble recovery.

2019 (0/0 - Carolina): Spent Weeks 13-17 with the Panthers. Was inactive for five games.

2018 (0/0 - New Orleans; 0/0 - N.Y. Giants): Spent time on the practice squads of the New Orleans Saints and New York Giants.

2017 (0/0, 1/0 - New Orleans): Waived by the New England Patriots during roster cuts. Signed by the New Orleans Saints to the team's practice squad during Week 6. Signed to the Saints active roster during the second week of the postseason and appeared in the club's Divisional Round game. Posted a career-high three tackles.

• At Minnesota in the Divisional Round (1/14/18), made his playoff debut and tallied a postseason-best three tackles.

2016 (2/1 - New England): Appeared in two games and made one start at defensive tackle. Totaled two tackles. Was inactive for eight contests. Spent Weeks 1-4, 17, and the postseason on the club's practice squad.

• At Cleveland (10/9), made his NFL debut and first career start at defensive tackle. Notched a career-high two tackles.

COLLEGE

- Appeared in 47 games with 23 starts at nose tackle over four seasons at Ole Miss (2012-15) and totaled 83 tackles, three sacks and one pass defensed
- As a senior (2015), saw action in all 13 games and made 12 starts.
 Posted 29 tackles, one sack, 3.5 tackles for loss, and one quarterback hurry.
- As a junior (2014), played in all 13 games and made two starts. Tallied 14 tackles and 0.5 tackle for loss. Helped Ole Miss lead the nation in scoring defense (16.0 points per game).
- As a sophomore (2013), appeared in all 13 games with nine starts.
 Recorded 31 tackles, one sack, 1.5 tackles for loss, one quarterback hurry and one pass defensed.
- As a redshirt freshman (2012), saw action in eight games and tallied nine tackles, one sack and 1.5 tackles for loss.
- Redshirted in 2011.
- Graduated from Ole Miss with a degree in general studies in May 2015.

- Attended Raleigh (Miss.) High School where he was named first team Class 4A All-State as a senior after posting 65 tackles, six sacks, 12.0 tackles for loss and two blocked punts.
- Was ranked the No. 84 defensive tackle in the nation by ESPN.
- Son of Lisa Barnes and Woodrow Hamilton.
- Follow Hamilton on Instagram @sanctified_iammm.
- Born Woodrow Hamilton IV on Dec. 20, 1992 in Raleigh, Miss.

					V	VO	0	DR	!O	N I	HA	M	IL	T	N		۷'S	DEF	EN:	SI	VE	G	AI	ME		BY-	GA	M	Ε						
2016 Nev	v Englar	nd Pat	riots															2018 Ne	w Orlean	s Sair	nts N	lew Yor	k Gia	nts											
Date	Opp			Tot S	olo	Asst	Sk	- Yds	QBP	TFL	Int - \	Yds -	TD P	D F	F FR	- Yds	s SpT	Date	Opp						Sk	- Yds	QBP	TFI	Int - \	T- 2h\	ים חי	D FF	FR-	Yds 9	SnT
Sept 11	@ Ari	W	PS															Sept 9	TB		PS				•										
Sept 18	Mia	W	PS															Sept 16	Cle	W	PS														
Sept 22	Hou	W	PS															Sept 23	@ Atl	W (O1)PS														
Oct 2	Buf	L	PS															'		,	Si	gned by	the N	New Y	ork Gi	iants to	the pra	ctice s	quad (on De	2.12, 2	2018			
Oct 9	@ Cle	W	S	2	1	1	0.0	0.0	0	0	0	0	0	0	0 0	(0 0	Dec 16	Ten	L	PS														
Oct 16	Cin	W	p	1	0	1	0.0	0.0	0	0	0	0	0	0	0 0	(0 0	Dec 23	@ Ind	L	PS														
Oct 23	@ Pit	W																Nov 19	Was	W (01															
Oct 30	@ Buf	W																Dec 30	Dal	L															
Nov 13	Sea	_																Totals		3-4	0/0	0	0	0	0.0	0.0	0	0	0	0	0	0 0	0	0	0
Nov 20	@ SF	W	IA																																
Nov 27	@ NYJ																	2019 Ca																	
Dec 4	LAR	W																Date	Орр		P/S	Tot S	Solo A	Asst	Sk	- Yds	QBP	TFL	Int - \	/ds -T	D PI	D FF	FR-	Yds S	SpT
Dec 12	Bal	W																Dec 1	Was	L	IA														
Dec 18	@ Den																	Dec 8	@ Atl	L	IA														
Jan 1 Totals	@ Mia	13-2		3	1	2	0.0	0.0	0	0	0	0	0	0	0 0		0 0	Dec 15	Sea	L															
iotais		13-2	2/1	3	1	2	0.0	0.0	U	U	U	U	U	U	U	'	J	Dec 22 Dec 29	@ Ind NO	L	IA														
2017 Nev	v Orlaan	e Sair	nte															Totals	NU	L 0-5	IA 0/0	0	0	0	0.0	0.0	0	0	0	0	0	0 0	0	0	0
Date	Opp			Tot S	olo	Δsst	Sk	- Yds	QBP	TFI	Int - \	Yds -	TD P	D F	F FR	- Yd	s SnT	IUlais		0-3	0/0	U	U	U	0.0	0.0	U	U	U	U	0	0 0	U	U	U
Oct 15	Det	W			0.0	71001	Oit	1 40	QD.			. 40					. ор.	2020 Ca	rolina Pa	nthor															
Oct 22	@ GB	W																Date	Opp		P/S	Tot 9	Solo A	Asst	Sk	- Yds	QBP	TFI	Int - \	T- 2h\	ים חי	D FF	FR-	Yds 9	SnT
Oct 29	Chi	W																Sept 13		L		1000	2010 7	1001	OK	ius	QDI		IIIC	ius i	J 11		T IX	ius (орт
Nov 5	ТВ	W	PS															Sept 20	@ TB	Ĺ	D	1	1	0	0.0	0.0	0	0	0	0	0	0 0	1	0	0
Nov 12	@ Buf																	Sept 27	@ LAC				•	•	0.0	0.0	Ů		•	·	•	0 0		•	•
Nov 19	Was	W (OT)PS															Oct 4	Ari	W															
Nov 26	@ LAR																	Oct 11	@ Atl	W															
Dec 3	Car	W																Oct 18	Chi		IA														
Dec 7	@ Atl	L	PS															Oct 25	@ NO	L	р	1	1	0	0.0	0.0	0	0	0	0	0	0 0	0	0	0
Dec 17	NYJ	W																Oct 29	Atl	L	p	1	0	1	0.0	0.0	0	0	0	0	0	0 0	0	0	0
Dec 24	Atl	W																Nov 15	TB		PS														
Dec 31	@ TB	L																Nov 22	Det	W	PS														
Totals		9-2	0/0	0	0	0	0.0	0.0	0	0	0	0	0	0	0 0	(0 0	Nov 29	@ Min	L	PS														
Playoffs	_						-											Dec 13	Den	L	р	0	0	0	0.0	0.0	0	0	0	0	0	0 0	0	0	0
Date	Орр			Tot S	olo	Asst	Sk	- Yds	QBP	TFL	Int - \	Yds -	TD P	D F	F FR	- Yds	s SpT	Dec 19	@ GB	L	р	0	0	0	0.0	0.0	0	0	0	0	0	0 0	0	0	0
Jan 7	Car	W				,			_									Dec 27	@ Was																
Jan 14	@ Min			3	2			0.0	0	0	0	0	0		0 0		0 0	Jan 3	NO	L	IA										_				
Totals		1-1	1/0	3	2	1	0.0	0.0	0	0	0	0	0	0	0 0		0 0	Totals		5-10	5/0	3	2	1	0.0	0.0	0	0	0	0	0	0 0	1	0	0

			V	VOO	DRO	DW H	AM	ILTO	N IV	'S N	IFL:	STAT	IST	ICS					
REGU	REGULAR SEASON TACKLES INTERCEPTIONS FUMBLES Year Team GP GS Tot Solo Asst Sk Yds QBP TFL No Yds Lq TD PD FF FR Yds S																		
Year	Team	GP	GS	Tot	Solo	Asst	Sk	Yds	QBP	TFL	No	Yds	Lg	TD	PD	FF	FR	Yds	SpT
2016	New England	2	1	3	1	2	0.0	0.0	0	0	0	0	0	0	0	0	0	0	0
2017	New Orleans					F	ractic	e Squa	ad										
2018	NO/NYG					F	ractic	e Squ	ad										
2019	Carolina	0	0	0	0	0	0.0	0.0	0	0	0	0	0	0	0	0	0	0	0
2020	Carolina	5	0	3	2	1	0.0	0.0	0	0	0	0	0	0	0	0	1	0	0
NFL To	otals	7	1	6	3	3	0.0	0.0	0	0	0	0	0	0	0	0	1	0	0
PLAY	OFFS			TA	CKLES	3			I	NTER	CEPT	IONS		FUN	IBLES	3			
Year	Team	GP	GS	Tot	Solo	Asst	Sk	Yds	QBP	TFL	No	Yds	Lg	TD	PD	FF	FR	Yds	SpT
2017	New Orleans	1	0	3	2	1	0.0	0.0	0	0	0	0	0	0	0	0	0	0	0
NFL To	otals	1	0	3	2	1	0.0	0.0	0	0	0	0	0	0	0	0	0	0	0
																ı			
. .												_							
	-Game Highs											<u>Game</u>							
Tackle	s - 2 at Clevela	nd (1	0/9/16	3)					Tac	kles -	3 at N	linneso	ota (1/	/14/18)				

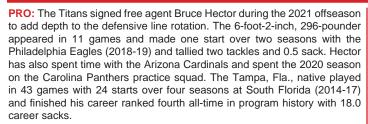


90 HECTOR

DEFENSIVE TACKLE • 6'2" • 296 LBS • COLLEGE: SOUTH FLORIDA ACQUIRED: FREE AGENT - 2021 • NFL EXPERIENCE (NFL/TITANS): 2/1

HOMETOWN: TAMPA, FLA.

GAMES PLAYED/GAMES STARTED: 11/1 (PLAYOFFS: 1/0)



CAREER HIGHLIGHTS:

 In 2018, rookie Hector appeared in a career-best eight games and tallied two tackles, 0.5 sack and one quarterback hurry.

CAREER TRANSACTIONS:

- The Tampa, Fla., native originally signed with the Philadelphia Eagles as a rookie free agent following the 2018 NFL Draft.
- · Waived by the Eagles on Oct. 2, 2018.
- Signed by the Eagles to the team's practice squad on Oct. 4, 2018.
- Signed by the Eagles to their active roster from the practice squad on Oct. 19, 2018.
- · Waived by the Eagles on Oct. 30, 2018.
- Signed by the Eagles to the team's practice squad on Nov. 2, 2018.
- Signed by the Eagles to their active roster from the practice squad on Dec. 8, 2018.
- Traded by the Eagles to the Arizona Cardinals on Aug. 22, 2019.
- · Waived by the Cardinals on Aug. 31, 2019.
- Signed by the Eagles to the team's practice squad on Sept. 1, 2019.
- Signed by the Eagles to their active roster from the practice squad on Oct. 25, 2019.
- · Waived by the Eagles on Oct. 28, 2019.
- Signed to the Eagles practice squad on Oct. 29, 2019.
- Signed by the Eagles to their active roster from the practice squad on Dec. 18, 2019.
- Waived by the Eagles on Aug. 7, 2020.
- Claimed by the Carolina Panthers off waivers from the Eagles on Aug. 9, 2020.
- Waived by the Panthers on Sept. 5, 2020 and signed to the team's practice squad a day later.
- Signed by the Titans on April 22, 2021.

SEASON RECAPS:

2020 (0/0 - Carolina): Spent majority of the season on the team's practice squad. Inactive for two contests.

2019 (3/1, 1/0 - Philadelphia: Appeared in three contests and made his first career start. Posted one quarterback hurry. Made his postseason debut as a reserve and on special teams.

- At Buffalo (10/27), recorded his first career start at defensive tackle.
 Notched one quarterback hurry.
- Against Seattle on Wild Card Weekend (1/5/20), made his postseason debut.

2018 (8/0 - Philadelphia): Saw action in eight games and tallied two tackles, 0.5 sack and one quarterback hurry.

 Against Carolina (10/21), posted one tackle, 0.5 sack and one quarterback hurry.

COLLEGE:

- Appeared in 43 games with 24 starts over four seasons at South Florida (2014-17) and totaled 90 tackles, 18.0 sacks, 28.0 tackles for loss, three passes defensed, two forced fumbles and one blocked kick as a Bull. Finished his career tied for fourth all-time in sacks in program history and fifth in career sack yardage (119 yards). Led or tied for the team lead in sacks in each of his final three seasons.
- As a senior (2017), started all 12 games and amassed 38 tackles, a career-high 7.0 sacks, 13.0 tackles for loss, one pass defensed, one forced fumble and one blocked kick. Earned second team All-ACC honors.
- As a junior (2016), saw action in all 13 games and made 12 starts at defensive tackle. Posted 33 tackles, 6.0 sacks and eight tackles for loss.
- As a sophomore (2015), appeared in 12 games and totaled 19 tackles, a team-high 5.0 sacks, seven tackles for loss, one pass defensed and one forced fumble.
- As a redshirt freshman (2014), saw action in six games.
- · Redshirted in 2013.
- Graduated from South Florida with a degree in health sciences in 2017.

- Attended Robinson (Fla.) High School where he was a versatile two-way lineman and earned Associated Press first-team all-state accolades.
- As a senior, totaled 55 tackles, 3.5 sacks, 9.0 tackles for loss, and led his team to a berth in the state semifinals.
- Son of Monica Lockett.
- Follow Hector on Twitter and Instagram @iambrucehector.
- Born Bruce Hector on Oct. 7, 1994 in Tampa, Fla.

							:	BRI	UC	E	HE	C	TC)F	? ':	5	D	ΞF	ENS	VE	G	AN	IE.	B	Y- (GA	M	E									
2018 Phi	ladelphia	a Eag	les																2019 Ph	iladelphi	a Eag	les															
Date	Opp	W/L	P/S	Tot S	olo A	sst	Sk	- Yds	QBP	TFL	Int - \	/ds -	TD I	PD	FF I	FR - ۱	/ds S	SpT	Date	Орр	-	P/S	Tot S	Solo A	Asst	Sk	- Yds	QBP	TFL	Int -	Yds -	TD I	PD F	FF F	R - Yd	s Sp	т
Sept 6	Atl	W	р	0	0	0	0.0	0.0	0	0	0	0	0	0	0	0	0	0	Sept 8	Was	W	PS															
Sept 16	@ TB	L	р	0	0	0	0.0	0.0	0	0	0	0	0	0	0	0	0	0	Sept 15	@ Atl	L	PS															
Sept 23	Ind	W	р	0	0	0	0.0	0.0	0	0	0	0	0	0	0	0	0	0	Sept 22		L	PS															
Sept 30	@ Ten	L	p	0	0	0	0.0	0.0	0	0	0	0	0	0	0	0	0	0	Sept 26	@ GB	W	PS															
Oct 7	Min	L	PS																Oct 6	NYJ	W	PS															
Oct 11	@ NYG	W	PS																Oct 13	@ Min	L	PS															
Oct 21	Car	L	p	1	0	1	0.5	5.5	1	0	0	0	0	0	0	0	0	0	Oct 20	@ Dal	L	PS															
Oct 28	@ Jax	W	p	0	0	0	0.0	0.0	0	0	0	0	0	0	0	0	0	0	Oct 27	@ Buf	W	S	0	0	0	0.0	0.0	1	0	0	0	0	0	0	0	0	0
Nov 11	Dal		PS																Nov 3	Chi	W	PS															
Nov 18	@ NO		PS																Nov 17	NE	L	PS															
Nov 25	NYG		PS																Nov 24	Sea	L	PS															
Dec 3	Was	W	PS																Dec 1	@ Mia	L	PS															
Dec 9	@ Dal	L	p	0	0	0	0.0	0.0	0	0.0	0	0	0	0	0	0	0	0	Dec 9	NYG		PS															
Dec 16	@ LAR	W	p	1	0	1	0.0	0.0	0	0.0	0	0	0	0	0	0	0	0	Dec 15	@ Was	W	PS															
Dec 23	Hou		IA																Dec 22	Dal	W	p	0	0	0	0.0	0.0	0	0	0	0	0	0	0	0	0	0
Dec 30	Was	W																	Dec 29	@ NYG		р	0	0	0	0.0	0.0	0	0	0	0	0	0	0	0	0	0_
Totals		9-7	8/0	2	0	2	0.5	5.5	1	0	0	0	0	0	0	0	0	0	Totals		9-7	3/1	0	0	0	0.0	0.0	1	0	0	0	0	0	0	0	0	0
																			Playoffs																		
																			Date	Орр	W/L	P/S	Tot S	Solo A	Asst	Sk	- Yds	QBP	TFL	Int -	Yds ·	TD I	PD F	FF F	R - Yd	s Sp	Л_
																			Jan 5	Sea	L	р	0	0	0	0.0	0.0	0	0	0	0	0	0		0		0
																			Totals		0-1	1/0	0	0	0	0.0	0.0	0	0	0	0	0	0	0	0	0	0

REGU	LAR SEASON			TAC	KLES						INT	ERCE	PTION	NS		FUN	1BLE	S	
Year	Team	GP	GS	Tot	Solo	Asst	Sk	Yds	QBP	TFL	No	Yds	Lg	TD	PD	FF	FR	Yds	SpT
2018	Philadelphia	8	0	2	0	2	0.5	5.5	1	0	0	0	0	0	0	0	0	0	0
2019	Philadelphia	3	1	0	0	0	0.0	0.0	1	0	0	0	0	0	0	0	0	0	0
2020	Carolina					F	ractic	e Squa	ad										
NFL T	otals	11	1	2	0	2	0.5	5.5	2	0	0	0	0	0	0	0	0	0	0
PLAY	PLAYOFFS TACKLES INTERCEPTIONS FUMBLES																		
Year	Team	GP	GS	Tot	Solo	Asst	Sk	Yds	QBP	TFL	No	Yds	Lg	TD	PD	FF	FR	Yds	SpT
		- 1	0	0	0	0	0.0	0.0	0	0	0	0	0	0	0	0	0	0	0
2019	Philadelphia																_		
2019 NFL T	-	1	0	0	0	0	0.0	0.0	0	0	0	0	0	0	0	0	0	0	0



22 HENRY

RUNNING BACK • 6'3" • 247 LBS • COLLEGE: ALABAMA

ACQUIRED: 2ND ROUND - 2016 • NFL EXPERIENCE (NFL/TITANS): 6/6

HOMETOWN: YULEE, FLA.

GAMES PLAYED/GAMES STARTED: 78/47 (PLAYOFFS: 6/6)



Pro Bowl: 2019, 2020



Captain: 2020

PRO: The Titans selected Heisman Trophy winner Derrick Henry in the second round of the 2016 NFL Draft out of the University of Alabama. The 6-foot-3-inch, 247-pounder is a powerful, downhill runner who displays tremendous speed and balance. In 2020, Henry secured the NFL's rushing title for the second consecutive year after recording 2,027 rushing yards and 17 rushing touchdowns, becoming the eighth player in NFL history to eclipse 2,000 rushing yards in a season. In 2019, Henry was the NFL's leading rusher with 1,540 yards and 16 rushing scores. He racked up 5,860 rushing yards and scored 55 rushing touchdowns during his first five NFL seasons, including consecutive 1,000-yard seasons each year from 2018-20. At Alabama, the Heisman Trophy winner set numerous school and SEC records while leading his team to a National Championship in 2015.

CAREER HIGHLIGHTS:

- In 2020, Henry was named the NFL Offensive Player of the Year, Associated Press first-team All-Pro, and FedEx Ground Player of the Year for the second consecutive season after leading the NFL with a franchise-record 2,027 rushing yards, becoming the eighth player in NFL history to eclipse 2,000 rushing yards in a season. His 2,027 rushing yards gave him the fifth-highest total in NFL history behind Eric Dickerson's 2,105 (1984), Adrian Peterson's 2,097 (2012), Jamal Lewis' 2,066 (2003) and Barry Sanders' 2,053 (1997). Henry broke Chris Johnson's franchise mark of 2,006 rushing yards in 2009.
- Additionally, in 2020 he earned first-team All-Pro honors from Pro Football Focus, Pro Football Writers of America and Sporting News and was the 101 Awards AFC Offensive Player of the Year.
- Henry became the first player to lead the NFL in rushing yards in consecutive seasons (2019-20) since LaDainian Tomlinson (2006-07).
- In 2020, Henry became the fifth all-time NFL player to lead the NFL in rushing yards, attempts and rushing touchdowns in consecutive seasons. The last to do so prior to Henry was Cleveland's Leroy Kelly from 1967 to 1968. The only other players to achieve it are Jim Brown (1958-59), Steve Van Buren (1947-49) and Bill Paschal (1943-44).
- In 2020, Henry recorded three 200-yard rushing games in a season, becoming the fifth player in NFL history to do so, joining Earl Campbell (four in 1980), O.J. Simpson (1973), Tiki Barber (2005) and Jay Ajayi (2016). He became the first player in NFL history with five career games with at least 200 rushing yards and two rushing touchdowns.
- In the 2020 regular season finale at Houston (1/3/21), set the franchise record with 250 rushing yards, breaking his own club record of 238 rushing yards (12/6/18 vs. Jacksonville). Henry's 250 rushing yards tied for the 13th-best single-game total in the NFL since 1948.
- Henry set a career high with 17 rushing touchdowns in 2020, finishing with the second-best total in franchise history behind Earl Campbell's 19 rushing touchdowns in 1979.
- In 2020, Henry totaled 1,221 rushing yards in road games, the most by any NFL running back since 1948. The previous high was held by Eric Dickerson (1,087 in 1984). Dating back to 2019, he had a streak of nine consecutive road games with at least 100 rushing yards, passing Chris Johnson (eight games from 2009-10) for the second-longest such streak in NFL history behind only Barry Sanders' 10-game road streak (from 1996-97).
- Henry totaled 2,141 scrimmage yards (2,027 rushing and 114 receiving) in 2020 to finish second in franchise history behind Chris Johnson's 2,509 scrimmage yards in 2009.
- Recorded 10 total 100-yard rushing games in 2020 to tie Earl Campbell (1980) for the third-most in franchise history. Only Campbell in 1979 (11) and Chris Johnson in 2009 (12) had more.

- Henry became the NFL's first player to rush for at least 175 and two touchdowns four times in a season in 2020.
- In 2020, Henry joined Terrell Davis (1997-98), Shaun Alexander (2004-05) and Larry Johnson (2005-06) as the only players in NFL history to rush for 1,500 yards and 15 touchdowns in two consecutive seasons.
- From 2019-20, Henry established a streak of 20 consecutive games in the regular season and playoffs with at least 18 rushing attempts, the second-longest streak of its kind in the NFL since 1948. The only player with more consecutive 18-carry games in the regular season and postseason was Emmitt Smith, whose streak was 23 games with the Dallas Cowboys from 1995 to 1996.
- In 2020, he became the first player in NFL history to produce more than one overtime touchdown run in a season. He joined LaDainian Tomlinson as the NFL's only players with multiple career touchdown runs in overtime. Tomlinson had three during his career.
- In 2020, Henry joined Bo Jackson, Ahman Green, Chris Johnson and Lamar Miller as the only NFL players to record two career rushing touchdowns of at least 90 yards. Henry joined Miller (two 97-yard touchdown runs) as the only players to ever record multiple touchdown runs of at least 94 yards.
- In 2019, Henry was the NFL's leading rusher with a then career-best 1,540 rushing yards on a career-high 303 carries for a career-high 16 rushing touchdowns.
- In 2019, Henry received numerous awards and recognition, including the NFL's FedEx Ground Player of the Year, second-team All-Pro by the Associated Press and his first career Pro Bowl selection.
- In 2019, led the AFC, ranked third in the NFL, and led the team with a career-high 18 total touchdowns.
- Ranked second in the AFC and fourth in the NFL with a career-high 1,746 yards from scrimmage in 2019.
- In 2019, Henry recorded eight 100-yard rushing performances including the postseason.
- In 2019, moved into fifth place on the franchise's all-time rushing touchdowns list after passing Lorenzo White (29) against Kansas City (11/10/19). In the same game, Henry also became the ninth player in franchise history to reach 3,000 career rushing yards.
- In Week 17 of the 2019 season, he was named AFC Offensive Player of the Week after his performance at Houston (12/29/19), where he rushed a season-high 32 times for a season-best 211 yards with three touchdowns to secure the NFL's rushing title.
- In 2019, became the sixth player in franchise history with at least 12 touchdowns in two or more consecutive seasons.
- In 2019, joined Napoleon Kaufman (1997-99) and Robert Smith (1997-2000) as the only players in NFL history to record a rushing touchdown of at least 70 yards in three consecutive seasons.
- Passed Steve McNair (3,439 career rushing yards) for sixth place on the team's all-time rushing list, and later passed Hoyle Granger (3,514) for fifth place on the team's all-time rushing list in 2019.
- In 2019, Henry started all three of the team's playoff games and finished the postseason with 83 carries for a league-best 446 yards and two touchdowns, all of which set career-highs. His 446 rushing yards in the postseason ranked second in franchise playoff history behind Eddie George's 449 rushing yards during the 1999 playoffs.
- In 2019, during Wild Card Weekend at New England (1/4/20), Henry set a then-franchise playoff record with 182 rushing yards on 34 carries and a touchdown, which marked the second-most yards on the road in an NFL playoff game since 1950. The following week during the Divisional Round

at Baltimore (1/11/20), set a franchise playoff record with 195 rushing yards on 30 carries.

- In 2018, Henry was named to the PFWA All-AFC team after setting then single-season career highs in carries (215), rushing yards (1,059), rushing long (99t), and touchdowns (12).
- 2018 marked Henry's first career 1,000-yard season. He finished sixth in the NFL in rushing yards.
- In 2018, named AFC Offensive Player of the Week for Week 13 after collecting a franchise-best 238 rushing yards with a franchise-tying four rushing touchdowns against Jacksonville on Thursday Night Football (12/6). In the same game, he scored four rushing touchdowns to tie the franchise's single-game record (Earl Campbell, Lorenzo White).
- In Week 13 of the 2018 season, recorded the second 99-yard touchdown run in NFL history (Tony Dorsett). The run also set the mark for the longest touchdown run in franchise history and tied for the longest scrimmage play in NFL history. He also became the second player in NFL history with a rushing touchdown of at least 90 yards and a rushing touchdown of at least 50 yards in the same game (Chris Johnson).
- In 2018, named AFC Offensive Player of the Month for December after registering 97 carries for 625 yards and eight touchdowns.
- In 2018, became the seventh NFL player since the 1970 AFL-NFL merger with at least four rushing touchdowns and at least 200 rushing yards in a game (Clinton Portis, Barry Sanders, Doug Martin, Jonas Gray, Mike Anderson and Corey Dillon). Henry became the first to accomplish the feat in fewer than 20 carries (17).
- In 2017, Henry led the Titans with 744 rushing yards on 176 carries, and he rushed for five touchdowns for the second consecutive season.
- In the team's Wild Card playoff victory at Kansas City on Jan. 6, 2018, Henry recorded a franchise postseason record of 191 scrimmage yards (156 rushing, 35 receiving), breaking a 57-year-old postseason record set on Jan. 1, 1961, when Billy Cannon had 178 scrimmage yards against the Los Angeles Chargers. Henry's 156 rushing yards ranked second in franchise postseason history (162 by Eddie George on Jan. 16, 2000).
- In 2016, Henry rushed for 490 yards and five touchdowns to become the third rookie for the franchise in the "Titans era" to score at least five touchdowns in a season, joining Vince Young (seven rushing touchdowns in 2006) and Chris Johnson (nine rushing and one receiving in 2008).
- Despite playing just three seasons and not seeing extensive action in his first campaign at Alabama, Henry finished his career as the school's all-time rushing leader with 3,591 yards.
- As a senior in 2015, Henry claimed the Heisman Trophy and led his team to the College Football Playoff National Championship. He also won the Doak Walker and Maxwell Award and was selected as the Walter Camp Player of the Year after rushing for an Alabama and Southeastern Conference record 2,219 yards.

TITANS TIDBITS:

- In high school, Henry broke the 51-year-old national high school rushing record with 12,124 yards after compiling 4,261 rushing yards as a senior.
- Henry sealed an Iron Bowl victory with an epic, career-best 271 rushing yards against the Tigers in 2015. He put the Crimson Tide on his back by carrying the ball a school-record 46 times. His 271 rushing yards were 11 more yards than Auburn had in total offense (260). He ended the game with 14 consecutive rushes to run out the clock.
- His late grandmother, Gladys Henry, helped raise him and played a key inspirational role in his development. In 2018, he fulfilled a promise to her and graduated from Alabama with his bachelor's degree. He has a portrait tattoo of her on his chest.
- Gladys Henry nicknamed him "Shocka" as a baby because he "shocked the whole family" when he was born.
- Henry has been growing out his hair since he was in elementary school.

CAREER TRANSACTIONS:

 The Yulee, Fla., native was selected by the Titans in the second round (45th overall) the 2016 NFL Draft.

SEASON RECAPS:

2020 (16/16, 1/1): Named NFL Offensive Player of the Year, selected Associated Press first-team All-Pro and named to his second career Pro Bowl. Name NFL's FedEx Ground Player of the Year for the second consecutive season. Started all 16 games and led the NFL with a franchise-record 2,027 rushing yards becoming the eighth player in NFL

history to eclipse 2,000 rushing yards in a season. Became the first player since LaDainian Tomlinson (2006-07) to lead the NFL in rushing yards in consecutive seasons. Became the fifth all-time NFL player to lead the NFL in rushing yards, attempts and rushing touchdowns in consecutive seasons and the first since 1967-68. Led the NFL with 2,141 yards from scrimmage which ranks second in franchise history. Led the NFL with a career-high 17 rushing touchdowns. Started the postseason contest and rushed 18 times for 40 yards with three receptions for 11 yards. Has 23 career 100yard rushing performances (including the playoffs), including 10 in 2020 (at DEN, at MIN, vs. HOU, at CIN, vs. IND, at BAL, at IND, at JAX, vs. DET, at HOU). Led the team in rushing yards 17 times in 2020 (at DEN, vs. JAX, at MIN. vs. BUF. vs. HOU. vs. PIT. at CIN. vs. CHI. vs. IND. at BAL. at IND. vs. CLE, at JAX, vs. DET, at GB, at HOU, vs. BAL). Named AFC Offensive Player of the Month for October after averaging a league-high 114.7 rushing yards per game, totaling an AFC-high 344 yards on 61 attempts and scoring an NFL-best five rushing touchdowns. Became the third player in franchise history to rush for 1,200 yards and 10 touchdowns in at least two consecutive seasons. Passed Lorenzo White (4,079 career rushing yards) for fourth place on the franchise's all-time rushing list at Minnesota (9/27/20). Became the fourth player in franchise history to hit 40 career rushing touchdowns at Minnesota (9/27/20). Registered his 50th career touchdown (rushing and receiving) at Baltimore (11/22/20), becoming the fifth player in franchise history to score at least 50 career touchdowns of any kind. Became the first player in NFL history with multiple game-winning overtime touchdowns in a single season (vs. HOU, at BAL). Went over the 5,000-yard career rushing mark and became the fourth player in franchise history to reach the plateau at Indianapolis (11/29/20). Logged his fourth career game with at least 200 rushing yards and two touchdowns at Jacksonville (12/13/20), becoming the NFL's first player to record four such performances, breaking Jim Brown's NFL record of three games that was later matched by Barry Sanders and LaDainian Tomlinson. Became the NFL's fifth player to rush for at least 175 and two touchdowns three times in a season, joining Baltimore's Jamal Lewis (2003), the New York Giants' Joe Morris (1986), San Diego's LaDainian Tomlinson (2006) and Miami's Ricky Williams (2002).

- At Denver (9/14), led the team with 116 rushing yards on 31 carries. Caught three passes for 15 yards out of the backfield. Became the third player in franchise history to record 10 consecutive regular season games with at least 80 scrimmage yards. Extended the Titans' initial scoring drive with an 11-yard rush on third-and-one in the second quarter.
- Against Jacksonville (9/20), rushed 25 times for 84 yards. Became the second player in franchise history to record 11 consecutive regular season games with at least 80 scrimmage yards. Extended the Titans' third touchdown drive with a seven-yard run on third-and-three in the second quarter.
- At Minnesota (9/27), rushed 26 times for 119 yards with two touchdowns. Snared two passes for 11 yards. Extended the Titans' scoring drive in the second quarter with a one-yard rush on fourth-and-one. Cut the Vikings' lead to 24-19 with a one-yard touchdown plunge in the third quarter. Gave the Titans a 25-24 lead with a one-yard touchdown rumble late in the third stanza.
- Against Buffalo (10/13), started at running back and carried the ball 19 times for 57 yards with two touchdowns. It was his 10th career game with at least two rushing touchdowns. Caught one pass for six yards. Gave the Titans a 14-7 advantage with a one-yard touchdown plunge on the third play of the second quarter. Increased the Titans lead to 35-16 with a nine-yard touchdown jaunt off right end in the final quarter.
- Against Houston (10/18), named AFC Offensive Player of the Week after recording 22 carries for a team-best 212 yards and two touchdowns, recording his third career 200-yard rushing game. His 212 rushing yards rank fifth in franchise history, and he now owns three of the top six single-game rushing performances in team annals. Kickstarted the Titans' second touchdown drive with a 34-yard run up the middle in the first quarter. Extended the Titans' second touchdown drive with a two-yard rumble on third-and-one in the opening quarter. Allowed the Titans to regain the lead with a 94-yard touchdown run in the fourth quarter. Became the fifth NFL player to record two career rushing touchdowns of 90 or more yards. Kickstarted the Titans' game-winning drive with a 53-yard catch-and-run down the right sideline in overtime. Sealed the 42-36 victory with a game-winning five-yard touchdown run out the Wildcat formation in overtime.
- Against Pittsburgh (10/25), started at running back and rushed 20 times for 75 yards with a score. Caught two passes out of the backfield. Cut the Steelers lead to 27-24 with a one-yard touchdown plunge in the fourth quarter.
- At Cincinnati (11/1), led the team with 112 rushing yards on 18 carries with

a score. Rushed seven times for 46 yards during the Titans' initial scoring drive in the second quarter. Extended the Titans initial touchdown drive with a four-yard run on third-and-one. Cut the Bengals' lead to 10-7 with a three-yard touchdown jaunt off right guard in the second quarter. Kept the Titans' second touchdown drive alive with a seven-yard run on third-and-one in the fourth quarter.

- Against Chicago (11/8), rushed 21 times for a team-high 68 yards. Extended the Titans' first touchdown drive with a two-yard run on third-and-two in the second quarter. Kickstarted the Titans' final touchdown drive with a 26-yard jaunt off right end in the fourth quarter.
- Against Indianapolis (11/12), led the team with 103 rushing yards on 19 carries. Hauled in one pass for six yards.
- At Baltimore (11/22), carried the ball 28 times for 133 yards with the gamewinning score, his 50th career touchdown. Extended a Titans' scoring drive with a three-yard run on third-and-one late in the second quarter. Ran for a 24-yard gain in the fourth quarter, which put him over the 1,000-yard rushing mark for the third consecutive season. Gave the Titans a 30-24 victory with a 29-yard game-winning, walkoff touchdown run in overtime.
- At Indianapolis (11/29), led the team with 178 rushing yards on 27 carries with three rushing scores. Extended his streak to eight consecutive regular season road games with at least 100 rushing yards. Registered his third career game with at least three rushing touchdowns. Caught two passes for seven yards. Gave the Titans an early 7-0 lead by taking a sweep lateral and sprinting 12 yards for the opening touchdown. Increased the Titans lead to 21-14 with a one-yard touchdown run off right end in the second quarter. On his second touchdown of the day, he passed Charlie Hennigan (51) for fourth place on the franchise's all-time touchdowns list. Kickstarted the Titans' fourth touchdown drive with a 31-yard jaunt off right tackle in the second stanza. Slashed his way to an 11-yard touchdown run and a 28-14 lead with less than two minutes remaining in the first half. At Jacksonville (12/13), carried the ball 26 times for 215 yards (8.3 avg.) with two touchdowns. Logged his fourth career game with at least 200 rushing yards and two touchdowns, becoming the NFL's first player to record four such performances, breaking Jim Brown's NFL record of three games that was later matched by Barry Sanders and LaDainian Tomlinson. Registered his ninth consecutive road game with at least 100 rushing yards. Caught two passes for seven yards out of the backfield. Increased the Titans lead to 14-3 with a 36-yard touchdown run up the middle late in the second guarter. Set up the Titans third touchdown of the day with a 47-yard scamper down to the Jaguars' five-yard line early in the third stanza. Gave the Titans a commanding 31-3 advantage with a one-yard touchdown plunge in the third quarter.
- Against Detroit (12/20), rushed 24 times for 147 yards with a touchdown. Caught two passes for five yards. Gave the Titans an early 7-0 lead with a three-yard score off left end for his 15th rushing touchdown of the season. With the touchdown, he joined Terrell Davis (1997-98), Shaun Alexander (2004-05) and Larry Johnson (2005-06) as the only players in NFL history to rush for 1,500 yards and 15 touchdowns in two consecutive seasons. Set up a Titans' touchdown with a 33-yard run down to the Lions' three-yard line on third-and-one on the first play of the fourth quarter. Increased the Titans' lead to 32-18 with a two-point conversion plunge early in the fourth quarter.
- At Green Bay (12/27), rushed 23 times for 98 yards.
- At Houston (1/3), named AFC Offensive Player of the Week after carrying the ball 34 times for a franchise-record 250 rushing yards with two touchdowns in the Titans' division-clinching victory and in the process became the eighth player in NFL history to eclipse 2,000 rushing yards in a season. Became the first player in NFL history with five career games with at least 200 rushing yards and two rushing touchdowns. Gave the Titans a 10-3 lead with a 52-yard touchdown jaunt off right tackle on the first play of the second quarter. Set up the Titans' second touchdown of the afternoon with a 28-yard run to the Texans' one-yard line in the second stanza. Extended the Titans' lead to 24-9 with a six-yard touchdown run off left end in the third quarter. Set up a Titans' touchdown in the third quarter with a 45-yard rumble down the right sideline to the Houston five-yard line in the third quarter.
- Against Baltimore (1/10) in the Wild Card game, rushed 18 times for 40 yards and caught three passes for 11 yards.

2019 (15/15, 3/3): Named the NFL's FedEx Ground Player of the Year. Named second-team All-Pro by the Associated Press. Selected to his first career Pro Bowl. Started 15 games at running back and led the NFL with a career-best 1,540 rushing yards. Led the AFC, ranked third in NFL and led the squad with a career-high 18 total touchdowns. Hauled in 18 receptions for 206 yards with two receiving touchdowns. Ranked second in the AFC

and fourth in the NFL with a career-best 1,746 yards from scrimmage. Has posted 24 rushing touchdowns in his past 20 regular season games, which leads the NFL in that time period. Finished with the fourth-best rushing vardage total in franchise history and second in franchise history with 16 rushing touchdowns. Was inactive for one contest. Started all three playoff contests and finished the postseason with 83 rushing attempts for a league-best 446 yards and two touchdowns. His rushing yardage total ranked second in franchise postseason history behind Eddie George's 449 rushing yards during the 1999 playoffs. Hauled in five passes for 21 yards and threw a three-yard touchdown pass. Led the team in rushing yards 17 times in 2019 (at CLE, vs. IND, at ATL, vs. BUF, at DEN, vs. LAC, vs. TB, at CAR, vs. KC, vs. JAX, at IND, at OAK, vs. HOU, at HOU, at NE, at BAL. at KC). Tied for the team lead in receptions once in 2019 (at BAL). With two rushing touchdowns against Kansas City (11/10/19), passed Lorenzo White (29) for fifth place on the franchise's all-time rushing touchdowns list. Became the sixth player in franchise history with at least 12 touchdowns in two or more consecutive seasons. With his 74-yard touchdown run against Jacksonville (11/24/19), he joined Napoleon Kaufman (1997-1999) and Robert Smith (1997-2000) as the only players in NFL history to record a rushing touchdown of at least 70 yards in three consecutive seasons. Passed Steve McNair (3,439 career rushing yards) for sixth place on the team's all-time rushing list and later passed Hoyle Granger (3,514) for fifth place on the team's all-time rushing list at Oakland (12/8/19). Set a franchise playoff record with 182 rushing yards at New England (1/4/20) and then reset it with 195 rushing yards at Baltimore (1/11/20).

- At Cleveland (9/8), started at running back and rushed a game-high 19 times for a team-best 84 yards with a touchdown. Snared one reception for a career-best 75-yard touchdown. It was his first career performance with a rushing touchdown and receiving touchdown in a game. Gave the Titans a 10-6 lead with a one-yard touchdown plunge in the second quarter. Answered a Browns touchdown with a 75-yard touchdown reception on a screen to give the Titans a 22-13 lead late in the third quarter.
- Against Indianapolis (9/15), started at running back and led the team with 82 rushing yards on 15 carries with a touchdown. Caught two passes for 12 yards. Gave the Titans a 14-13 lead with a one-yard touchdown plunge in the third stanza.
- At Atlanta (9/29), started at running back and led the team with 100 rushing yards on 27 carries. Hauled in one reception for eight yards out of the backfield.
- Against Buffalo (10/6), started at running back and led the team with 78 rushing yards on 20 carries with a touchdown. Rumbled for 24 yards on a rush off right end late in the first quarter. Evened the score at 7-7 with a one-yard touchdown plunge on third-and-one in the third quarter.
- Against L.A. Chargers (10/20), started at running back and led the team with 90 rushing yards on 22 rushes with a touchdown. Snagged one reception for 18 yards. Extended the Titans' lead to 23-13 with an 11-yard touchdown rumble off left end in the fourth quarter. On an eight-yard run in the fourth quarter, he passed Ronnie Coleman (2,769 career rushing yards) for ninth place on the franchise's all-time rushing list.
- At Carolina (11/3), started at running back and carried the ball 13 times for 63 yards with a touchdown. Snared three passes for 36 yards with a receiving score. During the Titans' initial touchdown drive in the third quarter, rushed seven times for 47 yards and finished the march with an eight-yard touchdown run up the middle. Cut the Panthers' lead to 24-14 with a 23-yard touchdown reception on a screen early in the final quarter.
- Against Kansas City (11/10), started at running back and rushed 23 times for a then-season-best 188 rushing yards with two touchdowns. Caught two passes for three yards. Gave the Titans a 20-19 with a 68-yard touchdown run up the middle in the third quarter. On his 68-yard touchdown, became the ninth player in franchise history to reach 3,000 career rushing yards. Cut the Chiefs' lead to 29-27 with a one-yard touchdown plunge midway through the fourth quarter.
- Against Jacksonville (11/24), started at running back and rushed 19 times for 159 yards with two touchdowns. Caught one pass for 16 yards. Set up the Titans' second touchdown with a pass to Jonnu Smith which drew a 16-yard pass interference penalty in the end zone in the third quarter. Broke the game open with a 74-yard touchdown run down the left sideline in the third quarter. Less than 30 seconds later after a Titans' fumble recovery on the ensuing kickoff, gave the team a commnading 28-3 lead with a seven-yard touchdown plunge.
- At Indianapolis (12/1), started at running back and carried the ball 26 times for 149 yards with a touchdown. Tied for the team lead with three receptions for 17 yards. Posted his third consecutive 100-yard+ rushing performance. Kept the Titans' opening touchdown drive alive with a three-yard run on third-and-one in the first quarter. Kickstarted the Titans' second

touchdown march with a 34-yard run off right end in the third stanza. Cut the Colts lead to 17-14 with a 13-yard touchdown jaunt on fourth-and-one in the third quarter.

- At Oakland (12/8), started at running back and posted his fourth consecutive 100-yard rushing performance with a team-best 103 yards on the ground on 18 carries with two rushing scores. Caught one pass for six yards. Extended the Titans' first touchdown drive with a 12-yard rumble on third-and-one in the opening quarter. Evened the score at 7-7 with a 12-yard touchdown run off left end in the opening quarter. Gave the Titans a 28-21 lead with a 10-yard touchdown jaunt up the middle in the third stanza.
- At Houston (12/29), named AFC Offensive Player of the Week. Rushed a season-high 32 times for a season-best 211 yards with three touchdowns to become the NFL's leading rusher in 2019. Carried the ball seven times for 46 yards during the Titans' touchdown march to start the second half. Increased the Titans lead to 21-7 with a three-yard touchdown plunge in the third quarter. Gave the Titans a 28-14 advantage with a one-yard touchdown run early in the final stanza. Sealed the victory and captured the 2019 NFL rushing title with a 53-yard touchdown jaunt late in the fourth quarter.
- At New England (1/4), started at running back and led the team with a then franchise playoff record 182 rushing yards on 34 carries with a touchdown. Snared a 22-yard reception out of the backfield. Rushed for the second-most yards on the road in an NFL playoff game since 1950. Fueled the Titans' opening touchdown march with seven carries for 49 yards. Kickstarted the Titans' second touchdown drive with a 29-yard jaunt off right tackle in the second quarter. Set up the Titans' second touchdown with a 22-yard catch on a screen down to the Patriots' one-yard line late in the second quarter. Gave the Titans a 14-13 lead with a one-yard touchdown plunge late in the second stanza. Accounted for all 75 yards during the Titans' second touchdown drive.
- At Baltimore (1/11), started at running back. Collected a franchise postseason record 195 rushing yards on 30 carries and threw his first career touchdown pass. Tied for the team lead with two catches for seven yards. Set up the Titans' third touchdown of the afternoon with a 66-yard jaunt up the middle to the Ravens' six-yard line in the third quarter. Extended the Titans lead to 21-6 with a three-yard touchdown pass to Corey Davis out of the wildcat formation midway through the third stanza.
- At Kansas City (1/19), started at running back and rushed 19 times for 69 yards with a touchdown. Hauled in two passes for minus-eight yards. Gave the Titans a 10-0 lead with a four-yard touchdown run on a direct snap in the first quarter. Extended the Titans' second touchdown drive with a three-yard run on third-and-one in the second stanza.

2018 (16/12): Named to the PFWA's All-AFC team. Played in all 16 games with 12 starts at running back. Led the team and tied for the AFC lead with a then career-best 12 rushing touchdowns. Led the team and ranked second in the AFC with a then career-high 1,059 rushing yards on 215 carries. Hauled in 15 receptions for 99 yards. Completed two of three passes for 14 yards. Set a franchise record with 238 rushing yards and tied a franchise mark with four rushing touchdowns, including an NFL-recordtying 99-yard rushing score against Jacksonville (12/6/18). Led the team in rushing yards eight times in 2018 (vs. HOU, at JAX, at BUF, vs. NE, at IND, vs. JAX, at NYG, vs. WAS). Named AFC Offensive Player of the Week after collecting a franchise-best 238 rushing yards with a franchisetying four rushing touchdowns against Jacksonville (12/6/18). Named AFC Offensive Player of the Month for December 2018 after registering 97 carries for 625 yards and eight touchdowns. Henry authored one of only four calendar months for the franchise since 1970 in which a player rushed for at least 600 yards.

- Against Houston (9/16), started at running back and led the team with 18 carries and 56 rushing yards. Posted his first career completion with a toss to Taywan Taylor for eight yards on a play out of the Wildcat formation. Extended the Titans' second scoring drive with a five-yard jaunt out of the Wildcat on third-and-one in the first quarter.
- At Los Angeles Chargers in London (10/21), started at running back and carried the ball 12 times for 33 yards with a touchdown. Snared two receptions for 32 yards out of the backfield. Ignited the Titans' second scoring drive with a 21-yard catch in the second stanza. Cut the Chargers' lead to 17-13 with a one-yard touchdown plunge with 9:43 left to play in the third quarter. Kept the Titans' final touchdown drive alive with a three-yard run on third-and-one in the fourth quarter.
- Against New England (11/11), started at running back and led the team with 58 rushing yards on 11 carries with a then career-high-tying two rushing scores. Extended the Titans lead to 24-10 with a one-yard

touchdown plunge late in the second quarter. Sealed the Titans' victory with a 10-yard touchdown run out of the Wildcat to make the score 34-10 in the fourth quarter.

- Against Jacksonville (12/6), named AFC Offensive Player of the Week after rushing 17 times for a franchise-best 238 rushing yards with a franchise-tying four rushing touchdowns. His 238 rushing yards set a new franchise record, breaking Chris Johnson's mark of 228 yards against the Jaguars on Nov. 1, 2009. Became the seventh NFL player since the 1970 AFL-NFL merger with at least four rushing touchdowns and at least 200 rushing yards in a game. Matched Johnson as the only players in NFL history with a rushing touchdown of at least 90 yards and a rushing touchdown of at least 50 yards in the same game. Gave the Titans an early 7-0 lead with a three-yard touchdown plunge in the first quarter. Gave the Titans a commading 13-2 lead with an NFL record-tying long 99-yard touchdown jaunt that featured multiple stiff arms in the second guarter. Notched his third rushing touchdown of the evening with a 16-yard rumble up the middle in the third quarter. Tied the franchise record with his fourth rushing score on a 54-yard sprint down the right sideline in the third stanza. With his four touchdowns in the game, he set a new career high with nine rushing touchdowns on the season.
- At N.Y. Giants (12/16), started at running back and posted a career-high 33 rushes for 170 yards and two touchdowns. Grabbed one reception out of the backfield. Recorded a team-best 10 first downs. Gave the Titans an early 7-0 lead with a one-yard touchdown plunge on fourth-and-goal in the first stanza. On a 22-yard run in the second quarter, surpassed 2,000 career rushing yards. Increased the Titans lead to 14-0 with his second one-yard touchdown run of the afternoon with 2:20 left to play in the third quarter.
- Against Washington (12/22), started at running back and rushed 21 times for 84 yards with a touchdown. Caught one pass for eight yards. Gave the Titans an early 6-3 lead with a one-yard touchdown plunge in the first quarter. Set up the Titans' game-winning touchdown with an 18-yard rumble down to the Redskins' two-yard line in the final stanza.
- Against Indianapolis (12/30), started at running back and led the team with 93 rushing yards on 16 carries. Hauled in one reception for 13 yards. Set up a Titans' touchdown by rumbling 33 yards to the Colts' 22-yard line late in the third quarter.

2017 (16/2, 2/2): Saw action in all 16 games with two starts at running back and led the team with a career-best 744 rushing yards on 176 carries. Tied for second on the squad with five rushing touchdowns. Caught 11 passes for 136 yards with a touchdown. Started his first two career postseason contests and led the squad with 184 rushing yards on 35 carries with a touchdown. Recorded five catches for 56 yards. Led the team in rushing yards eight times in 2017 (at JAX, vs. IND, vs. BAL, vs. CIN, at PIT, at IND, vs. HOU, at KC). Had three 100-yard rushing performances (including the playoffs) in 2017 (vs. IND, vs. HOU, at KC). Collected a career-best 131 rushing yards against Indianapolis (10/16/17). Set a new single-game postseason franchise record with 191 scrimmage yards at Kansas City (1/6/18), breaking a 57-year-old record.

- At Jacksonville (9/17), saw action as a reserve at running back and led the team with a then career-best 92 rushing yards on 14 carries with a touchdown. Posted 87 of his rushing yards in the second half. Kept the Titans' second scoring drive alive with a two-yard run on third-and-one in the second quarter. Gave the Titans a 16-3 lead with a punishing 17-yard touchdown run up the middle with 6:36 left to play in the third quarter. Extended the Titans' final touchdown drive with a three-yard plunge on third-and-one in the final quarter.
- Against Indianapolis (10/16), saw action as a reserve at running back and led the team with a career-best 131 rushing yards on a career-high 19 rushes with a touchdown. Caught one pass for 14 yards out of the backfield. Sealed the Titans' win with a 72-yard touchdown rumble down the left sideline on third-and-five with 47 second left to play in the game.
- Against Baltimore (11/5), played as a reserve at running back and led the team with 26 rushing yards on eight carries including a touchdown. Caught two passes for 10 yards. Increased the Titans lead to 16-6 with a one-yard touchdown run on third-and-one in the second quarter. Extended the Titans' game-winning touchdown drive with a six-yard catch on thirdand-three in the fourth quarter.
- At Indianapolis (11/26), saw action as a reserve at running back and led the team with 79 rushing yards on 13 carries. Hauled in one reception for 10 yards out of the backfield. During the team's game-winning drive in the fourth quarter, posted five carries for 42 yards and one reception for 10 yards. Helped seal the game with a 16-yard run on the first play after the two-minute warning.

- Against Houston (12/3), played as a reserve at running back and led the team with 109 rushing yards on 11 carries with a score. Set up the Titans' first touchdown with a 24-yard rumble down to the Texans' nine-yard line. Extended the Titans' second touchdown drive with a three-yard run on fourth-and-one late in the third quarter. Clinched the victory with a 75-yard touchdown run on third-and-five late in the fourth quarter.
- At Arizona (12/10), started at running back as the team opened in a two-back set and rushed eight times for 20 yards with a touchdown. Gave the Titans a 7-0 lead with a six-yard touchdown run off left end with 7:16 remaining in the first half.
- Against Jacksonville (12/31), started at running back and carried the ball a career-high 28 times for 51 yards. Led the team with 66 receiving yards and a touchdown. Gave the Titans a 6-0 lead with a 66-yard touchdown catch on a screen pass early in the second quarter.
- At Kansas City (1/6), started at running back and led the team with 156 rushing yards on 23 carries with a touchdown in his first career postseason game. Caught two passes for 35 yards out of the backfield. His 191 scrimmage yards set a new single-game postseason record for the franchise, breaking a 57-year-old record. Cut the Chiefs' lead to 21-16 with a 35-yard touchdown jaunt with 14:08 left to play in the game. Sealed the victory with a 22-yard rumble for a first down on third-and-10 with 1:53 remaining in the game.

2016 (15/2): Played in 15 games with two starts at running back as a rookie and ranked second on the team with 490 rushing yards on 110 carries with five touchdowns. Became the third rookie for the franchise in the "Titans era" to score at least five touchdowns in a season. Hauled in 13 receptions for 137 yards. Did not play in one contest after suffering an injury in pregame warmups. Led the team in rushing yards twice (at CHI, vs. HOU). Tied for the team lead in receptions once (vs. JAX). Appeared in his first career NFL game and started at running back against Minnesota (9/11/16). Posted his first career touchdown against Jacksonville (10/27/16).

- Against Minnesota (9/11), made his NFL debut and started in a tworunning back set. Carried the ball five times for three yards and caught two passes for 41 yards. Set up the Titans' opening field goal by hauling in his first career catch and reversing field for a 29-yard gain in the first quarter.
- At Detroit (9/18), played as a reserve at running back and rushed nine times for 40 yards. Caught one pass for nine yards. Extended the Titans' first scoring drive with a five-yard jaunt on third-and-one late in the opening stanza.
- At Miami (10/9), started at running back as the team opened the game in a two-running back set. Rushed seven times for 54 yards with a long rush of 22 yards. Set up the Titans' second touchdown with a 22-yard dash up the middle in the second quarter.
- Against Jacksonville (10/27), played significant snaps as a reserve at running back and rushed 16 times for 60 yards with his first career touchdown. Tied for the team lead with four receptions for 37 yards. Increased the Titans lead to 17-0 with his first career rushing touchdown on a six-yard run off right end in the second quarter. Kept the Titans' final scoring drive alive with a two-yard rumble on third-and-one on the first play of the fourth quarter.
- At San Diego (11/6), did not play after being injured in pregame warmups.
- At Chicago (11/27), played as a reserve at running back and led the team with 60 rushing yards on eight carries with a touchdown. Evened the score at 7-7 with an 11-yard touchdown run off left tackle with four seconds left to play in the first quarter.
- At Kansas City (12/18), played as a reserve at running back and carried the ball nine times for 58 yards with two touchdowns. Carried the ball five times for 41 yards during the Titans' initial touchdown drive that was punctuated by his four-yard touchdown run with 11:58 left to play in the second quarter. Cut the Chiefs' lead to 17-16 with his second touchdown of the afternoon, a one-yard jaunt, with 3:12 left to play in the fourth quarter.
- Against Houston (1/1), played as a reserve at running back and led the team with a career-best 65 rushing yards on 15 carries with a touchdown. Caught one pass for three yards. Kept the Titans' final touchdown drive alive with a 14-yard run on third-and-one in the third quarter. Gave the Titans a 21-7 advantage with a two-yard touchdown jaunt with 4:44 left to play in the third stanza.

COLLEGE:

• In three seasons at Alabama (2013-15), Henry played in 39 games and totaled 602 carries for a school-record 3,591 yards and 42 rushing touchdowns and added 285 yards on 17 career receptions with three receiving scores. Henry won numerous awards including the Heisman

Trophy, the Doak Walker Award, Walter Camp Award, and Maxwell Award. During Alabama's victory over Clemson in the 2016 College Football Playoff National Championship, he broke Shaun Alexander's record for most career rushing yards in Alabama history.

- As a junior (2015), claimed the Crimson Tide's second Heisman Trophy and led his team to the College Football Playoff National Championship. Also won the Doak Walker and Maxwell Award and was selected as the Walter Camp Player of the Year. Named a unanimous first team All-American and first team All-SEC by the league's coaches and the Associated Press. Selected as the SEC Offensive Player of the Year by both outlets. Rushed for a school- and Southeastern Conference record 2,219 yards, which led the nation and was the fifth most in a single-season by an FBS player in college football history. Averaged 147.9 yards per game, which was second in the country. His 28 rushing touchdowns were a national best and an SEC record, snapping Tim Tebow and Tre Mason's old mark of 23. Led the SEC in rushing in conference games with a 179.2 yards per game average, including 13 touchdowns. Had multiple rushing touchdowns in nine games and set the Alabama single-season record with 10 100-yard rushing games and four 200-yard games, which broke Bobby Humphrey's school record (3) set in 1986. Only the third running back in SEC history (Herschel Walker and Bo Jackson) to have four 200yard games in a single season. Set the school record with 11 consecutive games with a rushing touchdown and finished his career 20 straight, which was the most in the SEC history. Caught 11 passes for 91 yards. Accounted for a team-high 109 first down rushes on a school-record 395 carries. Was a five-time SEC Offensive Player of the Week (Wisconsin, Georgia, Texas A&M, Mississippi State and Auburn).
- At Auburn (11/28/15), produced a Heisman-worthy performance as he rushed his way past the Tigers on the Plains to the tune of a careerhigh 271 yards on the ground on a school-record 46 carries. Scored a touchdown on his 46th and final carry on a 25-yard jaunt that capped 14 straight rushes to end the game. Earned Walter Camp National Player of the Week honors and SEC Player of the Week accolades.
- Against Clemson (1/11/16), rushed for 158 yards and three touchdowns as the Crimson Tide claimed a 45-40 victory to win the national championship. Carried 36 times, including a 50-yard touchdown scamper in the first quarter and then sealed the win with a one-yard plunge with 1:07 remaining in the game.
- As a sophomore (2014), finished the year with 990 rushing yards on 172 carries with 11 rushing touchdowns. Had five receptions for 133 yards and two receiving touchdowns. Played in all 14 games with two starts and had 21 explosive rushes of 12 yards or more while converting 47 first downs, including four on third down. Three of his five receptions were explosive, taking screen passes 29, 41 and 52 yards.
- As a freshman (2013), as a true freshman saw action in 12 games and totaled 382 rushing yards on 35 carries for a 10.9 yards per carry average. Rushed 10 times (28.6 percent) for 12 yards or more while converting 17 first downs. Took his one pass reception to the end zone for a 61-yard catch and run in the Sugar Bowl. Contributed three tackles on special teams. Registered two 100-yard game (111 vs. Arkansas and 100 vs. Oklahoma).
- Graduated from Alabama in May 2018 with a degree in communications.

- Attended Yulee (Fla.) High School, where he was five-star prospect that was listed as the nation's No. 1 athlete and No. 4 running back prospect.
- Was a member of the 2012 All-USA Football Team, chosen by USA Today and also was named the 2012 Maxwell Football Club National High School Player of the Year.
- Broke Ken Hall's 51-year-old national high school rushing record with 12,124 yards after rushing for 4,261 yards as a senior in 2012. Was a Parade Magazine All-American and the publication's National Player of the Year.
- Played for the East squad in the U.S. Army All-American Bowl, rushing for 53 yards with a touchdown and a two-point conversion.
- Named MaxPreps National Player of the Year and first-team All-American after finishing his high school career with 153 rushing touchdowns, which ranks fifth all time, including 55 scores in 2012.
- Set the Florida high school record with a 510-yard performance against Jacksonville Jackson and averaged 9.2 yards per carry and 327.8 yards per game as a senior.
- Named 2012 first-team All-State selection by the Associated Press and was the Player of the Year on the All-First Coast team.

- Named the 2012 Columbus (Ohio) Touchdown Club National High School Player of the Year as a senior.
- As a junior (2011), rushed for 2,610 yards and 34 scores to earn first-team All-Coast honors from the Florida Times-Union.
- As a sophomore (2010) was named first-team All-Coast running back after rushing for 2,788 yards and 38 touchdowns while averaging 8.9 yards per attempt.
- As a freshman (2009), rushed for 2,465 yards and 26 scores.
- Also played basketball and ran track (100, 400, 4x100, 4x400) in high school.
- As a standout track & field athlete, he competed as a sprinter and posted a personal-best time of 11.11 seconds in the 100-meter dash at the 2011 FHSAA 2A District 3 Championships, where he placed seventh.
- List of favorites: (movie) "Remember the Titans"; (musician) Kevin Gates; (place to get away) anywhere with his family; (food) wings; (athletes as a child) LaDainian Tomlinson and Eddie George; (sports teams as a child) New York Yankees, Los Angeles Lakers.
- Follow Henry on Twitter at @kinghenry_2.
- Follow Henry on Instagram at @last_king_2.
- Born Derrick Lamar Henry, Jr. on Jan. 4, 1994 in Yulee, Fla.

								D	E	R	ICK	(H	ΕN	IRY	'S GA	M	IE-I	BY-	GA	ME									
2016 Ter	ness	ee Tita	ans			RUS	HING				R	ECEIVI	NG		Nov 26	@	Hou	L	р	8	30	3.8	8	0	2	19	9.5	11	0
Date		Орр	W/L	P/S	Att	Yds	Avg	Lg	TD	No	Yds	Avg	Lg	TD	Dec 2		NYJ	W	p	10	40	4.0	12	1	2	5	2.5	4	0
Sept 11		Min	L	S	5	3	0.6	5	0	2	41	20.5	29	0	Dec 6		Jax	W	p	17	238	14.0	99t	4	0	0	-	0	0
Sept 18	@	Det	W	р	9	40	4.4	9	0	1	9	9.0	9	0	Dec 16	@	NYG	W	S	33	170	5.2	22	2	1	0	0.0	0	0
Sept 25		Oak	L	p	10	45	4.5	13	0	0	0	-	0	0	Dec 22		Was	W	S	21	84	4.0	18	1	1	8	8.0	8	0
Oct 2	@	Hou	L	p	3	9	3.0	6	0	0	0	-	0	0	Dec 30		Ind	L	S	16	93	5.8	33	0	1	13	13.0	13	0
Oct 9	@	Mia	W	S	7	54	7.7	22	0	0	0	-	0	0	Totals			9-7	16/12	215	1,059	4.9	99t	12	15	99	6.6	21	0
Oct 16		Cle	W	р	2	7	3.5	4	0	2	20	10.0	12	0															
Oct 23		Ind	L	p	1	3	3.0	3	0	0	0	-	0	0	2019 Te	nnes	ssee Tit	tans			RUS	SHING				R	ECEIVI	NG	
Oct 27		Jax	W	p	16	60	3.8	15	1	4	37	9.3	15	0	Date		Орр	W/L	P/S	Att	Yds	Avg	Lg	TD	No	Yds	Avg	Lg	TD
Nov 6		SD	LD	NP											Sept 8	@	Cle	W	S	19	84	4.4	18	1	1	75	75.0	75t	1
Nov 13		GB	W	р	9	31	3.4	19	0	0	0	-	0	0	Sept 15		Ind	L	S	15	82	5.5	18	1	2	12	6.0	9	0
Nov 20	@	Ind	L	р	0	0	-	0	0	0	0	-	0	0	Sept 19	@	Jax	L	S	17	44	2.6	11	1	1	2	2.0	2	0
Nov 27	@	Chi	W	р	8	60	7.5	17	1	0	0	-	0	0	Sept 29	@	Atl	W	S	27	100	3.7	16	0	1	8	8.0	8	0
Dec 11		Den	W	р	12	42	3.5	6	0	1	5	5.0	5	0	Oct 6		Buf	L	S	20	78	3.9	24	1	0	0	-	0	0
Dec 18		KC	W	р	9	58	6.4	15	2	0	0		0	0	Oct 13	@	Den	L	S	15	28	1.9	6	0	1	5	5.0	5	0
Dec 24		Jax	L	р	4	13	3.3	10	0	2	22	11.0	11	0	Oct 20		LAC	W	S	22	90	4.1	12	1	1	18	18.0	18	0
Jan 1		Hou	W	p	15	65	4.3	14	1	1	3	3.0	3	0	Oct 27	_	TB	W	S	16	75	4.7	34	0	1	8	8.0	8	0
Totals			9-7	15/2	110	490	4.5	22	5	13	137	10.5	29	0	Nov 3	@	Car	L	S	13	63	4.8	12	1	3	36	12.0	23t	1
00/											_	-a	N.C		Nov 10		KC	W	S	23	188	8.2	68t	2	2	3	1.5	6	0
2017 Ter				D/0			HING			١.,		ECEIVI			Nov 24	_	Jax	W	S	19	159	8.4	74t	2	1	16	16.0	16	0
Date		Орр	W/L	P/S	Att	Yds	Avg	Lg	TD	No	Yds	Avg	Lg	TD	Dec 1	@	Ind	W	S	26	149	5.7	34	1	3	17	5.7	9	0
Sept 10		Oak	L	р	6	25	4.2	8	0	0	0	-	0	0	Dec 8	@	Oak	W	S	18	103	5.7	24	2	1	6	6.0	6	0
Sept 17		Jax	W	p	14	92	6.6	17t	1	0	0	-	0	0	Dec 15		Hou	L	S	21	86	4.1	23	0	0	0	-	0	0
Sept 24		Sea	W	р	13	54	4.2	25	0	1	10	10.0	10	0	Dec 22	_	NO	L	IA	00	044							•	
Oct 1	-	Hou	L	р	6	7	1.2	3	0	0	0	-	0	0	Dec 29	@	Hou	W	S	32	211	6.6	53t	3	0	0		0	0
Oct 8	-	Mia	L	р	4	9	2.3	11	0	0	0	-	0	0	Totals			9-7	15/15	303	1,540	5.1	74t	16	18	206	11.4	75t	2
Oct 16		Ind	W	р	19	131	6.9	72t	1	1	14	14.0	14	0	Playoffs		NIE	14/	0	0.4	400	- A	00			00	00.0	00	٥
Oct 22		Cle	W	р	13	13	1.0	9	0	2	11	5.5	8	0	Jan 4	_	NE	W	S S	34	182	5.4	29	1	1 2	22 7	22.0	22	0
Nov 5		Bal	W	р	8	26	3.3	10	1	2	10	5.0	6	0	Jan 11	@	Bal	W		30	195	6.5	66	0			3.5	8	0
Nov 12		Cin Pit	W	р	11 7	52 32	4.7 4.6	23	0	0	0	-	0	0	Jan 19	@	KC	2-1	S 3/3	19 83	69	3.6 5.4	13 66	1 2	5	-8 21	-4.0	-2 22	<u>0</u> 0
Nov 16 Nov 26		rıı Ind	W	р	13	32 79	6.1	16 16	0	1	-	10.0	0 10	0	Totals			2-1	3/3	03	446	3.4	00	2	3	21	4.2	22	U
Dec 3		iiiu Hou	W	p	11	109	9.9	75t	1	0	10 0	10.0	0	0	2020 Te	nnac	scoo Tie	lane			DIIG	SHING				D	ECEIVI	NG	
Dec 3		Ari	I	p S	8	20	2.5	9	1	0	0		0	0	Date	IIIIes	Opp	W/L	P/S	Att	Yds	Avg	Lg	TD	No	Yds	Avg	Lg	TD
Dec 10		SF	Ī	р	7	19	2.7	10	0	2	9	4.5	8	0	Sept 14	@	Den	W	S	31	116	3.7	13	0	3	15	5.0	6	0
Dec 17		LAR	ī	p D	8	25	3.1	10	0	1	6	6.0	6	0	Sept 14	w.	Jax	W	S	25	84	3.4	14	0	0	0	3.0	0	0
Dec 24		Jax	W	S	28	51	1.8	13	0	1	66	66.0	66t	1	Sept 27	@	Min	W	S	26	119	4.6	16	2	2	11	5.5	6	0
Totals		vun	9-7	16/2	176	744	4.2	75t	5	11	136	12.4	66t	1	Oct 13	۳	Buf	W	S	19	57	3.0	12	2	1	6	6.0	6	0
Playoffs			0 1	10/2			7.4		١ .		100	14.7	001	•	Oct 13		Hou	W	S	22	212	9.6	94t	2	2	52	26.0	53	0
Jan 6	@	KC	W	S	23	156	6.8	35t	1	2	35	17.5	29	0	Oct 16		Pit	ı	S	20	75	3.8	17	1	2	-3	-1.5	-1	0
Jan 13		NE	L	S	12	28	2.3	4	0	3	21	7.0	14	0	Nov 1	@	Cin	Ĺ	S	18	112	6.2	21	1	0	0	-	0	0
Totals		-	1-1	2/2	35	184	5.3	35t	1	5	56	11.2	29	0	Nov 8	_	Chi	W	S	21	68	3.2	26	0	0	0	-	0	0
				~ -						•				-	Nov 12		Ind	Ľ	S	19	103	5.4	20	0	1	6	6.0	6	0
2018 Ter	ness	ee Tita	ans			RUS	HING				R	ECEIVI	NG		Nov 22	@		W	S	28	133	4.8	29t	1	1	-1	-1.0	-1	0
Date		Орр	W/L	P/S	Att		Avg	Lg	TD	No	Yds	Avg		TD	Nov 29			W	S	27	178	6.6	31	3	2	7	3.5	4	0
Sept 9	@		L	S	10	26	2.6	5	0	1	5	5.0	- 5	0	Dec 6	-	Cle	L	S	15	60	4.0	10	0	1	9	9.0	9	0
Sept 16		Hou	W	S	18	56	3.1	9	0	0	0	-	0	0	Dec 13	@	Jax	W	S	26	215	8.3	47	2	2	7	3.5	6	0
Sept 23		Jax	W	S	18	57	3.2	14	0	0	0	-	0	0	Dec 20		Det	W	S	24	147	6.1	33	1	2	5	2.5	6	0
Sept 30		Phi	W	S	8	24	3.0	14	0	2	7	3.5	13	0	Dec 27	@	GB	L	S	23	98	4.3	10	0	0	0	-	0	0
Oct 7	@		L	S	11	56	5.1	14	0	0	0	-	0	0	Jan 3		Hou	W	S	34	250	7.4	52t	2	0	0	-	0	0
Oct 14		Bal	L	S	7	21	3.0	6	0	1	5	5.0	5	0	Totals			11-5			2,027	5.4	94t	17	19	114	6.0	53	0
Oct 21	@	LAC	L	S	12	33	2.8	7	1	2	32	16.0	21	0	Playoffs														
Nov 5	@	Dal	W	S	6	27	4.5	13	1	2	5	2.5	3	0	<u>Jan 10</u>		Bal	L	S	18	40	2.2	8	0	3	11	3.7	7	0
Nov 11		NE	W	S	11	58	5.3	14	2	0	0	-	0	0	Totals			0-1	1/1	18	40	2.2	8	0	3	11	3.7	7	0
Nov 18	@	Ind	L	p	9	46	5.1	16	0	0	0	-	0	0															
															•														

				DER	RICK I	IENR'	Y'S NI	FL STA	TISTIC	S				
REGU	LAR SEASON				RUSI	HING				RECE	IVING			
Year	Team	GP	GS	Att	Yds	Avg	Lg	TD	No	Yds	Avg	Lg	TD	
2016	Tennessee	15	2	110	490	4.5	22	5	13	137	10.5	29	0	
2017	Tennessee	16	2	176	744	4.2	75t	5	11	136	12.4	66t	1	
2018	Tennessee	16	12	215	1,059	4.9	99t	12	15	99	6.6	21	0	
2019	Tennessee	15	15	303	1,540	5.1	74t	16	18	206	11.4	75t	2	
2020	Tennessee	16	16	378	2,027	5.4	94t	17	19	114	6.0	53	0	
NFL T	otals	78	47	1,182	5,860	5.0	99t	55	76	692	9.1	75t	3	
PLAY	OFFS				RUSI	HING				RECE	IVING			
Year	Team	GP	GS	Att	Yds	Avq	Lq	TD	No	Yds	Avq	Lq	TD	

PLAY	OFF5				RUSI	IING				RECE	IVING			
Year	Team	GP	GS	Att	Yds	Avg	Lg	TD	No	Yds	Avg	Lg	TD	
2017	Tennessee	2	2	35	184	5.3	35t	1	5	56	11.2	29	0	
2019	Tennessee	3	3	83	446	5.4	66	2	5	21	4.2	22	0	
2020	Tennessee	1	1	18	40	2.2	8	0	3	11	3.7	7	0	
NFL T	otals	6	6	136	670	4.9	66	3	13	88	6.8	29	0	

Single-Game Highs

Rushes - 34 at Houston (1/3/21)

Rushing Yards - 250 at Houston (1/3/21)

Long Rush - 99t vs. Jacksonville (12/6/18)

Touchdowns - 4 vs. Jacksonville (12/6/18)

Receptions - 4 vs. Jacksonville (10/27/16)

Receiving Yards - 75 at Cleveland (9/8/19)

Long Reception - 75t at Cleveland (9/8/19)

Touchdowns - 1 (Three times, last at Carolina 11/3/19)

Additional Statistics

Pass Attempts - 2 for 3 for 14 yards (2018)

Tackles - 4 (2018), 1 (2019)

Two-Point Conversions - 1 run (2020)

Fumble Recoveries - 1 (2020)

Playoff Single-Game Highs

Rushes - 34 at New England (1/4/20)

Rushing Yards - 195 at Baltimore (1/11/20)

Long Rush - 66 at Baltimore (1/11/20)

Touchdowns - 1 (Three times, last at Kansas City 1/19/20)

Receptions - 3 (Twice, last vs. Baltimore 1/10/21)


Receiving Yards - 35 at Kansas City (1/6/18)

Long Reception - 29 at Kansas City (1/6/18)

Additional Playoff Statistics

Pass Attempts - 1 for 1 for 3-yard touchdown at Baltimore (1/11/20)

Fumble Recoveries - 1 (2019)



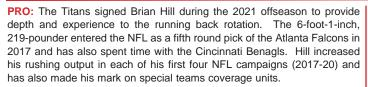
25 BRIAN

RUNNING BACK • 6'1" • 219 LBS • COLLEGE: WYOMING

ACQUIRED: FREE AGENT - 2021 • NFL EXPERIENCE (NFL/TITANS): 5/1

HOMETOWN: BELLEVILLE, ILL.

GAMES PLAYED/GAMES STARTED: 45/3 (PLAYOFFS: 1/0)



CAREER HIGHLIGHTS:

 In 2020, Hill saw action in all 16 games for the Falcons and registered single-season career-highs with 100 rushes, 465 rushing yards, 25 receptions and 199 receiving yards.

TITANS TIDBITS:

- When Hill played little league football, his mother, Tamara, used to pay him \$5 per touchdown as a motivational ploy. That quickly got expensive and he said she stopped doing that after seventh grade when he scored 40 touchdowns.
- Hill grew up playing football in Belleville, Ill., with former Titans cornerback Adoree' Jackson. The two players had quite the friendly rivalry on the gridiron before Jackson moved to California during high school.

CAREER TRANSACTIONS:

- The Belleville, Ill., native was originally selected by the Atlanta Falcons in the fifth round (156th overall) of the 2017 NFL Draft.
- Waived by the Falcons on Oct. 14, 2017 and signed to the team's practice squad three days later.
- Signed by the Cincinnati Bengals off the Falcons' practice squad on Nov. 14, 2017.
- Waived by the Bengals on Sept. 1, 2018.
- Signed by the Falcons to their practice squad on Sept. 3, 2018.
- Signed by the Falcons to the active roster from their practice squad on Sept. 11, 2018.
- Signed by the Titans as an unrestricted free agent on May 6, 2021.

SEASON RECAPS:

2020 (16/1 - Atlanta): Appeared in all 16 games for the first time in his career with one start at running back. Set single-season career-highs with 100 carries, 465 rushing yards, 25 receptions, 199 receiving yards and 664 scrimmage yards.

- Against Chicago (9/27), carried the ball nine times for 58 yards with a 35-yard touchdown run.
- Against Las Vegas (11/29) rushed 13 times for 55 yards in a 43-6 victory.
- Against Tampa Bay (1/3), registered a career-high 136 yards from scrimmage, including a season-high 94 yards on the ground, a career-long 62-yard run and a career-high 42 receiving yards.

2019 (12/2 - Atlanta): Played in 12 games with two starts at running back and recorded 323 rushing yards on 78 carries with two rushing touchdowns. Also posted 10 receptions for 69 yards and one receiving score. Was inactive for four games, including the first three regular season contests.

- Against Seattle (10/27), rushed three times for 29 yards, including a 23-yard rushing touchdown, the first of his career.
- Against New Orleans (11/28), recorded 20 carries for 61 yards and caught a 10-yard touchdown, his first career receiving touchdown.
- Against Carolina (12/8), rushed for 62 yards on nine carries, including a three-yard touchdown.
- Against Jacksonville (12/22), carried the ball seven times for 66 yards.
 Recovered a fumble on a kickoff return.

2018 (10/0 - Atlanta): Saw action as a reserve in 10 games with the Falcons. Recorded 20 carries for 157 yards, while also adding one catch for nine yards. Spent the first week of the season on Falcons' practice squad. Was inactive for five games.

- At Carolina (12/23), recorded his first career 100-yard rushing game with eight carries for 115 rushing yards.
- At Tampa Bay (12/30), rushed eight times for 30 yards.

2017 (1/0 - Atlanta; 6/0 - Cincinnati): Made Atlanta's 53-man roster out of training camp and was inactive for for the first three regular season games before playing in one contest for the Falcons. Waived by Atlanta on Oct. 14 and signed to the Falcons' practice squad. Signed by the Cincinnati Bengals to their active roster from the Falcons' practice squad on Nov. 14. Saw action in six games with the Bengals and totaled 11 rushes for 37 yards and two receptions for 36 yards. Also recorded three special teams tackles. Was inactive for one contest with Cincinnati.

- Against Detroit (12/24), posted a 34-yard catch-and-run in the third quarter that led to a Cincinnati touchdown.
- At Baltimore (12/31), posted two special teams tackles on coverage units.

COLLEGE:

- Played three seasons (2014-16) at Wyoming, forgoing his senior season to enter the NFL Draft. Saw action in 38 games with 28 starts, and finished his career as Wyoming's all-time leading rusher with 4,287 yards (no other Cowboy had topped 3,000 yards). Also set the Cowboys' career record with 35 rushing touchdowns and totaled at least 1,000 scrimmage yards three consecutive seasons.
- As a junior (2016), was named a finalist for the Doak Walker Award after becoming Wyoming's first 1,000-yard rusher since 2008. Started 14 games and rushed for a school record 1,860 yards, breaking his own school record set in 2015 (1,631). Also set school single-season records for rushing attempts (349), rushing touchdowns (22) and total touchdowns (22).
- As a sophomore (2015), led the Mountain West Conference in average yards rushing per game (135.9) and ranked second in total rushing yards (1,631). Ranked eighth in the nation in average yards rushing and ninth in total rushing yards. His 1,631 rushing yards and 135.9 yards per game set new Wyoming single-season rushing records. Rushed for 200 or more yards four times during the season.
- As a true freshman (2014), appeared in all 12 games for the Cowboys, including four starts. Finished the season with 796 rushing yards on 145 carries with seven touchdowns and caught 13 passes out of the backfield for 204 yards. Ranked 12th in the Mountain West and 87th in the NCAA in rushing yards per game (66.3) and was seventh in the Mountain West and 44th in the nation in rushing yards per carry (5.49).
- Majored in communications at Wyoming.

- Attended Belleville West (III.) High School playing on both sides of the football and totaled 1,395 rushing yards, 2,050 all-purpose yards and scored a combined 28 touchdowns rushing and receiving (22 rushing and six receiving). On defense was credited with 118 career tackles.
- As a senior, earned first team All-Soutwestern Conference as a running back and second team All-SWC as a safety. Rushed for 778 yards on 88 carries for 15 touchdowns and caught 10 passes for 332 yards and six receiving touchdowns. Also completed five of eight passes for 95 yards and posted 135 yards in kickoff returns and 73 yards on punt returns. As a safety, notched 59 tackles, three interceptions which he returned for 115

yards, two fumble recoveries, one forced fumble and one sack for five yards.

- As a junior, rushed for 614 yards on 84 carries and scored seven rushing touchdowns. Notched 57 tackles and recorded three sacks on defense.
- · Has four siblings.
- Follow Hill on Twitter and Instagram at @Heezy2Liv5.
- Born Brian Hill on Nov. 9, 1995 in East St. Louis, III.

				BF	RIAN H	IILL'S	NFL S	STATIS	TICS					
REGU	LAR SEASON				RUSI	HING				RECE	IVING			
Year	Team	GP	GS	Att	Yds	Avg	Lg	TD	No	Yds	Avg	Lg	TD	
2017	ATL/CIN	7	0	11	37	3.4	11	0	2	36	18.0	34	0	
2018	Atlanta	10	0	20	157	7.9	60	0	1	9	9.0	9	0	
2019	Atlanta	12	2	78	323	4.1	27	2	10	69	6.9	12	1	
2020	Atlanta	16	1	100	465	4.7	62	1	25	199	8.0	26	0	
NFL T	otals	45	3	209	982	4.7	62	3	38	313	8.2	34	1	

		Р	UNT R	ETURNS				KIC	CKOFF RE	ETURNS			
Year	Team	No	FC	Yds	Avg	Lg	TD	No	Yds	Avg	Lg	TD	
2019	Atlanta	0	0	0	-	0	0	1	16	16.0	16	0	
NFL T	otals	0	0	0	-	0	0	1	16	16.0	16	0	

Single-Game Highs

Rushing Attempts - 20 at New Orleans (11/10/19)

Rushing Yards - 115 at Carolina (12/23/18)

Long Rush - 62 at Tampa Bay (1/3/21)

Rushing Touchdowns - 1 (Three times, last vs. Chicago 9/27/20)

Receptions - 3 (Five times, last at Tampa Bay 1/3/21)

Receiving Yards - 42 at Tampa Bay (1/3/21)

Long Reception - 34 vs. Detroit (12/24/17)

Receiving Touchdowns - 1 at New Orleans (11/10/19)

Kickoff Returns - 1 at Cleveland (11/11/18)

Kickoff Return Yards - 16 at Cleveland (11/11/18)

Kickoff Return Long - 16 at Cleveland (11/11/18)

Additional Statistics

Special Teams Tackles - 3 (2017), 1 (2019), 4 (2020)

Special Teams Fumble Recovery - 1 (2019)

Fumble Recovery - 1 (2020)

Miscellaneous Tackles - 1 (2019)



6 HOLLISTER

WIDE RECEIVER • 6'4" • 216 LBS • COLLEGE: ARKANSAS

ACQUIRED: FREE AGENT - 2019 • NFL EXPERIENCE (NFL/TITANS): 3/2

HOMETOWN: BEND, ORE.

GAMES PLAYED/GAMES STARTED: 7/0 (PLAYOFFS: 0/0)



PRO: The Titans signed Cody Hollister as a free agent following a tryout during 2019 rookie minicamp. He spent the entire 2019 and 2020 campaigns with the team on either the 53-man roster, the practice squad or practice squad/reserve list, appearing in a total of seven contests. The 6-foot-4-inch, 216-pounder is known as a good route-runner and has a large catch radius. A product of the University of Arkansas, Hollister spent his first two NFL seasons a member of the New England Patriots—the first campaign on the practice squad and the second on injured reserve.

CAREER HIGHLIGHTS:

• In 2019, he saw action for the first time in his career, posting two catches for 13 yards in five games with the Titans.

TITANS TIDBITS:

- Hollister's twin brother, Jacob, was a tight end at Wyoming and was also signed by the New England Patriots along with Cody as rookie free agents in 2017. The two brothers were teammates with the Patriots for the 2017 and 2018 campaigns. Jacob now plays for the Buffalo Bills.
- Hollister is a talented singer/songwriter and has used social media to post several song performances. In 2020, he wrote a song called "Frontlines" to honor front line workers during the COVID-19 pandemic
- He is very comfortable in the kitchen and used the 2020 quarantine due to the coronavirus as a time to hone his culinary skills.

CAREER TRANSACTIONS:

- The Bend, Ore., native was signed by the New England Patriots as an undrafted free agent on May 5, 2017.
- Waived by the Patriots on Sept. 2, 2017 and signed to the team's practice squad a day later.
- Waived by the Patriots on July 24, 2018 with a non-football injury and moved to injured reserve non-football injury on Sept. 1, 2018.
- Signed by the Titans as a free agent on May 13, 2019.
- Waived by the Titans on Aug. 31, 2019 and signed to the team's practice squad a day later.
- Signed by the Titans to their active roster from the practice squad on Nov. 9, 2019.
- Waived by the Titans on Sept. 15, 2020 and signed to the team's practice squad two days later.
- Activated from the practice squad to the active roster COVID-19 replacement on Oct. 13, 2020.
- Re-signed by the Titans on Jan. 11, 2021.

SEASON RECAPS:

2020 (2/0, 0/0 - Tennessee): Appeared in two games and caught one pass for 12 yards. Spent 14 weeks on the team's practice squad, including two games on the practice squad reserve/COVID-19 list. Was elevated to the active roster from the practice squad on gameday once. Was on the practice squad for the postseason contest.

- At Denver (9/14), played as a reserve on special teams.
- Against Buffalo (10/13), saw action as a reserve at wide receiver and snared one reception for 12 yards. Converted a third-and-four with a 12-yard catch during the Titans' initial fourth quarter touchdown drive.

2019 (5/0, 0/0 - Tennessee): Saw action as a reserve in five games and caught two passes for 13 yards. Registered two special teams tackles. Was inactive for two games. Spent nine weeks on the Titans' practice squad. Was inactive for all three postseason contests. Tied for the team lead in special teams tackles once (at OAK). Appeared in his first career NFL

contest against Kansas City (11/10/19).

- Against Kansas City (11/10), made his NFL debut as a reserve on special teams.
- At Indianapolis (12/1), saw action as a reserve at wide receiver and caught two passes for 13 yards.
- At Oakland (12/8), played as a reserve at wide receiver and on special teams. Tied for the team lead with a special teams tackle on coverage units
- Against New Orleans (12/22), played as a reserve on special teams and registered a tackle on coverage units.

2018 (0/0, 0/0 - New England): Spent the entire season on injured reserve with a non-football injury.

2017 (0/0, 0/0 - New England): Was released prior to the start of the regular season and spent the entire 2017 season on the Patriots' practice squad.

COLLEGE:

- Played in 29 games with 12 starts at Arkansas and caught 27 passes for 342 yards and a touchdown. Also rushed twice for 48 yards and one score. Caught at least one pass in 13 games and 16 of his catches converted first downs.
- As a senior (2016), appeared in 11 games and collected 10 receptions for 140 yards, while rushing twice for 48 yards and a touchdown. Shared the team's Special Teams MVP award with punter Toby Baker after tallying eight tackles on the punt and kickoff teams. Seven of 10 receptions resulted in a first down.
- As a junior (2015), missed a majority of the season due to a broken foot. Played in five games and recorded four receptions for 65 yards.
- As a sophomore (2014), attended Arkansas and appeared in all 13 games with seven starts at wide receiver. Registered 13 receptions for 137 yards and one touchdown.
- As a redshirt freshman (2013), attended Arizona Western Community College and was a first team all-conference selection after leading the team with 69 receptions for 934 yards and five touchdowns.
- As a freshman (2012), redshirted at Nevada.
- Earned a marketing degree in May 2016 from Arkansas and was a twotime Fall SEC Academic Honor Roll honoree (2014-15).

- Attended Mountain View (Ore.) High School helped lead the team to the 5A state championship.
- Was named first team All-State in his senior season and finished the 2011 season with 64 receptions for 1,038 yards and 15 touchdowns. Caught 12 passes for 146 yards in the state championship game, giving the city of Bend its first state title since 1940.
- As a junior, he caught 72 passes for 1,270 yards and 15 touchdowns while helping Mountain View advance to the semifinal round of the state playoffs.
- · Also played basketball and baseball.
- Follow Hollister on Twitter at @C hollister81.
- Follow Hollister on Instagram at @codyhollister.
- Born Cody Hollister on Nov. 18, 1993 in Bend, Ore.


Veterans and Draft Picks Tennessee Titans 2021 Media Guide

g TD - 0
_
- 0
2 0
2 0

				CODY	Y HOL	LISTE	R'S N	FL STA	TISTIC	es				
REGU	LAR SEASON				RECI	EIVING				RUSH	IING			
Year	Team	GP	GS	No	Yds	Avg	Lg	TD	Att	Yds	Avg	Lg	TD	
2017	New England	0	0			Pra	actice So	quad				_		
2018	New England	0	0	0	0	0.0	-	0	0	0	0.0	-	0	
2019	Tennessee	5	0	2	13	6.5	11	0	0	0	0.0	-	0	
2020	Tennessee	2	0	1	12	12.0	12	0	0	0	0.0	-	0	
NFL T	otals	7	0	3	25	8.3	12	0	0	0	0.0	-	0	
PLAY	OFFS				RECI	EIVING				RUSH	IING			
Year	Team	GP	GS	No	Yds	Avg	Lg	TD	Att	Yds	Avg	Lg	TD	
2019	Tennessee	0	0	0	0	0.0	-	0	0	0	-	0	0	
NFL T	otals	0	0	0	0	0.0	-	0	0	0	-	0	0	

Single-Game Highs
Receptions - 2 at Indianapolis (12/1/19)
Receiving Yards - 13 at Indianapolis (12/1/19)
Long Reception - 12 vs. Buffalo (10/13/20)

Additional Statistics Special Teams Tackles - 2 (2019)



37 AMANI HOOKER

DEFENSIVE BACK • 5'11" • 210 LBS • COLLEGE: IOWA

ACQUIRED: 4TH ROUND - 2019 • NFL EXPERIENCE (NFL/TITANS): 3/3

HOMETOWN: MINNEAPOLIS, MINN.

GAMES PLAYED/GAMES STARTED: 32/3 (PLAYOFFS: 4/0)



PRO: The Titans traded up to select Amani Hooker with the 116th overall pick in the fourth round of the 2019 NFL Draft. The 5-foot-11-inch, 210-pound defender was coveted for his versatility, having played safety, and a hybrid linebacker/cornerback position at Iowa. Hooker made a huge impact for the Titans secondary in his second pro campaign in 2020, appearing in all 16 games and tying for the team lead with four interceptions. As a rookie in 2019, he played in all 16 games and collected 13 tackles, while ranking third on the team with eight special teams tackles.

CAREER HIGHLIGHTS:

- In 2020, Hooker tied for the team lead with four interceptions while posting 44 tackles and eight passes defensed.
- In 2019, Hooker played as a reserve safety in all 16 games as a rookie and collected 13 tackles while ranking third on the team with eight special teams tackles.
- As a junior in 2018, Hooker received the Tatum-Woodson award given to the best defensive back in the Big Ten.

TITANS TIDBITS:

- Hooker was named a finalist for Minnesota's Mr. Football in 2015. Yet he
 had just two FBS scholarship offers. When the in-state university showed
 hesitancy after multiple workouts, Hooker knew he belonged at lowa
 saying, "love who loves me."
- In February 2019, Hooker helped crowdfund about \$1,200 for the Park Center high school football program through a Pledge-It campaign raising a dollar amount for every inch of his vertical jump at the NFL Scouting Combine. His 37-inch jump ranked fifth among safeties and equaled money for better equipment at his alma mater.
- Amani's brother, Quinton, played basketball for North Dakota and helped take the team to the NCAA tournament his senior year. Quinton was Minnesota's Mr. Basketball in high school and currently plays basketball professionally in France.

CAREER TRANSACTIONS:

• The Minneapolis, Minn., native was selected by the Titans in the fourth round (116th overall) of the 2019 NFL Draft.

SEASON RECAPS:

2020 (16/3, 1/0): Played in all 16 games with three starts at safety and tied for the team lead with four interceptions. Collected 44 tackles, a stop for loss and eight passes defensed. Ranked fourth on the team with seven special teams tackles. Played as a reserve in the postseason contest. Tied for the team lead in passes defensed twice at 2020 (at BAL, at HOU). Tied for the team lead in special teams tackles once in 2020 (at HOU). Collected his first career interception at Minnesota (9/27/20). Made his first career NFL start at Baltimore (11/22/20).

- Against Jacksonville (9/20), played as a reserve at safety and posted two tackles and a pass defensed. Broke up a deep pass intended for Collin Johnson in the end zone late in the second quarter.
- At Minnesota (9/27), saw action as a reserve at safety and registered a tackle and his first career interception. Sealed the victory by intercepting a deep pass intended for Adam Thielen that was originally deflected by Kevin Byard late in the fourth quarter.
- Against Pittsburgh (10/25), played as a reserve at safety and registered three tackles and two passes defensed, including an interception. Notched a special teams tackle on coverage units. Broke up a pass intended for James Conner in the second quarter. Intercepted a Ben Roethlisberger pass in the end zone that was initially deflected by Jayon Brown late in the

final quarter.

- Against Chicago (11/8), played as a reserve at safety and tallied a career-high seven tackles. Registered two special teams tackles on coverage units. Sealed the victory by recovering an onside kick late in the fourth quarter.
- At Baltimore (11/22), made his first career start at safety and totaled six tackles with an interception and another pass defensed. Defended a deep pass intended for Marquise Brown in the end zone in the second quarter. Intercepted Lamar Jackson's deep pass intended for Devin Duvernay late in the third quarter.
- At Jacksonville (12/13), started at safety and notched seven tackles, including a stop for loss. Rushed for a first down on a four-yard carry on a fake punt. Stuffed James Robinson for a one-yard loss on a rush up the middle early in the first quarter.
- At Houston (1/3), saw action as a reserve at safety and notched two tackles and an interception in the Titans' division-clinching victory. Collected a special teams tackle on coverage units. Intercepted a Deshaun Watson pass intended for Brandin Cooks in the first quarter.

2019 (16/0, 3/0): Played as a reserve safety in all 16 games as a rookie and collected 13 tackles. Ranked third on the team with eight special teams tackles. Saw action as a reserve in all three postseason contests and notched three tackles on defense and a special teams stop on coverage units. Caught one pass for 28 yards on a fake punt. Tied for the team lead in special teams tackles five times in 2019 (at JAX, vs. BUF, vs. TB, at IND, at HOU). Appeared in his first career NFL contest at Cleveland (9/8/19).

- At Cleveland (9/8), made his NFL debut as a reserve at safety and on special teams. Notched a stop on special teams coverage units.
- At Jacksonville (9/19), saw action as a reserve at safety and on special teams. Tied for the team lead with a special teams stop.
- At Atlanta (9/29), played as a reserve at safety and registered four tackles.
- Against Tampa Bay (10/27), saw action as a reserve at safety and tallied a tackle. Notched a special teams tackle on coverage units.
- Against Kansas City (11/10), saw action as a reserve at safety and registered two tackles.
- Against Jacksonville (11/24), played as a reserve at safety and on special teams. Notched two tackles on special teams coverage units.
- At Indianapolis (12/1), saw action as a reserve at safety and posted two tackles. Tied for the team lead with a special teams tackle on coverage units
- At Oakland (12/8), saw significant action as a reserve at safety and amassed three tackles.
- Against Houston (12/15), played as a reserve at safety and on special teams.
- At Houston (12/29), played as a reserve at safety and on special teams.
 Tied for the team lead with a special teams stop on coverage units.
- At New England (1/4), saw action as a reserve safety in his postseason debut and posted two tackles.
- At Kansas City (1/19), saw action as a reserve at safety and on special teams. Posted a special teams tackle on coverage units and hauled in his first career reception on a fake punt. Extended the Titans' final touchdown drive with a 28-yard reception from Brett Kern on a fake punt in the fourth quarter.

COLLEGE

- During a three-year career at Iowa, played in 36 games with 19 starts and totaled 125 tackles, six interceptions, a sack, 3.5 tackles for loss and nine passes defensed. Declared for the NFL Draft following his junior campaign.
- As a junior (2018), named Tatum-Woodson Defensive Back of the Year in

the Big Ten. Selected second team All-America by The Associated Press and USA Today and All-Big Ten by league coaches and media. Selected as Roy Carver Most Valuable Player for the Iowa defense. Started all 13 games and shared the team lead with four interceptions and seven pass break-ups, while ranking second with 65 tackles.

- As a sophomore (2017), saw action in 10 games with six starts and recorded 56 tackles, two interceptions with a touchdown return, and two passes defensed. Named to Associated Press All-Bowl team following his performance in Pinstripe Bowl win over Boston College.
- · As a freshman (2016), saw action in all 13 games, primarily on special teams, recording three solo tackles and one assist.
- · Majored in sports and recreation management with a minor in entrepreneurship at Iowa.

- · Attended Parker Center (Brooklyn Park, Minn.), High School where he played primarily safety and wide receiver, but also lined up as cornerback, running back, quarterback and linebacker.
- · As a senior, was selected Conference MVP, named first team All-State and was a finalist for "Mr. Football."
- · In his final high school campaign, the team captain set the school record for interceptions in a season (11) and helped team post a 9-3 record, while reaching state playoffs.
- Named second team All-State as a junior and third-team All-State as a sophomore and was selected first team All-Conference for three straight
- · Also played basketball.
- List of favorites: (TV show) "Naruto"; (movies) "Transformers" series; (musician) Drake; (meal) My mom's chicken and rice; (dessert) My mom's brownies or her scotcheroos; (childhood sports team) Miami Heat because of Dwyane Wade and LeBron James; and (hidden talent) Fortnite.
- · Follow Hooker on Twitter at @amaniball.
- Follow Hooker on Instagram at @amanihooker27.
- Born Amani Corvelle Hooker on June 14, 1998 in Minneapolis, Minn.

2019 Ten				T			01	V I	000		1.7	v I.		-			v 1.		2020 Ten									
Date	Opp	W/L		Tot S				- Yds	QBP	TFL		Yds ·	ַטוי	עץ				Spi	Date	Opp	W/L	P/S		Solo A			- Yds	QBF
Sept 8	@ Cle	W	р	0	0	0	0.0	0.0	0	0	0	0	0	0	0	0	0	1	Sept 14	@ Den	W	p	0	0	0	0.0	0.0	(
Sept 15	Ind	L	p	0	0	0	0.0	0.0	0	0	0	0	0	0	0	0	0	0	Sept 20	Jax	W	p	2	2	0	0.0	0.0	(
Sept 19	@ Jax	L	р	0	0	0	0.0	0.0	0	0	0	0	0	0	0	0	0	1	Sept 27	@ Min	W	p	1	1	0	0.0	0.0	(
Sept 29	@ Atl	W	р	4	3	1	0.0	0.0	0	0	0	0	0	0	0	0	0	0	Oct 13	Buf	W	p	2	2	0	0.0	0.0	(
Oct 6	Buf	L	р	0	0	0	0.0	0.0	0	0	0	0	0	0	0	0	0	1	Oct 18	Hou	W	p	1	1	0	0.0	0.0	(
Oct 13	@ Den	L	р	0	0	0	0.0	0.0	0	0	0	0	0	0	0	0	0	0	Oct 25	Pit	L	p	3	2	1	0.0	0.0	(
Oct 20	LAC	W	p	1	1	0	0.0	0.0	0	0	0	0	0	0	0	0	0	0	Nov 1	@ Cin	L	p	1	0	1	0.0	0.0	(
Oct 27	TB	W	р	1	0	1	0.0	0.0	0	0	0	0	0	0	0	0	0	1	Nov 8	Chi	W	p	7	5	2	0.0	0.0	(
Nov 3	@ Car	L	р	0	0	0	0.0	0.0	0	0	0	0	0	0	0	0	0	0	Nov 12	Ind	L	p	1	1	0	0.0	0.0	(
Nov 10	KC	W	p	2	1	1	0.0	0.0	0	0	0	0	0	0	0	0	0	0	Nov 22	@ Bal	W	S	6	3	3	0.0	0.0	(
Nov 24	Jax	W	p	0	0	0	0.0	0.0	0	0	0	0	0	0	0	0	0	2	Nov 29	@ Ind	W	p	0	0	0	0.0	0.0	(
Dec 1	@ Ind	W	p	2	2	0	0.0	0.0	0	0	0	0	0	0	0	0	0	1	Dec 6	Cle	L	p	2	1	1	0.0	0.0	(
Dec 8	@ Oak	W	p	3	1	2	0.0	0.0	0	0	0	0	0	0	0	0	0	0	Dec 13	@ Jax	W	S	7	5	2	0.0	0.0	(
Dec 15	Hou	L	p	0	0	0	0.0	0.0	0	0	0	0	0	0	0	0	0	0	Dec 20	Det	W	S	7	5	2	0.0	0.0	(
Dec 22	NO	L	p	0	0	0	0.0	0.0	0	0	0	0	0	0	0	0	0	0	Dec 27	@ GB	L	p	2	1	1	0.0	0.0	(
Dec 29	@ Hou	W	p	0	0	0	0.0	0.0	0	0	0	0	0	0	0	0	0		Jan 3	@ Hou	W	р	2	1	1	0.0	0.0	(
Totals		9-7	16/0	13	8	5	0.0	0.0	0	0	0	0	0	0	0	0	0	8	Totals		11-5	16/3	44	30	14	0.0	0.0	(
Playoffs	0.115																		Playoffs									
Jan 4	@ NE	W	p	2	0	2	0.0	0.0	0	0	0	0	0	0	0	0	0	0	Jan 10	Bal	L	р	0	0	0	0.0	0.0	(
Jan 11	@ Bal	W	p	1	0	1	0.0	0.0	0	0	0	0	0	0	0	0	0	0	Totals		0-1	1/0	0	0	0	0.0	0.0	(
Jan 19	@ KC	L	р	0	0	0	0.0	0.0	0	0	0	0	0	0	0	0	0											
Totals		2-1	3/0	3	0	3	0.0	0.0	0	0	0	0	0	0	0	0	0	1	I									

2020 Ten	nessee '	Titans																
Date	Орр	W/L	P/S	Tot S	olo A	Asst	Sk	- Yds	QBP	TFL	Int-	Yds -	TD	PD	FF	FR-	Yds	SpT
Sept 14	@ Den	W	р	0	0	0	0.0	0.0	0	0	0	0	0	0	0	0	0	1
Sept 20	Jax	W	р	2	2	0	0.0	0.0	0	0	0	0	0	1	0	0	0	0
Sept 27	@ Min	W	p	1	1	0	0.0	0.0	0	0	1	3	0	1	0	0	0	0
Oct 13	Buf	W	р	2	2	0	0.0	0.0	0	0	0	0	0	0	0	0	0	1
Oct 18	Hou	W	p	1	1	0	0.0	0.0	0	0	0	0	0	0	0	0	0	0
Oct 25	Pit	L	р	3	2	1	0.0	0.0	0	0	1	0	0	2	0	0	0	1
Nov 1	@ Cin	L	р	1	0	1	0.0	0.0	0	0	0	0	0	0	0	0	0	1
Nov 8	Chi	W	p	7	5	2	0.0	0.0	0	0	0	0	0	0	0	0	0	2
Nov 12	Ind	L	р	1	1	0	0.0	0.0	0	0	0	0	0	0	0	0	0	0
Nov 22	@ Bal	W	S	6	3	3	0.0	0.0	0	0	1	6	0	2	0	0	0	0
Nov 29	@ Ind	W	р	0	0	0	0.0	0.0	0	0	0	0	0	1	0	0	0	0
Dec 6	Cle	L	p	2	1	1	0.0	0.0	0	0	0	0	0	0	0	0	0	0
Dec 13	@ Jax	W	S	7	5	2	0.0	0.0	0	1	0	0	0	0	0	0	0	0
Dec 20	Det	W	S	7	5	2	0.0	0.0	0	0	0	0	0	0	0	0	0	0
Dec 27	@ GB	L	р	2	1	1	0.0	0.0	0	0	0	0	0	0	0	0	0	0
Jan 3	@ Hou	W	р	2	1	1	0.0	0.0	0	0	1	2	0	1	0	0	0	1_
Totals		11-5	16/3	44	30	14	0.0	0.0	0	1	4	11	0	8	0	0	0	7
Playoffs																		
Jan 10	Bal	L	р	0	0	0	0.0	0.0	0	0	0	0	0	0	0	0	0	0
Totals		0-1	1/0	0	0	0	0.0	0.0	0	0	0	0	0	0	0	0	0	0

	AMANI HOOKER'S NFL STATISTICS																		
REGU	LAR SEASON	l		TAC	KLES						INT	ERCE	PTIO	NS		FUN	/IBLE	S	
Year	Team	GP	GS	Tot	Solo	Asst	Sk	Yds	QBP	TFL	No	Yds	Lg	TD	PD	FF	FR	Yds	SpT
2019	Tennessee	16	0	13	8	5	0.0	0.0	0	0	0	0	Ō	0	0	0	0	0	8
2020	Tennessee	16	3	44	30	14	0.0	0.0	0	1	4	11	6	0	8	0	0	0	7
NFL T	otals	32	3	57	38	19	0.0	0.0	0	1	4	11	6	0	8	0	0	0	15
PLAY	OFFS			TAC	CKLES						INT	ERCE	PTIO	NS		FUN	/IBLE	S	
Year	Team	GP	GS	Tot	Solo	Asst	Sk	Yds	QBP	TFL	No	Yds	Lg	TD	PD	FF	FR	Yds	SpT
2019	Tennessee	3	0	3	0	3	0.0	0.0	0	0	0	0	0	0	0	0	0	0	1
2020	Tennessee	1	0	0	0	0	0.0	0.0	0	0	0	0	0	0	0	0	0	0	0
NFL T	otals	4	0	3	0	3	0.0	0.0	0	0	0	0	0	0	0	0	0	0	1

Single-Game Highs

Tackles - 7 (Three times, last vs. Detroit 12/20/20) Interceptions - 1 (Four times, last at Houston 1/3/21) Passes Defensed - 2 (Twice, last at Baltimore 11/22/20) Special Teams Tackles - 2 (Twice, last vs. Chicago 11/8/20)

Additional Statistics


Rushes - 1 for 4 yards at Jacksonville (12/13/20)

Playoff Single-Game Highs

Tackles - 2 at New England (1/4/20) Special Teams Tackles - 1 at Kansas City (1/19/20)

Additional Playoff Statistics

Receptions - 1 for 28 yards at Kansas City (1/19/20)



89 HUDSON

TIGHT END • 6'3" • 255 LBS • COLLEGE: ARIZONA STATE

ACQUIRED: FREE AGENT - 2020 • NFL EXPERIENCE (NFL/TITANS): 1/1

HOMETOWN: SAN JOSE, CALIF.

GAMES PLAYED/GAMES STARTED: 0/0 (PLAYOFFS: 0/0)



PRO: The Titans signed Tommy Hudson as a rookie free agent following the 2020 NFL Draft. The 6-foot-3-inch, 255-pounder appeared in 40 games with 26 starts over four seasons at Arizona State (2016-19). The San Jose, Calif., native played primarily as a blocking tight end and also added 25 receptions for 205 yards.

TITANS TIDBITS:

 Hudson has always wanted to be in the military and has post-football plans of joining the Navy to become a Navy SEAL.

CAREER TRANSACTIONS:

- The San Jose, Calif., native was signed by the Titans as a rookie free agent on May 7, 2020.
- Waived by the Titans on Sept. 5, 2020 and signed to the practice squad a day later.

SEASON RECAPS:

2020 (0/0): Spent the entire season on the Titans practice squad.

COLLEGE:

- In four seasons at Arizona State (2016-19), Hudson totaled 25 receptions for 205 yards and played primarily as a blocking tight end.
- As a senior (2019), appeared in 13 games with 11 starts and caught 10 passes for a career-high 112 yards.
- As a junior (2018), saw action in 13 games with 10 starts and tallied 13 catches for 66 yards.
- As a sophomore (2017), appeared in 13 games with five starts and caught two passes for 27 yards.
- As a redshirt freshman (2016), saw action in one contest.
- · Redshirted in 2015.
- · Majored in business economics at Arizona State.

PERSONAL:

- Attended Archbishop Mitty (Calif.) High School where he was ranked as the No. 18 tight end in the country by ESPN, the No. 24 by Rivals, No. 25 by 247Sports and No. 34 by Scout.
- Son of Christine and Donald Hudson.
- Follow Hudson on Twitter @TommyHudson15 and on Instagram @t Hud87
- Born Thomas Eugene Hudson on Feb. 22, 1997 in San Jose, Calif.

				TOM	MY HU	IDSON	l'S NI	FL STAT	ristic	S				
REGU	LAR SEASON				REC	EIVING				RUSH	IING			
Year	Team	GP	GS	No	Yds	Avg	Lg	TD	Att	Yds	Avg	Lg	TD	
2020	Tennessee	0	0		Pr	actice So	quad							
NFL T	otals	0	0	0	0	-	-	0	0	0	-	-	0	


Single-Game Highs

Receptions -

Receiving Yards -

Long Reception -

Touchdowns -



35 JACKSON

DEFENSIVE BACK • 5'10" • 193 LBS • COLLEGE: MARSHALL

ACQUIRED: 7TH ROUND - 2020 • NFL EXPERIENCE (NFL/TITANS): 2/2

HOMETOWN: TALLAHASSEE, FLA.

GAMES PLAYED/GAMES STARTED: 11/3 (PLAYOFFS: 0/0)

PRO: The Titans selected Chris Jackson with the 243rd overall pick in the seventh round of the 2020 NFL Draft. The 5-foot-10 inch, 193-pounder was coveted for his versatility with experience at both corner and safety, as well as for his speed and ball disruption skills. As a rookie in 2020, he started three games with 11 total appearances. The Tallahassee, Fla., native was a four-year starter at Marshall, where his 45 passes defensed ranked first in program history.

CAREER HIGHLIGHTS:

- As a rookie in 2020, Jackson registered three starts, including the season opener at Denver. He became the franchise's first rookie drafted in the seventh round or later to start a Week 1 game since Sept. 10, 1989, when Oilers ninth-round rookie tight end Bob Mrosko started at Minnesota. Among all seventh-round picks from the beginning of the seven-round draft era in 1994 through 2020, Jackson was only the third rookie defensive back to start a season opener (Marlon McCree and Jimmy Moreland).
- Jackson earned all-conference recognition each year of his collegiate career: named to the Conference USA first team after recording a teamhigh 11 passes defensed as a senior in 2019, earned second team all-conference honors at defensive back as a junior in 2018, garnered allconference team honorable mention recognition as a sophomore in 2017, and he was named to the Conference USA All-Freshman team in 2016.

TITANS TIDBITS:

- A two-time state track champion in high school, Jackson runs a 4.47 second 40-yard dash. 'I still work out like a track athlete when I can,' Jackson said. 'I watch it a lot and keep up with it.'
- Jackson lived with and was primarily raised by his paternal grandmother, Delores Madison, after his mother was killed by a home invader when Jackson was 10 years old.
- He has a love of cars that he attributes to his father and uncle, the latter of which does competitive drag racing. Jackson lists his top three cars as a 1969 Camaro, a 1984 Buick Grand National and a Ferrari F40.
- Jackson is a fishing enthusiast. He has spent more time fishing on the Ochlockonee River outside of Tallahassee than anywhere else.

CAREER TRANSACTIONS:

• The Tallahassee, Fla., native was selected by the Titans in the seventh round (243rd overall) of the 2020 NFL Draft.

SEASON RECAPS:

2020 (11/3): Played in 11 games with three starts at cornerback as a rookie and posted 21 tackles, including a stop for loss, a pass defensed and three special teams stops. Was inactive for three games and spent two contests on the reserve/COVID-19 list. Was inactive for the postseason contest. Made his NFL debut and his first career NFL start at Denver (9/14/20). Led the team in special teams tackles once in 2020 (at CIN).

- At Denver (9/14), started at cornerback in his first career NFL contest and collected a tackle. Became the franchise's first rookie drafted in the seventh round or later to start a Week 1 game since Sept. 10, 1989, when Oilers ninth-round rookie tight end Bob Mrosko started at Minnesota.
- Against Jacksonville (9/20), played as a reserve at cornerback and posted six tackles.
- Against Buffalo (10/13), started at cornerback and tallied four tackles and a pass defensed. Combined with Larrell Murchison to stuff Devin Singletary for a three-yard loss on a rush up the middle in the first quarter. Ended a Bills' drive by deflecting a third-and-nine pass intended for Stefon Diggs in the second stanza.

- Against Pittsburgh (10/25), played as a reserve at cornerback and registered three tackles.
- At Cincinnati (11/1), started at cornerback and posted four tackles, including a stop for loss. Led the team with two special teams tackles on coverage units. Stuffed Giovani Bernard for a three-yard loss on a rush off left tackle in the second stanza.
- At Baltimore (11/22), posted a special teams tackle on coverage units.
- Against Detroit (12/20), played as a reserve at cornerback and produced three tackles.

COLLEGE:

- During a four-year career at Marshall, started 48 games and posted 189 tackles, 6.5 tackles for loss, 2.0 sacks, seven interceptions with one returned for a touchdown, 45 passes defensed and two fumble recoveries with one returned for a score on kickoff coverage for the Thundering Herd. Jackson's 45 passes defensed ranked first in Marshall history and his 48 career starts ranked 14th in program history. He earned all-conference recognition in all four of his collegiate seasons.
- As a senior (2019), started 11 games and recorded 25 tackles, one interception and a team-high 11 passes defensed. Earned first team allconference recognition.
- As a junior (2018), started all 13 games and posted 61 tackles, one interception, 15 passes defensed and one fumble recovery. Earned second team all-conference honors at defensive back.
- As a sophomore (2017), started 12 games and tallied 62 tackles, 2.5 tackles for loss, one half sack, a team-high three interceptions for 108 yards and one touchdown, a team-high 10 passes defensed and recovered one fumble on kickoff coverage that he returned for a score. Named all-conference honorable mention.
- As a freshman (2016), started all 12 games as a true freshman and tallied 41 tackles, four tackles for loss, 1.5 sacks, two interceptions and nine passes defensed. Named to the Conference USA All-Freshman team.
- Graduated from Marshall in December 2019 with a degree in criminal justice.

- Attended FAMU Developmental Research (Tallahassee, Fla.) School where he was rated as a two-star prospect by Rivals.
- Named a Florida 2A All-State wide receiver as a senior in 2015. Also played safety.
- Jackson was a two-time Florida state high school track champion in the 110-meter hurdles and was a runner up in the 300-meter hurdles.
- · Also played basketball.
- List of favorites: (TV show) "Spongebob Squarepants"; (movies) "Shrek," and "Coming to America"; (musician) Kanye West.
- Follow Jackson on Twitter @C3Jack and on Instagram @_3cjack.
- Son of D'Wayne Jackson and Tanesha Overstreet.
- · Has two brothers and two sisters.
- Born Christopher D'Wayne Jackson on April 13, 1998 in Minneapolis, Minn.

							C	Ж	RIS	J	AC	K	S	01	V	S	D	耳	ENS	IVE	G	AN	Ξ	-B	Y-	G٨	M	=									
2020 Te	nnessee '	Titans	8																Dec 6	Cle	L	R/C															
Date	Орр	W/L	P/S	Tot S	iolo A	Asst	Sk	- Yds	QBP	TFL	Int -	Yds -	TD	PD I	FF	FR - `	ds S	βpΤ	Dec 13	@ Jax	W	р	0	0	0	0.0	0.0	0	0	0	0	0	0	0 () (0	0
Sept 14	@ Den	W	S	1	0	1	0.0	0.0	0	0	0	0	0	0	0	0	0	0	Dec 20	Det	W	p	3	2	1	0.0	0.0	0	0	0	0	0	0	0 () (0	0
Sept 20	Jax	W	р	6	3	3	0.0	0.0	0	0	0	0	0	0	0	0	0	0	Dec 27	@ GB	L	p	0	0	0	0.0	0.0	0	0	0	0	0	0	0 () (0	0
Sept 27	@ Min	W	IA																Jan 3	@ Hou	W	ΙÀ															
Oct 13	Buf	W	S	4	3	1	0.0	0.0	0	0	0	0	0	1	0	0	0	0	Totals		11-5	11/3	21	12	9	0.0	0.0	0	1	0	0	0	1	0 () (0	3
Oct 18	Hou	W	IA																Playoffs	;																	
Oct 25	Pit	L	р	3	2	1	0.0	0.0	0	0	0	0	0	0	0	0	0	0	Jan 10	Bal	L	IA															
Nov 1	@ Cin	L	S	4	2	2	0.0	0.0	0	1	0	0	0	0	0	0	0	2	Totals		0-1	0/0	0	0	0	0.0	0.0	0	0	0	0	0	0	0 () (0	0
Nov 8	Chi	W	р	0	0	0	0.0	0.0	0	0	0	0	0	0	0	0	0	0	1																		
Nov 12	Ind	L	р	0	0	0	0.0	0.0	0	0	0	0	0	0	0	0	0	0	1																		
Nov 22	@ Bal	W	р	0	0	0	0.0	0.0	0	0	0	0	0	0	0	0	0	1	1																		
Nov 29	@ Ind	W	R/C																1																		
																			I																		

					CHR	IS JA	ACK	SON	l'S N	IFL S	TAT	ISTI	CS						
REGU	LAR SEASON			TAC	KLES						INT	ERCE	PTIOI	NS		FUN	/BLE	S	
Year	Team	GP	GS	Tot	Solo	Asst	Sk	Yds	QBP	TFL	No	Yds	Lg	TD	PD	FF	FR	Yds	SpT
2020	Tennessee	11	3	21	12	9	0.0	0.0	0	1	0	0	Ō	0	1	0	0	0	3
NFL T	otals	11	3	21	12	9	0.0	0.0	0	1	0	0	0	0	1	0	0	0	3
PLAY	OFFS			TAC	KLES						INT	ERCE	PTIOI	NS		FUN	/IBLE	S	
Year	Team	GP	GS	Tot	Solo	Asst	Sk	Yds	QBP	TFL	No	Yds	Lg	TD	PD	FF	FR	Yds	SpT
2020	Tennessee	0	0	0	0	0	0.0	0.0	0	0	0	0	0	0	0	0	0	0	0
NFL T	otals	0	0	0	0	0	0.0	0.0	0	0	0	0	0	0	0	0	0	0	0
Single	-Game Highs																		
Tackle	s - 6 vs. Jacks	onville	e (9/20)/20)															
Tackle	For Loss - 1 a	t Cind	cinnati	(11/1	/20)														
Passes	s Defensed - 1	vs. B	uffalo	(10/1	3/20)														
Specia	l Teams Tackl	es - 2	at Cir	cinna	ti (11/1	/20)													
•					`	,													



20 JACKRABBIT JENKINS

CORNERBACK • 5'10" • 190 LBS • COLLEGE: NORTH ALABAMA

ACQUIRED: FREE AGENT - 2021

NFL EXPERIENCE (NFL/TITANS): 10/1 • HOMETOWN: PAHOKEE, FLA.

GAMES PLAYED/GAMES STARTED: 128/125 (PLAYOFFS: 4/4)



Pro Bowl: 2016

PRO: The Titans signed veteran cornerback Janoris "Jackrabbit" Jenkins early in the 2021 offseason to add more experience to their secondary. The 5-foot-10-inch, 190-pounder arrived in Tennessee having collected 26 interceptions and 123 passes defensed in nine seasons (2012-20) with the St. Louis Rams, N.Y. Giants and New Orleans Saints. The 2016 Pro Bowler has a knack for finding the end zone, having returned eight career interceptions for touchdowns. Jenkins originally entered the league as a second-round pick of the Rams out of North Alabama.

CAREER HIGHLIGHTS:

- Jenkins has scored 10 career touchdowns eight interception returns, one fumble return, one blocked punt return which ranks first among active defensive players.
- In 2019, Jenkins split time between the Giants and Saints and finished the regular season tied for fourth in the NFL with a career-best five interceptions.
- In 2016, Jenkins was named to his first career Pro Bowl and received Associated Press second-team All-Pro honors after notching three interceptions and a career-high-tying 18 passes defensed.
- In 2012, Jenkins was named to the PFWA All-Rookie team, after leading the Rams with four interceptions and tying the NFL rookie record with three interception returns for touchdowns.

TITANS TIDBITS:

- Jenkins nickname "Jackrabbit" originated in college at the University of Florida, when his coach always noticed him running. He felt the nickname fit him perfectly because he grew up chasing rabbits as a training method in South Florida.
- Jenkins founded the Janoris Jenkins Jackrabbit Foundation, which is based in his home state of Florida.

CAREER TRANSACTIONS:

- The Pahokee, Fla., native was originally selected by the St. Louis Rams in the second round (39th overall) of the 2012 NFL Draft.
- Signed by the N.Y. Giants as a unrestricted free agent on March 10, 2016.
- Released by the Giants on Dec. 13, 2019.
- Claimed off waivers by the New Orleans Saints on Dec. 17, 2019.
- Released by the Saints on March 11, 2021.
- Signed by the Titans as a free agent on March 19, 2021.

SEASON RECAPS:

2020 (13/13, 2/2 - New Orleans): Started 13 games in his first full season with the Saints and collected 54 tackles, three interceptions and 12 passes defensed. Tied for the team lead with three picks and ranked first on the club with 12 passes defensed. Was inactive for three contests. Started both postseason games and registered nine tackles and a pass defensed.

- Against Tampa Bay (9/13), started at cornerback and recorded a 36-yard interception return for a touchdown off Tom Brady with 13:22 to play in the third quarter, the eighth of his career. Jenkins' eight career interceptions returned for a touchdown is tied for eighth all-time. Added nine tackles and one pass defensed.
- Against Atlanta (11/22), recorded his second interception of the season and the 25th of his career, becoming only the seventh player since he was drafted by Rams in 2012 to have 25 picks in that period. Notched five tackles and a career-high five passes defensed.
- At Denver (11/29), recorded his third interception of 2020 and one pass breakup before leaving with an injury.
- At Philadelphia (12/13), started at cornerback in his 125th career game

and finished with two solo tackles.

- Against Chicago (1/10), finished with five solo tackles and one pass defensed in the NFC wild card playoff win.
- Against Tampa Bay (1/17), started at cornerback and produced four tackles

2019 (13/13 - N.Y. Giants; 2/1, 1/1 - New Orleans): Started all 13 games he played for the Giants and posted 54 tackles, four interceptions and 14 passes defensed Claimed off waivers by the Saints on Dec. 17. Appeared in two regular season games with a start for New Orleans and registered seven tackles, an interception and two passes defensed. Finished the regular season tied for fourth in the NFL with a career-best five interceptions.

- At Tennessee (12/22), made his Saints debut on defense and special teams, posting two assisted tackles.
- At Carolina (12/29), started at cornerback and recorded five solo tackles, his first interception as a Saint and two passes defensed.
- Against Minnesota (1/5), started at cornerback and forced a fumble by Adam Thielen on Minnesota's first drive of the game, his first forced fumble of season. Finished the game with eight tackles, a quarterback hit, half a sack and the forced fumble in the wild card round.

2018 (16/16 - N.Y. Giants): Started all 16 games at cornerback and led the Giants with 15 passes defensed. Ranked fourth on the team with 69 tackles, while intercepting two passes and forcing a fumble.

- Against Jacksonville (9/9), opened the 2018 season with seven tackles and a pick.
- At Carolina (10/7), intercepted a pass and returned it 29 yards. Also recorded four tackles.

2017 (9/9 - N.Y. Giants): Started all nine contests in which he appeared and tied a team-high with three interceptions, two of which he returned for touchdowns. Posted 31 tackles, a team-high nine passes defensed and forced a fumble. Was placed on injured reserve on Nov. 29.

- At Denver (10/15), intercepted a pass and returned it 43 yards for a touchdown.
- Against Kansas City (11/19), intercepted an Alex Smith pass and brought it back 17 yards.
- At Washington (11/23), snared an interception and returned it 53 yards for a score.

2016 (15/15, 1/1 - N.Y. Giants): Earned his first career Pro Bowl selection. In his first season with the Giants started all 15 regular season games in which he played, as well as the NFC Wild Card Game. Finished the season with 49 tackles, three interceptions, a sack, 18 passes defensed and a forced fumble. Was inactive for one contest.

- Against New Orleans (9/18), named NFC Special Teams Player of the Week when he returned a ball 65 yards for a touchdown after Johnathan Hankins blocked 38-yard field goal. Contributed a season—high eight tackles and a pass defensed.
- At Green Bay (10/9), collected three tackles, three passes defensed and two interceptions of Aaron Rodgers. It marked his second career two-interception game. Jenkins became the first player to intercept two Rodgers passes in a game at Lambeau Field.
- At Cleveland (11/27), posted five tackles, three passes defensed and a sack.
- Against Dallas (12/11), tallied two solo tackles, his third interception of season and late in fourth quarter, forced Dez Bryant to fumble after the Pro Bowler made his only catch of game.

• At Green Bay (1/8), had one assisted tackle in his postseason debut.

2015 (15/15 - St. Louis): Started all 15 games which he played at cornerback in his final season with Rams and posted with 64 tackles, three interceptions, 15 passes defensed and a forced fumble. Was inactive for one contest.

- Against Pittsburgh (9/27), intercepted a pass off Ben Roethlisberger and recorded seven tackles.
- At Arizona (10/4), intercepted a pass and made five solo tackles.
- Against Cleveland (10/25), contributed five tackles, two passes defensed and a forced fumble that was recovered by Rodney McLeod and returned 20 vards for a touchdown.
- At Cincinnati (11/29), picked off an Andy Dalton pass for his third interception of season and had three solo tackles.
- **2014** (14/13 St. Louis): Played in 14 games with 13 starts at cornerback and registered 59 tackles, two forced fumbles and returned both interceptions for touchdowns. Was inactive for two games.
- Against Dallas (9/21), intercepted a Tony Romo pass intended for Dez Bryant and returned it 25 yards for a touchdown. Also notched five solo tackles
- At San Diego (11/23), picked off a Philip Rivers' pass at the one-yard line and returned 99 yards for a touchdown. Also forced a fumble and recorded four tackles.
- 2013 (16/16 St. Louis): Started all 16 games at cornerback and registered 69 tackles, a sack, an interception, a fumble recovery and 19 passes defensed.
- At Dallas (9/22), contributed a career-high 10 tackles.
- At Houston (10/13), intercepted a pass and had his first career sack.
- Against New Orleans (12/15), posted four passes defensed and notched six tackles.
- **2012 (15/14 St. Louis):** Played in 15 games with 14 starts as a rookie at cornerback and was a PFWA All-Rookie selection. Led the Rams with four interceptions, three returned for touchdowns. Tied the NFL rookie record with three interception returns for touchdowns and led the NFL with four defensive scores. Led the Rams with 19 passes defensed and had careerhigh 83 tackles. Was inactive for one contest.
- At Detroit (9/9), started in his NFL debut and intercepted a pass at Rams three-yard line and returned it 34 yards. Also had six solo stops.
- Against N.Y. Jets (11/18), contributed four tackles and blocked a 26-yard field goal attempt.
- At Arizona (11/25), named NFC Defensive Player of the Week after collecting 36- and 39-yard interception returns for touchdowns. Became the first Rams player with two interceptions for scores in a game and fourth rookie in NFL history to accomplish feat. The previous three did it in 1925, 1948 and 1960. Also added four solo tackles.
- Against San Francisco (12/2), recovered a fumble at the 49ers' two-yard line and returned it for a score, his third touchdown in two games. Also posted six tackles.
- At Tampa Bay (12/23), picked up fourth interception, and third returned for a touchdown, when he grabbed a pass and returned it 41 yards for a score. His three touchdowns via interception tied the NFL rookie record, previously set by Ronnie Lott and Lem Barney.

COLLEGE:

- Played his final collegiate season at North Alabama after three seasons at the University of Florida.
- Played in 40 games with 36 starts for the Gators, where he was a member of the 2008 national championship team. Recorded 121 tackles with eight interceptions (one returned for a touchdown), 25 passes defensed, two sacks, 10 tackles for loss and two forced fumbles at Florida.
- As a senior (2011), named Division II second-team All-America in his lone season at North Alabama.
- As a junior (2010), was second team All-SEC and third team All-America. Appeared in 12 games with 11 starts and posted 44 tackles, three interceptions, eight passes defensed, a sack and six tackles for loss. Held the trio of South Carolina's Alshon Jeffery, Georgia's A.J. Green and Alabama's Julio Jones to an average of 4.7 receptions for 38 yards per game and allowed just one touchdown between the three.
- As a sophomore (2009), started all 13 games he appeared in and totaled 38 tackles, two interceptions, three tackles for loss and six passes defensed.
- As a true freshman (2008), earned a spot on the College Football News

All-Freshman first team and was named to the Freshman All-SEC team by the league's coaches, while helping the Gators capture the BCS National Championship. Became just the second true freshman in school history to start at cornerback on opening day. Posted 39 tackles, three interceptions, 11 passes defensed and a forced fumble.

• Majored in social & behavioral sciences at North Alabama.

- Attended Pahokee (Fla.) High School and was a Parade and EA Sports All-American defensive back.
- As a senior, was a two-way starter and earned first-team Class 2B All-State honors. Collected six interceptions and recorded over 80 tackles, while gaining over 1,000 yards on offense. Helped lead Pahokee to a Florida Class 2B state title.
- As a junior, rushed for 698 yards and six touchdowns and helped lead Pahokee to Florida Class 2B state title.
- Pahokee also won the state title when he was a freshman.
- Grew up in Pahokee, Fla., the same hometown as Pro Football Hall of Famer Rickey Jackson.
- Follow Jenkins on Twitter at @JjenkzLockdown and Instagram at @clampz2.0.
- Born Janoris Jermain Jenkins on Oct. 29, 1988, in Pahokee, Fla.

2012 St. Louis Rams Date Opp W/L P/S Tot Solo Asst Sk - Yds QBP TFL Int- Yds - TD PD FF FR- Yds SpT	SpT 0 0 0
👅 ULLI UD LO 0 / 1 U.U U.U INA INA U U U U U U U U U U U U U OCT 23 (QLAR W S 4 4 0 0.0 0.0 NA NA 0 0 0 3 0 0 0	0 0 0
Oct 28 NE L S 6 5 1 0.0 0.0 NA NA 0 0 0 2 0 0 0 Nov 11 @ SF T IA Nov 11 @ SF T IA Nov 18 NYJ L S 4 3 1 0.0 0.0 NA NA 0 0 0 1 0 0 0 0 Nov 20 0 0 Nov 20 Nov 20 0 Nov 20 Nov 20 0 Nov 20 0 Nov 20	0 0 0 0 0 0 0
Dec 30 @ Sea L S 2 2 0 0.0 0.0 NA NA 0 0 0 0 0 0 0 0 0 0 0 0 0 0 0 0	0 0 0 0
Sept 26 SF L S 4 4 0 0.0 0.0 NA NA 0 0 0 1 0 0 0 0 Sept 10 @ Dal L S 1 1 0 0.0 0.0 NA NA 0 0 0 0 0 0 0 0 0 0 0 0 0 0 0 0	0 0 0 0 0 0
Dec 1 @ SF L S 1 1 0 0.0 0.0 NA NA 0 0 0 2 0 0 0 0 0 0 0 0 0 0 0 0 0 0 0	0 0 0
Date Opp W/L P/S Tot Solo Asst Sk - Yds OBP TFL Int - Yds - TD PD FF FR - Yds SpT	6pT 0 0 0 0 0 0 0 0 0 0 0 0 0 0 0 0 0 0 0
Nov 9 @ Ari	0 0 0 1 0 0 0
2015 St. Louis Rams 2016 St. Louis Rams 2017 St. Louis Rams 2017 St. Louis Rams 2017 St. Louis Rams 2018 M.Y. Glants/New Orleans Saints 2018 M.Y. Glants/New Orleans Saints 2019 M.Y. P/S Tot Solo Asst Sk Yds QBP TFL Int- Yds - TD PD FF FR - Yds SpT Sept 13 Sep 14 Sep 18 Sep 18 Sep 14 Sep 18 Sep 18 Sep 14 Sep 18 Se	SpT 0 0 0 0 0 0 0 0 0 0 0 0 0 0 0 0 0 0 0

JACKRABBIT JENKINS' GAME-BY-GAME CONT.

2020 Nev	v Orlean	s Sair	ıts															
Date	Орр	W/L	P/S	Tot S	olo A	sst	Sk	- Yds	QBP	TFL	Int-	Yds -	-TD	PD	FF	FR-	Yds	SpT
Sept 13	TB	W	S	9	8	1	0.0	0.0	NA	NA	1	36	1	1	0	0	0	0
Sept 21	@ LV	L	S	5	3	2	0.0	0.0	NA	NA	0	0	0	1	0	0	0	0
Sept 27	GB	L	S	6	4	2	0.0	0.0	NA	NA	0	0	0	0	0	0	0	0
Oct 4	@ Det	W	IA															
Oct 12	LAC	W	IA															
Oct 25	Car	W	S	3	3	0	0.0	0.0	NA	NA	0	0	0	0	0	0	0	0
Nov 1	@ Chi	W	S	4	4	0	0.0	0.0	NA	NA	0	0	0	0	0	0	0	0
Nov 8	@ TB	W	S	2	2	0	0.0	0.0	NA	NA	0	0	0	2	0	0	0	0
Nov 15	SF	W	S	3	2	1	0.0	0.0	NA	NA	0	0	0	0	0	0	0	0
Nov 22	Atl	W	S	5	4	1	0.0	0.0	NA	NA	1	3	0	5	0	0	0	0
Nov 29	@ Den	W	S	0	0	0	0.0	0.0	NA	NA	1	14	0	1	0	0	0	0

Dec 6	@ Atl	W	IA															
Dec 13	@ Phi	L	S	2	2	0	0.0	0.0	NA	NA	0	0	0	0	0	0	0	0
Dec 20	KC	L	S	6	4	2	0.0	0.0	NA	NA	0	0	0	0	0	0	0	0
Dec 25	Min	W	S	4	2	2	0.0	0.0	NA	NA	0	0	0	1	0	0	0	0
Jan 3	@ Car	W	S	5	5	0	0.0	0.0	NA	NA	0	0	0	1	0	0	0	0
Tetale																		
Totals		12-4	13/13	54	43	11	0.0	0.0	NA	NA	3	153	1	12	0	0	0	0
Playoffs		12-4	13/13	54	43	11	0.0	0.0	NA	NA	3	153	1	12	0	0	0	0
	Chi	12-4 W	13/13 S	54 5	43 5	11 0	0.0	0.0	NA NA	NA NA	3	153	1	12	0	0	0	0
Playoffs	Chi TB			•								0 0					_	

				JA	CKR	ABB	IT JI	ENK	INS'	NFL	. ST	ATIS	TIC	5					
REGU	LAR SEASON			TAC	KLES						INT	ERCE	PTIO	NS		FUN	/BLE	S	
Year	Team	GP	GS	Tot	Solo	Asst	Sk	Yds	QBP	TFL	No	Yds	Lg	TD	PD	FF	FR	Yds	SpT
2012	St. Louis	15	14	83	75	8	0.0	0.0	NA	NA	4	150	41t	3	15	0	1	2t	0
2013	St. Louis	16	16	69	57	12	1.0	0.0	NA	NA	1	5	5	0	19	0	1	0	0
2014	St. Louis	14	13	59	55	4	0.0	0.0	NA	NA	2	124	99t	2	5	2	0	0	0
2015	St. Louis	15	15	64	56	8	0.0	0.0	NA	NA	3	0	0	0	15	1	0	0	0
2016	N.Y. Giants	15	15	49	44	5	1.0	9.0	NA	NA	3	26	23	0	18	1	0	0	0
2017	N.Y. Giants	9	9	31	27	4	0.0	0.0	NA	NA	3	113	53t	2	9	1	0	0	0
2018	N.Y. Giants	16	16	69	58	11	0.0	0.0	NA	NA	2	29	29	0	15	1	0	0	1
2019	NYG/N.O.	15	14	61	50	11	0.0	0.0	NA	NA	5	84	62	0	16	0	0	0	0
2020	New Orleans	13	13	54	43	11	0.0	0.0	NA	NA	3	53	36t	1	12	0	0	0	0
NFL T	otals	128	125	539	466	73	2.0	9.0	NA	NA	26	581	99t	8	124	6	2	2t	1

PLAY	OFFS			TAC	KLES						INT	ERCE	PTIO	NS		FUN	/IBLE	S	
Year	Team	GP	GS	Tot	Solo	Asst	Sk	Yds	QBP	TFL	No	Yds	Lg	TD	PD	FF	FR	Yds	SpT
2016	N.Y. Giants	1	1	1	0	1	0.0	0.0	NA	NA	0	0	-	0	0	0	0	0	0
2019	New Orleans	1	1	8	3	5	0.5	3.0	NA	NA	0	0	-	0	0	1	0	0	0
2020	New Orleans	2	2	9	8	1	0.0	0.0	NA	NA	0	0	-	0	1	0	0	0	0
Playof	f Totals	4	4	18	11	7	0.5	3.0	NA	NA	0	0	-	0	1	1	0	0	0

Single-Game Highs

Tackles - 10 at Dallas (9/22/13)

Interceptions - 2 (Three times, last vs. Washington 9/29/19)

Interception Long - 99t at San Diego (11/23/14)

Sacks - 1 (Twice, last at Cleveland 11/27/16)

Passes Defensed - 5 vs. Atlanta (11/22/20)

Forced Fumbles - 1 (Six times, last at Atlanta 10/22/18)

Fumble Recoveries - 1 (Twice, last at Arizona 12/8/13)

Playoff Single-Game Highs

Tackles - 8 vs. Minnesota (1/5/20)

Sacks - 0.5 vs. Minnesota (1/5/20)

Forced Fumbles - 1 vs. Minnesota (1/5/20)

Passes Defensed - 1 vs. Chicago (1/10/21)

Additional Statistics

Touchdowns - 10 (36-yard interception return at Arizona, 11/25/12; 39-yard interception return at Arizona, 11/25/12; 2-yard fumble return vs. San Francisco, 12/2/12; 41-yard interception return at Tampa Bay, 12/23/12; 25-yard interception return vs. Dallas, 9/21/14); 99-yard interception return at San Diego, 11/23/14; 65-yard blocked field return vs. New Orleans, 9/18/16; 43-yard interception return at Denver, 10/15/17; 53-yard interception return at Washington, 11/23/17; 36-yard interception return vs. Tampa Bay, 9/13/20) Blocked Field Goal - 1 vs. N.Y. Jets (11/18/12)



JAN JOHNSON

LINEBACKER • 6'2" • 231 LBS • COLLEGE: PENN STATE

ACQUIRED: FREE AGENT - 2021 • NFL EXPERIENCE (NFL/TITANS): 1/1

HOMETOWN: MOHNTON, PA.

GAMES PLAYED/GAMES STARTED: 0/0 (PLAYOFFS: 0/0)



PRO: The Titans signed free agent Jan Johnson during the 2021 offseason to add depth to the linebacking corps. The 6-foot-2-inch, 231-pounder originally signed with the Houston Texans as a rookie free agent following the 2020 NFL Draft and spent a portion of the offseason with the team. The Mohnton, Pa., native was a two-year starter at Penn State, appearing in 33 games with 26 starts over four seasons (2016-19) and totaling 150 tackles, 1.5 sacks, seven tackles for loss, two interceptions, five passes defensed, one forced fumble and two fumble recoveries for the Nittany Lions.

TITANS TIDBITS:

- The son of two former Penn State athletes, Johnson worked his way from being a preferred walk-on to eventually earning a role as a two-year starter and team captain. He was awarded a full scholarship during his redshirt junior year.
- Father, Jan, was a wrestler at Penn State from 1981-84. Mother, Theresa, was a swimmer for the Nittany Lions from 1983-86.
- Also has an uncle, Joel Johnson, who wrestled at Penn State, and an aunt, Deborah Hayes, who was a swimmer for the Nittany Lions.
- While redshirting in 2015, Johnson was also a member of Penn State's national championship wrestling team. He competed in heavyweight wrestling for eight duels in the 285-pound weight class.

CAREER TRANSACTIONS:

- The Mohnton, Pa., native originally signed with the Houston Texans as a rookie free agent following the 2020 NFL Draft.
- Waived by the Texans on Aug. 23, 2020.
- Signed by the Titans on Jan. 11, 2021.

SEASON RECAPS:

2020 (0/0 - Houston): Spent a portion of the offseason with the Houston Texans.

COLLEGE

 During a four-year career at Penn State (2016-19), played in 33 games with 26 starts and totaled 150 tackles, 1.5 sacks, seven tackles for loss, two interceptions, five passes defensed, one forced fumble and two fumble recoveries.

- As a senior (2019), started all 13 games tallied 64 tackles, 1.0 sack, a career-high 4.5 tackles for loss, one interception, three passes defensed, one forced fumble and two fumble recoveries. Was an All-Big Ten honorable mention by the league's coaches and media. Semifinalist for the Burlsworth Trophy and was named team captain.
- As a junior (2018), started all 13 games and posted a career-high 72 tackles, 0.5 sack, 1.5 tackles for loss, one interception and two passes defensed. Was an academic All-Big Ten selection.
- As a sophomore (2017), played in six games and notched 12 tackles and one tackle for loss. Earned academic All-Big Ten recognition.
- As a redshirt freshman (2016), appeared in one game before suffering a season-ending injury.
- As a freshman (2014), redshirted.
- Graduated in August 2018 with a degree in psychology from Penn State. Also earned a master's degree from Penn State in management and organizational leadership in May 2019.

PERSONAL:

- Attended Governor Mifflin (Pa.) High School where he was named to the 2014 Pennsylvania Football Writers' Class AAA all-state team after rushing for 1,200 yards and 20 touchdowns while passing for 900 yards and 12 touchdowns as a senior.
- Played quarterback for two seasons and linebacker for three seasons, helping his team to four consecutive Berks County Championships.
- Also lettered in wrestling, track and field, and lacrosse.
- Was a two-time Class AAA State Champion, a two-time District 3 Champion, and a four-time Berks County Champion in wrestling at the 195-pound weight class.
- Son of Jan and Theresa Johnson.
- Has two sisters, Gabriella and Rachel.
- Follow Johnson on Twitter and Instagram @jan_johnson36.
- Born Jan Curtis Johnson Jr. on April 9, 1996 in Reading, Pa.

					JAN	I JOH	INS	ON'S	S NF	L ST	ATIS	STIC	S						
REGU	REGULAR SEASON TACKLES INTERCEPTIONS FUMBLES																		
Year	Team	GP	GS	Tot	Solo	Asst	Sk	Yds	QBP	TFL	No	Yds	Lg	TD	PD	FF	FR	Yds	SpT
2020	Houston	0	0	0	0	0	0.0	0.0	0	0	0	0	Ō	0	0	0	0	0	0
NFL T	otals	0	0	0	0	0	0.0	0.0	0	0	0	0	0	0	0	0	0	0	0

Single-Game Highs

Tackles -

Tackle For Loss -

Passes Defensed -

Forced Fumbles -

Special Teams Tackles -

Playoff Single-Game Highs

Tackles -

Tackle For Loss -

Special Teams Tackles -



RA JOHNSON

WIDE RECEIVER • 6'1" • 207 LBS • COLLEGE: TEXAS

ACQUIRED: FREE AGENT - 2021 • NFL EXPERIENCE (NFL/TITANS): 4/1

HOMETOWN: CLEAR SPRINGS, TEXAS

GAMES PLAYED/GAMES STARTED: 34/9 (PLAYOFFS: 0/0)



PRO: The Titans signed Marcus Johnson to the team's practice squad during the 2020 postseason to add depth and experience to the receiving corps. The 6-foot-1-inch, 207-pounder has appeared in 34 career games with nine starts for the Philadelphia Eagles (2016-17) and Indianapolis Colts (2018-20), and has caught 42 passes for 679 yards and three touchdowns. The Clear Springs, Texas native has also spent time with the Seattle Seahawks. Johnson saw action in 42 games with 18 starts over four seasons at Texas (2012-15), and tallied 61 receptions for 793 yards and four touchdowns.

CAREER HIGHLIGHTS:

- In 2019, Johnson set career-highs in games started (six), receptions (17), receiving yards (277) and receiving touchdowns (two).
- During the 2018 offseason, Johnson was traded twice in six months.
 First, he was traded by the Philadelphia Eagles to the Seattle Seahawks.
 Then, after roster cuts, he was traded by Seattle to the Indianapolis Colts.

TITANS TIDBITS:

- Johnson posted 22 repetitions of 225 pounds on the bench press at the NFL Scouting Combine in 2016, more than any receiver that year.
- Father, Morlon, played basketball at Prairie View A&M.

CAREER TRANSACTIONS:

- The Clear Springs, Texas native originally signed with the Philadelphia Eagles as a rookie free agent on May 5, 2016.
- Waived by the Eagles on Sept. 3, 2016.
- Signed by the Eagles to the team's practice squad on Sept. 5, 2016.
- · Waived by the Eagles on Sept. 13, 2016.
- Signed by the Eagles to the team's practice squad on Dec. 2, 2016.
- Traded by the Eagles to the Seattle Seahawks on March 14, 2018.
- Traded by the Seahawks to the Indianapolis Colts on Sept. 1, 2018.
- · Waived by the Colts on Sept. 9, 2019.
- Signed by the Colts to the team's practice squad on Oct. 1, 2019.
- Signed by the Colts to their active roster from the practice squad on Nov.
 2019.
- Waived by the Colts on Sept. 5, 2020.
- Signed by the Colts to the team's practice squad on Sept. 23, 2020.
- Signed by the Colts to their active roster from the practice squad on Oct. 17, 2020.
- Waived by the Colts on Jan. 2, 2021.
- Signed by the Titans to the team's practice squad on Jan. 6, 2021.

SEASON RECAPS:

2020 (11/3, 0/0 - Indianapolis): Saw action in a career-best 11 games with three starts and tallied 14 receptions for 255 yards. Was inactive for one contest.

• Against Cincinnati (10/18), posted five receptions for 108 yards including a long of 55, all of which set career-high marks.

2019 (8/6 - Indianapolis): Played in eight games with a career-high six starts and recorded career-best marks in receptions (17), receiving yards (277) and receiving touchdowns (two). Returned one kickoff for 14 yards. Did not play in one contest. Was on the team's practice squad Weeks 5-10.

- Against Jacksonville (11/17), made a season-high four catches for 38 yards and one touchdown.
- At Tampa Bay (12/8), caught three passes for 105 yards and one touchdown, including a long of 50.

2018 (5/0, 0/0 - Indianapolis): Traded by the Eagles to the Seattle Seahawks during the offseason. Traded by the Seahawks to the Colts on Sept 1. Saw action in five games and totaled six receptions for 102 yards and one touchdown. Added one kick return for 23 yards. Was inactive for one contest. Placed on injured reserve during Week 7.

• At the New York Jets (10/14), caught two passes for 52 yards and his first career touchdown. Scored on a 34-yard touchdown reception.

2017 (10/0, 0/0 - Philadelphia): Appeared in 10 games and posted five receptions for 45 yards. Was inactive for six contests.

Against Dallas (12/31), caught three passes for 23 yards.

2016 (0/0 - Philadelphia): Spent a portion of the season on the Eagles practice squad.

COLLEGE:

- Appeared in 42 games with 18 starts over four seasons at Texas (2012-15) and accumulated 61 receptions for 793 yards and four touchdowns. Added 17 kick returns for 335 yards.
- As a senior (2015), saw action in 10 games and made seven starts.
 Finished third on the team with 12 receptions for 130 yards and one touchdown.
- As a junior (2014), played in all 13 games with seven starts and finished third on the squad in receptions (27) and receiving yards (313), with one receiving touchdown. Set career-high marks with 10 kick returns for 191 yards.
- As a sophomore (2013), appeared in 11 games and made four starts.
 Ranked fifth on the team in receptions (22), fourth in receiving yards (350), and caught a career-high two touchdowns. Added seven kick returns for 144 yards.
- · As a true freshman (2012), saw action in eight games.
- Majored in physical culture and sports at Texas.

- Attended Clear Springs (Texas) High School where he accumulated 110 receptions for 2,051 yards and 21 touchdowns while rushing for 379 yards and one touchdown in his final three seasons.
- As a senior, selected to the Houston Chronicle's All-Greater Houston first team after catching 68 passes for 1,298 yards and 13 touchdowns.
- Named a second-team all-state kick returner by the Texas Sports Writers Association. Earned first-team all-district 24-5A recognition at wide receiver and kick returner. Named honorable mention All-State by the Associated Press.
- Ranked as the 79th-best wide recepver by ESPNU.
- Also lettered in track and field.
- Son of Morlon and Laquitha Johnson.
- Follow Johnson on Twitter and Instagram at @mojomdj.
- Born Marcus Johnson on Dec. 20, 1995 in Oklahoma City, Okla.

						MARC	CUS J	ЮНІ	NSOI	v's g/	AIV	IE-B	Y-G	AME					
2016 Phi	adelp	hia Eagl	es			REC	CEIVING			Sept 30		Hou	L	р	2	24	12.0	16	0
Date		Орр.	W/L	P/S	No	Yds	Avg	Lg	TD	Oct 4	@	NE	Ĺ	р	2	26	13.0	17	0
Sept 11		Cle	W	PS						Oct 14	@	NYJ	L	p	2	52	26.0	34t	1
Dec 4	@	Cin	L	PS									Pl	aced on inj	jured reserve	on Oct. 16, 2	018.		
Dec 11		Was	L	PS						Totals			1-5	5/0	6	102	17.0	34t	1
Dec 18	@	Bal	L	PS															
Dec 22		NYG	W	PS						2019 Indi	anapo	olis Colts	6			REC	CEIVING		
Jan 1		Dal	W	PS						Date		Орр.	W/L	P/S	No	Yds	Avg	Lg	TD
Totals			3-3	0/0	0	0	-	-	0	Sept 8	@	LAC	L	DNP					
										Oct 6	@	KC	W	PS					
2017 Phi	adelp	hia Eagl				REC	CEIVING			Oct 20		Hou	W	PS					
Date		Орр.	W/L	P/S	No	Yds	Avg	Lg	TD	Oct 27		Den	W	PS					
Sept 10	@	Was	W	р	0	0	-	-	0	Nov 3	@	Pit	L	PS					
Sept 17	@	KC	L	IA						Nov 10		Mia	L	p	1	9	9.0	9	0
Sept 24	_	NYG	W	р	0	0	-	-	0	Nov 17	_	Jax	W	S	4	38	9.5	17	1
Oct 1	@	LAC	W	р	0	0	-	-	0	Nov 21	@	Hou	L	S	0	0		-	0
Oct 8	_	Ari	W	р	1	6	6.0	6	0	Dec 1		Ten	L	р	4	55	13.8	19	0
Oct 12	@	Car	W	p	1	16	16.0	16	0	Dec 8	@	TB	L	S	3	105	35.0	50	1
Oct 23		Was	W	p	0	0	-	-	0	Dec 16	@	NO	L	S	2	37	18.5	20	0
Oct 29		SF	W	p	0	0	-	-	0	Dec 22	_	Car	W	S	1	2	2.0	2	0
Nov 5	_	Den	W	р	0	0	-	-	0	Dec 29	@	Jax	L	S	2	31	15.5	16	0
Nov 19	@	Dal	W	р	0	0	-	-	0	Totals			5-8	8/6	17	277	16.3	50	2
Nov 26		Chi	W	IA						2020 1:- 4:		alia Calta				DE.	CEIVING		
Dec 3	@	Sea LAR	L	IA						2020 Indi Date	anapo		W/L	P/S	No	Yds		۱a	TD
Dec 10	@	NYG	W	IA IA						Sept 27		Opp. NYJ	W	PS PS	NO	Tus	Avg	Lg	עו
Dec 17 Dec 25	w	Oak	W	IA IA						Oct 4	@	Chi	W		1	27	27.0	27	0
Dec 23		Dal	VV I	ח מ	3	23	7.7	16	0	Oct 11	@	Cle	L VV	p S	3	53	17.7	36	0
Totals		Dai	13-3	10/0	5	45	9.0	16	0	Oct 18	<u>@</u>	Cin	W	S	5	108	21.6	55	0
Playoffs			13-3	10/0	J	40	3.0	10	U	Nov 1	@	Det	W	р	2	39	19.5	21	0
Jan 13		Atl	W	IA						Nov 8	•	Bal	Ľ	S	2	14	7.0	10	0
Jan 21		Min	W	IA						Nov 12	@	Ten	W	р	0	0	7.0	-	0
Feb 4	@	NE	W	ΙA						Nov 22	0	GB	W	p	1	14	14.0	14	0
Totals		142	3-0	0/0	0	0			0	Nov 29		Ten	ï	p	0	0	-		0
Totalo			• •	0,0	•	•			·	Dec 6	@	Hou	W	р	0	0	-	_	0
2018 Indi	anan	olis Colts	;			REC	CEIVING			Dec 13	@	LV	W	р	0	0	-	_	0
Date		Opp.	W/L	P/S	No	Yds	Avg	Lg	TD	Dec 20	Ŭ	Hou	W	р	0	0	-	-	0
Sept 9		Cin	L	IA			9	-9		Dec 27	@	Pit	L	ΙÄ	-	-			-
Sept 16	@	Was	W	р	0	0	-	-	0	Totals			9-4	11/3	14	255	18.2	55	0
Sept 23	@	Phi	Ĺ	р	0	0	-	-	0				- '				-		-
227.20	-		-	r	•	-			-	I									

				MARC	US JO	HNSO	N'S I	NFL ST	ATISTI(cs				
REGUI	LAR SEASON				RECI	EIVING				RUSH	ING			
Year	Team	GP	GS	No	Yds	Avg	Lg	TD	Att	Yds	Avg	Lg	TD	
2016	Philadelphia				Pr	actice So	quad							
2017	Philadelphia	10	0	5	45	9.0	16	0	0	0	-	-	0	
2018	Indianapolis	5	0	6	102	17.0	34t	1	1	-2	-2.0	-2	0	
2019	Indianapolis	8	6	17	277	16.3	50	2	0	0	-	-	0	
2020	Indianapolis	11	3	14	255	18.2	55	0	0	0	-	-	0	
NFL To	otals	34	9	42	679	16.2	55	3	1	-2	-2.0	0	0	
REGUI	LAR SEASON			JNT RET	URNS			KIC	KOFF RE	TURNS				
Year	Team	No	FC	Yds	Avg	Lg	TD	No	Yds	Avg	Lg	TD		
2016	Philadelphia				Pr	actice So	quad							
2017	Philadelphia	0	0	0	-	-	0	0	0	-	-	0		
2018	Indianapolis	0	0	0	-	-	0	1	23	23.0	23	0		
2019	Indianapolis	0	0	0	-	-	0	1	14	14.0	14	0		
2020	Indianapolis	0	0	0	-	-	0	0	0	-	-	0		
NFL To	otals	0	0	0	-	-	0	2	37	18.5	23	0		
PLAYO)FFS				RECI	EIVING				RUSH	ING			
Year	Team	GP	GS	No	Yds	Avg	Lg	TD	Att	Yds	Avg	Lg	TD	
2017	Philadelphia	0	0	0	0		<u>-9</u>	0	0	0		<u>-9</u>	0	
NFL To		0	0	0	0		_	0	0	0	_	_	0	
			•	•	•			•	•					
PLAYO	OFFS		PU	INT RET	URNS			KIC	KOFF RE	TURNS				
Year	Team	No	FC	Yds	Avg	Lg	TD	No	Yds	Avg	Lg	TD		
2017	Philadelphia	0	0	0	0.0	-	0	0	0	0.0	-	0		
NFL To	otals	0	0	0	0.0	-	0	0	0	0.0	-	0		

Single-Game Highs

Receptions - 5 vs. Cincinnati (10/18/20)

Receiving Yards - 105 at Tampa Bay (12/8/19)

Long Reception - 55 vs. Cincinnati (10/18/20)

Receiving Touchdowns - 1 (Three times, last at Tampa Bay 12/8/19)

Kick Returns - 1 (Twice, last at Houston 11/21/19)

Kick Return Yards - 23 at N.Y. Jets (10/14/18)

Kick Return Long - 23 at N.Y. Jets (10/14/18)

Playoff Single-Game Highs

Receptions -

Receiving Yards -

Long Reception -



60 JONES

CENTER • 6'3" • 308 LBS • COLLEGE: GEORGIA
ACQUIRED: UNRESTRICTED FREE AGENT (HOU) - 2016
NFL EXPERIENCE (NFL/TITANS): 10/6 • HOMETOWN: BRENT, ALA.
GAMES PLAYED/GAMES STARTED: 143/122 (PLAYOFFS: 9/9)



Captain: 2019



Community Man of the Year: 2019

PRO: The Titans signed Ben Jones early in the 2016 free agency period to bring veteran leadership and experience to the center position and he has provided just that during his tenure with the club. The 6-foot-3-inch, 308-pounder was originally selected by the Houston Texans in the fourth round (99th overall) of the 2012 NFL Draft. From 2012 through 2020, Jones appeared in 143 of 144 possible regular season games, including starts in all but one game during his first five seasons in Tennessee. The University of Georgia product is a versatile player, having started contests at center and both guard spots in his first four seasons with the Texans.

CAREER HIGHLIGHTS:

- Jones has started games at center, left guard and right guard during his NFL career and has opened holes for an 1,000-yard rusher in six different seasons.
- In 2020, Jones started every game at center and was a part of an offense that tied for the second-overall ranking in the NFL (396.4 yards per game), finished second in rushing (168.1), and allowed the sixth-fewest sacks (25).
 He helped pave the way for Derrick Henry to produce the NFL's eighth alltime 2,000-yard rushing season (2,027).
- In 2019, Jones started 15 games at center and helped Derrick Henry lead the NFL with 1,540 rushing yards.
- In Week 9 of the 2019 season, Jones missed the first game of his eight-year NFL career when he was inactive due to injury. It ended his streak of 120 consecutive games played and 88 consecutive starts. At the time, Jones' consecutive games streak tied Kansas City's Mitchell Schwartz for the longest active streak in the NFL among offensive linemen, and his starting streak ranked first in the NFL among all centers.
- In Week 11 of the 2019 season, Jones returned to the lineup and started his 100th career game.
- Jones made a career-high three postseason starts in 2019.
- In 2018, Jones started all 16 games at center, registering five consecutive seasons with a start in every contest (2014-15 with Houston).
- Jones appeared in his 100th career game in Week 4 of the 2018 season.
- As of the completion of the 2018 season, among NFL offensive linemen listed as centers, Jones ranked first in the NFL with 80 consecutive games started. He had played in 112 consecutive games, which at this point tied for the longest active consecutive games streak among NFL offensive linemen.
- In 2016, Jones centered all 16 games in his first campaign with the Titans and was a part of an offensive front that blocked for the NFL's third-ranked rushing attack which averaged 136.7 rush yards per game.
- In 2015, Jones transitioned to his natural position of center and started all 16 games and the playoff contest for the Texans.
- In 2014, Jones started all 16 contests at left guard.
- As a rookie in 2012, Jones started the final 10 games of the season at right guard and was named the Texans Rookie of the Year.

TITANS TIDBITS:

- Jones switched from jersey #61 to #60 prior to his senior season at Georgia, to honor his father, Steve, a former collegiate star, who was killed in a helicopter crash when he was 10 years old.
- Jones' pregame ritual consists of walking barefoot on the field "to get a
 feel for the turf." The routine began before one game with his brother in
 high school and after enjoying success that night, it has continued ever
 since.
- When he was 10 years old, Jones suffered a blow to the head with a baseball bat. The impact caused a blood clot to develop on his brain and

fractured his skull. The injury kept him out of all athletic activity for a year, proving to be a challenging time for an active and athletic boy. Although it was a tough period in his life, Ben says this time turned him into the man he is today. As soon as he was cleared for activities, Jones threw himself into being the best athlete he could be.

- In 2017, Jones established The Jones Mission Fund at The Community Foundation to provide at-risk youth with opportunities they might otherwise not have through grants, additional resources and educational opportunities.
- During the offseason, Jones and his wife host the annual Ben Jones Celebrity Clay Shoot. The event has raised more than \$400,000 benefitting The Jones Mission Fund.
- Jones hosts a free Friday Night Lights youth football camp in his native Alabama every June.
- Jones sponsors a trip to a Titans game each fall for the seniors of his high school's football team in Alabama. The experience includes round trip transportation from his hometown, tickets, a private tailgate, swag bags, and a meet-and-greet with a tour of the Titans practice facility after the game with Jones.
- Jones' brother, Clay, played baseball for the University of Alabama and then was drafted by the Detroit Tigers.

CAREER TRANSACTIONS:

- A native of Brent, Ala., Jones was originally selected by the Houston Texans in the fourth round (99th overall) of the 2012 NFL Draft.
- Signed by the Titans as an unrestricted free agent on March 10, 2016.

SEASON RECAPS:

2020 (16/16, 1/1 - Tennessee): Started all 16 games at center and helped Derrick Henry become the eighth player in NFL history to eclipse 2,000 rushing yards in a season. Started the postseason contest at center.

- At Denver (9/14), started at center and was a part of an offensive front that allowed the Titans to amass 377 total yards. Member of a line that allowed just one sack on 43 pass attempts.
- Against Jacksonville (9/20), started at center and helped the offense post 354 total yards.
- Against Buffalo (10/13), started at center and was a part of an offensive line that blocked for Titans' rushers to gain 139 yards on the ground while not allowing a sack on 28 pass attempts.
- Against Houston (10/18), started at center and helped the offense become the first unit in NFL history to have a passer reach 350 yards (364 by Ryan Tannehill) and a rusher reach 200 yards (212 by Derrick Henry) in a game.
- At Indianapolis (11/29), started at center and blocked for Titans' rushers to gain 229 yards on 45 carries. Member of an offensive front that allowed just one sack on 22 pass attempts.
- At Jacksonville (12/13), started at center and helped open holes for Titans' rushers to gain 249 yards on the ground, including a 215-yard performace by Derrick Henry.
- Against Detroit (12/20), started at center and helped block for Titans' ball carriers to gain 195 yards and score three touchdowns on the ground.
- At Houston (1/3), started at center and blocked for Derrick Henry to gain a franchise-record 250 rushing yards in the Titans' division-clinching victory and in the process become the eighth player in NFL history to eclipse 2,000 rushing yards in a season.

2019 (15/15, 3/3 - Tennessee): Started 15 games at center and helped Derrick Henry lead the NFL with 1,540 rushing yards. Was inactive for one game ending his streak of 120 consecutive games played and 88 consecutive starts. Started all three postseason contests at center.

• At Atlanta (9/29), started at center and was a part of an offensive front that did not allow a sack on 27 pass attempts, while opening holes for Titans' ball carriers to gain 138 yards on the ground.

- Against L.A. Chargers (10/20), started at center and helped the offense amass 403 total yards.
- At Carolina (11/3), was inactive, ending his streak of 120 consecutive games played and 88 consecutive starts.
- Against Kansas City (11/10), started his 100th career game at center and helped open holes for Titans' rushers to gain 225 yards on the ground.
- Against Jacksonville (11/24), started at center and blocked for Titans' ball carriers to gain 219 rushing yards.
- At Oakland (12/8), started at center and was a part of an offensive front that blocked for Titans' ball carriers to gain 161 yards on the ground, while also not allowing a sack on 27 pass attempts.
- At Houston (12/29), started at center and was a part of an offensive front that blocked for Derrick Henry to amass 211 yards on the ground and become the NFL's leading rusher in 2019.
- At New England (1/4), started at center and was a member of an offensive front that opened holes for Derrick Henry to collect 182 yards on the ground.
- At Baltimore (1/11), started at center and was a part of an offensive line that blocked for Derrick Henry to collect a franchise postseason record 195 rushing yards.

2018 (16/16 - Tennessee): Started all 16 games at center for the third consecutive season with the Titans. Played in his 100th consecutive career NFL contest against Philadelphia (9/30/18).

- At Miami (9/9), started at center and was a member of an offensive front that did not allow a sack on 38 pass attempts.
- Against Philadelphia (9/30), started at center in his 100th consecutive contest and was a part of an offensive line that helped amass 397 total vards.
- At Los Angeles Chargers in London (10/21), started at center and helped block for Titans' ball carriers to gain 164 yards on the ground.
- At Dallas (11/5), started at center and helped the Titans' offense accumulate 340 total yards.
- Against N.Y. Jets (12/2), started at center and switched to left guard at the start of the third quarter.
- Against Jacksonville (12/6), started at center and helped open holes for Titans' ball carriers to gain 264 yards on the ground, including a franchisebest 238 rushing yards by Derrick Henry. Part of an offensive front that allowed just one sack for zero yards on 24 pass attempts.
- At N.Y. Giants (12/16), started at center and helped block for Titans' rushers to amass 215 yards, including a 170-yard performance by Derrick Henry.
- Against Indianapolis (12/30), started at center and was a member of an offensive front that did not allow a sack on 29 pass attempts.

2017 (16/16, 2/2 - Tennessee): Started all 16 games and both postseason contests at center in his second campaign with the Titans. Among NFL offensive linemen presently listed as centers, ranks second in the NFL with 64 consecutive games started.

- Against Oakland (9/10), started at center and was a part of an offensive line that helped produce 350 total yards and allow just one sack on 41 pass attempts.
- At Jacksonville (9/17), started at center, his 50th consecutive start, and opened holes for a rushing attack that amassed 179 yards on 36 carries (5.0 avg.). Member of a unit that allowed just one sack on 27 pass attempts.
- Against Seattle (9/24), started at center and helped block for Titans' ball carriers to collect 195 rushing yards on 35 carries (5.6 avg.). Member of an offensive front that did not allow a sack on 32 pass attempts.
- Against Indianapolis (10/16), started at center and was a member of an offensive front that helped produce 473 total yards and allow just one sack for one yard on 32 pass attempts.
- Against Cincinnati (11/12), started at center and helped open holes for Titans' rushers to gain 180 yards on the ground.
- At Indianapolis (11/26), started at center and was a part of an offensive front that did not allow a sack on 25 pass attempts.
- Against Houston (12/3), started at center and helped open holes for Titans' ball carriers to gain 198 yards on 25 carries with two scores on the ground.
- At Kansas City (1/6), started at center and helped open holes for Titans' ball carriers to gain 202 rushing yards on 31 carries (6.5 avg.) in the Wild Card matchup.

2016 (16/16 - Tennessee): Started all 16 games at center in his first

season with the Titans and was a part of an offensive front that blocked for the NFL's third-ranked rushing attack which averaged 136.7 rush yards per game.

- Against Minnesota (9/11), made his Titans debut as the starting center.
- At Detroit (9/18), started at center and blocked for an offense that amassed 363 total yards in a 16-15 comeback win.
- Against Oakland (9/25), started at center and was a part of an offensive line that helped produce 393 total yards and allow just one sack on 33 pass attempts.
- At Miami (10/9), started at center and was a member of an offensive front that opened holes for Titans' rushers to gain 235 yards on the ground and did not allow a sack on 29 pass attempts.
- Against Cleveland (10/16), started at center and blocked for an offense that compiled a season-high 407 total yards, including 137 rushing yards.
- Against Jacksonville (10/27), started at center and opened holes for Titans' ball carriers to accumulate 214 yards on the ground. Was a part of an offensive front that did not allow a sack in 23 pass attempts.
- At San Diego (11/6), started at center and was a part of an offensive line that did not allow a sack on 43 pass attempts.
- Against Green Bay (11/13), started at center and blocked for an offense that amassed 446 total yards and six touchdowns in a 47-25 victory against the Packers.
- At Chicago (11/27), started at center and was a member of an offensive front that did not allow a sack on 23 pass attempts. Blocked for Titans' ball carriers to gain 149 yards on the ground.
- Against Denver (12/11), started at center and was a part of an offensive line that opened holes for Titans' rushers to amass 180 rushing yards on 42 carries in a 13-10 victory over the Broncos.
- At Kansas City (12/18), started at center and helped pave the way for Titans' ball carriers to gain 148 yards on the ground. Member of an offensive front that allowed just one sack for zero yards on 33 pass attempts.

2015 (16/16, 1/1 - Houston): Started all 16 games at center and in Wild Card Game against Kansas City (1/9). Extended his streak of consecutive regular season games played to 64, which is the second-longest active streak among NFL centers.

2014 (16/16 - Houston): Started all 16 games at left guard in his third season with the Texans.

2013 (16/1 - Houston): Played in all 16 games with one start for the Texans.

 At San Francisco (10/6), started at right guard and blocked for a ground game that produced 131 yards.

2012 (16/10, 2/2 - Houston): Appeared in all 16 games with 10 starts as a rookie. Was originally drafted as a center, but worked his way into a starting role at right guard. Was a part of seven 100-yard rushing performances by Arian Foster for the NFL's seventh-ranked offense.

- Against Miami (9/9), made his Texans and NFL debut on special teams in the season opener.
- At Jacksonville (9/17), saw action at right guard and was part of an offensive line that cleared the way for Texans running backs to rush for 216 yards and three touchdowns while not allowing Matt Schaub to be sacked.
- At Denver (9/23), helped provide protection for Matt Schaub, enabling him to tie a career-high with four touchdown passes.
- At N.Y. Jets (10/8), helped Arian Foster rush for a season-high 157 yards and a touchdown.

COLLEGE:

- Finished his collegiate career ranked third in Georgia history with 49 starts
- Was a two-time All-SEC selection by the league's coaches and four-time SEC Offensive Lineman of the Week during his career. Was named to Georgia's Team of the Decade.
- As a senior (2011), earned All-SEC first-team honors and was rated the nation's second-best center in the draft by The NFL Draft Report. Named second-team All-SEC honoree by the Associated Press, Phil Steele and the league's coaches for his senior season.
- In his final collegiate season, served as a team captain and started all 14 games at center.
- As a junior (2010), appeared in 13 games making 12 starts. Earned All-SEC second-team honors from The NFL Draft Report.

- As a sophomore (2009), started all 13 games and was named All-SEC second team by the league's coaches.
- As a freshman (2008), appeared in 13 games making 10 starts at center and was selected a Freshman All-American and Freshman All-SEC.
 Named Freshman All-American first team by College Football News, adding second-team honors from The Sporting News and Phil Steele.
- Member of the fall 2009 Georgia Athletic Director's Honor Roll.
- · Majored in Health & Physical Education at Georgia.

PERSONAL:

- Attended Bibb County High School in Centreville, Ala., where he earned Super Prep All-Dixie Team, Prep Star All-Southeast Region and Alabama Sports Writers Association Class 5A first-team All-State honors as a senior.
- Was a standout first baseman and pitcher on Bibb County's baseball team, where in 2007 he was selected to the Tuscaloosa News West Alabama Baseball All-Star squad. Had a .345 career batting average and collected a school-record 48 RBI in 2007.
- Follow Jones on Instagram at @jones60ben.
- Born Benjamin Jones on July 2, 1989 in Birmingham, Ala.

BEN JONES' NFL STATISTICS

REGU	LAR SEASON			
Year	Team	GP	GS	
2012	Houston	16	10	
2013	Houston	16	1	
2014	Houston	16	16	
2015	Houston	16	16	
2016	Tennessee	16	16	
2017	Tennessee	16	16	
2018	Tennessee	16	16	
2019	Tennessee	15	15	
2020	Tennessee	16	16	
NFL T	otals	143	122	

PLAYOFFS

Year	Team	GP	GS	
2012	Houston	2	2	
2015	Houston	1	1	
2017	Tennessee	2	2	
2019	Tennessee	3	3	
2020	Tennessee	1	1	
NFL T	otals	9	9	

Starts Breakdown:


2012 - RG 10 (Playoffs - RG 2); 2013 - RG 1; 2014 - LG 16; 2015 - C 16 (Playoffs - C 1); 2016 - C 16; 2017 - C 16 (Playoffs - C 2); 2018 - C 16; 2019 - C 15 (Playoffs - C 3); 2020 - C 16 (Playoffs - C 1)

Additional Career Statistics

Tackles - 2 (2014), 1 (2015), 1 (2020) Fumble Recoveries - 1 (2013)

Additional Career Playoff Statistics

Misc. Tackles - 2 (2015), 1 (2019)



23 JONES

CORNERBACK • 6'0" • 200 LBS • COLLEGE: NEBRASKA ACQUIRED: FA - 2021 • NFL EXPERIENCE (NFL/TITANS): 3/1

HOMETOWN: JACKSONVILLE, FLA.

GAMES PLAYED/GAMES STARTED: 22/6 (PLAYOFFS: 0/0)

PRO: The Titans signed Chris Jones as a free agent during the 2021 offseason to add veteran depth to the defensive backfield. The 6-foot, 200-pounder entered the NFL as a rookie free agent with the Detroit Lions in 2018. He spent time with the Lions (2018 and 2020), Arizona Cardinals (2018–2020) and Minnesota Vikings (2020) prior to arriving in Tennessee, totaling 22 games played and six starts. At the University of Nebraska, he totaled five interceptions in 45 career games.

CAREER HIGHLIGHTS:

- In 2020, Jones appeared in nine games, including eight games and three starts with the Vikings.
- In 2019, he established a career high with 11 games played (three starts) for the Cardinals.

CAREER TRANSACTIONS:

- The Jacksonville, Fla., native was signed by the Detroit Lions as an undrafted free agent on May 11, 2018.
- Waived by the Lions on Sept. 1, 2018.
- Joined the Arizona Cardinals practice squad on Sept. 3, 2018 and promoted to the 53-man roster on Nov. 20, 2018.
- Waived by the Cardinals on Nov. 27, 2018 and added to the practice squad two days later.
- Promoted by the Cardinals to the 53-man roster on Dec. 18, 2018.
- Waived by the Cardinals on Oct. 9, 2019 and added to the practice squad two days later.
- Promoted by the Cardinals to the 53-man roster on Nov. 8, 2019.
- Waived by the Cardinals on Sept. 5, 2020 and added to the practice squad the next day.
- Signed by the Detroit Lions from the Cardinals practice squad on Sept. 16, 2020.
- Released by the Lions on Oct. 17, 2020.
- Re-signed by the Lions on Oct. 21, 2020 and waived on Oct. 24, 2020.
- Claimed by the Minnesota Vikings off waivers from Detroit on Oct. 26, 2020.
- Signed by the Titans as a free agent on April 23, 2021.

SEASON RECAPS:

2020 (1/0 - Detroit; 8/3 - Minnesota): Appeared in one contest for Detroit and eight games for Minnesota (three starts) after being claimed by the Vikings off waivers on Oct. 26. Totaled a career-high 19 tackles.

- At Arizona (9/27), appeared in only game of 2020 with Detroit.
- Against Detroit (11/8), made three tackles in his Vikings debut.
- At Chicago (11/16), tallied three tackles on Monday Night Football in his first start with the Vikings.

2019 (11/3 - Arizona): Appeared in 11 games with three starts for the Cardinals. Totaled 18 tackles and six passes defensed on defense and four stops on special teams.

- Against Carolina (9/22), registered his first career start.
- Against Cleveland (12/15), posted four tackles.
- At Seattle (12/22), registered a start and produced three tackles and three passes defensed.
- At L.A. Rams (12/29), registered a start and posted four tackles.

2018 (2/0 - Arizona): Joined the Cardinals after playing the preseason in Detroit. Spent 13 total games on the Cardinals' practice squad, including the first 10 games of the season. Appeared in two total games as a reserve.

• At L.A. Chargers (11/25), saw first career game action.

• At Seattle (12/30), played in the regular season finale.

COLLEGE

- Played 45 games in four years (2014-17) at Nebraska, totaling five interceptions and 16 passes defensed.
- As a senior (2017), had seven tackles and a pass breakup in seven games (six starts). Missed the first five games of the season due to injury. Named to Brook Berringer and Tom Osborne Citizenship Teams.
- As a junior (2016), earned honorable mention All-Big Ten accolades from the coaches and media after recording 37 tackles, three interceptions, 10 passes defensed and one touchdown in 13 games (all starts).
- As a sophomore (2015), played in 13 games (seven starts), totaling 25 tackles, two interceptions and five passes defensed. Earned Academic All-Big 10 honors.
- As a true freshman (2014), saw action on special teams in 12 games.
- Earned degree in sociology from Nebraska.

- Attended Sandalwood (Jacksonville, Fla.) High School, where he helped lead the team to an 8-3 record and an appearance in the Class 8A state playoffs as a senior in 2013.
- Earned All-First Coast honors by the Florida Times-Union as a senior after totaling 32 tackles and four interceptions (one returned for a touchdown).
- Born Aug. 13, 1995.

CHRIS JONES' DEFENSIVE GAME-BY-GAME 2018 Arizona Cardinals 2020 Detroit Lions/Minnesota Vikings W/L P/S Tot Solo Asst Sk - Yds QBP TFL Int - Yds - TD PD FF FR - Yds SpT Date Opp Date Opp W/L P/S Tot Solo Asst Sk - Yds QBP TFL Int - Yds -TD PD FF FR - Yds SpT L PS Sept 9 Was Signed by Detroit from Arizona's practice squad on Sept 16 Sept 16 @ LAR L PS Sept 20 @ GB L IA Sept 23 Chi L PS Sept 27 @ Ari W 0 0 0 0 0 0 0 0 0 0 р Sept 30 Sea L PS Oct 4 NO L IA @ SF W PS Oct 7 Claimed by Minnesota off waivers from Detroit on Oct. 26 Oct 14 @ Min L PS @ GB W IA Nov 1 Oct 18 L PS Den Nov 8 Det W 3 0 0.0 0 0 0 0 0 0 Oct 28 SF W PS Nov 16 @ Chi W 0 0.0 0 0 0 0 0 0 Nov 11 @ KC L PS Nov 22 Dal 0.0 0 Nov 18 Oak L PS W Nov 29 Car 0.0 0 0 0 0 0 0 0 0 0 0 0 0 р 1 @ LAC L p Nov 25 0 0 0 0.0 0 0 0 0 0 0 0 0 0 0 0 Dec 6 Jax W р 2 2 0 0.0 0 0 0 0 0 0 0 0 0 @ GB W PS Dec 2 Dec 13 @ TB L 3 3 0 0.0 0 0 0 0 0 0 0 0 0 0 0 Dec 9 Det I PS Dec 20 Chi 3 3 0 0.0 0 0 0 0 0 0 0 0 0 0 0 Dec 16 @ Atl L PS Dec 25 @ NO L 3 0.0 0 0 0 0 0 0 L IA Dec 23 LAR @ Det W IA Jan 3 L p 7-6 9/3 19 18 1 0.0 Dec 30 @ Sea 0 0 0 0 0 0 0 0 0 0 0 Totals 3-13 2/0 0 0 0 0.0 0 0 **Totals** 2019 Arizona Cardinals Date Орр W/L P/S Tot Solo Asst Sk - Yds QBP TFL Int - Yds -TD PD FF FR - Yds SpT Sept 8 Det 3 3 0 р Sept 15 @ Bal L 0 0 0 0 0 0 0 0 0 0 0 0 0 Sept 22 Car 1 0 0 0 0 0 0 0 0 0 0 S 0 0 0 0 0 0 0 0 Sept 29 Sea 1 р 3 3 0 0 0 0 0 0 0 0 Oct 6 @ Cin W 0 0 0 0 0 0 0 0 0 0 0 0 0 Oct 13 Atl W PS Oct 20 @ NYG W PS @ NO Oct 27 L PS Oct 31 SF I PS Nov 10 @ TB L р 0 0 0 0 0 0 0 0 0 0 0 0 0 0 0 Nov 17 @ SF 0 0 0 0 0 0 0 0 0 0 0 0 Dec 1 LAR ΙÀ Dec 8 Pit 0 0 0 0 0 0 0 0 0 р W Dec 15 Cle D 4 3 1 0 0 0 0 0 0 0 1 0 0 0 0 Dec 22 @ Sea W S 3 2 0 0 Λ 0 0 0 0 3 0 0 0 0 Dec 29 @ LAR Totals 5-10-1 11/3 18 14 4 0 0 0 0 0 0 0 6

	CHRIS JONES' NFL STATISTICS																		
REGULAR SEASON TACKLES											INTERCEPTIONS FUMBLES								
Year	Team	GP	GS	Tot	Solo	Asst	Sk	Yds	QBP	TFL	No	Yds	Lg	TD	PD	FF	FR	Yds	SpT
2018	Arizona	2	0	0	0	0	0.0	0	0	0	0	0	-	0	0	0	0	0	0
2020	Arizona	11	3	18	14	4	0.0	0	0	0	0	0	-	0	6	0	0	0	4
2020	DET/MIN	9	3	19	18	1	0.0	0	0	0	0	0	-	0	0	0	0	0	0
NFL Totals 22			6	37	32	5	0.0	0	0	0	0	0	-	0	6	0	0	0	4

Single-Game Highs

Tackles - 4 (Twice, last at L.A. Rams 12/29/19)

Passes Defensed - 3 at Seattle (12/22/19)

Special Teams Tackles - 1 (Four times, last at L.A. Rams

12/29/19)



2 JONES

WIDE RECEIVER • 6'3" • 220 LBS • COLLEGE: ALABAMA

ACQUIRED: TRADE (ATL) - 2021 • NFL EXPERIENCE (NFL/TITANS): 11/1

HOMETOWN: FOLEY, ALA.

GAMES PLAYED/GAMES STARTED: 135/134 (PLAYOFFS: 8/8)



Pro Bowl: 2012, 2014, 2015, 2016, 2017, 2018, 2019

PRO: The Titans acquired perennial Pro Bowl wide receiver Julio Jones in a trade with the Atlanta Falcons during the 2021 offseason. The 6-foot-3-inch, 220-pounder brings a complete skill set to his position, excelling in route running, making contested catches, producing yards after the catch, and even blocking. The seven-time Pro Bowler and two-time first-team All-Pro selection eclipsed 12,000 career receiving yards faster than any other player in NFL history shattering Hall of Famer Jerry Rice's old mark and is the NFL's all-time leader in receiving yards per game. Jones entered the league as the sixth overall pick in the 2011 NFL Draft out of Alabama and spent his first 10 NFL seasons with the Falcons where he ranks as the franchise's all-time leader in career receptions and receiving yards.

CAREER HIGHLIGHTS:

- In his first 10 seasons, Jones established himself as one of the premier receivers in NFL history with 848 receptions for 12,896 yards and 60 touchdowns, while playing in 135 games with 134 starts.
- Jones eclipsed 12,000 receiving yards in 125 career games, surpassing Pro Football Hall of Famer Jerry Rice (142 games) as the fastest player to reach 12,000 receiving yards in NFL history.
- Among players who have appeared in at least 100 career games, Jones is the NFL's all-time leader with an average of 96.2 receiving yards per game.
- Jones is a true gamebreaker having scored seven touchdowns of 60 or more yards and 12 touchdowns of 40 or more yards in his career.
- Jones has recorded 58 career 100-yard receiving games which is fourthmost in NFL history and 19 games with 10 or more catches in his career.
- Jones has 18 career games with 10+ catches and 100+ receiving yards in a game which ranks third in NFL since 2000, trailing only Andre Johnson (21) and Antonio Brown (19).
- Jones is a seven-time Pro Bowl selection (2012, 2014-19) and two-time Associated Press first-team All-Pro (2015-16).
- Jones is the Atlanta Falcons all-time leader in career receptions (848) and receiving yards (12,896).
- In 2018, Jones led the NFL with 1,677 yards on 113 receptions with eight touchdowns and was named a second-team All-Pro by the Associated Press.
- In 2017, Jones posted 1,444 yards on 88 receptions with three touchdowns. He joined Marvin Harrison as the only players in NFL history to record four straight seasons with 80 catches and 1,400 yards.
- In 2016, Jones was named a first team All-Pro by the Associated Press after finishing second in the NFL and leading the NFC with 1,409 receiving yards.
- In 2015, Jones posted one of the best seasons by a receiver in NFL history after leading the NFL with 1,871 receiving yards and tying for the NFL lead with 136 receptions. His final numbers ranked second all-time in receiving yards for a season and tied for second all-time in receptions for a season in NFL history. Was selected first team All-Pro by the Associated Press
- In 2014, Jones was named to the Pro Bowl after recording 104 catches for 1,593 receiving yards, which both ranked third in the NFL.

TITANS TIDBITS:

- Jones credits his mother, Queen Mavin, as the largest influence in his life as she never let him quit at anything.
- Since joining the NFL in 2011, Jones has worked and volunteered with numerous organizations such as the Wounded Warrior Project, Locks for Love, Huddle Up for Miracles, while also participating in numerous leaguewide initiatives such as My Cause My Cleats and Salute to Service.

• Jones was a standout track athlete in high school. He was named the 2006–07 Gatorade Track & Field Athlete of the Year in the state of Alabama after becoming the state champion in the long jump (24–2) and triple jump (47–5) in both 2006 and 2007.

CAREER TRANSACTIONS:

- The Foley, Ala., native was selected by the Atlanta Falcons in the first round (sixth overall) of the 2011 NFL Draft.
- Traded by the Falcons along with a 2023 sixth-round draft pick to the Titans for a 2022 second-round draft pick and a conditional 2023 fourth-round draft pick on June 9, 2021.

SEASON RECAPS:

2020 (9/9 - Atlanta): Started nine games and amassed 51 receptions for 771 yards with three touchdown catches. Was inactive for six games, including the final four contests. Finished the season with 848 career catches, surpassing Roddy White for the most career receptions (808) in Falcons franchise history.

- Against Seattle (9/13), notched nine catches for 157 yards in the season opener.
- At Minnesota (10/18), collected eight receptions for 137 yards with two touchdowns. Scored on touchdown receptions of 20 and 40 yards in the win
- At Carolina (10/29), snared seven passes for 137 yards, marking his 58th career 100-yard receiving game, ranking him fourth all-time in NFL history for 100-yard receiving games, trailing only Jerry Rice (76), Randy Moss (64) and Marvin Harrison (59).

2019 (15/15 - Atlanta): Selected to the Pro Bowl for the sixth consecutive and seventh overall season. Started all 15 games he played and recorded 99 receptions for 1,394 yards with six touchdowns. Was inactive for one contest. Surpassed 1,000 yards for the sixth consecutive year which tied the Falcons franchise record for most consecutive seasons with 1,000 receiving yards (Roddy White, 2007-2012). Eclipsed 12,000 career receiving yards, becoming the fastest player to do so by accomplishing the feat in 125 games (Jerry Rice, 142 games).

- Against Philadelphia (9/15), posted five receptions for 106 yards, including a four-yard touchdown reception and a 54-yard touchdown grab.
 Passed Roddy White (10,863) for the most receiving yards in franchise history.
- At Indianapolis (9/22), totaled eight catches for 128 yards with a 10-yard touchdown grab in the fourth quarter.
- Against Tennessee (9/29), posted four catches for 52 yards. His first catch of the day, a 20-yarder in the first quarter, put him at 11,016 career receiving yards in 115 games, the fastest a player has accomplished the 11,000-yard receiving feat in NFL history.
- Against Seattle (10/27), recorded 10 catches for 152 yards.
- Against Carolina (12/8), tallied five receptions for 66 yards, surpassing 1,000 yards for the sixth consecutive year which tied the Falcons franchise record for most consecutive seasons with 1,000 receiving yards (Roddy White, 2007-2012).
- At San Francisco (12/15), collected a season-best 13 receptions for 134 yards with two touchdowns. Snared a five-yard touchdown in the second quarter and hauled in the game-winning five-yard touchdown catch from Matt Ryan with two seconds remaining in the game for a 23-22 victory.
- Against Jacksonville (12/22), registered 10 receptions for 166 yards, marking his 55th career 100-yard receiving game. Jones surpassed 12,000 career receiving yards in the contest, becoming the fastest player to do

so by accomplishing the feat in 125 games. Hall of Famer Jerry Rice previously held the record of 142 career games.

2018 (16/16 - Atlanta): Named to the Pro Bowl for the fifth consecutive season (sixth overall) after leading the NFL with 1,677 yards on 113 receptions with eight touchdowns. Named a second-team All-Pro by the Associated Press. Started all 16 games and eclipsed the 1,000-yard receiving mark for the fifth straight season. Became the fastest wide receiver to reach 10,000 career receiving yards in NFL history in just 104 games, surpassing Calvin Johnson's previous record (115 games). Reached 47th career 100-yard receiving game to surpass Randy Moss (45) for most 100-yard receiving games in first eight seasons. Became the fourth receiver in NFL history to have 100 receptions and 1,500 yards in three seasons.

- At Philadelphia (9/6), posted 10 receptions for 169 yards. Set a Falcons franchise record with his 40th career 100-yard receiving game surpassing Roddy White (39).
- Against Cincinnati (9/30), hauled in nine catches for 173 yards.
- At Pittsburgh (10/7), registered five catches for 62 yards in his 100th career regular season game. His 9,618 receiving yards is the most through a player's first 100 games in NFL history.
- At Washington (11/4), snared seven passes for 121 yards with a 35-yard touchdown reception in the fourth quarter.
- At Cleveland (11/11), grabbed seven receptions for 107 yards with a oneyard touchdown catch.
- Against Dallas (11/18), tallied six catches for 118 yards with a game-tying 34-yard touchdown reception from Matt Ryan late in the fourth quarter.
- At New Orleans (11/22), snared a season-high 11 receptions for 147 yards, eclipsing the 100-yard receiving mark for the sixth consecutive contest.
- At Green Bay (12/9), posted eight catches for 106 yards with two touchdowns. Hauled in touchdown receptions of 16 and 12 yards from Matt Rvan.
- Against Arizona (12/16), registered six receptions for 82 yards with a 21-yard scoring catch. Posted his 100th reception of the season, becoming the 10th player in NFL history with three 100-catch seasons.
- At Tampa Bay (12/30), snared nine passes for 138 yards with a 19-yard touchdown grab.

2017 (16/16, 2/2 - Atlanta): Named to the Pro Bowl for the fourth consecutive season (fifth overall). Started all 16 games and compiled 1,444 yards on 88 receptions with three touchdowns, eclipsing the 1,000-yard receiving yards mark for the fourth straight season. Joined Marvin Harrison as the only players in NFL history to record four straight seasons with 80 catches and 1,400 yards. Became the fastest player to reach 8,000 receiving yards since the 1970 NFL-AFL merger, accomplishing the feat in 85 games. Set an NFL record for most receptions (563) and receiving yards (8,649) in a player's first 90 games. Caught 18 passes for 195 yards with a touchdown during the postseason.

- At Chicago (9/10), pulled in four catches for 66 yards in the seasonopening win and in the process reached 500 career receptions in his 80th game to tie Anquan Boldin as the fastest player in NFL history to accomplish that feat.
- At New England (10/22), collected nine catches for 99 yards with a oneyard touchdown grab.
- Against Tampa Bay (11/26), caught 12 passes for 253 yards and two touchdowns in a Week 12 win making him the first player in NFL history to post three games with at least 250 receiving yards. Posted touchdown receptions of 51 and 25 yards in the second quarter.
- At New Orleans (12/24), recorded seven receptions for 149 yards and in the process tied Roddy White's franchise record with his 39th career 100yard game.
- At L.A. Rams (1/6), snared nine passes for 94 yards, including an eightyard touchdown reception from Matt Ryan to seal the victory late in the fourth quarter.
- At Philadelphia (1/13), led the team with nine catches and 101 receiving yards in the divisional playoff.

2016 (14/14, 3/3 - Atlanta): Named a first team All-Pro by the Associated Press for the second straight season and earned his third consecutive Pro Bowl selection (fourth overall) after finishing second in the NFL and leading the NFC with 1,409 receiving yards. Caught 83 passes with six touchdowns, including a 75-yard score. Was the only receiver in the NFL

to average 100 yards per game. Was inactive for two games. Started all three postseason contests and amassed 19 receptions for 334 yards with three touchdowns.

- At Oakland (9/18), hauled in five receptions for 106 yards, including a 21-yard touchdown grab from Matt Ryan in the opening stanza.
- Against Carolina (10/2), named NFC Offensive Player of the Week after setting a franchise record with 300 receiving yards on 12 receptions, including a 75-yard touchdown in a 48-33 win. Became just the fourth player in the Super Bowl era to record 300 receiving yards in a single game. Shattered his own club record of 259 yards set in 2014 and became the only player in the Super Bowl era to post two games with 250+ receiving vards.
- At Seattle (10/16), posted seven catches for 139 yards with a 36-yard touchdown grab from Matt Ryan in the third guarter.
- Against San Diego (10/23), collected nine receptions for 174 yards in an overtime loss.
- At Tampa Bay (11/3), hauled in eight passes for 111 yards with a threeyard touchdown.
- Against Green Bay (1/22), became the first player in NFL history to have two postseason games with at least 180 receiving yards and two touchdowns after catching nine passes for 180 yards with two scores in the NFC Championship game. Snared touchdown receptions of five and 73 yards in the victory.

2015 (16/16 - Atlanta): Earned his second straight Pro Bowl selection (third overall) after leading the NFL with 1,871 receiving yards and tying for the NFL lead with 136 receptions. Named a first team All-Pro selection by the Associated Press. Posted one of the best seasons by a receiver in NFL history finishing second all-time in receiving yards for a season and tied for second all-time in receptions for a season. Joined Steelers wide receiver Antonio Brown as one of two players in NFL history with at least 135 catches and 1,800 yards in a single season. Started all 16 games for the first time in his career. Was named NFC Player of the Month for September after leading the NFL with 34 receptions and 440 yards while adding four touchdowns.

- Against Philadelphia (9/14), earned his first career NFC Player of the Week award in Week 1 after catching nine passes for 141 yards and two touchdowns in Atlanta's Monday night win. Posted the 20th 100-yard game of his career and moved into fifth on the Falcons all-time receiving list, passing Jim Mitchell, with 4,471 yards in his first 50 games.
- At N.Y. Giants (9/20), set a career high with 13 receptions for 135 yards, including a 37-yard catch in the fourth quarter that set up the eventual game winning touchdown. Posted back-to-back 100 yard games for the seventh time in his career.
- At Dallas (9/27), recorded his third straight 100-yard game with 164 yards on 12 receptions and two touchdowns. Hauled in touchdown receptions of two and 45 yards in the second half. Became the first player in NFL history to post 135+ receiving yards in each of a team's first three games in a season. Also set an NFL record for the most catches in the first three games of a season (34).
- At Tennessee (10/25), caught nine passes for 92 yards, including the game-winning eight-yard touchdown reception from Matt Ryan in the third quarter. Became the fifth player in Falcons history to eclipse 5,000 career receiving yards.
- Against Tampa Bay (11/1), posted his fourth 100-yard game of the season, with 162 yards on 12 catches. Scored the game-tying touchdown on an eight-yard pass with 17 seconds remaining to force overtime.
- At San Francisco (11/8), notched his fourth game with 10+ receptions and his fifth 100-yard game after grabbing 10 passes for 137 yards.
- Against Indianapolis (11/22), hauled in nine passes for 160 yards, his third straight 100-yard game and the sixth time he's eclipsed 100 receiving yards in 2015.
- At Tampa Bay (12/6), became the second player in franchise history to post two 100-catch seasons when he caught eight passes for 93 yards.
 Also passed Andre Rison (5,633) for fourth in club history in receiving yards.
- At Jacksonville (12/20), broke Roddy White's single-season receptions record after grabbing nine passes for 118 yards and a touchdown in the win
- Against Carolina (12/27), caught nine passes for 178 yards, including a 70-yard touchdown catch from Matt Ryan in the third quarter. Became the second player in NFL history with at least 125 catches and 1,700 receiving yards in a season, joining Marvin Harrison (2002).
- Against New Orleans (1/3), passed Pro Football Hall of Famer Jerry Rice

for second on the NFL's single season receiving yards list and tied Antonio Brown for second in single season receptions after catching nine passes for 149 yards.

- **2014 (15/15 Atlanta):** Earned his second trip to the Pro Bowl after recording 104 catches for a then franchise-best 1,593 yards, which both ranked third in the NFL. Snared six touchdown catches. Was inactive for one contest.
- Against Tampa Bay (9/18), caught nine passes for 161 yards and two touchdowns. Hauled in scoring strikes of eight and 40 yards from Matt Rvan.
- At N.Y. Giants (10/5), snagged 11 receptions, which tied a previous career high, for 105 yards.
- Against Arizona (11/30), caught 10 passes for a then career-high 189 yards. Added a 32-yard touchdown reception from Matt Ryan in the opening quarter.
- At Green Bay (12/8), set a then Falcons' franchise record with 259 receiving yards on 11 catches while adding a touchdown. His 259 receiving yards was the best performance by any receiver during the 2014 season. Jones also broke Roddy White's franchise record for single-season receiving yards (1,389) in the game.
- At New Orleans (12/21), recorded his third straight 100-yard receiving game, with 107 receiving yards on seven receptions.
- **2013 (5/5 Atlanta):** Started the first five games of the season and caught 41 passes for 580 yards with two touchdowns, including a career-long 81-yard score. Placed on injured reserve on Oct. 10. Led the NFL in receptions and receiving yards prior to his injury.
- Against St. Louis (9/15), set then regular season career-highs with 11 catches and 182 receiving yards with a score. Hauled in a career-best 81-yard touchdown reception from Matt Ryan in the opening quarter.
- 2012 (16/15, 2/2 Atlanta): Played in all 16 games with 15 starts. Earned his first career Pro Bowl selection after recording 79 receptions for 1,198 yards and 10 touchdowns. Posted four 100-yard games and two multi-touchdown games. Combined with Roddy White to form one of the NFL's top receiving tandems posting an NFL-best 2,549 yards on 171 catches with 17 touchdowns. Started both postseason contests and amassed 17 catches for 241 yards with two touchdowns.
- At Kansas City (9/9), registered six catches for 108 yards and two scores in the season-opening victory. Snared touchdown receptions of eight and 14 yards from Matt Ryan.
- At Washington (10/7), notched a season-high 10 receptions for 94 yards with an 18-yard touchdown catch.
- At Philadelphia (10/28), posted five receptions for 123 yards with a touchdown. Registered a 63-yard scoring catch from Matt Ryan in the second quarter.
- Against Dallas (11/4), hauled in five passes for 129 yards.
- At Tampa Bay (11/25), collected six receptions for a season-best 147 yards with a score. Gave the Falcons' a 17-13 lead with an 80-yard touchdown catch from Matt Ryan in the third stanza.
- Against N.Y. Giants (12/16), tallied six catches for 74 yards with two scores. Snared touchdown receptions of 40 and three yards from Matt Ryan in the 34-0 victory.
- Against San Francisco (1/20), registered 11 receptions for 182 yards with two touchdowns in the NFC Championship Game. Set a Falcons' franchise record for the most receiving yards in a playoff game and tied the club's postseason record of 11 catches. Snared touchdown receptions of 46 and 20 yards from Matt Ryan.
- 2011 (13/13, 1/1 Atlanta): Started 13 games as a rookie and set Falcons rookie records with 959 receiving yards and eight receiving touchdowns on 54 receptions. Was inactive for three games. Started his first career postseason contest and caught seven passes for 64 yards. Earned NFL Rookie of the Month honors for December/January after catching 24 passes for 461 yards and six touchdowns in the final five games of the regular season.
- At Chicago (9/11), made his NFL debut and recorded five receptions for 71 yards, including a team-long 32-yard reception.
- At Seattle (10/2), set a season-high with 11 receptions for 127 yards and recorded his second-consecutive 100-yard receiving game. Became the first rookie to post 11-or-more catches in a game since the Broncos' Eddie Royal in 2008.

- Posted back-to-back 100-yard games at Tampa Bay (9/25) in Week 3 and at Seattle (10/2) in Week 4. Became the first Falcons rookie since Alfred Jenkins in 1975 to accomplish that feat and the first NFL rookie to do so since DeSean Jackson in 2008.
- At Indianapolis (11/6), hauled in three passes for a season-best 131 yards, including his first two career touchdowns. Added two carries for 33 yards. Grabbed his first career touchdown on a 50-yard pass from Matt Ryan in the first quarter. Posted an 80-yard touchdown reception from Ryan in the second stanza.
- At Carolina (12/11), registered 104 yards and two touchdowns on three catches, including a 75-yard scoring reception from Matt Ryan late in the fourth quarter. Hauled in the game-winning 17-yard touchdown from Ryan earlier in the final stanza.
- At New Orleans (12/26), logged eight catches for 128 yards, including his third consecutive game with a touchdown. Snagged a 21-yard touchdown from Matt Ryan in the opening quarter.
- Against Tampa Bay (1/1), notched his third multi-touchdown game of the season after recording four catches for 76 yards and two scores. Caught touchdown passes of 17 and 48 yards from Matt Ryan in the opening stanza.

COLLEGE:

- Established himself as one of the premier wide receivers in college football at the University of Alabama. In 40 games, he caught 179 passes for 2,653 yards with 15 touchdowns and accumulated 3,084 all-purpose yards. Decided to forego his senior season and declared for the 2011 NFL Draft.
- When he left school, his 179 receptions ranked second all-time at Alabama, while his 2,653 receiving yards ranked second in school history and his 15 touchdowns tied for fourth in Crimson Tide annals.
- Was a member of the watch lists for the Maxwell Award, given to the nation's top player, and the Biletnikoff Award, given to the nation's top receiver in both his sophomore and junior seasons.
- As a junior (2010), garnered second-team All-American honors and was a first-team All-Southeastern Conference selection. Started all 13 games and led the Tide with 78 receptions for 1,133 yards and seven touchdowns. Also added 135 yards with two scores on eight carries on the ground. Set then single-season school records with 78 receptions and 1,133 receiving yards.
- As a sophomore (2009), started all 13 games and collected 43 receptions for 596 yards with four touchdowns.
- As a true freshman (2008), earned Freshman All-American first-team honors from the Football Writers Association of America and Sporting News. Became the first true freshman wide receiver ever to start in a season opener for the Crimson Tide. Named second team All-SEC, SEC Freshman of the Year and to the SEC Coaches' All-Freshman Team after finishing the regular season with 58 receptions for 924 yards and four touchdowns.
- Majored in criminal justice and environmental science at Alabama.

- Attended Foley (Ala.) High School where he played wide receiver and defensive end.
- Was regarded as the nation's top receiver by Rivals.com, Scout.com and SuperPrep. Was also named the top high school player in the country by Sports Illustrated.
- Concluded his high school career with 194 catches for 3,287 yards with 43 touchdowns while adding three rushing touchdowns, two kickoff return touchdowns, two punt return touchdowns and two fumble returns for scores.
- Was named 2007 "Mr. Football" and Gatorade Player of the Year for the state of Alabama and All-American choice by Parade Magazine, USA Today, EA Sports and Scout.com.
- As a senior, caught 68 passes for 1,181 yards (17.37 avg.) with 16 touchdowns while leading the Lions to a 12-1 overall record, a Region 2 title and an appearance in the state quarterfinals.
- Participated in the high school Under Armour All-America Game, was named a two-time All-America choice by Rivals.com and a two-time All-State selection by the Birmingham News & Alabama Sportswriters Association.
- On Feb. 6, 2008, Jones committed to the Alabama Crimson Tide on National Signing Day, announcing his decision live on ESPNU.
- In addition to football, Jones was a starter on the basketball team and was a standout track athlete.

• Was the state champion in the long jump (24–2) and triple jump (47–5) in both 2006 and 2007. He was named the 2006–07 Gatorade Track & Field Athlete of the Year in the state of Alabama.

- Was the state champion in the high jump (6-6) during the 2007 indoor season and was named an All-county selection in 2005, 2006, and 2007.
- Won Mr. Alabama Track & Field athlete of the year in 2007. Also competed as a sprinter in 2008, and posted a personal-best time of 11.13 seconds in the 100-meter dash at the Class 6A Section 1 Meet, where he placed second.
- Is a two-time recipient of the University of Alabama's Commitment to Academic Excellence Award (2009-10).
- Led community service projects in high school which included Santa America Foundation and local Optimist International Club.
- Follow Jones on Twitter and Instagram at @juliojones_11.
- Born Quintorris Lopez Jones on Feb. 3, 1989 in Foley, Ala.

JULIO JONES' GAME-BY-GAME																			
2011 Atla	2011 Atlanta Falcons RECEIVING							2013 Atlanta Falcons RECEIVING											
Date		Opp.	W/L	P/S	No	Yds	Avg	Lg	TD	Date		Opp.	W/L	P/S	No	Yds	Avg	Lg	TD
Sept 11	@	Chi	L	S	5	71	14.2	32	0	Sept 8	@	NO	L	S	7	76	10.9	22	1
Sept 18		Phi	W	р	2	29	14.5	15	0	Sept 15	_	StL	W	S	11	182	16.5	81t	1
Sept 25	@	ТВ	Ĺ	S	6	115	19.2	49	0	Sept 22	@	Mia	Ĺ	S	9	115	12.8	28	0
Oct 2	@	Sea	W	S	11	127	11.5	45	0	Sept 29	_	NE	L	S	6	108	18.0	49	0
Oct 9	_	GB	Ĺ	S	1	16	16.0	16	0	Oct 7		NYJ	L	S	8	99	12.4	46	0
Oct 16		Car	W	IA						Oct 20		ТВ		Pla	ced on injure	ed reserve on	Oct. 10. 201;	3	
Oct 23	@	Det	W	IA						Totals			1-4	5/5	41	580	14.1	81t	2
Nov 6	@	Ind	W	S	3	131	43.7	80t	2										
Nov 13	_	NO	L	S	2	9	4.5	6	0	2014 Atla	nta F	alcons			R	ECEIVING			
Nov 20		Ten	W	IA	_	•			•	Date		Opp.	W/L	P/S	No	Yds	Avg	Lg	TD
Nov 27		Min	W	S	0	0	-	0	0	Sept 7		NO	W	S	7	116	16.6	27	0
Dec 4	@	Hou	Ĺ	Š	4	68	17.0	26	0	Sept 14	@	Cin	L	S	7	88	12.6	24	1
Dec 11	@	Car	W	S	3	104	34.7	75t	2	Sept 18	_	ТВ	W	S	9	161	17.9	40t	2
Dec 15	_	Jax	W	S	5	85	17.0	29t	1	Sept 28	@	Min	L	S	6	82	13.7	21	0
Dec 26	@	NO	ï	S	8	128	16.0	40	1	Oct 5	@	NYG	Ē	S	11	105	9.5	22	0
Jan 1	0	TB	W	S	4	76	19.0	48t	2	Oct 12	_	Chi	L	S	4	68	17.0	29	0
Totals			10-6	13/13	54	959	17.8	80t	8	Oct 19	@	Bal	Ĺ	S	5	56	11.2	24	0
Playoffs				10/10	• •	000		001	·	Oct 26	0	Det	Ĺ	S	4	58	14.5	22	0
Jan 8	@	NYG	1	S	7	64	9.1	20	0	Nov 9	@	TB	W	S	8	119	14.9	39	0
Totals	•	1410	0-1	1/1	7	64	9.1	20	0	Nov 16	@	Car	W	S	6	59	9.8	11	0
Totals			۷.	.,,	'	04	V.1	20	·	Nov 23	0	Cle	ï.	S	5	68	13.6	24t	1
2012 Atla	nta F	alcons			RF	CEIVING				Nov 30		Ari	W	S	10	189	18.9	41	1
Date	iiia i	Орр.	W/L	P/S	No	Yds	Avg	Lg	TD	Dec 8	@	GB	Ľ	S	11	259	23.5	79	1
Sept 9	@	KC	W	S	6	108	18.0	31	2	Dec 14	•	Pit	Ĺ	IA		200	20.0	7.0	'
Sept 17	•	Den	W	р	4	14	3.5	6	0	Dec 21	@	NO	W	S	7	107	15.3	24	0
Sept 23	@	SD	W	S	5	67	13.4	29	1	Dec 28	0	Car	ï	S	4	58	14.5	20	0
Sept 30	•	Car	W	S	1	30	30.0	30	0	Totals		Qui	6-10	15/15	104	1,593	15.3	79	6
Oct 7	@	Was	W	S	10	94	9.4	29	1	Totals			0-10	13/13	104	1,000	10.0	13	٠
Oct 14	•	Oak	W	S	4	63	15.8	25	0	2015 Atla	nta F	alcons			R	ECEIVING			
Oct 14	@	Phi	W	S	5	123	24.6	63t	1	Date	iita i	Opp.	W/L	P/S	No	Yds	Avg	Lg	TD
Nov 4	•	Dal	W	S	5	129	25.8	48	0	Sept 14		Phi	W	S	9	141	15.7	44	2
Nov 11	@	NO	Ľ	S	4	75	18.8	52	0	Sept 20	@	NYG	W	S	13	135	10.4	37	0
Nov 18	•	Ari	W	S	3	33	11.0	20	0	Sept 27	@	Dal	W	S	12	164	13.7	45t	2
Nov 16	@	TB	W	S	6	147	24.5	80t	1	Oct 4	٣	Hou	W	S	4	38	9.5	19	0
Nov 29	<u> </u>	NO	W	S	5	48	9.6	18	0	Oct 11		Was	W	S	5	67	13.4	20	0
Dec 9	@	Car	Ľ	S	5	66	13.2	21	1	Oct 15	@	NO	Ľ	S	6	93	15.5	30	0
Dec 9	٣	NYG	W	S	6	74	12.3	40t	2	Oct 15	@	Ten	W	S	9	92	10.2	21	1
Dec 10	@	Det	W	S	7	74	10.1	16t	1	Nov 1	٣	TB	VV L	S	12	162	13.5	35	1
Dec 22 Dec 30	w	TB	V V	S	3	56	18.7	28	0	Nov 8	@	SF	L	S	10	137	13.7	54	0
Totals		טו	13-3	16/15		1,198	15.2	80t	10	Nov 22	٣	Ind	Ĺ	S	9	160	17.8	36	0
Playoffs			10-0	10/13	19	1,130	13.4	oot	10	Nov 22 Nov 29		Min	L	S	5	56	11.2	19	0
Jan 13		Sea	W	S	6	59	9.8	21	0	Dec 6	@	TB	L	S	8	93	11.6	25	0
Jan 20		SF	V V	S	11	182	16.5	46t	2	Dec 0	@	Car	Ĺ	S	7	88	12.6	46	0
Totals		OI.	1-1	2/2	17	241	14.2	46t	2	Dec 13	@	Jax	W	S	9	118	13.1	23	1
TOIDIS			1-1	212	17	241	14.2	401	4	Dec 20 Dec 27	٣	Car	W	S	9	178	19.8	70t	1
										Jan 3		NO	V V	S	9	149	16.6	70t 29	0
										Totals		INO	8-8	16/16	136	1,871	13.8	70t	8
										IUIAIS			0-0	10/10	130	1,071	13.0	701	o

						JULI	O JON	ES'	GAN
2016 Atla	nta F	alcons				RECEIVING			
Date	iiia i	Opp.	W/L	P/S	No	Yds	Avg	Lg	TD
Sept 11		TB	L	S	4	66	16.5	25t	1
Sept 18	@	Oak	W	S	5	106	21.2	48	1
Sept 26	@	NO	W	S	1	16	16.0	16	0
Oct 2	_	Car	W	S	12	300	25.0	75t	1
Oct 9	@	Den	W	S	2	29	14.5	20	0
Oct 16	@	Sea	L	S	7	139	19.9	36t	1
Oct 23		SD	L	S	9	174	19.3	50	0
Oct 30		GB	W	S	3	29	9.7	12	0
Nov 3	@	TB	W	S	8	111	13.9	21	1
Nov 13	@	Phi	L	S	10	135	13.5	29	0
Nov 27		Ari	W	S	4	35	8.8	15	0
Dec 4	_	KC	L	S	7	113	16.1	21	0
Dec 11	@	LAR	W	IA					
Dec 18	@	SF	W	IA S	4	60	45.0	22	0
Dec 24	@	Car NO	W	S	4 7	60 96	15.0 13.7	22 23	0 1
Jan 1 Totals		INO	11-5	14/14	83	1,409	17.0	75t	6
Playoffs			11-0	17/17	03	1,403	11.0	731	U
Jan 14		Sea	W	S	6	67	11.2	20	1
Jan 22		GB	W	S	9	180	20.0	73t	2
Feb 5		NE	Ľ	S	4	87	21.8	27	0
Totals			2-1	3/3	19	334	17.6	73t	3
2017 Atla	nta F	alcons				RECEIVING			
Date		Орр.	W/L	P/S	No	Yds	Avg	Lg	TD
Sept 10	@	Chi	W	S	4	66	16.5	25	0
Sept 17		GB	W	S	5	108	21.6	34	0
Sept 24	@	Det	W	S	7	91	13.0	18	0
Oct 1		Buf	L	S	3	30	10.0	16	0
Oct 15	@	Mia	L	S	6	72	12.0	18	0
Oct 22 Oct 29	@	NE NYJ	L W	S S	9	99 74	11.0 24.7	16 53	1
Nov 5	@	Car	L VV	S	6	118	19.7	34	0
Nov 12	•	Dal	W	S	6	57	9.5	24	0
Nov 20	@	Sea	W	S	5	71	14.2	29	0
Nov 26		TB	W	S	12	253	21.1	51t	2
Dec 3		Min	L	S	2	24	12.0	13	0
Dec 7		NO	W	S	5	98	19.6	38	0
Dec 18	@	TB	W	S	3	54	18.0	29	0
Dec 24	@	NO	L	S	7	149	21.3	44	0
Dec 31 Totals		Car	W 10-6	S 16/16	5 88	80	16.0	27 53	<u> </u>
Playoffs			10-0	10/10	00	1,444	16.4	55	3
Jan 6	@	LAR	W	S	9	94	10.4	27	1
Jan 13	@	Phi	L	S	9	101	11.2	21	0
Totals			1-1	2/2	18	195	10.8	27	1
2018 Atla	nta F	alcons				RECEIVING			
Date		Орр.	W/L	P/S	No	Yds	Avg	Lg	TD
Sept 6	@	Phi	L	S	10	169	16.9	36	0
Sept 16		Car	W	S	5	64	12.8	30	0
Sept 23		NO C:-	L	S	5	96	19.2	58	0
Sept 30 Oct 7	@	Cin Pit	L L	S S	9 5	173 62	19.2 12.4	49 18	0
Oct 14	w	TB	W	S	10	144	14.4	32	0
Oct 14		NYG	W	S	9	104	11.6	19	0
Nov 4	@	Was	W	S	7	121	17.3	35t	1
Nov 11	@	Cle	L	S	7	107	15.3	30	1
Nov 18		Dal	Ĺ	S	6	118	19.7	34t	1
Nov 22	@	NO	L	S	11	147	13.4	21	0
Dec 2		Bal	L	S	2	18	9.0	9	0
Dec 9	@	GB	L	S	8	106	13.3	28	2
Dec 16	@	Ari	W	S	6	82	13.7	22	1
Dec 23 Dec 30	@	Car TB	W W	S S	4	28 138	7.0 15.3	11 37	1 1
Totals	w	וט	7-9	16/16	113	1,677	14.8	58	8

E-BY			E C	DNT.		-050/010			
2019 Atla	ınta F		14//	D/C		ECEIVING	A	1	TD
Date		Opp.	W/L	P/S	No	Yds	Avg	Lg	TD
Sept 8	@	Min	L	S	6	31	5.2	10	1
Sept 15		Phi	W	S	5	106	21.2	54t	2
Sept 22	@	Ind	L	S	8	128	16.0	34	1
Sept 29		Ten	L	S	4	52	13.0	20	0
Oct 6	@	Hou	L	S	3	42	14.0	20	0
Oct 13	@	Ari	L	S	8	108	13.5	22	0
Oct 20		LAR	L	S	6	93	15.5	39	0
Oct 27		Sea	L	S	10	152	15.2	25	0
Nov 10	@	NO	W	S	3	79	26.3	54	0
Nov 17	@	Car	W	S	6	91	15.2	48	0
Nov 24		TB	L	S	5	68	13.6	31	0
Nov 28		NO	L	IA					
Dec 8		Car	W	S	5	66	13.2	38	0
Dec 15	@	SF	W	S	13	134	10.3	28	2
Dec 22		Jax	W	S	10	166	16.6	32	0
Dec 29	@	TB	W	S	7	78	11.1	29	0
Totals			7-9	15/15	99	1,394	14.1	54t	6
2020 Atla	nta F	alcons			RE	CEIVING			
Date		Орр.	W/L	P/S	No	Yds	Avg	Lg	TD
Sept 13		Sea	L	S	9	157	17.4	44	0
Sept 20	@	Dal	L	S	2	24	12.0	19	0
Sept 27		Chi	L	IA					
Oct 5	@	GB	L	S	4	32	8.0	19	0
Oct 11		Car	L	IA					
Oct 18	@	Min	W	S	8	137	17.1	40t	2
Oct 25		Det	L	S	8	97	12.1	28	0
Oct 29	@	Car	W	S	7	137	19.6	28	0
Nov 8		Den	W	S	5	54	10.8	21t	1
Nov 22	@	NO	L	S	2	39	19.5	22	0
Nov 29	_	LV	W	IA					
Dec 6		NO	Ľ	S	6	94	15.7	35	0
Dec 13	@	LAR	Ĺ	IA	-				-
Dec 20	_	TB	Ĺ	IA					
Dec 27	@	KC	Ĺ	IA					
Jan 3	@	TB	ī	IA					

771 15.1 44

3

Jan 3 @ TB L IA

Totals 4-12 9/9 51

				J	ULIO J	ONES'	NFL S	STATIS	TICS					
REGU	LAR SEASOI	N			REC	EIVING				RUSH	IING			
Year	Team	GP	GS	No	Yds	Avg	Lg	TD	Att	Yds	Avg	Lg	TD	
2011	Atlanta	13	13	54	959	17.8	80t	8	6	56	9.3	19	0	
2012	Atlanta	16	15	79	1,198	15.2	80t	10	6	30	5.0	18	0	
2013	Atlanta	5	5	41	580	14.1	81t	2	1	7	7.0	7	0	
2014	Atlanta	15	15	104	1,593	15.3	79	6	1	1	1.0	1	0	
2015	Atlanta	16	16	136	1,871	13.8	70t	8	0	0	-	0	0	
2016	Atlanta	14	14	83	1,409	17.0	75t	6	0	0	-	0	0	
2017	Atlanta	16	16	88	1,444	16.4	53	3	1	15	15.0	15	0	
2018	Atlanta	16	16	113	1,677	14.8	58	8	2	12	6.0	11	0	
2019	Atlanta	15	15	99	1,394	14.1	54t	6	2	-3	-1.5	1	0	
2020	Atlanta	9	9	51	771	15.1	44	3	0	0	-	0	0	
NFL T	otals	135	134	848	12,896	15.2	81t	60	19	118	6.2	19	0	
PLAY	OFFS				REC	EIVING				RUSH	IING			
Year	Team	GP	GS	No	Yds	Avg	Lg	TD	Att	Yds	Avg	Lg	TD	
2011	Atlanta	1	1	7	64	9.1	20	0	1	13	13.0	13	0	
2012	Atlanta	2	2	17	241	14.2	46t	2	1	-1	-1.0	-1	0	
2016	Atlanta	3	3	19	334	17.6	73t	3	0	0	-	0	0	
2017	Atlanta	2	2	18	195	10.8	27	1	1	13	13.0	13	0	
NFL T	otals	8	8	61	834	13.7	73t	6	3	25	8.3	13	0	

Single-Game Highs

Receptions - 13 (Twice, last at San Francisco 10/15/19)

Receiving Yards - 300 vs. Carolina (10/2/16)

Long Reception - 81t vs. St. Louis (9/15/13)

Touchdowns - 2 (13 times, last at Minnesota 10/18/20)

Rushes - 2 at Indianapolis (11/6/11)

Rushing Yards - 33 at Indianapolis (11/6/11)

Long Rush - 19 at Indianapolis (11/6/11)

Additional Career Statistics

Misc. Tackles - 1 (2011), 1 (2012), 1 (2013), 3 (2014), 1 (2015), 2 (2016), 1 (2017), 4 (2018), 3 (2019)

Fumble Recoveries - 1 (2013), 1 (2014), 3 (2015)

Fumble Recovery Touchdown - 1 vs. Washington (10/11/15)

Passes Defensed - 1 vs. Tampa Bay (9/18/14)

Playoff Single-Game Highs

Receptions - 11 vs. San Francisco (1/20/13)

Receiving Yards - 182 vs. San Francisco (1/20/13)

Long Reception - 73t vs. Green Bay (1/22/17)

Touchdowns - 2 (Twice, last vs. Green Bay 1/22/17)

Rushes - 1 (Three times, last at L.A. Rams 1/6/18)

Rushing Yards - 13 (Twice, last at L.A. Rams 1/6/18)

Long Rush - 13 (Twice, last at L.A. Rams 1/6/18)

Additional Career Playoff Statistics

Interceptions - 1 vs. Seattle (1/13/13)
Passes Defensed - 1 vs. Seattle (1/13/13)



66 KEMP

TACKLE • 6'6" • 317 LBS • COLLEGE: VALDOSTA STATE

ACQUIRED: FREE AGENT - 2020 • NFL EXPERIENCE (NFL/TITANS): 1/1

HOMETOWN: ATLANTA, GA.

GAMES PLAYED/GAMES STARTED: 0/0 (PLAYOFFS: 0/0)



PRO: The Titans signed Brandon Kemp as a rookie free agent following the 2020 NFL Draft. He spent his entire rookie campaign on the team's practice squad. The 6-foot-6-inch, 317-pounder appeared in 41 games with 38 starts at tackle over four seasons at Valdosta State (2016-19). A native of Atlanta, Ga., he earned all-conference recognition in three of his four collegiate seasons.

CAREER TRANSACTIONS:

- The Atlanta, Ga., native was signed by the Titans as a rookie free agent on May 7, 2020.
- Waived by the Titans on Sept. 5, 2020 and signed to the team's practice squad the next day.
- Re-signed by the Titans on Jan. 11, 2021.

SEASON RECAPS:

2020 (0/0): Spent the entire season on Tennessee's practice squad.

COLLEGE:

- In four seasons at Valdosta State (2016-19), appeared in 41 games with 38 starts at tackle.
- As a senior (2019), started all 11 games at tackle. Earned D2CCA second team All-America and first team all-conference recognition.
- As a junior (2018), saw action in 12 games with 11 starts at tackle. Named second team all-conference after helping lead the Blazers to the first undefeated season in school history and the fourth national title in program history.

- As a sophomore (2017), played in seven games with five starts at tackle.
- As a redshirt freshman (2016), started all 11 games at tackle. Named first team all-conference and first team all-region.
- · Redshirted in 2015.
- Graduated from Valdosta State in December 2019 with a degree in organizational communications.

PERSONAL:

- Attended Columbia (Ga.) High School where he helped lead the Eagles to a spot in the Georgia Class AAAA state playoffs.
- Son of Priscilla Settles.
- · Has three sisters.
- Follow Kemp on Instagram @bkemp____
- Born Brandon Kemp on Jan. 18, 1997 in Atlanta, Ga.


BRANDON KEMP'S NFL STATISTICS

REGULAR SEASON

 Year
 Team
 GP
 GS

 2020
 Tennessee
 Practice Squad

 NFL Totals
 0
 0



6 KERN

PUNTER • 6'2" • 214 LBS • COLLEGE: TOLEDO

ACQUIRED: WAIVERS - 2009 (DEN) • NFL EXPERIENCE (NFL/TITANS): 14/13

HOMETOWN: GRAND ISLAND, N.Y.

GAMES PLAYED/GAMES STARTED: 205/0 (PLAYOFFS: 6/0)



Pro Bowl: 2017, 2018, 2019



Captain: 2020

PRO: Since joining the Titans in 2009, Brett Kern has placed his name at the very top of most of the franchise's leaderboards at his position. He passed Craig Hentrich (861 punts) in 2020 as the organization's alltime leading punter and finished the season with 876 punts in a Titans uniform. He also concluded 2020 as the team's all-time career leader in gross punting average (45.9 yards), net punting average (40.8) and punts placed inside the 20 (355). Kern owns the top eight net punting seasons in franchise history and six of the team's top eight gross punting seasons. With 183 career games with the Titans through 2020, Kern ranked fourth in franchise history behind Bruce Matthews (296), Elvin Bethea (210) and Brad Hopkins (194). Kern's total is the most for any player during the franchise's "Titans era" (since 1999). When Kern was placed on injured reserve during the 2020 season, it ended his consecutive games played streak ended at 199 games, including his career with the Titans and Denver Broncos. His streak with the Titans ended at 177 consecutive games played, finishing as the second-longest streak in franchise history behind Bruce Matthews' 232 consecutive games from 1987 to 2001. Kern was named to three consecutive Pro Bowls from 2017 to 2019 and earned first team Associated Press All-Pro honors for the first time in 2019. Kern also has served as the team's holder on field goal and extra point attempts for his entire tenure. The University of Toledo product was acquired by the Titans during the 2009 season when he was claimed off waivers from the Denver Broncos.

CAREER HIGHLIGHTS:

- In 2020, Kern punted 37 times for a 45.8 gross average and a 41.5-yard net average with 22 punts placed inside the 20. Since the 1991 season, his 59.5 percent of punts placed inside the 20 in 2020 was the best of any player with at least 30 punts in a season.
- In 2019, Kern was named to the Pro Bowl for the third consecutive season, and he earned first-team Associated Press All-Pro honors for the first time in his career. His 37 punts inside the 20 led the NFL, and his 43.1-yard net average ranked second in team history.
- In 2018, Kern was named to the Pro Bowl for the second consecutive season. His 39 punts inside the 20-yard line on 74 attempts established a franchise record and a career high. He finished the season with a careerlong streak of 16 consecutive punts placed inside the 20, including every punt in the final three games of the season.
- In 2017, Kern's gross punting average (49.7) ranked eighth in NFL history and was the highest of any player since 2012. His net punting average (44.6) ranked second in NFL history. He was named to his first career Pro Bowl and was selected second-team Associated Press All-Pro after leading the NFL with a career-high and franchise-best 49.7 gross average and a career-best and franchise-high 44.6 net average.
- In 2016, Kern placed 41.6 percent of his punts inside the opponent's 20-yard line (32 of 77), which at the time ranked second in his career (42.2 in 2009).
- In 2015, Kern launched a career-high tying 88 punts to become the second-leading punter (career punts) in franchise history. He placed a then-career-high 34 punts inside the 20 with only one touchback (career low). He also accomplished a first-of-its-kind feat, becoming the first punter in NFL history to record 80 or more punts, a net average of 40 yards, and one or zero touchbacks in a single season.
- In 2014, Kern booted 88 total punts for a gross average of 46.8 yards and a net average of 40.8 yards, which broke his own single-season team record (40.4-yard net average in 2012).
- In 2013, Kern established then-career benchmarks with 32 punts inside the 20-yard line and only two touchbacks.
- · Kern arguably had his most productive season in 2012 when he ranked

fifth in the AFC with what at the time was a franchise record and career-best 47.6 gross punt average. He also finished ninth in the AFC with a then-franchise record 40.4 net punting average.

- In 2009, Kern's combined average of 45.5 yards per punt with the Titans and Broncos ranked eighth in the NFL.
- In 2008, Kern ranked fifth in the league with a 46.7-yard punting average and was named to the All-Rookie team by Pro Football Weekly/PFWA and the Sporting News.

TITANS TIDBITS:

- Kern's father, Cal, is a former professional soccer goalie.
- Kern is an avid golfer that sports a +1 handicap. He picked the game up late in his high school years and caddied for three summers at Inverness Golf Club while in college. The course is located in Toledo, Ohio, and has hosted PGA and NCAA Championships. In 2011, Kern competed in The Vinny, a local golf fundraising tournament hosted by singers Vince Gill and Amy Grant, and finished fourth in the event.

CAREER TRANSACTIONS:

- The Grand Island, N.Y., native was originally signed by the Denver Broncos as a rookie free agent on April 28, 2008.
- Claimed by the Titans off waivers from the Broncos on Oct. 27, 2009.

SEASON RECAPS:

2020 (13/0, 1/0 - Tennessee): Played in 13 games and notched 37 punts for 1,685 yards (45.8 avg.) with 22 kicks placed inside the 20-yard line. Placed on injured reserve on Nov. 7 and missed three games. Activated from injured reserve designated to return on Nov. 28. Played as a reserve in the postseason contest and punted five times for 228 yards (45.6 avg.) with four kicks placed inside the 20-yard line. Became the seventh player in franchise history to play in 12 seasons with the organization. Ranks as the franchise's all-time leader with 876 punts. Has appeared in 183 games with the Titans, which ranks fourth on the team's all-time career games played list. Registered 13 punts of 50 or more yards in 2020. Passed Craig Hentrich (1777 games) for fourth place on the franchise's career games played list at Indianapolis (11/29/20). Set a franchise record and a career-high with a 60.5-yard gross average against Pittsburgh (10/25/20). Appeared in his 200th NFL regular season game and became the franchise's all-time leader in punts at Indianapolis (11/29/20).

- At Denver (9/14), punted four times for 204 yards (51.0 avg.) with a long punt of 66 yards. Flipped field position by booming a 66-yard punt to the Denver three-yard line early in the second quarter.
- Against Jacksonville (9/20), punted three times for 122 yards (40.7 avg.) with all three kicks placed inside the 15-yard line. Pinned the Jaguars deep in their own territory with a 34-yard punt that was downed by Chris Milton at the Jacksonville six-yard line early in the second quarter. Boomed a 56-yard punt to the Jaguars' 15-yard line in the final quarter. Placed a 31-yard punt that was fair caught at the 11-yard line in the final stanza.
- Against Buffalo (10/13), punted three times for 128 yards (42.7 avg.) with all three punts placed inside the 10-yard line. Boomed a 55-yard punt to the Bills 10-yard line in the opening quarter. Placed a 32-yard punt that was fair caught at the Bills' nine-yard line in the second stanza. Pinned the Bills deep in their own territory with a 41-yard punt that was downed by Chris Milton at the Buffalo three-yard line in the third quarter.
- Against Houston (10/18), punted once for 54 yards, his fewest punts in a game since he punted once at Dallas (11/5/18).
- Against Pittsburgh (10/25), recorded four punts for 242 yards, establishing a franchise record and career-high 60.5 gross avg. with one kick placed inside the 20-yard line. His 60.5-yard gross average ranked third in the

NFL since 1970.

- At Indianapolis (11/29), returned to the lineup for his 200th career regular season contest and punted four times for 160 yards (40.0 avg.) with all four kicks placed inside the 20-yard line. Passed Craig Hentrich (861 punts) for the most punts in franchise history. Nailed a 47-yard punt that went out of bounds at the Colts' 12-yard line in the second quarter. Boomed a 48-yard punt that went out of bounds at the Colts' eight-yard line in the third stanza. Placed a 32-yard punt that was fair caught at the Indianapolis' 13-yard line in the third quarter. Pinned the Colts deep in their own territory with a 33-yard punt to the Indianapolis' six-yard line in the fourth quarter.
- At Jacksonville (12/13), punted four times for 165 yards (41.3 avg.) with four kicks placed inside the 20-yard line. Pinned the Jaguars deep in their own territory with a 37-yard punt to the Jacksonville 13-yard line late in the first quarter. Boomed a 50-yard punt to the Jaguars' 12-yard line on the first play of the fourth quarter.
- At Green Bay (12/27), punted four times for 174 yards (43.5 avg.) with one kicked placed inside the 20-yard line. Boomed a 60-yard punt to the Green Bay 14-yard line late in the fourth quarter.
- Against Baltimore (1/10), punted five times for 228 yards (45.6 avg.) with four kicks placed inside the 20-yard line. His 45.6 net average established a new franchise single-game postseason record. His four punts inside the 20 tied the franchise postseason record. Boomed a 51-yard punt to the Ravens' 18-yard line in the opening quarter. Nailed a 53-yard punt to the Ravens' 18-yard line in the second stanza. Placed a 49-yard punt to the Baltimore seven-yard line in the third quarter.
- 2019 (16/0, 3/0 Tennessee): Named first-team All-Pro by the Associated Press. Selected to his third career Pro Bowl. Led the NFL with 37 kicks placed inside the 20-yard line. Led the AFC with a 47.1 gross avg. and ranked third in the AFC with a 43.1 net avg. Saw action in all 16 games for the 12th consecutive season and punted 78 times for 3,672 yards (47.1 avg.). Completed one of two passes for 11 yards and rushed once for no gain. Played in all three postseason contests and punted 15 times for 729 yards (48.6 avg.). Completed his only postseason pass for 28 yards. Registered 39 punts of 50 or more yards in 2019. Tied the NFL record with eight punts placed inside the 20 at Denver (10/13/19). Became the second player in franchise history to reach 800 career punts with the team at Denver (10/13/19).
- At Cleveland (9/8), punted six times for 277 yards (46.2 avg.) with three kicks placed inside the 20-yard line. Pinned the Browns deep in their own territory with a 46-yard punt that was downed at the Cleveland seven-yard line late in the opening stanza. Flipped field position with a massive 70-yard punt that was downed at the Browns' three-yard line and led to Cameron Wake's safety of Baker Mayfield two plays later.
- At Atlanta (9/29), punted five times for 225 yards (45.0 avg.) with all five kicks placed inside the 20-yard line. It was the seventh time in his career he placed at least five punts inside the 20 in a game. Boomed a 53-yard punt that went out of bounds at the Falcons' 10-yard line early in the second quarter. Pinned Atlanta deep in their own territory with a 50-yard punt that went out of bounds at the Falcons' five-yard line in the third stanza. Placed a 39-yard punt that went out of bounds at the Atlanta 10-yard line late in the third quarter. Pinned the Falcons' at their two-yard line with a 33-yard punt that was downed by Beau Brinkley late in the final quarter.
- At Denver (10/13), punted nine times for 424 yards (47.1 avg.) with a career-best eight kicks placed inside the 20-yard line. Tied the NFL record with eight punts placed inside the 20 in a game. Flipped field position with a 61-yard punt to the Broncos' seven-yard line in the first quarter. Pinned the Broncos deep in their own territory with a 40-yard punt to the Denver 10-yard line in the third quarter. Nailed a 57-yard punt out of bounds at the Denver 15-yard line in the third stanza. Placed a 38-yard punt that was downed by LeShaun Sims at the Broncos' three-yard line in the final quarter.
- Against L.A. Chargers (10/20), punted twice for 84 yards with both kicks being placed inside the 20-yard line. Extended the Titans' opening scoring drive with an 11-yard pass to Kevin Byard on the fake punt on fourth-andeight in the opening stanza.
- Against Tampa Bay (10/27), punted five times for 248 yards (49.6 avg.) with one kick placed inside the 20-yard line. Had one rush for zero yards on a fake field goal. Flipped field position with a 61-yard punt to the Tampa Bay 15-yard line in the third stanza.
- Against Kansas City (11/10), punted four times for 204 yards (51.0 avg.) with two kicks inside the 20-yard line. His 49.8-yard net average was the second-highest net average of his career and tied for the second-highest net average in franchise history. Pinned the Chiefs deep in their own territory with a 41-yard punt that was fair caught at the Kansas City

- eight-yard line late in the opening stanza. Boomed a 56-yard punt to the Chiefs' four-yard line late in the second quarter. Flipped field position with a 65-yard punt to the Kansas City 18-yard line early in the third quarter.
- At Indianapolis (12/1), punted five times for 244 yards (48.8 avg.) with four kicks placed inside the 20-yard line. Pinned the Colts deep in their own territory with a 31-yard punt that was fair caught at the 10-yard line in the second quarter. Boomed a 48-yard punt that downed at the Indianapolis six-yard line late in the second stanza. Flipped field position by blasting a 63-yard punt late in the third quarter. Placed a 37-yard punt that was fair caught at the Colts' 10-yard line in the final quarter.
- At New England (1/4), punted six times for 275 yards (45.8 avg.) with four kicks placed inside the 20-yard line. Pinned the Patriots deep in their own territory with a 44-yard punt to the New England 13-yard line in the third quarter. Placed a 36-yard punt that was downed at the Patriots' seven-yard line in the third quarter. Boomed a 58-yard punt that rolled dead at the New England one-yard line late in the fourth quarter.
- At Baltimore (1/11), punted six times for 315 yards (52.5 avg.) with a touchback. Placed a 32-yard punt to the Ravens' 12-yard line early in the fourth quarter.
- At Kansas City (1/19), punted three times for 139 yards (46.3 avg.) with one kick placed inside the 20-yard line. Flipped field position with a 53-yard punt to the Kansas City 12-yard line in the fourth quarter. Extended the Titans' final touchdown drive with a 28-yard pass to Amani Hooker on a fake punt in the fourth quarter.
- 2018 (16/0 Tennessee): Named to his second consecutive Pro Bowl. Named to the PFWA's All-AFC team. Ranked second in the AFC with a 47.1 gross avg. Ranked second in the AFC with a 41.7 net avg. Set a career-high with 39 punts placed inside the 20-yard line, including a career-best 16 consecutive punts inside the 20 to conclude the season. Punted 74 times for 3,483 yards and collected a special teams tackle. Registered 34 punts of 50 or more yards.
- At Miami (9/9), punted four times for 179 yards (44.8 avg.) with four kicks placed inside the 20-yard line. Flipped field position with a 55-yard punt to the Dolphins' 18-yard line in the second stanza.
- Against Houston (9/16), punted five times for 261 yards (52.2 avg.) with one kick placed inside the 20-yard line. Flipped field position by booming a season-long 62-yard punt to the Texans' seven-yard line early in the third quarter.
- Against Philadelphia (9/30), punted five times for 254 yards (50.8 avg.) with two kicks placed inside the 10-yard line. Registered his first career tackle with a key stop along the sideline in the fourth quarter. Pinned the Eagles deep in their own territory twice in the second quarter with a 48-yard kick that was downed at the Philadelphia five-yard line and a 49-yarder that rolled out of bounds at the Philadelphia three-yard line.
- At Los Angeles Chargers in London (10/21), punted twice for 103 yards (51.5 avg.) with a long of 54 yards. Appeared in his 145th consecutive game with the Titans, the fourth longest streak in franchise history.
- Against New England (11/11), punted five times for 241 yards (48.2 avg.) with two kicks placed inside the 20-yard line. Pinned the Patriots deep in their own territory with a 36-yard punt that was fair caught at the New England nine-yard line in the second quarter. With his 147th consecutive game in a Titans uniform, he passed Craig Hentrich (146) and tied Robert Brazile for third place on the franchise's all-time consecutive games played list.
- At Indianapolis (11/18), punted six times for 296 yards (49.3 avg.) with three kicks placed inside the 20-yard line. Moved into second place on the team's consecutive games played list (148) trailing only Bruce Matthews (232).
- Against Jacksonville (12/6), punted twice for 118 yards (59.0 avg.) with one kick placed inside the 20-yard line. Flipped field position and tied his season long with a 63-yard punt to the Jaguars' 25-yard line in the second quarter. Pinned the Jaguars deep in their own territory with a 56-yard punt to the Jacksonville five-yard line early in the fourth quarter.
- At N.Y. Giants (12/16), punted five times for 220 yards (44.0 avg.) with all five kicks placed inside the 20-yard line on a rainy and windy day.
- Against Washington (12/22), punted four times for 169 yards (42.3 avg.) with all four kicks placed inside the 20-yard line. With his 152nd game in a Titans uniform, passed Benji Olson (152) for ninth place on the team's all-time games played list. Pinned Washington' deep in its own territory with a 40-yard punt to the Washington seven-yard line late in the first quarter. Placed a 49-yard punt that was downed at the' seven-yard line early in the third quarter. Launched a 50-yard punt that went out of bounds at the' 15-yard line with less than 20 seconds to play in the fourth quarter.
- Against Indianapolis (12/30), punted six times for 272 yards (45.3 avg.)

with all six kicks placed inside the 20-yard line. Finished the season with 16 consecutive kicks placed inside the 20-yard line. Pinned the Colts deep in their own territory with a booming 58-yard punt that went out of bounds at the Indianapolis 10-yard line in the opening stanza. Set up the Titans' defensive touchdown by plaing a 56-yard punt that was downed at the Colts' six-yard line in the second quarter. Nailed a 54-yard punt to the Indianapolis seven-yard line in the third stanza.

- 2017 (16/0, 2/0 Tennessee): Named to his first career Pro Bowl and was selected second-team Associated Press All-Pro. Led the NFL with a career-high and franchise-best 49.7 gross average and a career-best and franchise-high 44.6 net average. His gross punting average ranked eighth in NFL history and was the highest of any player since 2012. His net punting average ranked second in NFL history. Registered 42 punts of 50 or more yards in 2017. Posted a career-best 56.8 gross punt average against Seattle (9/24/17). Notched a career-high 50.2 net punt average at Miami (10/8/17). Played in his 150th career game against Indianapolis (10/16/17). Played in his 136th consecutive game with the Titans at San Francisco (12/17/17) and in doing so, passed former linebacker Keith Bulluck (135) and former defensive end Elvin Bethea (135) for fifth place in franchise history for consecutive games played.
- Against Seattle (9/24), punted six times for 341 yards for a career-best 56.8 gross punt average. Boomed three punts of 60 or more yards and placed two kicks inside the 20-yard line. Flipped field position by nailing a 62-yard punt to the Seattle two-yard line in the first quarter.
- At Houston (10/1), punted five times for 246 yards (49.2 avg.) with one kick placed inside the 20-yard line. Flipped field position with a 54-yard punt to the Texans' 14-yard line in the third stanza.
- At Miami (10/8), tied a career-high with 10 punts for a career-best 549 yards (54.9 avg.) while setting a single-game career mark with a 50.2 net avg. Placed four punts inside the 20-yard line. Flipped field position with a 60-yard punt to the Dolphins' 10-yard line in the first quarter. Pinned the Dolphins deep in their own territory with a 48-yard punt that was downed at the Miami three-yard line in the opening stanza. Nailed a 58-yard punt that was fair caught at the Dolphins' 13-yard line in the second stanza. Boomed a season-long 71-yard punt from deep in his own end zone in the third quarter.
- At Cleveland (10/22), punted four times for 208 yards (52.0 avg.) with two kicks placed inside the 20-yard line. Flipped field position with a 55-yard punt to the Browns' 12-yard line in the first quarter. Pinned the Browns deep in their own territory with a 58-yard punt to the Cleveland nine-yard line late in the fourth quarter.
- Against Baltimore (11/5), punted five times for 256 yards (51.2 avg.) with three kicks placed inside the 20-yard line. Pinned the Ravens deep in their own territory with a 56-yard punt that was downed at the Baltimore six-yard line. Placed a 41-yard punt that was fair caught at the Ravens' nine-yard line in the third quarter.
- Against Cincinnati (11/12), punted six times for 339 yards (56.5 avg.) with a season-long kick of 74 yards, the second-longest kick of his career. Flipped field position with a pair of punts (74, 66) in the final stanza.
- At Arizona (12/10), punted six times for 313 yards (52.2 avg.) with two kicks placed inside the 20-yard line. Flipped field position by nailing a 54-yard punt that went out of bounds at the Arizona 12-yard line early in the second quarter.
- At San Francisco (12/17), punted twice for 111 yards (55.5 avg.) with one kick placed inside the 20-yard line. Played in his 136th consecutive game with the Titans. In doing so, he passed former linebacker Keith Bulluck (135) and former defensive end Elvin Bethea (135) for fifth place in franchise history for consecutive games played. Flipped field position with a 59-yard punt that was downed at the San Francisco 13-yard line in the fourth quarter.
- Against Jacksonville (12/31), punted nine times for 383 yards (42.6 avg.) with four kicks placed inside the 20-yard line. Flipped field position with a 70-yard punt to the Jaguars' two-yard line in the third quarter.
- At Kansas City (1/6), punted three times for 131 yards (43.7 avg.) with two kicks placed inside the 20-yard line in his first career postseason game.
 Flipped field position by booming a 57-yard punt in the first stanza.
- **2016 (16/0 Tennessee):** Punted 77 times for 3,402 yards (44.2 avg.) with 32 kicks placed inside the 20-yard line. Registered 19 punts of 50 or more yards.
- At Detroit (9/18), punted three times for 142 yards (47.3 avg.) with one kick placed inside the 20-yard line. Pinned the Lions deep in their own territory with a 37-yard punt that was downed by Cody Riggs at the Lions' one-yard line in the second stanza.

- Against Oakland (9/25), punted six times for 311 yards (51.8 avg.) with three kicks placed inside the 20-yard line. Pinned the Raiders deep in their own territory with a 53-yard punt that was fair caught at the Oakland seven-yard line. Boomed a 40-yard punt that was fair caught at the Raiders' nine-yard line in the second quarter. Pinned the Raiders deep in their own territory with a booming 62-yard punt that went out of bounds at the Oakland 10-yard line in the third quarter.
- Against Cleveland (10/16), punted five times for 225 yards (45.0 avg.) with three kicks placed inside the 20-yard line. Pinned the Browns deep in their own territory with a 29-yard punt that was fair caught at the Cleveland eight-yard line in the second quarter. Launched a 52-yard punt that was downed at the Browns' 11-yard line in the second stanza. Flipped field position with a 46-yard punt that was fair caught at the Browns' six-yard line in the third quarter.
- Against Indianapolis (10/23), punted four times for 188 yards (47.0 avg.) with three kicks placed inside the 20-yard line. Pinned the Colts deep in their own territory with a 29-yard punt that was downed at the Indianapolis seven-yard line in the second quarter. Boomed a 48-yard punt that was downed at the Colts' seven-yard line in the second quarter. Flipped field position with a 62-yard punt in the third quarter.
- Against Green Bay (11/13), punted four times for 166 yards (41.5 avg.).
 Forced a Trevor Davis muffed punt that was recovered by LeShaun Sims in the second quarter.
- At Chicago (11/27), punted four times for 177 yards (44.3 avg.) with two kicks placed inside the 20-yard line. Pinned the Bears deep in their own territory with a 44-yard punt that was fair caught at the Chicago 11-yard line.
- Against Denver (12/11), punted a season-high seven times for 308 yards (44.0 avg.) with three kicks placed inside the 20-yard line. Nailed a 43-yard punt that was fair caught at the Denver six-yard line late in the first stanza. Pinned the Broncos deep in their own territory late in the fourth quarter with a 47-yard punt that was downed by Tre McBride at the Denver two-yard line.
- At Kansas City (12/18), punted four times for 142 yards (35.5 avg.) and limited Tyreek Hill to just three return yards on three punt returns.
- Against Houston (1/1), punted five times for 211 yards (42.2 avg.) with a season-high five punts placed inside the 20-yard line. Boomed a 48-yard punt that went out of bounds at the Houston 10-yard line in the second quarter.
- 2015 (16/0 Tennessee): Totaled 88 punts (tied for fifth place in franchise history), a 47.4-yard gross average (second in franchise history), a 40.3 net average (third in franchise history), a career-high 34 punts inside the 20 (third in franchise history) and only one touchback (career low). Accomplished a first-of-its-kind feat, becoming the first punter in NFL history to record 80 or more punts, a net average of 40 yards, and one or zero touchbacks in a single season. Boomed 42 punts of 50 or more yards in 2015. Placed a career-high seven punts inside the 20-yard line against Houston (12/27/15), which also qualified as the most ever recorded for the franchise (statistic tracked since 1976) and the most by any NFL punter in 2015. The seven punts inside the 20 also tied for the third-highest total in any NFL game since 1976. On his third punt of the day against Houston (12/27/15), passed Jim Norton (522) for second place on the franchise's all-time career punting list. Registered four punts at Tampa Bay (9/13/15) and became the third player in franchise history to reach 450 punts in a Titans/Oilers uniform.
- At Tampa Bay (9/13), punted four times for 189 yards (47.3 avg.) with one kick placed inisde the 20-yard line. Boomed a 57-yard punt in the second quarter. Pinned the Browns deep in their territory with a 38-yard punt that was downed at the two-yard line in the third quarter.
- Against Atlanta (10/25), punted seven times for 305 yards (43.6 avg.) with five kicks placed inside the 20-yard line. Pinned Atlanta deep in their own territory with a 36-yard punt that was fair caught at the Falcons' 12-yard line. Boomed a 54-yard punt that was fair caught at the Falcons' 15-yard line. Placed a 39-yard punt that was fair caught at the Atlanta 11-yard line in the second quarter. Pinned the Falcons deep in their own territory with a 38-yard punt that went out of bounds at the Atlanta 12-yard line.
- At Houston (11/1), posted seven punts for 349 yards (49.9 avg.) with three kicks placed inside the 20-yard line and a 45.9 net avg. Six of his seven punts went at least 50 yards or pinned the Texans inside the 20. Pinned the Texans deep in their territory with a 39-yard punt that was fair caught at the Houston 10-yard line in the second quarter. Boomed a 55-yard punt that went out of bounds at the Texans' seven-yard line.
- At Jacksonville (11/19), appeared in his 100th game with the Titans and punted five times for 226 yards (45.2 avg.) with two kicks placed inside the

20-yard line.

- At New England (12/20), punted five times for 272 yards (54.4 avg.) with one kick placed inside the 20-yard line. Boomed a 61-yard punt that Danny Amendola later fumbled setting up the Titans' first scoring drive. Boomed a 56-yard punt that went out of bounds at the Patriots' six-yard line in the third quarter.
- Against Houston (12/27), punted a season-high nine punts for 427 yards (47.4 avg.) with a career-high seven kicks placed inside the 20-yard line. Boomed a 58-yard punt to the Texans' six-yard line in the first quarter. Pinned the Texans deep in their own territory with a 31-yard punt that went out of bounds at the Houston five-yard line. Blasted a 59-yard punt to the Texans' six-yard line in the fourth quarter. On his third punt of the day, passed Jim Norton (522) for second place on the franchise's all-time career punting list.
- At Indianapolis (1/3), punted six times for 300 yards (50.0 avg.) with two kicks placed inside the 20-yard line. Pinned the Colts deep in their own territory with a 51-yard punt to the Indianapolis nine-yard line in the opening stanza. Boomed a 52-yard punt that was fair caught at the Colts' eight-yard line in the third quarter.
- **2014** (16/0 Tennessee): Appeared in all 16 games and set a franchise record with a 40.8 net punt average. Punted career-high 88 times for career-best 4,118 yards (46.8 avg.) with 28 kicks placed inside the opponents' 20-yard line. His 46.8 gross average was the third-highest of his career. Boomed 37 punts of 50 or more yards in 2014. Notched a 48.8-yard net average at Baltimore (11/9/14), the third best of his career and the fourth best in team history. Notched a career-long and franchise-tying long 79-yard punt against Indianapolis (12/28/14).
- At Kansas City (9/7), punted six times for 304 yards with three kicks placed inside the 20-yard line. Boomed a 63-yard punt in the first quarter and nailed a 56-yard punt that forced the returner out of bounds at the Chiefs' two-yard line in the second quarter. His 50.7 gross average was his highest since Dec. 30, 2012 (51.0 against Jacksonville), and his 63-yard punt was his longest since a 63-yarder on Sept. 22, 2013 against the Chargers.
- At Indianapolis (9/28), saw action in his 100th career regular season game and punted six times for 265 yards (44.2 avg.) with two kicks placed inside the 20-yard line. Pinned the Colts deep in their own territory with a 35-yard punt that was fair caught at the Indianapolis nine-yard line in the third quarter.
- Against Jacksonville (10/12), punted five times for 249 yards (49.8 avg.) with three kicks placed inside the 20-yard line. Flipped field position by booming a 69-yard punt in the fourth quarter. It was the third-longest punt of his career and his longest since Dec. 2, 2012 against the Houston Texans (70 yards).
- Against Houston (10/26), totaled six punts for a 51.7-yard gross average and a 48.7 net average with two punts placed inside the 20. His net average at the time was the third best of his career and the fourth best in team history (minimum four punts). In the third quarter, he booted a punt that went 62 yards and pinned the Texans on their own two-yard line. His six punts gave him 400 total punts in a Titans uniform. He became the fourth player in franchise history to reach 400 punts, joining Craig Hentrich (861), Jim Norton (519) and Cliff Parsley (429).
- At Baltimore (11/9), punted eight times for 414 yards (51.8 avg.) with a 48.8 net avg. His 48.8-yard net average was the third best of his career and the fourth best in team history. Boomed a 58-yard punt to the Ravens' 18-yard line in the fourth quarter.
- Against N.Y. Giants (12/7), punted six times for 284 yards (47.3 avg.).
 In the third quarter, recorded the 500th punt of his seven-year NFL career.
 He also moved past Cliff Parsley (431 career punts) for third place on the team's all-time career punts list.
- Against N.Y. Jets (12/14), punted six times for 295 yards (49.2 avg.) with three kicks placed inside the 20-yard line. Pinned the Jets deep in their own territory with a 49-yard punt that was fair caught at the New York sevenyard line in the second quarter. Placed a 38-yard punt that was fair caught at the Jets' 10-yard line in the second stanza. On his third punt of the game, which marked his 432nd punt as a member of the Titans, he moved past Cliff Parsley (431 career punts) for third place on the team's all-time punting list.
- Against Indianapolis (12/28), punted seven times for 383 yards (54.7 avg.) with a career-long punt of 79 yards. Three of his kicks were placed inside the 20-yard line. His 79-yarder broke his previous career long of 71 yards (at Miami on Nov. 11, 2012) and tied the franchise record. Jim Norton set the record against Kansas City on Nov. 22, 1964, and it never was equaled until Kern's attempt. Kern punted seven times against the Colts for

a gross average of 54.7 yards per punt, a net average of 46.1 yards per punt and three punts inside the 20. His gross average was the third-highest of his career.

- **2013 (16/0 Tennessee):** Appeared in all 16 games and punted 78 times for 3,386 yards (43.4 avg.). Placed a career-best 32 punts inside the 20-yard line with a career-low two kicks as touchbacks. Set a career-high and a franchise record by placing six punts inside the 20-yard line against Houston (12/29/13). Boomed 24 punts of 50 or more yards in 2013.
- Against San Diego (9/22), punted three times for 140 yards (46.7 avg.) with two kicks placed inside the 20-yard line and a long of 63 yards. Flipped field position with a 63-yard punt that was downed at the Chargers' 17-yard line in the first quarter. Was credited with one rush for zero yards after fumbling a snap in the second quarter. Pinned the Chargers deep in their own territory with a 35-yard punt that was downed at the San Diego 11-yard line in the fourth quarter.
- Against N.Y. Jets (9/29), punted seven times for 293 yards (41.9 avg.) and tied a career-best with four kicks inside the 20-yard line. Boomed a 53-yard punt to the Jets' 15-yard line in the second quarter. Nailed a 50-yard punt to the Jets' 12-yard line early in the third quarter. Pinned the Jets deep in their territory with a 34-yard punt that was downed by Tommie Campbell at the New York one-yard line in the third quarter. Boomed a 54-yard punt to the Jets' 24-yard line in the third stanza.
- Against Arizona (12/15), punted three times for 145 yards (48.3 avg.) with two kicks placed inside the 20-yard line. Pinned the Cardinals deep in their own territory with a 51-yard punt that was downed at the Arizona three-yard line in the second quarter.
- Against Houston (12/29), punted six times for 253 yards (42.2 avg.) and set a franchise record with all six kicks being placed inside the 20-yard line. Pinned the Texans at their own five-yard line with a 38-yard punt late in the third quarter. Boomed a 53-yard punt that was fair caught at the Houston 10-yard line. Nailed a 56-yard punt that went out of bounds at the Texans' nine-yard line.
- **2012** (16/0 Tennessee): Appeared in all 16 games and ranked fifth in the AFC with a franchise record 47.6 gross punt average. Ranked ninth in the AFC with a franchise record 40.4 net punting average. Posted career-highs with 10 punts and 391 punt yards against N.Y. Jets (12/17/12). Ranked third in franchise history with a career-best 49.0 net punting average at Jacksonville (11/25/12). Boomed a career-long 71-yard punt at Miami (11/11/12). Boomed 34 punts of 50 or more yards in 2012.
- Against New England (9/9), punted four times for 209 yards (52.3 avg.) and placed two punts inside the 20-yard line. Flipped field position by booming a 56-yard punt in the opening quarter. Nailed a 54-yard punt to the Patriots' eight-yard line late in the second quarter. Lined up in the back of the end zone and booted a 55-yard punt in the third quarter.
- At San Diego (9/16), punted seven times for a then career-best 361 yards (51.6 avg.). Notched the third-best net punt average in franchise history with a then career-high 48.6 net punt average. Boomed a 63-yard punt to the Chargers' 25-yard line in the second quarter. Nailed a 54-yard punt that was marked out of bounds at the Chargers' 16-yard line in the third quarter.
- At Houston (9/30), punted seven times for 326 yards (46.6 avg.) and placed two kicks inside the 20-yard line. Boomed a 50-yard punt to the Texans' 14-yard line in the first quarter. Pinned the Texans deep in their own territory with a 52-yard punt to the Houston 12-yard line in the second stanza. Placed a 33-yard punt that was downed at the Houston seven-yard line. Blasted a 60-yard punt to the Texans' 14-yard line late in the third quarter.
- Against Pittsburgh (10/11), punted five times for 261 yards (52.2 avg.) with two kicks placed inside the 20-yard line. Boomed a 61-yard punt to the Steelers' 15-yard line in the second quarter. Flipped field position by nailing a 58-yard punt late in the second quarter.
- At Miami (11/11), punted four times for 208 yards (52.0 avg.) with a net avg. of 48.0 yards. Placed three kicks inside the 20-yard line. Boomed a career-long 71-yard punt that rolled out of bounds at the Dolphins' 15-yard line in the first quarter. Nailed a 50-yard punt to the Dolphins' 14-yard line in the second quarter. Placed a 36-yard punt that was downed at the Miami eight-yard line in the fourth quarter.
- At Jacksonville (11/25), punted four times for 201 yards (50.3 avg.) and posted a career-best 49.0 net punting average. The net punting average ranked third in Titans' franchise history.
- Against Houston (12/2), punted six times for 303 yards (50.5 avg.) with two kicks inside the 20-yard line. Boomed a 70-yard punt to flip field position in the first quarter. Pinned the Texans deep in their own territory with a 40-yard punt that was downed at the Houston one-yard line in the

second quarter. Registered a special teams tackle on coverage units.

 Against N.Y. Jets (12/17), punted a career-best 10 times for a career-high 391 yards with four kicks placed inside the 20-yard line. Pinned the Jets deep in their territory with a 44-yard punt that was fair-caught at the New York seven-yard line in the second quarter. Flipped field position with a 43-yard punt that fair-caught at the Jets' eight-yard line in the fourth quarter.

2011 (16/0 – Tennessee): Appeared in all 16 games and set a new franchise record with his 39.4-yard net average, topping Craig Hentrich's previous franchise high of 39.2 yards, set in 1998. Registered a career-high 86 punts for 3,747 yards (43.6 avg.). Set a career-high with 31 punts placed inside the 20-yard line in 2011. Ranked seventh in the AFC with a 39.4-yard net punt avg. Boomed 22 punts of 50 or more yards in 2011.

- Against Baltimore (9/18), punted three times for 119 yards with two punts placed inside the 20-yard line. Nailed a 55-yard punt in the first quarter. Pinned the Ravens deep in their own territory with a 33-yard punt that was downed by Gerald McRath at the Baltimore four-yard line in the opening stanza.
- Against Denver (9/25), punted four times for 176 yards (44.0 avg.).
 Boomed a 62-yard punt in the first quarter. Nailed a 51-yard punt later in the opening stanza. Kept a Titans' scoring drive alive by scooping up an errant snap and racing 21 yards down the right sideline in the second quarter.
- Against Houston (10/23), punted seven times for 319 yards (45.6 avg.) with two kicks inside the 20-yard line. Tallied a 44-yard punt that was downed at the Texans' eight-yard line in the first quarter. Boomed a 54-yard punt in the second quarter that went out of bounds at the Texans' six-yard line. Launched a 53-yard punt early in the third quarter.
- Against Indianapolis (10/30), tied a career-high with eight punts for 330 yards (41.3 avg.). Placed a 30-yard punt that was fair caught at the Colts' 13-yard line late in the first stanza. Boomed a 55-yard punt in the third quarter and a 54-yard punt in the final stanza.
- Against Jacksonville (12/24), punted four times for 172 yards (43.0 avg.) with three kicks placed inside the 20-yard line. Nailed a 47-yard punt that was downed at the Jaguars' three-yard line in the first quarter. Placed a 30-yard punt that was downed at the Jaguars' eight-yard line in the second stanza. Boomed a 51-yard punt that was fair caught at the Jaguars' 16-yard line in the third quarter.
- At Houston (1/1), punted six times for 286 yards (47.7 avg.) and tied a season-best with four kicks placed inside the 20-yard line and a 45.8 net avg. Placed a 35-yard punt that was downed at the Texans' 10-yard line in the first quarter. Nailed a 47-yard punt that was downed at the Texans' three-yard line in the second stanza. Boomed a 58-yard punt in the third quarter. Booted a 52-yard punt that went out of bounds at the Texans' five-yard line in the fourth quarter.

2010 (16/0 – Tennessee): Appeared in all 16 games and finished fifth in the AFC with a 39.1-yard net avg. Registered career-highs with 77 punts, 3,302 yards and 39.1 net avg. Tied a career high with four punts inside the 20-yard line at San Diego (10/31/10). Set new career-high with 352 punt yards at Kansas City (12/26/10). Boomed a career-best 68-yard punt against Philadelphia (10/24/10).

- Against Oakland (9/12), punted four times for 200 yards (50.0 avg.) with two kicks placed inside the 20-yard line. Booted a 37-yard punt that was downed at the Raiders' nine-yard line in the second quarter. Boomed a 59-yard punt in the fourth quarter.
- At N.Y. Giants (9/26), punted five times for 214 yards (42.8 avg.). Placed a 37-yard punt that was downed by Michael Griffin at the Giants' one-yard line, which led to a Titans' safety in the third quarter. Boomed a 55-yard punt in the third quarter.
- At San Diego (10/31), punted six times for 279 yards (46.5 avg.) and tied a career high by placing four punts inside the Chargers' 20-yard line.
 Placed a 35-yard punt that was downed at the San Diego nine-yard line.
 Boomed a 63-yard punt late in the third quarter. Nailed a 48-yard punt that was downed at the Chargers' three-yard line.
- At Houston (11/28), punted seven times for 328 yards (46.9 avg.) with two kicks placed inside the 20-yard line. Boomed a 56-yard punt to the Houston nine-yard line in the first quarter. Nailed a 50-yard punt later in the opening stanza. Booted a 56-yard punt to the Houston 15-yard line in the third quarter.

2009 (6/0 - Denver; 10/0 - Tennessee): In 10 games with Titans, punted 37 times for 1,665 yards with 18 punts placed inside the 20-yard line and ranked fourth in the AFC with a 45.5 gross avg. Appeared in the first six games with the Denver Broncos and punted 27 times for 1,245 yards (46.1

avg.) while placing nine punts inside the 20-yard line.

- Against Dallas (10/4), boomed six punts for 305 yards (50.8 avg.) with two kicks downed inside the 20-yard line. Nailed four punts for a 55.3 average from Denver territory.
- Against Jacksonville (11/1), made his Titans debut and punted four times for 193 yards (48.3 avg.) with three punts placed inside the 20-yard line in the Titans' 30-13 victory. Boomed a 55-yard punt that sailed out of bounds at the Jaguars' seven-yard line in the second quarter. Nailed a 51-yard punt that was downed at the Jaguars' seven-yard line during the final stanza. Perfectly placed a 37-yard punt that was downed at the Jaguars' three-yard line late in the fourth quarter.
- Against Arizona (11/29), punted four times for 184 yards (46.0 avg.) with two kicks placed inside the 20-yard line in the Titans' 20-17 come-frombehind victory. Placed a 38-yard punt that was downed at the Cardinals' 10-yard line in the fourth quarter.
- At Seattle (1/3), punted four times for 214 yards (53.5 avg.), including a career-best 46.5 net avg. and a career-long 67-yard punt in the Titans' season-ending 17-13 victory. Nailed a 56-yard punt to the Seahawks' 19-yard line in the second quarter. Booted a career-best 67-yard punt in the second stanza.

2008 (16/0 - Denver): Appeared in all 16 games and ranked fifth in the league with a 46.7-yard gross punting average that marked the third-best season total by a Bronco in club history (min. 45 punts). Received all-rookie honors from Pro Football Weekly/PFWA and The Sporting News. Punted 46 times for 2,150 yards (46.7 gross / 37.8 net) with 13 punts placed inside the 20-yard line. Tied for the third-fewest touchbacks in the NFL with four, marking the fewest in a season by a Bronco with at least 45 punts since 1997 (Tom Rouen, 4).

- Against San Diego (9/14), punted three times for 161 yards (53.7 avg.)
- Against Tampa Bay (10/5), posted five punts for 248 yards (49.6 avg.) with two kicks placed inside the 20-yard line.
- At N.Y. Jets (11/30), nailed five punts for 214 yards (42.8 avg.) with four kicks inside the 20-yard line.

COLLEGE:

- Played 47 career games at the University of Toledo, punting 189 times for 7,994 yards (42.3 avg.) with 59 punts placed inside the 20-yard line.
- Ranked second in the nation in gross punting average (46.1 yds., 52 punts for 2,399 yards) and was a finalist for the Ray Guy Award (nation's best punter) as a senior.
- Earned third team All-America honors as a senior as the only player from the Mid-American Conference to receive Associated Press All-America honors.
- Named Mid-American Conference's Special Teams Player of the Year as a senior.
- Earned a bachelor's degree in geography from Toledo and posted a 3.38 grade point average while earning CoSIDA second-team academic all-district recognition as a senior.

PERSONAL:

- Married to Tiffany Kern and the couple has a son, Bryce Jeremiah, and two daughters, Anelle Naomi and Quinn Eliana.
- Was a two-time first-team all-state selection at Grand Island High School in Grand Island, N.Y., and averaged 39 yards per punt as a senior and 42.5 yards per punt as a junior.
- Also played basketball and was a long jumper and high hurdler on the track team in high school.
- List of favorites: (movie) "Shooter"; (TV show) "Gold Rush"; (music artist) LeCrae, Thousand Foot Krutch, KB, tobyMac; (school subject) geography; (car) 1969 Dodge Charger; (video game) "FIFA," "Tiger Woods PGA Golf"; (food) spaghetti; and (book) the Bible.
- Follow Kern on Twitter and on Instagram at @brettkern6.
- Born Brett Alan Kern on Feb. 17, 1986, in Grand Island, N.Y.

							BRI	ETT I	(ER	N'S	GAM	E-B	Y-G/	AME							
2008 Den	ver Bronco	os									2012 Ten	nessee Tit	ans								
Date	Орр	W/L	No	Yds	Avg	Net	TB	In 20	Lg	Blk	Date	Орр	W/L	No	Yds	Avg	Net	ТВ	In 20	Lg	Blk
Sept 8 Sept 14	@ Oak SD	W	2	80 161	40.0 53.7	38.5 42.0	0 1	1 1	42 64	0	Sept 9 Sept 16	NE @ SD	L	4 7	209 361	52.3 51.6	45.5 48.6	0 1	2	56 63	0
Sept 21	NO	W	2	105	52.5	37.5	0	0	56	0	Sept 10	Det	W	1	41	41.0	41.0	0	0	41	0
Sept 28	@ KC	L	2	77	38.5	38.0	0	0	51	0	Sept 30	@ Hou	L	7	326	46.6	41.7	0	2	60	0
Oct 5 Oct 12	TB Jax	W	5 4	248 192	49.6 48.0	45.8 39.5	0 1	2	63 52	0	Oct 7 Oct 11	@ Min Pit	L W	6 5	256 261	42.7 52.2	42.8 44.8	0	3 2	53 61	0
Oct 20	@ NE	Ĺ	5	243	48.6	32.0	1	1	62	0	Oct 21	@ Buf	W	3	124	41.3	34.7	1	2	57	0
Nov 2	Mia	L	4	185	46.3	45.0	0	3	61	0	Oct 28	Ind	L	3	130	43.3	39.0	0	1	61	0
Nov 6 Nov 16	@ Cle @ Atl	W	1	29 127	29.0 42.3	24.0 39.3	0	0 1	29 52	0	Nov 4 Nov 11	Chi	L W	6 4	299 208	49.8 52.0	30.0 48.0	1	1	59 71	1 0
Nov 23	Oak	L	2	112	56.0	11.5	0	0	60	0	Nov 25	@ Jax	Ľ	4	201	50.3	49.0	0	1	57	0
Nov 30	@ NYJ	W	5 1	214	42.8	41.4	0	4 0	52	0	Dec 2	Hou	L	6	303	50.5	39.3	0	2	70	0
Dec 7 Dec 14	KC	W L	5	52 241	52.0 48.2	20.0 39.8	0 1	0	52 57	0	Dec 9 Dec 17	@ Ind NYJ	L W	3 10	165 391	55.0 39.1	47.0 36.4	0 1	1 4	57 55	0 0
Dec 21	Buf	L	0	0	0.0	0.0	0	0	0	0	Dec 23	@ GB	L	8	376	47.0	34.4	0	2	54	0
Dec 28 Totals	@ SD	8-8	2 46	2,150	42.0 46.7	34.0 37.8	0	0 13	46 64	0	Dec 30 Totals	Jax	W 6-10	4 81	204 3,855	51.0 47.6	35.8 40.4	0 5	30	55 71	1 2
					40.7	37.0	7	13	04	v	Totals		0-10	01	3,000	47.0	40.4	o o	30	/1	2
2009 Den Date	ver Bronco Opp	os/Tenne W/L	ssee Titan No	is Yds	Avg	Net	ТВ	In 20	Lg	Blk		nessee Tit		No	Vdo	Aug	Not	TD	In 20	l a	DII
Sept 13	@ Cin	W	NO 8	340	42.5	36.4	0	3	5 6	0	Date Sept 8	Opp @ Pit	W/L W	No 5	Yds 208	Avg 41.6	Net 41.4	TB	In 20 4	Lg 55	Blk 0
Sept 20	Cle	W	2	109	54.5	42.5	0	1	57	0	Sept 15	@ Hou	L	8	382	47.8	46.6	0	1	54	0
Sept 27 Oct 4	@ Oak Dal	W	2 6	81 305	40.5 50.8	27.0 41.7	1	0 2	48 62	0	Sept 22	SD	W	3 7	140	46.7	44.3	0	2	63	0
Oct 4	NE NE	W	5	231	46.2	37.8	1	2	64	0	Sept 29 Oct 6	NYJ KC	W L	6	293 272	41.9 45.3	40.9 38.8	0	2	54 56	0
Oct 19	@ SD	W	4	179	44.8	15.5	2	1	50	0	Oct 13	@ Sea	Ĺ	4	140	35.0	31.3	0	1	46	0
Nov 1 Nov 8	Jax @ SF	W	4 5	193 217	48.3 43.4	43.3 44.0	1	3 2	55 57	0	Oct 20 Nov 3	SF @ StL	L W	6 5	263 228	43.8 45.6	43.8 35.0	0	3 1	55 55	0 0
Nov 15	⊌ or Buf	W	3	119	39.7	31.3	0	2	58	0	Nov 3 Nov 10	@ StL Jax	VV L	5 5	219	45.6 43.8	35.0 42.6	0	1	53	0
Nov 23	@ Hou	W	4	176	44.0	41.5	0	2	51	0	Nov 14	Ind	L	3	117	39.0	34.0	0	0	48	0
Nov 29 Dec 6	Ari @ Ind	W	4 2	184 78	46.0 39.0	41.3 39.0	1	2	56 46	0	Nov 24	@ Oak	W	4	163	40.8	29.0	0	1	49	1
Dec 6	StL	W	3	115	38.3	36.3	0	1	54	0	Dec 1 Dec 8	@ Ind @ Den	L L	6 4	222 201	37.0 50.3	32.2 43.5	0	4 0	35 62	0
Dec 20	Mia	W	5	244	48.8	44.0	1	2	59	0	Dec 15	Ari	Ĺ	3	145	48.3	48.3	0	2	51	0
Dec 25 Jan 3	SD @ Sea	L W	3 4	125 214	41.7 53.5	39.7 46.5	0 1	2	46	0	Dec 22	@ Jax	W	3	140	46.7	38.7	1	0	50	0
Totals	₩ Sea	14-2	64	2,910	45.5	38.5	10	27	67 67	0	Dec 29 Totals	Hou	W 7-9	6 78	253 3,386	42.2 43.4	42.2 39.7	0 2	6 32	56 63	<u>0</u>
* First six	games wi	th Denve	r; final 10	games wit	th Tenness	iee									-,						
2010 Teni	nessee Tita	ans									Date	nessee Tit Opp	ans W/L	No	Yds	Avg	Net	ТВ	In 20	Lg	Blk
Date	Орр	W/L	No	Yds	Avg	Net	TB	In 20	Lg	Blk	Sept 7	@ KC	W	6	304	50.7	42.8	0	3	63	0
Sept 12 Sept 19	Oak Pit	W L	4 5	200 244	50.0 48.8	44.5 42.2	0	2 1	60 57	0	Sept 14 Sept 21	Dal	L L	5 4	225 141	45.0 35.3	38.0 25.3	1 2	1 0	54 45	0
Sept 26	@ NYG	W	5	214	42.8	36.6	1	1	55	0	Sept 21	@ Ind	Ĺ	6	265	44.2	41.8	0	2	55	0
Oct 3	Den	L	6	245	40.8	31.5	1	0	60	0	Oct 5	Cle	L	4	188	47.0	34.8	0	1	54	1
Oct 10 Oct 18	@ Dal @ Jax	W	5 2	174 98	34.8 49.0	34.6 50.0	0	2 1	45 51	0	Oct 12 Oct 19	Jax	W L	5 5	249 196	49.8 39.2	39.8 39.0	2	3 2	69 44	0 0
Oct 24	Phi	W	4	192	48.0	44.0	0	0	68	0	Oct 26	Hou	Ĺ	6	310	51.7	48.7	0	2	62	0
Oct 31	@ SD	L	6	279	46.5	44.2	0	4	63	0	Nov 9	@ Bal	L	8	414	51.8	48.8	0	0	58	0
Nov 14 Nov 21	@ Mia Was	L	5 5	209 169	41.8 33.8	37.8 31.4	1 0	2 2	52 51	0	Nov 17 Nov 23	Pit @ Phi	L	4 6	141 294	35.3 49.0	31.8 40.7	0	2 2	51 57	0
Nov 28	@ Hou	Ĺ	7	328	46.9	43.6	0	2	56	0	Nov 30	@ Hou	L	5	294	45.2	41.2	0	2	58	0
Dec 5	Jax	L	2	72	36.0	36.0	0	0	40	0	Dec 7	NYG	L	6	284	47.3	39.2	0	1	55	0
Dec 9 Dec 19	Ind Hou	L W	4 4	165 150	41.3 37.5	41.3 34.5	0	0 2	46 46	0	Dec 14 Dec 18	NYJ @ Jax	L L	6 5	295 203	49.2 40.6	45.3 34.4	0 1	3 1	56 51	0
Dec 15	@ KC	Ľ	8	352	44.0	37.0	1	3	58	0	Dec 18	Ind	Ĺ	7	383	54.7	46.1	1	3	79	0
Jan 2 Totals	@ Ind	L 6-10	5 77	211	42.2 42.9	42.2 39.1	0 4	2 24	48 68	0	Totals		2-14	88	4,118	46.8	40.8	7	28	79	1
			11	3,302	74.3	99.1	-	4	VO	J	2015 Ten	nessee Tit	ans								
2011 Teni Date	nessee Tita Opp	ans W/L	No	Yds	Avg	Net	ТВ	In 20	Lg	Blk	Date Sept 13	Opp @ TB	W/L W	No 4	Yds 189	Avg 47.3	Net 43.0	TB 0	In 20	Lg 57	Blk 0
Sept 11	@ Jax	L	7	291	41.6	34.3	1	2	48	0	Sept 13	@ Cle	L	6	298	49.7	24.0	0	1	55	0
Sept 18	Bal	W	3	119	39.7	38.3	0	2	55	0	Sept 27	Ind	L	5	212	42.4	42.4	0	2	49	0
Sept 25 Oct 2	Den @ Cle	W	4 6	176 237	44.0 39.5	32.3 36.5	0	0 2	62 64	0	Oct 11 Oct 18	Buf Mia	L L	6 3	251 125	41.8 41.7	31.8 39.7	1	3 2	58 61	0
Oct 9	@ Pit	L	4	169	42.3	42.3	0	1	44	0	Oct 18	Atl	L	3 7	305	43.6	39.7 41.9	0	5	54	0
Oct 23	Hou	L	7	319	45.6	42.7	1	2	54	0	Nov 1	@ Hou	L	7	349	49.9	45.9	0	3	60	0
Oct 30 Nov 6	Ind Cin	W L	8 7	330 320	41.3 45.7	34.1 41.6	2 1	2 1	55 54	0	Nov 8 Nov 15	@ NO Car	W L	5 5	253 259	50.6 51.8	46.4 39.6	0	2	56 56	0 0
Nov 13	@ Car	W	5	221	44.2	38.2	1	1	48	0	Nov 19	@ Jax	Ĺ	5	226	45.2	30.0	0	2	56	0
Nov 20	@ Atl	L	5	225	45.0	39.6	0	0	57	0	Nov 29	Oak	L	6	287	47.8	39.7	0	1	60	0
Nov 27 Dec 4	TB	W	3 5	88 239	29.3 47.8	29.3 45.8	0	3 4	41 57	0	Dec 6 Dec 13	Jax ⊚ N∨ I	W L	3 6	133 289	44.3	38.3	0	1 1	51 55	0
Dec 4	NO NO	L	5	226	45.2	37.6	1	1	52	0	Dec 13 Dec 20	@ NYJ @ NE	L	5	272	48.2 54.4	42.8 47.2	0	1	55 61	0
Dec 18	@ Ind	L	7	329	47.0	45.0	0	3	58	0	Dec 27	Hou	L	9	427	47.4	43.3	0	7	60	0
Dec 24 Jan 1	Jax @ Hou	W	4 6	172 286	43.0 47.7	41.8 45.8	0	3 4	51 58	0 0	Jan 3 Totals	@ Ind	2_13	6 88	300 4 175	50.0	47.0	0 1	2	52 61	0 0
Totals	⊌ HUU	9-7	86	3,747	43.6	39.4	7	31	64	0	Totals		3-13	88	4,175	47.4	40.3	1	34	01	U
											I										

						BR	HE.	KER	N'S	GAI	ИЕ-В	Y-G/	AMI	E CC	DNT.						
2016 Ter	nessee Tita	ans									Dec 2	NYJ	W	6	266	44.3	34.6	1	1	53	1
Date	Opp	W/L	No	Yds	Avg	Net	ТВ	In 20	Lq	Blk	Dec 2 Dec 6	Jax	W	2	118	59.0	59.0	0	1	62	0
Sept 11	Min	L	5	231	46.2	38.4	1	1	64	0	Dec 16	@ NYG	W	5	220	44.0	43.6	0	5	57	0
Sept 18	@ Det	W	3	142	47.3	39.7	0	1	54	0	Dec 22	Was	W	4	169	42.3	42.3	0	4	50	0
Sept 25	Oak	L	6	311	51.8	45.5	0	3	62	0	Dec 30	Ind	ï	6	272	45.3	45.3	0	6	58	0
Oct 2	@ Hou	L	5	257	51.4	30.6	1	1	71	0	Totals		9-7	74	3,483	47.1	41.7	3	39	62	1
Oct 9	@ Mia	W	5	175	35.0	17.8	0	3	51	0					-,						
Oct 16	Cle	W	5	225	45.0	43.8	0	3	52	0	2019 Teni	nessee Tita	ans								
Oct 23	Ind	L	4	188	47.0	42.5	0	3	62	0	Date	Орр	W/L	No	Yds	Avg	Net	TB	In 20	Lg	Blk
Oct 27	Jax	W	4	155	38.8	38.8	0	2	44	0	Sept 8	@ Cle	W	6	277	46.2	43.2	0	3	70	0
Nov 6	@ SD	L	4	182	45.5	44.8	0	1	55	0	Sept 15	Ind	L	6	288	48.0	41.0	0	2	61	0
Nov 13	GB	W	4	166	41.5	38.0	0	0	46	0	Sept 19	@ Jax	L	8	372	46.5	40.1	2	4	63	0
Nov 20	@ Ind	L	5	219	43.8	37.4	1	1	57	0	Sept 29	@ Atl	W	5	225	45.0	44.6	0	5	53	0
Nov 27	@ Chi	W	4	177	44.3	43.3	0	2	47	0	Oct 6	Buf	L	6	300	50.0	49.7	0	1	56	0
Dec 11	Den	W	7	308	44.0	38.1	1	3	61	0	Oct 13	@ Den	L	9	424	47.1	41.8	0	8	61	0
Dec 18	@ KC	W	4	142	35.5	34.8	0	0	38	0	Oct 20	LAC	W	2	84	42.0	42.0	0	2	50	0
Dec 24	@ Jax	L	7	313	44.7	43.3	0	3	54	0	Oct 27	TB	W	5	248	49.6	40.6	0	1	61	0
Jan 1	Hou	W	5	211	42.2	41.0	0	5	48	0	Nov 3	@ Car	L	3	139	46.3	42.7	0	0	53	0
Totals		9-7	77	3,402	44.2	38.6	4	32	71	0	Nov 10	KC	W	4	204	51.0	49.8	0	2	65	0
0047.7											Nov 24	Jax	W	3	132	44.0	45.7	0	1	49	0
	nnessee Tita		AI.	V-1-	A	Nat	70	In 00		DII.	Dec 1	@ Ind	W	5	244	48.8	42.4	0	4	65	0
Date	Opp	W/L	No	Yds	Avg	Net	TB	In 20	Lg	Blk	Dec 8	@ Oak	W	2	102	51.0	45.0	0	0	55	0
Sept 10	Oak	L W	4	188	47.0	40.8	1	2	53	0	Dec 15	Hou	L	3	145	48.3	48.3	0	1	52	0
Sept 17	@ Jax		3	125	41.7	40.3	0	2	42	0	Dec 22	NO	L	7	299	42.7	39.7	0	1	55	0
Sept 24 Oct 1	Sea @ Hou	W L	6 5	341 246	56.8 49.2	48.2 48.4	1	1	66 54	0	Dec 29	@ Hou	W	4	189	47.3	41.0	0 2	2 37	58	0
Oct 8	@ Mia	L	10	549	54.9	50.2	0	4	71	0	Totals		9-7	78	3,672	47.1	43.1	2	31	70	0
Oct 16	Ind	W	10	44	44.0	44.0	0	1	44	0	Playoffs	@ NE	W	6	275	45.0	42.0	0	4	E0.	٥
Oct 10	@ Cle	W	4	208	52.0	43.8	1	2	58	0	Jan 4	@ Bal	W	6		45.8 52.5	39.2	4		58	0
Nov 5	Bal	W	5	256	51.2	46.8	0	3	56	0	Jan 11 Jan 19	@ KC	VV	3	315 139	52.5 46.3	39.2 44.0	0	1	63 53	0
Nov 12	Cin	W	6	339	56.5	42.2	2	1	74	0	Totals	⊛ NO	2-1	15	729	48.6	41.3	4	6	63	0
Nov 16	@ Pit		3	142	47.3	39.7	0	0	54	0	Totals		- '	10	123	40.0	41.0	•	٠	00	·
Nov 26	@ Ind	W	3	139	46.3	46.3	0	1	58	0	2020 Teni	nessee Tita	ans								
Dec 3	Hou	W	4	199	49.8	42.5	0	2	59	0	Date	Opp	W/L	No	Yds	Avg	Net	TB	In 20	Lg	Blk
Dec 10	@ Ari	L	6	313	52.2	46.7	0	2	58	0	Sept 14	@ Den	W	4	204	51.0	47.0	0	2	66	0
Dec 17	@ SF	L	2	111	55.5	49.5	0	1	59	0	Sept 20	Jax	W	3	122	40.7	40.7	0	3	57	0
Dec 24	LAR	L	4	145	36.3	35.5	0	2	62	0	Sept 27	@ Min	W	3	143	47.7	41.0	1	1	59	0
Dec 31	Jax	W	9	383	42.6	41.1	0	4	70	0	Oct 13	Buf	W	3	128	42.7	43.0	0	3	55	0
Totals		9-7	75	3,728	49.7	44.6	5	28	74	0	Oct 18	Hou	W	1	54	54.0	54.0	0	0	54	0
Playoffs											Oct 25	Pit	L	4	242	60.5	39.8	0	1	63	0
Jan 6	@ KC	W	3	131	43.7	41.0	0	2	57	0	Nov 1	@ Cin	L	2	72	36.0	26.0	1	1	36	0
Jan 13	@ NE	L	7	316	45.1	41.3	0	2	62	0	Nov 8	Chi	W	IR							
Totals		1-1	10	447	44.7	41.2	0	4	62	0	Nov 12	Ind	L	IR							
	_										Nov 22	@ Bal	W	IR							
	nessee Tita			٧.				1. 44		D.:	Nov 29	@ Ind	W	4	160	40.0	40.0	0	4	48	0
Date	Opp	W/L	No	Yds	Avg	Net	TB	In 20	Lg	Blk	Dec 6	Cle	L	3	138	46.0	45.7	0	0	54	0
Sept 9	@ Mia	L	4	179	44.8	44.5	0	4	55	0	Dec 13	@ Jax	W	4	165	41.3	41.3	0	4	50	0
Sept 16	Hou	W	5	261	52.2	47.2	0	1	62	0	Dec 20	Det	W	1	47	47.0	48.0	0	1	47	0
Sept 23	@ Jax Phi	W	6	280	46.7	41.5	1	3 2	54 50	0	Dec 27	@ GB	L	4	174	43.5	38.5	1	1	60	0
Sept 30 Oct 7	Pni @ Buf	VV L	5 2	254 106	50.8 53.0	38.4 49.0	1	1	58 61	0	Jan 3	@ Hou	W	1	46	46.0	44.0	0	1	46	0
Oct 14	⊕ bui Bal	L	9	375	55.0 41.7	49.0 36.1	0	3	52	0	Totals		11-5	37	1,695	45.8	41.5	3	22	66	0
Oct 14 Oct 21	@ LAC	L	2	103	41.7 51.5	30.1 44.5	0	0	52 54	0	Playoffs	Dal		5	220	AE C	AE C	0	4	E2	0
Nov 5	@ LAC @ Dal	W	1	45	51.5 45.0	38.0	0	1	54 45	0	Jan 10	Bal	0-1	5	228	45.6	45.6	0	4 4	53 53	0 0
Nov 11	₩ Dai	W	5	241	48.2	42.2	0	2	45 55	0	Totals		U-1	5	228	45.6	45.6	U	4	33	U
Nov 18	@ Ind	L VV	6	296	49.3	38.5	0	3	58	0											
Nov 26	@ Hou	Ĺ	6	298	49.7	43.5	0	2	59	0											
1407 20	© I IUU	_	U	230	₹3.1	70.0	U	4	JJ	U	l										

			BRE	IT KER	N'S N	FL ST	ATISTIC	cs				
REGUI	AR SEASON			P	UNTING							
Year	Team	GP	No.	Yds	Avg	Ret	Yds	TB	In	Lg	Blk	Net
2008	Denver	16	46	2,150	46.7	28	330	4	13	64	0	37.8
2009	Denver/Tennessee	16	64	2,910	45.5	27	249	10	27	67	0	38.5
2010	Tennessee	16	77	3,302	42.9	35	214	4	24	68	0	39.1
2011	Tennessee	16	86	3,747	43.6	36	221	7	31	64	0	39.4
2012	Tennessee	16	81	3,855	47.6	39	405	5	30	71	2	40.4
2013	Tennessee	16	78	3,386	43.4	35	210	2	32	63	1	39.7
2014	Tennessee	16	88	4,118	46.8	43	350	7	28	79	1	40.8
2015	Tennessee	16	88	4,175	47.4	47	605	1	34	61	0	40.3
2016	Tennessee	16	77	3,402	44.2	36	347	4	32	71	0	38.6
2017	Tennessee	16	75	3,728	49.7	40	286	5	28	74	0	44.6
2018	Tennessee	16	74	3,483	47.1	33	296	3	39	62	1	41.7
2019	Tennessee	16	78	3,672	47.1	30	269	2	37	70	0	43.1
2020	Tennessee	13	37	1,695	45.8	13	100	3	22	66	0	41.5
NFL To	otals	205	949	43,623	46.0	442	3,882	57	377	79	5	40.5

PLAYO	DFFS			Р	UNTING							
Year	Team	GP	No.	Yds	Avg	Ret	Yds	TB	In	Lg	Blk	Net
2017	Tennessee	2	10	447	44.7	5	35	0	4	62	0	41.2
2019	Tennessee	3	15	729	48.6	3	30	4	6	63	0	41.3
2020	Tennessee	1	5	228	45.6	0	0	0	4	53	0	45.6
NFL To	otals	6	30	1404	46.8	8	65	4	14	63	0	42.0

Single-Game Highs

Punts - 10 (Twice, last at Miami 10/8/17)

Yards - 549 at Miami (10/8/17)

Gross Avg. - 60.5 vs. Pittsburgh (10/25/20)

Net Avg. - 50.2 at Miami (10/8/17)

Long Punt - 79 vs. Indianapolis (12/28/14)

In20 - 8 at Denver (10/13/19)

Additional Statistics

Rushing - 1 rush for 21 yards vs. Denver (9/25/11); 1 for 0 yards vs. Tampa Bay (10/27/19)

Pass Attempts - 1 for 1 for 11 yards vs. L.A. Chargers

(10/20/19); 0 for 1 vs. Houston (12/15/19)

Tackles - 1 (2012), 1 (2018)

Playoff Single-Game Highs

Punts - 7 at New England (1/13/18)

Yards - 316 at New England (1/13/18)

Gross Avg. - 52.5 at Baltimore (1/11/20)

Net Avg. - 45.6 vs. Baltimore (1/10/21)

Long Punt - 63 at Baltimore (1/11/20)

In20 - 4 (Twice, last vs. Baltimore 1/10/21)

Additional Playoff Statistics

Pass Attempts - 1 for 1 for 28 yards at Kansas City (1/19/20); 0 for 1 vs. Pittsburgh (10/25/20)

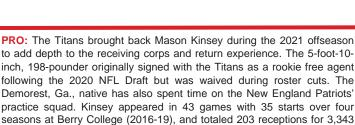


12 MASON KINSEY

WIDE RECEIVER • 5'10" • 198 LBS • COLLEGE: BERRY COLLEGE ACQUIRED: FREE AGENT - 2021 • NFL EXPERIENCE (NFL/TITANS): 1/1

HOMETOWN: DEMOREST, GA.

GAMES PLAYED/GAMES STARTED: 0/0 (PLAYOFFS: 0/0)



TITANS TIDBITS:

 At Berry College, Kinsey's career receptions (203), receiving yardage (3,343) and receiving touchdowns (50) all rank first in school history, and his career receiving yardage and touchdowns set Southern Athletic Association records.

yards and 50 touchdowns, all of which rank first in program history.

CAREER TRANSACTIONS:

- The Demorest, Ga., native originally signed with the Titans as a rookie free agent following the 2020 NFL Draft.
- · Waived by the Titans on Sept. 5, 2020.
- Signed by the New England Patriots to the team's practice squad on Sept. 8, 2020.
- Waived by the Patriots on Oct. 1, 2020.
- Signed by the Patriots to the team's practice squad on Oct. 19, 2020.
- Waived by the Patriots on Nov. 18, 2020.
- Signed by the Titans on Jan. 21, 2021.

SEASON RECAPS:

2020 (0/0 - New England): Spent a portion of the season on the Patriots' practice squad.


COLLEGE:

- Appeared in 43 games with 35 starts over four seasons at Berry College (2016-19). Totaled 203 receptions for 3,343 yards and 50 touchdowns, all of which rank first in program history. His career receiving yardage and touchdowns set Southern Athletic Association records. Added 16 kick returns for 406 yards with one score and 17 punt returns for 181 yards.
- As a senior (2019), started all 11 games and caught 65 passes for 1,221 yards and 16 touchdowns. Returned 13 kicks for 375 yards and one touchdown and returned 17 punts for 181 yards. Earned All-SAA first team recognition.
- As a junior (2018), started all 12 games and made 52 catches for 776 yards and 16 touchdowns. Earned All-SAA first-team honors.
- As a sophomore (2017), started all 12 games and totaled 77 receptions for 1,245 yards and 17 touchdowns, all of which were career highs and school records. Averaged 103.8 yards per game. Earned All-SAA first-team recognition and All-Region honors.
- As a freshman (2016), saw action in eight games and caught nine passes for 101 yards and a score.
- · Majored in communications at Berry College.

PERSONAL:

- Attended Habersham Central (Ga.) where he was a two-time All-Region selection and the second all-time leading receiver in school history.
- Son of Janet and Shane Kinsey.
- Follow Kinsey on Instagram @masonkinsey12 and on Twitter @masonkinsey87.
- Born Mason Shane Kinsey on Aug. 29, 1998 in Demorest, Ga.

				MAS	ON KI	NSEY	'S NF	L STAT	ISTICS	•				
REGU	LAR SEASON				REC	EIVING				RUSH	ING			
Year	Team	GP	GS	No	Yds	Avg	Lg	TD	Att	Yds	Avg	Lg	TD	
2020	New England				Pr	actice So	quad							
NFL T	otals	0	0	0	0	-	-	0	0	0	-	0	0	
REGU	LAR SEASON		Pι	JNT RET	URNS			KIC	KOFF RE	TURNS				
Year	Team	No	FC	Yds	Avg	Lg	TD	No	Yds	Avg	Lg	TD		
2020	New England				Pr	actice So	quad			_				
NFL T	otals	0	0	0	-	-	0	0	0	-	-	0	•	
								1						



14 KIZER

QUARTERBACK • 6'4" • 235 LBS • COLLEGE: NOTRE DAME

ACQUIRED: FREE AGENT - 2020 • NFL EXPERIENCE (NFL/TITANS): 4/1

HOMETOWN: TOLEDO, OHIO

GAMES PLAYED/GAMES STARTED: 18/15 (PLAYOFFS: 0/0)



PRO: The Titans signed free agent quarterback DeShone Kizer to the practice squad during Week 12 of the 2020 season. The 6-foot-4-inch, 235-pounder was originally drafted by the Cleveland Browns in the second round (52nd overall) of the 2017 NFL Draft. Over his NFL career, he has thrown for 3,081 yards, 11 touchdowns and 24 interceptions, to go along with 458 yards on the ground and five rushing touchdowns in 18 games with Cleveland and the Green Bay Packers. The Toledo, Ohio, native started 15 games as a rookie for the Browns in 2017 before being traded to Green Bay, and played three games for the Packers in 2018. He also spent time with the Raiders in 2019 and 2020.

CAREER HIGHLIGHTS:

- In 2017, rookie Kizer started 15 games and completed 255 of 476 passes for 2,894 yards with 11 touchdowns and 22 interceptions, and rushed 77 times for 419 yards and five touchdowns, all of which set career-highs. He became the third-youngest NFL quarterback to start in Week 1 since 1963.
- Kizer became just the fourth rookie quarterback in NFL history to register at least 400 rushing yards and at least five rushing scores, joining Vince Young, Cam Newton and Robert Griffin III.

TITANS TIDBITS:

- Kizer's father, Derek, played basketball at Bowling Green State University (1987-91) and went on to play one year professionally in France. Derek coached Kizer in multiple sports while he was growing up.
- His mother, Mindy, ran track at the University of Toledo.
- Growing up with a police officer father and a court bailiff mother, everything Kizer had was earned and not given. While in college at Notre Dame, Kizer lost his wallet and the \$170 that was inside of it. His parents had Kizer come home over school break and earn the money back by helping to build a deck, mowing the lawn and laying down sod.
- Kizer collects shoes and cites the Air Jordan 1s as his favorite type.
- Kizer won a spelling bee in the sixth grade, completing the event with the correct spelling of the word 'junco.'
- He enjoys playing golf and ping pong.

CAREER TRANSACTIONS:

- The Toledo, Ohio native was originally selected by the Cleveland Browns in the second round (52nd overall) of the 2017 NFL Draft.
- Traded by the Browns along with a fourth-round pick and a fifth-round pick in the 2018 NFL Draft to the Green Bay Packers in exchange for defensive back Damarious Randall and a fourth-round pick and a fifthround pick in the 2018 NFL Draft on March 14, 2018.
- Waived by the Packers on Aug. 31, 2019.
- Claimed off of waivers by the Oakland Raiders on Sept. 1, 2019.
- Waived by the Raiders on May 5, 2020.
- Signed by the Raiders to the team's practice squad on Sept. 7, 2020.
- Waived by the Raiders on Sept. 30, 2020.
- Signed by the Titans to the team's practice squad on Nov. 24, 2020.

SEASON RECAPS:

2020 (0/0 - Las Vegas, 0/0 - Tennessee): Spent a portion of the season on the Raiders practice squad before being waived and signed to the Titans practice squad.

2019 (0/0 - Oakland): Was inactive for 13 games. Dressed but did not play Weeks 14-16.

2018 (3/0 - Green Bay): Traded from Cleveland to Green Bay during the offseason. Appeared in three games as the backup quarterback

and completed 20 of 42 passes (47.6 percent) for 187 yards with two interceptions for a passer rating of 40.5. Gained 39 yards on five carries. Dressed but did not play in 13 contests.

- Against Chicago (9/9), entered in the second quarter and completed four of seven passes for 55 yards with one interception for a passer rating of 42.9. Connected with Randall Cobb on a 29-yard completion on third down.
- Against Atlanta (12/9), appeared for the kneeldown on the final snap of the game.
- Against Detroit (12/30), completed 16 of 35 passes for 132 yards and one interception for a 44.0 passer rating. Added a team-high 40 yards on four carries, including a pair of 12-yard scrambles.

2017 (15/15 - Cleveland): Started 15 games as a rookie and connected on 255 of 476 passes (53.6 percent) for 2,894 yards and 11 touchdowns with 22 interceptions for a 60.5 passer rating. Rushed 77 times for 419 yards and five touchdowns. Did not play in one contest. Set a franchise record among quarterbacks with 419 rushing yards, which ranked fourth in the NFL among all quarterbacks. Tied for third among all quarterbacks with five rushing touchdowns, which were the most by a Browns quarterbacks since 1972. Became just the fourth rookie in league history to register 400+ rushing yards and at least five rushing scores, joining Vince Young, Cam Newton and Robert Griffin III. His 2,894 passing yards were the second-most in team annals by a rookie and his 11 passing touchdowns were the third-most in franchise history among rookies.

- Against Pittsburgh (9/10), made his NFL debut and completed 20 of 30 passes (66.7 percent) for 222 yards and one touchdown with one interception for an 85.7 passer rating. Added five carries for 17 yards and one touchdown. Posted his first career rushing touchdown on a one-yard run in the first quarter and threw his first career touchdown pass in the fourth quarter on a three-yard strike to Corey Coleman. Became only the second rookie quarterback in team history to start a season opener (Brandon Weeden, 2012) and was the third-youngest quarterback to start in the NFL in Week 1 since 1963.
- At Cincinnati (11/26), completed 18 of 31 passes (58.1 percent) for 268 yards with an average of 8.65 yards per attempt. Carried the ball nine times for 39 yards and a score.
- Against Green Bay (12/10), connected on 20 of 28 passes (71.4 percent) for 214 yards and a career-best three touchdowns and two interceptions for a career-high 99.4 passer rating. Tied a team rookie record with three touchdown passes. Gained seven yards on two carries.
- At Pittsburgh (12/31), completed 16 of 30 passes for a career-high 314 yards and two touchdowns with one interception for a 98.5 passer rating. Rushed six times for a career-best 61 yards. Became the second rookie quarterback in NFL history to register a 300-yard passing game and at least 60 rushing yards in a single game (Deshaun Watson, 10/29/17). Averaged 10.47 passing yards per attempt, which was the best mark by a Browns quarterback (minimum 30 attempts) since Trent Dilfer (9/18/05). Completed two 50-yard passes, a career-long 56-yard touchdown pass to Rashard Higgins, and a 54-yard pass to Josh Gordon to the two-yard line that set up a Cleveland touchdown score.

COLLEGE:

Appeared in 25 games with 23 starts over two seasons at Notre Dame (2015-16) and completed 423 of 696 passes (60.8 percent) for 5,809 yards and 47 touchdowns. Rushed for 992 yards and 18 touchdowns. Passed for two or more touchdowns in 10 games. Finished his career ranked third in school history in completion percentage (60.8), fourth in passing yards per game (232.4), and fifth in passing touchdowns (47). His 18 rushing touchdowns ranked second in school annals among quarterbacks. Became

the third quarterback in Notre Dame history to record 3,000-plus yards of total offense in multiple seasons (Brady Quinn, Jimmy Clausen).

- As a sophomore (2016), started all 12 games and completed 212 of 361 passes (58.7 percent) for 2,925 yards and 26 touchdowns with nine interceptions. Added 472 rushing yards on 129 carries (3.7-yard average) with eight touchdowns. Ranked second on the team in both rushing yards and rushing scores. Threw at least two touchdowns in 10 of 12 games. Named the Notre Dame Monogram Club MVP.
- As a redshirt freshman (2015), appeared in all 13 games and started the 11 final contests. Completed 211 od 335 passes (63.0 percent) for 2,884 yards and 21 touchdowns with 10 interceptions. Ranked second on the team with 520 rushing yards and set a school record for rushing scores by a quarterback with 10. Tallied the most touchdown passes by a first-year starting quarterback in Notre Dame history. Became the sixth quarterback in school annals to register 3,000 total yards. Named the program's Newcomer of the Year.
- Redshirted in 2014.
- Majored in finance at Notre Dame.

PERSONAL:

- Attended Toledo (Ohio) Central Catholic where he threw for 5,684 yards and 56 touchdowns in his career and added 1,211 rushing yards and 17 touchdowns as a three-year starter (2011-13).
- Completed 150 of 245 passes for 2,847 yards and 30 touchdowns with six interceptions as a senior.
- Named the Division III co-offensive player of the year and earned firstteam all-state honors by the Associated Press, and named the Player of the Year by the Toledo Blade as a senior in 2013.
- Rushed for 539 yards and six touchdowns on 62 carries and posted a 41.2-yard average as a punter.
- Connected on 108 of 179 passes for 1,611 yards and 17 touchdowns with two interceptions as a junior. Also rushed for 442 yards and eight touchdowns on 63 attempts.
- · Also played baseball and basketball.
- Follow Kizer on Twitter and Instagram @deshonekizer.
- · Has one brother, Dayven, and one sister, Maelyn.
- · Son of Derek and Mindy Kizer.
- Born DeShone Allen Kizer on Jan. 3, 1996 in Toledo, Ohio.

					DESI	IONE	KIZE	R'S	NFL	STA	TIS	rics						
REGL	JLAR SI	EASON				PASSII	NG								RUS	SHING		
Year	Team	GP/GS	Att	Cmp	Pct	Yds	Yd/Att	TD	INT	Lg	Sk	Yds	Rat	Att	Yds	Avg	Lg	TD
2017	CLE	15/15	476	255	53.6	2,894	6.1	11	22	56t	38	226	60.5	77	419	5.4	20	5
2018	GB	3/0	42	20	47.6	187	4.5	0	2	29	4	38	40.5	5	39	7.8	12	0
2019	OAK	0/0	0	0	-	0	-	0	0	-	0	0	-	0	0	-	-	0
2020	LV/TEN	V 0/0				F	Practice S	Squad										
NFL 1	Totals	18/15	518	275	53.1	3,081	5.9	11	24	56t	42	264	58.9	82	458	5.6	20	5

Single-Game Highs

Attempts - 47 at Indianapolis (9/24/17)

Completions - 22 at Indianapolis (9/24/17)

Passing Yards - 314 at Pittsburgh (12/31/17)

Touchdown Passes - 3 vs. Green Bay (12/10/17)

Long Completion - 56t at Pittsburgh (12/31/17)

Completion Percentage - 71.4 vs. Green Bay (12/10/17)

Passer Rating - 99.4 vs. Green Bay (12/10/17)

Rushes - 9 at Cincinnati (11/26/17)

Rushing Yards - 61 at Pittsburgh (12/31/17)

Long Rush - 20 (Twice, last at Pittsburgh 12/31/17)

Rushing Touchdowns - 1 (Five times, last 11/26/17)

Additional Statistics

Tackles - 1 (2018)

Fumble Recoveries - 2 (2017)

							DE	SH	ONE	E KI	ZE	R'S	GA	ME	-BY-	GAI	ИΕ					
2017 Cle	velan	d Brown	s				P	ASSING									R	USHING			COMBINE	D RUSH + PASS
Date		Орр	W/L	P/S	Att	Cmp	Pct		ds/Att	TD	Int	Lg	Sk	Lst	Rating	Att	Yds	Avg	Lg	TD	Yards	Touchdowns
Sept 10		Pit	L	S	30	20	66.7	222	7.4	1	1	29	7	42	85.7	5	17	3.4	11	1	239	1r, 3p
Sept 17	@	Bal	L	S	31	15	48.4	182	5.9	0	3	35	2	5	27.3	5	26	5.2	13	0	208	
Sept 24	@	Ind	L	S	47	22	46.8	242	5.1	2	3	38	1	7	50.1	7	44	6.3	13	1	286	1p, 11p, 1r
Oct 1		Cin	L	S	34	16	47.1	118	3.5	0	1	26	1	7	43.5	5	10	2.0	4	0	128	
Oct 8		NYJ	L	S	17	8	47.1	87	5.1	0	1	21	1	2	38.1	6	29	4.8	18	0	116	
Oct 15 Oct 22	@	Hou Ten	L	DNP S	20	12	60.0	114	5.7	0	2	19	0	0	36.3	0	0	_	_	0	114	
Oct 22		Min	L	S	34	18	52.9	179	5.7	0	0	38	3	18	68.1	5	18	3.6	9	1	197	1r
Nov 12	@	Det	Ĺ	S	37	21	56.8	232	6.3	1	1	38	1	3	73.3	7	57	8.1	20	1	289	19p, 1r
Nov 19	•	Jax	Ĺ	S	32	16	50.0	179	5.6	1	2	27t	5	45	51.4	5	22	4.4	10	0	201	27p
Nov 26	@	Cin	Ĺ	S	31	18	58.1	268	8.6	0	0	44	3	23	86.5	9	39	4.3	12	1	307	3r
Dec 3	@	LAC	L	S	32	15	46.9	215	6.7	1	1	39	3	13	66.5	5	46	9.2	17	0	261	28p
Dec 10		GB	L	S	28	20	71.4	214	7.6	3	2	38	2	5	99.4	2	7	3.5	8	0	221	18p, 7p, 2p
Dec 17		Bal	L	S	37	20	54.1	146	3.9	0	2	23	2	10	41.0	7	35	5.0	9	0	181	
Dec 24	@	Chi	L	S	36	18	50.0	182	5.1	0	2	35	1	4	41.7	3	8	2.7	4	0	190	
Dec 31	@	Pit	L	S	30	16	53.3	314	10.5	2	1	56t	6	42	98.5	6	61	10.2	20	0	375	56p, 5p
Totals			0-16	15/15	476	255	53.6	2,894	6.1	11	22	56t	38	226	60.5	77	419	5.4	20	5		
2049 0	on D	ov Doelse	**				D	ASSING										USHING			COMPINE	D RUSH + PASS
2018 Gre Date	eli Da	ау Раске Орр	rs W/L	P/S	Att	Cmp	Pct		'ds/Att	TD	Int	Lg	Sk	Lst	Rating	Att	Yds	Avg	Lg	TD	Yards	Touchdowns
Sept 9		Chi	W	p	7	4	57.1	55	7.9	0	1	29	2	21	42.9	0	0	Avy -	Ly -	0	55	Touchidowns
Sept 16		Min	T	DNP			01.11	00	1.0	•			-		12.0		·			·		
Sept 23	@	Was	Ĺ	DNP																		
Sept 30		Buf	W	DNP																		
Oct 7	@	Det	L	DNP																		
Oct 15		SF	W	DNP																		
Oct 28	@	LAR	L	DNP																		
Nov 4	@	NE	L	DNP																		
Nov 11	_	Mia	W	DNP																		
Nov 15	@	Sea	L	DNP																		
Nov 25	@	Min A #:	L W	DNP DNP																		
Dec 2 Dec 9		Ari Atl	W	р	0	0	_	0	_	0	0	_	0	0	_	1	-1	-1.0	-1	0	-1	
Dec 9	@	Chi	L	DNP	U	U	-	U	•	U	U	•	U	U	•	'	-1	-1.0	-1	U	-1	
Dec 10	@	NYJ	W	DNP																		
Dec 30	•	Det	Ľ	р	35	16	45.7	132	3.8	0	1	27	2	17	44.0	4	40	10.0	12	0	172	
Totals			7-8-1	3/0	42	20	47.6	187	4.5	0	2	29	4	38	40.5	5	39	7.8	12	0		
							_															
2019 Oal	kland		18/#	D/O	A	O		ASSING	/ -l / A ++	T.	le t	1	OI.	1 -4	D-4!	۱		USHING	1	TD	1	D RUSH + PASS
Date Sont 0		Opp Den	W/L W	P/S PS	Att	Cmp	Pct	rds Y	'ds/Att	TD	Int	Lg	Sk	Lst	Rating	Att	Yds	Avg	Lg	TD	Yards	Touchdowns
Sept 9 Sept 15		KC	٧٧	PS PS																		
Sept 13	@	Min	I	PS																		
Sept 29	@	Ind	W	PS																		
Oct 6	ت	Chi	W	PS																		
Oct 20	@	GB	Ľ	PS																		
Oct 27	@	Hou	L	PS																		
Nov 3		Det	W	PS																		
Nov 7		LAC	W	PS																		
Nov 17		Cin	W	PS																		
Nov 24	@	NYJ	L	PS																		
Dec 1	@	KC	L	PS																		
Dec 8		Ten	L	PS																		
Dec 15	6	Jax	L	PS																		
Dec 22	@ @	LAC	W	PS ps																		
Dec 29 Totals	w	Den	7-9	PS	0	0		0		0	0		0	0		0	0			0	0	0
iotais			1-9		U	U	-	U	-	U	U	-	U	v	-	, 0	U	-	-	v	, 0	v



TI KENDALL LAMM

TACKLE • 6'5" • 310 LBS • COLLEGE: APPALACHIAN STATE

ACQUIRED: FREE AGENT - 2021 • NFL EXPERIENCE (NFL/TITANS): 7/1

HOMETOWN: CHARLOTTE, N.C.

GAMES PLAYED/GAMES STARTED: 74/27 (PLAYOFFS: 6/1)

PRO: The Titans signed tackle Kendall Lamm during the 2021 offseason to add experience to the tackle position. The 6-foot-5-inch, 310-pounder was originally signed by the Houston Texans as an undrafted free agent following the 2015 NFL Draft. In his first six seasons, Lamm has appeared in 74 games with 27 starts for the Texans (2015-18) and the Cleveland Browns (2019-2020). The Charlotte, N.C. native has primarily lined up at right tackle (15) during his NFL career, but has also made starts at left tackle (two) and as an extra tackle (10).

CAREER HIGHLIGHTS:

- In Week 13 of the 2020 season, Lamm caught his first career touchdown on a one-yard reception against the Titans.
- In 2018, he started a career-high 13 games at right tackle.
- As a rookie in 2015, Lamm saw action in 15 games and made four starts as an extra tackle. He caught one pass for seven yards.

TITANS TIDBITS:

- During the 2020 offseason, Lamm sent a letter with former Browns teammate Chris Hubbard to the Ohio Senate Judiciary Committee supporting Senate Bill 256, which would abolish the sentence of life without the possibility of parole for kids and grant parole eligibility for kids sentenced to extreme time in adult prisons. He also participated in multiple peaceful protests around the Charlotte, N.C. area to promote social justice.
- While with the Browns, Lamm was a member of the team's social justice committee.
- Lamm has represented the American Cancer Society and breast cancer awareness during My Cause My Cleats. His grandmother, Susan, was his primary caregiver for much of his life and has battled breast cancer.

CAREER TRANSACTIONS:

- The Charlotte, N.C. native originally signed with the Houston Texans as a rookie free agent on May 8, 2015.
- Waived by the Texans on Oct. 28, 2017.
- Signed by the Texans on Oct. 31, 2017.
- Signed by the Cleveland Browns as an unrestricted free agent on March 15, 2019.
- Signed by the Titans as an unrestricted free agent on March 18, 2021.

SEASON RECAPS:

2020 (15/1, 2/0 - Cleveland): Saw action in 15 games with one start at left tackle. Was inactive for one game. Was part of an offensive line that helped the Browns finish third in the NFL in rushing yards (2,374) and fifth in yards per carry (4.8). Helped Cleveland become one of three teams to record four games with at least 200 rushing yards (Titans, Ravens). Collected his first career touchdown on a one-yard reception in Week 13, which marked the first touchdown by a Browns offensive lineman since Shaun O'Hara on Sept. 23, 2001. Saw action in both postseason games as a reserve at tackle

- At Tennessee (12/6), caught a one-yard touchdown as an extra tight end.
 Marked the club's first touchdown by an offensive lineman since Shaun O'Hara (9/23/01).
- At New York Jets (12/27), started at left tackle.

2019 (4/2 - Cleveland): Played in four games and made two starts at right tackle. Missed 12 games with a knee injury. Helped open holes for Nick Chubb to finish second in the NFL with 1,494 rushing yards, the fourth-most in a single season in franchise history.

· Against Cincinnati (12/8), started at right tackle.

• At Arizona (12/15), started at right tackle.

2018 (15/13, 1/1 - Houston): Appeared in 15 games and made a careerhigh 13 starts at right tackle. Was inactive for one game. Started one postseason contest at right tackle.

- At Indianapolis (9/30), started at right tackle and helped the Texans gain 466 yards of total offense.
- Against Miami (10/25), started at right tackle and helped open holes for Texans rushers to gain a season-high 188 yards.
- Against Indianapolis in the Wild Card Round (1/5), started at right tackle.

2017 (10/4 - Houston): Played in 10 games with four starts. Made his first career start at left tackle and started three contests as an extra tackle.

- Against Jacksonville (9/10), started at left tackle.
- Against Arizona (11/19), started as an extra tackle and helped pave the way for the Texans to amass 134 rushing yards and 357 yards of total offense.

2016 (15/3, 2/0 - Houston): Saw action in 15 games with three starts as an extra tackle. Dressed but did not play in one contest. Appeared in both postseason games.

• Against Oakland in the Wild Card Round (1/7/17), played as an extra tackle and contributed on special teams.

2015 (15/4, 1/0 - Houston): Appeared in 15 games and made four starts as an extra tackle as a rookie. Caught one pass for seven yards. Made his postseason debut and saw action in the team's lone playoff game.

- At Carolina (9/20), made his NFL debut as a reserve at right tackle.
- Against Indianapolis (10/8), made his first career start as an extra tackle.
- At Buffalo (12/6), recorded his first career reception for a gain of seven yards.

COLLEGE:

- Was a four-year starter at Appalachian State (2011-14) where he appeared in 44 games with 42 starts at left tackle.
- As a senior (2014), started all 12 games at left tackle and was first team All-Sun Belt Conference. Allowed just two sacks over a team-high 817 snaps.
- As a junior (2013), started all 12 games at left tackle and was named first team All-Southern Conference by the league's coaches and second-team by the media.
- As a sophomore (2012), started 11 of 12 games at left tackle.
- As a redshirt freshman (2011), started seven games at left tackle.
- · Redshirted in 2010.
- Graduated from Appalachian State in December 2014 with a degree in communication-public relations.

PERSONAL

- Attended David W. Butler (Matthews, N.C.) High School, where he was first team all-state as a senior and earned all-conference recognition three times and All-Charlotte Observer honors twice.
- As a senior in 2009, Lamm helped lead Butler to a 15-0 record, the school's first state championship and a No. 2 national ranking according to PrepNation.com.
- Son of Candace Lamm.
- Follow Lamm on Twitter @Lammbo_704 and on Instagram at @k lamm 74.
- Born Kendall Lamm on June 5, 1992 in Charlotte, N.C.

KENDALL LAMM'S NFL STATISTICS

27

REGU	LAR SEASON			
Year	Team	GP	GS	
2015	Houston	15	4	
2016	Houston	15	3	
2017	Houston	10	4	
2018	Houston	15	13	
2019	Cleveland	4	2	
2020	Cleveland	15	1	

PLAYOFFS

NFL Totals

Year	Team	GP	GS	
2015	Houston	1	0	
2016	Houston	2	0	
2018	Houston	1	1	
2020	Cleveland	2	0	
NFL T	otals	6	1	

Starts Breakdown:


2015 - OT 4; 2016 - OT 3; 2017 - OT 3, LT 1; 2018 - RT 13; 2019 - RT 2; 2020 - LT 1

Additional Career Statistics

Receptions - 1-yard touchdown vs. Tennessee (12/6/20); seven-yard reception at Buffalo (12/6/15) Fumble Recovery - 1 (2015)

Playoff Starts Breakdown:

2018 - RT 1



58 LANDRY III

OUTSIDE LINEBACKER • 6'2" • 252 LBS • COLLEGE: BOSTON COLLEGE ACQUIRED: 2ND ROUND - 2018 • NFL EXPERIENCE (NFL/TITANS): 4/4

HOMETOWN: SPRING LAKE, N.C.

GAMES PLAYED/GAMES STARTED: 47/35 (PLAYOFFS: 4/4)



PRO: The Titans traded up to select outside linebacker Harold Landry III with the 41st overall pick in the second round of the 2018 NFL Draft. From the start of his rookie season through 2020, Landry's 19 total sacks led the Titans. Other than Jevon Kearse (36.0), Landry produced the highest sack total by a Titans/Oilers player in his first three NFL seasons since individual sacks became an official NFL statistic in 1982. The 6-foot-2-inch, 252-pound defender possesses a unique ability to bend the edge as a pass rusher and use his speed, athleticism and long arms to get to the quarterback. He finished his career at Boston College ranked second in school history with 26 career sacks.

CAREER HIGHLIGHTS:

- In 2020, Landry recorded 16 starts for the second consecutive season.
 He led the team with 5.5 sacks, a career-high 32 quarterback pressures and a career-high 10 tackles for loss.
- In 2019, Landry started all 16 games and led the team with a career-high nine sacks. He started all three postseason games in 2019 and tallied a team-best eight quarterback pressures.
- In 2018, made his NFL debut and appeared in 15 games on the season.
 His 4.5 sacks tied for third on the team and his 18 quarterback pressures tied for second.

TITANS TIDBITS:

- Landry could have entered the NFL Draft following his 16.5-sack junior season at Boston College. However, he chose to stay in school and received his degree in communications in December 2017.
- · Landry enjoys traveling. One of his favorite getaways is Destin, Fla.
- · He and his son, Greyson, share the same June 5 birthday.
- Landry's 26 career sacks at Boston College were exceeded in school history by only Mathias Kiwanuka (37.5 from 2002-05).
- In 2016, he set a Boston College record and led the nation with 16.5 sacks. His seven forced fumbles also ranked first nationally.

CAREER TRANSACTIONS:

• The Spring Lake, N.C., native was selected by the Titans in the second round (41st overall) of the 2018 NFL Draft.

SEASON RECAPS:

2020 (16/16, 1/1): Started all 16 games at outside linebacker and led the team with 5.5 sacks, 32 quarterback pressures and 10 tackles for loss. Notched 69 tackles, an interception and five passes defensed. Started the postseason contest at outside linebacker and led the team with 10 tackles, including a team-high two sacks and four quarterback pressures. Led or tied for the team lead in sacks six times in 2020 (vs. BUF, vs. CHI, at BAL, at IND, at HOU, vs. BAL). Led or tied for the team lead in quarterback pressures 11 times in 2020 (at DEN, vs. JAX, vs. BUF, vs. CHI, at BAL, at IND, vs. CLE, at JAX, vs. DET, at HOU, vs. BAL). Led the team in tackles once in 2020 (vs. BAL). Tied for the team lead in passes defensed twice in 2020 (vs. JAX, at CIN).

- At Denver (9/14), started at outside linebacker and collected four tackles, including a stop for loss and a team-best three quarterback pressures.
 Stopped Jerry Jeudy for a two-yard loss on a short pass in the fourth quarter.
- Against Jacksonville (9/20), started at outside linebacker and posted five tackles, an interception, three quarterback pressures and two passes defensed. Came off the edge and deflected a pass intended for Collin Johnson in the second quarter. Sealed the victory by intercepting a Gardner Minshew II pass that was deflected by Jeffrey Simmons with 47

seconds remaining in the game.

- Against Buffalo (10/13), started at outside linebacker and tallied three tackles, including a sack. Dipped through the middle and dropped Josh Allen for a 10-yard sack in the second quarter.
- Against Houston (10/18), started at outside linebacker and produced six tackles, including a half sack, a stop for loss and two quarterback pressures. Combined with DaQuan Jones to drop Deshaun Watson for a three-yard sack early in the first quarter. Shot through the line and dropped Duke Johnson for a two-yard loss on a rush up the middle early in the second quarter.
- Against Chicago (11/8), started at outside linebacker and tallied four tackles, including a sack, a team-best four quarterback pressures and a pass defensed. Sacked Nick Foles for a nine-yard loss in the third quarter. Drew an intentional grounding call with a pass rush on Foles in the third quarter. Broke up a third-and-four pass intended for Darnell Mooney in the final quarter.
- Against Indianapolis (11/12), started at outside linebacker and collected five tackles, including a stop for loss. Stuffed Jonathan Taylor for no gain on a rush up the middle in the first stanza. Dropped Jordan Wilkins for a two-yard loss on a rush off right tackle in the fourth quarter.
- At Baltimore (11/22), started at outside linebacker and totaled seven tackles, including a sack and a quarterback pressure. Combined with Rashaan Evans to stuff Lamar Jackson for no gain on a rush early in the fourth quarter. Dropped Jackson for a nine-yard sack on the second play from scrimmage in overtime to help force a three-and-out, which preceded the Titans' game-winning drive.
- At Indianapolis (11/29), started at outside linebacker and recorded a sack and two quarterback pressures. Dropped Jacoby Brissett for a nine-yard sack late in the fourth quarter.
- At Green Bay (12/27), started at outside linebacker and tied a career-high with eight tackles, including a stop for loss. Stuffed Aaron Jones for a one-yard loss on a rush off right end in the third quarter.
- At Houston (1/3), started at outside linebacker and notched four tackles, including a sack and a team-best five quarterback pressures in the Titans' division-clinching victory. Forced the Texans to settle for a field goal by dropping Deshaun Watson for a seven-yard sack on third-and-10 in the second quarter.
- Against Baltimore (1/10), started at outside linebacker and led the team with 10 tackles, including a team-high two sacks and four quarterback pressures. His two sacks tied the franchise postseason record, as he became the fourth player in team annals to achieve the feat. Teamed with David Long Jr. to stop J.K. Dobbins for no gain on a rush off left tackle early in the second quarter. Sacked Lamar Jackson during the Ravens final drive of the first half. Dropped Jackson for a two-yard loss on a third-and-three rush up the middle in the third quarter. Sacked Jackson for no gain in the final stanza.

2019 (16/16, 3/3): Started all 16 games at outside linebacker and led the team with a career-high nine sacks. Ranked second on the squad with a career-best 28 quarterback pressures. Also notched a career-high 81 tackles, four stops for loss, an interception, a forced fumble and two fumble recoveries. Started all three postseason contests and recorded eight tackles, a sack, a team-best eight quarterback pressures, a stop for loss and a pass defensed. Led or tied for the team lead in sacks eight times in 2019 (vs. IND, at ATL, vs. BUF, vs. TB, at CAR, vs. KC, vs. JAX, at IND). Led or tied for the team lead in quarterback pressures nine times in 2019 (vs. LAC, at CAR, vs. KC, vs. JAX, at IND, vs. HOU, at NE, at BAL, at KC).

 Against Indianapolis (9/15), started at outside linebacker and tallied six tackles, including a sack, a tackle for loss and a fumble recovery.

Recovered a Jacoby Brissett fumble midway through the third quarter. Dropped Marlon Mack for no gain on a rush off left end in the final quarter. Ended a Colts' drive by sacking Brissett on third-and-five in the fourth quarter. Stonewalled Mack for a three-yard loss on a rush off left guard in the fourth stanza.

- At Atlanta (9/29), started at outside linebacker and registered five tackles, including a team-best and career-high two sacks. Sacked Matt Ryan for a six-yard loss in the third quarter. Ended a Falcons' drive by dropping Ryan for a nine-yard sack on fourth-and-one in the third stanza.
- Against Buffalo (10/6), started at outside linebacker and notched seven tackles, including a sack, a stop for loss and a quarterback pressure. Ended a Bills' drive by coming off the edge and sacking Josh Allen for a sixyard loss on third-and-four early in the third quarter. Teamed with Reggie Gilbert to stuff Frank Gore for a one-yard loss on a rush off left end late in the fourth quarter.
- Against L.A. Chargers (10/20), started at outside linebacker and posted three tackles, while tying for the team lead with four quarterback pressures.
 Teamed with Jeffery Simmons to stonewall Melvin Gordon for a one-yard loss on a rush off right tackle in the opening quarter.
- Against Tampa Bay (10/27), started at outside linebacker and tallied five tackles, including a sack, a forced fumble and a fumble recovery. Combined with Kevin Byard to stuff Ronald Jones for a two-yard loss on a rush up the middle in the first quarter. Came off the edge and sacked Jameis Winston while forcing a fumble that he recovered at the Buccaneers' 36-yard line in the final stanza.
- At Carolina (11/3), started at outside linebacker and produced seven tackles, a sack, an interception, two quarterback pressures and a stop for loss. Collected his first career interception by picking off a Kyle Allen pass that was initially tipped by Kenny Vaccaro on third-and-nine in the opening stanza. Dropped Kyle Allen for an eight-yard sack early in the second quarter. Stonewalled Kyle Allen for a two-yard loss on a bootleg run late in the game.
- Against Kansas City (11/10), started at outside linebacker and registered three tackles, including a sack and a team-high three quarterback pressures. Registered a sack in his third consecutive game. Came off the edge and sacked Patrick Mahomes for an eight-yard loss late in the second quarter.
- Against Jacksonville (11/24), started at outside linebacker and notched eight tackles, including a sack and a team-high three quarterback pressures. Knocked the Jaguars out of field goal range by dropping Nick Foles for an eight-yard sack on third-and-15 in the opening stanza. Recorded his fourth consecutive game with at least one sack.
- At Indianapolis (12/1), started at outside linebacker and posted seven tackles, a sack and a team-best four quarterback pressures. Combined with Austin Johnson to stuff Jonathan Williams for a two-yard loss on a rush off right end late in the first quarter. Dropped Jacoby Brissett for a two-yard sack early in the third quarter. Extended his streak of consecutive games with a sack to five. Stonewalled Jordan Wilkins for no gain on a rush off left end late in the third quarter.
- At Oakland (12/8), started at outside linebacker and amassed five tackles and two quarterback pressures. Dropped Jalen Richard for no gain on a rush off left tackle in the second stanza.
- At Houston (12/29), started at outside linebacker and recorded three tackles and two quarterback pressures. Teamed with Kenny Vaccaro to stuff Taiwan Jones for no gain on a rush off right end in the third quarter.
- At New England (1/4), started at outside linebacker in his postseason debut and posted a tackle, a pass defensed and a team-high three quarterback pressures. Halted a Patriots' drive by stuffing Elandon Roberts for no gain on a third-and-one rush in the second stanza. Broke up a pass intended for Mohamed Sanu Jr. late in the third quarter.
- At Baltimore (1/11), started at outside linebacker and recorded five tackles, including a sack, a stop for loss and three quarterback pressures.
 Ended a Ravens' drive by stuffing Lamar Jackson for no gain on a fourthand-one quarterback sneak in the third quarter. Sacked Lamar Jackson for a one-yard loss on a scramble play late in the fourth quarter.

2018 (15/3): Played in 15 games (inactive at Miami 9/9) with three starts at outside linebacker as a rookie. Tied for third on the team with 4.5 sacks and tied for second on the squad with 18 quarterback pressures. Collected 46 tackles, two stops for loss, two passes defensed and a forced fumble. Notched four special teams tackles on coverage units. Was inactive for the regular season opener. Led or tied for the team lead in sacks four times in 2018 (vs. PHI, at DAL, vs. WAS, vs. IND). Led or tied for the team lead in quarterback pressures three times in 2018 (at IND, at NYG, vs. IND). Tied for the team lead in special teams tackles once in 2018 (at BUF). Saw

action in his first career NFL game against Houston (9/16/18). Registered his first career sack against Philadelphia (9/30/18). Made his first career start at N.Y. Giants (12/16/18).

- Against Houston (9/16), made his NFL debut as a reserve at outside linebacker and tallied a tackle and two quarterback pressures.
- At Jacksonville (9/23), played as a reserve at outside linebacker and posted three tackles and a quarterback pressure. Halted a Jaguars' drive by stonewalling T.J. Yeldon for no gain on a short pass on third-and-10 late in the second quarter.
- Against Philadelphia (9/30), played as a reserve at outside linebacker and notched four tackles, including a sack, a stop for loss, a forced fumble and a quarterback pressure. Dropped Jay Ajayi for a two-yard loss on a short pass in the first quarter. Came off the edge and strip-sacked Carson Wentz and the fumble was recovered by Derrick Morgan at the Eagles' 35-yard line early in the fourth quarter.
- At Dallas (11/5), played as a reserve at outside linebacker and posted four tackles, including a sack, a stop for loss and a quarterback pressure.
 Stuffed Ezekiel Elliott for a two-yard loss on a rush off left tackle in the first stanza. Halted a Cowboys' drive by dropping Dak Prescott for an eightyard sack in the fourth quarter.
- At Houston (11/26), saw action as a reserve at outside linebacker and recorded a career-best six tackles, including a half sack. Teamed with Bennie Logan to drop Alfred Blue for a two-yard loss on a rush off right tackle late in the third quarter. Ended a Texans' drive by combining with Brian Orakpo to sack Deshaun Watson for an eight-yard loss on third-and-three late in the third quarter.
- Against N.Y. Jets (12/2), played as a reserve at outside linebacker and tied a career-high with six tackles.
- At N.Y. Giants (12/16), made his first career NFL start at outside linebacker and posted two tackles and a team-best nine quarterback pressures in the Titans' first shutout win since 2000. Stuffed Saquon Barkley for no gain on a rush up the middle in the second quarter.
- Against Washington (12/22), started at outside linebacker and totaled five tackles, including a sack. Came off the edge and dropped Josh Johnson for a 10-yard sack on third-and-nine in the fourth quarter.
- Against Indianapolis (12/30), started at outside linebacker and registered four tackles, including a sack and a quarterback pressure. Halted a Colts' drive by coming off the edge and dropping Andrew Luck for a seven-yard sack on third-and-three early in the fourth quarter.

COLLEGE:

- In 46 career games playing defensive end for Boston College, he totaled 160 tackles, 26 sacks, 47.5 tackles for loss, seven passes defensed, 10 forced fumbles, one fumble recovery and one interception. His sack total and tackles for loss total ranked second in Eagles history.
- As a senior (2017), played and started eight games before a seasonending ankle injury ended his year. Finished second on the team with five sacks and totaled 38 tackles, 8.5 tackles for loss and two passes defensed.
 Named third-team All-ACC and SBNation honorable mention All-American.
- As a junior (2016), played in all 13 games and recorded 12 starts. Set the school's single-season record with 16.5 sacks, which led the nation. Recorded seven forced fumbles, which also led the country, while his 22 tackles for loss ranked fifth nationally and ranked second all-time for the Eagles. His numerous honors included Walter Camp second-team All-America, AP second-team All-America, Phil Steele fourth-team All-America, second-team All-ACC (Atlantic Coast Sports Media Association and head coaches), AP and Phil Steele first-team All-ACC, the Division I Gold Helmet of the Year and the George "Bulger" Lowe awards.
- As a sophomore (2015), appeared in all 12 games with 11 starts, including the final nine games of the season. Recorded 60 tackles, 15.5 tackles for a loss, 4.5 sacks, three forced fumbles and one fumble recovery. Earned honorable mention All-ACC honors from the league's coaches. He was a member of a defense that was ranked first nationally in total defense (254.3 yards per game). In the ACC, tied for fourth in forced fumbles and tied for eighth in tackles for loss.
- As a freshman (2014), appeared in all 13 games and recorded 11 tackles and 1.5 tackles for a loss.
- Graduated from Boston College with a degree in communications in December 2017.

PERSONAL:

- He and his wife, Danielle, have two sons, Greyson and Ollie.
- At Pine Forest (Fayetteville, N.C.) High School, earned Semper Fi All-America honors as a senior in 2013. Also garnered Associated Press

All-State and first-team All-Conference honors in 2013. Ranked seventh among all high school players in North Carolina by Rivals.com. Named the 2013 Mid-South Defensive Player of the Year. Finished the 2013 campaign with 96 tackles (78 solo), 15 tackles for a loss and 17 sacks.

- Tallied second-team All-Conference honors in 2012.
- List of favorites: (TV show) "Suits"; (movie) "Transformers"; (musicians) 21 Savage and Drake; (song on his pregame playlist) "Dreams and Nightmares" by Meek Mill; (meal) Honeycomb cereal; (dessert) vanilla ice cream; and (throwback jersey) Dwyane Wade's Marquette jersey.
- He is the son of Doreen and Harold Landry.
- Follow Landry on Twitter and Instagram at @haroldlandry.
- Born Harold Antonio Landry III on June 5, 1996 in Spring Lake, N.C.

							1A	RC)L[) L	A	NE	R	Y		'S	D	EFEN	ISI\	/E	G	AN	ΙĒ	·B	Y -(GA	ME								
2018 Ten	nessee '	Titans	5															Playoff																	
Date	Орр			Tot S	Solo	Asst	Sk	- Yds	QBP	TFL	Int -	Yds -	TD P	D FF	FR	- Yds	SpT	Jan 4	@ NE	W	S	1	1	0	0.0	0.0	3	0	0	0	0	1	0 0	0	0
Sept 9	@ Mia	L	IA														-	Jan 11	@ Bal	W	S	5	4	1	1.0	1.0	3	1	0	0	0	0	0 0	0	0
Sept 16	Hou	W	р	1	0	1	0.0	0.0	2	0	0	0	0	0 0	0 (0	0	Jan 19	@ KC	ï	S	2	1	1	0.0	0.0	2	0	0	0	0	0	0 0	0	0
Sept 23	@ Jax	W	p	3	2	1	0.0	0.0	1	0	0	0	0	0 0	0	0	0	Totals	0	2-1		8	6	2	1.0	1.0	8	1	0	0	0	1	0 0	0	0
Sept 30	Phi	W	p	4	3	1	1.0	5.0	1	1	0	0	0	0 1	0	0	0					-	-	_			-	-	•	•	-			•	•
Oct 7	@ Buf	L	p	2	1	1	0.0	0.0	1	0	0	0	0	0 0	0 (0	1	2020 Te	nnessee	Titan	s														
Oct 14	Bal	L	p	2	1	1	0.0	0.0	0	0	0	0	0	1 (0	0	0	Date	Opp		P/S	Tot S	Solo A	sst	Sk	- Yds	QBP	TFL	Int - '	Yds -	TD F	D F	F FR-	Yds	SpT
Oct 21	@ LAC	L	p p	2	0	2	0.0	0.0	0	0	0	0	0	0 0	0 (0	1	Sept 14		W	S	4	4	0	0.0	0.0	3	1	0	0	0	0	0 0	0	0
Nov 5	@ Dal	W	p	4	2	2	1.0	8.0	1	1	0	0	0	0 0	0	0	0	Sept 20	_	W	S	5	2	3	0.0	0.0	3	0	1	0	0	2	0 0	0	0
Nov 11	NE	W	p	2	1	1	0.0	0.0	1	0	0	0	0	0 0	0	0	0	Sept 27		W	S	5	3	2	0.0	0.0	3	0	0	0	0	1	0 0	0	0
Nov 18	@ Ind	L	p	3	2	1	0.0	0.0	1	0	0	0	0	0 0	0	0	1	Oct 13	Buf	W	S	3	3	0	1.0	10.0	1	1	0	0	0	0	0 0	0	0
Nov 26	@ Hou	L	p	6	4	2	0.5	4.0	0	0	0	0	0	0 0	0	0	0	Oct 18	Hou	W	S	6	5	1	0.5	1.5	2	1	0	0	0	0	0 0	0	0
Dec 2	NYJ	W	p	6	3	3	0.0	0.0	0	0	0	0	0	0 0	0	0	0	Oct 25	Pit	L	S	3	3	0	0.0	0.0	1	1	0	0	0	0	0 0	0	0
Dec 6	Jax	W	p	0	0	0	0.0	0.0	0	0	0	0	0	1 (0	0	1	Nov 1	@ Cin	L	S	5	3	2	0.0	0.0	0	0	0	0	0	1	0 0	0	0
Dec 16	@ NYG	W	Š	2	1	1	0.0	0.0	9	0	0	0	0	0 0	0	0	0	Nov 8	Chi	W	S	4	3	1	1.0	9.0	4	1	0	0	0	1	0 0	0	0
Dec 22	Was	W	S	5	3	2	1.0	10.0	0	0	0	0	0	0 0	0	0	0	Nov 12	Ind	L	S	5	4	1	0.0	0.0	0	1	0	0	0	0	0 0	0	0
Dec 30	Ind	L	S	4	3	1	1.0	7.0	1	0	0	0	0	0 0	0	0	0	Nov 22	@ Bal	W	S	7	4	3	1.0	9.0	1	1	0	0	0	0	0 0	0	0
Totals		9-7	15/3	46	26	20	4.5	34.0	18	2	0	0	0	2 1	0	0	4	Nov 29	@ Ind	W	S	1	1	0	1.0	9.0	2	1	0	0	0	0	0 0	0	0
																		Dec 6	Cle	L	S	3	2	1	0.0	0.0	1	0	0	0	0	0	0 0	0	0
2019 Ten	nessee '	Titans	3															Dec 13	@ Jax	W	S	2	2	0	0.0	0.0	3	0	0	0	0	0	0 0	0	0
Date	Opp	W/L	P/S	Tot S	Solo	Asst	Sk	- Yds	QBP	TFL	Int -	Yds -	TD P	D FF	FR	- Yds	SpT	Dec 20	Det	W	S	4	1	3	0.0	0.0	3	0	0	0	0	0	0 0	0	0
Sept 8	@ Cle	W	S	5	3	2	0.0	0.0	1	0	0	0	0	0 0	0	0	0	Dec 27	@ GB	L	S	8	3	5	0.0	0.0	0	1	0	0	0	0	0 0	0	0
Sept 15	Ind	L	S	6	4	2	1.0	0.0	1	1	0	0	0	0 0) 1	0	0	Jan 3	@ Hou	W	S	4	3	1	1.0	7.0	5	1	0	0	0	0	0 0	0	0
Sept 19	@ Jax	L	S	4	2	2	0.0	0.0	0	1	0	0	0	0 0	0	0	0	Totals		11-5	16/16	69	46	23	5.5	45.5	32	10	1	0	0	5	0 0	0	0
Sept 29	@ Atl	W	S	5	3	2	2.0	15.0	0	0	0	0	0	0 0	0	0	0	Playoff	3																
Oct 6	Buf	L	S	7	6	1	1.0	6.0	1	1	0	0	0	0 0	0	0	0	Jan 10	Bal	L	S	10	8	2	2.0	0.0	4	1	0	0	0	0	0 0	0	0
Oct 13	@ Den	L	S	7	6	1	0.0	0.0	1	0	0	0	0	0 0	0	0	0	Totals		0-1	1/1	10	8	2	2.0	0.0	4	1	0	0	0	0	0 0	0	0
Oct 20	LAC	W	S	3	2	1	0.0	0.0	4	0	0	0	0	0 0	0	0	0																		
Oct 27	TB	W	S	5	4	1	1.0	6.0	0	0	0	0	0	0 1	1	0	0																		
Nov 3	@ Car	L	S	7	6	1	1.0	8.0	2	1	1	0	0	1 (0	0	0																		
Nov 10	KC	W	S	3	2	1	1.0	8.0	3	0	0	0	0	0 0	0	0	0																		
Nov 24	Jax	W	S	8	6	2	1.0	8.0	3	0	0	0	0	0 0	0	0	0																		
Dec 1	@ Ind	W	S	7	3	4	1.0	2.0	4	0	0	0	0	0 0	0	0	0																		
Dec 8	@ Oak	W	S	5	4	1	0.0	0.0	2	0	0	0	0	0 0	0	0	0																		
Dec 15	Hou	L	S	4	3	1	0.0	0.0	3	0	0	0	0	0 0	0	0	0																		
Dec 22	NO	L	S	2	1	1	0.0	0.0	1	0	0	0	0	0 0	0	0	0																		
Dec 29	@ Hou	W	S	3	1	2	0.0	0.0	2	0	0	0	0	0 0	0 (0	0																		
Totals		9-7	16/16	81	56	25	9.0	53.0	28	4	1	0	0	1 1	2	0	0																		
																		1																	

				H	ARO	LD L	.ANI	DRY	III'S	NFL	. ST	ATIS	TIC	S					
REGU	LAR SEASON			TAC	KLES						INT	ERCE	PTIO	NS		FUN	/IBLE	S	
Year	Team	GP	GS	Tot	Solo	Asst	Sk	Yds	QBP	TFL	No	Yds	Lg	TD	PD	FF	FR	Yds	SpT
2018	Tennessee	15	3	46	26	20	4.5	34.0	18	2	0	0	0	0	2	1	0	0	4
2019	Tennessee	16	16	81	56	25	9.0	53.0	28	4	1	0	0	0	1	1	2	0	0
2020	Tennessee	16	16	69	46	23	5.5	45.5	32	10	1	0	0	0	5	0	0	0	0
NFL T	otals	47	35	196	128	68	19.0	132.5	78	16	2	0	0	0	8	2	2	0	4

PLAY	OFFS			TAC	KLES						INT	ERCE	PTIO	NS		FUN	IBLE:	S	
Year	Team	GP	GS	Tot	Solo	Asst	Sk	Yds	QBP	TFL	No	Yds	Lg	TD	PD	FF	FR	Yds	SpT
2019	Tennessee	3	3	8	6	2	1.0	1.0	8	1	0	0	0	0	1	0	0	0	0
2020	Tennessee	1	1	10	8	2	2.0	0.0	4	1	0	0	0	0	0	0	0	0	0
NFI T	otals	4	4	18	14	4	3.0	1.0	12	2	0	0	0	0	1	n	0	0	0

Single-Game Highs

Tackles - 8 (Twice, last at Green Bay 12/27/20)

Sacks - 2 at Atlanta (9/29/19)

Quarterback Pressures - 9 at N.Y. Giants (12/16/18)

Interceptions - 1 (Twice, last vs. Jacksonville 9/20/20)

Forced Fumbles - 1 (Twice, last vs. Tampa Bay 10/27/19)

Fumble Recovery - 1 (Twice, last vs. Tampa Bay 10/27/19)

Passes Defensed - 2 vs. Jacksonville (9/20/20)

Playoff Single-Game Highs

Tackles - 10 vs. Baltimore (1/10/21)

Sacks - 2 vs. Baltimore (1/10/21)

Quarterback Pressures - 4 vs. Baltimore (1/10/21)

Passes Defensed - 1 at New England (1/4/20)



TAYLOR LEWAN

TACKLE • 6'7" • 309 LBS • COLLEGE: MICHIGAN

ACQUIRED: 1ST ROUND - 2014 • NFL EXPERIENCE (NFL/TITANS): 8/8

HOMETOWN: CAVE CREEK, ARIZ.

GAMES PLAYED/GAMES STARTED: 90/85 (PLAYOFFS: 5/5)



Pro Bowl: 2016, 2017, 2018

PRO: With the 11th overall selection in the 2014 NFL Draft, the Titans selected former Michigan left tackle Taylor Lewan (pronounced leh-WAHN). The 6-foot-7-inch, 309-pound lineman is considered one of the top tackles in the NFL, evidenced by his Pro Bowl berths following the 2016, 2017 and 2018 campaigns. Lewan signed a long-term extension with the club during the 2018 training camp and will be anchor for the offensive front for years to come. An outgoing personality off the field, he is tenacious and aggressive on it. At Michigan, he was a four-year starter, anchoring the line at left tackle for 48 career starts. Lewan became the first offensive tackle selected by the Titans/Oilers in the first round since tackle Brad Hopkins (13th overall) in 1993.

CAREER HIGHLIGHTS:

- In 2019, Lewan helped open holes for Derrick Henry to lead the NFL with 1,540 rushing yards.
- In 2018, Lewan was selected to his third consecutive Pro Bowl after starting 15 games at left tackle.
- In 2017, Lewan was named to his second Pro Bowl after starting every game at left tackle for the second consecutive season. He became the team's first offensive lineman to make multiple Pro Bowls since center Kevin Mawae from 2008–2009.
- In 2016, Lewan was named to his first career Pro Bowl after starting all 16 games at left tackle and blocking for the NFL's third-ranked rushing attack which averaged 136.7 rush yards per game.
- Lewan was named the Big Ten Conference Offensive Lineman of the Year in 2012 and 2013.
- At the conclusion of the 2011 season, during which Lewan helped pave the way for a pair of 1,000-yard rushers (Denard Robinson and Fitzgerald Toussaint), the Wolverines scored an overtime victory over Virginia Tech in the Sugar Bowl.

TITANS TIDBITS:

- Lewan is the co-founder of the popular podcast Bussin' With The Boys with former teammate Will Compton. The two friends host guests on an old Monte Carlo Budweiser bus and discuss any and everything.
- Lewan was the originator of the 2018 Offseason Titan Games, inspired by the popular video game Fortnite. The entire 90-man roster engaged in a contest in which two-man teams could eliminate other players anywhere other than at Saint Thomas Sports Park using foam swords. The contest lasted several weeks, and eventually fellow offensive lineman John Theus was declared the winner.
- Lewan owns a taxidermied beaver named Steve. The fedoradonning stuffed rodent, who was a gift from Lewan's wife, Taylin, makes appearances around the Titans locker room, often appearing at the locker of an unsuspecting rookie.
- Lewan chose to wear jersey number 77 at Michigan and then at the pro level because of the legacy of Wolverine tackles who have donned the number, including Jake Long and Jon Jansen.
- Lewan has a mustache tattooed on his right index finger and a stick figure tattooed on the outside edge of his right hand that he calls his "right-hand man."
- One of Lewan's close friends is former Carolina Panthers defensive end Craig Roh. The two played together as high school seniors and then went to Michigan at the same time.
- At the 2014 NFL Scouting Combine, Lewan ran the 40-yard dash in 4.87 seconds, beating all other offensive linemen in his class and clocking the fourth-fastest time among offensive linemen from 2010-14. He also ranked

among the top offensive linemen at the 2014 combine in the broad jump (first at nine feet, nine inches), vertical jump (tied for third at 30.5 inches) and three-cone drill (fourth at 7.39 seconds).

CAREER TRANSACTIONS:

• A native of Cave Creek, Ariz., Lewan was selected by the Titans in the first round (11th overall) of the 2014 NFL Draft.

SEASON RECAPS:

2020 (5/5, 0/0): Started the first five games of the season at left tackle. Placed on injured reserve on Oct. 19 and missed the final 11 regular season games and the postseason contest.

- At Denver (9/14), started at left tackle and was a part of an offensive front that allowed the Titans to amass 377 total yards. Member of a line that allowed just one sack on 43 pass attempts.
- Against Jacksonville (9/20), started at left tackle and helped the offense post 354 total yards.
- Against Buffalo (10/13), started at left tackle and was a part of an offensive line that blocked for Titans' rushers to gain 139 yards on the ground while not allowing a sack on 28 pass attempts.
- Against Houston (10/18), started at left tackle but left the game in the third quarter with an injury. Helped the offense become the first unit in NFL history to have a passer reach 350 yards (364 by Ryan Tannehill) and a rusher reach 200 yards (212 by Derrick Henry) in a game.

2019 (12/12, 3/3): Started 12 games at left tackle and helped Derrick Henry lead the NFL with 1,540 rushing yards. Was suspended by the NFL for the first four games of the season. Started all three postseason contests at left tackle.

- Against Buffalo (10/6), returned to the lineup as a starter at left tackle.
- Against L.A. Chargers (10/20), started at left tackle and helped the offense amass 403 total vards.
- Against Kansas City (11/10), started at left tackle and helped open holes for Titans' rushers to gain 225 yards on the ground.
- Against Jacksonville (11/24), started at left tackle and blocked for Titans' ball carriers to gain 219 rushing yards.
- At Indianapolis (12/1), started at left tackle and helped open holes for Derrick Henry to collect 149 rushing yards on 26 carries.
- At Oakland (12/8), started at left tackle and was a part of an offensive front that blocked for Titans' ball carriers to gain 161 yards on the ground, while also not allowing a sack on 27 pass attempts.
- Against Houston (12/15), started at left tackle and was a member of an offensive line that opened holes for Titans' rushers to gain 163 yards on the ground.
- At Houston (12/29), started at left tackle and was a part of an offensive front that blocked for Derrick Henry to amass 211 yards on the ground and become the NFL's leading rusher in 2019.
- At New England (1/4), started at left tackle and was a member of an offensive front that opened holes for Derrick Henry to collect 182 yards on the ground.
- At Baltimore (1/11), started at left tackle and was a part of an offensive line that blocked for Derrick Henry to collect a franchise postseason record 195 rushing yards.

2018 (15/15): Named to his third consecutive Pro Bowl. Selected to the PFWA's All-AFC team. Started 15 games at left tackle. Was inactive for one contest against Houston (9/16/18).

• At Miami (9/9), started at left tackle and was a member of an offensive front that did not allow a sack on 38 pass attempts. Left the game in the

third quarter with an injury.

- At Jacksonville (9/23), started at left tackle and was a part of an offensive front that opened holes for Titans' rushers to gain 150 yards on the ground.
- Against Philadelphia (9/30), started at left tackle and was a part of an offensive line that helped amass 397 total yards.
- At Buffalo (10/7), started at left tackle but left the game early in the second quarter with an injury.
- At Los Angeles Chargers in London (10/21), started at left tackle and helped block for Titans' ball carriers to gain 164 yards on the ground.
- At Dallas (11/5), started at left tackle and helped the Titans' offense accumulate 340 total yards.
- Against New England (11/11), started at left tackle and was a part of an offensive front that opened holes for Titans' rushers to gain 150 yards on the ground.
- Against Jacksonville (12/6), started at left tackle and helped open holes for Titans' ball carriers to gain 264 yards on the ground, including a franchise-best 238 rushing yards by Derrick Henry. Part of an offensive front that allowed just one sack for zero yards on 24 pass attempts.
- At N.Y. Giants (12/16), started at left tackle and helped block for Titans' rushers to amass 215 yards, including a 170-yard performance by Derrick Henry.
- Against Indianapolis (12/30), started at left tackle and was a member of an offensive front that did not allow a sack on 29 pass attempts.

2017 (16/16, 2/2): Named to his second consecutive Pro Bowl. Started all 16 games and both postseason contests at left tackle.

- Against Oakland (9/10), was a part of an offensive line that helped produce 350 total yards and allow just one sack on 41 pass attempts.
- At Jacksonville (9/17), opened holes for a rushing attack that amassed 179 yards on 36 carries (5.0 avg.). Member of a unit that allowed just one sack on 27 pass attempts.
- Against Seattle (9/24), helped block for Titans' ball carriers to collect 195 rushing yards on 35 carries (5.6 avg.). Member of an offensive front that did not allow a sack on 32 pass attempts.
- Against Indianapolis (10/16), was a member of an offensive front that helped produce 473 total yards and allow just one sack for one yard on 32 pass attempts.
- Against Baltimore (11/5), started at left tackle in his 50th career game.
- Against Cincinnati (11/12), helped open holes for Titans' rushers to gain 180 yards on the ground.
- Against Houston (12/3), helped open holes for Titans' ball carriers to gain 198 yards on 25 carries with two scores on the ground.
- At San Francisco (12/17), was a part of an offensive front that allowed just one sack on 33 pass attempts.
- Against Los Angeles Rams (12/24), was a member of an offensive line that allowed just one sack on 39 pass attempts.
- At Kansas City (1/6), started at left tackle in his first career postseason game and helped open holes for Titans' ball carriers to gain 202 rushing yards on 31 carries (6.5 avg.).

2016 (16/16): Named to the Pro Bowl. Started all 16 games at left tackle for the first time in his career and was a part of an offensive front that blocked for the NFL's third-ranked rushing attack which averaged 136.7 rush yards per game.

- At Detroit (9/18), blocked for an offense that amassed 363 total yards in a 16-15 comeback win.
- Against Oakland (9/25), was a part of an offensive line that helped produce 393 total yards and allow just one sack on 33 pass attempts.
- At Miami (10/9), was a member of an offensive front that opened holes for Titans' rushers to gain 235 yards on the ground and did not allow a sack on 29 pass attempts.
- Against Cleveland (10/16), blocked for an offense that compiled a seasonhigh 407 total yards, including 137 rushing yards.
- Against Indianapolis (10/23), started at left tackle. Gave the Titans a 6-0 lead with his first career reception, a 10-yard touchdown, on a tackle eligible play with 9:14 left to play in the first quarter.
- Against Jacksonville (10/27), opened holes for Titans' ball carriers to accumulate 214 yards on the ground. Was a part of an offensive front that did not allow a sack in 23 pass attempts.
- At San Diego (11/6), was a part of an offensive line that did not allow a sack on 43 pass attempts.
- Against Green Bay (11/13), started at left tackle but was disqualified early in the first quarter for contacting an official.
- At Indianapolis (11/20), started at left tackle but left the game late in the fourth guarter with an injury.

- At Chicago (11/27), was a member of an offensive front that did not allow a sack on 23 pass attempts. Blocked for Titans' ball carriers to gain 149 yards on the ground.
- Against Denver (12/11), was a part of an offensive line that opened holes for Titans' rushers to amass 180 rushing yards on 42 carries in a 13-10 victory over the Broncos.
- At Kansas City (12/18), helped pave the way for Titans' ball carriers to gain 148 yards on the ground. Member of an offensive front that allowed just one sack for zero yards on 33 pass attempts.

2015 (15/15): Started 15 games at left tackle. Was inactive for the regular season finale.

- At Tampa Bay (9/13), started at left tackle and was a member of an offensive front that opened holes for Titans rushers to gain 124 yards on the ground.
- At Cleveland (9/20), started at left tackle and helped block for Titans ball carriers to amass 166 rushing yards on 30 carries.
- Against Indianapolis (9/27), started at left tackle and helped protect Marcus Mariota, allowing him to pass for 367 yards.
- At New Orleans (11/8), started at left tackle and was a member of an offensive line that did not allow a sack on 39 pass attempts and allowed Marcus Mariota to throw for 371 yards and four touchdowns.
- Against Jacksonville (12/6), started at left tackle and helped block for a Titans' offense that amassed 467 total yards.

2014 (11/6): Named to the *Pro Football Writers of America* All-Rookie team. Appeared in 11 games with six starts at left tackle during his rookie campaign. Was inactive for the final five games because of injury. Made his NFL debut at Kansas City (9/7/14). Made his first career NFL start at left tackle against Jacksonville (10/12/14).

- At Kansas City (9/7), made his NFL debut as a reserve on special teams. Lined up at left tackle late in the fourth quarter.
- Against Jacksonville (10/12), made his first career NFL start at left tackle.
- Against Pittsburgh (11/17), started at left tackle and was a part of an offensive front that did not allow a sack on 24 pass attempts.
- At Philadelphia (11/23), started at left tackle and left the game midway through the fourth quarter with an injury.

COLLEGE:

- In four seasons at Michigan, Lewan appeared in 50 games with 48 starts at left tackle. He started the final 41 games of his career.
- As a senior (2013), started all 13 games at left tackle for the third consecutive season. Named first-team All-American by *Sporting News*, second-team All-American by Walter Camp, *Associated Press, CBSSports. com* and *Sl.com*. Won the Hugh R. Rader Memorial Award for U-M's top offensive lineman and named Big Ten Rimington-Pace Offensive Lineman of the Year for second consecutive season. Added first-team All-Big Ten (coaches and media), *Sporting News* All-Big Ten, *Athlon Sports* All-Big Ten honors
- As a junior (2012), started all 13 games at left tackle. Named first-team All-American by Walter Camp, Associated Press, ESPN.com and Sl.com. Added Big Ten Rimington-Pace Offensive Lineman of the Year, first-team All-Big Ten (coaches and media), second-team CBSSports.com All-American, second-team Phil Steele Postseason All-American, first-team Phil Steele Postseason All-Big Ten, Hugh R. Rader Memorial Award. Against Massachusetts (9/15), scored a touchdown on a fumble recovery to become the first Michigan offensive lineman since 1948 (Bob Erben) to score a touchdown.
- As a sophomore (2011), started all 13 games at left tackle and helped the Wolverines to a Sugar Bowl title. Named second-team All-Big Ten by the league's coaches and honorable mention from the media.
- As a redshirt freshman (2010), appeared in 11 games and started nine contests at left tackle. Named second-team Freshman All-American by CollegeFootballNews.com.
- Graduated in December 2013 with a degree in general studies.

PERSONAL:

- Married to Taylin, the couple has two daughters, Wynne and Willow.
- Attended Chaparral (Scottsdale, Ariz.) High School for his senior year (2009) after spending three years at Cactus Shadows (Phoenix, Ariz.) High School. Played offensive line for the first time as a senior after previously lining up on the defensive line.
- As a senior, started every game and helped lead his team to the 2008

Class 4A-I State Championship Game.

- Senior honors included SuperPrep All-American; Under Armour All-American game participant; Frank Kush Award as the state of Arizona's top interior offensive lineman; *Arizona Republic* and *East Valley Tribune* first-team All-State; and *Desert Sky* first-team All-Region.
- Totaled 96 tackles and seven sacks as a defensive lineman, including 46 tackles and two sacks as a junior.
- List of favorites: (movies) "Animal House," "Wedding Crashers"; (TV show) "Scrubs"; (actor) Vince Vaughn; (music artist) Eric Church; (school subjects) history; (car) Ford; (favorite athlete as a child) John Elway; (video game) Super Smash Bros.; and (food) "Anything chicken."
- Follow Lewan on Twitter at @TaylorLewan77.
- Follow Lewan on Instagram at @taylorlewan.
- Born Taylor Curtis Lewan on July 22, 1991 in Loomis, Calif.

TAYLOR LEWAN'S NFL STATISTICS

REGU	LAR SEASON			
Year	Team	GP	GS	
2014	Tennessee	11	6	
2015	Tennessee	15	15	
2016	Tennessee	16	16	
2017	Tennessee	16	16	
2018	Tennessee	15	15	
2019	Tennessee	12	12	
2020	Tennessee	5	5	
NFL T	otals	90	85	

PLAYOFFS


Year	Team	GP	GS	
2017	Tennessee	2	2	
2019	Tennessee	3	3	
NFL T	otals	5	5	

Starts Breakdown:

2014 - LT 6; 2015 - LT 15; 2016 - LT 16; 2017 - LT 16 (Playoffs - LT 2); 2018 - LT 15; 2019 - LT 12 (Playoffs - LT 3); 2020 - LT 5

Additional Career Statistics

Misc. Tackles - 2 (2015), 3 (2016), 1 (2018), 1 (2019) Receptions - 10-yard touchdown vs. Indianapolis (10/23/16)



19 LIPSCOMB

WIDE RECEIVER • 6'1" • 201 LBS • COLLEGE: VANDERBILT

ACQUIRED: FREE AGENT - 2021 • NFL EXPERIENCE (NFL/TITANS): 1/1

HOMETOWN: NEW ORLEANS, LA.

GAMES PLAYED/GAMES STARTED: 0/0 (PLAYOFFS: 0/0)



PRO: The Titans signed free agent Kalija Lipscomb during the 2021 offseason after a tryout during rookie minicamp to add depth to the receiving corps. The 6-foot-1-inch, 201-pounder originally signed with the Kansas City Chiefs as a rookie free agent following the 2020 NFL Draft. The New Orleans, La., native spent a portion of the 2020 season on the practice squads of the Chiefs and Green Bay Packers. During a four-year career at Vanderbilt University (2016-19), Lipscomb appeared in 48 games with 35 starts. He ranked in the top 10 in Commodores history with 198 career receptions (fifth), 2,356 receiving yards (eighth) and 22 touchdown catches (tied for second). As a junior, he led the SEC with 87 receptions.

TITANS TIDBITS:

- A native of New Orleans' 7th Ward, Lipscomb and his family had their lives altered by Hurricane Katrina in 2006. Lipscomb and his mother evacuated to Houston where they resided in a hotel for a year. "It was different because it was just being a kid, what all do you have? You have your family and your friends," Lipscomb said. "So when Katrina happens, we leave, friends leave, everybody leaves and I'm in Houston now and I don't know anybody. I'm already a shy kid so it's a little different. We stayed in a hotel for a year and then come back and not very many people came back to the city. When I came back to the city, those kids and those friends that I knew they weren't there any more. So it was basically a new start."
- Lipscomb's father, Karanja Lipscomb, owns a barbershop in New Orleans. He has cut the hair of James Harden, Kevin Durant, Russell Westbrook, Method Man, Amber Rose and Reggie Bush, to highlight some.

CAREER TRANSACTIONS:

- The New Orleans, La., native originally signed with the Kansas City Chiefs as a rookie free agent on April 26, 2020.
- Waived by the Chiefs on Sept. 5, 2020 and signed to the team's practice squad a day later.
- · Waived by the Chiefs on Sept. 29, 2020.
- Signed by the Green Bay Packers to the team's practice squad on Oct. 13, 2020.
- Waived by the Packers on Oct. 20, 2020.
- Signed by the Titans as a free agent on May 17, 2021.

SEASON RECAPS:

2020 (0/0 - Kansas City; 0/0 - Green Bay): Spent a portion of the season on the Chiefs and Packers practice squads.


COLLEGE

- Appeared in 48 games with 35 starts over four seasons at Vanderbilt (2016-19) and caught 198 passes for 2,354 yards and 22 touchdowns over his career. He ranked in the top 10 in Commodores history with 198 career receptions (fifth), 2,356 receiving yards (eighth) and 22 touchdown catches (tied for second). Rushed 24 times for 149 yards and one touchdown. Added 24 punt returns for 232 yards and three kick returns for 49 yards as a Commodore.
- As a senior (2019), started 11 games and caught a team-high 47 passes for a team-leading 511 yards and three touchdowns. Carried the ball four times for 52 yards. Named to the Biletnikoff Award Watch List.
- As a junior (2018), saw action in 13 games with 12 starts and led the SEC and ranked fourth in school history with 87 receptions. Tallied 916 receiving yards and nine touchdowns. Rushed 14 times for 75 yards and one score.
- As a sophomore (2017), appeared in 12 games and made two starts and caught 37 passes for 610 yards and a team-leading eight touchdowns.
 Carried the ball three times for 17 yards and added 14 punt returns for 83 yards and three kick returns for 49 yards.
- As a true freshman (2016), saw action in 12 games and made 27 receptions for 317 yards and two touchdowns. Rushed three times for five yards and added 10 punt returns for 149 yards,
- Majored in sociology at Vanderbilt.

PERSONAL:

- Attended Jesuit (La.) High School where he recorded over 130 receptions and 2,300 yards as a three-year starter.
- As a senior, made 56 catches for 1,036 yards and 11 touchdowns and was named all-state, all-metro and all-conference.
- As a junior, caught 64 passes for 989 yards and 14 touchdowns and was named all-state, all-metro and all conference.
- Has three brothers, Brooklyn, Coby, and Rowan, and one sister, Kyra.
- Son of Karanja Lipscomb and Kiesha Washington.
- Follow Lipscomb on Instagram @only1kall.
- Born Kalija Kawi Lipscomb on Oct. 6, 1997 in New Orleans, La.

				KALIJ	A LIP	SCOM	B'S N	FL ST/	ATISTIC	CS					
REGUI	REGULAR SEASON RECEIVING RUSHING														
Year															
2020	KC/GB				Pr	actice Sc	uad				_				
NFL To	otals	0	0	0	0	-	-	0	0	0	-	-	0		
			'												



51 LONG JR.

LINEBACKER • 5'11" • 227 LBS • COLLEGE: WEST VIRGINIA

ACQUIRED: 6TH ROUND - 2019 • NFL EXPERIENCE (NFL/TITANS): 3/3

HOMETOWN: CINCINNATI, OHIO

GAMES PLAYED/GAMES STARTED: 28/5 (PLAYOFFS: 4/2)

PRO: The Titans selected David Long Jr. in the sixth round of the 2019 NFL Draft. The 5-foot-11-inch, 227-pound defender possesses tremendous speed for the position, displays grit and toughness, and has a knack for finding the ball carrier. He started five games in his second season with the Titans in 2020 and totaled 50 tackles, one quarterback pressure, two tackles for loss and two passes defensed. At West Virginia, he was a three-year starter and amassed 252 career tackles, 14 sacks and 40 tackles for loss. The 2018 Big 12 Defensive Player of the Year led the Mountaineers in tackles during his final collegiate campaign.

CAREER HIGHLIGHTS:

- In 2020, Long appeared in 14 games with a career-high five starts and tallied career-bests in tackles (50), quarterback pressures (one), tackles for loss (two), passes defensed (two) and special teams tackles (four).
- As a rookie in 2019, Long appeared in 14 games during the regular season. He also played in all three playoff contests with one start.

TITANS TIDBITS:

- David's father, David Sr., is a former professional boxer who went 12-5-2 as a heavyweight. He once fought future world champ Deontay Wilder.
- During the offseason, Long still uses on-the-bell, three-minute-round boxing training to focus on his mental awareness. In 2018, Long Jr. went into the ring with headgear against his old man for the first time. They went for three 90-second rounds. "He busted up my lip, but it was fun," Long Jr. says. "He was really iffy that I knew how to throw my hands for real. It was just jabs, but it's grown-man strength."
- Long was a high school teammate of safety Mike Edwards, who was drafted by the Tampa Bay Buccaneers in the third round of the 2019 NFL Draft
- When Long was seven years old, he was on the back of a bike being pedaled by his older brother when he was hit by a car driven by someone who was not paying attention. He was treated at the hospital with head and arm injuries.

CAREER TRANSACTIONS:

 The Cincinnati, Ohio, native was selected by the Titans in the sixth round (188th overall) of the 2019 NFL Draft.

SEASON RECAPS:

2020 (14/5, 1/1): Played in 14 games with five starts at linebacker and registered 50 tackles, a quarterback pressure, two stops for loss and two passes defensed. Notched four special teams stops and a forced fumble on coverage units. Was inactive for one contest and missed another contest while on the reserve/COVID-19 list. Started the postseason contest and posted five tackles and a quarterback pressure. Led or tied for the team lead in tackles three times in 2020 (vs. DET, at GB, at HOU). Tied for the team lead in special teams tackles once in 2020 (vs. IND). Made his first career NFL start against Cleveland (12/6/20).

- At Denver (9/14), played as a reserve at linebacker and collected three tackles, including a stop for loss. Stopped Melvin Gordon III for a two-yard loss on a rush off left end in the third quarter.
- Against Buffalo (10/13), saw action as a reserve at linebacker and tallied two tackles. Posted two special teams stops and a forced fumble on coverage units. Forced an Andre Roberts fumble on a kickoff return that was recovered by Kareem Orr late in the fourth quarter.
- Against Indianapolis (11/12), saw action as a reserve at linebacker and collected two tackles. Registered a special teams stop on coverage units.
- At Baltimore (11/22), missed the game while on reserve/COVID-19.

- At Indianapolis (11/29), returned to the lineup as a reserve at linebacker and recorded three tackles, a quarterback pressure and a pass defensed. Broke up a pass intended for Trey Burton in the fourth quarter.
- Against Cleveland (12/6), made his first career regular season start at linebacker and tallied six tackles. Combined with Jeffery Simmons to stuff Nick Chubb for no gain on a rush off left guard in the first quarter. Teamed with Tuzar Skipper to stop Kareem Hunt for no gain on a rush off right tackle in the final stanza.
- At Jacksonville (12/13), started at linebacker and notched five tackles. Teamed with Larrell Murchison to stuff Devine Ozigbo for a two-yard loss on a short pass late in the fourth quarter.
- Against Detroit (12/20), started at linebacker and led the team with a career-high 12 tackles and a pass defensed. Teamed with Kevin Byard to stuff Adrian Peterson for a one-yard loss on a rush off left guard in the first quarter. Broke up a deep pass intended for Hunter Bryant in the third quarter.
- At Green Bay (12/27), started at linebacker and tied for the team lead with nine tackles, including a stop for loss. Set the edge and stuffed AJ Dillon for a three-yard loss on a rush off right end in the third quarter.
- At Houston (1/3), started at linebacker and led the team with eight tackles in the Titans' division-clinching victory. Combined with DaQuan Jones to stuff David Johnson for no gain on a short pass in the third stanza.
- Against Baltimore (1/10), started at linebacker and posted five tackles and a quarterback pressure. Teamed with Harold Landry III to stop J.K. Dobbins for no gain on a rush off left tackle early in the second quarter.

2019 (14/0, 3/1): Played in 14 games as a reserve during his rookie campaign and notched 15 tackles, two stops for loss, a pass defensed, a forced fumble and two special teams tackles. Was inactive for two games. Saw action in all three postseason contests with a start at linebacker and collected 16 tackles, two stops for loss and a special teams tackle. Tied for the team lead in passes defensed once (at HOU). Tied for the team lead in special teams tackles twice (vs. TB, at OAK). Appeared in his first career NFL contest against Indianapolis (9/15/19).

- Against Indianapolis (9/15), made his NFL debut as a reserve on special teams
- Against L.A. Chargers (10/20), saw action as a reserve at linebacker and posted a tackle for loss. Shot through the line and stonewalled Melvin Gordon for a four-yard loss on a screen pass late in the first quarter.
- Against Kansas City (11/10), played as a reserve at linebacker and registered 11 tackles and a forced fumble. Forced a Damien Williams' fumble that was scooped up by Rashaan Evans and returned 53 yards for a touchdown in the second stanza.
- At Oakland (12/8), saw action as a reserve at linebacker and amassed two tackles, including a stop for loss. Tied for the team lead with a special teams tackle on coverage units. Stonewalled DeAndré Washington for a six-yard loss on a short pass in the fourth quarter.
- At Houston (12/29), played as a reserve on special teams and at linebacker late in the game. Recorded a tackle and a pass defensed on defense. Broke up a pass intended for Jordan Akins late in the fourth quarter
- At New England (1/4), made his postseason debut as a reserve at linebacker and posted five tackles.
- At Baltimore (1/11), made his first career start at linebacker and recorded eight tackles. Stuffed Gus Edwards for no gain on a rush off right guard in the first quarter. Halted a Ravens' drive by stonewalling Lamar Jackson for no gain on a fourth-and-one rush off right guard on the first play of the second quarter.
- At Kansas City (1/19), played as a reserve at linebacker and registered

three tackles, including two stops for loss. Notched a special teams tackle on coverage units. Stuffed Damien Williams for two-yard losses on backto-back rushing plays in the fourth quarter.

COLLEGE:

- During a three-year career at West Virginia, played in 34 games with 31 starts and totaled 252 tackles, 14 sacks and 40 career tackles for loss which tied for third place on West Virginia's all-time list. In his final campaign in 2018, tied for the single-season program record with 19 tackles for loss.
- As a junior (2018), started all 12 games at Will linebacker and named Big 12 Defensive Player of the Year by the coaches and the Associated Press. Garnered second-team All-America honors by the Associated Press and first-team All-Big 12 first-team accolades by the Associated Press. Led the team with 111 tackles, eight sacks and 19 tackles for loss. Finished with 10 or more tackles in six games.
- As a sophomore (2017), started nine games at Will linebacker after missing the first four games after sustaining preseason knee injury. Was the team's third-leading tackler with 76 stops, including four sacks, a teambest 16.5 tackles for loss, four passes defensed and a fumble recovery. Selected All-Big 12 Conference first team by ESPN, All-Big 12 Conference second team by Athlon Sports and All-Big 12 Conference honorable mention by the Coaches. Also named WVU Defensive Player of the Year.
- As a redshirt freshman (2016), played in 13 games with 10 starts and notched 65 tackles, two sacks, 4.5 tackles for loss and a forced fumble.
- · As a freshman (2015), redshirted.
- Graduated in December 2018 with a multidisciplinary studies degree from West Virginia.

PERSONAL:

- Attended Winton Woods (Cincinnati, Ohio) High School and finished his career with 283 career tackles, six sacks and six interceptions.
- · Selected Associated Press All-Ohio Division II honorable mention and

Associated Press Southwest All-District First Team Division II linebacker.

- As a senior, tallied 110 tackles, 16 tackles for loss and three sacks.
- As a junior, totaled 88 tackles, one interception and one fumble recovery.
- As a sophomore, registered 81 tackles, a sack, two fumble recoveries and an interception.
- List of favorites: (TV show) "All American"; (movies) "Remember the Titans"; (musician) Lil Wayne; (meal) pasta; (dessert) lemon cake; (childhood sports team) LeBron James' teams Cavaliers and Heat; and (hidden talent) Beatboxing.
- Follow Long on Twitter at @David Long.
- Follow Long on Instagram at @davidlongir_
- Born David Lamont Long Jr. on Oct. 12, 1996 in Cincinnati, Ohio.

								A	۷ID	L	01	NO		k	?. '	S	D	ΕF	ENS	VE	G	AN	1E	-B	Y-	GA	M	Ε									
2019 Te	nnessee	Titan	s																2020 Te	nessee 1	Titans	3															
Date	Орр	W/L	P/S	Tot S	Solo A	Asst	Sk	- Yds	QBP	TFL	Int - '	Yds -	TD	PD	FF	FR - '	Yds S	SpT	Date	Орр	W/L		Tot S	Solo A	Asst	Sk	- Yds	QBP	TFL	Int - '	/ds -1	TD F	D F	F FI	R - Yd	s Sp	τ
Sept 8	@ Cle	W	IA																Sept 14	@ Den	W	D	3	2	1	0.0	0.0	0	1	0	0	0	0	0	0	0	0
Sept 15	Ind	L	р	0	0	0	0.0	0.0	0	0	0	0	0	0	0	0	0	0	Sept 20	Jax	W	p	0	0	0	0.0	0.0	0	0	0	0	0	0	0	0	0	0
Sept 19	@ Jax	L	p	0	0	0	0.0	0.0	0	0	0	0	0	0	0	0	0	0	Sept 27	@ Min	W	D.	0	0	0	0.0	0.0	0	0	0	0	0	0	0	0	0	0
Sept 29	@ Atl	W	ΙÀ																Oct 13	Buf	W	p	2	1	1	0.0	0.0	0	0	0	0	0	0	0	0	0	2
Oct 6	Buf	L	р	0	0	0	0.0	0.0	0	0	0	0	0	0	0	0	0	0	Oct 18	Hou	W	p .	0	0	0	0.0	0.0	0	0	0	0	0	0	0	0	0	0
Oct 13	@ Den	L	p	0	0	0	0.0	0.0	0	0	0	0	0	0	0	0	0	0	Oct 25	Pit	L	ΙÀ															
Oct 20	LAC	W	p	1	1	0	0.0	0.0	0	1	0	0	0	0	0	0	0	0	Nov 1	@ Cin	L	р	0	0	0	0.0	0.0	0	0	0	0	0	0	0	0	0	0
Oct 27	TB	W	р	0	0	0	0.0	0.0	0	0	0	0	0	0	0	0	0	1	Nov 8	Chi	W	p	0	0	0	0.0	0.0	0	0	0	0	0	0	0	0	0	1
Nov 3	@ Car	L	p	0	0	0	0.0	0.0	0	0	0	0	0	0	0	0	0	0	Nov 12	Ind	L	р	2	1	1	0.0	0.0	0	0	0	0	0	0	0	0	0	1
Nov 10	KC	W	р	11	5	6	0.0	0.0	0	0	0	0	0	0	1	0	0	0	Nov 22	@ Bal	W	R/C															
Nov 24	Jax	W	р	0	0	0	0.0	0.0	0	0	0	0	0	0	0	0	0	0	Nov 29	@ Ind	W	р	3	2	1	0.0	0.0	1	0	0	0	0	1	0	0	0	0
Dec 1	@ Ind	W	р	0	0	0	0.0	0.0	0	0	0	0	0	0	0	0	0	0	Dec 6	Cle	L	Š	6	3	3	0.0	0.0	0	0	0	0	0	0	0	0	0	0
Dec 8	@ Oak	W	р	2	1	1	0.0	0.0	0	1	0	0	0	0	0	0	0	1	Dec 13	@ Jax	W	S	5	2	3	0.0	0.0	0	0	0	0	0	0	0	0	0	0
Dec 15	Hou	L	р	0	0	0	0.0	0.0	0	0	0	0	0	0	0	0	0	0	Dec 20	Det	W	S	12	6	6	0.0	0.0	0	0	0	0	0	1	0	0	0	0
Dec 22	NO	L	р	0	0	0	0.0	0.0	0	0	0	0	0	0	0	0	0	0	Dec 27	@ GB	L	S	9	8	1	0.0	0.0	0	1	0	0	0	0	0	0	0	0
Dec 29	@ Hou	W	р	1	1	0	0.0	0.0	0	0	0	0	0	1	0	0	0	0	Jan 3	@ Hou	W	S	8	3	5	0.0	0.0	0	0	0	0	0	0	0	0	0	0
Totals		9-7	14/0	15	8	7	0.0	0.0	0	2	0	0	0	1	1	0	0	2	Totals		11-5	14/5	50	28	22	0.0	0.0	1	2	0	0	0	2	0	0	0	4
Playoffs																			Playoffs																		
Jan 4	@ NE	W	р	5	4	1	0.0	0.0	0	0	0	0	0	0	0	0	0	0	Jan 10	Bal	L	S	5	4	1	0.0	0.0	1	0	0	0	0	0	0	0	0	0
Jan 11	@ Bal	W	S	8	5	3	0.0	0.0	0	0	0	0	0	0	0	0	0	0	Totals		0-1	1/1	5	4	1	0.0	0.0	1	0	0	0	0	0	0	0	0	0
Jan 19	@ KC	L	р	3	2	1	0.0	0.0	0	2	0	0	0	0	0	0	0	1_																			
Totals		2-1	3/1	16	11	5	0.0	0.0	0	2	0	0	0	0	0	0	0	1																			
																			•																		

					DAV	ID L	ONG	JR.	'S N	FL S	TAT	ISTI	CS						
REGU	LAR SEASON	l		TAC	KLES						INT	ERCE	PTIOI	NS		FUN	/IBLE	S	
Year	Team	GP	GS	Tot	Solo	Asst	Sk	Yds	QBP	TFL	No	Yds	Lg	TD	PD	FF	FR	Yds	SpT
2019	Tennessee	14	0	15	8	7	0.0	0.0	0	2	0	0	Ō	0	1	1	0	0	2
2020	Tennessee	14	5	50	28	22	0.0	0.0	1	2	0	0	0	0	2	0	0	0	4
NFL T	otals	28	5	65	36	29	0.0	0.0	1	4	0	0	0	0	3	1	0	0	6
PLAY	OFFS			TAC	CKLES						INT	ERCE	PTIOI	NS		FUN	/IBLE	S	
Year	Team	GP	GS	Tot	Solo	Asst	Sk	Yds	QBP	TFL	No	Yds	Lg	TD	PD	FF	FR	Yds	SpT
2019	Tennessee	3	1	16	11	5	0.0	0.0	0	2	0	0	Ō	0	0	0	0	0	1
2020	Tennessee	1	1	5	4	1	0.0	0.0	1	0	0	0	0	0	0	0	0	0	0
NFL T	otals	4	2	21	15	6	0.0	0.0	1	2	0	0	0	0	0	0	0	0	1

Single-Game Highs

Tackles - 12 vs. Detroit (12/20/20)

Tackle For Loss - 1 (Four times, last at Green Bay 12/27/20) Passes Defensed - 1 (Three times, last vs. Detroit 12/20/20) Forced Fumbles - 1 vs. Kansas City (11/10/19)

Special Teams Tackles - 2 vs. Buffalo (10/13/20)

Playoff Single-Game Highs


Tackles - 8 at Baltimore (1/11/20)

Tackle For Loss - 2 at Kansas City (1/19/20)

Special Teams Tackles - 1 at Kansas City (1/19/20)

Additional Statistics

Special Teams Forced Fumble - 1 (2020)



32 GREG MABIN

CORNERBACK • 6'2" • 200 LBS • COLLEGE: IOWA

ACQUIRED: FREE AGENT - 2020 • NFL EXPERIENCE (NFL/TITANS): 5/1

HOMETOWN: FORT LAUDERDALE, FLA.

GAMES PLAYED/GAMES STARTED: 34/5 (PLAYOFFS: 0/0)

PRO: The Titans re-signed veteran cornerback Greg Mabin in 2021 to add experience to the secondary. Mabin initially joined the Titans practice squad during Week 3 of the 2020 season and later in 2020 appeared in five games with the Jacksonville Jaguars. The 6-foot-2-inch, 200-pounder originally signed with the Tampa Bay Buccaneers as a rookie free agent following the 2017 NFL Draft and has also spent time with the Buffalo Bills, San Francisco 49ers and Cincinnati Bengals. A native of Fort Lauderdale, Fla., Mabin appeared in 34 NFL games with five starts through 2020, totaling 34 tackles, six passes defensed and one fumble recovery in his career.

CAREER HIGHLIGHTS:

- In 2020, finished the season with the Jacksonville Jaguars after spending time with the Titans. He appeared in five games—all with the Jaguars and established career highs with four starts, 21 tackles and three passes defensed.
- In 2018, appeared in a career-high 13 games and made his first career start for the San Francisco 49ers. Totaled a career-best 11 tackles, one forced fumble and one fumble recovery on the season.

TITANS TIDBITS:

- Mabin initially accepted a scholarship to Iowa to play wide receiver. After his freshman season, head coach Kirk Ferentz called Mabin into his office to propose a position change to cornerback. "He said my skillset would probably transition better for cornerback rather than a receiver," Mabin said.
- Mabin's father, Dr. Wesley Mabin, played cornerback at Nebraska from 1968-71 and played on two national championship teams in 1970 and 1971.
- Mabin's cousin, Jordan Mabin, played cornerback at Northwestern (2008-11) and went on to spend time with the Baltimore Ravens, Cleveland Browns, Atlanta Falcons and San Diego Chargers from 2012-15.
- Mabin's cousin, Dorin Dickerson, played tight end in the NFL from 2010-15, spending time with the Houston Texans, New England Patriots, Buffalo Bills, Detroit Lions, Pittsburgh Steelers as well as the Titans (2014-15).

CAREER TRANSACTIONS:

- The Fort Lauderdale, Fla., native was signed by the Tampa Bay Buccaneers as an undrafted free agent on May 5, 2017.
- Waived by the Buccaneers on May 8, 2017.
- Signed by the Buffalo Bills on June 1, 2017.
- Waived by the Bills on Sept. 12, 2017.
- Signed by the Bills to the team's practice squad on Sept. 14, 2017.
- Signed by the Bills to their active roster from the practice squad on Oct.
 7, 2017.
- Waived by the Bills on Oct. 16, 2017.
- Signed by the San Francisco 49ers to the team's practice squad on Oct. 18, 2017.
- Signed by the 49ers to their active roster from the practice squad on Nov. 1, 2017.
- Waived by the 49ers on Oct. 30, 2018.
- Signed by the 49ers to the team's practice squad on Nov. 1, 2018.
- Signed by the 49ers to their active roster from the practice squad on Nov. 8, 2018.
- Waived injured by the 49ers on Aug. 16, 2019.
- Signed by the Cincinnati Bengals to the team's practice squad on Sept. 24, 2019.
- · Signed by the Bengals to their active roster from the practice squad on

Sept. 25, 2019.

- Waived by the Bengals on Oct. 7, 2019.
- Signed by the Bengals to the team's practice squad on Oct. 9, 2019.
- Signed by the Bengals to their active roster from the practice squad on Oct. 30, 2019.
- Waived by the Bengals on Sept. 5, 2020.
- Signed by the Titans to the team's practice squad on Sept. 21, 2020.
- · Waived by the Titans on Oct. 20, 2020.
- Signed by the Titans to the team's practice squad on Nov. 9, 2020 and promoted to the 53-man roster on Nov. 21, 2020.
- Waived by the Titans on Nov. 24, 2020 and claimed by the Jacksonville Jaguars on Nov. 25, 2020.
- · Signed by the Titans as a free agent on May 6, 2021.

SEASON RECAPS:

2020 (0/0 - Tennessee; 5/4 - Jacksonville): Saw action in five games with a career-high four starts for Jacksonville after spending time with the Titans. Did not play in one contest for the Titans at Baltimore (11/22) and in one game for Jacksonville (11/29 vs. CLE). Totaled 21 tackles and three passes defensed.

- At Minnesota (12/6), started in his Jacksonville debut and posted three tackles and one pass defensed.
- Against Tennessee (12/13), posted two tackles and one pass defensed.
- At Baltimore (12/20), registered three tackles and one pass defensed.
- Against Chicago (12/27), started and set a career high with 10 tackles.
- At Indianapolis (1/3), started the season finale and tallied three tackles.

2019 (9/0 - Cincinnati): Saw action in nine games for Cincinnati and totaled one tackle and one pass defensed. Played in Weeks 4 and 9-16. Was inactive for one contest.

• At Cleveland (12/8), posted one tackle.

2018 (13/1 - San Francisco): Played in 13 games and made one start for San Francisco. Was inactive for two contests. Recorded 11 tackles, one pass defensed, one forced fumble and one fumble recovery.

- At Los Angeles Chargers (9/30), notched a career-best four tackles and forced one fumble, the first of his career.
- Against Chicago (12/23), posted his first career fumble recovery.

2017 (1/0 - Buffalo; 6/0 - San Francisco): Appeared in seven games as a rookie, including one for Buffalo and six for San Francisco. Saw action in the last six of eight games of the season for the 49ers. Totaled one tackle and one pass defensed.

- At Cincinnati (10/8), made his NFL debut and had one pass defensed while with the Buffalo Bills.
- At Los Angeles Rams (12/31), tallied one tackle.

COLLEGE:

- Played in 36 games with 35 starts over five seasons (2012-16) at lowa. Totaled 144 tackles, 2.5 tackles for loss, 19 passes defensed, three interceptions, two forced fumbles and two fumble recoveries.
- As a senior (2016), started nine games and recorded 37 tackles, three passes defensed and one forced fumble. Earned honorable mention All-Big Ten recognition by the league's coaches. Awarded the defensive Coaches Appreciation Award.
- As a junior (2015), started all 14 games and totaled 54 tackles, 0.5 tackle for loss, two interceptions, one forced fumble and ranked second on the team with eight passes defensed.
- As a sophomore (2014), played in all 13 games and made 12 starts.

Amassed 53 tackles, 2.0 tackles for loss, one interception, five passes defensed and two fumble recoveries.

- As a redshirt freshman (2013), did not see game action.
- Redshirted in 2012.
- Majored in health and human physiology at Iowa.

PERSONAL:

- Attended Calvary Christian Academy (Fla). where caught 52 passes for 877 yards and 15 touchdowns as a senior.
- · Also lettered in basketball and track.
- · Son of Dr. Wesley and Arlette Mabin.
- Follow Mabin on Twitter and Instagram @mrmaybach13.
- Born Gregory Mabin on June 25, 1994 in Fort Lauderdale, Fla.

								G	RE	G I	M	A	31	N'	S	D	Ξ	目	VISIV	E G	A	MI	-E	BY-	G	AI	ИE											
2017 But	ffalo Bills	s, Sa	n Franc	isco 4	9ers														2019 Cin	cinnati E	Benga	als																
Date	Opp	W/L	. P/S	Tot S	iolo A	sst	Sk	- Yds	QBP	TFL	Int -	Yds	-TD	PD	FF	FR - ۱	/ds S	BpT	Date	Орр		P/S	Tot :	Solo A	sst	Sk	- Yds	QBP	TFL	Int	t - Yd	ls -T	D P	PD	FF I	FR - Y	Yds S	Tq
Sept 17	@ Car	L	PS																Sept 30	@ Pit	L	р	0	0	0	0.0	0.0	0	0	0		0	0	0	0	0	0	0
Sept 24	Den	W	PS																Oct 6	Ari	L	ΙÀ																
Oct 1	@ Atl	W	PS																Oct 13	@ Bal	L	PS																
Oct 8	@ Cin	L	р	0	0	0	0.0	0.0	0	0	0	0	0	1	0	0	0	0	Oct 20	Jax		PS																
				Si	gned	by S	an Fra	ncisco t	o the te	am's	practi	ce sq	uad (on O	ct. 18	3, 201	7		Oct 27	@ LAR	L	PS																
Oct 22	Dal	L	PS		•	•													Nov 10	Bal	Ĺ	D	0	0	0	0.0	0.0	0	0	0)	0	0	0	0	0	0	0
Oct 29	@ Phi	L	PS																Nov 17	@ Oak	Ĺ	D	0	0	0	0.0	0.0	0	0	0)	0	0	0	0	0	0	0
Nov 5	Ari	L	р	0	0	0	0.0	0.0	0	0	0	0	0	0	0	0	0	0	Nov 24	Pit	Ī	D	0	0	0	0.0	0.0	0	0	0)	0	0	0	0	0	0	0
Nov 12	NYG	W	p	0	0	0	0.0	0.0	0	0	0	0	0	0	0	0	0	1	Dec 1	NYJ	W	D	0	0	0	0.0	0.0	0	0	0)	0	0	0	0	0	0	0
Nov 26	Sea	L	p	0	0	0	0.0	0.0	0	0	0	0	0	0	0	0	0	0	Dec 8	@ Cle	ï	D	1	1	0	0.0	0.0	0	0	0)	0	0	0	0	0	0	0
Dec 3	@ Chi	W	p	0	0	0	0.0	0.0	0	0	0	0	0	0	0	0	0	0	Dec 15	NE	ī	D	0	0	0	0.0	0.0	0	0	0)	0	0	0	0	0	0	0
Dec 10	@ Hou	W	p	0	0	0	0.0	0.0	0	0	0	0	0	0	0	0	0	0	Dec 22	@ Mia	ī	D	0	0	0	0.0	0.0	0	0	0)	0	0	1	0	0	0	1
Dec 17	Ten	W	ΙÀ																Dec 29	Cle	W	D	0	0	0	0.0	0.0	0	0	0)	0	0	0	0	0	0	0
Dec 24	Jax	W	IA																Totals	0.0	2-11		1	1	0	0.0	0.0	0	0	0)	0	0	1	0	0	0	1
Dec 31	@ LAR	W	р	1	0	1	0.0	0.0	0	0	0	0	0	0	0	0	0	0	. • • • • • • • • • • • • • • • • • • •			0,0			•	0.0	0.0	•	•	•		•	•	•	•	•	•	•
Totals		8-6	7/0	1	0	1	0.0	0.0	0	0	0	0	0	0	0	0	0	1	2020 Ten	nessee	Titan	s. Jack	csonvi	lle Jag	uars													
																			Date	Орр							- Yds	QBP	TFL	Int	t - Yd	ls -T	D P	D	FF I	FR - ۱	Yds S	Ta
2018 Sar	n Francis	ern 4	9ers																							_												
Date																			Sept 27	@ Min	W	R/PSC																
Date	Opp		. P/S	Tot S	iolo A	sst	Sk	- Yds	QBP	TFL	Int -	Yds	-TD	PD	FF	FR-Y	/ds S	БрТ	Sept 27 Oct 13	@ Min Buf		R/PSC PS																
Sept 9	Opp @ Min			Tot S	iolo A	Asst 0	Sk 0.0	- Yds 0.0	QBP 0	TFL 0	Int -	Yds 0	-TD	PD	FF	FR - 1	/ds S	SpT 0			W																	
		W/L							QBP 0 0	TFL 0 0	Int - 0 0		- TD 0 0	PD 0 0		FR - 1 0 0	/ds 5	-	Oct 13	Buf	W	PS		Vaived	bv T	ennes	see on	Oct. 20) and	re-sio	aned	l on l	Nov.	9				
Sept 9 Sept 16	@ Min Det	W/L	P/S	0	0	0	0.0	0.0	0	TFL 0 0	0 0	0	- TD 0 0	PD 0 0		FR - Y 0 0	0	0	Oct 13 Oct 18	Buf Hou	W	PS PS		Vaived	by T	ennes	see on	Oct. 20) and	re-si	gned	l on l	Nov.	. 9				
Sept 9 Sept 16 Sept 23	@ Min Det @ KC	W/L W L	. P/S p	0	0	0	0.0	0.0	0	TFL 0 0	0 0	0	0 0 0	PD 0 0 0		FR - 1 0 0 0	0	0	Oct 13 Oct 18 Nov 12	Buf Hou Ind	W W	PS PS		Vaived	by T	ennes	see on	Oct. 20) and	re-się	gned	l on l	Nov.	9				
Sept 9 Sept 16	@ Min Det	W/L W L	p p IA	0	0	0	0.0	0.0	0	TFL 0 0 0 0	0 0 0	0	-TD 0 0	PD 0 0 1		FR-1 0 0 0	0	0	Oct 13 Oct 18	Buf Hou	W W	PS PS	V		•					•	•				lle or	n Nov	, 25	
Sept 9 Sept 16 Sept 23 Sept 30	@ Min Det @ KC @ LAC	W/L W L	P/S p p IA p	0	0	0	0.0 0.0	0.0 0.0	0 0	0 0 0 0	0 0 0	0	0 0 0 0	0 0 0 1		FR - 1 0 0 0	0	0 0	Oct 13 Oct 18 Nov 12 Nov 22	Buf Hou Ind @ Bal	W W	PS PS PS DNP	V		•	ennes	see on	Nov. 2		•	•				lle or	n Nov	v. 25 0	0
Sept 9 Sept 16 Sept 23 Sept 30 Oct 7 Oct 15	@ Min Det @ KC @ LAC Ari @ GB	W/L W L	P/S P P IA P P	0 0 4 2	0 0 3 1	0 0 1 1	0.0 0.0 0.0 0.0 0.0	0.0 0.0 0.0 0.0	0 0 0	0 0 0 0 0	0 0 0 0 0	0	-TD 0 0 0	PD 0 0 1 0 0 0 0 0 0 0 0 0 0 0 0 0 0 0 0	0 0 1 0	0 0 0 0 0	0 0 0	0 0 0	Oct 13 Oct 18 Nov 12 Nov 22 Dec 6	Buf Hou Ind @ Bal @ Min	W W	PS PS PS DNP	V V 3		by T	ennes	see on	Nov. 2 0		•	•				lle or	0	0	0
Sept 9 Sept 16 Sept 23 Sept 30 Oct 7 Oct 15 Oct 21	@ Min Det @ KC @ LAC Ari @ GB LAR	W/L W L L L L	P/S P P IA P P S	0 0 4 2	0 0 3 1	0 0 1 1 0	0.0 0.0 0.0 0.0	0.0 0.0 0.0 0.0 0.0	0 0 0 0	0 0 0 0	0 0 0 0 0	0 0 0 0 0	0 0 0 0 0	0 0 0 1 0	0 0 1 0	0 0 0 0	0 0 0 0	0 0 0 0 0	Oct 13 Oct 18 Nov 12 Nov 22 Dec 6 Dec 13	Buf Hou Ind @ Bal @ Min Ten	W W	PS PS PS DNP	V 3 3	Vaived 3 2	by T 0 1	ennes 0.0 0.0	see on 0.0 0.0	Nov. 2 0 0	4 and 0 0	•	•				0	0	0	0
Sept 9 Sept 16 Sept 23 Sept 30 Oct 7 Oct 15 Oct 21 Oct 28	@ Min Det @ KC @ LAC Ari @ GB LAR @ Ari	W/L W L	P/S P P IA P P S IA	0 0 4 2	0 0 3 1	0 0 1 1 0	0.0 0.0 0.0 0.0 0.0	0.0 0.0 0.0 0.0 0.0	0 0 0 0	0 0 0 0	0 0 0 0 0	0 0 0 0 0	0 0 0 0 0	0 0 0 1 0	0 0 1 0	0 0 0 0	0 0 0 0	0 0 0 0 0	Oct 13 Oct 18 Nov 12 Nov 22 Dec 6 Dec 13 Dec 20	Buf Hou Ind @ Bal @ Min Ten @ Bal	W W	PS PS PS DNP	V 3 3 2	Vaived 3 2 2	by T 0 1 0	0.0 0.0 0.0	0.0 0.0 0.0	Nov. 2 0 0 0	4 and 0 0 0	clain 0 0	med I))				0 0 0	0 0 0	0 0 0	0
Sept 9 Sept 16 Sept 23 Sept 30 Oct 7 Oct 15 Oct 21 Oct 28 Nov 1	@ Min Det @ KC @ LAC Ari @ GB LAR @ Ari Oak	W/L W L L L L L	P/S P P IA P P S IA	0 0 4 2	0 0 3 1	0 0 1 1 0	0.0 0.0 0.0 0.0 0.0 0.0	0.0 0.0 0.0 0.0 0.0 0.0	0 0 0 0	0 0 0 0	0 0 0 0 0	0 0 0 0 0	-TD 0 0 0 0 0	PD 0 0 1 0 0 0 0 0 0 0 0 0 0 0 0 0 0 0 0	0 0 1 0	0 0 0 0	0 0 0 0	0 0 0 0 0	Oct 13 Oct 18 Nov 12 Nov 22 Dec 6 Dec 13 Dec 20 Dec 27	Buf Hou Ind @ Bal @ Min Ten @ Bal Chi	W W L W	PS PS PS DNP S p S	V 3 3 2 10	Vaived 3 2 2 10	by T 0 1 0	0.0 0.0 0.0 0.0	0.0 0.0 0.0 0.0	Nov. 2 0 0 0 0	4 and 0 0 0 0	clain 0 0 0	med I))))	by Ja 0 0 0 0	ackso 1 1 1 0	onvil 0 0 0 0	0 0 0	0 0 0 0	0 0 0	0 0
Sept 9 Sept 16 Sept 23 Sept 30 Oct 7 Oct 15 Oct 21 Oct 28 Nov 1 Nov 12	@ Min Det @ KC @ LAC Ari @ GB LAR @ Ari Oak NYG	W/L W L L L L	P/S P P IA P P S IA PS	0 0 4 2	0 0 3 1	0 0 1 1 0 0	0.0 0.0 0.0 0.0 0.0 0.0	0.0 0.0 0.0 0.0 0.0 0.0	0 0 0 0	0 0 0 0	0 0 0 0 0 0	0 0 0 0 0	-TD 0 0 0 0 0 0 0 0 0 0 0 0 0 0 0 0 0 0 0	PD 0 0 0 1 0 0 0 0 0 0 0 0 0 0 0 0 0 0 0	0 0 1 0	0 0 0 0	0 0 0 0	0 0 0 0 0	Oct 13 Oct 18 Nov 12 Nov 22 Dec 6 Dec 13 Dec 20 Dec 27 Jan 3	Buf Hou Ind @ Bal @ Min Ten @ Bal	W W L U L L	PS PS PS DNP S P S S	V 3 3 2 10 3	Vaived 3 2 2 10 3	by T 0 1 0 0	0.0 0.0 0.0 0.0 0.0	0.0 0.0 0.0 0.0 0.0	Nov. 2 0 0 0 0 0	4 and 0 0 0	clain 0 0 0 0	med I))))	by Ja 0 0 0 0	acks 1 1 1 0	onvil 0 0 0 0	0 0 0 0	0 0 0 0	0 0 0 0	0 0 0 0
Sept 9 Sept 16 Sept 23 Sept 30 Oct 7 Oct 15 Oct 21 Oct 28 Nov 1 Nov 12 Nov 25	@ Min Det @ KC @ LAC Ari @ GB LAR @ Ari Oak NYG @ TB	W/L W L L L L L L L L L L L L L L L L L	P/S P P P IA P P S IA PS P	0 0 4 2	0 0 3 1 3 1	0 0 1 1 0 0	0.0 0.0 0.0 0.0 0.0 0.0 0.0	0.0 0.0 0.0 0.0 0.0 0.0 0.0	0 0 0 0	0 0 0 0	0 0 0 0 0 0	0 0 0 0 0	-TD 0 0 0 0 0 0 0 0 0 0 0 0 0 0 0 0 0 0 0	PD 0 0 0 1 0 0 0 0 0 0 0 0 0 0 0 0 0 0 0	0 0 1 0	0 0 0 0	0 0 0 0	0 0 0 0 0	Oct 13 Oct 18 Nov 12 Nov 22 Dec 6 Dec 13 Dec 20 Dec 27	Buf Hou Ind @ Bal @ Min Ten @ Bal Chi	W W L W	PS PS PS DNP S P S S	V 3 3 2 10	Vaived 3 2 2 10	by T 0 1 0	0.0 0.0 0.0 0.0	0.0 0.0 0.0 0.0	Nov. 2 0 0 0 0	4 and 0 0 0 0	clain 0 0 0	med I))))	by Ja 0 0 0 0	ackso 1 1 1 0	onvil 0 0 0 0	0 0 0	0 0 0 0	0 0 0	0 0
Sept 9 Sept 16 Sept 23 Sept 30 Oct 7 Oct 15 Oct 21 Oct 28 Nov 1 Nov 12 Nov 25 Dec 2	@ Min Det @ KC @ LAC Ari @ GB LAR @ Ari Oak NYG @ TB @ Sea	W/L W L L L L W L L	P/S P P IA P P S IA PS P P P	0 0 4 2	0 0 3 1 3 1	0 0 1 1 1 0 0	0.0 0.0 0.0 0.0 0.0 0.0 0.0	0.0 0.0 0.0 0.0 0.0 0.0 0.0	0 0 0 0 0 0	0 0 0 0	0 0 0 0 0 0	0 0 0 0 0	-TD 0 0 0 0 0 0 0 0 0 0 0 0 0 0 0 0 0 0 0	PD 0 0 0 1 0 0 0 0 0 0 0 0 0 0 0 0 0 0 0	0 0 1 0	0 0 0 0	0 0 0 0	0 0 0 0 0	Oct 13 Oct 18 Nov 12 Nov 22 Dec 6 Dec 13 Dec 20 Dec 27 Jan 3	Buf Hou Ind @ Bal @ Min Ten @ Bal Chi	W W L U L L	PS PS PS DNP S P S S	V 3 3 2 10 3	Vaived 3 2 2 10 3	by T 0 1 0 0	0.0 0.0 0.0 0.0 0.0	0.0 0.0 0.0 0.0 0.0	Nov. 2 0 0 0 0 0	4 and 0 0 0 0	clain 0 0 0 0	med I))))	by Ja 0 0 0 0	acks 1 1 1 0	onvil 0 0 0 0	0 0 0 0	0 0 0 0	0 0 0 0	0 0 0 0
Sept 9 Sept 16 Sept 23 Sept 30 Oct 7 Oct 15 Oct 21 Oct 28 Nov 1 Nov 12 Nov 25 Dec 2 Dec 9	@ Min Det @ KC @ LAC Ari @ GB LAR @ Ari Oak NYG @ TB @ Sea Den	W/L W L L L L W L	P/S p p IA p p S IA PS p p	0 0 4 2 3 1	0 0 3 1 3 1 0 0 0	0 0 1 1 1 0 0	0.0 0.0 0.0 0.0 0.0 0.0 0.0	0.0 0.0 0.0 0.0 0.0 0.0 0.0	0 0 0 0 0 0	0 0 0 0	0 0 0 0 0 0 0	0 0 0 0 0	-TD 0 0 0 0 0 0 0 0 0 0 0 0 0 0 0 0 0 0	PD 0 0 0 1 0 0 0 0 0 0 0 0 0 0 0 0 0 0 0	0 0 1 0	0 0 0 0	0 0 0 0	0 0 0 0 0	Oct 13 Oct 18 Nov 12 Nov 22 Dec 6 Dec 13 Dec 20 Dec 27 Jan 3	Buf Hou Ind @ Bal @ Min Ten @ Bal Chi	W W L U L L	PS PS PS DNP S P S S	V 3 3 2 10 3	Vaived 3 2 2 10 3	by T 0 1 0 0	0.0 0.0 0.0 0.0 0.0	0.0 0.0 0.0 0.0 0.0	Nov. 2 0 0 0 0 0	4 and 0 0 0 0	clain 0 0 0 0	med I))))	by Ja 0 0 0 0	acks 1 1 1 0	onvil 0 0 0 0	0 0 0 0	0 0 0 0	0 0 0 0	0 0 0 0
Sept 9 Sept 16 Sept 23 Sept 30 Oct 7 Oct 15 Oct 21 Oct 28 Nov 1 Nov 12 Nov 25 Dec 2 Dec 9 Dec 16	@ Min Det @ KC @ LAC Ari @ GB LAR @ Ari Oak NYG @ TB @ Sea Den Sea	W/L W L L L L W L L	P/S p p IA p p S IA PS p p p	0 0 4 2 3 1 0 0 0 0	0 0 3 1 3 1 0 0 0 0	0 0 1 1 1 0 0	0.0 0.0 0.0 0.0 0.0 0.0 0.0 0.0 0.0	0.0 0.0 0.0 0.0 0.0 0.0 0.0 0.0 0.0 0.0	0 0 0 0 0 0	0 0 0 0	0 0 0 0 0 0 0	0 0 0 0 0	-TD 0 0 0 0 0 0 0 0 0 0 0 0 0 0 0 0 0 0 0	PD 0 0 0 1 0 0 0 0 0 0 0 0 0 0 0 0 0 0 0	0 0 1 0	0 0 0 0	0 0 0 0 0 0 0	0 0 0 0 0 0 0	Oct 13 Oct 18 Nov 12 Nov 22 Dec 6 Dec 13 Dec 20 Dec 27 Jan 3	Buf Hou Ind @ Bal @ Min Ten @ Bal Chi	W W L U L L	PS PS PS DNP S P S S	V 3 3 2 10 3	Vaived 3 2 2 10 3	by T 0 1 0 0	0.0 0.0 0.0 0.0 0.0	0.0 0.0 0.0 0.0 0.0	Nov. 2 0 0 0 0 0	4 and 0 0 0 0	clain 0 0 0 0	med I))))	by Ja 0 0 0 0	acks 1 1 1 0	onvil 0 0 0 0	0 0 0 0	0 0 0 0	0 0 0 0	0 0 0 0
Sept 9 Sept 16 Sept 23 Sept 30 Oct 7 Oct 15 Oct 21 Oct 28 Nov 1 Nov 12 Nov 25 Dec 2 Dec 9 Dec 16 Dec 23	@ Min Det @ KC @ LAC Ari @ GB LAR @ Ari Oak NYG @ TB @ Sea Den Sea Chi	W/L W L L L L W L L W L L W L L L L W W L	P/S p p IA p p S IA PS p p p	0 0 4 2 3 1	0 0 3 1 3 1 0 0 0	0 0 1 1 1 0 0 0	0.0 0.0 0.0 0.0 0.0 0.0 0.0 0.0 0.0 0.0	0.0 0.0 0.0 0.0 0.0 0.0 0.0 0.0 0.0 0.0	0 0 0 0 0 0 0	0 0 0 0 0 0 0	0 0 0 0 0 0 0	0 0 0 0 0 0 0	0 0 0 0 0 0 0	0 0 0 1 0 0 0	0 0 1 0 0 0 0	0 0 0 0 0 0 0 0	0 0 0 0 0 0 0 0	0 0 0 0 0 0 0	Oct 13 Oct 18 Nov 12 Nov 22 Dec 6 Dec 13 Dec 20 Dec 27 Jan 3	Buf Hou Ind @ Bal @ Min Ten @ Bal Chi	W W L U L L	PS PS PS DNP S P S S	V 3 3 2 10 3	Vaived 3 2 2 10 3	by T 0 1 0 0	0.0 0.0 0.0 0.0 0.0	0.0 0.0 0.0 0.0 0.0	Nov. 2 0 0 0 0 0	4 and 0 0 0 0	clain 0 0 0 0	med I))))	by Ja 0 0 0 0	acks 1 1 1 0	onvil 0 0 0 0	0 0 0 0	0 0 0 0	0 0 0 0	0 0 0 0
Sept 9 Sept 16 Sept 23 Sept 30 Oct 7 Oct 15 Oct 21 Oct 28 Nov 1 Nov 12 Nov 25 Dec 2 Dec 9 Dec 16	@ Min Det @ KC @ LAC Ari @ GB LAR @ Ari Oak NYG @ TB @ Sea Den Sea	W/L W L L L L W U L L L L L L L L L L L L	P/S p p IA p p S IA PS p p p	0 0 4 2 3 1 0 0 0 0	0 0 3 1 3 1 0 0 0 0	0 0 1 1 1 0 0	0.0 0.0 0.0 0.0 0.0 0.0 0.0 0.0 0.0	0.0 0.0 0.0 0.0 0.0 0.0 0.0 0.0 0.0 0.0	0 0 0 0 0 0	0 0 0 0	0 0 0 0 0 0 0 0	0 0 0 0 0	-TD 0 0 0 0 0 0 0 0 0 0 0 0 0 0 0 0 0 0 0	PD 0 0 0 1 0 0 0 0 0 0 0 0 0 0 0 0 0 0 0	0 0 1 0	0 0 0 0	0 0 0 0 0 0 0	0 0 0 0 0 0 0	Oct 13 Oct 18 Nov 12 Nov 22 Dec 6 Dec 13 Dec 20 Dec 27 Jan 3	Buf Hou Ind @ Bal @ Min Ten @ Bal Chi	W W L U L L	PS PS PS DNP S P S S	V 3 3 2 10 3	Vaived 3 2 2 10 3	by T 0 1 0 0	0.0 0.0 0.0 0.0 0.0	0.0 0.0 0.0 0.0 0.0	Nov. 2 0 0 0 0 0	4 and 0 0 0 0	clain 0 0 0 0	med I))))	by Ja 0 0 0 0	acks 1 1 1 0	onvil 0 0 0 0	0 0 0 0	0 0 0 0	0 0 0 0	0 0 0 0

					GR	EG N	ЛАВ	IN'S	NFI	L ST/	ATIS	TIC	5						
REGU	LAR SEASON	1		TAC	KLES						INT	ERCE	PTIOI	NS		FUN	/IBLE	S	
Year	Team	GP	GS	Tot	Solo	Asst	Sk	Yds	QBP	TFL	No	Yds	Lg	TD	PD	FF	FR	Yds	SpT
2017	BUF/SF	7	0	1	1	0	0.0	0.0	0	0	0	0	0	0	1	0	0	0	1
2018	San Francis	co 13	1	11	9	2	0.0	0.0	0	0	0	0	0	0	1	1	1	2	3
2019	Cincinnati	9	0	1	1	0	0.0	0.0	0	0	0	0	0	0	1	0	0	0	1
2020	TEN/JAX	5	4	21	20	1	0.0	0.0	0	0	0	0	0	0	3	0	0	0	0
NFL T	otals	34	5	34	31	3	0.0	0.0	0	0	0	0	0	0	6	1	1	2	5

Single-Game Highs


Tackles - 10 vs. Chicago (12/27/20)

Passes Defensed - 1 (Six times, last at Baltimore 12/20/20)

Forced Fumble - 1 at Los Angeles Chargers (9/30/18)

Fumble Recovery - 1 against Chicago (12/23/18)

Special Teams Tackles - 1 (Five times, last at Miami 12/22/19)



45 MARCH

LINEBACKER • 5'11" • 228 LBS • COLLEGE: AKRON

ACQUIRED: FREE AGENT - 2021 • NFL EXPERIENCE (NFL/TITANS): 7/1

HOMETOWN: DANVILLE, ILL.

GAMES PLAYED/GAMES STARTED: 59/5 (PLAYOFFS: 3/0)

PRO: The Titans signed free agent Justin March during the 2021 offseason to add depth to the linebacking corps and experience to the special teams units. The 5-foot-11-inch, 228-pounder brings 59 games of NFL experience, spending time with the Dallas Cowboys, Seattle Seahawks, Miami Dolphins and Kansas City Chiefs. The Danville, Ill., native entered the NFL as an undrafted free agent with the Chiefs in 2015 and has totaled 29 tackles and 16 special teams stops over his career.

TITANS TIDBITS:

- March wears a purple rubber wristband that says 'KWKP,' which stands for 'Keep Working, Keep Praying.' The motto was born out of conversations with his father, Randy, who wore the same wristband before he passed away of cancer in 2016.
- After losing his father, Randy, and younger brother, Logan, within a short timespan, March leaned on his faith. While playing for the Cowboys, March and two teammates went viral for a video in which they were baptized in a rehabilitation pool at the team facility.
- March hosts an annual skills camp for kids in his hometown of Danville,

CAREER TRANSACTIONS:

- The Danville, III., native originally signed with the Kansas City Chiefs as a rookie free agent following the 2015 NFL Draft.
- Waived by the Chiefs on Sept. 2, 2017.
- Claimed by the Miami Dolphins off waivers from the Chiefs on Sept. 3, 2017.
- Waived by the Dolphins on Sept. 26, 2017.
- Claimed by the Seattle Seahawks off waivers from the Dolphins on Sept. 27, 2017.
- Waived by Seattle on Oct. 7, 2017.
- Signed by the Dallas Cowboys as a free agent on Oct. 11, 2017.
- Signed a one-year contract extension with the Cowboys on March 7, 2019.
- Signed a one-year contract extension with the Cowboys on March 20, 2020.
- · Waived by the Cowboys on Sept. 5, 2020.
- Signed by the Cowboys as a free agent on Sept. 6, 2020.
- Signed by the Titans as a free agent on May. 6, 2021.

SEASON RECAPS:

2020 (12/0 - Dallas): Appeared in 12 games primarily on special teams and totaled four special teams tackles. Was inactive for one contest. Placed on injured reserve on Dec. 19.

 Against Seattle (9/27), played in his 50th career game and tallied one special teams tackle.

2019 (16/0 - Dallas): Saw action in all 16 games for the second consecutive season. Totaled six tackles, one pass defensed, and a careerhigh six special teams stops.

 Against Los Angeles Rams (12/15), tallied six tackles and one pass defensed.

2018 (16/0, 2/0 - Dallas): Played in all 16 games for the first time in his career and amassed three special teams tackles added one tackle. Saw action in both of the club's postseason games.

- At Carolina (9/9), tallied one tackle.
- At N.Y. Jets (10/13), posted two special teams stops.

2017 (2/0 - Miami; 1/0 - Seattle; 7/0 - Dallas): Appeared in 10 games for the Dolphins (two), Seahawks (one) and Cowboys (seven). Tallied three special teams stops on the season. Was inactive for two games while with Dallas.

• At San Francisco (10/22), made his Cowboys debut and posted a special teams tackle.

2016 (5/5, 1/0 - Kansas City): Started five contests for the Chiefs and recorded 22 tackles, one tackle for loss and two passes defensed before being placed on injured reserve on Oct. 18. Was inactive for one game. Activated from injured reserve on Dec. 30 and appeared in the club's postseason game.

- Against San Diego (9/11), made his NFL debut and his first career start. Tallied a career-high nine tackles.
- At Houston (9/18), posted eight tackles and one tackle for loss.

2015 (0/0 - Kansas City): Spent the season on injured reserve after suffering an injury during the preseason.

COLLEGE:

- Appeared in 46 games with 35 starts over four seasons at Akron (2011-14). Totaled 250 tackles, 3.5 sacks, 14 tackles for loss, four interceptions, 14 passes defensed and two forced fumbles.
- As a senior (2014), saw action in 11 games with 10 starts and finished second on the team with 72 tackles. Added two sacks, six tackles for loss, eight passes defensed and two forced fumbles. Named team captain.
- As a junior (2013), started all 12 games and finished second on the squad with 80 tackles. Also posted a sack, 4.5 tackles for loss, a team-high three interceptions with one returned for a touchdown and two passes defensed. Earned third-team All-MAC recognition.
- As a sophomore (2012), started 11 games and ranked third on the team with 62 tackles. Added two tackles for loss and one interception.
- As a freshman (2011), played in all 12 games and made two starts.
 Registered 36 tackles, a half sack, 1.5 tackles for loss and one pass defensed.
- Graduated from Akron with a degree in sports administration.

PERSONAL:

- Attended Danville (III.) High School where he earned first-team all-conference recognition, all-area honors, and was named all-area player of the year as a senior after recording 153 tackles.
- · Also lettered in basketball and baseball.
- Married to Paige, and the couple has two children.
- Has four siblings, Collis, Ashley, Randy Jr., and Logan, who passed away.
- Son of Michelle and the late Randy Lillard.
- Follow March on Instagram @jaymarch_lillard and on Twitter @Bubba_ March.
- Born Justin March on July 5, 1993 in Danville, Ill.

JUSTIN MARCH'S DEF	ENSIVE GAME-BY-GAME
2016 Kansas City Chiefs	Dec 23 TB W p 0 0 0 0.0 0.0 0 0 0 0 0 0 0 0 0
Date Opp W/L P/S Tot Solo Asst Sk - Yds QBP TFL Int - Yds -TD PD FF FR - Yds SpT	Dec 30 @ NYG W p 0 0 0 0.0 0.0 0 0 0 0 0 0 0 0 0 1
Sept 11 SD W S 9 8 1 0.0 0.0 0 0 0 0 0 0 0 0 0 0	Totals 10-6 16/0 1 0 1 0.0 0.0 0 0 0 0 0 0 0 0 3
Sept 18 @ Hou L S 8 4 4 0.0 0.0 0 1 0 0 0 0 0 0 0	Playoffs
Sept 25 NYJ W S 0 0 0 0.0 0.0 0 0 0 0 1 0 0 0	Date Opp W/L P/S Tot Solo Asst Sk - Yds QBP TFL Int - Yds -TD PD FF FR - Yds SpT
Oct 2 @ Pit L S 5 3 2 0.0 0.0 0 0 0 0 0 0 0 0 0	Jan 5 Sea W p 0 0 0 0.0 0.0 0 0 0 0 0 0 0 0 0
Oct 16 @ Oak W S 0 0 0 0.0 0.0 0 0 0 0 1 0 0 0	Jan 12 @ LAR L p 0 0 0 0.0 0.0 0 0 0 0 0 0 0 0
Placed on injured reserve on Oct. 18, 2016	Totals 0-1 1/0 0 0 0 0.0 0.0 0 0 0 0 0 0 0 0
Activated from injured reserve on Dec. 30, 2016.	
Jan 1 @ SD W IA	2019 Dallas Cowboys
Totals 3-2 5/5 22 15 7 0.0 0.0 0 1 0 0 0 2 0 0 0	Date Opp W/L P/S Tot Solo Asst Sk - Yds QBP TFL Int - Yds -TD PD FF FR - Yds SpT
Playoffs	Sept 8 NYG W p 0 0 0 0.0 0.0 0 0 0 0 0 0 0 0 0
Date Opp W/L P/S Tot Solo Asst Sk - Yds QBP TFL Int - Yds -TD PD FF FR - Yds SpT	Sept 15 @ Was W p 0 0 0 0.0 0.0 0 0 0 0 0 0 0 0 0
Jan 15 Pit L p 0 0 0 0.0 0.0 0 0 0 0 0 0 0 0 0 0 0 0	Sept 22 Mia W p 0 0 0 0.0 0.0 0 0 0 0 0 0 0 1
Totals 0-1 1/0 0 0 0 0.0 0.0 0 0 0 0 0 0 0 0 0	Sept 29 @ NO L p 0 0 0.0 0.0 0 0 0 0 0 0 0 0 1
2047 Minmi Dalmhina Caettle Caebaurta Dallas Caurbaya	Oct 6 GB L p 0 0 0 0.0 0.0 0 0 0 0 0 0 0 0 0
2017 Miami Dolphins, Seattle Seahawks, Dallas Cowboys Date Opp W/L P/S Tot Solo Asst Sk - Yds QBP TFL Int - Yds -TD PD FF FR - Yds SpT	Oct 13 @ NYJ L p 0 0 0 0.0 0.0 0 0 0 0 0 0 0 0 2
Date Opp W/L P/S Tot Solo Asst Sk - Yds QBP TFL Int- Yds -TD PD FF FR- Yds SpT Sept 17 @ LAC W p 0 0 0 0 0.0 0.0 0 0 0 0 0 0 0 0 0 1	Oct 20 Phi W p 0 0 0 0.0 0.0 0 0 0 0 0 0 0 0 0 0 0 0
Sept 24 @ NYJ L p 0 0 0 0.0 0.0 0 0 0 0 0 0 0 0 0 0 0	
Waived by the Dolphins and claimed by the Seahawks.	Nov10 Min L p 0 0 0 0.0 0.0 0 0 0 0 0 0 0 0 0 0 0 0
Oct 1 Ind W p 0 0 0 0.0 0.0 0 0 0 0 0 0 0 0 0 0 0	Nov 24 @ NE L p 0 0 0 0.0 0.0 0 0 0 0 0 0 0 0 0 0
Waived by the Seahawks and claimed by the Cowboys.	Nov 28 Buf L p 0 0 0 0.0 0.0 0 0 0 0 0 0 0 0 0 0 0
Oct 22 @ SF W p 0 0 0 0.0 0.0 0 0 0 0 0 0 0 0 1	Dec 5 @ Chi L p 0 0 0 0.0 0.0 0 0 0 0 0 0 0 0 1
Nov 5 KC W p 0 0 0 0.0 0.0 0 0 0 0 0 0 0 0 0 0	Dec 15 LAR W p 6 5 1 0.0 0.0 0 0 0 0 0 1 0 0 0
Nov 12 @ Atl L IA	Dec 22 @ Phi L p 0 0 0 0.0 0.0 0 0 0 0 0 0 0 0 0
Nov 19 Phi L p 0 0 0 0.0 0.0 0 0 0 0 0 0 0 0 0	Dec 29 Was W p 0 0 0 0.0 0.0 0 0 0 0 0 0 0 0 0
Nov 30 Was W p 0 0 0 0.0 0.0 0 0 0 0 0 0 0 0 0	Totals 8-8 16/0 6 5 1 0.0 0.0 0 0 0 0 1 0 0 6
Dec 10 @ NYG W p 0 0 0 0.0 0.0 0 0 0 0 0 0 0 1	
Dec 17 @ Oak W p 0 0 0 0.0 0.0 0 0 0 0 0 0 0 0	2020 Dallas Cowboys
Dec 24 Sea L IA	Date Opp W/L P/S Tot Solo Asst Sk - Yds QBP TFL Int - Yds -TD PD FF FR - Yds SpT
Dec 31 @ Phi W p 0 0 0 0.0 0.0 0 0 0 0 0 0 0 0 0	Sept 13 @ LAR L p 0 0 0 0.0 0.0 0 0 0 0 0 0 0 0 0
Totals 8-4 10/0 0 0 0 0.0 0.0 0 0 0 0 0 0 0 3	Sept 20 Atl W p 0 0 0 0.0 0.0 0 0 0 0 0 0 0 1
	Sept 27 @ Sea L p 0 0 0 0.0 0.0 0 0 0 0 0 0 0 1
2018 Dallas Cowboys	Oct 4 Cle L p 0 0 0.0 0.0 0 0 0 0 0 0 0 0 0
Date Opp W/L P/S Tot Solo Asst Sk - Yds QBP TFL Int - Yds -TD PD FF FR - Yds SpT	Oct 11 NYG W p 0 0 0 0.0 0.0 0 0 0 0 0 0 0 0 0
Sept 9 @ Car L p 1 0 1 0.0 0.0 0 0 0 0 0 0 0 0 0	Oct 19 Ari L p 0 0 0 0.0 0.0 0 0 0 0 0 0 0 0
Sept 16 NYG W p 0 0 0 0.0 0.0 0 0 0 0 0 0 0 0 0	Oct 25 @ Was L p 0 0 0 0.0 0.0 0 0 0 0 0 0 0 1
Sept 23 @ Sea L p 0 0 0 0.0 0.0 0 0 0 0 0 0 0 0 0	Nov1 @ Phi L p 0 0 0 0.0 0.0 0 0 0 0 0 0 0 0 0
Sept 30 Det W p 0 0 0.0 0.0 0 0 0 0 0 0 0 0 0 0 0 0	Nov 8 Pit L p 0 0 0 0.0 0.0 0 0 0 0 0 0 0 0 0
Oct 7 @ Hou L p 0 0 0 0.0 0.0 0 0 0 0 0 0 0 0 0 0	Nov 22 @ Min W IA
Oct 14 Jax W p 0 0 0 0.0 0.0 0 0 0 0 0 0 0 0 1	Nov 26 Was L p 0 0 0 0.0 0.0 0 0 0 0 0 0 0 0 0
Oct 21 @ Was L p 0 0 0 0.0 0.0 0 0 0 0 0 0 0 0 0 0 0 0	Dec 8 @ Bal L p 0 0 0 0.0 0.0 0 0 0 0 0 0 0 0 0
	Dec 13 @ Cin W p 0 0 0 0.0 0.0 0 0 0 0 0 0 0 0 1
Nov11 @ Phi W p 0 0 0 0.0 0.0 0 0 0 0 0 0 0 0 0 0 0 0	Placed on injured reserve on Dec. 19, 2020
Nov 22 Was W p 0 0 0 0.0 0.0 0 0 0 0 0 0 0 0 0 0 0 0	Totals 4-9 12/0 0 0 0 0.0 0.0 0 0 0 0 0 0 0 4
Nov 29 NO W p 0 0 0 0.0 0.0 0 0 0 0 0 0 0 0 0 0 0 0	
Dec 9 Phi W p 0 0 0 0.0 0.0 0 0 0 0 0 0 0 0 0 0 1	
Dec 16 @ Ind L p 0 0 0 0.0 0.0 0 0 0 0 0 0 0 0 0 0	
	l e e e e e e e e e e e e e e e e e e e
	-

					JUS'	TIN N	ЛAR	CH'	S NF	L S	ATI	STIC	S						
REGUI	LAR SEASON			TAC	KLES						INT	ERCE	PTIO	NS		FUN	/IBLE	S	
Year	Team	GP	GS	Tot	Solo	Asst	Sk	Yds	QBP	TFL	No	Yds	Lg	TD	PD	FF	FR	Yds	SpT
2016	Kansas City	5	5	22	15	7	0.0	0.0	0	1	0	0	Ō	0	2	0	0	0	0
2017	MIA/SEA/DAI	L 10	0	0	0	0	0.0	0.0	0	0	0	0	0	0	0	0	0	0	3
2018	Dallas	16	0	1	0	1	0.0	0.0	0	0	0	0	0	0	0	0	0	0	3
2019	Dallas	16	0	6	5	1	0.0	0.0	0	0	0	0	0	0	1	0	0	0	6
2020	Dallas	12	0	0	0	0	0.0	0.0	0	0	0	0	0	0	0	0	0	0	4
NFL To	otals	59	5	29	20	9	0.0	0.0	0	1	0	0	0	0	3	0	0	0	16
.																		_	
PLAYO	DFFS			TAC	CKLES	5					ll.	NTER	CEPT	IONS		FUN	/IBLE	_	
Year	Team	GP	GS	Tot	Solo	Asst	Sk	Yds	QBP	TFL	No	Yds	Lg	TD	PD	FF	FR	Yds	SpT
2016	Kansas City	1	0	0	0	0	0.0	0.0	0	0	0	0	0	0	0	0	0	0	0
2018	Dallas	2	0	0	0	0	0.0	0.0	0	0	0	0	0	0	0	0	0	0	0
NFL To	otals	3	0	0	0	0	0.0	0.0	0	0	0	0	0	0	0	0	0	0	0

<u>Single-Game Highs</u> Tackles - 9 vs. San Diego (9/11/16)

Tackle For Loss - 1 at Houston (9/18/16)


Passes Defensed - 1 (Three times, last vs. L.A. Rams 12/15/19) Special Teams Tackles -

Special Teams Tackles - 2 at N.Y. Jets (10/13/19)

Playoff Single-Game Highs

Tackles -

Tackle For Loss -



TUCKER MCCANN

KICKER • 6'0" • 218 LBS • COLLEGE: MISSOURI

ACQUIRED: FREE AGENT - 2020 • NFL EXPERIENCE (NFL/TITANS): 1/1

HOMETOWN: O'FALLON, ILL.

GAMES PLAYED/GAMES STARTED: 0/0 (PLAYOFFS: 0/0)



PRO: The Titans signed Tucker McCann as a rookie free agent following the 2020 NFL Draft to add competition to the kicking position. As a rookie, McCann was on the Titans' practice squad for the first seven games and spent the remainder of the campaign on the practice squad/injured list. The 6-foot, 218-pounder appeared in 49 games over four seasons at Missouri (2016-19), and finished his career with 358 points which ranked second in program history. McCann was successful on 61 of 84 career field goals for a 72.6-percent career success rate. His 61 field goals were good for the second-most in Missouri history, and he finished his career with three of the program's all-time top-25 scoring seasons. The O'Fallon, Ill., native converted 175 of 187 extra point attempts over four seasons for the Tigers.

CAREER TRANSACTIONS:

- The O'Fallon, Ill., native was signed by the Titans as a rookie free agent on May 7, 2020.
- Waived by the Titans on Sept. 5, 2020 and signed to the practice squad a day later.
- Placed on the practice squad/injured list on Nov. 7, 2020.
- Re-signed by the Titans on Jan. 11, 2021.

SEASON RECAPS:

2020 (0/0): Spent the first seven games on the Titans' practice squad. Placed on the practice squad/injured list on Nov. 7 and spent the remainder of the campaign on the list.

COLLEGE:


- Appeared in 49 games over four seasons at Missouri and finished his career with 358 points which ranked second in program history. Was successful on 61 of 84 career field goals for a 72.6-percent career success rate and his 61 field goals were good for the second-most in Missouri history. McCann finished his career with three of the program's all-time top-25 scoring seasons. Made a career-long field goal of 57 yards, and his three successful career kicks of 50+ yards rank third-most in school history. Converted 175 of 187 extra point attempts over four seasons. Also tallied 304 kickoffs for 19,117 yards and a 62.9-yard average while with the Tigers, and 201 of his kickoffs went for touchbacks. Served as the team's punter in 2019 and amassed 2,940 yards on 68 punts for a 43.2-yard average. He had 20 punts of 50+ yards and 25 punts downed inside the 20-yard line.
- As a senior (2019), appeared in 13 games and handled place kicking, field goal kicking and punting duties. Totaled 82 points which ranked as the 24th-most in a single season in program history. Converted 16 of 22 field goals for a 72.7-percent success rate and was successful on 34 of 37 extra points. Also totaled 64 kickoffs for 4,132 yards with 58 touchbacks and a 64.6-yard average. Punted 68 times for 2,940 yards with a 43.2-yard average and a career-long punt of 62 yards. 25 of his 68 punts went inside the 20-yard line and 20 punts went for 50+ yards.

- Against Southeast Missouri State (9/14), became the first NCAA D1 kicker this century to have four punts of 50+ yards and three field goals of 40+ yards, including a season-high 52-yard field goal.
- As a junior (2018), saw action in 12 games and totaled 123 points which ranked third-most in school history. Converted 24 of 33 field goals for a 74.7 percent success rate, and his 24 field goals were the second-most in a single-season in program history. Added 51 extra points on 54 tries. Tallied 94 kickoffs for 5,762 yards including 56 touchbacks.
- As a sophomore (2017), appeared in 13 games and converted 15 of 17 field goals for a career-high 88.2 percent success rate, which ranked second-best in the SEC and fifth-best in the nation. Also connected on 51 of 53 extra point attempts. Recorded 82 kickoffs and his 45 touchbacks ranked 12th in the nation.
- As a freshman (2016), appeared in 12 games and made six of 12 field goals with a long of 46 yards. Converted 39 of 43 extra point attempts. Added 64 kickoffs including 42 touchbacks.
- · Majored in art at Missouri.

PERSONAL:

- Attended O'Fallon (III.) High School where he was rated as a consensus three-star recruit.
- Rated as the third-best placekicker nationally by Rivals, fourth-best by ESPN and fifth-best by 247Sports.
- Rated as a five-star punter and kicker by Kohl's Kicking Academy and was named as the top-rated kicker and No. 5 punter in the 2016 class.
- Connected on 74 of 79 extra points as a senior and made at least one field goal of 50+ yards each year in high school.
- Broke an Illinois state record that had stood since 1996 when he kicked a 60-yard field goal as a junior.
- Was a second team Post-Dispatch All-Metro selection after recording 53 points as a junior.
- Son of Jeff and Liz McCann.
- Follow McCann on Twitter and Instagram @tuckermccann.
- Born Tucker Jeffrey McCann on Nov. 10, 1997 in O'Fallon, Ill.

	TUCKER McCANN'S NFL STATISTICS																						
REGU	LAR SEASO	N	P	ΑT	FG			1-	19	20-29		30-39		40-49		50+				Kickoffs			
Date	Team	GP	Ma	Att	Ma	Att	Pct	Ма	Att	Ма	Att	Ма	Att	Ма	Att	Ма	Att	LG	Pts	No	InEZ	TB P	ctTB
2020	Tennessee	0			Prac	ctice S																	
NFL T	otals	0	0	0	0	0	-	0	0	0	0	0	0	0	0	0	0	-	0	0	0	0	-



RACEY MCMATH

WIDE RECEIVER • 6'3" • 217 LBS • COLLEGE: LOUISIANA STATE ACQUIRED: 6TH ROUND - 2021 • NFL EXPERIENCE: ROOKIE

HOMETOWN: NEW ORLEANS, LA.

GAMES PLAYED/GAMES STARTED: 0/0 (PLAYOFFS: 0/0)



PRO: The Titans selected Racey McMath with the 205th overall pick in the sixth round of the 2021 NFL Draft. The 6-foot-3 inch, 217-pound wide receiver possesses tremendous size and explosion for the position. He gained valuable experience as a special teams standout during his career at Louisiana State University, which allows him to compete immediately for a spot on the gameday roster. A native of New Orleans, La., he spent four seasons at LSU, appearing in 34 total games with six starts. He was a key contributor during the Tigers' 2019 national championship campaign.

TITANS TIDBITS:

- McMath's roommate at Louisiana State in 2019 was current Titans cornerback Kristian Fulton.
- After he was drafted, McMath listed wide receiver Julio Jones as his football role model. Less than two weeks later, the two became teammates when the Titans traded with the Atlanta Falcons to acquire Jones.
- His parents named him Racey due to the fact that during his mom's pregnancy, he never stayed still. "It felt like he was just racing in my stomach," said his mom, Pam, "so we said, 'OK, that's going to be his name—let's call him Racey."

CAREER TRANSACTIONS:

• The New Orleans, La., native was selected by the Titans in the sixth round (205th overall) of the 2021 NFL Draft.

COLLEGE:

 During four seasons at Louisiana State, McMath appeared in 34 games with six starts. His career totals included 33 receptions for 522 yards and four touchdowns. He also served as a key contributor on special teams, collecting six special teams tackles and forced a fumble.

AS A SENIOR (2020), started all six games in which he appeared and caught 14 passes for 195 yards and one touchdown. Added a pair of special teams tackles and a forced fumble.

- At Missouri (10/10), forced a fumble on punt coverage in the second quarter, which led to an LSU touchdown one play later.
- At Auburn (10/31), produced five catches for 51 yards. His five receptions tied his career high.
- At Arkansas (11/21), caught a 30-yard touchdown pass in the second quarter.

AS A JUNIOR (2019), developed into a key contributor among LSU's fleet of wide receivers, appearing in 14 games during a national championship season. Produced career highs with 17 receptions, 285 receiving yards and three touchdowns. Caught at least one pass in five of LSU's final six games. Added two special teams tackles.

- At Vanderbilt (9/21), established a career high with five receptions for 48 yards, including a six-yard touchdown.
- At Mississippi State (10/19), finished with three receptions for 78 yards.
 Outran defenders on a 60-yard touchdown reception from Joe Burrow.
- Against Texas A&M (11/30), caught two passes for 67 yards, including a 58-yard touchdown reception.

AS A SOPHOMORE (2018), played in 12 games and caught two passes for 42 yards. Also contributed two tackles on special teams.

 Against Ole Miss (9/29), posted two receptions for 42 yards, including a long of 23 yards.

AS A FRESHMAN (2017), played in the first two games of the season against Brigham Young and Chattanooga.

• Majored in interdisciplinary studies at Louisiana State.

PERSONAL:

- Attended Edna Karr (New Orleans, La.) High School, where he helped lead the Cougars to state championship games as both a junior and senior.
 Rated a three-star recruit by 247Sports, Rivals, ESPN, and Scout and listed as a Top 30 overall prospect in Louisiana by 247Sports, Rivals, and ESPN
- As a senior in 2016, caught a pair of touchdown passes in helping Karr to a perfect 14-0 mark and the 4A state title in 2016. Named first team 4A by the Louisiana Sports Writers Association.
- Also ran track in high school and helped the relay team to a third-place finish in the 4x200 relay in spring 2016.
- Follow McMath on Twitter at @ohrae17_ and on Instagram at @ohrae17.
- Son of Pam and James McMath.
- Born Racey James McMath on June 14, 1999 in New Orleans, La.

	RACEY McMATH'S COLLEGE STATISTICS														
						RUSHING									
Year	Team C	GP	GS	No	Yds	Avg	Lg	TD	Att	Yds	Avg	Lg	TD		
2017	Louisiana State	2	0	0	0	-	-	0	0	0	-	-	0		
2018	Louisiana State	12	0	2	42	21.0	23	0	0	0	-	-	0		
2019	Louisiana State	14	0	17	285	16.8	60t	3	0	0	-	-	0		
2020	Louisiana State	6	6	14	195	15.8	30t	1	0	0	-	-	0		
Totals		34	6	33	522	15.8	60t	4	0	0	-	-	0		


Single-Game Highs

Receptions - 5 (Twice, last at Auburn, 10/31/20) Receiving Yards - 76 at Mississippi State (10/19/19) Long Reception - 60t at Mississippi State (10/19/19) Receiving Touchdowns - 1 (Four times, last vs. Arkansas, 11/21/20)

Additional Statistics

Special Teams Tackles - 6 (Total), 2 (2020), 2 (2019), 2 (2018)

Special Teams Forced Fumbles - 1 (2020)



28 McNICHOLS

RUNNING BACK • 5'9" • 205 LBS • COLLEGE: BOISE STATE

ACQUIRED: FREE AGENT - 2020 • NFL EXPERIENCE (NFL/TITANS): 2/2

HOMETOWN: SAN MARGARITA, CALIF.

GAMES PLAYED/GAMES STARTED: 20/0 (PLAYOFFS: 1/0)



PRO: The Titans brought back Jeremy McNichols during 2020 training camp to add depth and competition to the running back corps and he paid immediate dividends appearing in all 16 games and registering 204 rushing yards. The Titans originally signed McNichols from the Denver Broncos' practice squad in December 2018. The 5-foot-9-inch, 205-pounder is a versatile back that also contributes on special teams units. The Boise State product was originally a 2017 fifth-round selection of the Tampa Bay Buccaneers. He has also spent time with the San Francisco 49ers, Indianapolis Colts, Chicago Bears and Jacksonville Jaguars in his NFL career.

CAREER HIGHLIGHTS:

 In 2020, McNichols saw action in all 16 games for the Titans and rushed the ball 47 times for 204 yards with a touchdown while catching 12 passes for 55 yards out of the backfield.

TITANS TIDBITS:

 McNichols was coached by hip-hop artist Snoop Dogg while playing youth football in the Snoop Youth Football League in Los Angeles, Calif.
 McNichols played both alongside and against numerous NFL players. The SYFL serves children between the ages of five and 13 years old, teaching them the values of teamwork, good sportsmanship, discipline, and selfrespect, while also stressing the importance of academics.

CAREER TRANSACTIONS:

- The Santa Margarita, Calif., native was originally selected by the Tampa Bay Buccaneers in the fifth round (162nd overall) of the 2017 NFL Draft.
- Waived by the Buccaneers on Sept. 2, 2017.
- Signed by the San Francisco 49ers to the team's practice squad on Sept. 4, 2017.
- Signed by the 49ers to their active roster from the practice squad on Nov. 29, 2017.
- Waived by the 49ers on Sept. 1, 2018.
- Signed by the Indianapolis Colts to the team's practice squad on Sept. 4, 2018.
- Released by the Colts from their practice squad Sept. 13, 2018 and signed back to the Colts' practice squad on Sept. 19, 2018.
- Signed by the Colts to their active roster from the practice squad on Sept. 28, 2018.
- Waived by the Colts on Oct. 2, 2018.
- Signed by the Denver Broncos to the team's practice squad on Oct. 10, 2018.
- Signed by the Titans to their active roster from the Denver Broncos' practice squad on Dec. 3, 2018.
- Waived by the Titans on Aug. 31, 2019.
- Signed by the Chicago Bears to the team's practice squad on Nov. 20, 2019.
- Released by the Bears from their practice squad Dec. 11, 2019.
- Signed by the Jacksonville Jaguars to the team's practice squad on Dec. 18, 2019.
- Signed by the Jaguars to their active roster from the practice squad on Dec. 28, 2019.
- Waived by the Jaguars on May 4, 2020.
- Signed by the Titans as a free agent on Aug. 26, 2020.
- Waived by the Titans on Sept. 5, 2020 and signed to the team's practice squad a day later.
- Activated from the practice squad to the active roster standard elevation on Sept. 14, 2020.
- Activated from the practice squad to the active roster standard elevation on Sept. 19, 2020.

• Signed by the Titans to their active roster from the practice squad on Sept. 23, 2020.

SEASON RECAPS:

2020 (16/0, 1/0 - Tennessee): Played in all 16 games for the first time in his career and rushed the ball 47 times for 204 yards with a touchdown. Caught 12 passes for 55 yards out of the backfield. Saw action as a reserve in the postseason contest and rushed once for four yards. Scored his first career touchdown against Cleveland (12/6/20).

- Against Buffalo (10/13), saw significant action as a reserve at running back and carried the ball a career-high nine times for a career-best 28 yards. Caught one pass for three yards out of the backfield. Kept the Titans' initial fourth quarter touchdown drive alive with a seven-yard run on third-and-two.
- Against Houston (10/18), saw significant action as a reserve at running back and set a career-high with 51 rushing yards on five carries. Caught two passes for 11 yards out of the backfield. Recorded a career-long 20-yard rushing attempt in the third quarter. Posted a 17-yard run up the middle during the Titans' game-winning touchdown drive in overtime.
- At Cincinnati (11/1), saw action as a reserve at running back and carried the ball four times for 49 yards. Helped set up the Titans' second touchdown with a 17-yard run to the Bengals' nine-yard line in the fourth quarter.
- Against Chicago (11/8), played as a reserve at running back and rushed twice for 10 yards. Kept the Titans' opening scoring drive alive with a five-yard run on third-and-three in the first quarter.
- Against Indianapolis (11/12), saw action as a reserve at running back and rushed three times for 26 yards. Caught one pass for eight yards out of the backfield.
- At Indianapolis (11/29), saw action as a reserve at running back and rushed eight times for 20 yards.
- Against Cleveland (12/6), played as a reserve at running back and rushed twice for two yards with his first career touchdown. Made it a two-possession game with his first career touchdown on a one-yard rushing plunge late in the fourth quarter.
- At Jacksonville (12/13), saw action as a reserve at running back and rushed 11 times for nine yards. Caught one pass out of the backfield.
- Against Baltimore (1/10), saw action as a reserve at running back and on special teams in his postseason debut.

2019 (0/0 - Chicago; 1/0 - Jacksonville): Spent three weeks on the Bears' practice squad before being released. Spent one week on the Jaguars' practice squad before being signed to the team's active roster. Played as a reserve in one contest for the Jaguars.

2018 (1/0 - Indianapolis; 0/0 - Tennessee): Was inactive for three games and did not play in another contest for the Titans after being signed off the Broncos' practice squad on Dec. 3. Appeared in one contest with the Colts and carried the ball twice for four yards.

2017 (2/0 - San Francisco): Spent the first 11 weeks on the practice squad. Activated from the 49ers' practice squad on Nov. 29. Appeared in two games and registered a special teams tackle. Was inactive for three games.

COLLEGE:

• Played in 34 games, while starting the final 25 contests at Boise State (2014-16) and rushed 571 times for 3,205 yards (5.6 avg.) and 44 touchdowns. Caught 103 passes for 1,089 yards and 11 touchdowns. Also

returned 28 kickoffs for 554 yards (19.8 avg.).

- Earned second team All-Mountain West in both 2016 and 2015. Declared for the draft following his junior season (2016).
- As a junior (2016), started all 13 games and rushed 314 times for 1,709 yards (5.4 avg.) and 23 touchdowns. Posted 37 receptions for 474 yards (12.8 avg.) and four touchdowns.
- His 1,709 rushing yards and 27 total touchdowns were the third-most in a single season in Boise State history, while his 23 rushing touchdowns were the fourth-most in school history. He ranked second in the NCAA in total touchdowns, while standing third in rushing touchdowns.
- As a sophomore (2015), started 12 games and rushed 240 times for 1,337 yards (5.6 avg.) for 20 touchdowns, while catching 52 passes for 460 yards and six touchdowns.
- His 26 total touchdowns ranked second in the country and he set a Mountain West record for consecutive games with a rushing touchdown (12).
- As a true freshman (2014), played in nine games and rushed 17 times for 159 yards (9.4 avg.) and one touchdown. Snared 15 catches for 155 yards and one touchdown. Returned 19 kickoffs for 393 yards.

PERSONAL:

- Attended Santa Margarita (Calif.) High School where he registered 173 carries for 877 yards and nine touchdowns. Also hauled in 72 receptions for 934 yards and 10 touchdowns.
- As a senior (2013), had 163 carries for 798 yards and eight touchdowns

and 17 receptions for 191 yards and two touchdowns, earning first-team all-league, all-region and all-state honors.

- As a junior (2012), rushed for 37 yards and a touchdown on three carries and caught 25 passes for 329 yards and three touchdowns.
- As a sophomore (2011), caught 30 passes for 414 yards and five touchdowns and rushed three times for 42 yards.
- Follow McNichols on Twitter and Instagram at @JeremyMcNichols.
- Born Jeremy Theron McNichols on Dec. 26, 1995 in Long Beach, Calif.

JEREMY McNICHOL 2017 San Francisco 49ers RUSHING RECEIVING															RUSHING					RECEIVING								
Date					TD	2019 Jacksonville Jaguars Date Opp W/L P/S					Att	La	TD															
Dec 3	@ Chi	W	IA	All	Tus	Avy	Ly	טו	INU	ius	Avy	Ly	עו	Dec 29		Ind	W	n n	0	0	Avg	0	0	0	0	Avy	0	0
Dec 3	@ Hou	W	ΙA											Totals		IIIu	1-0	1/0	0	0		0	0	0	0		0	0
Dec 17	Ten	W	p	0	0	_	0	0	0	0	_	0	0	Totals				170	٠	٠		٠	٠		٠		٠	٠
Dec 24	Jax	W	D D	0	0	-	0	0	0	0	-	0	0	2020 Ter	nes	see Tit	ans			RUS	SHING				R	ECEIVI	NG	
Dec 31	@ LAR	W	ΙA	v	Ů		Ů	Ů	ľ	•		·	Ū	Date		Opp	W/L	P/S	Att		Avg	Lq	TD	No	Yds	Avg	Lq	TD
Totals		5-0	2/0	0	0		0	0	0	0		0	0	Sept 14	@	Den	W	D	0	0		0	0	0	0	-	0	0
														Sept 20	_	Jax	W	p	2	7	3.5	4	0	0	0	-	0	0
2018 Ind	ianapolis (olts			RUS	HING				R	ECEIVII	NG		Sept 27	@	Min	W	p p	0	0	-	0	0	1	5	5.0	5	0
Date	Орр	W/L	P/S	Att	Yds	Avg	Lg	TD	No	Yds	Avg	Lg	TD	Oct 13		Buf	W	p p	9	28	3.1	7	0	1	3	3.0	3	0
Sept 30	Hou	L	р	2	4	2.0	7	0	0	0	-	0	0	Oct 18		Hou	W	p	5	51	10.2	20	0	2	11	5.5	9	0
Totals		0-1	1/0	2	4	2.0	7	0	0	0		0	0	Oct 25		Pit	L	р	1	2	2.0	2	0	0	0	-	0	0
														Nov 1	@	Cin	L	р	4	49	12.3	17	0	0	0	-	0	0
2018 Ter	nnessee Tit				RUS	SHING					ECEIVII	١G		Nov 8		Chi	W	p	2	10	5.0	5	0	0	0	-	0	0
Date	Орр	W/L	P/S	Att	Yds	Avg	Lg	TD	No	Yds	Avg	Lg	TD	Nov 12		Ind	L	р	3	26	8.7	16	0	1	8	8.0	8	0
Dec 6	Jax	W	IA											Nov 22	@	Bal	W	р	0	0	-	0	0	1	2	2.0	2	0
Dec 16	@ NYG	W	IA											Nov 29	@	Ind	W	р	8	20	2.5	6	0	0	0	-	0	0
Dec 22	Was	W D												Dec 6	_	Cle	L	р	2	2	1.0	1t	1	3	15	5.0	8	0
Dec 30	Ind	L_	IA						-			_		Dec 13	@	Jax	W	p	11	9	0.8	6	0	1	0	0.0	0	0
Totals		3-1	0/0	0	0	-	0	0	0	0	•	0	0	Dec 20	•	Det	W	p	0	0	-	0	0	1	5	5.0	5	0
														Dec 27	@	GB	L	p	0	0	-	0	0	1	6	6.0	6	0
														Jan 3	@	Hou	W	p	0	0	4.0	0	0	0	0	4.0	0	00
														Totals			11-5	16/0	47	204	4.3	20	1	12	55	4.6	9	0
														Playoffs Jan 10		Bal	1	D	1	4	4.0	4	0	0	0	_	0	0
														Totals		Jui	0-1	1/0	1	4	4.0	4	0	Ō	0		0	0

			ا	JEREN	IY Mc	NICHO	DLS' N	IFL ST	ATISTI	CS				
REGU	LAR SEASON				RUSI	HING				RECE	IVING			
Year	Team	GP	GS	No	Yds	Avg	Lg	TD	Att	Yds	Avg	Lg	TD	
2017	San Francisco	2	0	0	0	-	0	0	0	0	-	0	0	
2018	IND/TEN	1	0	2	4	2.0	7	0	0	0	-	0	0	
2019	Jacksonville	1	0	0	0	-	0	0	0	0	-	0	0	
2020	Tennessee	16	0	47	204	4.3	20	1	12	55	4.6	9	0	
NFL T	otals	20	0	49	208	4.2	20	1	12	55	4.6	9	0	
PLAY	OFFS				RUSI	HING				RECE	IVING			
<u>Year</u>	Team	GP	GS	No	Yds	Avg	Lg	TD	Att	Yds	Avg	Lg	TD	
2020	Tennessee	1	0	1	4	4.0	4	0	0	0	-	0	0	
NFL T	otals	1	0	1	4	4.0	4	0	0	0	-	0	0	

Single-Game Highs

Rushes - 11 at Jacksonville (12/13/20)

Rushing Yards - 51 vs. Houston (10/18/20)

Long Rush - 20 vs. Houston (10/18/20)

Rushing Touchdowns - 1 vs. Cleveland (12/6/20)

Receptions - 3 vs. Cleveland (12/6/20)

Receiving Yards - 15 vs. Cleveland (12/6/20)

Long Reception - 9 vs. Houston (10/18/20)

Playoff Single-Game Highs

Rushes - 1 vs. Baltimore (1/10/21)

Rushing Yards - 4 vs. Baltimore (1/10/21)

Long Rush - 4 vs. Baltimore (1/10/21)

Additional Statistics

Special Teams Tackles - 1 (2017)

Veterans and Draft Picks Tennessee Titans 2021 Media Guide



QUENTON

CORNERBACK • 6'1" • 209 LBS • COLLEGE: STANFORD

ACQUIRED: FREE AGENT - 2021 • NFL EXPERIENCE (NFL/TITANS): 3/1

HOMETOWN: SAN DIEGO, CALIF.

GAMES PLAYED/GAMES STARTED: 14/1 (PLAYOFFS: 0/0)

• Against Tennessee (12/13), appeared in a Jaguars uniform for the first

PRO: The Titans signed veteran cornerback Quenton Meeks in 2021 to add experience to the secondary. Meeks spent time with the Jacksonville Jaguars and Los Angeles Chargers prior to joining the Titans, appearing in 14 total games. The 6-foot-1-inch, 209-pound defender entered the NFL as a rookie free agent with Jacksonville in 2018 and played in eight games during his rookie season. After spending most of 2019 and 2020 with the Chargers, he re-joined the Jaguars for the latter portion of 2020. A native of San Diego, Calif., he tallied seven interceptions during a three-year college career at Stanford.

CAREER HIGHLIGHTS:

• In 2018, appeared in eight games with one start as a rookie for the Jaguars and contributed four tackles and two passes defensed.

TITANS TIDBITS:

- · His father, Ron Meeks, coached in the NFL from 1991 to 2012, including stints as defensive coordinator for the Carolina Panthers and Indianapolis Colts. He was the defensive coordinator for the Colts during their Super Bowl XLI title run.
- · Meeks was born in Knoxville, Tenn.

CAREER TRANSACTIONS:

- · The San Diego, Calif., native was signed by the Jacksonville Jaguars as an undrafted free agent on April 30, 2018.
- · Waived by the Jaguars on Sept. 1, 2018 and signed to the practice squad the following day.
- Promoted to the Jaguars' 53-man roster on Oct. 6, 2018.
- · Waived by the Jaguars on Aug. 31, 2019.
- Signed by the Los Angeles Chargers to their practice squad on Oct. 1,
- · Re-signed by the Chargers on Dec. 30, 2019.
- Released by the Chargers on Sept. 5, 2020 and signed to the practice squad the following day.
- · Activated from the Chargers practice squad to the active roster as a COVID-19 replacement on Nov. 7, 2020.
- · Activated from the Chargers practice squad to the 53-man roster as a standard elevation on Nov. 14, 2020.
- · Released by the Chargers on Nov. 26, 2020.
- Signed by the Jaguars to the practice squad on Dec. 7, 2020.
- Activated from the Jaguars' practice squad to the 53-man roster as a standard elevation on Dec. 12, 2020.
- · Activated from the Jaguars' practice squad to the 53-man roster as a standard elevation on Dec. 19, 2020.
- Promoted to the Jaguars' 53-man roster on Dec. 26, 2020.
- · Waived by the Jaguars on March 17, 2021.
- Signed by the Titans as a free agent on May 11, 2021.

SEASON RECAPS:

2020 (2/0 - L.A. Chargers; 4/0 - Jacksonville): Saw action in six total games with the Chargers and Jaguars, playing primarily on special teams. Spent training camp with the Chargers and 10 games on the Chargers' practice squad, including two games as an elevation from the practice squad. Signed to Jacksonville's practice squad on Dec. 7 before being promoted to the active roster on Dec. 26.

• Against Las Vegas (11/8), saw his first action of the season with the Chargers.

time in 2020 and played on special teams.

2019 (0/0 - L.A. Chargers): Spent Weeks 5-17 on the practice squad with the Chargers.

2018 (8/1 - Jacksonville): Appeared in eight games in his rookie season with the Jaguars. Logged one start and totaled four tackles and two passes defensed.

- At Kansas City (10/7), made his NFL debut and registered one tackle on defense. Recorded a tackle on the first defensive snap of his NFL career.
- Against Philadelphia (10/28), recorded his first career start and registered three tackles and two passes defensed.

COLLEGE:

- Finished his career at Stanford with 39 games played, 121 tackles, 25 passes defensed and seven interceptions.
- As a junior in 2017, earned All-Pac-12 second team honors, in addition to Pac-12 All-Academic honorable mention. Named to the Bronko Nagurski Trophy watch list and Jim Thorpe Award watch list. Appeared in 14 games and totaled 65 tackles (37 solo), two interceptions and eight passes defensed.
- Earned All Pac-12 honorable mention as a sophomore in 2016.
- · Majored in sociology at Stanford.

- Attended Del Norte (San Diego, Calif.) High School and lettered in football, track and field and baseball.
- Established a Del Norte record with 13 touchdowns in a single season.
- · Son of Ron Meeks and Nikki Mitchell.
- Follow Meeks on Twitter and Instagram @ShowtimeQM.
- Born Quenton Terry Meeks in Knoxville, Tenn., on June 20, 1997.

QUENTON MEEKS' DEFENSIVE GAME-BY-GAME 2018 Jacksonville Jaguars 2020 Los Angeles Chargers/Jacksonville Jaguars Date Opp W/L P/S Tot Solo Asst Sk - Yds QBP TFL Int - Yds -TD PD FF FR - Yds SpT W/L P/S Tot Solo Asst Sk - Yds QBP TFL Int - Yds -TD PD FF FR - Yds SpT Date Орр Promoted from the practice squad to the 53-man roster on Oct. 6 Sept 13 @ Cin W PS @ KC 1 1 0 0.0 0.0 Oct 7 L р 0 0 0 0 0 0 0 0 0 0 Sept 20 KC L PS Oct 14 @ Dal L 0 0 0 0.0 0.0 0 0 0 0 0 0 0 0 0 0 Sept 27 Car L PS 0 0 0 0.0 0.0 Oct 21 Hou 0 0 0 0 0 0 0 0 0 0 Oct 4 @ TB L PS Phi 3 3 0 0.0 0.0 0 0 0 0 2 0 0 0 0 Oct 28 S 0 L PS Oct 12 @ NO Nov 11 @ Ind L IA W PS Oct 25 Jax Nov 18 Pit IA Nov 1 @ Den L PS Nov 25 @ Buf - 1 IA Nov 8 LV 0 0 0 0.0 0.0 0 0 0 0 0 0 0 0 0 L p Dec 2 Ind W IA Nov 15 @ Mia 0 0 0 0.0 0.0 Dec 6 @ Ten р 0 0 0.0 0.0 0 0 0 0 0 0 0 0 NYJ W PS Nov 22 Dec 16 Was 0 0 0.0 0 0 0 0 0 0 0 0 0 2 0.0 р Waived by L.A. Chargers on Nov. 26 and signed to Jacksonville's practice squad on Dec. 7 @ Mia W p 0 0 0 0.0 0 0 0 0 0 0 0 0.0 0 0 0 Dec 23 Dec 13 Ten L p 0 0 0 0.0 0.0 0 0 0 0 0 0 0 0 0 0 Dec 30 @ Hou L 0 0 0.0 0.0 0 0 0 0 0 0 0 0 Dec 20 @ Bal L р 0 0 0.0 0.0 0 0 0 0 0 0 0 0 0 0 **Totals** 2-10 8/1 4 4 0 0.0 0.0 0 0 0 0 0 0 0 0 Dec 27 Chi L p 0 0 0 0.0 0.0 0 0 0 0 0 0 0 0 Jan 3 @ Ind 0 0 0 0.0 0.0 0 0 0 0 0 0 0 0 0 0 3-11 6/0 Totals 0 0 0 0.0 0.0 0 0 0 0 0 0 0 0


				(QUE	NTO	M M	EEK	s' N	FL S	TAT	ISTI	CS						
REGU	LAR SEASON	1		TAC	KLES						INT	ERCE	PTIOI	NS		FUN	/IBLE	S	
Year	Team	GP	GS	Tot	Solo	Asst	Sk	Yds	QBP	TFL	No	Yds	Lg	TD	PD	FF	FR	Yds	SpT
2018	Jacksonville	8	1	4	4	0	0.0	0.0	0	0	0	0	-	0	2	0	0	0	4
2019	L.A. Charge	rs 0	0			Р	ractic	e Squa	ad										
2020	LAC/JAX	6	0	0	0	0	0.0	0.0	0	0	0	0	-	0	0	0	0	0	0
NFL T	otals	14	1	4	4	0	0.0	0.0	0	0	0	0	-	0	2	0	0	0	4

Single-Game Highs

Tackles - 3 vs. Philadelphia (10/28/18)

Passes Defensed - 2 vs. Philadelphia (10/28/18)

Special Teams Tackles - 2 vs. Washington (12/16/18)

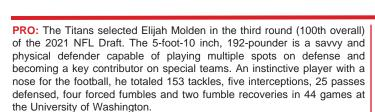


24 MOLDEN

CORNERBACK • 5'10" • 192 LBS • COLLEGE: WASHINGTON ACQUIRED: 3RD ROUND - 2021 • NFL EXPERIENCE: ROOKIE

HOMETOWN: WEST LINN, ORE.

GAMES PLAYED/GAMES STARTED: 0/0 (PLAYOFFS: 0/0)



CAREER HIGHLIGHTS:

- In 2020, Washington's football season was limited to four games due to the COVID-19 pandemic. Molden started all four contests and finished third on the squad with 26 tackles to go with one interception and two passes defensed.
- In June 2021, Molden was named by the Pac-12 as a Tom Hansen Conference Medal recipient. The prestigious honor is awarded annually to each Pac-12 member institution's outstanding senior male and female student-athlete based on the combination of performance and achievement in scholarship, athletics and leadership. This followed Molden winning the Washington football team's Guy Flaherty Award, which is given to the team's most inspirational player as voted by the players.
- In 2019, Molden set career highs with a team-high 79 tackles, four interceptions and three forced fumbles.

TITANS TIDBITS:

- Molden comes from a football family. His father, Alex Molden, was inducted to the University of Oregon Hall of Fame and was an eight-year NFL cornerback with the Saints, Chargers and Lions after being selected by the Saints with the 11th overall draft pick in 1996. Elijah's older brother, Isaiah, played defensive line at Western Oregon.
- Molden is the second-oldest of eight children in his family. He has four brothers and three sisters.
- He is an avid reader and lists "Shoe Dog" by Phil Knight, "Tattoos on the Heart" by Greg Boyle, and "The Alchemist" by Paulo Coelho as three of his favorite books. He prefers hard copies of books as opposed to digital versions so that he can make notes and keep them in the books."

CAREER TRANSACTIONS:

 The West Linn, Ore., native was selected by the Titans in the third round (100th overall) of the 2021 NFL Draft.

COLLEGE

 In four seasons at the University of Washington, Molden appeared in 44 games with 20 starts. His totals included 153 tackles, seven tackles for loss, five interceptions, 25 passes defensed, four forced fumbles and two fumble recoveries. He earned first team All-Pac-12 honors on defense as a junior and senior and was named second team All-Pac-12 as an allpurpose/special teams player as a sophomore.

AS A SENIOR (2020), started all four of the team's games in a shortened season due to the COVID-19 pandemic. Ranked third on the squad with 26 tackles and added one interception and two passes defensed. Earned first team All-Pac-12 honors for the second consecutive season. Named the university's male recipient of the Pac-12's Tom Hansen Conference Medal as well as the football team's defensive MVP and Guy Flaherty Award recipient as the team's most inspirational player. Honors also included second team All-American by Pro Football Focus, which also named him Pac-12 Player of the Year. He was a semifinalist for the Lott IMPACT Trophy.

• Against Utah (11/28), registered eight tackles, including a tackle for loss,

and added a 24-yard interception return in a comeback victory. Named the UW coaches' Defensive Player of the Game.

AS A JUNIOR (2019), started all 13 games and led the team with 79 tackles, four interceptions, 17 passes defensed and three forced fumbles (tied). Added 5.5 tackles for loss and a fumble recovery. Honors included first team All-Pac-12, CoSIDA Academic All-District 8 team, second team Pro Football Focus All-America, first team Pro Football Focus All-Pac-12, first team Associated Press All-Pac-12 and Pac-12 Academic Honor Roll. Won the Husky Excellence Award and the 101 Club Academic Award.

- At Brigham Young (9/21), recorded a career-high four passes defensed and added four tackles.
- Against Southern California (9/28), registered his first career interception and added six tackles and a half tackle for loss. Named the team's defensive player of the week by the coaches.
- Against Washington State (11/29), set a career high with 14 tackles, including a tackle for loss, and added an interception.
- \bullet Against Boise State (12/21), named the MVP of the Las Vegas Bowl after totaling nine tackles, a half tackle for loss, a forced fumble and an interception in the win.

AS A SOPHOMORE (2018), played in all 14 games with three starts and totaled 29 tackles, five passes defensed, one forced fumble and one fumble recovery. Won the team's Most Outstanding Special Teams Player award and earned second team All-Pac-12 honors as an all-purpose/special teams player. Also named first team Academic All-Pac-12.

- Against Stanford (11/3), registered his first collegiate start and recorded seven tackles. Named the UW coaches' special teams player of the week for the win over the Cardinal.
- Against Utah (11/30), started in the Pac-12 Championship Game, finishing with two tackles.
- Against Ohio State (1/1), appeared in the Rose Bowl and recorded a pair of tackles.

AS A TRUE FRESHMAN (2017), played in all 13 games and registered 19 tackles, 0.5 tackles for loss and one pass defensed.


- Against Montana (9/9), notched five tackles, including half of a tackle for loss.
- Graduated from Washington in December 2020 with a degree in communications.

- Attended West Linn (Ore.) High School, where he was named first team 6A All-State at cornerback and second team at running back as a senior in 2016. Also first team All-Three Rivers League at both positions and first team USA Today All-Oregon at defensive back, he helped lead the Lions to a 14-0 record, including five wins in the 6A state playoffs. Rushed for 702 yards and 10 touchdowns, caught 19 passes for 249 yards and six touchdowns, and added three interceptions.
- Listed by ESPN.com as the No. 213 overall prospect and as the No. 19 cornerback in the country, and as the No. 2 prospect in Oregon. Ranked the No. 151 overall recruit and No. 17 cornerback in the country by Scout.com, while 247sports.com listed him at No. 2 in Oregon, No. 25 in the nation at cornerback and No. 193 overall.
- As a junior in 2015, earned first team All-Three Rivers League on both sides of the ball.
- Follow Molden on Twitter and on Instagram at @e_mold3n.
- · Son of Christin and Alex Molden.
- Born Elijah Monroe Molden on Jan. 30, 1999 in New Orleans, La.

Veterans and Draft Picks Tennessee Titans 2021 Media Guide

				ELI	JAH	MOI	LDE	N'S	COL	LEG	E S	[ATI	STIC	CS					
SEASO	ON			TAC	KLES						INT	ERCE	PTIO	NS		FUN	/IBLE	S	
Year	Team	GP	GS	Tot	Solo	Asst	Sk	Yds	QBP	TFL	No	Yds	Lg	TD	PD	FF	FR	Yds	
2017	Washington	13	0	19	10	9	0.0	0.0	0	0.5	0	0	-	0	1	0	0	0	
2018	Washington	14	3	29	20	9	0.0	0.0	0	0.0	0	0	-	0	5	1	1	0	
2019	Washington	13	13	79	49	30	0.0	0.0	0	5.5	4	45	31	0	17	3	1	0	
2020	Washington	4	4	26	21	5	0.0	0.0	0	1.0	1	24	24	0	2	0	0	0	
Totals		44	20	153	100	53	0.0	0.0	0	7.0	5	69	31	0	25	4	2	0	

<u>Single-Game Highs</u> Tackles - 14 vs. Washington State (11/29/19) Interceptions - 1 (Five times, last vs. Utah 11/28/20) Passes Defensed - 4 at Brigham Young (9/21/19)



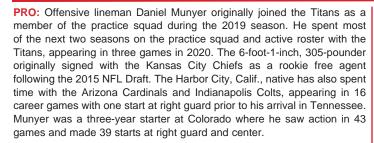
52 MUNYER

CENTER • 6'1" • 305 LBS • COLLEGE: COLORADO

ACQUIRED: FREE AGENT - 2019 • NFL EXPERIENCE (NFL/TITANS): 4/2

HOMETOWN: HARBOR CITY, CALIF.

GAMES PLAYED/GAMES STARTED: 19/1 (PLAYOFFS: 1/0)



TITANS TIDBITS:

 As a senior at Colorado, Munyer was awarded the department of communication's Academic Leadership Award for his dedication to learning and strong positive presence in the classroom.

CAREER TRANSACTIONS:

- The Harbor City, Calif., native was signed by the Kansas City Chiefs as a rookie free agent on May 19, 2015.
- Waived by the Chiefs on Sept. 5, 2015.
- Signed by the Chiefs to the team's practice squad on Sept. 8, 2015.
- Waived by the Chiefs on Oct. 13, 2015.
- Signed by the Chiefs to the team's practice squad on Nov. 30, 2015.
- Signed by the Chiefs to the active roster off of the practice squad on Dec. 2, 2015.
- Waived by the Chiefs on Dec. 8, 2015.
- Signed by the Chiefs to the team's practice squad on Dec. 10, 2015.
- Signed by the Chiefs to the active roster off of the practice squad on Jan. 5, 2016.
- Waived by the Chiefs on Sept. 3, 2016.
- Signed by the Chiefs to the team's practice squad on Sept. 5, 2016 and waived a day later.
- Signed by the Chiefs to the team's practice squad on Sept. 20, 2016.
- Waived by the Chiefs on Sept. 24, 2016.
- Signed by the Chiefs to the team's practice squad on Sept. 27, 2016.
- · Waived by the Chiefs on Oct. 1, 2016.
- Signed by the Arizona Cardinals to the team's practice squad on Dec. 28, 2016.
- Signed by the Cardinals to a future's contract on Jan. 3, 2017.
- · Re-signed by the Cardinals on March 22, 2018.
- Signed by the Indianapolis Colts as a free agent on July 24, 2019.
- Waived by the Colts on Aug. 31, 2019.
- Signed by the Titans to the team's practice squad on Oct. 8, 2019.
- Waived by the Titans on Nov. 5, 2019.
- Signed by the Titans to the team's practice squad on Nov. 13, 2019.
- Re-signed by the Titans on Jan. 20, 2020.
- Waived by the Titans on Nov. 7, 2020.
- Signed by the Titans to the team's practice squad on Nov. 10, 2020.
- Activated from the practice squad to the active roster standard elevation on Dec. 19, 2020.
- Activated from the practice squad to the active roster COVID-19 replacement on Jan. 9, 2021.
- Re-signed by the Titans on Jan. 11, 2021.

SEASON RECAPS:

2020 (3/0, 0/0 - Tennessee): Appeared as a reserve in the first three games. Was inactive for five games. Spent seven weeks on the team's practice squad. Was elevated to the active roster from the practice squad on gameday twice. Dressed but did not play in the postseason contest.

- At Denver (9/14), saw action as a reserve on special teams.
- Against Jacksonville (9/20), played as a reserve on special teams.
- At Minnesota (9/27), saw action as a reserve on special teams.

2019 (0/0, 0/0 - Tennessee): Spent a total of 10 weeks during the regular season and three weeks during the postseason on the practice squad.

2018 (14/1 - Arizona): Saw action in a career-high 14 games for the Cardinals and made his first career start at right guard.

• Against Denver (10/18), made his first career start.

2017 (1/0 - Arizona): Appeared in one game on the season as a reserve on the offensive line before being placed on injured reserve on Nov. 6. Dressed but did not play in four contests.

2016 (0/0 - Kansas City): Spent part of the season on the Chiefs practice squad.

2015 (1/0; 1/0 - Kansas City): Appeared in one regular season game and one postseason contest as a rookie.

- At Oakland (12/6), made his NFL debut on special teams.
- At Houston (1/9/16), saw action as a reserve at center on Wild Card Weekend.

COLLEGE:

- In four seasons at Colorado (2011-14), Munyer played in 43 games with 39 starts, including 36 consecutive starts over his final three seasons. 30 of his starts came at right guard and he made six starts at center.
- As a senior (2014), started all 12 games at right guard and earned honorable mention All-Pac-12 and first-team All-Colorado honors from the National Football Foundation.
- As a junior (2013), started all 12 games at right guard.
- As a sophomore (2012), started all 12 games and earned honorable mention All-Pac-12 recognition. Made six starts at center.
- As a redshirt freshman (2011), appeared in seven games and made three starts.
- Redshirted in 2010.
- Graduated from Colorado with a degree in communications.

- Attended Notre Dame (Calif.) High School where he earned all-state, all-area, all-league and all-conference honors as a senior.
- Was a three-year starter on the offensive line and started one season on the defensive line.
- Also lettered in track and field.
- Follow Munyer on Instagram at @bigmuney52.
- Born Daniel Munyer on March 4, 1992 in Harbor City, Calif.

DANIEL MUNYER'S NFL STATISTICS

REGU	LAR SEASON		
Year	Team	GP	GS
2015	Kansas City	1	0
2017	Arizona	1	0
2018	Arizona	14	1
2020	Tennessee	3	0
NFL T	otals	19	1
PLAY	DFFS		
Year	Team	GP	GS
2015	Kansas City	1	0
2020	Tennessee	0	0
NFL T	otals	1	0

Starts Breakdown:

2018 - 1 RG



91 MURCHISON

DEFENSIVE LINEMAN • 6'2" • 297 LBS • COLLEGE: NORTH CAROLINA STATE ACQUIRED: 5TH ROUND - 2019 • NFL EXPERIENCE: 2/2

HOMETOWN: ELIZABETHTOWN, N.C.

GAMES PLAYED/GAMES STARTED: 10/0 (PLAYOFFS: 1/0)



PRO: The Titans selected Larrell Murchison in the fifth round of the 2020 NFL Draft. The 6-foot-2, 297-pound defensive lineman displays great power and quickness and has the ability to play multiple positions along the defensive front. He was an All-ACC performer as a senior at N.C. State and amassed 11 sacks and 20 tackles for loss in his two seasons with the Wolfpack.

CAREER HIGHLIGHTS:

 As a rookie in 2020, played in 10 games and totaled five tackles and a stop for loss. Appeared in the team's postseason contest.

TITANS TIDBITS:

- Since entering the NFL, Murchison has made an effort to make a difference in the lives of those in his hometown of Elizabethtown, N.C. In December 2020, during Murchison's rookie season, he provided new winter coats, toys, and holiday presents to children of single-parent households. In July 2021, he hosted his First Annual Community Fun Day for over 500 children and parents. The event included various activities for children such as TikTok dance competitions. A number of NFL players attended the event in support of Murchison, including fellow defensive lineman Teair Tart.
- Larrell's fraternal brother, Farrell, who played running back at Winston Salem State, was diagnosed with testicular cancer in 2018. Larrell supported him through the treatment and recovery. "My role was to stay strong for him. We're extremely close, and it was hard. But we got through it, and he's now cancer free and about to graduate."
- Murchison grew up working with his mother at her restaurant in Elizabethtown called Glenda's Just Desserts and Lunch Counter, which she has owned for more than 10 years. He would work doing whatever needed to be done – mopping floors, sweeping, waiting tables and taking orders. "Everything is good, but if you go I'd say start with the fried pork chops, mac and cheese and cabbage."
- Murchison loves everything music and enjoys playing the drums. His dad played drums in the church when he was younger, and he just followed in his footsteps.

CAREER TRANSACTIONS:

• The Elizabethtown, N.C., native was selected by the Titans in the fifth round (174th overall) of the 2020 NFL Draft.

SEASON RECAPS:

2020 (10/0, 1/0): Played in 10 games as a rookie and registered five tackles, including a stop for loss. Was inactive for six games. Appeared as a reserve in the postseason contest and notched a tackle. Made his NFL debut against Jacksonville (9/20/20).

- Against Jacksonville (9/20), played as a reserve on the defensive front in his first NFL contest and posted a tackle.
- Against Buffalo (10/13), played as a reserve on the defensive front and tallied two tackles, including a stop for loss. Combined with Chris Jackson to stuff Devin Singletary for a three-yard loss on a rush up the middle in the first quarter.
- Against Indianapolis (11/12), saw limited action as a reserve on the defensive front before leaving the game late in the first quarter with an injury.
- At Jacksonville (12/13), returned to the lineup as a reserve on the defensive front and notched a tackle. Teamed with David Long Jr. to stuff Devine Ozigbo for a two-yard loss on a short pass late in the fourth quarter.
- At Houston (1/3), played as a reserve at defensive end and notched a tackle in the Titans' division-clinching victory.

 Against Baltimore (1/10), saw action as a reserve on the defensive front and posted a tackle in his postseason debut.


COLLEGE:

- During a two-year stint as a defensive tackle at North Carolina State, Murchison started in all 25 contests. He finished his Wolfpack career with 85 tackles, 11 sacks, 20 tackles for loss, five quarterback hits, an interception, three passes defensed and three fumble recoveries. He started his collegiate career at Louisburg College and was named a NJCAA junior-college honorable mention All-American.
- As a senior (2019), started all 12 games at defensive tackle and registered 51 tackles. Led the Wolfpack with 12 tackles for loss and seven sacks.Named second-team All-ACC choice by the league and honorable mention All-ACC by Pro Football Focus. Ranked sixth in the ACC in sacks with 0.58 per game the No. 52 mark in the FBS.
- As a redshirt junior (2018), started all 13 games at defensive tackle and posted 34 tackles, four sacks, eight tackles for loss, an interception, two passes defensed and a fumble recovery. Ranked second on the team with four sacks. Earned the team's Cary Brewbaker Award for Defensive Lineman of the Year, as well as the Alpha Wolf Rising Award, which is given to the Most Improved Player.
- As a junior (2017), redshirted the season after transferring from Louisburg College.
- As a sophomore (2016), posted 41 tackles, 17.5 tackles for loss and 5.5 sacks for a Louisburg team that finished with 9-0 record. Named a NJCAA junior-college honorable mention All-American and was ranked the No. 42 JUCO nationally according to Scout.com.
- As a freshman (2015), attended Louisburg College in North Carolina and tallied 18 tackles, 1.5 sacks and six tackles for loss.
- Graduated in the summer of 2019 with a degree in sport management from North Carolina State.

- Attended East Bladen (Elizabethtown, N.C.) High School and was a three-year starter at fullback and defensive end.
- As a senior, rushed for 545 yards with five touchdowns while averaging 7.7 yards per carry. Recorded 83 total tackles, including 31 solo stops on defense.
- Was named first team all-area at defensive line and second team all-area at fullback.
- Also played basketball and baseball where he was an outfielder and catcher.
- \bullet Son of Glenda and Milton Murchison and has two brothers and two sisters.
- Follow Murchison on Twitter at @Murchboy92.
- Follow Murchison on Instagram at @thraxrell1.
- Born Larrell Montale Murchison on April 24, 1997, in Elizabethtown, N.C.

						L	\R	RE	LL	M	U	R()		S (N	ľ	5 D	EFE	NS	V	E G	A	M	=	BY	-GA	M	E								
2020 Ten	nessee 1	Titans	5																Dec 6	Cle	L	IA															
Date	Орр	W/L	P/S	Tot S	olo A	sst	Sk	- Yds	QBP	TFL	Int -	Yds -	TD I	PD F	FF F	-R - Y	ds S	pΤ	Dec 13	@ Jax	W	р	1	0	1	0.0	0.0	0	0	0	0	0	0	0	0	0	0
Sept 14	@ Den	W	IA																Dec 20	Det	W	ΙÀ															
Sept 20	Jax	W	p	1	0	1	0.0	0.0	0	0	0	0	0	0	0	0	0	0	Dec 27	@ GB	L	IA															
Sept 27	@ Min	W	p	0	0	0	0.0	0.0	0	0	0	0	0	0	0	0	0	0	Jan 3	@ Hou	W	р	1	0	1	0.0	0.0	0	0	0	0	0	0	0	0	0	0
Oct 13	Buf	W	p	2	1	1	0.0	0.0	0	1	0	0	0	0	0	0	0	0	Totals		11-5	10/0	5	1	4	0.0	0.0	0	1	0	0	0	0	0	0	0	0
Oct 18	Hou	W	p	0	0	0	0.0	0.0	0	0	0	0	0	0	0	0	0	0	Playoffs																		
Oct 25	Pit	L	p	0	0	0	0.0	0.0	0	0	0	0	0	0	0	0	0	0	Jan 10	Bal	L	р	1	0	1	0.0	0.0	0	0	0	0	0	0	0	0	0	0
Nov 1	@ Cin	L	p	0	0	0	0.0	0.0	0	0	0	0	0	0	0	0	0	0	Totals		0-1	1/0	1	0	1	0.0	0.0	0	0	0	0	0	0	0	0	0	0
Nov 8	Chi	W	p	0	0	0	0.0	0.0	0	0	0	0	0	0	0	0	0	0																			
Nov 12	Ind	L	p	0	0	0	0.0	0.0	0	0	0	0	0	0	0	0	0	0																			
Nov 22	@ Bal	W	IA																																		
Nov 29	@ Ind	W	IA																																		
																			I																		

REGU	LAR SEASON			TAC	KLES						INT	ERCE	PTIO	NS		FUN	IBLES	3	
Year	Team	GP	GS	Tot	Solo	Asst	Sk	Yds	QBP	TFL	No	Yds	Lg	TD	PD	FF	FR	Yds	SpT
2020	Tennessee	10	0	5	1	4	0.0	0.0	0	1	0	0	Ō	0	0	0	0	0	0
NFL T	otals	10	0	5	1	4	0.0	0.0	0	1	0	0	0	0	0	0	0	0	0
PLAY	OFFS			TAC	KLES						INT	ERCE	PTIO	NS		FUN	IBLES	3	
Year	Team	GP	GS	Tot	Solo	Asst	Sk	Yds	QBP	TFL	No	Yds	Lg	TD	PD	FF	FR	Yds	SpT
2020	Tennessee	1	0	1	0	1	0.0	0.0	0	0	0	0	0	0	0	0	0	0	0
NFL T	otals	1	0	1	0	1	0.0	0.0	0	0	0	0	0	0	0	0	0	0	0
Single	-Game Highs								Play	off Si	ngle-	Game	High	S					
Tackle	s - 2 vs. Buffal	o (10/	13/20)					Tac	kles - 1	1 vs. E	Baltimo	ore (1/	_ ′10/21)				
	s For Loss - 1	` _		,	()								,		,				



79 NKANSAH

TACKLE • 6'5" • 315 LBS • COLLEGE: TOLEDO

ACQUIRED: WAIVERS - 2021 (IND) • NFL EXPERIENCE (NFL/TITANS): 1/1

HOMETOWN: MASON, OHIO

GAMES PLAYED/GAMES STARTED: 1/0 (PLAYOFFS: 0/0)



PRO: The Titans claimed tackle Elijah Nkansah off waivers during the 2021 offseason to add depth to the tackle rotation. The 6-foot-5-inch, 315-pounder originally signed with the Titans as a rookie free agent following the 2018 NFL Draft but was waived during roster cuts. The Mason, Ohio native has spent time with the Seattle Seahawks (2018-19), Houston Texans (2019-20), and Indianapolis Colts (2021), and has appeared in one game while with Seattle.

CAREER TRANSACTIONS:

- The Mason, Ohio native originally signed with the Titans as a rookie free agent following the 2018 NFL Draft.
- Waived by the Titans on Sept. 1, 2018.
- Signed by the Seattle Seahawks to the team's practice squad on Sept. 3, 2018.
- Signed by the Seahawks to the active roster off of the team's practice squad on Dec. 22, 2018.
- Waived by the Seahawks on Aug. 31, 2019 and signed to the team's practice squad a day later.
- Waived by the Seahawks on Sept. 7, 2019.
- Signed by the Seahawks to the team's practice squad on Sept. 18, 2019.
- Waived by the Seahawks on Sept. 28, 2019.
- Signed by the Houston Texans to the team's practice squad on Oct. 2, 2019.
- Signed by the Texans to the active roster off of the team's practice squad on Dec. 28, 2019.
- Waived by the Texans on Sept. 5, 2020.
- Signed by the Texans to the team's practice squad on Sept. 7, 2020.
- Waived by the Texans on Jan. 4, 2021.
- Signed by the Indianapolis Colts as a free agent on Jan. 12, 2021.
- Waived by the Colts on April 28, 2021.
- Claimed by the Titans off waivers from the Colts on April 29, 2021.

SEASON RECAPS:

2020 (0/0 - Houston): Spent the season on the Texans' practice squad.

2019 (0/0 - Seattle; 0/0 - Houston): Spent a portion of the season on the Seahawks' practice squad before being waived and signed to the Texans' practice squad in Week 5. Elevated to the Texans' active roster during Week 17 and was active but did not see game action. Inactive for both of the club's postseason games.

2018 (1/0, 0/0 - Seattle): Waived by the Titans during roster cuts and signed to the Seahawks' practice squad. Spent Weeks 1-15 on the team's practice squad before being promoted to the active roster Week 16. Made his NFL debut Week 16. Active but did not play in Week 17. Inactive for the team's postseason game.

 Against Kansas City (12/23), made his NFL debut as a reserve and on special teams.

COLLEGE:

- Appeared in 41 games with 34 starts at both left and right tackle over four seasons at Toldeo (2014-17).
- As a senior (2017), started all 14 games at left tackle and was part of an offense that ranked first in the MAC in total offense with 483.9 yards per game. Earned first-team All-MAC honors.
- As a junior (2016), started eight games at right tackle.
- As a sophomore (2015), started all 12 games at right tackle. Was part of an offensive line that was named a semifinalist for the Joe Moore Award.

- As a redshirt freshman (2014), played in six games as a reserve offensive lineman.
- · Redshirted in 2013.
- Graduated from Toledo in 2017 with a degree in criminal justice.

PERSONAL:

- Attended William Mason (Ohio) High School where he earned first team all-league and second team all-district as a senior.
- Named to the Cincinnati Enquirer's Top 50 watch list.
- · Son of Amy Mason.
- · Has two brothers, Isaiah and Roman.
- Follow Nkansah on Twitter @Elijah_Nkansah and on Instagram @thebookofeli76.
- Born Elijah Osei Sefah Nkansah on Dec. 28, 1994 in Muncie, Ind.

ELIJAH NKANSAH'S NFL STATISTICS

REGULAR SEASON Year GP GS **Team** 2018 Seattle 0 1 2019 SEA/HOU 0 0 2020 Houston 0 0 **NFL Totals** PLAYOFFS

1	0110			
Year	Team	GP	GS	
2018	Seattle	0	0	
2019	Houston	0	0	
NFL T	otals	0	0	



28 PETERSON

CORNERBACK • 5'11" • 185 LBS • COLLEGE: OKLAHOMA STATE ACQUIRED: FREE AGENT - 2021 • NFL EXPERIENCE (NFL/TITANS): 5/1

HOMETOWN: WAGONER, OKLA.

GAMES PLAYED/GAMES STARTED: 32/5 (PLAYOFFS: 1/0)



PRO: The Titans signed veteran cornerback Kevin Peterson following a tryout during the team's 2021 mini camp. He adds depth and experience in the secondary and on special teams units. The 5-foot-11-inch, 185-pounder entered the NFL as an undrafted free agent of the Chicago Bears in 2016 and has also spent time with the Los Angeles Rams and Arizona Cardinals.

TITANS TIDBITS:

 Peterson was an impressive sprinter in high school winning the Oklahoma state championships in the 100 meters (10.86) and 200 meters (22.21).

CAREER TRANSACTIONS:

- The Wagoner, Okla., native was originally signed by the Chicago Bears as a rookie free agent on May 9, 2016.
- Waived by the Bears on Aug. 30, 2016 and re-signed two days later.
- Waived by the Bears on Sept. 3, 2016.
- Signed by the L.A. Rams to their practice squad on Dec. 27, 2016.
- Waived by the Rams on Sept. 4, 2017 and signed to the team's practice squad a day later.
- Signed by the Rams to their active roster from the practice squad on Sept. 16, 2017.
- Waived by the Rams on Sept. 19, 2017 and signed to the team's practice squad two days later.
- Signed by the Rams to their active roster from the practice squad on Nov. 22, 2017.
- Waived by the Rams on Aug. 31, 2019.
- Claimed off waivers by the Arizona Cardinals on Sept. 1, 2019.
- Signed by the Titans as a free agent on June 17, 2021.

SEASON RECAPS:

2020 (12/1 - Arizona): Saw action in 12 games with one start and tallied a tackle, a pass defensed, a fumble recovery and five special teams stops. Was placed on injured reserve on Nov. 11 and missed four games. Was designated to return on Dec. 12 and played in the final four contests.

2019 (14/3 - Arizona): Played 14 games with three starts and totaled 16 tackles, two passes defensed and six special teams tackles before being placed on injured reserve on Dec. 18.

- Against Seattle (9/29), posted three tackles and broke up a Russell Wilson pass intended for D.K. Metcalf in the end zone with 29 seconds left in the second guarter.
- At Tampa Bay (11/10), tallied four tackles and deflected a Jameis Winston pass intended for Chris Godwin in the end zone during the fourth quarter.

2018 (0/0 - L.A. Rams): Missed the entire season after being placed on injured reserve during training camp.

2017 (6/1, 1/0 - L.A. Rams): Saw action in six games with one start at cornerback and notched 11 tackles, two interecptions, six passes defensed, a fumble recovery and two special teams stops. Spent nine weeks on the Rams' practice squad and was inactive for another contest. Played as a reserve in the postseason contest.

- At Seattle (12/17), registered two solo tackles and a pass defensed.
- Against San Francisco (12/31), made his first career start at cornerback and intercepted Jimmy Garoppolo twice, including one he returned 38 yards to the 49ers' 22-yard line. Also had seven tackles, five passes defensed and a special teams tackle.

2016 (0/0 - L.A. Rams): Spent the final week of the season on the Rams' practice squad.

COLLEGE:

- Played in 50 games at Oklahoma State and recorded 145 tackles, five interceptions, 25 passes defensed and a fumble recovery. Was a two-time first-team All-Big 12 selection.
- As a senior (2015), appeared in 12 games and collected 42 tackles, an interception, six passes defensed, 4.5 tackles for loss and a fumble recovery.
- As a junior (2014), saw action in 13 games and registered 59 tackles with a team-best 11 passes defensed and two interceptions.
- As a sophomore (2013), played in 12 games with 11 starts and recorded 24 tackles, two interceptions and six passes defensed.
- As a freshman (2012), saw action in every game and his playing time increased down the stretch, including a start in the regular season finale.
 Posted 20 tackles and two passes defensed.
- Majored in education at Oklahoma State.

- Attended Wagoner (Okla.) High School where he was named the Oklahoma Player of the Year and Defensive Player of the Year by the Tulsa World as a senior.
- As a senior (2011), rushed for 1,621 yards and 25 touchdowns to go along with 42 tackles and three interceptions on defense.
- · Also lettered in track and basketball.
- Won the Oklahoma state championship in the 100 and 200-meter dashes in his final high school season.
- Follow Peterson on Instagram at @kevinlamontt.
- Born Kevin Lamont Peterson on March 22, 1994 in Muskogee, Okla.

				ŀ	(EVI	N PE	TER	RSOI	V'S I	NFL:	STA	TIST	ics						
REGU	LAR SEASON			TAC	KLES						INT	ERCE	PTIO	NS		FUN	/IBLE	S	
Year	Team	GP	GS	Tot	Solo	Asst	Sk	Yds	QBP	TFL	No	Yds	Lg	TD	PD	FF	FR	Yds	SpT
2016	L.A. Rams	0	0				Р	ractice	e Squa	ıd			_						-
2017	L.A. Rams	6	1	11	6	5	0.0	0.0	NΑ	NA	2	42	38	0	6	0	1	0	2
2018	L.A. Rams	0	0				Ir	njured	Reser	ve									
2019	Arizona	14	3	16	12	4	0.0	0.0	NA	NA	0	0	0	0	2	0	0	0	6
2020	Arizona	12	1	1	1	0	0.0	0.0	NA	NA	0	0	0	0	1	0	1	0	5
NFL T	otals	32	5	28	19	9	0.0	0.0	NA	NA	2	42	38	0	9	0	2	0	13
											•					•			
PLAY	OFFS			TAC	KLES						INT	ERCE	PTIO	NS		FUN	IBLE	S	
Year	Team	GP	GS	Tot	Solo	Asst	Sk	Yds	QBP	TFL	No	Yds	Lg	TD	PD	FF	FR	Yds	SpT
2017	L.A. Rams	1	0	0	0	0	0.0	0.0	0	0	0	0	0	0	0	0	0	0	0
NFL T	otals	1	0	0	0	0	0.0	0.0	0	0	0	0	0	0	0	0	0	0	0


Single-Game Highs

Tackles - 7 vs. San Francisco (12/31/17)

Interceptions - 2 vs. San Francisco (12/31/17)

Passes Defensed - 5 vs. San Francisco (12/31/17)

Fumble Recovery - 1 (Twice, last at N.Y. Jets 10/11/20)



84 PINKNEY

TIGHT END • 6'4" • 255 LBS • COLLEGE: VANDERBILT

ACQUIRED: FREE AGENT - 2021 • NFL EXPERIENCE (NFL/TITANS): 1/1

HOMETOWN: NORCROSS, GA.

GAMES PLAYED/GAMES STARTED: 0/0 (PLAYOFFS: 0/0)



PRO: The Titans signed free agent Jared Pinkney during the 2021 offseason. The 6-foot-4-inch, 255-pounder originally signed with the Atlanta Falcons as a rookie free agent following the 2020 NFL Draft and spent the entire season on the team's practice squad. The Norcross, Ga., native appeared in 49 games with 39 starts over his four-year career at Vanderbilt (2016-19) and recorded 114 receptions for 1,560 yards and 14 touchdowns. As a junior, he tallied 50 receptions for 774 yards and seven touchdowns, while earning second-team All-SEC accolades.

TITANS TIDBITS:

- Pinkney's former head coach Derek Mason described him as 'an old soul
 in a young man's body. He's one of the hardest workers you'll find on and
 off the field.'
- Pinkney and his brother, Jalen, played together at Vanderbilt during 2017.

CAREER TRANSACTIONS:

- The Norcross, Ga., native was signed by the Atlanta Falcons as a rookie free agent on April 26, 2020.
- Waived by the Falcons on Sept 5, 2020 and signed to the team's practice squad a day later.
- Signed by the Titans on Jan. 13, 2021.

SEASON RECAPS:

2020 (0/0 - Atlanta): Spent the entire season on the Falcons' practice squad.

COLLEGE:

- Appeared in 49 games with 39 starts over his four-year career at Vanderbilt (2016-19) and recorded 114 receptions for 1,560 yards and 14 touchdowns.
- As a senior (2019), started 11 games and totaled 20 catches for 233 yards and two touchdowns. Named to the Biletnikoff Award Watch List and John Mackey Award Watch List.
- As a junior (2018), started all 13 games and tallied 50 receptions for 774 yards and seven touchdowns. Earned Associated Press All-SEC second-team recognition. Named to the John Mackey Award Watch List. His 50 catches were the most by a Vanderbilt tight end since 1984.

- As a sophomore (2017), appeared in 12 games with nine starts and caught 22 passes for 273 yards and three touchdowns.
- As a redshirt freshman (2016), saw action in 13 games and made six starts. Posted 22 catches for 274 yards and two touchdowns.
- Redshirted in 2015 after suffering an injury in the season opener.
- Graduated from Vanderbilt with a degree in communications.

- Attended Norcross (Ga.) High School where he was rated a three-star prospect by 247Sports, Rivals, and ESPN after totaling 32 receptions for 480 yards and three touchdowns as a senior.
- · Has one brother, Jalen, and one sister, Alayna.
- Son of Anika Bowles-Pinkney and Horace Pinkney.
- Follow Pinkney on Twitter @jbpinkney and on Instagram @_jaredpinkney.
- Born Jared B. Pinkney on Aug. 21, 1997, in Norcross, Ga.

				JARE	D PIN	KNEY	"S NF	L STAT	ISTIC	S			
REGUI	LAR SEASON	N			RECE	EIVING				RUSH	IING		
Year	Team	GP	GS	No	Yds	Avg	Lg	TD	Att	Yds	Avg	Lg	TD
2020	Atlanta				Pr	actice Sc	quad						
NFL To	otals	0	0	0	0	-	-	0	0	0	-	-	0
								'					



72 QUESSENBERRY

OFFENSIVE LINEMAN • 6'5" • 305 LBS • COLLEGE: SAN JOSE STATE ACQUIRED: FREE AGENT - 2018 • NFL EXPERIENCE (NFL/TITANS): 3/2

HOMETOWN: LA JOLLA, CALIF.

GAMES PLAYED/GAMES STARTED: 18/6 (PLAYOFFS: 1/1)



PRO: The Titans signed offensive lineman David Quessenberry to the practice squad during Week 2 of the 2018 season. The 6-foot-5-inch, 305-pounder enjoyed his most successful season in 2020 when he appeared in 12 games with six starts at left tackle. The San Jose State product was originally drafted by the Houston Texans in the sixth round (176th overall) of the 2013 NFL Draft. He spent his rookie season on injured reserve, and spent the 2014-16 seasons on reserve/non-football illness list after being diagnosed with non-Hodgkin's lymphoma in June 2014. He was medically cleared and returned to action in 2017 as a member of the Texans practice squad. He was signed to the active roster on Dec. 19, 2017 and appeared in two contests for Houston. Quessenberry spent majority of the 2018 season on the Titans' practice squad, and in 2019 he spent time on the team's active roster and practice squad. The La Jolla, Calif., native appeared in four games in 2019 and caught his first career touchdown.

CAREER HIGHLIGHTS:

- In 2020, Quessenberry saw action in a career-high 12 games with a career-best six starts at left tackle and helped open holes for Derrick Henry become the eighth player in NFL history to surpass 2,000 rushing yards in a season.
- In 2019, Quessenberry appeared in a then career-high four games for the Titans and caught his first career touchdown on a one-yard catch.

TITANS TIDBITS:

- Quessenberry was diagnosed with non-Hodgkin's lymphoma in June 2014. He returned to Houston's practice squad in 2017 and made his NFL debut in Week 16 of the 2017 season.
- Won the Professional Football Writers of America's 2017 George Halas Award, given to a player, coach or staff member in the NFL who overcomes adversity to succeed.
- His father, David Sr., graduated from the Naval Academy in 1980 where he played football for the Midshipmen.
- His younger brother, Paul, played defensive end and linebacker for Navy.
- His youngest brother, Scott, was an offensive lineman at UCLA and currently plays for the Los Angeles Chargers.

CAREER TRANSACTIONS:

- The La Jolla, Calif., native was selected by the Houston Texans in the sixth round (176th overall) of the 2013 NFL Draft.
- Placed on reserve/non-football illness list on Aug. 25, 2014.
- Placed on reserve/non-football illness list on Sept. 1, 2015.
- Placed on reserve/non-football illness list on May 31, 2016.
- Reinstated by the Texans on Feb. 7, 2017.
- Waived by the Texans on Sept. 2, 2017 and added to the team's practice squad a day later.
- Signed to the Texans active roster from the practice squad on Dec. 19, 2017.
- Waived by the Texans on Sept. 1, 2018.
- Signed by the Titans to the practice squad on Sept. 11, 2018.
- Signed by the Titans to a future's contract on Jan. 1, 2019.
- Waived by the Titans on Oct. 7, 2019 and signed to the team's practice squad a day later.
- Signed by the Titans to a future's contract on Jan. 20, 2020.
- Waived by the Titans on Sept. 5, 2020 and signed to the team's practice squad a day later.
- Activated from the practice squad to the active roster COVID-19 replacement on Oct. 13, 2020.

- Activated from the practice squad to the active roster standard elevation on Oct. 24, 2020.
- \bullet Signed to the Titans active roster from the practice squad on Oct. 27, 2020.

SEASON RECAPS:

2020 (12/6, 1/1 - Tennessee): Played in a career-high 12 games with a career-best six starts at left tackle and helped Derrick Henry become the eighth player in NFL history to eclipse 2,000 rushing yards in a season. Spent four weeks on the team's practice squad. Was elevated to the active roster from the practice squad on gameday twice. Started the postseason contest at left tackle. Started his first career NFL contest at Indianapolis (11/29/20).

- At Baltimore (11/22), entered the game as a reserve at left tackle in the fourth guarter after Ty Sambrailo left the game with an injury.
- At Indianapolis (11/29), made his first career NFL start at left tackle and blocked for Titans' rushers to gain 229 yards on 45 carries. Member of an offensive front that allowed just one sack on 22 pass attempts.
- At Jacksonville (12/13), started at left tackle and helped open holes for Titans' rushers to gain 249 yards on the ground, including a 215-yard performace by Derrick Henry.
- Against Detroit (12/20), started at left tackle and helped block for Titans' ball carriers to gain 195 yards and score three touchdowns on the ground.
- At Houston (1/3), started at left tackle and blocked for Derrick Henry to gain a franchise-record 250 rushing yards in the Titans' division-clinching victory and in the process become the eighth player in NFL history to eclipse 2,000 rushing yards in a season.
- Against Baltimore (1/10), made his first career postseason start at left tackle in his playoff debut.

2019 (4/0 - Tennessee): Played in a career-high four games as a reserve and snared a touchdown reception. Was inactive for one contest. Spent the final 14 weeks, including all three postseason contests, on the Titans' practice squad.

- At Cleveland (9/8), made his Titans debut as a reserve on special teams.
- Against Indianapolis (9/15), played as a reserve and hauled in his first career touchdown reception. Evened the score at 7-7 with his first career reception, a one-yard touchdown catch, on the first play of the second quarter.
- At Jacksonville (9/19), saw limited action as an extra tight end.
- At Atlanta (9/29), played as a reserve on special teams and as an extra tight end.

2018 (0/0 - Tennessee): Spent the final 15 games of the season with the Titans on the practice squad.

2017 (2/0 - Houston): Spent majority of the season on the practice squad before being signed to the active roster Week 16. Appeared in the final two contests.

- Against Pittsburgh (12/25), made his NFL debut three years after being diagnosed with lymphoma and served as a team captain.
- At Indianapolis (12/31), saw action as an extra tackle.

2016 (0/0 - Houston): Spent the entire season on the reserve/non-football illness list.

2015 (0/0 - Houston): Spent the entire season on the reserve/non-football illness list.

2014 (0/0 - Houston): Spent the entire season on the reserve/non-football illness list.

2013 (0/0 - Houston): Was inactive for the season opener at San Diego (9/9) before being placed on injured reserve Sept. 10.

COLLEGE:

- In four seasons at San Jose State (2009-12), Quessenberry appeared in 49 games, starting the final 37 contests he appeared in at left tackle.
- As a senior (2012), started all 12 games at left tackle and earned All-Western Athletic Conference first-team honors. Became the first offensive lineman in program history to play in the Senior Bowl after recording 32 touchdown-resulting blocks. Named a finalist for the Burlsworth Trophy, given to the top FBS player that began his career as a non-scholarship player.
- As a junior (2011), started all 12 games at left tackle and earned secondteam All-WAC honors as a junior.
- As a sophomore (2010), started all 13 games after taking over left tackle duties. Also contributed on special teams as a punt protector and lineman on kick-scoring tries. Placed on scholarship prior to the beginning of the season after walking on as a freshman.
- As a redshirt freshman (2009), played in all 12 games as a reserve offensive tackle and extra tight end.
- As a freshman (2008), redshirted.
- Graduated from San Jose State in December 2012 with a degree in history.

PERSONAL:

- Attended La Costa Canyon (Calif.) High School where he helped lead the Mavericks to a 7-4 record as a senior.
- As a junior, the 6-foot-3 inch, 190-pounder helped the Mavericks reach a 9-3 record. He grew two inches and added 35 pounds to his frame following his junior season.
- Also lettered in lacrosse.
- Follow Quessenberry on Twitter and Instagram at @davidqberry.
- Born David Quessenberry on Aug. 24, 1990 in La Jolla, Calif.

DAVID QUESSENBERRY'S NFL STATISTICS

REGULAR SEASON Year **Team GP** GS 2017 2 0 Houston 2019 4 0 Tennessee 2020 12 Tennessee 6 **NFL Totals** 18 6

PLAYOFFS


Year	Team	GP	GS	
2020	Tennessee	1	1	
NFL T	otals	1	1	

Starts Breakdown:

2020 - LT 6 (Playoffs - LT 1)

Additional Career Statistics

Receptions - 1-yard touchdown (vs. Indianapolis 9/15/19)



75 RADUNZ

OFFENSIVE LINEMAN • 6'6" • 301 LBS • COLLEGE: NORTH DAKOTA STATE ACQUIRED: 2ND ROUND - 2021 • NFL EXPERIENCE (NFL/TITANS): ROOKIE

HOMETOWN: BECKER, MINN.

GAMES PLAYED/GAMES STARTED: 0/0 (PLAYOFFS: 0/0)



PRO: The Titans used their second-round selection in the 2021 NFL Draft on technically-sound offensive lineman Dillon Radunz with the expectation that he would compete for playing time along the offensive front as a rookie. The 6-foot-6-inch, 301-pounder brings athleticism and versatility to the position group. A native of Becker, Minn., Radunz declared for the NFL Draft after North Dakota State's lone fall game his senior season, choosing to forego the Bisons' spring football schedule. He started 32 collegiate games at NDSU and was a member of four Missouri Valley Football Conference championship teams and three NCAA Division I football national championships.

TITANS TIDBITS:

- Radunz has a long history with the jersey number 75. At Becker (Minn.)
 High School, No. 75 was passed down from the previous player of the year
 to him. After he won the player of the year award, he passed it on to the
 next winner. Then he was issued the number at North Dakota State and
 later passed it on to his younger brother, Nick.
- The community fellowship program Alcoholics Anonymous has a special place in Radunz's life due to his father's struggles with alcoholism. His father, Jeff, passed away at the age of 45 in an alcohol-related incident when Dillon was 12.
- During the COVID-19 pandemic in 2020-21, Radunz took up golfing and went hog hunting for the first time in Oklahoma. He is also trying to learn how to play the guitar.

CAREER TRANSACTIONS:

 The Becker, Minn., native was selected by the Titans in the second round (53rd overall) of the 2021 NFL Draft.

COLLEGE:

- Played parts of four seasons at North Dakota State and saw action in 33 career games with 32 starts. Was a member of four Missouri Valley Football Conference championship teams and three NCAA Division I football national championships. Selected as a two-time FCS All-American and 2019 consensus first-team pick.
- AS A SENIOR (2020), made his 32nd consecutive and final start at left tackle for the Bison in the Oct. 3 season opener against Central Arkansas and helped the Bison rush for 276 yards in the 39-28 victory. Received his 2021 Reese's Senior Bowl invitation in the postgame locker room. Announced during fall camp that he would graduate in December and pursue a professional football career rather than returning for the spring Missouri Valley Football Conference schedule.
- AS A JUNIOR (2019), was a consensus first team All-American by the Associated Press, AFCA, STATS, HERO Sports, FCS Athletic Directors Association, Walter Camp Football Foundation, Phil Steele and Athlon Sports. Named All-Missouri Valley Football Conference first team after starting all 16 games at left tackle. In 12 regular season games, played 682 snaps with 63 knockdowns and zero sacks allowed. NDSU rushed for a school-record 4,601 yards and ranked fourth in the FCS with 287.6 rushing yards per game while leading the FCS in tackles for loss allowed (3.56/game). Was a part of an extra point unit that scored three two-point conversions
- At Youngstown State (11/2), named Missouri Valley Conference Offensive Lineman of the Week after having zero missed assignments or pressures allowed as the Bison rushed for 251 yards and 7.4 yards per carry.
- Against South Dakota (11/16), named Missouri Valley Conference

Offensive Lineman of the Week after grading 100 percent with eight knockdowns and zero sacks as the Bison put up 700 total yards, including 419 yards on the ground.

- AS A SOPHOMORE (2018), named All-Missouri Valley Football Conference second team after starting all 15 games at left tackle. Selected HERO Sports FCS sophomore All-American. In 11 regular season games, played 626 snaps with 27 knockdowns and three sacks allowed. Helped block for the No. 1 rushing attack in the Missouri Valley averaging 286.2 yards per game and 6.4 yards per carry. The Bison also led the conference and were Top 10 in FCS for fewest tackles for loss allowed (3.60/game) and sacks allowed (0.8/game).
- Against Delaware (9/22), named Missouri Valley Conference Offensive Lineman of the Week after helping North Dakota State put up 527 yards of total offense in a 38-10 win over eventual playoff participant Delaware. Earned a coaching grade of 97 percent on assignment and 82 percent technique against the Blue Hens.
- **AS A REDSHIRT FRESHMAN (2017),** played 15 snaps in the opening game against Mississippi Valley State before suffering a season-ending knee injury. Dominated the line of attack and helped the Bison roll up 175 rushing yards and a 30-0 lead in the first quarter.

AS A TRUE FRESHMAN (2016), redshirted.

• Graduated in December 2020 with a bachelor's degree in industrial engineering and management from North Dakota State.

- Attended Becker (Minn.) High School and was a two-year starting left tackle for the back-to-back Minnesota Class 4A state champions in 2014 and 2015. His team went 25-1 over the two title-winning seasons.
- As a senior (2015), was a Top 10 finalist for Mr. Football in Minnesota while helping pave the way for a team that rushed for 3,091 yards and passed for 2,251 yards with 77 touchdowns.
- In 2015, was a team captain and district MVP who earned all-state recognition from the Associated Press, KARE-11 TV and Minnesota Vikings along with all-conference and all-metro honors.
- As a defensive lineman finished his high school career with 99 solo tackles and 64 assisted tackles, including 14 quarterback sacks.
- Was named all-conference in basketball, where he was a three-year starter.
- Also competed in track and field and was a sixth-place finisher in the shot put at the 2015 Class 2A state meet.
- Has an older sister, Danielle, and a younger brother, Nick, who is an offensive lineman who joined the North Dakota State football program in spring 2020.
- Last name is pronounced RAY-dinz.
- Follow Radunz on Twitter at @DillonRadunz.
- Follow Radunz on Instagram at @dillon.radunz.
- Born Dillon Jeffrey Radunz on March 28, 1998 in St. Cloud, Minn.

DILLON RADUNZ'S COLLEGE STATISTICS


REGULAR SEAS

	, 0, .00			
Year	Team	GP	GS	
2016	North Dakota State	Reds	hirted	
2017	North Dakota State	1	0	
2018	North Dakota State	15	15	
2019	North Dakota State	16	16	
2020	North Dakota State	1	1	
Colleg	e Totals	33	32	

Starts Breakdown:

2018 - LT 15; 2019 - LT 16; 2020 - LT 1

Veterans and Draft Picks Tennessee Titans 2021 Media Guide



OUTSIDE LINEBACKER • 6'3" • 255 LBS • COLLEGE: BOSTON COLLEGE ACQUIRED: FREE AGENT - 2020 • NFL EXPERIENCE (NFL/TITANS): 2/2

HOMETOWN: BOCA RATON, FLA.

GAMES PLAYED/GAMES STARTED: 4/1 (PLAYOFFS: 1/0)

PRO: The Titans signed free agent Wyatt Ray during the 2020 training • Against Detroit (12/20), played as a reserve at outside linebacker and on camp to add depth at the outside linebacking position. He spent most of his first season in Tennessee on the practice squad, appearing in four games with one start at outside linebacker. The 6-foot-3-inch, 255-pounder originally signed with the Cleveland Browns as a rookie free agent following

TITANS TIDBITS:

· Ray is the grandson of the late legendary singer Nat King Cole and is the nephew of the late Natalie Cole.

the 2019 NFL Draft. A native of Boca Raton, Fla., he has also spent time

with the Houston Texans. Buffalo Bills and New York Jets.

CAREER TRANSACTIONS:

- · The Boca Raton, Fla., native originally signed with the Cleveland Browns as a rookie free agent following the 2019 NFL Draft.
- Waived by the Browns on Aug. 31, 2019.
- · Signed by the Houston Texans to the team's practice squad on Sept. 2, 2019.
- · Waived by the Texans on Oct. 3, 2019.
- Signed by the Buffalo Bills to the team's practice squad on Oct. 8, 2019.
- · Waived by the Bills on Nov, 6, 2019.
- · Signed by the New York Jets to the team's practice squad on Nov. 25, 2019.
- Signed by the Jets to a future's contract on Dec. 31, 2019.
- · Waived by the Jets on Aug. 3, 2020.
- · Signed by the Titans as a free agent on Aug. 13, 2020.
- · Waived by the Titans on Sept. 5, 2020 and signed to the practice squad a day later.
- · Activated from the practice squad to the active roster standard elevation on Nov. 7, 2020.
- · Activated from the practice squad to the active roster standard elevation on Dec. 12, 2020.
- Activated from the practice squad to the active roster COVID-19 replacement on Dec. 19, 2020.
- · Signed by the Titans to their active roster from the practice squad on Dec. 24, 2020.

SEASON RECAPS:

2020 (4/1, 1/0 - Tennessee): Appeared in four games with one start at outside linebacker and registered a sack, two quarterback pressures and a special teams stop. Was inactive for one contest. Spent 11 weeks on the team's practice squad. Was elevated to the active roster from the practice squad on gameday three times. Saw action as a reserve in the postseason contest. Led the team in sacks once in 2020 (at GB). Tied for the team lead in quarterback pressures once in 2020 (at GB). Made his NFL debut against Chicago (11/8/20). Made his first career start at Houston (1/3/21).

 Against Chicago (11/8), saw action in his first NFL contest as a reserve at outside linebacker and on special teams.

- special teams. Notched a special teams tackle on coverage units.
- At Green Bay (12/27), saw action as a reserve at outside linebacker and registered his first career sack. Halted a potential Packers' scoring drive by dropping Aaron Rodgers for a 17-yard sack on fourth-and-three in the second quarter.
- At Houston (1/3), made his first career start at outside linebacker and collected a quarterback pressure in the Titans' division-clinching victory.
- Against Baltimore (1/10), saw action as a reserve at outside linebacker in his postseason debut.

2019 (0/0, 0/0 - Houston; 0/0, 0/0 - Buffalo; 0/0 - N.Y. Jets): Waived by the Cleveland Browns following the preseason. Spent time on the practice squads of the Houston Texans, Buffalo Bills and New York Jets.


COLLEGE:

- During a four-year career at Boston College (2015-18), Ray appeared in 50 games and totaled 114 tackles, 24 tackles for loss, 17 sacks, one forced fumble and one interception as a defensive end for the Eagles.
- As a senior (2018), appeared in 12 games at defensive end and recorded 44 tackles, 11.5 tackles for loss and nine sacks. Earned third team All-ACC recognition.
- As a junior (2017), played in 13 games with four starts at defensive end. Tallied 39 tackles, four tackles for loss, 2.5 sacks and one interception.
- · As a sophomore (2016), saw action in all 13 games and notched 27 tackles, seven tackles for loss, 4.5 sacks and one forced fumble.
- As a freshman (2015), played in all 12 games and amassed four tackles, 1.5 tackles for loss and a half sack.
- Majored in applied psychology and human development at Boston College.

- · Attended St. Thomas Aquinas (Fla.) High School where he earned All-State Class 7A first-team honors and first team All-County accolades as a senior after recording 70 tackles, 20.0 tackles for loss, 7.5 sacks, two forced fumbles and one fumble recovery.
- · Son of Casey Ray.
- Follow Ray on Instagram @wyattray11.
- Born Wyatt Cole Ray on Oct. 24, 1996 in Boca Raton, Fla.

								١	W	7 A	T	T	R/	1	ľ	3	D	Ē	Ξ	N	SIVE	E G/	AN	IE-	B	/- (ÀÁ	M	E										
2020 Ter Date	nnessee Opp	Titans W/L		Tot S	olo i	Acct	SI	· Yd:	. OR	P 1	FI	Int -	Vde	.TD	PD	FF	FR.	Vde	SnT	ſ	Dec 6 Dec 13	Cle @ Jax		PS IA															
Sept 14	@ Den	W	PS	1010	0.07	1001	0.		, 45		_		·uo					ruo	υp.	-	Dec 13	Det	W	р	0	0	0	0.0	0.0	0	0	0	0	0	0	0	0	0	1
Sept 20	Jax @ Min	W																			Dec 27	@ GB	L	p	1	1	0	1.0	17.0	1	1	0	0	0	0	0	0	0	0
Sept 27 Oct 13	@ IVIIII Buf	W																			Jan 3 Totals	@ Hou	W 11-5	S 4/1	1	1	0	1.0	17.0	2	1	0	0	0	0	0	0	0	1
Oct 18	Hou	W	PS																		Playoffs		•		·	·	•			-	·	٠	•	·	•	•	•	•	·
Oct 25	Pit		PS																		Jan 10	Bal	L	р	0	0	0	0.0	0.0	0	0	0	0	0	0	0	0	0	0_
Nov 1	@ Cin	L	PS																		Totals		0-1	1/0	0	0	0	0.0	0.0	0	0	0	0	0	0	0	0	0	0
Nov 8	Chi	W	р	0	0	0	0.0	0.0)	0	0	0	0	0	0	0	0	0	0	j																			
Nov 12	Ind	W	PS																																				
Nov 22	@ Bal	W	PS																																				
Nov 29	@ Ind	W	PS																																				

REGU	LAR SEASON	l		TAC	KLES						INT	ERCE	PTION	NS		FUN	IBLES	S	
Year	Team	GP	GS	Tot	Solo	Asst	Sk	Yds	QBP	TFL	No	Yds	Lg	TD	PD	FF	FR	Yds	SpT
2019	HOU/BUF/N	ΥJ				Р	ractic	e Squ	ad										•
2020	Tennessee	4	1	1	1	0	1.0	17.0	2	1	0	0	0	0	0	0	0	0	1
NFL T	otals	4	1	1	1	0	1.0	17.0	2	1	0	0	0	0	0	0	0	0	1
PLAY	OFFS			TAC	KLES						INT	ERCE	PTION	NS		FUN	IBLES	S	
Year	Team	GP	GS	Tot	Solo	Asst	Sk	Yds	QBP	TFL	No	Yds	Lg	TD	PD	FF	FR	Yds	SpT
2020	Tennessee	1	0	0	0	0	0.0	0.0	0	0	0	0	0	0	0	0	0	0	0
NFL T	otals	1	0	0	0	0	0.0	0.0	0	0	0	0	0	0	0	0	0	0	0
Single	-Game Highs																		
	s - 1 at Green	Bay (12/27/	(20)															
Lackie																			



REYNOLDS

WIDE RECEIVER • 6'3" • 196 LBS • COLLEGE: TEXAS A&M
ACQUIRED: UNRESTRICED FREE AGENT (LAR) - 2021
NFL EXPERIENCE (NFL/TITANS): 5/1 • HOMETOWN: SAN ANTONIO, TEXAS
GAMES PLAYED/GAMES STARTED: 56/48 (PLAYOFFS: 6/5)



PRO: The Titans signed unrestricted free agent wide receiver Josh Reynolds early in the 2021 offseason to provide experience and versatility to the receiving corps. The 6-foot-3-inch, 196-pounder brings a complete skill set to his position, excelling in route running, making plays on the ball, and blocking. The former fourth-round selection spent his first four NFL campaigns with the Los Angeles Rams and arrived in Tennessee after having his most complete season in 2020 where he registered career-highs in receptions and receiving yards.

CAREER HIGHLIGHTS:

 In 2020, Reynolds set career highs with 52 catches and 618 receiving yards while appearing in all 16 games with a career-best 13 starts for the L.A. Rams.

TITANS TIDBITS:

- Reynolds broke Mike Evans' Texas A&M record for most touchdown receptions in a season with 13 scoring catches as a sophomore in 2014.
- Reynolds' brother, Moses, played cornerback at Incarnate Word during the 2020 season after transferring from Texas A&M.

CAREER TRANSACTIONS:

- The San Antonio, Texas, native was selected by the Los Angeles Rams in the fourth round (117th overall) of the 2017 NFL Draft.
- Signed by the Titans as an unrestricted free agent on March 23, 2021.

SEASON RECAPS:

2020 (16/13, 2/1 - L.A. Rams): Played in all 16 games with 13 starts. Finished his fourth season with the Rams with a career-high 52 receptions and a career-best 618 receiving yards. Appeared in both postseason contests with a start and snared three passes for 65 yards.

- At Buffalo (9/27), posted four receptions for 60 yards with a long catch of 23 yards.
- At San Francisco (10/18), started at wide receiver and hauled in a careerlong 40-yard touchdown strike. Finished the contest with two catches for 45 yards.
- Against Chicago (10/26), caught four passes for 52 yards with a touchdown grab.
- Against Seattle (11/15), started at wide receiver and tallied a career-high 94 yards receiving on eight receptions.
- At Seattle (12/27), hauled in six passes for 65 yards.
- At Green Bay (1/16), started at wide receiver in the divisional round matchup and posted three receptions for 65 yards.

2019 (16/2 - L.A. Rams): Played in all 16 games with two starts at wide receiver and collected 21 receptions for 327 receiving yards with one touchdown.

- Against Tampa Bay (9/29), caught his first reception of the season for 22 vards.
- Against Cincinnati (10/27), caught three passes for 73 yards with a long of 31 yards. Recorded his seventh career touchdown.
- At Pittsburgh (11/10), caught three passes for 49 yards with a long of 21 yards
- Against Chicago (11/17), posted three catches for 55 yards with a long of 26 yards.

2018 (16/8, 3/2 - L.A. Rams): Saw action in all 16 games with eight starts at wide receiver and posted 29 receptions for 402 receiving yards with five touchdowns. Played in all three postseason contests and grabbed eight passes for 121 yards.

- At Seattle (10/7), caught two passes for 39 yards and rushed once for a 10-yard gain. Added a special teams tackle on coverage units.
- Against Green Bay (10/28), caught three passes for 42 yards and a career-high two touchdowns.
- Against Seattle (11/11), recovered an onside kick on special teams.
- Against Kansas City (11/19), caught a then career-high six passes for 80 yards and one touchdown.
- Against Philadelphia (12/16), caught five passes for 70 yards with a then career-long 33-yard reception.
- Against San Francisco (12/30), caught four passes for 55 yards and two touchdowns. Marked his second multi-touchdown game of the season.
- Against Dallas (1/12), made his first career playoff start in the divisional round. Caught one pass for 19 yards and rushed the ball once for nine yards.
- At New Orleans (1/20), caught four passes for 74 yards in the NFC Championship. Also rushed the ball once for 16 yards.
- Against New England (2/3), caught three passes for 28 yards in Super Bowl LIII.

2017 (16/1, 1/0 - L.A. Rams): Played in all 16 games with one start at wide receiver as a rookie and collected 11 receptions for 104 yards with a touchdown.

- Against Washington (9/17), recorded his first career reception for 28 yards on a fake punt from Johnny Hekker.
- Against New Orleans (11/26), made his first career start at wide receiver and tallied four catches for 37 yards. Scored his first career touchdown on a seven-yard strike from Jared Goff.
- Against Atlanta (1/6), saw action at wide receiver and on special teams in the Wild Card matchup. Notched a special teams tackle.

COLLEGE

- Attended Texas A&M University (2014-16) and appeared in 38 career games. Recorded 164 career catches for 2,788 yards with 30 touchdowns. Became the only player in Texas A&M and SEC history with multiple 90-yard plus receptions in his career.
- Led the SEC with 30 career receiving touchdowns, which ranks second in school history, and in receiving yards (2,788).
- As a senior (2016), hauled in 61 receptions for 885 yards and 12 touchdowns. Caught a touchdown in the final eight games of his career.
- As a junior (2015), averaged a team-best 17.8 yards on 51 catches for 907 yards while seeing action in 12 games. Reeled in five touchdowns and notched three 100-yard receiving games.
- As a sophomore (2014), saw action in all 13 games in his first season at Texas A&M. Notched a team-best 842 receiving yards and 13 receiving touchdowns on 52 catches. Broke the school record for receiving touchdowns previously held by Jeff Fuller (2010) and Mike Evans (2013). His 13 receiving scores ranked second in the SEC and tied for fifth nationally. Was the only Aggies receiver to catch at least one pass in all 13 games and reeled in at least one touch catch in nine games.
- As a freshman (2013), attended Tyler (Texas) Junior College and earned second-team all-conference honors after making 44 catches for 782 yards and 12 touchdowns.
- · Majored in recreation, park and tourism sciences at Texas A&M.

- Attended John Jay (San Antonio, Texas) High School.
- As a senior, named to the San Antonio Express-News' Class 5A "Super Team." Also earned All-District 27-5A honors after making 44 catches for 667 yards and eight touchdowns and posting 48 tackles and three

interceptions on defense.

• Born Joshua Reynolds on Feb. 16, 1995 in San Antonio, Texas.

						Jos	H RE	YNC	OLDS	' GAN	ΛE	-BY-	GA	ME					
2017 Los	Ange	les Ram	s		RE	CEIVING				2019 Los	Ange	les Ram	s		R	ECEIVING			
Date	9	Орр.	W/L	P/S	No	Yds	Avg	Lg	TD	Date		Орр.	W/L	P/S	No	Yds	Avg	Lg	TD
Sept 10		Ind	W	р	0	0	-	0	0	Sept 8	@	Car	W	р	0	0	-	0	0
Sept 17		Was	L	p	1	28	28.0	28	0	Sept 15		NO	W	р	0	0	-	0	0
Sept 21	@	SF	W	р	0	0	-	0	0	Sept 22	@	Cle	W	р	0	0	-	0	0
Oct 1	@	Dal	W	р	0	0	-	0	0	Sept 29		TB	L	р	1	22	22.0	22	0
Oct 8		Sea	L	р	0	0	-	0	0	Oct 3	@	Sea	L	р	1	12	12.0	12	0
Oct 15	@	Jax	W	р	0	0	-	0	0	Oct 13		SF	L	p	0	0	-	0	0
Oct 22		Ari	W	р	0	0	-	0	0	Oct 20	@	Atl	W	р	0	0	-	0	0
Nov 5	@	NYG	W	р	0	0	-	0	0	Oct 27	_	Cin	W	p	3	73	24.3	31	1
Nov 12	_	Hou	W	р	0	0	-	0	0	Nov 10	@	Pit	L	S	3	49	7.3	21	0
Nov 19	@	Min	L	p	0	0	-	0	0	Nov 17		Chi	W	S	3	55	18.3	26	0
Nov 26	_	NO	W	S	4	37	9.3	14	1	Nov 25	_	Bal	L	р	2	8	4.0	6	0
Dec 3	@	Ari	W	р	2	6	3.0	3	0	Dec 1	@	Ari	W	р	4	39	9.8	20	0
Dec 10		Phi	L	р	2	17	8.5	15	0	Dec 8	_	Sea	W	р	0	0	-	0	0
Dec 17	@	Sea	W	р	0	0	-	0	0	Dec 15	@	Dal	L	р	2	36	18.0	28	0
Dec 24	@	Ten	W	р	0	0	-	0	0	Dec 21	@	SF	L	р	2	32	16.0	24	0
Dec 31		SF	L	р	2	16	8.0	11	0	Dec 29		Ari	W	p	0	0	-	0	0
Totals			11-5	16/1	11	104	9.5	28	1	Totals			9-7	16/2	21	327	15.5	31	1
Playoffs		A (1			0	0		0		00001	A	laa Dam	_			ECENANO.			
Jan 6		Atl	0.4	p 4/0	0 0	0	-	0	0 	2020 Los	Ange			D/C		ECEIVING	Ava	l a	TD
Totals			0-1	1/0	U	U	•	0	U	Date Sept 13		Opp. Dal	W/L W	P/S S	No 1	<u>Yds</u> 17	Avg 17.0	Lg 17	TD 0
2040 1 00	A	lee Dem	•		DE	CEIVING				Sept 13 Sept 20	@	Phi	W	S	2	33	16.5	20	0
2018 Los Date	Ange		s W/L	P/S	No	Yds	Ava	۱a	TD	Sept 20 Sept 27	@	Buf	L VV	S	4	60	15.0	23	0
Sept 10	@	Opp. Oak	W		0	0	Avg	Lg 0	0	Oct 4	w	NYG	W	р	3	25	8.3	11	0
Sept 16	w	Ari	W	p p	0	0		0	0	Oct 11	@	Was	W	S	2	46	23.0	29	0
Sept 10		LAC	W	p p	0	0	_	0	0	Oct 18	@	SF	L	S	2	45	22.5	40t	1
Sept 27		Min	W	р	0	0	_	0	0	Oct 26	0	Chi	W	D	4	52	13.0	21	1
Oct 7	@	Sea	W	p	2	39	19.5	22	0	Nov 1	@	Mia	Ľ	S	4	44	11.0	15	0
Oct 14	@	Den	W	р	1	-2	-2.0	-2	0	Nov 15	0	Sea	W	S	8	94	11.8	21	0
Oct 21	@	SF	W	S	1	19	19.0	19	0	Nov 23	@	TB	W	S	3	32	10.7	18	0
Oct 28	Ŭ	GB	W	S	3	42	14.0	22	2	Nov 29	Ü	SF	Ĺ	S	5	40	8.0	14	0
Nov 4	@	NO	Ľ	D	0	0	-	0	0	Dec 6	@	Ari	W	S	1	21	21.0	21	0
Nov 11		Sea	W	р	0	0	-	0	0	Dec 10	_	NE	W	S	1	6	6.0	6	0
Nov 19		KC	W	Ś	6	80	13.3	27	1	Dec 19		NYJ	L	S	2	9	4.5	5	0
Dec 2	@	Det	W	S	2	19	9.5	14	0	Dec 27	@	Sea	L	р	6	65	10.8	26	0
Dec 9	@	Chi	L	S	3	36	12.0	16	0	Jan 3		Ari	W	Ś	4	29	7.3	12	0
Dec 16		Phi	L	S	5	70	12.0	33	0	Totals			10-6	16/13	52	618	11.9	40t	2
Dec 23	@	Ari	W	S	2	44	22.0	26	0	Playoffs									
Dec 30		SF	W	S	4	55	13.8	29t	2	Jan 9	@	Sea	W	р	0	0	-	0	0
Totals			13-3	16/8	29	402	13.9	33	5	Jan 16	@	GB	L	S	3	65	21.7	28	0
Playoffs										Totals			1-1	2/1	3	65	21.7	28	0
Jan 12		Dal	W	S	1	19	19.0	19	0										
Jan 20	@	NO	W	р	4	74	18.5	33	0										
Feb 3		NE	L	S	3	28	9.3	11	0										
Totals			2-1	3/2	8	121	15.1	33	0										

				Jos	H REY	NOLD	S' NF	L STAT	ISTICS					
REGU	LAR SEASON				RECI	EIVING				RUSH	ING			
Year	Team	GP	GS	No	Yds	Avg	Lg	TD	Att	Yds	Avg	Lg	TD	
2017	L.A. Rams	16	1	11	104	9.5	28	1	0	0	-	Ō	0	
2018	L.A. Rams	16	8	29	402	13.9	33	5	2	8	4.0	10	0	
2019	L.A. Rams	16	2	21	326	15.5	31t	1	5	23	4.6	12	0	
2020	L.A. Rams	16	13	52	618	11.9	40t	2	1	5	5.0	5	0	
NFL T	otals	64	24	113	1,450	12.8	40t	9	8	36	4.5	12	0	
PLAY	OFFS				RECI	EIVING				RUSH	ING			
PLAY0 Year	OFFS Team	GP	GS	No	RECI Yds	EIVING Avg	Lg	TD	Att	RUSH Yds	ING Avg	Lg	TD	
		GP	GS	No			Lg 0	TD 0	Att 0			Lg	TD	
Year	Team	GP 1 3			Yds					Yds				
Year 2017	Team L.A. Rams	1	0	0	Yds 0	Avg -	0	0	0	Yds 0	Avg -	0	0	_

Single-Game Highs

Receptions - 8 vs. Seattle (11/15/20)
Receiving Yards - 94 vs. Seattle (11/15/20)
Long Reception - 40t at San Francisco (10/18/20)
Touchdowns - 2 (Twice, last vs. San Francisco 12/30/18)

Additional Career Statistics


Special Teams Tackles - 2 (2017), 1 (2018) Fumble Recovery - 2 (2020)

Playoff Single-Game Highs

Receptions - 4 at New Orleans (1/20/19) Receiving Yards - 74 at New Orleans (1/20/19) Long Reception - 33 at New Orleans (1/20/19)

Additional Career Playoff Statistics

Special Teams Tackles - 1 (2017)



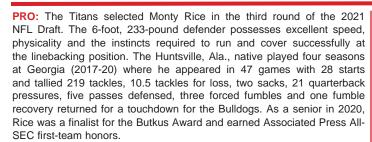
56 RICE

LINEBACKER • 6'0" • 233 LBS • COLLEGE: GEORGIA

ACQUIRED: 3RD ROUND - 2021 • NFL EXPERIENCE (NFL/TITANS): ROOKIE

HOMETOWN: HUNTSVILLE, ALA.

GAMES PLAYED/GAMES STARTED: 0/0 (PLAYOFFS: 0/0)



CAREER HIGHLIGHTS:

- In 2020, Rice was named a finalist for the Butkus Award, which recognizes the nation's best linebacker, after amassing 49 tackles, four tackles for loss, one sack, one pass defensed, two forced fumbles and one fumble recovery returned for a score.
- · As a junior in 2019, Rice was Georgia's leading tackler with 89 total stops.

TITANS TIDBITS:

- A Huntsville, Ala., native, Rice grew up about two hours outside of Nashville. As a child, Rice attended about 10 Titans games, including the memorable Titans-Cardinals game on Nov. 29, 2009 (Titans 20, Cardinals 17). His favorite Titans players were Chris Johnson, Keith Bulluck and Kyle Vanden Bosch.
- Rice has a tattoo on his right forearm of his cousin's name, Haraesheo Rice. Haraesheo, who suffered from mental illness, was shot and killed by police in Huntsville in September 2017. 'I think about my cousin a lot. I know he's looking down on me smiling, watching what I'm doing,' Rice said. 'We used to live together. We were real close.'
- He has a black lab named Shadow.

CAREER TRANSACTIONS:

 The Huntsville, Ala., native was selected by the Titans in the third round (92nd overall) of the 2021 NFL Draft.

COLLEGE:

- In four seasons at Georgia (2017-20), Rice appeared in 47 games with 28 starts. He tallied 219 tackles, 10.5 tackles for loss, two sacks, 21 quarterback pressures, five passes defensed, three forced fumbles and one fumble recovery returned for a touchdown.
- **AS A SENIOR (2020)**, appeared in nine games and made eight starts. Posted 49 tackles, four tackles for loss, one sack, one pass defensed, five quarterback pressures, two forced fumbles and one fumble recovery returned for a score. Was a finalist for the Butkus Award, given to the nation's best linebacker. Earned All-SEC first-team honors by the Associated Press and All-America second-team recognition by The Athletic.
- Against Tennessee (10/10), tallied a team-leading eight tackles, two tackles for loss, one sack, one quarterback pressure, one forced fumble and one fumble recovery returned for a 20-yard touchdown. Recorded a strip sack which resulted in his first career fumble recovery and touchdown.
- **AS A JUNIOR (2019)**, started all 14 games and notched a team-leading 89 tackles, three tackles for loss, 14 quarterback pressures and three passes defensed. Earned Associated Press All-SEC second-team recognition. Co-winner of Georgia's Vince Dooley Defensive MVP award.
- Against South Carolina (10/12), posted a career-high 12 tackles, two quarterback pressures and one pass defensed.

 At Auburn (11/16), named SEC Defensive Player of the Week after amassing 10 tackles.

AS A SOPHOMORE (2018), played in nine games and made five starts. Finished as Georgia's third-leading tackler with 59 stops. Also posted 1.5 tackles for loss, one sack, two quarterback pressures, one pass defensed and one forced fumble.

• Against Florida (10/27), recorded 11 tackles and a forced fumble.

AS A FRESHMAN (2017), saw action in 14 games and made one start. Tallied 22 tackles and two tackles for loss.

· Majored in sociology at Georgia.

- Attended James Clemens (Ala.) High School where he earned Alabama Sports Writers Association Class 7A first team defense recognition after posting 137 tackles, one sack, four interceptions, one blocked punt for a touchdown, and four total touchdowns as a senior in 2016.
- Tabbed as a four-star prospect by PrepStar, ESPN, and Scout.com, and a three-star prospect by 247Sports and Rivals. Ranked as the No. 9 inside linebacker nationally by Scout, No. 11 by ESPN, No. 33 by 247Sports, and No. 34 by Rivals.
- As a junior, totaled 79 tackles, 11.0 tackles for loss, three quarterback hurries, three interceptions, five passes defensed, three forced fumbles and three fumble recoveries.
- Also participated in track, competing in the shotput and 60-meter dash.
- Has one older brother and one younger brother.
- Son of Shavita Rice.
- Follow Rice on Twitter @ricemonty and on Instagram @mrice_32.
- Born Montavian Lamar Rice-Jordan on Jan. 8, 1999 in Huntsville, Ala.

				M	IONI	ry Ri	ICE'	S CC	DLLE	GE :	STA	TIST	ICS						
REGUI	LAR SEASON			TAC	KLES						INT	ERCE	PTIOI	NS		FUN	/IBLE	S	
Year	Team	GP	GS	Tot	Solo	Asst	Sk	Yds	QBP	TFL	No	Yds	Lg	TD	PD	FF	FR	Yds	
2017	Georgia	14	1	22	10	12	0.0	0.0	0	2.0	0	0	Ō	0	0	0	0	0	
2018	Georgia	10	5	59	25	34	1.0	13.0	2	1.5	0	0	0	0	1	1	0	0	
2019	Georgia	14	14	89	50	39	0.0	0.0	14	3.0	0	0	0	0	3	0	0	0	
2020	Georgia	9	8	49	30	19	1.0	9.0	5	4.0	0	0	0	0	1	2	1	20	
Totals		47	28	219	115	104	2.0	22.0	21	10.5	0	0	0	0	5	3	1	20	

Single-Game Highs

Tackles - 12 vs. South Carolina (10/12/19)
Tackle For Loss - 2 vs. Tennessee (10/10/20)
Sacks - 1 (Twice, last vs. Tennessee 10/10/20)

Passes Defensed - 1 (Five times, last at Arkansas 9/26/20) Forced Fumbles - 1 (Three times, last at Kentucky 10/31/20) Fumble Recoveries - 1 vs. Tennessee (10/10/20)



50 ROBERSON

OUTSIDE LINEBACKER • 6'3" • 250 LBS • COLLEGE: SAM HOUSTON STATE ACQUIRED: FREE AGENT - 2019 • NFL EXPERIENCE (NFL/TITANS): 3/3

HOMETOWN: SAN ANTONIO, TEXAS

GAMES PLAYED/GAMES STARTED: 11/1 (PLAYOFFS: 3/0)



PRO: The Titans signed Derick Roberson as a rookie free agent following the 2019 NFL Draft. The 6-foot-3-inch, 250-pounder appeared in six games, including all three postseason contests as a rookie in 2019 and posted three sacks. He appeared in 32 games over three seasons at Sam Houston State after transferring from Texas following his redshirt freshman campaign. Roberson led the FCS and tied a single-season school record with 15 sacks as a senior. During his college career, Roberson posted 129 tackles, 25 sacks, eight passes defensed and eight forced fumbles.

CAREER HIGHLIGHTS:

- In 2020, Roberson saw action in eight games and made his first career start. He set career-highs in tackles (six), quarterback pressures (four), passes defensed (one) and forced fumbles (one).
- In 2019, Roberson played as a reserve outside linebacker in three regular season games as a rookie and collected three sacks, including two of Drew Brees.

TITANS TIDBITS:

- Roberson enjoys both painting and designing sneakers and cleats.
- Roberson is unsure how many tattoos he has at this point, but he has drawn and designed some of the ones he has inked on his body.

CAREER TRANSACTIONS:

- The San Antonio, Texas, native was signed by the Titans as a rookie free agent on May 10, 2019.
- Waived by the Titans on Aug. 31, 2019 and signed to the team's practice squad a day later.
- Signed by the Titans to their active roster from the practice squad on Oct. 19. 2019.
- Waived by the Titans on Oct. 22, 2019 and signed to the team's practice squad two days later.
- Signed by the Titans to their active roster from the practice squad on Nov. 26, 2019.

SEASON RECAPS:

2020 (8/1, 0/0): Appeared in eight games with one start at outside linebacker and registered six tackles, four quarterback pressures, a pass defensed, a forced fumble and three special teams stops. Was inactive for eight regular season games and the postseason contest. Tied for the team lead in quarterback pressures once at 2020 (at BAL). Led the team in special teams tackles once in 2020 (at IND). Made his first career NFL start at Baltimore (11/22/20).

- Against Houston (10/18), made his season debut as a reserve at outside linebacker
- Against Chicago (11/8), returned to the lineup as a reserve at outside linebacker and tallied three tackles, a quarterback pressure and a pass defensed. Notched a special teams tackle on coverage units. Batted down a pass intended at the line of scrimmage that was intended for Darnell Mooney late in the third quarter.
- Against Indianapolis (11/12), played as a reserve at outside linebacker.
- At Baltimore (11/22), made his first career start at outside linebacker and totaled a tackle and a quarterback pressure.
- At Indianapolis (11/29), saw action as a reserve at outside linebacker and recorded a quarterback pressure. Led the team with two special teams tackles on coverage units.
- Against Cleveland (12/6), played as a reserve at outside linebacker and tallied a tackle.

- At Jacksonville (12/13), saw action as a reserve at outside linebacker and notched a guarterback pressure.
- Against Detroit (12/20), played as a reserve at outside linebacker and produced a tackle and a forced fumble. Forced a T.J. Hockenson fumble that was recovered by Jeffery Simmons in the third quarter.

2019 (3/0, 3/0): Saw action as a reserve in three games during his rookie campaign and collected four tackles, including three sacks. Notched a special teams tackle on coverage units. Was inactive for three games. Spent the first six weeks on the Titans' practice squad before being elevated to the active roster in Week 7. Spent Weeks 8-12 on the practice squad before being signed to the active roster prior to Week 13. Played in all three postseason contests and posted two tackles, three quarterback pressures, a stop for loss and two special teams tackles. Led or tied for the team lead in sacks twice in 2019 (vs. NO, at HOU). Tied for the team lead in special teams tackles twice in 2019 (vs. HOU, at KC). Played in his first career NFL contest against Houston (12/15/19).

- Against Houston (12/15), made his NFL debut as a reserve on special teams and collected a tackle on coverage units.
- Against New Orleans (12/22), played as a reserve at outside linebacker and produced two sacks. Collected his first career sack by dropping Drew Brees for a seven-yard loss on third-and-18 in the first quarter. Shot up the middle and sacked Brees for an eight-yard loss on third-and-10 in the final quarter. Became the first Titans rookie with two or more sacks in a game since linebacker Avery Williamson accomplished the feat as a rookie against the Pittsburgh Steelers on Nov. 17, 2014.
- At Houston (12/29), saw action as a reserve at outside linebacker and recorded two tackles, including a sack. Halted a Texans' first quarter drive by sacking A.J. McCarron for an eight-yard loss on third-and-four.
- At New England (1/4), played as a reserve at outside linebacker in his postseason debut and posted a tackle for loss. Halted a Patriots' drive by stuffing James White for a four-yard loss on a third-and-15 screen pass in the third quarter.
- At Baltimore (1/11), saw action as a reserve at outside linebacker and recorded a tackle and a quarterback pressure.
- At Kansas City (1/19), played as a reserve at outside linebacker and registered two quarterback pressures. Tied for the team lead with two special teams tackles on coverage units.

COLLEGE

- As a senior (2018), appeared in 11 games with seven starts at Sam Houston State and recorded 68 tackles, 20.5 tackles for loss, 15 sacks, two passes defensed and five forced fumbles.
- As a junior (2017), started 13 contests for Sam Houston State and tallied 40 tackles, eight tackles for loss, 4.5 sacks, five passes defensed, one interception and one forced fumble.
- As a sophomore (2016), saw action in eight games for Sam Houston State after transferring from Texas following the 2015 season. Totaled 15 tackles, 3.5 sacks, one pass defensed and one forced fumble.
- As a redshirt freshman (2015), appeared in 10 games at Texas and registered six tackles, two sacks and one forced fumble.
- Redshirted at Texas in 2014.

PERSONAL:

 Attended Brennan (Texas) High School where he was named 4A Defensive Player of the Year and first team All-State by the Associated Press as a senior.

- Chosen as the All-Area Defensive Player of the Year by San Antonio Express-News. Ranked as the No. 9 defensive end and No. 57 overall player by Scout.com and as the No. 8 defensive end and No. 78 overall player by ESPN.
- Tallied 111 tackles, 39 tackles for loss, 20 sacks, four passes defensed, one forced fumble and three fumble recoveries as a senior.
- Follow Roberson on Twitter @DerickJRoberson.
- Born Derick Roberson on Nov. 15, 1995 in San Antonio, Texas.

2019 Ten	nessee 1	Titans																	2020 Te	nnoecoo'	Titano																
Date	Орр	W/L	P/S	Tot S	olo As	sst	Sk	- Yds	QBP	TFL	Int -	Yds -	TD F	ם	FF F	-R - Y	ds S	SnT	Date	Opp		P/S	Tot S	inin A	eet	Sk	- Yds	ORP	TFI	Int.	Vds	.TD	PD	FF I	FR.\	/de !	SnT
Sept 8	@ Cle	W																	Sept 14	@ Den	W	IA	1000	010 7	1001	OK	Tuo	QDI		1110	Tuo	10	10		1	us	JP I
Sept 15	Ind	L																	Sept 20	Jax	W	IA															
Sept 19	@ Jax	L																	Sept 27	@ Min	W	IA															
Sept 29	@ Atl	W	PS																Oct 13	Buf	W	IA															
Oct 6	Buf	LI	PS																Oct 18	Hou	W	р	0	0	0	0.0	0.0	0	0	0	0	0	0	0	0	0	0
Oct 13	@ Den	LI	PS																Oct 25	Pit	L	ΙÁ															
Oct 20	LAC	W	IA																Nov 1	@ Cin	L	IA															
Oct 27	TB	W	PS																Nov 8	Chi	W	р	3	2	1	0.0	0.0	1	0	0	0	0	1	0	0	0	1
Nov 3	@ Car	LI	PS																Nov 12	Ind	L	p	0	0	0	0.0	0.0	0	0	0	0	0	0	0	0	0	0
Nov 10	KC	W	PS																Nov 22	@ Bal	W	Ś	1	1	0	0.0	0.0	1	0	0	0	0	0	0	0	0	0
Nov 24	Jax	W	PS																Nov 29	@ Ind	W	р	0	0	0	0.0	0.0	1	0	0	0	0	0	0	0	0	2
Dec 1	@ Ind	W	IA																Dec 6	Cle	L	p	1	1	0	0.0	0.0	0	0	0	0	0	0	0	0	0	0
Dec 8	@ Oak	W	IA																Dec 13	@ Jax	W	p	0	0	0	0.0	0.0	1	0	0	0	0	0	0	0	0	0
Dec 15	Hou	L	p	0	0	0	0.0	0.0	0	0	0	0	0	0	0	0	0	1	Dec 20	Det	W	р	1	0	1	0.0	0.0	0	0	0	0	0	0	1	0	0	0
Dec 22	NO	L	p	2	2	0	2.0	15.0	0	0	0	0	0	0	0	0	0	0	Dec 27	@ GB	L	IA															
Dec 29	@ Hou		р	2	2	0	1.0	8.0	0	0	0	0	0	0	0	0	0	0_	Jan 3	@ Hou	W	IA															
Totals		9-7	3/0	4	4	0	3.0	23.0	0	0	0	0	0	0	0	0	0	1	Totals		11-5	8/1	6	4	2	0.0	0.0	4	0	0	0	0	1	1	0	0	3
Playoffs																			Playoffs																		
Jan 4	@ NE	W	p	1	1	0	0.0	0.0	0	1	0	0	0	0	0	0	0	0	Jan 10	Bal	L	IA															
Jan 11	@ Bal	W	p	1	1	0	0.0	0.0	1	0	0	0	0	0	0	0	0	0	Totals		0-1	0/0	0	0	0	0.0	0.0	0	0	0	0	0	0	0	0	0	0
Jan 19	@ KC	L	р	0	0	0	0.0	0.0	2	0	0	0	0	0	0	0	0	2																			

				D	ERIC	KR	OBE	RSC	N'S	NFL	. ST	ATIS	TIC	5					
REGU	LAR SEASON			TAC	KLES						INT	ERCE	PTIOI	NS		FUN	IBLE:	S	
Year	Team	GP	GS	Tot	Solo	Asst	Sk	Yds	QBP	TFL	No	Yds	Lg	TD	PD	FF	FR	Yds	SpT
2019	Tennessee	3	0	4	4	0	3.0	23.0	0	0	0	0	Ō	0	0	0	0	0	1
2020	Tennessee	8	1	6	4	2	0.0	0.0	4	0	0	0	0	0	1	1	0	0	0
NFL T	otals	11	1	10	8	2	3.0	23.0	4	0	0	0	0	0	1	1	0	0	0
PLAY	OFFS			TAC	KLES						INT	ERCE	PTIOI	NS		FUN	IBLE:	S	
Year	Team	GP	GS	Tot	Solo	Asst	Sk	Vde	QBP	TFL	No	Yds	La	TD	PD	FF	FR	2hY	SpT
				101	0010	7331	<u> UK</u>	<u>ı uə</u>	QDI		INO	<u>ı uə</u>	<u> </u>				111	1 40	<u> </u>
2019	Tennessee	3	0	2	2	0	0.0	0.0	3	1	0	0	0	0	0	0	0	0	2
2019 2020	Tennessee Tennessee				2 0					1 0	0		0 0			0			_
	Tennessee	3	0	2	2	0	0.0	0.0	3	1	0 0 0	0	0	0	0	0 0 0	0	0	2

Single-Game Highs

Tackles - 2 (Twice, last at Houston 12/29/19)

Sacks - 2 vs. New Orleans (12/22/19)

Forced Fumble - 1 vs. Detroit (12/20/20)

Pass Defensed - 1 vs. Chicago (11/8/20)

Special Teams Tackles - 2 at Indianapolis (11/29/20)


Playoff Single-Game Highs

Tackles - 1 (Twice, last at Baltimore 1/11/20)

Tackles For Loss - 1 at New England (1/4/20)

Quarterback Pressures - 2 at Kansas City (1/19/20)

Special Teams Tackles - 2 at Kansas City (1/19/20)



BO CHESTER ROGERS

WIDE RECEIVER • 6'0" • 184 LBS • COLLEGE: GRAMBLING STATE ACQUIRED: FREE AGENT - 2020 • NFL EXPERIENCE (NFL/TITANS): 5/1

HOMETOWN: HUNTSVILLE, ALA.

GAMES PLAYED/GAMES STARTED: 53/22 (PLAYOFFS: 2/1)



PRO: Veteran Chester Rogers joined the Titans as a member of their practice squad in September 2020, adding depth and versatility the wide receiver corps and punt return game. He spent the remainder of the 2020 campaign on the practice squad. The Grambling State product entered the NFL as a rookie free agent with the Indianapolis Colts in 2016. In four seasons with the Colts, Rogers caught 111 passes for 1,221 yards and four touchdowns and returned 60 punt returns for a 9.2-yard average. Before joining the Titans, he had a stint with the Miami Dolphins.

CAREER HIGHLIGHTS:

- In 2019, he appeared in 12 games with six starts for the Colts and posted 16 receptions for 179 yards and two touchdowns.
- In 2018, Rogers appeared in all 16 games for the Colts and amassed career-highs with 53 receptions, 485 receiving yards and two touchdowns.

TITANS TIDRITS:

- Rogers started acting when he was 10 years old with the stage name of Tre Rogers. His first movie, Constellation, was filmed in his hometown of Huntsville, Ala., where he played a younger version of the character played by actor Billy Dee Williams. Afterwards, Chester and his mom decided to pursue acting, and move out to California for four years. During that time, he also was in Madea's Family Reunion, Re-Animated on Cartoon Network, and Dirty with Cuba Gooding Jr.
- During the 2020 offseason, Rogers gave out free meals for families and children in Huntsville, Ala. Rogers and his team of volunteers also brought meals to local first responders to say thank you for all of their hard work during the pandemic.

CAREER TRANSACTIONS:

- The Huntsville, Ala., native was originally signed by the Indianapolis Colts as an undrafted free agent on May 2, 2016.
- Signed by the Miami Dolphins as a free agent on Aug. 9, 2020.
- Released by the Dolphins on Sept. 2, 2020.
- Signed by the Titans to their practice squad on Sept. 21, 2020.
- Re-signed by the Titans on Jan. 11, 2021.

SEASON RECAPS:

2020 (0/0, 0/0 - Tennessee): Spent the final 14 games of the regular season and one postseason game on Tennessee's practice squad after spending portions of training camp and preseason with the Indianapolis Colts and Miami Dolphins.

2019 (12/6 - Indianapolis): Appeared in 12 games with six starts and had 16 receptions for 179 yards and two touchdowns. Also returned 14 punts for 137 yards. Was placed on injured reserve on Dec. 3, 2019 and missed the final four games of the regular season.

- Against Oakland (9/29), had three receptions for 48 yards and his first touchdown of the season. Hauled in a four-yard touchdown pass from Jacoby Brissett in the final stanza.
- At Pittsburgh (11/3), started at wide receiver and grabbed three passes for 22 yards with a score. Snared a four-yard touchdown toss from Brian Hoyer midway through the fourth quarter.

2018 (16/10, 2/1 - Indianapolis): Appeared in all 16 games with 10 starts and notched career-highs with 53 receptions, 485 receiving yards and two touchdowns as well as 23 punt returns for 215 yards. He also had one kickoff return for 10 yards. Appeared in two postseason games with one start and had nine receptions for 76 yards, as well as two punt returns for

20 yards.

- Against Houston (9/30), played as a reserve at wide receiver and caught eight passes for 85 yards.
- At New England (10/4), started at wide receiver and snagged eight passes for 66 yards.
- At N.Y. Jets (10/14), posted four receptions for 55 yards with a touchdown. Caught a 17-yard touchdown pass from Andrew Luck late in the fourth quarter.
- Against N.Y. Giants (12/23), notched seven catches for 54 yards with a score. Gave the Colts a 28-27 victory with a one-yard touchdown reception from Andrew Luck with 59 seconds remaining in the game.

2017 (11/4 - Indianapolis): Participated in 11 games with four starts and caught 23 passes for 284 yards and one touchdown while contributing three rushes for eight yards. Also totaled 10 punt returns for 80 yards and one kickoff return for five yards. Was inactive for the first five games of the season.

- Against Pittsburgh (11/12), snared six receptions for a career-best 104 yards with a touchdown. Hauled in his first career score, a 61-yard touchdown pass from Jacoby Brissett in the third quarter.
- At Jacksonville (12/3), posted four catches for 35 yards.

2016 (14/2 - Indianapolis): Saw action in 14 games with two starts during his rookie season and finished with 19 catches for 273 yards while adding 13 punt returns for 119 yards (9.2 avg.). Was inactive for two games.

- At Houston (10/16), made his first career NFL start and hauled in four receptions for 63 yards.
- Against Jacksonville (1/1), collected four catches for 72 yards.

COLLEGE:

- Played in 40 games at Grambling State and finished with 155 receptions for 2,257 yards and 17 touchdowns. Also had seven carries for 72 yards, two kickoff returns for 61 yards and eight punt returns for 70 yards and one touchdown
- As a senior (2015), saw action in 12 games and finished second on the team with 48 receptions for 732 yards and a single-season career-high eight touchdowns. Also registered four punt returns for 70 yards and one touchdown
- As a junior (2014), played in 12 games and led the team in receiving for the second consecutive season after catching a single-season career-high 53 passes for 712 yards and four touchdowns.
- As a sophomore (2013), appeared in 11 games and led the team in receiving after totaling 48 receptions for a single-season career-high 735 yards and five touchdowns.
- As a freshman (2012), saw action in five games and caught six passes for 78 yards.
- Graduated with a bachelor's degree in business management from Grambling State.

- Attended Lee (Huntsville, Ala.) High School.
- The son of Temeca and Chester Rogers Sr. and has one brother, Chase Robinson.
- Follow Rogers on Twitter at @ChesterRogers80.
- · Follow Rogers on Instagram at @trippp.
- Born Chester Rogers Jr. on Jan. 12, 1994 in Hunstville, Ala.

						CHE	STER	RO	GER	s' GA	ME	-BY	-GA	ME					
2016 Indi	anap	olis Colts	6		RE	CEIVING				2018 India	anapo	lis Colts	i		RE	CEIVING			
Date		Орр.	W/L	P/S	No	Yds	Avg	Lg	TD	Date		Орр.	W/L	P/S	No	Yds	Avg	Lg	TD
Sept 11		Det	L	IA	0	0	-	-	0	Sept 9		Cin	L	р	3	18	6.0	8	0
Sept 18	@	Den	L	р	0	0	-	-	0	Sept 16	@	Was	W	WR	3	17	5.7	6	0
Sept 25		SD	W	р	0	0	-	-	0	Sept 23	@	Phi	L	р	2	14	7.0	8	0
Oct 2	@	Jax	L	p	2	39	19.5	23	0	Sept 30		Hou	L	р	8	85	10.6	22	0
Oct 9		Chi	W	р	3	24	8	19	0	Oct 4	@	NE	L	WR	8	66	8.3	24	0
Oct 16	@	Hou	L	WR	4	63	15.8	36	0	Oct 14	@	NYJ	L	WR	4	55	13.8	21	1
Oct 23	@	Ten	W	WR	2	30	15	21	0	Oct 21		Buf	W	р	4	40	10.0	29	0
Oct 30		KC	L	IA	0	0	-	-	0	Oct 28	@	Oak	W	WR	0	0	-	-	0
Nov 6	@	GB	W	р	0	0	-	-	0	Nov 11		Jax	W	WR	0	0	-	-	0
Nov 20		Ten	W	р	0	0	-	-	0	Nov 18		Ten	W	WR	2	9	4.5	11	0
Nov 24		Pit	L	р	0	0	-	-	0	Nov 25		Mia	W	WR	3	49	16.3	34	0
Dec 5	@	NYJ	W	p	0	0	-	-	0	Dec 2	@	Jax	L	р	0	0	-	-	0
Dec 11		Hou	L	р	1	21	21	21	0	Dec 9	@	Hou	W	WR	5	36	7.2	11	0
Dec 18	@	Min	W	p	3	24	8	9	0	Dec 16		Dal	W	WR	1	10	10.0	10	0
Dec 24	@	Oak	L	р	0	0	-	-	0	Dec 23		NYG	W	р	7	54	7.7	15	1
Jan 1		Jax	W	р	4	72	18	21	0	Dec 30	@	Ten	W	WR	3	32	10.7	17	0
Totals			8-8	14/2	19	273	14.4	36	0	Totals			10-6	16/10	53	485	9.2	34	2
										Playoffs									
2017 Indi	anap	olis Colts	6		RE	CEIVING				Jan 5	@	Hou	W	р	4	46	11.5	16	0
Date		Opp.	W/L	P/S	No	Yds	Avg	Lg	TD	Jan 12	@	KC	L	р	5	30	6.0	12	0
Sept 10	@	LAR	L	IA	0	0		-	0	Totals			1-1	2/0	9	76	8.4	16	0
	•																•		
Sept 17	•	Ari	L	IA	0	0	-	-	0								• • • • • • • • • • • • • • • • • • • •		
Sept 17 Sept 24	•		L W	IA IA	0 0	0	-	-	0	2019 Indi	anapo	olis Colts	i		RE	CEIVING	•		
	@	Ari	L W L		•		-	-	•	2019 India	anapo	olis Colts Opp.	W/L	P/S	RE No	CEIVING Yds	Avg	Lg	TD
Sept 24		Ari Cle		IA	0	0	- - -		0		anapo @			P/S p					TD 0
Sept 24 Oct 1		Ari Cle Sea	L	IA IA	0	0	- - - -		0	Date Sept 8 Sept 15		Орр.	W/L		No	Yds	Avg	Lg	
Sept 24 Oct 1 Oct 8	@	Ari Cle Sea SF	L W	IA IA IA	0 0 0	0 0	- - - - 10.5	-	0 0 0	Date Sept 8	@	Opp. LAC	W/L L	р	No 0	Yds 0	Avg	Lg	0
Sept 24 Oct 1 Oct 8 Oct 16	@	Ari Cle Sea SF Ten	L W	IA IA IA	0 0 0 0	0 0 0 0		- - -	0 0 0 0	Date Sept 8 Sept 15	@	Opp. LAC Ten	W/L L W	p p	No 0 3	Yds 0 24	Avg	Lg	0
Sept 24 Oct 1 Oct 8 Oct 16 Oct 22	@	Ari Cle Sea SF Ten Jax	L W L L	IA IA IA p	0 0 0 0 0	0 0 0 0 21	10.5	- - - - 15	0 0 0 0	Date Sept 8 Sept 15 Sept 22	@	Opp. LAC Ten Atl	W/L L W W	p p WR	0 3 0	9 0 24 0	Avg - 8.0	Lg - 15	0 0 0
Sept 24 Oct 1 Oct 8 Oct 16 Oct 22 Oct 29	@ @ @	Ari Cle Sea SF Ten Jax Cin	W L L	IA IA IA p p	0 0 0 0 0 2 2	0 0 0 0 21 9	10.5 4.5	- - - 15 9	0 0 0 0 0	Date Sept 8 Sept 15 Sept 22 Sept 29	@	Opp. LAC Ten Atl Oak	W/L W W L	p p WR p	No 0 3 0 3	7ds 0 24 0 48	Avg - 8.0 - 16.0	Lg - 15 - 27	0 0 0 1
Sept 24 Oct 1 Oct 8 Oct 16 Oct 22 Oct 29 Nov 5	@ @ @	Ari Cle Sea SF Ten Jax Cin Hou	L W L L	IA IA IA P P P	0 0 0 0 2 2 1	0 0 0 0 21 9	10.5 4.5 17.0	- - - 15 9	0 0 0 0 0	Date Sept 8 Sept 15 Sept 22 Sept 29 Oct 6	@	Opp. LAC Ten Atl Oak KC	W/L W W L W	p p WR p WR	No 0 3 0 3 0	7ds 0 24 0 48 0	8.0 - 16.0	Lg - 15 - 27	0 0 0 1 0
Sept 24 Oct 1 Oct 8 Oct 16 Oct 22 Oct 29 Nov 5 Nov 12	@ @ @	Ari Cle Sea SF Ten Jax Cin Hou Pit	L W L L	IA IA P P P	0 0 0 0 0 2 2 2 1 6	0 0 0 0 21 9 17	10.5 4.5 17.0 17.3	- - - 15 9 17 61t	0 0 0 0 0 0	Date Sept 8 Sept 15 Sept 22 Sept 29 Oct 6 Oct 20	@	Opp. LAC Ten Atl Oak KC Hou	W/L W W L W W	p p WR p WR	No 0 3 0 3 0 2	Yds 0 24 0 48 0 24	8.0 - 16.0 -	Lg - 15 - 27 -	0 0 0 1 0
Sept 24 Oct 1 Oct 8 Oct 16 Oct 22 Oct 29 Nov 5 Nov 12 Nov 26	@ @ @	Ari Cle Sea SF Ten Jax Cin Hou Pit	L W L L	IA IA P P P P	0 0 0 0 0 2 2 2 1 6 3	0 0 0 0 21 9 17 104 34	10.5 4.5 17.0 17.3 11.3	- - - 15 9 17 61t 19	0 0 0 0 0 0 0	Date Sept 8 Sept 15 Sept 22 Sept 29 Oct 6 Oct 20 Oct 27	@ @	Opp. LAC Ten Atl Oak KC Hou Den	W/L W W L W W	p p WR p WR p WR	No 0 3 0 3 0 2 1	Yds 0 24 0 48 0 24 7	8.0 - 16.0 - 12.0 7.0	Lg - 15 - 27 - 19 7	0 0 0 1 0 0
Sept 24 Oct 1 Oct 8 Oct 16 Oct 22 Oct 29 Nov 5 Nov 12 Nov 26 Dec 3	0 0 0 0	Ari Cle Sea SF Ten Jax Cin Hou Pit Ten Jax	L W L L	IA IA P P P P P	0 0 0 0 0 2 2 2 1 6 3 4	0 0 0 0 21 9 17 104 34 35	10.5 4.5 17.0 17.3 11.3 8.8	15 9 17 61t 19	0 0 0 0 0 0 0 0	Date Sept 8 Sept 15 Sept 22 Sept 29 Oct 6 Oct 20 Oct 27 Nov 3	@ @	Opp. LAC Ten Atl Oak KC Hou Den Pit	W/L W W L W W W L	p p WR p WR p WR	No 0 3 0 3 0 2 1 3 3	Yds 0 24 0 48 0 24 7 22	Avg 8.0 - 16.0 - 12.0 7.0 7.3	Lg - 15 - 27 - 19 7 14	0 0 0 1 0 0 0
Sept 24 Oct 1 Oct 8 Oct 16 Oct 22 Oct 29 Nov 5 Nov 12 Nov 26 Dec 3 Dec 10	0 0 0 0	Ari Cle Sea SF Ten Jax Cin Hou Pit Ten Jax Buf	L W L L W L L	IA IA P P P P P WR	0 0 0 0 2 2 2 1 6 3 4 2	0 0 0 0 21 9 17 104 34 35 6	10.5 4.5 17.0 17.3 11.3 8.8 3.0	15 9 17 61t 19 15 6	0 0 0 0 0 0 0 0	Date Sept 8 Sept 15 Sept 22 Sept 29 Oct 6 Oct 20 Oct 27 Nov 3 Nov 10	@ @	Opp. LAC Ten Atl Oak KC Hou Den Pit Mia	W/L W W L W W L L L L	p p WR p WR p WR WR	No 0 3 0 3 0 2 1 3 2 2	Yds 0 24 0 48 0 24 7 22 31	8.0 - 16.0 - 12.0 7.0 7.3 15.5	Lg - 15 - 27 - 19 7 14 20	0 0 0 1 0 0 0 1
Sept 24 Oct 1 Oct 8 Oct 16 Oct 22 Oct 29 Nov 5 Nov 12 Nov 26 Dec 3 Dec 10 Dec 14		Ari Cle Sea SF Ten Jax Cin Hou Pit Ten Jax Buf Den	L W L L W L L	IA IA P P P P P WR WR	0 0 0 0 2 2 2 1 6 3 4 2	0 0 0 0 21 9 17 104 34 35 6	10.5 4.5 17.0 17.3 11.3 8.8 3.0	15 9 17 61t 19 15 6	0 0 0 0 0 0 0 0 0 1 0 0	Date Sept 8 Sept 15 Sept 22 Sept 29 Oct 6 Oct 20 Oct 27 Nov 3 Nov 10 Nov 17	@ @ @ @	Opp. LAC Ten Atl Oak KC Hou Den Pit Mia Jax	W/L W W L W W U W W W W U U	p p WR p WR p WR WR WR	No 0 3 0 3 0 2 1 3 2 2	Yds 0 24 0 48 0 24 7 22 31	8.0 - 16.0 - 12.0 7.0 7.3 15.5 11.0	Lg - 15 - 27 - 19 7 14 20 11	0 0 0 1 0 0 0 0
Sept 24 Oct 1 Oct 8 Oct 16 Oct 22 Oct 29 Nov 5 Nov 12 Nov 26 Dec 3 Dec 10 Dec 14 Dec 23		Ari Cle Sea SF Ten Jax Cin Hou Pit Ten Jax Buf Den Bal	W L L W L L L	IA IA P P P P P WR WR WR	0 0 0 0 2 2 2 1 6 3 4 2 0	0 0 0 0 21 9 17 104 34 35 6 0	10.5 4.5 17.0 17.3 11.3 8.8 3.0	15 9 17 61t 19 15 6	0 0 0 0 0 0 0 0 0 0 0 0	Date Sept 8 Sept 15 Sept 22 Sept 29 Oct 6 Oct 20 Oct 27 Nov 3 Nov 10 Nov 17 Nov 21	@ @ @ @	Opp. LAC Ten Atl Oak KC Hou Den Pit Mia Jax Hou	W/L W W W W W U L W W L L L	P P WR P WR WR WR WR	No 0 3 0 3 0 2 1 1 3 2 1 1 1	Yds 0 24 0 48 0 24 7 22 31 11 12 0	8.0 - 16.0 - 12.0 7.0 7.3 15.5 11.0 12.0	Lg - 15 - 27 - 19 7 14 20 11	0 0 0 1 0 0 0 1 0 0
Sept 24 Oct 1 Oct 8 Oct 16 Oct 22 Oct 29 Nov 5 Nov 12 Nov 26 Dec 3 Dec 10 Dec 14 Dec 23 Dec 31		Ari Cle Sea SF Ten Jax Cin Hou Pit Ten Jax Buf Den Bal	L W L U L L L	IA IA P P P P P WR WR WR	0 0 0 0 2 2 2 1 6 3 4 2 0	0 0 0 0 21 9 17 104 34 35 6 0 19	10.5 4.5 17.0 17.3 11.3 8.8 3.0	15 9 17 61t 19 15 6	0 0 0 0 0 0 0 0 0 0 0 0 0 0	Date Sept 8 Sept 15 Sept 22 Sept 29 Oct 6 Oct 20 Oct 27 Nov 3 Nov 10 Nov 17 Nov 21	@ @ @ @	Opp. LAC Ten Atl Oak KC Hou Den Pit Mia Jax Hou	W/L W W W W W U L W W L L L	P P WR P WR WR WR WR	No 0 3 0 3 0 2 1 1 3 2 1 1 0 0	Yds 0 24 0 48 0 24 7 22 31 11 12 0	8.0 - 16.0 - 12.0 7.0 7.3 15.5 11.0 12.0	Lg - 15 - 27 - 19 7 14 20 11	0 0 0 1 0 0 0 1 0 0

				CHE	STER F	ROGE	RS' NI	FL STA	TISTIC	S				
REGU	LAR SEASON					EIVING				RUSH	ING			
Year	Team	GP	GS	No	Yds	Avg	Lg	TD	Att	Yds	Avg	Lg	TD	
2016	Indianapolis	14	2	19	273	14.4	36	0	0	0	-	0	0	
2017	Indianapolis	11	4	23	284	12.3	61t	1	3	8	2.7	7	0	
2018	Indianapolis	16	10	53	485	9.2	34	2	1	-4	-4.0	-4	0	
2019	Indianapolis	12	6	16	179	11.2	27	2	1	18	18.0	18	0	
2020	Tennessee	0	0		Pı	actice So	quad							
NFL T	otals	53	22	111	1,221	11.0	61t	5	5	22	4.4	18	0	_
				•					•					
REGU	LAR SEASON		Pι	JNT RET	URNS			KIC	KOFF RE	TURNS				
Year	Team	No	FC	Yds	Avg	Lg	TD	No	Yds	Avg	Lg	TD		
2016	Indianapolis	13	12	119	9.2	30	0	0	0	-	0	0		
2017	Indianapolis	10	5	80	8.0	30	0	1	5	5.0	5	0		
2018	Indianapolis	23	28	215	9.3	51	0	1	10	10.0	10	0		
2019	Indianapolis	14	17	137	9.8	21	0	3	27	9.0	13	0		
2020	Tennessee			Pr	actice Sq	uad								
NFL T	otals	60	62	551	9.2	51	0	5	42	8.4	13	0		
PLAYO	OFFS				RECI	EIVING				RUSH	ING			
Year	Team	GP	GS	No	Yds	Avq	Lq	TD	Att	Yds	Avq	Lq	TD	
2018	Indianapolis	2	1	9	76	8.4	16	0	0	0	-	0	0	
NFL T		2	1	9	76	8.4	16	0	0	0	-	0	0	_
				•					•					
PLAY	OFFS		Pι	JNT RET	URNS			KIC	KOFF RE	TURNS				
Year	Team	No	FC	Yds	Avg	Lg	TD	No	Yds	Avg	Lg	TD		
2018	Indianapolis	2	4	20	10.0	14	0	0	0	-	0	0		
NFL T	otals	2	4	20	10.0	14	0	0	0	-	0	0		

Single-Game Highs

Receptions - 8 (Twice, last at New England 10/4/18)

Receiving Yards - 104 vs. Pittsburgh (11/12/17)

Long Reception - 61t vs. Pittsburgh (11/12/17)

Touchdowns - 1 (Five times, last at Pittsburgh 11/3/19)

Rushes - 1 (Five times, last vs. Jacksonville 11/17/19)

Rushing Yards - 18 vs. Jacksonville (11/17/19)

Long Rush - 18 vs. Jacksonville (11/17/19)

Kickoff Returns - 1 (Five times, last vs. Jacksonville 11/17/19)

Kickoff Return Yards - 13 vs. Houston (10/20/19)

Kickoff Return Long - 13 vs. Houston (10/20/19)

Punt Returns - 5 at Houston (12/9/18)

Punt Return Yards - 65 vs. Tennessee (11/18/18)

Punt Return Long - 51 vs. Tennessee (11/18/18)

Playoff Single-Game Highs

Receptions - 5 at Kansas City (1/12/19)

Receiving Yards - 46 at Houston (1/5/19)

Long Reception - 16 at Houston (1/5/19)


Punt Returns - 2 at Houston (1/5/19)

Punt Return Yards - 20 at Houston (1/5/19)

Punt Return Long - 14 at Houston (1/5/19)

Additional Career Statistics

Misc. Tackles - 1 (2016)



76 RODGER SAFFOLD III

GUARD • 6'5" • 325 LBS • COLLEGE: INDIANA ACQUIRED: UNRESTRICTED FREE AGENT (LOS ANGELES RAMS) - 2019 NFL EXPERIENCE (NFL/TITANS): 12/3 • HOMETOWN: BEDFORD, OHIO GAMES PLAYED/GAMES STARTED: 145/142 (PLAYOFFS: 8/8)



PRO: The Titans signed Rodger Saffold III early in the 2019 free agency period to bring veteran leadership and experience to the interior of the offensive front. In his first two seasons with the Titans, he started all but one game at left guard. The 6-foot-5-inch, 325-pounder was originally selected by the St. Louis Rams in the second round (33rd overall) of the 2010 NFL Draft. The Indiana University product is a versatile player, having started contests at both guard and both tackle spots in his NFL career. Entering 2021, Saffold's 142 career starts rank seventh among all active NFL offensive linemen.

CAREER HIGHLIGHTS:

- In 2020, Saffold started 15 games in the regular season and one game in the postseason at left guard for the NFL's second-ranked offense (396.4 yards per game). He helped pave the way for Derrick Henry to produce the NFL's eighth all-time 2,000-yard rushing season (2,027).
- In 2019, Saffold started all 16 games and all three postseason contests at left guard for the second consecutive season and in his first season with the Titans. Helped open holes for Derrick Henry to lead the NFL with 1,540 rushing yards in 2019.
- In 2018, Saffold started all 16 games for the Rams and all three postseason contests on L.A.'s march to Super Bowl LIII. He helped open holes for Todd Gurley II to gain 1,251 rushing yards and 17 touchdowns on the ground.
- In 2017, Saffold started 15 games at left guard and blocked for Todd Gurley's 1,305-yard rushing campaign that included 13 rushing scores.
- In 2010, Saffold was named All-Rookie by Pro Football Weekly and the Pro Football Writers of America after finishing the season as the only NFL rookie to start all of his team's games at left tackle.

TITANS TIDBITS:

- Saffold is the co-owner and CEO of Rise Nation, a professional esports organization that competes in VALORANT, Gears of War and FIFA. He has been invested in the esports industry since April 2014.
- Saffold's expertise in football, esports and fashion has led him to being featured in non-sports publications such as Forbes, Black Enterprise and Delux.
- His late father, Rodger II, played football at the University of Iowa in the mid-1970s.

CAREER TRANSACTIONS:

- A native of Bedford, Ohio, Saffold was selected by the St. Louis Rams in the second round (33rd overall) of the 2010 NFL Draft.
- Signed by the Titans as an unrestricted free agent on March 15, 2019.

SEASON RECAPS:

2020 (15/15, 1/1 - Tennessee): Started 15 games at left guard and helped Derrick Henry become the eighth player in NFL history to eclipse 2,000 rushing yards in a season. Was inactive for one contest. Started the postseason contest at left guard.

- At Denver (9/14), started at left guard and was a part of an offensive front that allowed the Titans to amass 377 total yards. Member of a line that allowed just one sack on 43 pass attempts.
- Against Jacksonville (9/20), started at left guard and helped the offense post 354 total yards.
- Against Buffalo (10/13), started at left guard and was a part of an offensive line that blocked for Titans' rushers to gain 139 yards on the ground while not allowing a sack on 28 pass attempts.
- Against Houston (10/18), started at left guard and helped the offense

become the first unit in NFL history to have a passer reach 350 yards (364 by Ryan Tannehill) and a rusher reach 200 yards (212 by Derrick Henry) in a game.

- At Baltimore (11/22), was inactive for the first time since joining the Titans due to injury.
- At Indianapolis (11/29), started at left guard and blocked for Titans' rushers to gain 229 yards on 45 carries. Member of an offensive front that allowed just one sack on 22 pass attempts.
- At Jacksonville (12/13), started at left guard and helped open holes for Titans' rushers to gain 249 yards on the ground, including a 215-yard performance by Derrick Henry.
- At Houston (1/3), started at left guard and blocked for Derrick Henry to gain a franchise-record 250 rushing yards in the Titans' division-clinching victory and in the process become the eighth player in NFL history to eclipse 2,000 rushing yards in a season. Left the game in the third quarter with an injury.

2019 (16/16, 3/3 - Tennessee): Started all 16 games at left guard in his first season with the Titans and helped Derrick Henry lead the NFL with 1,540 rushing yards. Started all three postseason contests at left guard.

- At Cleveland (9/8), started at left guard in his Titans debut and opened holes for Titans' ball carriers to gain 123 yards on the ground.
- At Atlanta (9/29), started at left guard and was a part of an offensive front that did not allow a sack on 27 pass attempts, while opening holes for Titans' ball carriers to gain 138 yards on the ground.
- Against L.A. Chargers (10/20), started at left guard and helped the offense amass 403 total yards.
- Against Kansas City (11/10), started at left guard and helped open holes for Titans' rushers to gain 225 yards on the ground.
- Against Jacksonville (11/24), started at left guard and blocked for Titans' ball carriers to gain 219 rushing yards.
- At Indianapolis (12/1), started at left guard and helped open holes for Derrick Henry to collect 149 rushing yards on 26 carries.
- At Oakland (12/8), started at left guard and was a part of an offensive front that blocked for Titans' ball carriers to gain 161 yards on the ground, while also not allowing a sack on 27 pass attempts.
- Against Houston (12/15), started at left guard and was a member of an offensive line that opened holes for Titans' rushers to gain 163 yards on the ground.
- Against New Orleans (12/22), started at left guard and helped the Titans amass 149 rushing yards on 26 carries.
- At Houston (12/29), started at left guard and was a part of an offensive front that blocked for Derrick Henry to amass 211 yards on the ground and become the NFL's leading rusher in 2019.
- At New England (1/4), started at left guard and was a member of an offensive front that opened holes for Derrick Henry to collect 182 yards on the ground.
- At Baltimore (1/11), started at left guard and was a part of an offensive line that blocked for Derrick Henry to collect a franchise postseason record 195 rushing yards.

2018 (16/16, 3/3 - Los Angeles Rams): Started all 16 regular season games and all three postseason contests at left guard. Was a member of an offensive front that blocked for the NFL's second ranked offense, including the third ranked ground game and fifth ranked passing attack.

- Against Arizona (9/16), started at left guard in his 100th career game and helped open holes for Todd Gurley II's three rushing touchdowns.
- Against Minnesota (9/27), played in all 55 offensive plays at left guard and helped the offense total 556 yards.

• At Denver (10/14), started at left guard and helped paved the way for Todd Gurley II to set a new career-high in rushing yards with 208 yards.

- Against Green Bay (10/28), appeared in all 78 offensive plays and blocked for Todd Gurley II to gain 195 yards from scrimmage.
- At New Orleans (11/4), started at left guard and played all 60 offensive plays and helped give Jared Goff time to throw for 391 yards and three touchdowns
- Against Dallas (1/12), appeared in all 79 offensive plays and paved the way for Todd Gurley II to rush for 115 yards and one touchdown in the Divisional Round.
- At New Orleans (1/20), started at left guard and played all 69 offensive plays and protected Jared Goff to throw for 297 yards.
- Against New England in Super Bowl LIII (2/3), started at left guard and played all 65 offensive snaps.

2017 (15/15, 1/1 - Los Angeles Rams): Started 15 games at left guard plus one playoff start. Played a key role on the top-ranked scoring team in the league. Did not play in the regular season finale.

- At Dallas (10/1), played all 69 offensive snaps and paved the way for 168 total rushing yards.
- Against Arizona (10/22), played all 80 offensive snaps and opened running lanes for Todd Gurley II who notched his fourth 100-plus yard rushing game of the season.
- Against Houston (11/12), allowed Jared Goff to have time in the pocket to throw for a career-high 355 yards.
- At Tennessee (12/24), helped protect Jared Goff who recorded 301 passing yards and four touchdowns.
- Against Atlanta (1/6), made first-career postseason start at left guard in the Wild Card matchup. Helped give Jared Goff time to throw for 259 yards and one touchdown.

2016 (15/15 - Los Angeles Rams): Started 15 games at various positions along the line including left guard, left tackle, and right tackle. Started 12 games at left guard, two games at left tackle and the regular season finale at right tackle. Was inactive for one contest.

- At Tampa Bay (9/25), started at left guard and opened up running lanes for Todd Gurley to rush for two touchdowns.
- At New Orleans (11/27), started at left tackle for the first time since late in the 2012 campaign. Left the game in the second quarter and did not return.

2015 (5/5 - St. Louis): Started the first five games of the season at right guard before being placed on injured reserve on Oct. 15.

 At Arizona (10/4), part of an offensive line that helped produce 164 rushing yards.

2014 (16/16 - St. Louis): Started 16 games. Started 13 games at left guard and three contests at right guard. Saw action at both tackle positions.
Against Dallas (9/21), started at left guard and helped block for an offense that produced 448 total yards.

- Against Denver (11/16), started at left guard and helped block for the offense to register a 100-yard rusher and 100-yard receiver.
- Against Oakland (11/30), started at left guard and was a member of an offensive front that helped the offense score 38 points in the first half, which is tied for second-most in franchise history.

2013 (12/9 - St. Louis): Played in 12 games with nine starts. Started three games at right tackle, five at right guard and one at left tackle. Was inactive for four games.

- Against Arizona (9/8), started at right tackle and was a part of an offensive line that helped block for Sam Bradford allowing him to throw for 299 yards and two touchdowns.
- At Indianapolis (11/10), marked his first career start at right guard. Helped block for the Rams' backs to run for 140 yards, the team's third straight 100 yard rushing game.
- Against Chicago (11/24), started at right guard and was a part of an offensive line that helped block for the Rams rushing corps to run for 258 yards, the team's highest single game total of the season.
- Against Tampa Bay (12/22), started at right guard and moved to left tackle for Jake Long who left in the first quarter with an injury. Helped block for two rushing touchdowns.

2012 (10/10 - St. Louis): Started 10 games at left tackle, including the final eight contests of the season. Helped Steven Jackson reach 1,000 yards for the eighth-straight season. Was inactive for six games.

- At San Francisco (11/11), started at left tackle and helped the Rams put up 458 total yards on offense.
- At Arizona (11/25), started at left tackle and helped Steven Jackson notch 139 yards on the ground.
- At Seattle (12/30), started at left tackle and was a part of an offensive line that allowed zero sacks.

2011 (9/9 - St. Louis): Started all nine games he played at left tackle from Weeks 1-10. Placed on injured reserve on Nov. 19 missing the final seven games of the campaign.

2010 (16/16 - St. Louis): Named All-Rookie by Pro Football Weekly and the Pro Football Writers of America. Finished the season as the only NFL rookie to start all of his team's games at left tackle. Allowed only three sacks in 590 pass attempts and was a part of an offensive line that helped Steven Jackson surpass the 1,000-yard mark for a sixth consecutive year.

COLLEGE:

- Started 41 of 42 games at Indiana. Never left the starting lineup after sliding in at left tackle midway through his true freshman campaign. While in the starting lineup the Hoosiers rushed over 100 yards in 29 games. In his last two seasons, registered 171 knockdowns and 20 touchdownresulting blocks.
- As a senior (2009), named a team captain and started all 12 games at left tackle. Selected second team All-Big Ten by the conference coaches and named honorable mention by the league's media. Anchored an offensive line that allowed just 16 sacks on the season, a total that ranked second in the Big Ten and shared 28th nationally. The front five surrendered one sack per 27.5 pass attempts, which ranked second in the Big Ten. Saffold allowed just one sack on the year. Hoosiers rushed for over 180 yards on four occasions, including 197 yards at No. 23 Michigan and 196 yards against Purdue.
- As a junior (2008), started 10 games at left tackle. Battled a back injury the entire season and missed two games with a knee injury. The Hoosiers broke the 2,000-yard rushing mark (2,003) for the second straight year, the first time since 2000 and 2001 an Indiana team produced back-to-back 2,000-yard rushing seasons. Indiana averaged 4.5 yards per carry and posted 19 rushing scores, its best numbers since 2001. The team rushed for over 250 yards four times with a season-best 297 yards in the season-opening win over Western Kentucky.
- As a sophomore (2007), started all 13 games at left tackle. Helped the Hoosiers average 157.4 yards per game on the ground and 393.8 yards of total offense, the highest averages in each category since 2001. The Hoosiers also set a new school record with 412 points and finished second in school history averaging 31.7 points per game. A key component of an Indiana rushing attack that went over 100 yards nine times and over 200 yards five times.
- As a freshman (2006), played in seven games starting six times. Started at left tackle for six straight contests, beginning with the Hoosiers' game against Wisconsin. In those six starts, the Hoosier running game topped 100 yards five times and averaged 138.5 per contest.
- Graduated in May 2010 with a public affairs management degree from Indiana.

- Was a two-way lineman at Bedford (Ohio) High School and was rated a two-star prospect by Rivals.com.
- As a senior, earned first team All-Lake Erie League, All-District and honorable mention All-State honors after recording 18 tackles as a defensive end and notching a 94-percent blocking efficiency on the offensive front. Also played in 2006 Ohio North-South All-Star game.
- · Follow Saffold on Twitter at @Rodger_Saffold.
- Follow Saffold on Instagram at @rsaff76.
- Born Rodger P. Saffold III on June 6, 1988 in Bedford, Ohio.

RODGER SAFFOLD'S NFL STATISTICS

REGUI	LAR SEASON			
Year	Team	GP	GS	
2010	St. Louis Rams	16	16	
2011	St. Louis Rams	9	9	
2012	St. Louis Rams	10	10	
2013	St. Louis Rams	12	9	
2014	St. Louis Rams	16	16	
2015	St. Louis Rams	5	5	
2016	L.A. Rams	15	15	
2017	L.A. Rams	15	15	
2018	L.A. Rams	16	16	
2019	Tennessee	16	16	
2020	Tennessee	15	15	
NFL To	otals	145	142	

PLAYOFFS

Year	Team	GP	GS	
2017	L.A. Rams	1	1	
2018	L.A. Rams	3	3	
2019	Tennessee	3	3	
2020	Tennessee	1	1	
NEL T	otals	8	8	

Starts Breakdown:

2010 - LT 16; 2011 - LT 9; 2012 - LT 10; 2013 - RT 3, RG 5, LT 1; 2014 - LG 13, RG 3; 2015 - RG 5; 2016 - LG 12, LT 2, RT 1; 2017 - LG 15 (Playoffs - LG 1); 2018 - LG 16 (Playoffs - LG 3); 2019 - LG 16 (Playoffs - LG 3); 2020 - LG 15 (Playoffs - LG 1)

Additional Career Statistics

Misc. Tackles - 1 (2011), 1 (2013), 2 (2014), 1 (2015), 1 (2016)

Fumble Recoveries - 1 (2012), 1 (2019)



70 SAMBRAILO

TACKLE • 6'5" • 311 LBS • COLLEGE: COLORADO STATE

ACQUIRED: FREE AGENT - 2020 • NFL EXPERIENCE (NFL/TITANS): 7/2

HOMETOWN: WATSONVILLE, CALIF.

GAMES PLAYED/GAMES STARTED: 67/18 (PLAYOFFS: 2/0)



PRO: The Titans signed offensive lineman Ty Sambrailo during the 2020 offseason to add depth and experience to the offensive front. The 6-foot-5-inch, 311-pounder was originally drafted by the Denver Broncos in the second round (59th overall) of the 2015 NFL Draft. He appeared in 57 games with 13 starts during his first five NFL seasons with the Broncos (2015-16) and the Atlanta Falcons (2017-19). He has primarily lined up at tackle during his NFL career, but does have some experience inside at guard.

CAREER HIGHLIGHTS:

• In 2020, Sambrailo started a career-high five games and helped open holes for Derrick Henry to become the eighth player in NFL history to notch 2,000 rushing yards in a season.

TITANS TIDBITS:

 Sambrailo is an avid skier who as a youth earned USSA titles in the slalom, giant slalom and super-G events for his age group.

CAREER TRANSACTIONS:

- The Watsonville, Calif., native was selected by the Denver Broncos in the second round (59th overall) of the 2015 NFL Draft.
- Traded by the Broncos to the Atlanta Falcons in exchange for a 2018 fifth-round draft pick on Sept. 1, 2017.
- Released by the Falcons on March 16, 2020.
- Signed by the Titans as a free agent on March 25, 2020.

SEASON RECAPS:

2020 (10/5 - Tennessee): Played in 10 games with five starts at left tackle and helped Derrick Henry become the eighth player in NFL history to eclipse 2,000 rushing yards in a season. Placed on injured reserve on Nov. 24 and missed the final six regular season games and the postseason contest.

- At Denver (9/14), saw action as a reserve at left tackle after Taylor Lewan left the game briefly late in the third quarter.
- At Minnesota (9/27), saw significant action as a reserve at left tackle after Taylor Lewan left the game in the first quarter with an injury. Was a member of an offensive front that allowed the Titans to collect 134 yards on the ground. Pounced on a Ryan Tannehill fumble in the third quarter.
- Against Houston (10/18), entered the game at left tackle midway through the third quarter after Taylor Lewan left the contest with an injury. Helped the offense become the first unit in NFL history to have a passer reach 350 yards (364 by Ryan Tannehill) and a rusher reach 200 yards (212 by Derrick Henry) in a game.
- Against Pittsburgh (10/25), recorded his first start in a Titans uniform at left tackle.
- At Cincinnati (11/1), started at left tackle and blocked for Titans' rushers to gain 218 yards on 29 carries.
- Against Indianapolis (11/12), started at left tackle and helped open holes for Titans' ball carriers to gain 157 rushing yards on 32 carries (4.9 avg.).
- At Baltimore (11/22), started at left tackle and helped open holes for Titans' ball carriers to gain 173 yards on the ground. Left the game in the fourth quarter with an injury.

2019 (13/0 - Atlanta): Played as a reserve in 13 games. Hauled in a 35-yard touchdown catch, the longest touchdown reception by an offensive lineman since 1970. Was inactive for two contests and did not play in another game.

• At Tampa Bay (12/29), sprinted down the seam and snared a 35-yard

touchdown pass from Matt Ryan in the opening quarter. His 35-yard score is the longest touchdown reception by an offensive lineman since 1970.

2018 (16/4 - Atlanta): Saw action in all 16 games for the first time in his career with four starts. Started three games at right tackle and one contest at left guard.

• At Tampa Bay (12/30), made his first career start at left guard in the regular season finale.

2017 (15/2, 2/0 - Atlanta): Played in 15 games with two starts at right tackle in his first season with the Falcons. Was inactive for one contest. Saw action as a reserve in his first two career postseason games.

- Against Green Bay (9/17), saw action in relief of injured right tackle Ryan Schraeder.
- At Detroit (9/24), made his first start for the Falcons at right tackle.

2016 (10/4 - Denver): Saw action in 10 games with four starts at right tackle in his second season with the Broncos. Was inactive for five contests and did not play in another game.

2015 (3/3 - Denver): As a rookie started the first three games of the season at left tackle. Was inactive for four games before being placed on injured reserve on Nov. 3, 2015.

- Against Baltimore (9/13), made his NFL debut as a starter at left tackle.
- At Detroit (9/27), started at left tackle but left the game with an injury.

COLLEGE:

- Started 42 of 48 games during his career at Colorado State, seeing time at all five positions along the offensive line in four seasons with the Rams.
- As a senior (2014), voted first team All-Mountain West Conference after starting all 11 games played at left tackle. Graded out to 90 percent or above in every game while adding more than 60 knockdown blocks.
- As a junior (2013), started all 14 games at left tackle en route to earning second-team All-Mountain West honors. Helped block for Kapri Bibbs' school- and conference-record 31 rushing touchdowns.
- As a sophomore (2012), played 12 games with 10 starts, including at left tackle, left guard, right tackle and right guard. Played all five positions over the course of the season.
- As a redshirt freshman (2011), appeared in 11 games with seven starts at tackle and as an extra tight end.
- As a freshman (2010), redshirted.
- Majored in business administration at Colorado State.

- Attended St. Francis Catholic (Watsonville, Calif.) High School.
- Named the Santa Cruz Coast Athletic League Offensive and Defensive Lineman of the Year following his senior campaign.
- Played offensive tackle, defensive line, tight end and kicker for his high school team.
- Lettered in soccer, basketball and baseball in addition to handling kicking duties for the football team his junior season.
- His grandfather, Bill Sambrailo, played football at Santa Clara.
- His last name is pronounced sam-BRI-low.
- Follow Sambrailo on Instagram at @tysambo.
- Born Tyler Williams Sambrailo on March 10, 1992, in Watsonville, Calif.

TY SAMBRAILO'S NFL STATISTICS

REGU	LAR SEASON		
Year	Team	GP	GS
2015	Denver	3	3
2016	Denver	10	4
2017	Atlanta	15	2
2018	Atlanta	16	4
2019	Atlanta	13	0
2020	Tennessee	10	5
NFL T	otals	67	18

PLAYOFFS

Year	Team	GP	GS	
2017	Atlanta	2	0	
NFL Totals		2	0	

Starts Breakdown:


2015 - LT 3; 2016 - RT 4; 2017 - RT 2; 2018 - RT 3, LG 1; 2020 - LT 5

Additional Career Statistics

Receptions - 35-yard touchdown at Tampa Bay (12/29/19)

Fumble Recovery - 1 at Minnesota (9/27/20)

Misc. Tackles - 1 (2020)



98 SIMMONS

DEFENSIVE TACKLE • 6'4" • 305 LBS • COLLEGE: MISSISSIPPI STATE ACQUIRED: 1ST ROUND - 2019 • NFL EXPERIENCE (NFL/TITANS): 3/3

HOMETOWN: MACON, MISS.

GAMES PLAYED/GAMES STARTED: 24/22 (PLAYOFFS: 4/1)



PRO: The Titans selected Jeffery Simmons with the 19th overall pick in the 2019 NFL Draft. Simmons began his rookie season on the non-football injury list due to a serious knee injury he suffered during training in February 2019. He missed the first six games of the season but was added to the 53-man roster in Week 7. He played a total of nine games (three starts) during the regular season and all three games in the playoffs. The Mississippi State product enjoyed a strong second campaign for the Titans in 2020 when he finished second on the club with three sacks and 20 quarterback pressures and tied for the NFL lead with three defensive fumble recoveries. The 6-foot-4, 305-pound defensive lineman provides a rare blend of size, power and quickness. He was a first-team All-SEC selection as a sophomore and junior, adding second-team All-American honors as a junior. Following his junior season, he declared for the NFL Draft.

CAREER HIGHLIGHTS:

- In 2020, Simmons started 15 games at defensive tackle for the Titans and tied for the NFL lead with three defensive fumble recoveries. He also ranked second on the team with three sacks and 20 quarterback pressures.
- As a rookie in 2019, Simmons totaled 40 tackles, two sacks, two tackles for loss, 14 quarterback pressures and one pass defensed in nine games (seven starts). He added four tackles, three quarterback pressures and a fumble recovery in three playoff contests.
- As a junior in 2018, Simmons was named first team All-SEC and second team All-American after totaling 63 tackles, 17 tackles for loss and two sacks. His 17 tackles for loss led the team, ranked fourth in the SEC and were the third-most in single-season school history.

TITANS TIDBITS:

- During college Simmons was a two-time member of the SEC Academic Honor Roll.
- Simmons' brother, Dylan Bradley, played football at Southern Miss and then spent time with the Minnesota Vikings. His uncle, Jason Hatcher, played 10 total seasons with the Dallas Cowboys and Washington
- Away from football, Simmons enjoys fishing and spending time outdoors.

CAREER TRANSACTIONS:

 The Macon, Miss., native was selected by the Titans in the first round (19th overall) of the 2019 NFL Draft.

SEASON RECAPS:

2020 (15/15, 1/1): Started 15 games at defensive tackle and finished second on the club with three sacks and 20 quarterback pressures. Tied for the NFL lead with three defensive fumble recoveries in 2020. Registered 49 tackles, including three stops for loss, five passes defensed and a forced fumble. Missed one game on the reserve/COVID-19 list. Started the postseason contest at defensive tackle and collected three tackles, including a stop for loss. Led or tied for the team lead in sacks three times in 2020 (at MIN, vs. HOU, at IND). Led or tied for the team lead in quarterback pressures eight times in 2020 (at MIN, vs. HOU, vs. PIT, at CIN, at BAL, at IND, vs. CLE, at GB). Tied for the team lead in passes defensed once in 2020 (vs. IND).

 At Denver (9/14), started at defensive tackle and collected four tackles and a fumble recovery. Gave the Titans offense great field position by recovering a Melvin Gordon III fumble that was forced by Kevin Byard at the Broncos' 23-yard line early in the second quarter. Finished off the Titans' goal-line stand in the second quarter by stuffing Jake Butt for no gain on a

short pass on fourth down.

- Against Jacksonville (9/20), started at defensive tackle and posted three tackles and a pass defensed. Sealed the victory by deflecting a Gardner Minshew II pass that was intercepted by Harold Landry III with 47 seconds remaining in the game.
- At Minnesota (9/27), started at defensive tackle and registered five tackles, including a sack and a team-best five quarterback pressures. Ended a Vikings' drive by dropping Kirk Cousins for a six-yard sack on third-and-eight in the first quarter.
- Against Houston (10/18), started at defensive tackle and produced six tackles, including a sack and two quarterback pressures. Teamed with DaQuan Jones to stuff David Johnson for a one-yard loss on a rush off left tackle in the first quarter. Combined with Rashaan Evans to stuff David Johnson for no gain on a goalline rush in the second quarter. Halted a Texans' drive by dropping Deshaun Watson for a 12-yard sack on third-and-eight in the fourth quarter. Made a critical play by batting down a two-point conversion attempt intended to Randall Cobb that would have made it a two-score game late in the fourth quarter.
- Against Pittsburgh (10/25), started at defensive tackle and registered three tackles, a team-high two quarterback pressures and a pass defensed. Pounced on James Conner for a 10-yard loss after Ben Roethlisberger pitched him the ball in the first quarter. Stuffed Conner for no gain on a rush up the middle in the third stanza. Batted a Roethlisberger pass that was then intercepted by Jayon Brown late in the third quarter.
- Against Chicago (11/8), named AFC Defensive Player of the Week after starting at defensive tackle and tallying three tackles, a forced fumble, a fumble recovery and a pass defensed. Forced a David Montgomery fumble that was scooped up by Desmond King II and returned 63 yards for a touchdown in the third quarter. Deflected a pass intended for Anthony Miller in the final stanza. Recovered a Miller fumble that was forced by Jayon Brown in the fourth quarter.
- At Indianapolis (11/29), started at defensive tackle and recorded four tackles, a sack, two quarterback pressures and a pass defensed. Halted a Colts' drive by dropping Philip Rivers for a six-yard sack on third-and-six in the third quarter. Batted down a pass intended for T.Y. Hilton late in the third stanza. Stuffed Nyheim Hines for no gain on a rush up the middle late in the fourth quarter.
- Against Cleveland (12/6), started at defensive tackle and tallied a careerhigh seven tackles with a quarterback pressure. Combined with David Long Jr. to stuff Nick Chubb for no gain on a rush off left guard in the first quarter. Teamed with Rashaan Evans to stonewall Kareem Hunt for a oneyard loss on a rush up the middle in the opening stanza. Stopped Hunt for no gain on a rush off right tackle in the second quarter.
- Against Detroit (12/20), started at defensive tackle and produced two tackles, two quarterback pressures and a fumble recovery. Recovered a T.J. Hockenson fumble that was forced by Derick Roberson in the third quarter.
- Against Baltimore (1/10), started at defensive tackle and posted three tackles and a quarterback pressure. Stuffed Lamar Jackson for a one-yard loss on a rush up the middle in the third quarter.

2019 (9/7, 3/0): Played in nine games with seven starts during his rookie campaign and collected 40 tackles, two sacks, 14 quarterback pressures, two tackles for loss and a pass defensed. Spent the first six weeks of the season on the non-football injury list. Saw action in all three postseason contests and notched four tackles, three quarterback pressures and a fumble recovery. Led or tied for the team lead in sacks twice (vs. LAC, at OAK). Tied for the team lead in quarterback pressures once (at HOU). Saw action in his first career game and registered his first career sack against

the L.A. Chargers (10/20/19). Made his first career start against Tampa Bay (10/27/19).

- Against L.A. Chargers (10/20), made his NFL debut as a reserve at defensive end and posted six tackles, including a sack, a stop for loss and two quarterback pressures. Teamed with Harold Landry to stonewall Melvin Gordon for a one-yard loss on a rush off right tackle in the opening quarter. Collected his first career sack by dropping Philip Rivers for a three-yard loss in the third quarter. Combined with Rashaan Evans to stop Gordon for no gain on first-and-goal during the final goal-line stand.
- Against Tampa Bay (10/27), notched his first career NFL start at defensive end and tallied four tackles and two quarterback pressures. Stonewalled Peyton Barber for no gain on a first-and-goal rush off right guard in the first quarter.
- At Indianapolis (12/1), started at defensive end and posted five tackles and three quarterback pressures. Teamed with Kamalei Correa to stuff Jonathan Williams for a two-yard loss on a rush off left end in the opening quarter.
- At Oakland (12/8), started at defensive end and amassed five tackles, including a sack and a stop for loss. Stuffed DeAndré Washington for a two-yard loss on a rush off left end late in the first quarter. Halted a Raiders' drive by sacking Derek Carr for a four-yard loss on third-and-two in the third quarter.
- Against Houston (12/15), started at defensive end and totaled four tackles, two quarterback pressures and a pass defensed. Halted a potential Texans' scoring drive by deflecting a Deshaun Watson pass at the line of scrimmage that was then intercepted by Jayon Brown in the end zone.
- At Houston (12/29), played as a reserve on the defensive front and recorded three tackles and three quarterback pressures.
- At New England (1/4), saw action as a reserve on the defensive front in his first career postseason contest and posted two tackles and a quarterback pressure.
- At Baltimore (1/11), played as a reserve at defensive end and recorded two tackles, a fumble recovery and two quarterback pressures. Set up the Titans' final touchdown by recovering a Lamar Jackson fumble after a Jurrell Casey strip-sack midway through the third quarter.

COLLEGE:

- During a three-year career as a defensive tackle at Mississippi State, Simmons appeared in 38 contests with 28 starts. He finished his career ranked sixth in school history with 32.5 in tackles for loss. He also tied for sixth in MSU annals with five forced fumbles and tied for fourth with three blocked kicks. His totals also included 163 tackles, seven sacks, seven passes defensed and two defensive touchdowns. He was one of two players in the nation to be named a Bednarik Award Semifinalist in both 2017 and 2018.
- As a junior (2018), appeared in 13 games with 12 starts. Led the team and ranked fourth in the SEC with 17 tackles for loss, which made up the third-highest total in school history. Tied for second in the SEC among defensive linemen with 63 total tackles and added a pair of sacks, one forced a fumble and four passes defensed. Collected two or more tackles for loss in six different games and had at least one in nine contests. Named a Bednarik Award Semifinalist and won the 2018 Conerly Trophy by the Mississippi Sports Hall of Fame and Museum as the top player in Mississippi. Also named second team All-American (AP, The Athletic) and first team All-SEC (AP, Coaches).
- As a sophomore (2017), started all 13 games and tallied 60 tackles, five sacks, 12 tackles for loss, 41 quarterback pressures, two forced fumbles,

two fumble recoveries and one pass defensed. With three total blocked kicks and punts, became the first SEC player since 2004 to lead the nation in the category. Named first team All-SEC (AP, Coaches, PFF) and was a Bednarik Award Semifinalist. Added 2017 SEC Academic Honor Roll recognition.

- As a freshman (2016), played in 12 games with three starts at defensive tackle and finished with 40 tackles, 3.5 tackles for loss and four quarterback hurries. Led all SEC freshman and tied for the team lead with two forced fumbles. Became the first MSU defensive lineman to earn Freshman All-SEC honors since Chris Jones in 2013. Named to the SEC First-Year Academic Honor Roll.
- Majored in human development at Mississippi State.

- · Has a son, Jeffery Jr.
- Attended Noxubee County (Macon, Miss.) High School, where he was named the nation's No. 10 overall player and the No. 2 defensive end by Scout.com. Named a five-star prospect by Rivals.com and Scout.com and a four-star prospect by 247Sports.com and ESPN.com. Named the toprated player in Mississippi by Rivals.com and 247Sports.com.
- As a high school senior in 2015, helped Noxubee County win its second straight MHSAA Class 4A State Championship with a 12-4 overall record. Finished second on the team with 105 tackles. Led the Tigers with 20.5 tackles for loss, 18.5 sacks, 21 quarterback hurries, three blocked field goals and two blocked punts. Also forced two fumbles, recovered two fumbles, broke up five passes and recorded an interception.
- His mother is Brenda Bradley. He has one brother, Dylan, and two sisters, Brooke and Ashley.
- List of favorites: (movie) "The Blind Side"; (TV show) "Martin"; (song on your pregame playlist) "The Man" by Aloe Blacc; (meal) chicken alfredo; (dessert) Pecan Pie; and (sports team as a child) L.A. Lakers with Kobe Bryant.
- Follow Simmons on Twitter at @grindsimmons94 and on Instagram at @jsimmons_94.
- Born Jeffery Bernard Simmons Jr. on July 28, 1997, in Lasalle, La.

							JE	F	Ek	RY	S	IV	N	10	10	IS	'	DEI	FEN	ISI\	/E	C	A	M	3	BY	'-G	Al	ЛE
2019 Ter	nnessee	Titans	3																2020	Tenness	ee T	itans							
Date	Орр	W/L	P/S	Tot S	Solo A	Asst	Sk	- Yds	QBP	TFL	Int -	Yds	-TD	PD	FF	FR-	Yds	SpT	Date	Opp)	W/L	P/S	Tot S	Solo /	Asst	Sk	- Yds	QBP
Sept 8	@ Cle	W	NFI																Sept	14 @ E	en (W	S	4	3	1	0.0	0.0	0
Sept 15	Ind	L	NFI																Sept	20 Jax		W	S	3	0	3	0.0	0.0	0
Sept 19	@ Jax	L	NFI																Sept	27 @ N	1in	W	S	5	3	2	1.0	6.0	5
Sept 29	@ Atl	W	NFI																Oct	3 Buf		W	R/C						
Oct 6	Buf	L	NFI																Oct	8 Hou		W	S	6	4	2	1.0	12.0	2
Oct 13	@ Den	L	NFI																Oct	5 Pit		L	S	3	1	2	0.0	0.0	2
Oct 20	LAC	W	p	6	5	1	1.0	3.0	2	1	0	0	0	0	0	0	0	0	Nov	1 @ 0	in	L	S	4	2	2	0.0	0.0	1
Oct 27	TB	W	S	4	3	1	0.0	0.0	2	0	0	0	0	0	0	0	0	0	Nov	B Chi		W	S	3	3	0	0.0	0.0	0
Nov 3	@ Car	L	S	4	1	3	0.0	0.0	1	0	0	0	0	0	0	0	0	0	Nov	12 Ind		L	S	2	0	2	0.0	0.0	0
Nov 10	KC	W	S	3	1	2	0.0	0.0	1	0	0	0	0	0	0	0	0	0	Nov	22 @ E	al	W	S	3	1	2	0.0	0.0	1
Nov 24	Jax	W	S	6	3	3	0.0	0.0	0	0	0	0	0	0	0	0	0	0	Nov	29 @ I	nd	W	S	4	2	2	1.0	6.0	2
Dec 1	@ Ind	W	S	5	3	2	0.0	0.0	3	0	0	0	0	0	0	0	0	0	Dec	6 Cle		L	S	7	3	4	0.0	0.0	1
Dec 8	@ Oak	W	S	5	4	1	1.0	4.0	0	1	0	0	0	0	0	0	0	0	Dec	13 @ J	ах	W	S	1	1	0	0.0	0.0	1
Dec 15	Hou	L	S	4	3	1	0.0	0.0	2	0	0	0	0	1	0	0	0	0	Dec	20 Det		W	S	2	0	2	0.0	0.0	2
Dec 22	NO	L	IA																Dec	27 @ 0	B	L	S	2	1	1	0.0	0.0	1
Dec 29	@ Hou	W	р	3	2	1	0.0	0.0	3	0	0	0	0	0	0	0	0	0	Jan			W	S	0	0	0	0.0	0.0	2
Totals		9-7	9/7	40	25	15	2.0	7.0	14	2	0	0	0	1	0	0	0	0	Tota	s		11-5	15/15	49	24	25	3.0	24.0	20
Playoffs																			Play										
Jan 4	@ NE	W	р	2	1	1	0.0	0.0	1	0	0	0	0	0	0	1	0	0	Jan			L	S	3	2	1	0.0	0.0	0
Jan 11	@ Bal	W	p	2	2	0	0.0	0.0	2	0	0	0	0	0	0	1	0	0	Tota			0-1	1/1	3	2	1	0.0	0.0	0
Jan 19	@ KC	L	p	0	0	0	0.0	0.0	0	0	0	0	0	0	0	0	0	0	""	-		• •		•	-	·	3.0	3.0	•
Totals		2-1	3/0	4	3	1	0.0	0.0	3	0	0	0	0	0	0	1	0	0											

2020 Ten	nessee '	Titans																
Date	Opp	W/L	P/S	Tot S	Solo A	Asst	Sk	- Yds	QBP	TFL	Int -	Yds -	TD	PD	FF	FR-	· Yds	SpT
Sept 14	@ Den	W	S	4	3	1	0.0	0.0	0	0	0	0	0	0	0	1	0	0
Sept 20	Jax	W	S	3	0	3	0.0	0.0	0	0	0	0	0	1	0	0	0	0
Sept 27	@ Min	W	S	5	3	2	1.0	6.0	5	1	0	0	0	0	0	0	0	0
Oct 13	Buf	W	R/C															
Oct 18	Hou	W	S	6	4	2	1.0	12.0	2	1	0	0	0	0	0	0	0	0
Oct 25	Pit	L	S	3	1	2	0.0	0.0	2	0	0	0	0	1	0	0	0	0
Nov 1	@ Cin	L	S	4	2	2	0.0	0.0	1	0	0	0	0	0	0	0	0	0
Nov 8	Chi	W	S	3	3	0	0.0	0.0	0	0	0	0	0	1	1	1	0	0
Nov 12	Ind	L	S	2	0	2	0.0	0.0	0	0	0	0	0	1	0	0	0	0
Nov 22	@ Bal	W	S	3	1	2	0.0	0.0	1	0	0	0	0	0	0	0	0	0
Nov 29	@ Ind	W	S	4	2	2	1.0	6.0	2	1	0	0	0	1	0	0	0	0
Dec 6	Cle	L	S	7	3	4	0.0	0.0	1	0	0	0	0	0	0	0	0	0
Dec 13	@ Jax	W	S	1	1	0	0.0	0.0	1	0	0	0	0	0	0	0	0	0
Dec 20	Det	W	S	2	0	2	0.0	0.0	2	0	0	0	0	0	0	1	0	0
Dec 27	@ GB	L	S	2	1	1	0.0	0.0	1	0	0	0	0	0	0	0	0	0
Jan 3	@ Hou	W	S	0	0	0	0.0	0.0	2	0	0	0	0	0	0	0	0	0
Totals		11-5	15/15	49	24	25	3.0	24.0	20	3	0	0	0	5	1	3	0	0
Playoffs																		
Jan 10	Bal	L	S	3	2	1	0.0	0.0	0	1	0	0	0	0	0	0	0	0
Totals		0-1	1/1	3	2	1	0.0	0.0	0	1	0	0	0	0	0	0	0	0

				J	EFFI	ERY	SIM	NFL:	STA	TIST	ics								
REGU	LAR SEASON	I		TAC	KLES						INT	ERCE	PTIOI	NS		FUN	/BLE	S	
Year	Team	GP	GS	Tot	Solo	Asst	Sk	Yds	QBP	TFL	No	Yds	Lg	TD	PD	FF	FR	Yds	SpT
2019	Tennessee	9	7	40	25	15	2.0	7.0	14	2	0	0	0	0	1	0	0	0	0
2020	Tennessee	15	15	49	24	25	3.0	24.0	20	3	0	0	0	0	5	1	3	0	0
NFL T	otals	24	22	89	49	40	5.0	31.0	34	5	0	0	0	0	6	1	3	0	0
PLAY	OFFS			TAC	KLES						INT	ERCE	PTIOI	NS		FUN	/IBLE	S	
PLAYO Year	OFFS Team	GP	GS	TAC Tot		Asst	Sk	Yds	QBP	TFL	INT No	ERCE Yds	PTIOI Lg	NS TD	PD	FUN	IBLE:	S Yds	SpT
		GP 3	GS 0				Sk	Yds 0.0	QBP 3	TFL 0					PD 0			_	SpT 0
Year	Team				Solo				-			Yds	Lg	TD	PD 0 0			Yds	
Year 2019	Team Tennessee Tennessee			Tot 4	Solo 3		0.0	0.0	3			Yds	Lg	TD	PD 0 0 0	FF 0		Yds	0

Single-Game Highs

Tackles - 7 vs. Cleveland (12/6/20)

Sacks - 1 (Five times, last at Indianapolis 11/29/20)

Quarterback Pressures - 5 at Minnesota (9/27/20)

Tackles For Loss - 1 (Five times, last at Indianapolis 11/29/20)

Fumble Recovery - 1 (Three times, last vs. Detroit 12/20/20)

Fumble Recovery - 1 vs. Chicago (11/8/20)


Passes Defensed - 1 (Five times, last vs. Indianapolis 11/12/20)

Playoff Single-Game Highs

Tackles - 3 vs. Baltimore (1/10/21)

Quarterback Pressures - 2 at Baltimore (1/11/20)

Fumble Recovery - 1 at Baltimore (1/11/20)



38 MAURICE SMITH

DEFENSIVE BACK • 6'0" • 194 LBS • COLLEGE: GEORGIA

ACQUIRED: FREE AGENT - 2020 • NFL EXPERIENCE (NFL/TITANS): 3/1

HOMETOWN: SUGAR LAND, TEXAS

GAMES PLAYED/GAMES STARTED: 15/1 (PLAYOFFS: 0/0)



PRO: The Titans signed veteran cornerback Maurice Smith during the 2021 offseason to bring experience to the secondary. The 6-foot, 194-pounder originally signed with the Miami Dolphins as a rookie free agent following the 2017 NFL Draft and appeared in 13 games for the club from 2017-18, totaling five tackles and two passes defensed. Smith joined the Washington Football Team in 2019 and appeared in two games with one start and totaled one tackle. The Sugar Land, Texas also spent time with the Cincinnati Bengals and on the Titans practice squad during 2020. Smith played collegiately at Alabama (2013-15) and at Georgia (2016), and in his lone season as a Bulldog he was named team captain and finished the season with 50 total tackles, three passes defended, two interceptions and two forced fumbles.

TITANS TIDBITS:

Smith's brother, Ainias, plays running back for Texas A&M.

CAREER HIGHLIGHTS:

- In 2019, he appeared in two contests for Washington and logged his first career start.
- In 2018, Smith appeared in a career-high seven games while with the Dolphins and totaled a career-best four tackles.

CAREER TRANSACTIONS:

- The Sugar Land, Texas native was signed by the Miami Dolphins as a rookie free agent on May 5, 2017.
- Waived by the Dolphins on Sept. 4, 2018 and signed to the team's practice squad a day later.
- Signed by the Dolphins to the team's active roster off of the practice squad on Sept. 18, 2018.
- Waived by the Dolphins on Oct. 15, 2018.
- Signed by the Dolphins on Oct. 17, 2018.
- Waived by the Dolphins on Oct. 29, 2018.
- Signed by the Dolphins to the team's practice squad on Oct. 31, 2018.
- Signed by the Dolphins to the team's active roster off of the practice squad on Dec. 21, 2018.
- Waived by the Dolphins on Aug. 31, 2019.
- Signed by the Washington Football Team to the team's practice squad on Oct. 14, 2019.
- Signed by Washington to the team's active roster off of the practice squad on Dec. 18, 2019.
- · Waived by Washington on Aug. 3, 2020.
- Signed by the Cincinnati Bengals as a free agent on Aug. 26, 2020.
- Waived by the Bengals on Sept. 5, 2020.
- Signed by the Titans to the team's practice squad on Sept. 17, 2020.
- · Waived by the Titans on Sept. 21, 2020.
- Signed by the Titans to the team's practice squad on Sept. 29, 2020.
- Waived by the Titans on Oct. 20, 2020.
- Signed by the Titans on Feb. 1, 2021.

SEASON RECAPS:

2020 (0/0 - Tennessee): Spent a portion of the season on the Titans practice squad.

2019 (2/1 - Washington): Saw action in two games with one start and tallied one tackle. Logged his first career start.

• At Dallas (12/29), made his first career start and posted one tackle.

2018 (7/0 - Miami): Appeared in a career-high seven contests and totaled

four tackles and one pass defensed. Was inactive for one contest. Spent a portion of the season on the team's practice squad.

 At New England (9/30), totaled a career-best three tackles and one pass defensed.

2017 (6/0 - Miami): Appeared in six games as a rookie and tallied one tackle and one pass defensed. Was inactive for five games. Placed on the non-football illness list on Dec. 2.

• At Los Angeles Chargers (9/17), made his NFL debut.

COLLEGE:

- Played in all 13 games with 11 starts in his lone season at Georgia (2016) and was named team captain. Totaled 50 tackles, a sack, two interceptions, five passes defensed and two forced fumbles as a Bulldog. Transferred to Georgia as a graduate transfer from Alabama following his junior season. Played in 40 games with two starts over three seasons at Alabama (2013-15) and tallied 38 tackles, 1.5 sacks, five passes defensed and one fumble recovery.
- As a senior (2016), played in all 13 games with 11 starts at Georgia and posted 50 tackles, a sack, two interceptions, five passes defensed and two forced fumbles. Was named team captain.
- As a junior (2015), saw action in all 15 games at Alabama. Notched 15 tackles, a sack, one pass defensed and one forced fumble.
- As a sophomore (2014), played in all 14 games and made one start. Recorded 10 tackles, a half sack and one pass defensed.
- As a freshman (2013), appeared in 11 games with one start and totaled 13 tackles and three passes defensed.
- Majored in exercise science.

PERSONAL:

- Attended Dulles (Texas) High School where he was a consensus four-star cornerback.
- As a senior, he recorded one interception and caught 21 passes for 389 yards and seven touchdowns.
- Ranked as the No. 5 cornerback in 2013 by Scout.com, the No. 11 cornerback by 247Sports, and the No. 12 cornerback by Rivals and ESPN.
- Son of Maurice and Samyra Smith.
- Has a brother, Ainias.
- Born Maurice Smith on June 14, 1995 in Sugar Land, Texas.

Veterans and Draft Picks Tennessee Titans 2021 Media Guide

	M <i>#</i>	AURICE SMITH'S DEF	ENSIVE GAME-BY-GAME
2017 Miami Dolphins			2019 Washington Football Team
	Tot Solo Asst Sk - Yo	Yds QBP TFL Int-Yds-TD PD FF FR-Yds SpT	Date Opp W/L P/S Tot Solo Asst Sk - Yds QBP TFL Int - Yds -TD PD FF FR - Yds SpT
Sept 17 @ LAC W p		0.0 0 0 0 0 0 0 0 0 0	Oct 20 SF L PS
Sept 24 @ NYJ L p		0.0 0 0 0 0 0 0 0 0 0	Oct 24 @ Min L PS
Oct 1 NO L p	0 0 0 0.0 0	0.0 0 0 0 0 0 0 0 0 0	Nov 3 @ Buf L PS
Oct 8 Ten W IA			Nov 17 NYJ L PS
Oct 15 @ Atl W IA			Nov 24 Det W PS
Oct 22 NYJ W IA			Dec 1 @ Car W PS
Oct 26 @ Bal L IA			Dec 8 @ GB L PS
Nov 5 Oak L p	1 1 0 0.0 0.	0.0 0 0 0 0 1 0 0 0	Dec 15 Phi L PS
Nov 13 @ Car L p		0.0 0 0 0 0 0 0 0 0 0	Dec 22 NYG L p 0 0 0.0 0.0 0 0 0 0 0 0 0 0 0
Nov 19 TB L p	0 0 0 0.0 0.	0.0 0 0 0 0 0 0 0 0 0	Dec 29 @ Dal L S
Nov 26 @ NE L IA			Totals 2-8 2/1 1 1 0 0.0 0.0 0 0 0 0 0 0 0 0 0
	Placed on non-football	,	
Totals 4-7 6/0	1 1 0 0.0 0.	0.0 0 0 0 0 0 1 0 0 0	
2018 Mismi Dolphins Date Opp W/L P/S	0 0 0 0.0 0 3 3 0 0.0 0 0 0 0 0.0 0 0 0 0 0.0 0	Yds QBP TFL Int- Yds -TD PD FF FR - Yds SpT 0.0 0 <t< th=""><th></th></t<>	

REGU	LAR SEASON			TAC	KLES	INT	ERCE	PTIOI	NS		FUN	IBLE S	S						
Year	Team	GP	GS	Tot	Solo	Asst	Sk	Yds	QBP	TFL	No	Yds	Lg	TD	PD	FF	FR	Yds	SpT
2017	Miami	6	0	1	1	0	0.0	0.0	0	0	0	0	Ō	0	1	0	0	0	0
2018	Miami	7	0	4	4	0	0.0	0.0	0	0	0	0	0	0	1	0	0	0	1
2019	Washington	2	1	1	1	0	0.0	0.0	0	0	0	0	0	0	0	0	0	0	0
2020	Tennessee						Р	ractice	e Squa	ıd									
NFL T	otals	15	1	6	6	0	0.0	0.0	0	0	0	0	0	0	2	0	0	0	1

<u>Single-Game Highs</u>
Tackles - 3 at New England (9/30/18)
Pass Defensed - 1 (Twice, last at New England 9/30/18)



87 SWAIM

TIGHT END • 6'4" • 260 LBS • COLLEGE: TEXAS

ACQUIRED: FREE AGENT - 2020 • NFL EXPERIENCE (NFL/TITANS): 7/2

HOMETOWN: CHICO, CALIF.

GAMES PLAYED/GAMES STARTED: 53/28 (PLAYOFFS: 1/1)



PRO: The Titans signed Geoff Swaim as a free agent during the 2020 training camp to add competition and experience to the tight end room. The 6-foot-4-inch, 260-pounder is known for his toughness and physicality at the line of scrimmage. He was originally drafted by the Dallas Cowboys in the seventh round (246th overall) of the 2015 NFL Draft. Swaim appeared in 37 games with 18 starts and caught 35 passes for 336 yards and one touchdown in his four seasons with the Cowboys. The Chico, Calif., native spent the 2019 season with the Jacksonville Jaguars and totaled 13 catches for 65 yards before being placed on injured reserve.

CAREER HIGHLIGHTS:

- In 2020, Swaim saw action in 10 games with eight starts for the Titans and hauled in nine receptions for 83 yards with a score. He also helped open holes for Derrick Henry to become the eighth player in NFL history to eclipse 2,000 rushing yards in a season.
- In 2018, Swaim set career marks in receptions (26), receiving yards (242) and receiving touchdowns (1).

TITANS TIDBITS:

 Swaim's brother, Mycal, played safety at Eastern Michigan. Mycal signed as a rookie free agent with the Tampa Bay Buccaneers following the 2014 NFL Draft.

CAREER TRANSACTIONS:

- The Chico, Calif., native was selected by the Dallas Cowboys in the seventh round (246th overall) of the 2015 NFL Draft.
- Signed by the Jacksonville Jaguars as a free agent on May 15, 2019.
- Released by the Jaguars on March 17, 2020.
- Signed by the Titans as a free agent on Aug. 19, 2020.

SEASON RECAPS:

2020 (10/8, 1/1 - Tennessee): Played in 10 games with eight starts at tight end in his first season with the Titans and caught nine passes for 83 yards with a touchdown. Was inactive for six games. Started the postseason contest at tight end and snared one reception for five yards. Tied the team lead in special teams tackles once in 2020 (vs. HOU).

- Against Buffalo (10/13), started at tight end in his Titans debut and helped open holes for Titans' rushers to gain 139 yards on the ground.
- Against Houston (10/18), saw significant action as a reserve at tight end and caught two passes for 10 yards. Posted a special teams tackle on coverage units.
- At Baltimore (11/22), started at tight end and hauled in one reception for nine yards
- At Indianapolis (11/29), started at tight end and caught three passes for 30 yards. Helped block for Titans' rushers to gain 229 yards on 45 carries.
 Extended the Titans' opening touchdown drive with an eight-yard catch to the Colts' 12-yard line on third-and-one in the first quarter.
- At Jacksonville (12/13), started at tight end and caught three passes for 34 yards with a touchdown. Helped open holes for Titans' rushers to gain 249 yards on the ground, including a 215-yard performace by Derrick Henry. Got open in the end zone for a five-yard touchdown catch and a 24-3 advantage early in the third quarter. Set up the Titans final touchdown with a 16-yard catch down to the Jaguars' one-yard line in the third stanza.
- At Houston (1/3), started at tight end and blocked for Derrick Henry to gain a franchise-record 250 rushing yards in the Titans' division-clinching victory and in the process become the eighth player in NFL history to eclipse 2,000 rushing yards in a season.
- Against Baltimore (1/10), started at tight end and caught one pass for five yards in his postseason debut.

2019 (6/2 - Jacksonville): Saw action in six games with two starts and caught 13 passes for 65 yards before being placed on injured reserve on Oct. 22, 2019.

• Against Kansas City (9/8), made four receptions for 17 yards.

2018 (9/9 - Dallas): Started nine games and tallied career-highs with 26 catches for 242 yards and one touchdown. Placed on injured reserve on Dec. 22, 2018.

- At Seattle (9/23), made a career-high five receptions for 47 yards.
- Against Detroit (9/30), caught three passes for 39 yards and his first career touchdown.
- At Houston (10/7), totaled a career-high 55 receiving yards on three catches, including a career-long 43-yard reception.

2017 (15/2 - Dallas): Played in 15 games and made two starts. Caught two passes for 25 yards.

2016 (9/6 - Dallas): Saw action in nine games with six starts and made six catches for 69 yards. Placed on injured reserve on Nov. 16, 2016.

- Against N.Y. Giants (9/11), caught one pass for 21 yards.
- At Washington (9/18), made two catches for 29 yards.

2015 (4/0 - Dallas): Appeared in four games and totaled one reception for no gain.

COLLEGE:

- In two seasons at Texas (2013-14), Swaim played in 26 games with 22 starts and totaled 13 catches for 84 yards and one touchdown. Transferred to Texas from Butte College (Calif.) where he played two seasons.
- As a senior (2014), started all 13 games for the Longhorns and totaled 10 receptions for 60 yards and one touchdown.
- As a junior (2013), played in all 13 games with nine starts at Texas and posted three catches for 14 yards. Earned honorable mention All-Big 12 recognition by the league's coaches.
- Transferred to Texas from Butte College (Calif.) where he helped Butte to back-to-back bowl wins and the 2012 Nor Cal Conference Championship.
- Majored in corporate communications at Texas.

PERSONAL:

- Attended Pleasant Valley (Calif.) High School where he earned an all-city selection and all-league honors at linebacker after totaling 124 tackles, six sacks and one interception as a senior.
- · Also played basketball.
- · Son of Casey and Kathy Swaim.
- · Has three siblings.
- Born Geoff Swaim on Sept. 16, 1993 in Chico, Calif.

						GE	OFF S	SWA	lM'S	GAM	E-	BY-	GAN	1E					
2015 Dal	las Co	wbovs			RE	CEIVING				2018 Dall	as Co	wbovs			RE	CEIVING			
Date		Орр.	W/L	P/S	No	Yds	Avg	Lg	TD	Date		Opp.	W/L	P/S	No	Yds	Avg	Lg	TD
Sept 13		NYG	W	IA						Sept 9	@	Car	L		3	18	6.0	11	0
Sept 20	@	Phi	W	р	1	0	0.0	0	0	Sept 16		NYG	W		0	0	-	-	0
Sept 27		Atl	L	ΙÀ						Sept 23	@	Sea	L		5	47	9.4	20	0
Oct 4	@	NO	L	IA						Sept 30		Det	W		3	39	13.0	31	1
Oct 11		NE	L	S	0	0	-	0	0	Oct 7	@	Hou	L		3	55	18.3	43	0
Oct 25	@	NYG	L	IA						Oct 14		Jax	W		2	21	10.5	1	0
Nov 1		Sea	L	IA						Oct 21	@	Was	L		3	25	8.3	17	0
Nov 8		Phi	L	IA						Nov 5		Ten	L	IA					
Nov 15	@	TB	L	IA						Nov 11	@	Phi	W		3	13	4.3	7	0
Nov 22	@	Mia	W	IA						Nov 18	@	Atl	W		4	24	6.0	12	0
Nov 26		Car	L	IA											ced on injured				
Dec 7	@	Was	W	IA						Totals			5-5	15/2	26	242	9.3	43	1
Dec 13	@	GB	L	IA															
Dec 19	_	NYJ	L	IA	_	_		_	_	2019 Jacl	ksonv			D/2		CEIVING			
Dec 27	@	Buf	L	р	0	0	-	0	0	Date		Opp.	W/L	P/S	No	Yds	Avg	Lg	TD_
Jan 1		Was	L	р	0	0	-	0	0	Sept 8	6	KC	L	р	4	17	4.3	5	0
Totals			4-12	4/1	1	0	•	0	0	Sept 15	@	Hou	L	р	3	14	4.7	9	0
0040 D II						050/010				Sept 19	_	Ten	W	p	1	8	8.0	8	0
2016 Dall	ias Co		14//	D/O		CEIVING	A		TD	Sept 29	@	Den	W	S	3	17	5.7	9	0
Date		Opp.	W/L	P/S	No	Yds	Avg	Lg	TD	Oct 6	@	Car	L	p	1	4	4.0	4	0
Sept 11		NYG	L	S	1	21	21.0	21	0	Oct 13	@	NO Ci-	L W	S IA	1	5	5.0	5	0
Sept 18	@	Was	W	p	2	29	14.5	28	0	Oct 20	@	Cin	VV)-t 00 0040	,	
Sept 25	@	Chi SF	W	S	0	0	-	0	0	Tetala			3-4	6/2	ced on injured 13				
Oct 2 Oct 9	@	Cin	W	p S	0	0	-	0	0	Totals			3-4	0/2	13	65	5.0	9	0
Oct 16	@	GB	W	S	0	0	-	0	0	2020 Ten	nacca	o Titano			DE	CEIVING			
Oct 16	w	Phi	W	D	1	8	8.0	8	0	Date	116996	Opp.	W/L	P/S	No	Yds	Avg	Lg	TD
Nov 6	@	Cle	W	S	2	11	5.5	8	0	Sept 14	@	Den	W	IA	140	Tub	Avy	Lg	שו
Nov 13	@	Pit	W	S	0	0	5.5	0	0	Sept 14 Sept 20	w.	Jax	W	IA					
1407 13	•	1 10	**	-	ced on injured	-	lov 16 201	-	U	Sept 27	@	Min	W	IA					
Totals			8-1	9/6	6	69	11.5	28	0	Oct 13	•	Buf	W	S	0	0	_	0	0
Totals			• •	5/0	•	00	11.0	20	·	Oct 18		Hou	W	р	2	10	5.0	8	0
2017 Dal	las Co	whovs			RF	CEIVING				Oct 25		Pit	Ľ	р	0	0	-	0	0
Date		Opp.	W/L	P/S	No	Yds	Avg	Lg	TD	Nov 1	@	Cin	L	ΙÄ	·	v		ŭ	ŭ
Sept 10		NYG	W	р	0	0		 0	0	Nov 8	Ü	Chi	W	IA					
Sept 17	@	Den	Ľ	р	0	0	-	0	0	Nov 12		Ind	Ĺ	S	0	0	-	0	0
Sept 25	@	Ari	W	p	0	0	-	0	0	Nov 22	@	Bal	W	S	1	9	9.0	9	0
Oct 1	-	LAR	L	р	0	0	-	0	0	Nov 29	@	Ind	W	S	3	30	10.0	12	0
Oct 8		GB	L	p	0	0	-	0	0	Dec 6		Cle	L	S	0	0	-	0	0
Oct 22	@	SF	W	р	1	7	7.0	7	0	Dec 13	@	Jax	W	S	3	34	11.3	16	1
Oct 29	@	Was	W	p	1	18	18.0	18	0	Dec 20		Det	W	IA					
Nov 5		KC	W	р	0	0	-	0	0	Dec 27	@	GB	L	S	0	0	-	0	0
Nov 12	@	Atl	L	IA						Jan 3	@	Hou	W	S	0	0	-	0	0
Nov 19		Phi	L	р	0	0	-	0	0	Totals			11-5	10/8	9	83	9.2	16	1
Nov 23		LAC	L	p	0	0	-	0	0	Playoffs									
Nov 30		Was	W	p	0	0	-	0	0	Jan 10		Bal	L	S	1	5	5.0	5	0
Dec 10	@	NYG	W	p	0	0	-	0	0	Totals			0-1	1/1	1	5	5.0	5	0
Dec 17	@	Oak	W	S	0	0	-	0	0										
Dec 24		Sea	L	р	0	0	-	0	0										
Dec 31	@	Phi	W	S	0	0	-	0	0										
Totals			9-7	15/2	2	25	12.5	18	0										

				GEC	OFF S\	WAIM'	S NFI	STATI	STICS					
REGU	LAR SEASON				RECI	EIVING				RUSH	ING			
Year	Team	GP	GS	No	Yds	Avg	Lg	TD	Att	Yds	Avg	Lg	TD	
2015	Dallas	4	1	1	0	0.0	0	0	0	0	-	Ō	0	
2016	Dallas	9	6	6	69	11.5	28	0	0	0	-	0	0	
2017	Dallas	15	2	2	25	12.5	18	0	0	0	-	0	0	
2018	Dallas	9	9	26	242	9.3	43	1	0	0	-	0	0	
2019	Jacksonville	6	2	13	65	5.0	9	0	0	0	-	0	0	
2020	Tennessee	10	8	9	83	9.2	16	1	0	0	-	0	0	
NFL T	otals	53	28	57	484	8.5	43	2	0	0	-	0	0	
DI AV	DEEC				DEC	EIVING				рпец	IINC			

PLAY	OFFS				REC	EIVING				RUSH	IING			
Year	Team	GP	GS	No	Yds	Avg	Lg	TD	Att	Yds	Avg	Lg	TD	
2020	Tennessee	1	1	1	5	5.0	5	0	0	0	-	Ō	0	
NFL T	otals	1	1	1	5	5.0	5	0	0	0	-	0	0	

Single-Game Highs

Receptions - 5 at Seattle (9/23/18)

Receiving Yards - 55 at Houston (10/7/18)

Long Reception - 43 at Houston (10/7/18)

Touchdowns - 1 (Twice, last at Jacksonville 12/13/20)

Playoff Single-Game Highs

Receptions - 1 vs. Baltimore (1/10/21) Receiving Yards - 5 vs. Baltimore (1/10/21) Long Reception - 5 vs. Baltimore (1/10/21)

Additional Statistics

Special Teams Tackles - 1 (2020)



TANNEHILL

QUARTERBACK • 6'4" • 217 LBS • COLLEGE: TEXAS A&M

ACQUIRED: TRADE (MIA) - 2019

NFL EXPERIENCE (NFL/TITANS): 10/3 • HOMETOWN: BIG SPRING, TEXAS

GAMES PLAYED/GAMES STARTED: 116/114 (PLAYOFFS: 4/4)



Pro Bowl: 2019



Captain: 2020

PRO: The Titans traded for Ryan Tannehill in the 2019 offseason, bringing an experienced, veteran leader to the team. He took control as the team's starting guarterback by midseason and subsequently led the Titans to the playoffs and an AFC championship game appearance. In the process, he set single-season franchise records and led the NFL with a 117.5 passer rating and a passing average of 9.6 yards per attempt. His play led to his first career Pro Bowl appearance. He was rewarded with a multi-year contract extension in March 2020. Tannehill excelled again in his second season with the club, registering a career-best 33 touchdown passes while leading the Titans to a second consecutive postseason appearance. Tannehill spent his first seven seasons as a member of the Miami Dolphins after being selected in the first round of the 2012 NFL Draft. He started 88 games over six seasons in South Florida and accumulated 20,434 passing yards and 123 touchdown passes. The Texas A&M product has also shown mobility as a signal caller, having rushed for 1,661 career yards and 17 touchdowns through 2020.

CAREER HIGHLIGHTS:

- In 2020, Tannehill finished fifth in the NFL with a 106.5 passer rating and tied for seventh in the NFL with a career-high 33 touchdown tosses. He passed for 3,819 yards and rushed for 266 yards with a career-high seven rushing touchdowns. In the process, he set a franchise record with 40 combined touchdowns in a season.
- In his first season in Tennessee, Tannehill led the Titans to a 9-4 combined record as a starter in the regular season and playoffs and won the NFL Comeback Player of the Year Award. He earned his first Pro Bowl invitation after leading the NFL in passer rating (117.5) and passing average (9.6 yards per attempt) and ranking third in completion percentage (70.3). He set club records in all three categories.
- He was named AFC Offensive Player of the Month for December 2019 after completing 90 of 132 passes for 1,322 yards with 12 touchdowns and two interceptions. His passer rating for the calendar month was 124.6, which led the AFC.
- Tannehill made his first career playoff appearance at the conclusion of the 2019 campaign and helped lead the Titans to a wild card win at New England and a divisional round victory at Baltimore.
- During his seven seasons (2012-18) in Miami, Tannehill passed for at least 3,000 yards four times and more than 4,000 yards twice. He totaled 16 career 300-yard passing games, which is the second-most in Dolphins history.
- Tannehill engineered 17 career fourth-quarter comebacks during the first eight seasons of his career.
- In 2015, Tannehill posted 4,208 passing yards with 24 touchdowns and set a then-NFL record with 25 consecutive completions. His 4,208 passing yards was the fifth-highest single-season total in Dolphins history and most by a Dolphins quarterback other than Dan Marino.
- In 2014, Tannehill passed for 4,045 yards with 27 touchdowns for a 92.8 passer rating. He registered a career-best 311 rushing yards with a touchdown. His 392 completions were the most in Dolphins history.

TITANS TIDBITS:

- Ryan founded the Tannehill's A.C.E.S. (Achieving Community Educations Success) program with wife, Lauren, which consisted of 17 sophomores from American Senior High School and is focused on awarding scholarships to the participating students who strive for good grades and took on an active role in their community by hosting monthly events to reward the students and help them give back to the community.
- Ryan's father, Tim, played wide receiver at Texas Tech from 1985-87.

CAREER TRANSACTIONS:

- The Big Spring, Texas, native was originally selected by the Miami Dolphins in the first round (eighth overall) of the 2012 NFL Draft.
- Traded by the Dolphins to the Titans along with a 2019 sixth-round pick for a 2019 seventh-round draft pick and a 2020 fourth-round draft choice on March 15, 2019.

SEASON RECAPS:

2020 (16/16, 1/1 - Tennessee): Started all 16 games at quarterback and finished fifth in the NFL with a 106.5 passer rating and tied for seventh in the NFL with a career-high 33 touchdown passes. Completed 315 of 481 passes for 3,819 yards. Rushed 43 times for 266 yards and set a career-high with seven rushing touchdowns. Set a franchise record with 40 combined touchdowns (33 passing and seven rushing) in a season. With 3,819 passing yards in 2020, he moved into third place on the franchise single-season passing list. Started the postseason contest and completed 18 of 26 passes for 165 yards with a touchdown. Has engineered 22 career game-winning drives (including the playoffs), defined as when the team trailed or was tied in the fourth quarter or overtime, including six in 2020 (at DEN, vs. JAX, at MIN, vs. HOU, at BAL, at HOU). Has posted 40 career games with a 100.0 or better passer rating, including 10 in 2020 (vs. JAX, vs. HOU, vs. PIT, vs. CHI, at BAL, at IND, vs. CLE, at JAX, vs. DET, at HOU). Has registered 22 career games with at least 300 passing yards, including three in 2020 (at MIN, vs. HOU, vs. CLE). Has registered 22 career games with three or more touchdown passes, including five in 2020 (vs. JAX, vs. BUF, vs. HOU, vs. CLE, vs. DET). Became the third player in franchise history to pass for 30 touchdowns in a season. Set a franchise record with his fifth consecutive game with a passer rating of at least 100.0 (11/22-12/20), breaking the record he established in 2019.

- Against Jacksonville (9/20), made his 100th career regular season start at quarterback and completed 18 of 24 passes for 239 yards with a careerhigh tying four touchdown passes for a 145.7 passer rating. Marked his second-highest career passer rating in a game with a minimum of 20 attempts. Rushed four times for 12 yards. Opened the game with a 63-yard play-action toss to Jonnu Smith down the left sideline on the first play from scrimmage. Gave the Titans an early 7-0 lead with a 13-yard touchdown pass to Smith early in the first stanza. Increased the lead to 14-0 with a nine-yard touchdown pass to Corey Davis in the first stanza. Found Smith for a four-yard touchdown connection on third-and-four late in the second quarter. Reached 150 career touchdown passes on his third touchdown pass of the day. Stood in the pocket and took a hit to deliver an 18-yard touchdown pass to Adam Humphries on third-and-nine late in the third quarter.
- Against Buffalo (10/13), started at quarterback and completed 21 of 28 passes for 195 yards with three touchdowns for a 129.3 passer rating. Rushed four times for 42 yards with a score on the ground. Recorded the second game of his career with at least three passing touchdowns and at least one rushing touchdown. Got the Titans on the board early in the first quarter with a 16-yard touchdown strike to A.J. Brown. Gave the Titans a 21-10 halftime lead with a 10-yard touchdown run with 16 seconds left in the second quarter. Extended the Titans' lead to 28-10 with a four-yard touchdown pass to Jonnu Smith late in the third quarter. Capped the scoring with a seven-yard touchdown toss to Smith to make the score 42-16 late in the final quarter.
- Against Houston (10/18), started at quarterback and completed 30 of 41 passes for 366 yards with four touchdowns and one interception for a passer rating of 122.6. His yardage total was the fifth-highest number of his career and his second-highest figure in a Titans uniform. Registered his 20th career game-winning drive and his seventh in a Titans uniform. It

was his fourth game-winning drive of 2020. Completed his final 10 passes of the game in the fourth quarter and overtime. Gave the Titans a 7-0 lead with a seven-yard touchdown pass to Anthony Firkser in the opening stanza. Increased the Titans lead to 14-0 with a six-yard touchdown toss to A.J. Brown late in the opening quarter. Found Humphries down the left sideline for a 22-yard touchdown and a 21-7 lead. Increased the Titans' lead to 29-23 with a two-point conversion pass to Nick Westbrook-Ikhine in the back of the endzone in the fourth quarter. Sent the game to overtime with a seven-yard touchdown pass to Brown with four seconds left to play in regulation. Kickstarted the Titans' game-winning drive with a 53-yard catch-and-run pass to Derrick Henry down the right sideline in overtime.

- Against Pittsburgh (10/25), started at quarterback and completed 18 of 30 passes for 220 yards with two touchdowns for a 104.9 passer rating.
 Rushed twice for five yards. Got the Titans on the scoreboard with a four-yard touchdown pass to Corey Davis on third-and-goal in the second quarter. Found A.J. Brown for a 73-yard catch-and-run touchdown in the third quarter.
- Against Chicago (11/8), started at quarterback and completed 10 of 21 passes for 158 yards with two touchdowns for a 104.9 passer rating. Rushed three times for three yards. Reached the 25,000-yard career passing mark during the first quarter. Found A.J. Brown down the left sideline for a 40-yard touchdown strike and a 10-0 advantage in the second stanza. Increased the Titans lead to 24-3 with a two-yard touchdown toss to Jonnu Smith in the fourth quarter.
- At Baltimore (11/22), connected on 22 of 31 passes for 259 yards with two touchdowns and an interception for a 104.1 passer rating. Rushed four times for 35 yards. Gave the Titans an early 7-0 lead with a one-yard touchdown toss to Jonnu Smith in the first quarter. Found A.J. Brown for a 14-yard touchdown on third-and-10 with 2:26 remaining in the fourth quarter. Made the Titans' lead 24-21 with a two-point conversion run.
- At Indianapolis (11/29), completed 13 of 22 passes for 221 yards with a touchdown for a 108.3 passer rating. Rushed twice for three yards with a rushing score. Extended the Titans' opening touchdown drive with an eight-yard pass to Geoff Swaim on third-and-one in the first quarter. Gave the Titans a 14-7 advantage by finding A.J. Brown over the middle for a 69-yard catch-and-run touchdown late in the opening stanza. Set up the Titans' fifth and final touchdown of the first half with a 37-yard strike to Corey Davis down to the Colts' one-yard line late in the second quarter. Extended the Titans' lead to 35-14 with a one-yard touchdown run on a zone read with 20 seconds remaining in the first half.
- Against Cleveland (12/6), completed 29 of 45 passes for 389 yards with three touchdowns and an interception for a 104.8 passer rating. Got the Titans on the scoreboard with a 17-yard touchdown toss to Corey Davis in the second stanza. Found MyCole Pruitt for a 22-yard touchdown pass early in the third quarter. Connected with Cameron Batson for an eightyard touchdown pass with less than a minute remaining in the contest.
- At Jacksonville (12/13), completed 19 of 24 passes for 212 yards with two touchdowns for a 131.2 passer rating. On his first pass of the game, a 13-yard completion to tight end Geoff Swaim, he passed the 3,000-yard passing mark for the fifth time in his career and for the first time since 2015. Gave the Titans an early 7-0 lead with a 37-yard touchdown connection to A.J. Brown on a flea-flicker in the first quarter. Found Geoff Swaim for a five-yard touchdown toss and a 24-3 advantage early in the third quarter.
- · Against Detroit (12/20), completed 21 of 27 passes for 273 yards with three touchdowns for a 145.8 passer rating. Rushed three times for 21 yards with two touchdowns on the ground. Registered the first game of his career with five combined passing and rushing touchdowns. His 145.8 passer rating was the second best of his career in a qualifying game (min. 20 attempts) and his best in a Titans uniform. Joined Michael Vick (Nov. 15, 2010) and Jack Kemp (Dec. 4, 1960) as the only players in NFL history with at least three passing touchdowns, at least two rushing touchdowns and a 145.8 or higher passer rating in a single game. Extended the Titans' opening touchdown drive with a six-yard pass to A.J. Brown on third-andtwo in the first quarter. Answered the Lions' opening touchdown in the first stanza with a 75-yard touchdown pass to Corey Davis on the first play from scrimmage following the Detroit score. Gave the Titans a 21-7 advantage with a 17-vard touchdown scamper in which he dove for the left pylon in the second quarter. Increased the Titans' lead to 32-18 with a three-yard touchdown run early in the fourth quarter. Found Brown for a two-yard touchdown pass and a 39-18 lead in the fourth quarter. Gave the Titans a 46-25 lead with a three-yard pass to Darrynton Evans late in the final
- At Houston (1/3), connected on 18 of 27 passes for 216 yards with a touchdown for a 103.3 passer rating in the Titans' division-clinching victory.
 Rushed seven times for 38 yards with two touchdowns on the ground.

Increased the Titans lead to 17-6 with a four-yard touchdown toss to A.J. Brown in the second quarter. Gave the Titans a 31-15 lead with a five-yard touchdown scramble in the third quarter. Helped the Titans regain the lead at 38-35 with a five-yard touchdown run on a zone read in the fourth quarter. Set up the Titans' game-winning field goal with a 52-yard deep bomb to A.J. Brown down to the Texans' 23-yard line with 10 seconds remaining in the game.

• Against Baltimore (1/10), completed 18 of 26 passes for 165 yards with a touchdown and an interception. Rushed twice for six yards. Gave the Titans an early 7-0 lead with a 10-yard touchdown pass to A.J. Brown in the opening quarter.

2019 (12/10, 3/3 - Tennessee): Named to his first career Pro Bowl. Named the NFL's Comeback Player of the Year. Played in 12 games with 10 starts at guarterback and led the NFL with a 117.5 passer rating and ranked third in the NFL with a 70.3 completion percentage. Established the fourth-highest single-season passer rating in NFL history. Completed 201 of 286 passes for 2,742 yards with 22 touchdowns and six interceptions. Became the third qualifying passer in NFL history to have a season with at least a 70.0 completion percentage and an average of at least 9.0 yards per attempt, joining Sammy Baugh and Joe Montana. Established new franchise singleseason records for completion percentage (70.7) and yards per attempt (9.6). Rushed 43 times for 185 yards with four rushing touchdowns. Did not play in four games. Started all three postseason contests and connected on 36 of 60 passes for 369 yards with fve touchdowns and an interception for a 98.5 passer rating. Rushed 13 times for 35 yards with a rushing score. Named the AFC Offensive Player of the Month for December, after completing 90 of 132 passes for 1,322 yards with 12 touchdowns and two interceptions. His passer rating for the calendar month was 124.6, which led the AFC.

- At Denver (10/13), entered the game in the third quarter and completed 13 of 16 passes for 144 yards with an interception. Rushed once for six yards.
- Against L.A. Chargers (10/20), started at quarterback and completed 23 of 29 passes for 312 yards with two touchdowns and an interception for a 120.1 passer rating. Rushed five times for seven yards. Set a new career-high by completing 79.3 percent of his passes. Evened the score at 10-10 with an eight-yard touchdown strike to Corey Davis late in the second quarter. Extended the Titans' second touchdown drive with a pair of conversions: a two-yard sneak on third-and-two and a 14-yard pass to Adam Humphries on third-and-11. Gave the Titans a 16-10 lead with a five-yard touchdown pass to Tajaé Sharpe in the back of the end zone on third-and-goal early in the fourth quarter. Kept the Titans' final touchdown drive alive with a 38-yard completion to Corey Davis on third-and-one in the final stanza.
- Against Tampa Bay (10/27), connected on 21 of 33 passes for 193 yards with three touchdowns for a 109.8 passer rating. Gave the Titans a 7-3 lead with a five-yard touchdown strike to Jonnu Smith in the first quarter. Increased the Titans lead to 14-3 with a six-yard touchdown pass to Tajaé Sharpe on third-and-goal late in the first stanza. Gave the Titans a 27-23 lead with an eight-yard touchdown strike to A.J. Brown on third-and-eight midway through the fourth quarter.
- At Carolina (11/3), completed 27 of 39 passes for 331 yards with a touchdown and two interceptions. Rushed four times for 38 yards with a score. Extended the Titans' second touchdown drive with a pair of third-down conversions: a 25-yard pass to Adam Humphries on third-and-two and a 35-yard bomb to A.J. Brown on third-and-seven. Found Derrick Henry for a 23-yard touchdown reception on a screen in the fourth quarter. Cut the Panthers' lead to 30-20 with a 10-yard touchdown run with less than three minutes remaining in the game.
- Against Kansas City (11/10), completed 13 of 19 passes for 181 yards with two touchdowns for a 133.9 passer rating. Rushed three times for 37 yards. Added a two-point conversion rushing score. Kickstarted the Titans' initial scoring drive with a deep 52-yard pass to Kalif Raymond to the Kansas City 21-yard line in the second quarter. Found Anthony Firkser for a nine-yard touchdown pass in the second quarter. Extended a Titans' touchdown drive with a 12-yard run on third-and-10 early in the fourth quarter. Gave the Titans the lead by finding Adam Humphries for a 23-yard touchdown strike with 23 seconds remaining in the fourth quarter. Increased the lead to 35-32 with an extra effort, two-point conversion run.
- Against Jacksonville (11/24), completed 14 of 18 passes for 259 yards with two touchdowns for a 155.8 passer rating. Rushed seven times for 40 yards with a career-best two rushing scores. Extended the Titans' opening touchdown drive with a six-yard pass to Adam Humphries on third-and-four in the second quarter. Gave the Titans a 7-0 lead with a 21-yard touchdown

run on a bootleg in the second stanza. Kickstarted the Titans' touchdown drive to open the second half with a 35-yard pass to A.J. Brown. Extended the Titans' lead to 14-3 with a one-yard touchdown toss to Dennis Kelly early in the third quarter. Increased the Titans lead to 35-3 with a 65-yard touchdown strike to Brown in the third stanza. Collected his career-best second rushing touchdown with a three-yard score on third-and-one in the fourth quarter.

- At Indianapolis (12/1), completed 17 of 22 passes for 182 yards with two touchdowns for a 131.2 passer rating. Rushed four times for five yards. Evened the score at 7-7 with a 13-yard touchdown pass to Adam Humphries on third-and-eight in the opening stanza. Sealed the victory with a 40-yard touchdown strike to Kalif Raymond on third-and-six late in the fourth quarter.
- At Oakland (12/8), named AFC Offensive Player of the Week after completing 21 of 27 passes for 391 yards with three touchdowns and an interception for a 140.4 passer rating. Rushed four times for 19 yards. His passer rating of 140.4 was the second-best single-game mark of his career in a contest in which he attempted at least 20 passes. Gave the Titans a 14-7 advantage with a career-long 91-yard touchdown bomb to A.J. Brown early in the second quarter. Gave the Titans a 21-14 lead with a 16-yard touchdown pass to Brown on third-and-13 in the second quarter. Found Jonnu Smith in the back of the end zone for a 17-yard touchdown and a 35-21 lead early in the fourth quarter.
- Against Houston (12/15), completed 22 of 36 passes for 279 yards with two touchdowns and an interception. Rushed three times for 10 yards with a score. Connected with A.J. Brown for a 60-yard reception down the right sideline in the opening quarter. Cut the Texans' lead to 14-7 with a one-yard touchdown run on fourth-and-goal in the third quarter. Evened the score at 14-14 with a five-yard touchdown strike to Brown early in the fourth quarter. Found Dion Lewis for an 11-yard touchdown toss late in the final stanza.
- Against New Orleans (12/22), completed 17 of 27 passes for 272 yards with three touchdowns for a 133.6 passer rating. Gave the Titans a 7-0 lead with a 41-yard touchdown strike to Jonnu Smith in the first quarter. Cut the Saints lead to 24-21 with a 36-yard touchdown pass to Tajaé Sharpe on third-and-one in the third quarter. Found Sharpe in the back of the end zone for a seven-yard touchdown on third-and-two midway through the fourth quarter.
- At Houston (12/29), started at quarterback in his 100th career game and completed 13 of 20 passes for 198 yards with two touchdowns for a 130.8 passer rating. Registered his seventh consecutive game with at least two touchdown passes, the best streak of his career. Rushed five times for 20 yards. Evened the score at 7-7 with a 51-yard touchdown toss to A.J. Brown on third-and-five in the opening quarter. Extended the Titans' second touchdown drive with three third-down conversions: a 12-yard connection to Corey Davis on third-and-nine, a 13-yard completion to Tajaé Sharpe on third-and-eight and a five-yard strike to Davis on third-and-two. Gave the Titans a 14-7 lead with a one-yard touchdown pass to MyCole Pruitt early in the second quarter. Set up the Titans' fourth touchdown with a 47-yard bomb to Brown down to the Houston one-yard line early in the fourth quarter.
- At New England (1/4), started at quarterback in his postseason debut and completed eight of 15 passes for 72 yards with a touchdown and an interception. Rushed four times for 11 yards. Gave the Titans a 7-3 lead with a 12-yard touchdown strike to Anthony Firkser on third-and-10 in the first quarter. Converted a key third-and-eight with an 11-yard toss to Firkser along the sideline allowing the offense to run more clock late in the fourth quarter.
- At Baltimore (1/11), connected on seven of 14 passes for 88 yards with two touchdowns for a 109.5 passer rating. Rushed six times for 13 yards with a score. Gave the Titans a 7-0 lead with a 12-yard touchdown connection to Jonnu Smith in the corner of the end zone on third-and-12 in the first quarter. Increased the Titans lead to 14-0 with a 45-yard touchdown bomb to Kalif Raymond early in the second quarter. Found the end zone for a one-yard touchdown run on an option play in the third stanza.
- At Kansas City (1/19), started at quarterback and completed 21 of 31 passes for 209 yards with two touchdowns for a 108.1 passer rating. Rushed three times for 11 yards. Kickstarted the Titans' first scoring drive with a 37-yard connection to A.J. Brown on the second play from scrimmage. Kept the Titans' first touchdown drive alive with a three-yard pass to Adam Humphries on fourth-and-two in the first stanza. Increased the Titans lead to 17-7 with a one-yard touchdown toss to Dennis Kelly in the second stanza. Cut the Chiefs' lead to 35-24 with a 22-yard scoring connection to Anthony Firkser in the final quarter.

2018 (10/10 - Miami): Started 10 games and completed 158 of 243 passes for 1,832 yards with 17 touchdowns. Tallied 30 carries for 136 yards. Was inactive for five games. Served as a season-long team captain.

- Against Tennessee (9/9), connected on 20 of 28 passes for 230 yards with two touchdowns. Completed a 75-yard pass to Kenny Stills in the fourth quarter to give Miami a 24-10 lead. It was the second-longest completion of his career.
- Against Oakland (9/23), completed 17 of 23 passes for 289 yards with three touchdowns for a 155.3 passer rating.
- Against New England (12/2), completed 14 of 19 passes for 265 yards with three touchdowns for a 155.2 passer rating. Eclipsed 20,000 career passing yards, becoming the third quarterback in Dolphins history to accomplish the feat. Led his 14th career fourth quarter comeback, connecting on a 69-yard pass that was double-lateraled to Kenyan Drake for a game-winning touchdown on the final play of the game known as "The Miami Miracle."

2017 (0/0 - Miami): Missed the entire season after being placed on injured reserve on Aug. 12.

2016 (13/13 - Miami): Started 13 games and completed 261 of 389 passes for 2,995 yards with 19 touchdowns. Produced 39 carries for 164 yards with a touchdown. Was inactive for three games. His 67.1 completion percentage was the second-highest single-season completion percentage in franchise history.

- Against Buffalo (10/23), made good on 15 of 25 passes for 204 yards with a touchdown. Completed a 66-yard touchdown pass to Kenny Stills with 2:24 left to give Miami a two-score lead.
- At Los Angeles Rams (11/20), completed 24 of 34 passes for 172 yards with two touchdowns. Registered two carries for 19 yards. Hit DeVante Parker for a nine-yard touchdown pass to give Miami the lead with 36 seconds left. Marked the 13th come-from-behind win of his career. In Miami's final two drives, completed 12 of 13 passes for 115 yards and two scores. Became the franchise's all-time leading rusher as a quarterback, surpassing Hall of Fame quarterback Bob Griese (994).
- Against San Francisco (11/27), connected on 20 of 30 passes for 285 yards with three touchdowns for a 130.6 passer rating.
- At Pittsburgh (1/8), was inactive for the Wild Card matchup.

2015 (16/16 - Miami): Started all 16 games and completed 363 of 586 passes for 4,208 yards with 24 touchdowns. Set a then NFL record with 25 consecutive completions on Oct. 18 (at Tennessee) and Oct. 25 (vs. Houston). His 4,208 passing yards was the fifth-highest single-season total in team history and most by a Dolphins quarterback other than Dan Marino. His 24 touchdown passes marked the third straight season he passed for 20 or more touchdowns, joining Marino as the only Dolphins quarterback to accomplish the feat.

- At Jacksonville (9/20), connected on 30 of 44 passes for 359 yards with two touchdowns for a 108.0 passer rating.
- Against Buffalo (9/27), completed 26 of 49 passes for 297 yards and two touchdowns. Set a team record with 160 consecutive passes without an interception, breaking Dan Marino's mark.
- Against Houston (10/25), named AFC Offensive Player of the Week and FedEx Air NFL Player of the Week by completing 18 of 19 passes for 282 yards with four touchdowns for a perfect 158.3 passer rating. His 94.7 completion percentage was a single-game team record. Became the first NFL quarterback since Randall Cunningham in 1998 to complete three 50-yard touchdown passes in the first half of a game.

2014 (16/16 - Miami): Started all 16 games and completed 392 of 590 passes for 4,045 yards with 27 touchdowns for a 92.8 passer rating. Registered 56 carries for 311 yards with a touchdown. His 392 completions were the most in team history and his 590 pass attempts were the fourthmost in team history. Completed 70 percent of passes in five consecutive games (Nov. 2 to Dec. 1), setting a team record. His 27 touchdown passes were the sixth-most in team history and the most by anyone other than Dan Marino.

- Against San Diego (11/2), connected on 24 of 34 passes for 288 yards with three touchdowns for a season-high 125.6 passer rating.
- At N.Y. Jets (12/1), completed 25 of 35 passes for 235 yards. Engineered a game-winning drive that led to a 26-yard field goal with 1:57 left to give Miami the 16-13 victory.
- Against Minnesota (12/21), connected on 35 of 47 passes for 396 yards with four touchdowns for a 118.8 passer rating. His 396 passing yards

marked the eighth 300-yard game of his career, moving him into second • Majored in biology at Texas A&M. place in team history in the category.

2013 (16/16 - Miami): Started all 16 games and completed 355 of 588 passes for 3,913 yards with 24 touchdowns for an 81.7 passer rating. Tallied 40 carries for 238 yards with a touchdown.

- At Atlanta (9/22), completed 24 of 35 passes for 236 yards with two touchdowns. Led the team on a 13-play, 75-yard drive that culminated in a one-yard touchdown pass to Dion Sims with 38 seconds left to win the game. Completed nine of 12 passes for 69 yards with a touchdown on the game-winning drive.
- At N.Y. Jets (12/1), connected on 28 of 43 passes for 331 yards with two touchdowns. Marked his second consecutive 300-yard passing game, the first back-to-back 300-yard games of his career.
- Against New England (12/15), completed 25 of 37 passes for 312 yards with three touchdowns for a 120.6 passer rating. It was his second straight three plus touchdown performance as he became the first Dolphins quarterback since Dan Marino in 1994 to accomplish the feat. Led the team on a nine-play, 60-yard drive capped off by a 14-yard touchdown pass to Marcus Thigpen with 1:15 left to win the game.
- 2012 (16/16 Miami): Started all 16 games as a rookie and completed 282 of 484 passes for 3,294 yards with 12 touchdowns for a 76.1 passer rating. Carried the ball 49 times for 211 yards and two touchdowns. Set franchise rookie records in completions (282), attempts (484) and passing yards (3,294). His 58.3 completion percentage was second-best among rookies in team history.
- At Houston (9/9), made his NFL debut and his first NFL start and completed 20 of 36 passes for 219 yards. Became the first rookie quarterback in team history to start a season opener.
- Against Oakland (9/16), collected his first win by completing 18 of 30 passes for 200 yards and a touchdown. Scored his first NFL rushing touchdown with a two-yard run in the first quarter. Threw his first NFL touchdown with a 14-yard pass to Anthony Fasano in the fourth guarter.
- At Arizona (9/30), connected on 26 of 41 passes for 431 yards with a touchdown. His 26 completions were the most in team history by a rookie and his 431 passing yards was the third-highest single-game total by a rookie in NFL history, the most by a rookie in Dolphins history and tied for the sixth-most in any game in team history.

COLLEGE:

- Was a four-year letterman (2008-11) and two-year starter as a quarterback and wide receiver at Texas A&M.
- Played in 50 games with 25 starts and completed 484 of 774 passes for 5,450 yards with 42 touchdowns. Hauled in 112 receptions for 1,596 yards with 10 touchdowns. Rushed 115 times for 369 yards with five touchdowns.
- Started 19 games at quarterback and six contests at wide receiver, while playing both quarterback and wide receiver in five games.
- As a senior (2011), started all 13 games and completed 327 of 531 passes for 3,744 yards and 29 touchdowns. Notched 58 carries for 306 yards and four touchdowns.
- · In his final collegiate campaign, was named honorable mention All-American, a finalist for the Johnny Unitas Golden Arm Award (nation's top quarterback), a semifinalist for the Davey O'Brien Award (nation's top quarterback) and a finalist for the William V. Campbell Trophy (nation's best scholar-athlete).
- · As a junior (2010), played in all 13 games with six starts at quarterback and connected on 152 of 234 passes for 1,638 yards and 13 touchdowns. As a wide receiver registered 11 receptions for 143 yards with a touchdown. Rushed 51 times for 76 yards and a score. Saw action at wide receiver for the first seven games of the season. Took over starting quarterback duties for the final six games and posted a 5-1 record.
- · As a sophomore (2009), played in all 13 games and was named honorable mention All-Big 12. Collected 46 receptions for 609 yards and four touchdowns. Completed four of eight passes for 60 yards. Notched four carries for minus five yards.
- As a redshirt freshman (2008), played in 11 games with six starts at wide receiver. Battled for the starting quarterback spot in camp but moved to receiver at the start of the season. Tallied 55 receptions for 844 yards with five touchdowns. Completed his only pass for eight yards. Notched two carries for minus eight yards. His 55 receptions, 844 receiving yards and five receiving touchdowns were school freshman records. Received honorable mention Freshman All-American honors and was voted school's offensive MVP by his teammates.
- Redshirted in 2007.

PERSONAL .

- Married to Lauren and the couple has two children.
- · Attended Big Spring (Texas) High School and played defensive back, punter, wide receiver and quarterback.
- As a senior (2006), passed for 1,258 yards and rushed for 617 yards. Hauled in three receptions for 62 yards. Posted a 39.2-yard punt return average. Received first-team All-CIF honors.
- As a junior (2005), notched 62 receptions for 1,500 yards and 17 touchdowns.
- Also lettered in basketball, baseball, golf and track and field.
- · Follow Tannehill on Twitter at @ryantannehill1.
- Follow Tannehill on Instagram at @rtannehill17.
- Born Ryan Timothy Tannehill on July 27, 1988 in Lubbock, Texas.

							RY	ΆN	TAN	INE	НЩ	L'S	GA	ME	-BY-	GAI	ME					
2012 Mia	mi Do	olnhins						ASSING										USHING			COMBINE	ED RUSH + PASS
Date		Opp	W/L	P/S	Att	Cmp	Pct		/ds/Att	TD	Int	Lq	Sk	Lst	Rating	Att	Yds	Ava	La	TD	Yards	Touchdowns
Sept 9	@	Hou	L	S	36	20	55.6	219	6.1	0	3	34	2	20	39.0	3	-4	-1.3	-9	0	215	roudiludillo
Sept 16	0	Oak	W	S	30	18	60.0	200	6.7	1	0	25	1	11	91.0	3	14	4.7	13	1	214	2r. 14
Sept 23		NYJ	ï	S	36	16	44.4	196	5.4	0	1	41	0	0	50.2	3	3	1.0	5	0	199	-1, 11
Sept 30	@	Ari	ī	S	41	26	63.4	431	10.5	1	2	80t	4	37	86.5	1	0	0.0	0	0	431	80
Oct 7	@	Cin	W	S	26	17	65.4	223	8.6	0	0	30	2	12	92.3	4	-4	-1.0	-1	0	219	00
Oct 14	•	StL	W	S	29	21	72.4	185	6.4	2	0	29t	3	29	112.0	4	16	4.0	10	0	201	29, 1
Oct 28	@	NYJ	W	S	5	2	40.0	18	3.6	0	0	12	1	9	50.4	0	0	0.0	-	0	18	20, 1
Nov 4	@	Ind	ï	S	38	22	57.9	290	7.6	1	0	35	2	9	90.9	1	-1	-1.0	-1	0	289	31
Nov 11	•	Ten	ī	S	39	23	59.0	217	5.6	0	3	17	1	8	42.4	1	-1	-1.0	-1	0	216	01
Nov 15	@	Buf	ī	S	28	14	50.0	141	5.0	1	2	19	3	17	46.9	1	7	7.0	7	0	148	2
Nov 25	<u> </u>	Sea	W	S	26	18	69.2	253	9.7	1	1	39	1	7	97.1	4	33	8.3	19	0	286	29
Dec 2		NE	1	S	29	13	44.8	186	6.4	0	0	28	3	10	66.2	5	19	3.8	9	1	205	2r
Dec 9	@	SF	Ī	S	33	17	51.5	150	4.5	1	0	28	2	17	74.1	3	25	8.3	20	0	175	3
Dec 16	•	Jax	W	S	28	22	78.6	220	7.9	2	0	37	1	11	123.2	8	52	6.5	30	0	272	4. 2
Dec 10		Buf	W	S	25	13	52.0	130	5.2	2	0	30	2	11	93.8	6	44	7.3	31	0	174	17, 12
Dec 30	@	NE	I	S	35	20	57.1	235	6.7	0	1	22	7	26	65.8	2	8	4.0	8	0	243	17, 12
Totals	•	INL	7-9	16/16	484	282	58.3	3.294	6.8	12	13	80t	35	234	76.1	49	211	4.3	31	2	3,505	
Totalo			. •	10/10		202	00.0	0,20 .	0.0			•••	•						٠.	-	, 0,000	
2013 Mia	mi Do	olphins					Р	ASSING									R	USHING			COMBINE	ED RUSH + PASS
Date		Opp	W/L	P/S	Att	Cmp	Pct	Yds \	/ds/Att	TD	Int	Lq	Sk	Lst	Rating	Att	Yds	Avq	Lq	TD	Yards	Touchdowns
Sept 8	@	Cle	W	S	38	24	63.2	272	7.2	1	1	34t	4	17	82.3	5	3	0.6	3	0	275	34
Sept 15	@	Ind	W	S	34	23	67.6	319	9.4	1	0	67	5	22	107.4	4	1	0.3	2	0	320	18
Sept 22		Atl	W	S	35	24	68.6	236	6.7	2	1	21	5	41	94.5	2	7	3.5	8	0	243	18, 1
Sept 30	@	NO	L	S	35	22	62.9	249	7.1	1	3	50	4	33	57.9	4	48	12.0	26	0	297	3
Oct 6		Bal	L	S	40	21	52.5	307	7.7	1	0	49	6	35	86.1	2	6	3.0	6	0	313	9
Oct 20		Buf	L	S	37	19	51.4	194	5.2	3	2	46	2	21	71.2	3	5	1.7	3	0	199	7, 13, 4
Oct 27	@	NE	L	S	42	22	52.4	192	4.6	2	2	25	6	47	60.8	1	12	12.0	12	0	204	4, 5
Oct 31		Cin	W	S	28	20	71.4	208	7.4	0	0	40	3	20	92.6	1	1	1.0	1	1	209	1r
Nov 11	@	TB	L	S	42	27	64.3	229	5.5	2	1	19t	2	18	84.3	1	2	2.0	2	0	231	6, 19
Nov 17		SD	W	S	35	22	62.9	268	7.7	1	1	39t	4	29	84.0	4	21	5.3	10	0	289	39
Nov 24		Car	L	S	42	28	66.7	310	7.4	1	1	57	3	30	86.4	4	36	9.0	19	0	346	53
Dec 1	@	NYJ	W	S	43	28	65.1	331	7.7	2	1	31t	1	3	94.2	3	22	7.3	18	0	353	31, 28
Dec 8	@	Pit	W	S	33	20	60.6	200	6.1	3	1	40	2	14	95.5	3	56	18.7	48	0	256	6, 4, 12
Dec 15		NE	W	S	37	25	67.6	312	8.4	3	0	39t	4	23	120.6	1	-1	-1.0	-1	0	311	39, 2, 14
Dec 22	@	Buf	L	S	27	10	37.0	82	3.0	0	0	13	7	46	45.6	0	0	0.0	-	0	82	, ,
	_	NYJ	ī	Š	40	20	50.0	204	5.1	1	3		0			2	19	9.5	20	0	223	5
Dec 29		INIJ	L	J	TU	20	JU.U	204	J. I	- 1	3	25	U	0	42.1	4	13	3.0	20	U	223	j j
		INTJ	8-8	16/16	588	355	60.4	3,913	6.7	24	17	67	58	399	81.7	40	238	6.0	48	1	4,151	5

						RY	ΆN	TAP	NNE	HIL	L'S	GA	ME	-BY	-GAI	ИE	CO	NT.				
2014 Miami	i Do	Inhine						ASSING										USHING			COMBINED	RUSH + PASS
Date	טע ו	Opp	W/L	P/S	Att	Cmp	Pct		Yds/Att	TD	Int	Lg	Sk	Lst	Rating	Att	Yds	Avg	Lg	TD	Yards	Touchdowns
Sept 7		NE	W	S	32	18	56.3	178	5.6	2	1	24	1	9	79.9	3	-2	-0.7	0	0	176	4, 14
	@	Buf	L	S	49	31	63.3	241	4.9	1	1	18	4	31	73.6	4	11	2.8	6	0	252	7
Sept 21	_	KC	L	S	43	21	48.8	205	4.8	1	0	30	4	14	70.4	1	9	9.0	9	0	214	1
	@	Oak	W	S	31	23	74.2	278	9.0	2	1	35	0	0	109.3	5	35	7.0	18	0	313	13, 18
Oct 12 Oct 19 (@	GB Chi	L W	S S	31 32	20 25	64.5 78.1	244 277	7.9 8.7	2	2	25 26	1	7 21	83.3 123.6	3 6	49 48	16.3 8.0	40 30	0	293 325	11, 5 13, 10
	@	Jax	W	S	29	16	55.2	196	6.8	1	1	50	3	18	73.3	5	48	9.6	30	0	244	3
Nov 2	0	SD	W	S	34	24	70.6	288	8.5	3	0	38	0	0	125.6	4	47	11.8	22	0	335	6, 21, 14
Nov 9	@	Det	L	S	38	27	71.1	207	5.4	1	1	20	3	29	81.8	2	0	0.0	3	0	207	3
Nov 13		Buf	W	S	34	26	76.5	240	7.1	2	0	32	5	35	114.8	4	16	4.0	15	0	256	7, 8
	@	Den	L	S	36	26	72.2	228	6.3	3	1	21	1	12	104.9	4	15	3.8	8	1	243	1r, 10, 5, 1
	@	NYJ Bal	W L	S S	35 33	25 23	71.4 69.7	235 227	6.7 6.9	0	1 0	25 27	2 6	18 41	77.7 98.9	4 2	13 6	3.3 3.0	10 7	0	248	3
Dec 7 Dec 14 (@	NE	Ĺ	S	47	29	61.7	346	7.4	1	2	50	4	38	73.5	3	21	7.0	15	0	367	32
Dec 21	•	Min	W	S	47	35	74.5	396	8.4	4	1	41	1	13	118.8	6	-5	-0.8	5	0	391	14, 16, 7, 3
Dec 28		NYJ	L	S	39	23	59.0	259	6.6	1	0	33	7	51	87.4	0	0	0.0	-	0	259	23
Totals			8-8	16/16	590	392	66.4	4,045	6.9	27	12	50	46	337	92.8	56	311	5.6	40	1	4,356	
2045 14:	i De	lnhin-					-	V COINO										пешио			COMBINES	DIIGH - DACC
2015 Miami Date	ı D0	Opp Opp	W/L	P/S	Att	Cmp	Pct	ASSING	Yds/Att	TD	Int	Ια	Sk	Lst	Rating	Att	R Yds	USHING Avg	۱n	TD	Yards	RUSH + PASS Touchdowns
	@	Was	W	S S	34	22	64.7	226	6.6	<u>טו</u> 1	0	Lg 27	3 3	44	93.5	3	7	2.3	Lg 5	0	233	3
	@	Jax	Ĺ	S	44	30	68.2	359	8.2	2	0	48	2	15	108.0	3	17	5.7	9	0	376	10, 5
Sept 27		Buf	L	S	49	26	53.1	297	6.1	2	3	46t	2	8	59.7	1	-1	-1.0	-1	0	296	21, 46
Oct 4		NYJ	L	S	44	19	43.2	198	4.5	2	2	42	3	31	53.0	1	4	4.0	4	0	202	8, 10
	@	Ten	W	S	29	22	75.9	266	9.2	2	2	38	2	12	97.8	2	14	7.0	10	0	280	2, 12
Oct 25	@	Hou	W	S	19	18	94.7	282	14.8	4	0	54t	4	41	158.3	1	3 -1	3.0	3	0	285	53, 50, 10, 54
	@ @	NE Buf	L	S S	44 35	28 26	63.6 74.3	300 307	6.8 8.8	0	2	29 46	5 2	45 27	64.6 100.5	2 2	3	-0.5 1.5	0	0	299 310	
	@	Phi	W	S	36	21	58.3	217	6.0	2	0	43	4	27	94.3	2	-2	-1.0	-1	0	215	13, 4
Nov 22	_	Dal	L	S	24	13	54.2	188	7.8	2	1	47	3	48	90.3	3	13	4.3	7	0	201	12, 29
Nov 29 @	@	NYJ	L	S	58	33	56.9	351	6.1	3	1	40	3	30	84.8	0	0	0.0	-	0	351	5, 5, 33
Dec 6		Bal	W	S	19	9	47.4	86	4.5	1	0	38t	1	4	78.0	1	11	11.0	11	0	97	38
Dec 14	0	NYG	L	S	41	25	61.0	236	5.8	1	0	47t	1	1	85.0	4	24	6.0	12	0	260	47
Dec 20 @ Dec 27	@	SD Ind	L	S S	34 38	20 26	58.8 68.4	216 329	6.4 8.7	0	0 1	35 49	3 6	29 50	77.6 84.2	3	4 28	1.3 28.0	2 28	1	220 357	1r
Jan 3		NE	W	S	38	25	65.8	350	9.2	2	0	49	1	8	112.8	3	17	5.7	19	0	367	15, 2
Totals			6-10	16/16	586	363	61.9	4,208	7.2	24	12	54t	45	420	88.7	32	141	4.4	28	1	4,349	15, _
0040 881							_														004045	BUOU BAGG
2016 Miami Date	ı Do	• .	W/L	P/S	Att	Cmp	Pct	ASSING	Yds/Att	TD	Int	۱a	Sk	Lot	Rating	Att	Yds	USHING	١٨	TD	Yards	RUSH + PASS Touchdowns
Sept 11		Opp Sea	L	S	29	16	55.2	186	6.4	0	Int 0	Lg 50	5 5	26 36	74.8	5	17	Avg 3.4	Lg 11	1	203	2r
Sept 18		NE	Ĺ	S	45	32	71.1	387	8.6	2	2	33	0	0	93.5	6	35	5.8	17	0	422	24.12
Sept 25		Cle	W	S	39	25	64.1	319	8.2	3	2	42t	1	8	93.9	1	2	2.0	2	0	321	26, 42, 10
Sept 29		Cin	L	S	25	15	60.0	189	7.6	1	1	74t	5	29	80.3	0	0	0.0	-	0	189	74
Oct 9		Ten	L	S	18	12	66.7	191	10.6	0	2	58	6	42	62.3	0	0	0.0	-	0	191	
Oct 16 Oct 23		Pit Buf	W	S S	32 25	24 15	75.0 60.0	252 204	7.9 8.2	0	0	53 66t	0	0 6	97.4 99.4	6	3 21	1.5 3.5	4 13	0	255 225	66
Nov 6		NYJ	W	S	25 28	15 17	60.7	149	5.3	1	0	24	1	12	99.4 86.8	2	-3	ა.ა -1.5	-1	0	146	1
Nov 13		SD	W	S	24	17	70.8	240	10.0	2	0	56	1	9	130.6	3	16	5.3	18	0	256	39, 18
Nov 20		LAR	W	S	34	24	70.6	172	5.1	2	1	15	4	30	89.3	2	19	9.5	10	0	191	10, 9
Nov 27		SF	W	S	30	20	66.7	285	9.5	3	0	46	2	22	130.6	6	34	5.7	17	0	319	16, 43, 15
Dec 4		Bal	L	S	40	29	72.5	226	5.7	1	3	26	2	11	63.1	1 1	0	0.0	0	0	226	8
Dec 11 Dec 17 (n n	Ari NYJ	W	S	20	15	75.0	195	9.8	3	1	71	1	11	124.0	5	20	4.0	12	0	215	28, 7, 3
	@ @	Buf	W	IA IA																		
Jan 1	_	NE	L	IA																		
Totals			10-6	13/13	389	261	67.1	2,995	7.7	19	12	74t	29	216	93.5	39	164	4.2	18	1	3,159	
Playoffs	0	D''	,	1.4																		
Jan 8 (@	Pit	0-1	1A 0/0	0	0	0.0	0	0.0	0	0	0	0	0	0.0	0	0	0.0	0	0	0	
iviais			V-1	0/0	U	U	0.0	U	0.0	U	v	U	U	U	0.0		U	0.0	U	U	1 0	
2017 Miami	i Do	•					P	ASSING								1		USHING			COMBINED	RUSH + PASS
Date		Орр	W/L	P/S	Att	Cmp	Pct	Yds '	Yds/Att	TD	Int	Lg	Sk	Lst	Rating	Att	Yds	Avg	Lg	TD	Yards	Touchdowns
Totals			0-0	0/0	0	0	0.0	0	0.0	jured R 0	eserve 0	0	0	0	0.0	0	0	0.0	0	0	0	
IUIAIS			U - U	0/0	U	U	0.0	U	0.0	U	U	U	U	U	0.0	"	U	0.0	U	U	0	

						RY	ΆN	TAN	INE	HIL	L'S	GA	ME	-BY	-GAI	ИE	CO	NT.				
2018 Mia	mi D	olphins					Р	ASSING									RI	USHING			COMBINED	RUSH + PASS
Date		Орр	W/L	P/S	Att	Cmp	Pct		ds/Att	TD	Int	Lg	Sk	Lst	Rating	Att	Yds	Avg	Lg	TD	Yards	Touchdowns
Sept 9		Ten	W	S	28	20	71.4	230	8.2	2	2	75t	1	8	89.9	4	4	1.0	4	0	234	10, 75
Sept 16 Sept 23		NYJ Oak	W	S S	23 23	17 17	73.9 73.9	168 289	7.3 12.6	2	0	29t 74t	4 1	46 9	123.1 155.3	8 3	44 26	5.5 8.7	20 18	0	212 315	29, 19 34, 18, 74
Sept 30		NE	Ľ	S	20	11	55.0	100	5.0	0	1	22	2	19	47.9	1	0	0.0	0	0	100	04, 10, 74
Oct 7		Cin	L	S	35	20	57.1	185	5.3	1	2	22t	3	16	57.4	3	17	5.7	9	0	202	22
Oct 14		Chi	W	IA																		
Oct 21	@	Det	L	IA																		
Oct 25 Nov 4	@	Hou NYJ	L W	IA IA																		
Nov 11	@	GB	Ľ	IA																		
Nov 25		Ind	L	S	25	17	68.0	204	8.2	2	0	74	1	3	119.4	3	14	4.7	9	0	218	33, 74
Dec 2		Buf	W	S	24	16	66.7	137	5.7	3	1	18	3	22	103.6	3	-5	-1.7	-1	0	132	18, 3, 13
Dec 9 Dec 16		NE Min	W L	S S	19 24	14 11	73.7 45.8	265 108	13.9 4.5	3	0	69 18	4 9	36 71	155.2 59.0	1 1	13 1	13.0 1.0	13 1	0	278 109	7, 23, 69
Dec 10		Jax	L	S	22	15	68.2	146	6.6	1	1	31	3	25	82.8	3	22	7.3	12	0	168	4
Dec 30		Buf	Ĺ	S	31	18	58.1	147	4.7	0	2	19	4	24	43.3	2	9	4.5	12	0	156	<u> </u>
Totals			7-9	11/11	274	176	64.2	1,979	7.2	17	9	75t	35	279	92.7	32	145	4.5	20	0	2,124	
2019 Ten	ness	ee Titan	3				Р	ASSING									RI	USHING			COMBINED	RUSH + PASS
Date		Орр	W/L	P/S	Att	Cmp	Pct		'ds/Att	TD	Int	Lg	Sk	Lst	Rating	Att	Yds	Avg	Lg	TD	Yards	Touchdowns
Sept 8	@	Cle	W	р	0	0	-	0	-	0	0	0	0	0	-	2	-2	-1.0	-1	0	-2	
Sept 15 Sept 19	@	Ind Jax	L L	DNP DNP																		
Sept 19	@	Atl	W	DNP																		
Oct 6		Buf	L	DNP																		
Oct 13	@	Den	L	р	16	13	81.3	144	9.0	0	1	25	4	35	78.1	1	6	6.0	6	0	150	
Oct 20 Oct 27		LAC TB	W	S S	29 33	23 21	79.3 63.6	312 193	10.8	2	1 0	38 26	2	17 19	120.1 109.8	5 4	7 -3	1.4 -0.8	6 1	0	319 190	8, 5 5, 6, 8
Nov 3	@	Car	L	S	39	27	69.2	331	5.8 8.5	3 1	2	35	3 4	21	82.3	4	-s 38	9.5	25	1	369	23, 10r
Nov 10	0	KC	W	S	19	13	68.4	181	9.5	2	0	52	4	35	133.9	3	37	12.3	18	0	218	9, 23
Nov 24		Jax	W	S	18	14	77.8	259	14.4	2	0	65t	1	7	155.8	7	40	5.7	21t	2	299	21r, 1, 65, 3r
Dec 1	@	Ind	W	S	22	17	77.3	182	8.3	2	0	40t	6	44	131.3	4	5	1.3	8	0	187	13, 40
Dec 8 Dec 15	@	Oak Hou	W L	S S	27 36	21 22	77.8 61.1	391 279	14.5 7.8	3 2	1 1	91t 60	0 2	0 10	140.4 92.2	3	19 10	4.8 3.3	10 10	0 1	410 289	91, 16, 17 1r, 5
Dec 22		NO	Ĺ	S	27	17	63.0	272	10.1	3	0	41t	5	24	133.6	1	8	8.0	8	0	280	41, 36, 7
Dec 29	@	Hou	W	S	20	13	65.0	198	9.9	2	0	51t	0	0	130.8	5	20	4.0	19	0	218	51, 1
Totals Playoffs			9-7	12/10	286	201	70.3	2,742	9.6	22	6	91t	31	212	117.5	43	185	4.3	25	4	2,927	
Jan 4	@	NE	W	S	15	8	53.3	72	4.8	1	1	22	1	5	61.0	4	11	2.8	5	0	83	12
Jan 11	@	Bal	W	S	14	7	50.0	88	6.3	2	0	45t	1	8	109.5	6	13	2.2	9	1	101	12, 45, 1r
Jan 19 Totals	@	KC	2-1	S 3/3	31 60	21 36	67.7 60.0	209 369	6.7 6.2	2 5	0 1	37 45t	3 5	27 40	108.1 98.5	13	11 35	3.7 2.7	6 9	0 1	220 404	1, 22
Totals			2-1	3/3	00	30	00.0	303	0.2	J	'	401	J	40	30.3	13	33	2.1	3	'	1 404	
2020 Ten	ness			D/C	N 11	C		ASSING	/da/A++	TD	le.4	1	eı.	1 -4	Deti	A 44		USHING	1	TD		RUSH + PASS
Date Sept 14	@	Opp Den	W/L W	P/S S	Att 43	Cmp 29	Pct 67.4	249	'ds/Att 5.8	TD 2	Int 0	Lg 23	Sk 1	Lst 2	Rating 97.9	Att 3	Yds 14	Avg 4.7	Lg 11	TD 0	Yards 263	Touchdowns 1, 1
Sept 20	_	Jax	W	S	24	18	75.0	239	10.0	4	0	63	1	8	145.7	4	12	3.0	8	0	251	13, 9, 4, 18
Sept 27	@	Min	W	S	37	23	62.2	321	8.7	0	1	61	1	11	78.8	4	9	2.3	10	0	330	
Oct 13 Oct 18		Buf	W	S S	28 41	21 30	75.0 73.2	195 366	7.0 8.9	3 4	0 1	20 53	0 2	0 22	129.3 122.6	4 0	42 0	10.5	23	1 0	237 366	16, 10r, 4, 7
Oct 18		Hou Pit	L VV	S	30	30 18	60.0	220	8.9 7.3	2	0	53 73t	2	10	104.9	2	5	2.5	0 4	0	225	7, 6, 22, 7 4,73
Nov 1	@	Cin	Ĺ	S	30	18	60.0	233	7.8	2	1	27	1	10	92.8	2	20	10.0	15	0	253	9, 12
Nov 8		Chi	W	S	21	10	47.6	158	7.5	2	0	40	3	22	104.9	3	3	1.0	5	0	161	40, 2
Nov 12	⋒	Ind Bal	L W	S	27	15	55.6	147	5.4 8.4	1	0	21 50	1	10 16	83.4	2	9	4.5	5	0	156	5 1 14
Nov 22 Nov 29	@	Bal Ind	W	S S	31 22	22 13	71.0 59.1	259 221	8.4 10.0	2	0	50 69t	2	16 1	104.1 108.3	4 2	35 3	8.8 1.5	21 2	1	294 224	1, 14 69, 1r
Dec 6	_	Cle	Ĺ	S	45	29	64.4	389	8.6	3	1	43	3	20	104.8	0	0	-	0	0	389	17, 22, 8
Dec 13	@	Jax	W	S	24	19	79.2	212	8.8	2	0	37t	1	7	131.3	0	0	-	0	0	212	37, 5
Dec 20 Dec 27	@	Det GB	W L	S S	27 24	21 11	77.8 45.8	273 121	10.1 5.0	3 1	0 2	75t 19	1 2	5 17	145.8 40.5	3	21 55	7.0 18.3	17t 45t	2	294 176	75, 17r, 3r, 2, 3 12, 45r
Jan 3	@	Hou	W	S	24 27	18	45.6 66.7	216	8.0	1	0	52	2	12	103.3	7	38	5.4	401 11	2	254	12, 451 4, 5r, 5r
Totals			11-5	16/16	481	315	65.5	3,819	7.9	33	7	75t	24	173	106.5	43	266	6.2	45t	7	4,085	, , , -
Playoffs Jan 10		Bal	ı	S	26	18	69.2	165	6.3	1	1	35	1	7	83.0	2	6	3.0	4	0	171	
Totals		- 01	0-1	1/1	26	18	69.2	165	6.3	1	1	35	1	7	83.0	2	6	3.0	4	0	171	

					RYAI	NAT V	NEHII	LĽS	NFL	ST/	ATIS	TICS						
REGU	JLAR S	EASON				PASSI	NG								RUS	SHING		
Year	Team	GP/GS	Att	Cmp	Pct	Yds	Yd/Att	TD	INT	Lg	Sk	Yds	Rat	Att	Yds	Avg	Lg	TD
2012	MIA	16/16	484	282	58.3	3,294	6.8	12	13	80t	35	234	76.1	49	211	4.3	31	2
2013	MIA	16/16	588	355	60.4	3,913	6.7	24	17	67	58	399	81.7	40	238	6.0	48	1
2014	MIA	16/16	590	392	66.4	4,045	6.9	27	12	50	46	337	92.8	56	311	5.6	40	1
2015	MIA	16/16	586	363	61.9	4,208	7.2	24	12	54t	45	420	88.7	32	141	4.4	28	1
2016	MIA	13/13	389	261	67.1	2,995	7.7	19	12	74t	29	216	93.5	39	164	4.2	18	1
2017	MIA	0/0					lı	njured	Reser	ve								
2018	MIA	11/11	274	176	64.2	1,979	7.2	17	9	75t	35	279	92.7	32	145	4.5	20	0
2019	TEN	12/10	286	201	70.3	2,742	9.6	22	6	91t	31	212	117.5	43	185	4.3	25	4
2020	TEN	16/16	481	315	65.5	3,819	7.9	33	7	75t	24	173	106.5	43	266	6.2	45t	7
NFL 1	Totals	116/114	3,678	2,345	63.8	26,995	7.3	178	88	91t	303	2,270	92.0	334	1,661	5.0	48	17
D = ====	I C				44	CO F 4 / F	(AC). DI	44	20/1	-00)								

Regular Season Career record as starter: 60-54 (.526); Playoffs: 2-2 (.500)

PLAY	OFFS					PASSI	NG								RUS	SHING		
Year	Team	GP/GS	Att	Cmp	Pct	Yds	Yd/Att	TD	INT	Lg	Sk	Yds	Rat	Att	Yds	Avg	Lg	TD
2019	TEN	3/3	60	36	60.0	369	6.2	5	1	45t	5	40	98.5	13	35	2.7	9	1
2020	TEN	1/1	26	18	69.2	165	6.3	1	1	35	1	7	83.0	2	6	3.0	4	0
NFL 1	Totals	4/4	86	54	62.8	534	6.2	6	2	45t	6	47	93.8	15	41	2.7	9	1

Single-Game Highs

Attempts - 58 at N.Y. Jets (11/29/15)

Completions - 35 vs. Minnesota (12/21/14)

Passing Yards - 431 at Arizona (9/30/12)

Touchdown Passes - 4 (Four times, last vs. Houston 10/18/20)

Long Completion - 91t at Oakland (12/8/19)

Completion Percentage - 79.3 vs. L.A. Chargers (10/20/19)

Passer Rating - 155.3 - vs. Oakland (9/23/18)

Rushes - 8 (Twice, last at N.Y. Jets 9/16/18)

Rushing Yards - 56 at Pittsburgh (12/8/13)

Long Rush - 48 at Pittsburgh (12/8/13)

Rushing Touchdowns - 2 (Three times, last at Houston 1/3/21)

Additional Statistics

Receptions - 1 for -4 yards (2014), 1 for 9 yards (2015), 1 for 0 yards (2020)

Tackles - 1 (2012), 2 (2013), 3 (2014), 4 (2015), 1 (2018), 2 (2019) Fumble Recoveries - 1 (2012), 3 (2013), 4 (2014), 5 (2015), 3

(2016), 1 (2019), 3 (2020)

Two-Point Conversions - 1 rush (2019), 1 pass, 1 rush (2020)

Playoff Single-Game Highs

Attempts - 31 at Kansas City (1/19/20)

Completions - 21 at Kansas City (1/19/20)

Passing Yards - 209 at Kansas City (1/19/20)

Touchdown Passes - 2 (Twice, last at Kansas City 1/19/20)

Long Completion - 45t at Baltimore (1/11/20)

Rushes - 6 at Baltimore (1/11/20)


Rushing Yards - 13 at Baltimore (1/11/20)

Long Rush - 9 at Baltimore (1/11/20)

Rushing Touchdowns - 1 at Baltimore (1/11/20)

Additional Playoff Statistics

Fumble Recoveries - 1 (2019)



93 TART

DEFENSIVE TACKLE • 6'2" • 304 LBS • COLLEGE: FLORIDA INTERNATIONAL ACQUIRED: FREE AGENT - 2020 • NFL EXPERIENCE (NFL/TITANS): 2/2

HOMETOWN: PHILADELPHIA, PA.

GAMES PLAYED/GAMES STARTED: 7/1 (PLAYOFFS: 0/0)

PRO: The Titans signed Teair Tart (first name pronounced "tee-AIR") as a rookie free agent following the 2020 NFL Draft. He registered seven total games played with one start during his rookie campaign. The 6-foot-2-inch, 304-pounder appeared in 23 games with 10 starts over two seasons at Florida International (2018-19), and totaled 51 tackles, 19.0 tackles for loss, six sacks, one pass defensed, five quarterback pressures and two forced fumbles.

TITANS TIDBITS:

- Tart traveled an unlikely road to the NFL. He played two years of high school basketball in his hometown of Philadelphia, Pa., at Palmer Leadership Learning Partners Charter School—a school that did not have a football program. Prior to his junior year, West Philadelphia High School's defensive coordinator, Karl Patrick, saw Tart playing in a basketball tournament and eventually convinced him to transfer and begin playing football for the first time in his life. Two years later, Tart continued his football career at ASA College in New York but left six games into his first season after an older brother, Rasheed Spencer, was tragically killed in a motorcycle accident. Time passed, and Tart headed to Valley Forge (Pa.) Military Academy, followed by stops at East Mississippi Community College and Ellsworth (lowa) Community College before finding a home for his final two collegiate campaigns at Florida International.
- Tart is the second youngest of 11 children in his family.

CAREER TRANSACTIONS:

- The Philadelphia, Pa., native was signed by the Titans as a rookie free agent on May 7, 2020.
- Waived by the Titans on Sept. 5, 2020 and signed to the practice squad a day later.
- Signed by the Titans to their active roster from the practice squad on Nov.
 7, 2020.

SEASON RECAPS:

2020 (7/1, 0/0): Played in seven games with one start at defensive end as a rookie and registered five tackles, two quarterback pressures, a stop for loss and a pass defensed. Was suspended by the league for one contest. Missed two games, including the postseason contest while on the reserve/COVID-19 list. Spent the first seven weeks of the season on the team's practice squad. Tied for the team lead in passes defensed once in 2020 (vs. IND). Made his NFL debut against Chicago (11/8/20). Made his first career NFL start on the defensive front at Green Bay (12/27/20).

- Against Chicago (11/8), saw action in his first NFL contest as a reserve at defensive tackle and tallied a quarterback pressure.
- Against Indianapolis (11/12), played as a reserve at defensive tackle and collected a pass defensed. Tipped a pass intended for Nyheim Hines at the line of scrimmage in the second quarter.
- At Indianapolis (11/29), played as a reserve at defensive tackle and recorded a tackle and a quarterback pressure. Shot through the line and dropped Nyheim Hines for no gain on a rush off right tackle in the fourth quarter.
- Against Detroit (12/20), played as a reserve on the defensive front and produced a tackle for loss. Stuffed Matthew Stafford for a one-yard loss after a botched shotgun snap in the fourth quarter.
- At Green Bay (12/27), made his first career NFL start at defensive end and registered two tackles. Combined with Matt Dickerson to stop Aaron Jones for no gain on a rush off right guard in the third stanza.

COLLEGE:


- Appeared in 23 games with 10 starts over two seasons at Florida International and totaled 51 tackles, 19.0 tackles for loss, six sacks, one pass defensed, five quarterback pressures and two forced fumbles. Played at Ellsworth (lowa) Community College in 2017 and ASA (N.Y.) College in 2016
- As a senior (2019), appeared in 11 games and made eight starts. Tallied 32 tackles, a team-leading 12.0 tackles for loss, two sacks and one forced fumble.
- As a junior (2018), saw action in 12 games and made two starts. Posted 19 tackles, a team-high-tying seven tackles for loss, a team-leading four sacks, one pass defensed and one forced fumble.
- As a sophomore (2017), appeared in two games for Ellsworth (lowa)
 Community College and tallied five tackles, two tackles for loss and a sack.
- As a freshman (2016), saw action in six games for ASA (N.Y.) College and amassed 12 tackles, 7.5 tackles for loss and five sacks.
- Graduated from Florida International in December 2019 with a degree in liberal studies.

PERSONAL:

- Attended West Philadelphia (Pa.) High School where he was a first team All-Public and second team Daily News All-City Selection in 2014.
- Played offensive and defensive line and helped guide his team to its first PIAA 3A title.
- Son of Louise and Gary Spencer.
- Follow Tart on Instagram @teair215 and on Twitter @speedboy_te715.
- Born Teair Tart on Feb. 28, 1997 in Philadelphia, Pa.

								T	EA	(L	R II	A	₹Τ	"§		DE		ΕN	SIVI	E G/	AN	IE-	B	Y- (ÀÆ	M	E										
2020 Ten	nessee	Titan	S																Dec 6	Cle	L	р	0	0	0	0.0	0.0	0	0	0	0	0	0	0 0) 0	(j
Date	Opp		P/S	Tot S	Solo	Asst	Sk	- Yds	QBP	TFL	Int -	Yds -	TD	PD	FF	FR - ۱	ds S	SpT	Dec 13	@ Jax	WS	SUS															
Sept 14	@ Den		PS																Dec 20	Det	W	p	1	1	0	0.0	0.0	0	1	0	0	0	0	0 0	0	()
Sept 20	Jax	W	PS																Dec 27	@ GB	L	S	2	0	2	0.0	0.0	0	0	0	0	0	0	0 0	0	()
Sept 27	@ Min	W	PS																Jan 3	@ Hou	W	R/C															
Oct 13	Buf	W	PS																Totals		11-5	7/1	5	2	3	0.0	0.0	2	1	0	0	0	1	0 0	0	()
Oct 18	Hou	W	PS																Playoffs																		
Oct 25	Pit	L	PS																Jan 10	Bal	L	R/C															
Nov 1	@ Cin	L	PS																Totals		0-1	0/0	0	0	0	0.0	0.0	0	0	0	0	0	0	0 0	0	(j
Nov 8	Chi	W	р	0	0	0	0.0	0.0	1	0	0	0	0	0	0	0	0	0	1																		
Nov 12	Ind	L	р	0	0	0	0.0	0.0	0	0	0	0	0	1	0	0	0	0	1																		
Nov 22	@ Bal	W	р	1	0	1	0.0	0.0	0	0	0	0	0	0	0	0	0	0	1																		
Nov 29	@ Ind	W	p	1	1	0	0.0	0.0	1	0	0	0	0	0	0	0	0	0	1																		
																			I																		

<u>Year</u> 2020	Team Tennessee	GP 7	GS 1																
		7	1				Sk	Yds	QBP	TFL					PD				SpT
NFL T	otals	7		5	2	3	0.0	0.0	2	1	0	0	0	0	1	0	0	0	0
NFL Totals 7 1 5 2 3 0.0 0.0 2 1 0 0 0 1 0 0 0 0														0					
PLAYOFFS TACKLES INTERCEPTIONS FUMBLES Year Team GP GS Tot Solo Asst Sk Vds ORP TELL No. Vds Lg TD PD LEE EP Vds SpT																			
Year	Team	GP	GS	Tot	Solo	Asst	Sk	Yds	QBP	TFL	No	Yds	Lg	TD	PD	FF	FR	Yds	SpT
2020	Tennessee	0	0	0	0	0	0.0	0.0	0	0	0	0	0	0	0	0	0	0	0
NFL T	otals	0	0	0	0	0	0.0	0.0	0	0	0	0	0	0	0	0	0	0	0
2020 Tennessee 0 0 0 0 0 0.0 0.0 0 0 0 0 0 0 0 0 0 0																			



99 RASHAD WEAVER

OUTSIDE LINEBACKER • 6'4" • 259 LBS • COLLEGE: PITTSBURGH ACQUIRED: 4TH ROUND - 2021 • NFL EXPERIENCE (NFL/TITANS): ROOKIE

HOMETOWN: FORT LAUDERDALE, FLA.

GAMES PLAYED/GAMES STARTED: 0/0 (PLAYOFFS: 0/0)



PRO: The Titans selected Rashad Weaver in the fourth round of the 2021 NFL Draft. The 6-foot-4-inch, 259-pound defender is capable of causing disruption in both the run and pass game, and displays a high motor and good length at the position. The Fort Lauderdale, Fla., native was a consensus All-American, a Bednarik Award semifinalist, and earned first-team All-ACC honors as a senior in 2020 after totaling 35 tackles, 14.5 tackles for loss, 7.5 sacks, 12 quarterback pressures, three forced fumbles and a fumble recovery in nine games. In four seasons at Pittsburgh, Weaver's career totals include 110 tackles, 34.5 tackles for loss, 17.0 sacks, nine passes defensed, 28 quarterback pressures, five forced fumbles and four fumble recoveries.

CAREER HIGHLIGHTS:

- In 2020, Weaver was named a consensus All-American after garnering first-team All-America honors from four of the NCAA's recognized selectors: Associated Press, American Football Coaches Association, Football Writers Association of America and Walter Camp Football Foundation. He was the 52nd consensus All-American in school history and the first Pitt defensive player to earn that distinction since Aaron Donald in 2013.
- As a senior in 2020, Weaver was a Bednarik Award semifinalist, earned All-ACC honors, and was awarded first-team All-America recognition by CBS Sports, ESPN, Phil Steele and Pro Football Focus after tallying 35 tackles, 14.5 tackles for loss, 7.5 sacks, three forced fumbles and a fumble recovery in nine games.
- In 2018, Weaver led Pitt in sacks (6.5), tackles for loss (14), and fumble recoveries (three). He tied for the ACC lead and ranked sixth nationally in fumble recoveries.

TITANS TIDBITS:

- Prior to being drafted by the Titans, Weaver was introduced to future teammate and fellow pass rusher Bud Dupree. The pair share a financial advisor and were able to form a relationship in Arizona while training at the same facility and discussed ACL recovery.
- Weaver lists rehabbing a torn ACL during the pandemic as the biggest challenge he has had to overcome in his football career. He worked on 'staying focused even not knowing if there was going to be a season and even just finding locations to do my rehab work when everything shut down.'
- He was a member of Pitt's prestigious Blue & Gold Society, an undergraduate organization composed of top students who serve as ambassadors for the university and Pitt Alumni Association.
- Prior to the NFL Draft, Weaver trained in the martial art of Krav Maga.
- Weaver's grandmother has battled multiple sclerosis since he was in a middle school.
- While at Pitt, Weaver participated in the Leukemia & Lymphoma Society's Race to Anyplace Fundraiser with the same girl, Lili, for three consecutive years. Weaver and Lili struck up a friendship and are frequently in touch.
- Weaver and his best friend started a clothing line called Dreams to Reality which can be found on Instagram @d2r.shop.
- Weaver grew up in Indiana but moved to Florida prior to his sophomore year of high school. He wore No. 17 because he played quarterback and wanted a number right before Peyton Manning's No. 18. Weaver circled back to No. 17 in college, and 'I thought it was a cool number for an edge rusher.'

CAREER TRANSACTIONS:

• The Fort Lauderdale, Fla., native was selected by the Titans in the fourth

round (135th overall) of the 2021 NFL Draft.

COLLEGE

• In four seasons at Pittsburgh (2017-20), Weaver appeared in 35 games with 28 starts. He tallied 110 tackles, 34.5 tackles for loss, 17.0 sacks, nine passes defensed, 28 quarterback pressures, five forced fumbles and four fumble recoveries.

AS A SENIOR (2020), started nine games and totaled 35 tackles, 14.5 tackles for loss, 7.5 sacks, 12 quarterback pressures, two passes defensed, three forced fumbles and one fumble recovery. Named a consensus All-American after garnering first-team All-America honors from four of the NCAA's recognized selectors: Associated Press, American Football Coaches Association, Football Writers Association of America and Walter Camp Football Foundation. Also earned first-team All-America recognition by CBS Sports, ESPN, Phil Steele and Pro Football Focus. Awarded first team All-ACC honors and was a semifinalist for the Bednarik Award.

- Against Syracuse (9/19), posted seven tackles, three stops for loss and two sacks in his first game since 2018. Named ACC Defensive Lineman of the Week
- At Clemson (11/28), tallied five tackles, two stops for loss, two sacks, two quarterback pressures and one forced fumble. His second sack of Clemson quarterback Trevor Lawrence forced a fumble that was recovered by Pitt.

AS A JUNIOR (2019), suffered a season-ending injury during training camp.

AS A SOPHOMORE (2018), started all 14 games at defensive end and amassed 47 tackles, 14.0 tackles for loss, 6.5 sacks, 10 quarterback pressures, four passes defensed, two forced fumbles and three fumble recoveries. Led the team in tackles for loss, sacks, and fumble recoveries. Tied for the ACC lead and ranked sixth nationally in fumble recoveries.

- Against Penn State (9/8), collected four tackles, 1.5 tackles for loss, one forced fumble and two fumble recoveries.
- At Virginia (11/2), posted four tackles, 2.5 tackles for loss and one sack.

AS A REDSHIRT FRESHMAN (2017), saw action in all 12 games and made five starts. Tallied 28 tackles, six tackles for loss, three sacks, six quarterback pressures and three passes defensed.

- Redshirted in 2016.
- Graduated from Pittsburgh in 2020 with a degree in finance and business information systems.

PERSONAL:

- Attended Cooper City (Fla.) High School where he was a two-way player at defensive end and tight end and an all-county selection. Compiled 65 tackles, seven sacks, one pick-six, six passes defensed, two forced fumbles, two blocked field goals and two blocked punts.
- Selected to play in the Broward County All-Star Classic and the Florida Athletic Coaches Association North vs. South All-Star Classic.
- Also participated in basketball and was a three-year starter. He played center and power forward.
- Son of Autumn DeLaPorte and Nevin Weaver.
- · Has two sisters.
- Follow Weaver on Twitter and Instagram @RashadWeaver.
- Born Rashad Capone Weaver on Nov. 10, 1997 in Marion, Ind.

				RAS	HAE) WE	AVE	R'S	COI	LLEG	ES	TAT	STI	CS					
REGUI	LAR SEASON			TAC	KLES						INT	ERCE	PTIO	NS		FUN	/IBLE	S	
Year	Team	GP	GS	Tot	Solo	Asst	Sk	Yds	QBP	TFL	No	Yds	Lg	TD	PD	FF	FR	Yds	
2017	Pittsburgh	12	5	28	17	11	3.0	12.0	6	6.0	0	0	0	0	3	0	0	0	
2018	Pittsburgh	14	14	47	31	16	6.5	37.0	10	14.0	0	0	0	0	4	2	3	20	
2020	Pittsburgh	9	9	35	19	16	7.5	36.0	12	14.5	0	0	0	0	2	3	1	5	
Totals		35	28	110	67	43	17.0	85.0	28	34.5	0	0	0	0	9	5	4	25	


<u>Single-Game Highs</u> Tackles - 8 at Syracuse (10/7/17)

Tackle For Loss - 3 vs. Syracuse (9/19/20)

Sacks - 2 (Twice, last at Clemson 11/28/20)

Quarterback Pressures - 4 vs. North Carolina State (10/3/20) Passes Defensed - 2 (Three times, last at Miami (Fla.) 10/17/20) Forced Fumbles - 1 (Five times, last at Clemson 11/28/20)

Fumble Recoveries - 2 vs. Penn State (9/8/18)



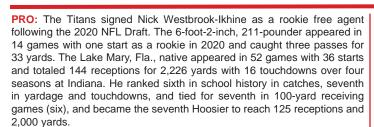
5 WESTBROOK-IKHINE

WIDE RECEIVER • 6'2" • 211 LBS • COLLEGE: INDIANA

ACQUIRED: FREE AGENT - 2020 • NFL EXPERIENCE (NFL/TITANS): 2/2

HOMETOWN: LAKE MARY, FLA.

GAMES PLAYED/GAMES STARTED: 14/1 (PLAYOFFS: 1/0)



CAREER HIGHLIGHTS:

 As a rookie in 2020, Westbrook-Ikhine saw action in 14 games with one start and collected three receptions for 33 yards.

CAREER TRANSACTIONS:

- The Lake Mary, Fla., native was signed by the Titans as a rookie free agent on May 7, 2020.
- Waived by the Titans on Sept. 5, 2020 and signed to the practice squad a day later.
- Activated from the practice squad to the active roster standard elevation on Sept. 14, 2020.
- Signed by the Titans from the practice squad to the active roster on Sept. 16, 2020.

SEASON RECAPS:

2020 (14/1, 1/0): Appeared in 14 games with one start at wide receiver as a rookie and caught three passes for 33 yards. Collected two special teams tackles on coverage units. Was inactive for two games. Saw action as a reserve in the postseason contest and caught two passes for 17 yards and led the team with a special teams tackle. Led or tied for the team lead in special teams tackles twice in 2020 (at HOU, vs. BAL). Made his NFL debut against Jacksonville (9/20/20). Made his first career start against Houston (10/18/20).

- Against Jacksonville (9/20), played as a reserve on special teams and at wide receiver in his first NFL contest.
- Against Buffalo (10/13), played significant snaps as a reserve at wide receiver and notched his first career NFL reception for seven yards.
- Against Houston (10/18), made his first career start at wide receiver and hauled in a two-point conversion in the fourth quarter. Increased the Titans' lead to 29-23 with a two-point conversion grab in the back of the endzone in the fourth quarter.
- At Baltimore (11/22), played as a reserve on special teams and caught one pass from Logan Woodside for seven yards on a fake punt in the second quarter.
- Against Detroit (12/20), played as a reserve on special teams. Notched a tackle on defense and a special teams stop on coverage units. Raced down the field as a gunner and stonewalled Jamal Agnew for a one-yard loss on a punt return in the third quarter. Sniffed out a fake punt and stuffed C.J. Moore one yard short of the first down in the fourth quarter.
- At Green Bay (12/27), saw action as a reserve at wide receiver and on special teams. Hauled in one pass for 19 yards.
- At Houston (1/3), played as a reserve at wide receiver and on special teams in the Titans' division-clinching victory. Notched a special teams tackle on coverage units.
- Against Baltimore (1/10), saw action as a reserve at wide receiver and caught two passes for 17 yards in his postseason debut. Registered a special teams tackle on coverage units.

COLLEGE:

- Appeared 52 games with 36 starts and totaled 144 receptions for 2,226 yards with 16 touchdowns over four seasons at Indiana. Ranked sixth in school history in catches, seventh in yardage and touchdowns, and tied for seventh in 100-yard receiving games (six). Became the seventh Hoosier to reach 125 receptions and 2,000 yards.
- As a senior (2019), appeared in all 13 games and made 12 starts. Caught 42 passes for 572 yards and a team-high five touchdowns. Named as a William V. Campbell Trophy semifinalist.
- As a redshirt junior (2018), started all 12 games and made 42 catches for a team-leading 590 yards and four touchdowns. Named to the Biletnikoff Award Watch List.
- As a junior (2017), received a medical redshirt after suffering a seasonending injury in the season opener.
- As a sophomore (2016), saw action in all 13 games and made 12 starts.
 Made 54 receptions for 995 yards and six touchdowns, all of which were career-high marks. His 995 yards led the team and ranked seventh on Indiana's single-season list.
- As a freshman (2015), appeared in all 13 games and made six receptions for 69 yards and one touchdown.
- Graduated in December 2019 with a business marketing degree from Indiana.

PERSONAL:

- Attended Lake Mary (Fla.) High School where he was named first team all-state, all-district and All-Central Florida as a senior after he recorded 84 receptions for 1,853 yards and 21 touchdowns.
- · Caught 52 passes for 826 yards and 13 scores as a junior.
- · Also lettered in track and field and lacrosse.
- · Son of Amy and Jeff Nickel.
- Follow Westbrook-Ikhine on Twitter @nick_west15 and on Instagram @nickwestbrook15.
- Born Nicholas Westbrook-Ikhine on March 21, 1997 in Lake Mary, Fla.

2020 Tenr	nesse	e Titans			RE	CEIVING				Dec 6		Cle	L	IA					
Date		Opp.	W/L	P/S	No	Yds	Avg	Lg	TD	Dec 13	@	Jax	W	р	0	0	-	0	0
Sept 14	@	Den	W	IA						Dec 20		Det	W	p	0	0	-	0	0
Sept 20		Jax	W	р	0	0	-	0	0	Dec 27	@	GB	L	p	1	19	19.0	19	0
Sept 27	@	Min	W	p	0	0	-	0	0	Jan 3	@	Hou	W	p	0	0	-	0	0
Oct 13		Buf	W	p	1	7	7.0	7	0	Totals			11-5	14/1	3	33	11.0	19	0
Oct 18		Hou	W	S	0	0	-	0	0	Playoffs									
Oct 25		Pit	L	р	0	0	-	0	0	Jan 10		Bal	L	р	2	17	8.5	12	0
Nov 1	@	Cin	L	p	0	0	-	0	0	Totals			0-1	1/0	2	17	8.5	12	0
Nov 8		Chi	W	p	0	0	-	0	0										
Nov 12		Ind	L	p	0	0	-	0	0										
Nov 22	@	Bal	W	p	1	7	7.0	7	0										
Nov 29	@	Ind	W	p.	0	0	-	0	0										

		NIC	K WES	STBRO	OK-IK	HINE	'S NFL	. STATI	STICS	•			
REGULAR SEASON				REC	EIVING				RUSH	IING			
Year Team	GP	GS	No	Yds	Avg	Lg	TD	Att	Yds	Avg	Lg	TD	
2020 Tennessee	14	1	3	33	11.0	19	0	0	0	-	Ō	0	
NFL Totals	14	1	3	33	11.0	19	0	0	0	-	0	0	
PLAYOFFS				REC	EIVING				RUSH	IING			
<u>Year Team</u>	GP	GS	No	Yds	Avg	Lg	TD	Att	Yds	Avg	Lg	TD	
2020 Tennessee	1	0	2	17	8.5	12	0	0	0	-	Ō	0	
NFL Totals	1	0	2	17	8.5	12	0	0	0	-	0	0	

Single-Game Highs

Receptions - 1 (Three times, last at Green Bay 12/27/20) Receiving Yards - 19 at Green Bay (12/27/20) Long Reception - 19 at Green Bay (12/27/20)

Additional Career Statistics

Tackles - 1 (2020)

Special Teams Tackles - 2 (2020)

Misc. Tackles - 1 (2020)


Two-Point Conversions - 1 reception (2020)

Playoff Single-Game Highs

Receptions - 2 vs. Baltimore (1/10/21) Receiving Yards - 17 vs. Baltimore (1/10/21) Long Reception - 12 vs. Baltimore (1/10/21)

Additional Career Playoff Statistics

Special Teams Tackles - 1 (2020)



5 LOGAN WOODSIDE

QUARTERBACK • 6'1" • 213 LBS • COLLEGE: TOLEDO

ACQUIRED: FREE AGENT - 2018 • NFL EXPERIENCE (NFL/TITANS): 2/2

HOMETOWN: FRANKFORT, KY.

GAMES PLAYED/GAMES STARTED: 6/0 (PLAYOFFS: 0/0)



PRO: Quarterback Logan Woodside spent the first three weeks of the 2018 season with the Titans on the practice squad, and he re-signed with the club during the 2019 offseason following a stint with the Alliance of American Football League's San Antonio Commanders. The 6-foot-1 inch, 213-pounder was originally drafted by the Cincinnati Bengals in the seventh round (249th overall) of the 2018 NFL Draft. A native of Frankfort, Ky., he established program records at Toledo in passing yards (10,514), touchdowns (93), passing efficiency (162.87) and 300-yard games (17) during a four-year career. His 93 touchdown passes ranks fifth all-time in MAC history.

CAREER HIGHLIGHTS:

 In 2020, Woodside made his NFL debut as a reserve at quarterback and appeared in six contests on the season. He completed one seven-yard pass on a fake punt.

TITANS TIDBITS:

- In his free time, he enjoys playing golf and fishing in his home state of Kentucky.
- · His hometown of Frankfort, Ky., is a three-hour drive from Nashville.
- During the 2019 offseason, Woodside played for the Alliance of American Football League's San Antonio Commanders. In seven AAF games, he completed 116 of 201 passes for 1,385 yards and seven touchdowns.

CAREER TRANSACTIONS:

- The Frankfort, Ky., native was originally selected by the Cincinnati Bengals in the seventh round (249th overall) of the 2018 NFL Draft.
- Waived by the Bengals on Sept. 1, 2018.
- Signed by the Titans to the practice squad on Sept. 3, 2018.
- Released by the Titans from the practice squad on Sept. 25, 2018.
- · Re-signed by the Titans on April 8, 2019.
- Waived by the Titans on Aug. 31, 2019, and signed to the team's practice squad a day later.
- Signed by the Titans to a future's contract on Jan. 20, 2020.

SEASON RECAPS:

2020 (6/0, 0/0): Saw action as a reserve at quarterback in six games and completed one of three passes for seven yards. Rushed seven times for 10 yards. Did not play as the backup quarterback in 10 regular season games and the postseason contest. Appeared in his first career NFL contest against Indianapolis (11/12/20).

- Against Indianapolis (11/12), made his NFL debut as a reserve late in the fourth quarter but did not attempt a pass.
- At Baltimore (11/22), completed his first career pass on a fake punt with a seven-yard connection to Nick Westbrook-Ikhine in the second quarter.
- At Indianapolis (11/29), entered the game as a reserve for the final series and kneeled three times for minus five yards.
- At Jacksonville (12/13), entered the game at quarterback for the final drive and rushed once for 18 yards on a third-and-one bootleg.
- Against Detroit (12/20), played as a reserve for the final series and kneeled three times for minus three yards.
- At Green Bay (12/27), entered the game for the final drive of the game and attempted two passes.

2019 (0/0, 0/0): Began the season on the practice squad and was placed on the practice squad injured list in Week 1.

COLLEGE

· Appeared in 43 games over four seasons at Toledo and set program

records for passing yards (10,514), touchdowns (93), passing efficiency (162.87) and 300-yard games (17). He tied for fourth in completion percentage (65.1). Woodside ranks fifth all-time in MAC history with 93 touchdown passes. Completed 759 of 1,166 passes for 10,514 yards and 93 touchdowns, averaging 244.5 yards per game, and also carried the ball 146 times for 88 yards and four touchdowns. Went 29-9 as a starter over four seasons.

- As a senior (2017), appeared in 14 contests and completed 264 of 411 passes for 3,882 yards with 28 touchdowns and eight interceptions. Led the MAC in completion percentage (64.2), passing efficiency (162.2), touchdowns (28), passing yards (3,882), yards per completion (14.7), and yards per attempt (9.45). Named MAC Offensive Player of the Year, earned Vern Smith Leadership Award (MAC MVP), first team All-MAC, and named MAC West Offensive Player of the Week three times. Also named official contender for the Heisman Trophy by the Heisman Trophy Trust. Had six 300-yard passing games as a senior, including one 400-yard game against Tulsa (9/16).
- As a junior (2016), saw action in 13 games and was a first-team All-MAC selection. Completed 289 of 418 passes for 4,129 yards with 45 touchdowns and nine interceptions. His 45 touchdowns led the nation and broke the previous Toledo record of 29. Led the MAC and ranked sixth in the nation in passing yards per game (317.6), second in the MAC and fourth in the nation in completion percentage (69.1) and threw at least three touchdown passes in 12 of 13 games. Named a Heisman Trophy contender by the Heisman Trophy Trust.
- Redshirted in 2015 and retained junior eligibility.
- As a sophomore (2014), appeared in 12 contests and completed 185 of 296 passes for 2,263 yards with 19 touchdowns and eight interceptions. Ranked fourth in the MAC in passing efficiency (142.5) and completion percentage (62.5).
- As a freshman (2013), played in four games with one start as a true freshman. Completed 21 of 41 attempts for 240 yards and one touchdown.
- Graduated from Toledo in 2016 with a degree in marketing.

PERSONAL:

- Attended Franklin County (Ky.) High School and earned first-team allstate honors from MaxPreps as a senior.
- As a senior, completed 138 of 212 passes for 2,951 yards and a school record 41 touchdowns. Led his school to a 12-1 record and advanced to the third round of state playoffs. Rushed for 428 yards and nine touchdowns, and added 65.5 tackles, five interceptions and 13 passes defensed on defense.
- As a junior, threw for 2,560 yards and 29 touchdowns. Rushed for 417 yards and seven touchdowns.
- Son of Jason Woodside and Emily Cleveland.
- Has one step-brother. Tyler Cleveland.
- Born Logan Miles Woodside on Jan. 27, 1995 in Frankfort, Ky.

							LOG	AN	WC	100	SI	DE'S	S G	AM	E-BY	-GA	ME				
2020 Ten	ness	ee Titans	S				P	ASSING									R	USHING			COMBINED RUSH + PASS
Date		Opp	W/L	P/S	Att	Cmp	Pct	Yds Y	ds/Att	TD	Int	Lg	Sk	Lst	Rating	Att	Yds	Avg	Lg	TD	Yards Touchdowns
Sept 14	@	Den	W	DNP		·						•						•			
Sept 20		Jax	W	DNP																	
Sept 27	@	Min	W	DNP																	
Oct 13		Buf	W	DNP																	
Oct 18		Hou	W	DNP																	
Oct 25		Pit	L	DNP																	
Nov 1	@	Cin	L	DNP																	
Nov 8		Chi	W	DNP																	
Nov 12		Ind	L	р	0	0	-	0	-	0	0	0	0	0	-	0	0	-	0	0	0
Nov 22	@	Bal	W	р	1	1	100.0	7	7.0	0	0	7	0	0	95.8	0	0	-	0	0	7
Nov 29	@	Ind	W	р	0	0	-	0	-	0	0	0	0	0	-	3	-5	-1.7	-1	0	-5
Dec 6		Cle	L	DNP																	
Dec 13	@	Jax	W	р	0	0	-	0	-	0	0	0	0	0	-	1	18	18.0	18	0	18
Dec 20		Det	W	p	0	0	-	0	-	0	0	0	0	0	-	3	-3	-1.0	-1	0	-3
Dec 27	@	GB	L	р	2	0	0.0	0	0.0	0	0	0	0	0	39.6	0	0	-	0	0	0
Jan 3	@	Hou	W	DNP																	
Totals			11-5	6/0	3	1	33.3	7	2.3	0	0	7	0	0	42.4	7	10	1.4	18	0	17
Playoffs																					
Jan 10		Bal	L	DNP																	
Totals			0-1	0/0	0	0	0.0	0	0.0	0	0	0	0	0	0.0	0	0	0.0	0	0	0

		L	OGA	N WO	ODSII	DE'S	NF	L ST	ATIS	STICS	•					
REGULAR SEASON				PASSI	NG								RUS	SHING		
Year Team GP/GS	Att	Cmp	Pct	Yds	Yd/Att	TD	INT	Lg	Sk	Yds	Rat	Att	Yds	Avg	Lg	TD
2020 TEN 6/0	3	1	33.3	7	2.3	0	0	7	0	0	42.4	7	10	1.4	18	0
NFL Totals 6/0	3	1	33.3	7	2.3	0	0	7	0	0	42.4	7	10	1.4	18	0
PLAYOFFS				PASSI	NG								RUS	SHING		
Year Team GP/GS	Att	Cmp	Pct	Yds	Yd/Att	TD	INT	Lg	Sk	Yds	Rat	Att	Yds	Avg	Lg	TD
2020 TEN 0/0	0	0	0.0	0	0.0	0	0	0	0	0	0.0	0	0	-	0	0
NFL Totals 0/0	0	0	0.0	0	0.0	0	0	0	0	0	0.0	0	0	-	0	0

Single-Game Highs

Attempts - 2 at Green Bay (12/27/20) Completions - 1 at Baltimore (11/22/20) Passing Yards - 7 at Baltimore (11/22/20)

Touchdown Passes -

Long Completion - 7 at Baltimore (11/22/20)

Completion Percentage -

Passer Rating -

Rushes - 3 (Twice, last vs. Detroit 12/20/20) Rushing Yards - 18 at Jacksonville (12/13/20) Long Rush - 18 at Jacksonville (12/13/20)



ROOKIE FREE AGENTS

BANWART GUARD • 6'4" • 298 LBS • COLLEGE: IOWA

Signed by the Titans as an undrafted free agent on May 14, 2021... appeared in 26 games with 17 starts over four seasons at Iowa (2017-20) and made starts at right guard (16) and left guard (one).

As a senior (2020), started all eight games...made seven starts at right guard and one start at left guard...earned second team All-Big Ten recognition by league coaches and media, Phil Steele and Associated Press...awarded third team All-America recognition by Pro Football Focus...as a junior (2019), appeared in three games with two starts at right guard before suffering a season-ending injury...as sophomore (2018), played in 12 contests and made seven starts at right guard...as a redshirt freshman (2017), saw action in three games...redshirted in 2016.

High school/personal: attended Algona (lowa) High School where he played both offensive and defensive line...earned all-state recognition as an offensive lineman as a senior and was named team captain...

added 30 tackles, eight tackles for loss and four sacks as a senior on defense...awarded all-state honors as a defensive lineman as both a junior and sophomore...also lettered in baseball, basketball, golf and track...son of Tina and Craig Banwart...has two sisters, Chelsea and Mackenzie...@ cbanwart on Instagram and @banwartc on Twitter...last name pronounced BAN-wert...born Cole Banwart on Aug. 21, 1997 in Ottosen, Iowa.



TORY CARTER

FULLBACK • 6'0" • 229 LBS • COLLEGE: LOUISIANA STATE

Signed by the Titans as an undrafted free agent on May 14, 2021... appeared in 42 games with six starts at fullback/tight end over four seasons at Louisiana State (2017-20) and caught 16 passes for 157 yards and two touchdowns...added two carries for four yards.

As a senior (2020), saw action in seven games with one start at fullback... caught four passes for 42 yards including a long of 15...as a junior (2019), appeared in 11 games and caught two passes for 15 yards while helping the Tigers to a National Championship...as a sophomore (2018), played in 12 games with four starts at fullback...made four catches for 39 yards and one touchdown...added two carries for four yards...as a freshman (2017), saw action in 12 games with one start...tallied six catches for 61 yards and a score...graduated from Louisiana State with a degree in interdisciplinary studies.

High school/personal: attended Lee County (Ga.) High School where he earned all-area recognition and was a consensus three-star prospect...tabbed the No. 1 fullback by Scout and No. 3 by 247Sports...

also played defensive end where he recorded 52 tackles and nine sacks as a senior...son of Robin and James Carter...father, James, played fullback and linebacker at Georgia Southern...@t.money_44 on Instagram and @tory44carter on Twitter...born Tory Carter on March 16, 1999 in Valdosta,



78 COON

GUARD • 6'5" • 294 LBS • COLLEGE: MICHIGAN

Signed by the Titans as a rookie free agent on June 4, 2021...participated in wrestling at Michigan and went 116-15 over four seasons with 38 falls, six technical falls and 16 major decisions...his career win percentage (.885) ranks sixth in school history, and his 116 wins rank second in Michigan annals...was a three-time NCAA All-American and a two-time NCAA finalist.

As a graduate student (2017), tallied a 29-2 record including a perfect 14-0 dual-meet record and a 9-0 mark in Big Ten duels...added 12 falls, two technical falls and six major decisions...was the runner up at the NCAA Championships (4-1 record) and the runner up at the Big Ten Championships (2-1 record)...captured the heavyweight titles at the Cliff Keen Las Vegas Invitational (6-0 record) and the Michigan State Open (3-0 record)...earned NCAA All-American heavyweight recognition... as a senior (2016), redshirted due to injury...as a junior (2015), posted a 23-3 record with nine falls, three technical falls and four major

decisions...claimed third place at the NCAA Championships (5-1 record) and runner up honors at the Big Ten Championships (3-1 record)...earned NCAA All-American heavyweight recognition...as a sophomore

heavyweight recognition...as a sophomore
(2014), amassed a 32-5 record, 10 falls, one technical fall and two major decisions...placed second at the NCAA Championships (4-1 record) and third place at the Big Ten Championships (3-1 record)...posted a 7-1 Big Ten dual record and pinned four of eight Big Ten opponents...took second place at the Southern Scuffle (4-1 record) and third place at the Cliff Keen Las Vegas Invitational (5-1 record)...earned NCAA All-American heavyweight recognition and was named team captain...in the summer of 2014, captured freestyle and Greco-Roman bronze medals at 120kg/264 pounds at the Junior World Championships in Croatia...posted similar 4-1 records in both styles with two pins apiece...swept freestyle and Greco-

Roman titles at U.S. Junior World Team Trials...also claimed dual freestyle



and Greco-Roman 120kg/264-pound titles at FILA Juniors and captured freestyle 125kg/275-pound title at University Nationals...as a freshman (2013), posted a 32-5 record with seven falls and four major decisions... captured the heavyweight title at the Midlands Championships (5-0 record), at the Cliff Keen Las Vegas Invitational (5-0 record), and at the MSU Open (4-0 record)...majored in aerospace engineering at Michigan.

High school/personal: attended Fowlerville (Mich.) High School where he was an all-state linebacker as a senior and a two-time honorable mention offensive lineman...named 2013 All-Livingston County Defensive Player of the Year...earned all-league recognition at offensive line and defensive line/linebacker four times...selected as the 2013 Detroit Athletic Club's high school athlete of the year...as a wrestler, posted a 212-3 career record and

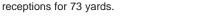
finished with three straight undefeated seasons...selected as Michigan's 'Mr. Wrestler' award winner in 2013...was a four-time All-Livingston County Wrester of the Year and a four-time Michigan state champion in wrestling, winning at 215 pounds (2010-11) and 285 pounds (2012-13)... captured 100 kg/220-pound freestyle title at the 2011 FILA Cadet World Championships...was a two-time USA Wrestling Junior Triple Crown winner (2012-13), capturing titles in folkstyle, Greco-Roman and freestyle in the same year...ranked as the nation's No. 2 overall recruit by InterMat and as the No. 1 ranked heavyweight wrestler...also competed in track and field...was the 2013 state runner up in discus and shot put...son of Dan and Dana Coon...father wrestled at Alma College (1979-83)...has two sisters, Rachel and Madeline...@adam_coooon on Instagram...born Adam Coon on Nov. 14, 1994 in Fowlerville, Mich.

FORRISTALL TIGHT END • 6'5" • 239 LBS • COLLEGE: ALABAMA


Signed by the Titans as an undrafted free agent on May 14, 2021... appeared in 54 games with 21 starts at tight end over five seasons at Alabama (2016-20) and caught 44 passes for 505 yards and five touchdowns...rushed once for one yard...was a member of two National Championship winning teams.

As a senior (2020), saw action in 12 games with 10 starts...caught 23 passes for 253 yards and one touchdown...added a one-yard rush for a first down...named to the Wuerffel Trophy watch list...as a junior (2019), started nine games...caught 15 passes for 167 yards and a career-high four touchdowns...named to the Mackey Award watch list in the preseason... as a redshirt sophomore (2018), appeared in 15 games and returned a pair of kickoffs for five yards...as a sophomore (2017), saw action in three games and caught a 12-yard pass before suffering a season-ending

injury...as a freshman (2016), appeared in 15 games and made two starts...tallied five receptions for 73 yards.



High school/personal: attended Cartersville (Ga.) High School where he earned first team all-state recognition by the Atlanta Journal-Constitution after recording 57 catches for 902 yards and 11 touchdowns as a senior...played quarterback as a junior...tabbed a four-star recruit by Scout...rated the No. 11 tight end prospect by Scout and ESPN, No. 17 by 247Sports and No. 21 by Rivals...son of Shawn and Stacey Forristall...father, Shawn, played football at Cal State Fullerton...@ miller4stall on Instagram...born Miller Forristall on March 11, 1998 in Cartersville, Ga.



BLAKE HAUBEL KICKER • 6'4" • 233 LBS • COLLEGE: OHIO STATE

Signed by the Titans as an undrafted free agent on May 14, 2021... appeared in 50 games as a placekicker over four seasons at Ohio State (2017-20) and converted 28 of 35 field goals and 146 of 146 extra point attempts during his career...made a career-long 55-yard field goal which was the second-longest in Ohio State history...scored 230 points to rank 16th all-time in program history and 10th among kickers...added 302 kickoffs with 77 touchbacks.

As a senior (2020), saw action in five games...converted five of seven field goal tries including a long of 43...successfully made all 24 extra point attempts...as a junior (2019), appeared in 14 games and successfully made a career-best 13 of 15 field goals...converted a career-high 55-yard kick which was the second-longest field goal in Ohio State history...made all 85 extra point attempts which ranked second in the nation...earned third team All-Big Ten recognition...as a sophomore (2018), played in 14 games...made 10 of 13 field goal tries including a long of 47...successfully made all 37 extra point attempts...as a freshman (2017), saw action in 13

games...graduated from Ohio State with a degree in communications.

High school/personal: attended Canisius

(N.Y.) High School where he made 17 of 22 field goals including a long of 61 and converted 89 of 91 extra point attempts over his career...totaled 119 points...ranked the No. 2 kicker in the nation by 247Sports, No. 3 by Scout and No. 4 by Rivals...named USA Today All-USA first team as a senior after setting a league record with 56 consecutive extra points made...named USA Today first team All-New York state as a junior and senior...transferred to Canisius from Amherst High School where he played two seasons and earned honorable mention all-state Class B recognition...son of Brook and Rik Haubeil...@ blakehaubeil95 on Instagram and Twitter...last name pronounced HAW-bill...born Blake Haubeil on April 5, 1999 in Buffalo, N.Y.



68 CHANDON HERRING

OFFENSIVE LINEMAN • 6'7" • 307 LBS • COLLEGE: BRIGHAM YOUNG

Signed by the Titans as an undrafted free agent on May 14, 2021... appeared in 49 games with 23 starts over four seasons at Brigham Young (2017-20) and made starts at right guard (10), left guard (nine) and right tackle (four).

As a senior (2020), saw action in 12 games with 11 starts...started five contests at right guard, four games at right tackle and two tilts at left guard...as a junior (2019), appeared in 13 games with 12 starts...started seven games at left guard and five contests at right guard...as sophomore (2018), played in 12 contests...as a redshirt freshman (2017), saw action in 12 games...redshirted in 2016.

High school/personal: attended Perry (Ariz.) High School where he played both offensive and defensive line and was rated a three-star prospect by ESPN...No. 73 offensive tackle in the nation by ESPN...also

participated in track...son of Mike and Kimberly Herring...@chandonherring on Instagram and Twitter...born Chandon Michael Herring on Oct. 27, 1995 in Gilbert, Ariz.



69 JONES

DEFENSIVE TACKLE • 6'3" • 313 LBS • COLLEGE: MICHIGAN STATE

Signed by the Titans as an undrafted free agent on May 14, 2021... appeared in 46 games with five starts on the defensive line over four seasons at Michigan State (2017-20)...totaled 78 tackles, 12.5 tackles for loss, three sacks, three passes defensed, one forced fumble and one fumble recovery over his career.

As a senior (2020), saw action in all seven games and made four starts... recorded 24 tackles, a career-high five stops for loss, one pass defensed and one fumble recovery...as a junior (2019), played in all 13 games and made one start...tallied 15 tackles, one tackle for loss and and one sack...as a sophomore (2018), appeared in 13 games and notched a career-best 26 tackles, 4.5 tackles for loss, two sacks, one pass defensed and one forced fumble...as a redshirt freshman (2017), saw action in all 13 games... posted 13 tackles, two tackles for loss and one pass defensed...redshirted

in 2016...graduated from Michigan State with a degree in advertising management.

High school/personal: attended Evanston Township (III.) High School where he was

named to USA Today's All-USA Illinois first team and selected to the Pioneer Press all-area second team in 2015...rated as the No. 22 defensive tackle by Scout, No. 23 by 247Sports, No. 24 by Rivals and No. 31 by ESPN...also lettered in basketball...son of Emil Jones and the late Germaine Thomas...has two sisters, Skye and Lauryn...@almighty93__ on Instagram and @thealmightynay on Twitter...born Naquan Jones on Feb. 5, 1998 in Evanston, Ill.



49 MOORE

TIGHT END • 6'4" • 240 LBS • COLLEGE: KANSAS STATE


Signed by the Titans as an undrafted free agent on May 14, 2021... appeared in nine games with seven starts at tight end in one season at Kansas State (2020) and totaled 22 catches for 338 yards and three touchdowns...transferred to Kansas State from Northern Iowa where he appeared in 36 games with 21 starts at tight end over four seasons (2016-19)...recorded 85 receptions for 1,116 yards and five scores during his time at Northern Iowa.

As a redshirt senior (2020), posted 22 receptions for 338 yards and three touchdowns in his lone season at Kansas State...his three touchdowns tied for the fourth-most in program history by a tight end...earned second team All-Big 12 honors...as a senior (2019), saw action in one game for Northern Iowa and made four catches for 26 yards before suffering a season-ending injury...as a junior (2018), played in all 12 games and made 10 starts...caught 39 passes for 536 yards and four touchdowns, all of which led the team...earned first team All-Missouri Valley honors...as

a sophomore (2017), saw action in all 13 games with 10 starts...made 38 catches for 494 yards, both of which ranked second on the squad...earned honorable mention All-Missouri Valley accolades...as a freshman

(2016), appeared in 10 games and caught four passes for 60 yards and a score...majored in physical therapy.

High school/personal: attended Blue Springs South (Mo.) High School where he earned first team all-state, all-district and all-conference recognition after catching 37 passes for 672 yards and 15 touchdowns as a senior...also lettered in basketball...son of Katie Moore...has one sibling, Kyla...@brileymoore on Instagram and @briley_moore22 on Twitter...born Briley Moore on Jan. 13, 1998 in Blue Springs, Mo.



30 MEKHI SARGENT RUNNING BACK • 5'8" • 208 LBS • COLLEGE: IOWA

Signed by the Titans as an undrafted free agent on May 14, 2021... appeared in 34 games with 13 starts at running back over three seasons at Iowa (2018-20) and rushed 354 times for 1,740 yards (4.9 avg.) and 20 touchdowns...added 32 receptions for 300 yards and one score...played one season at Iowa Western Community College (2017) where he rushed 205 times for 1,449 yards and 14 touchdowns and caught 12 passes for 91 yards and two scores.

As a senior (2020), saw action in all eight games with one start...rushed 76 times for 432 yards (5.7 avg.) and seven touchdowns...tied for the team lead and tied for third in the Big Ten with seven rushing scores...caught a six-yard pass...earned honorable mention All-Big Ten recognition...named to the Doak Walker preseason watch list...as a junior (2019), appeared in all 13 games and made eight starts...totaled 119 carries for 563 yards (4.7 avg.) and four touchdowns, all of which ranked second on the squad... added 14 receptions for 138 yards...named to the Doak Walker preseason watch list...as a sophomore (2018), saw action in all 13 games with four starts in his first season at lowa...led the team with 159 carries for 745 yards (4.7 avg.) and nine touchdowns...added 17 catches for 156 yards

and one touchdown...transferred to lowa from lowa Western Community College... as a redshirt freshman (2017), rushed 205 times for 1,449 yards and 14 touchdowns and caught 12 passes for 91 yards and



High school/personal: attended Key West (Fla.) High School where he rushed for 4,684 yards and 49 touchdowns over his career...earned All-America honors and first team all-state recognition as a senior after totaling 2,094 yards and 27 touchdowns on 171 attempts...rushed 107 times for 1,147 yards and 16 touchdowns as a junior and earned third team all-state honors...carried the ball 156 times for 1,080 yards and six touchdowns as a sophomore and earned third team all-state recognition...also participated in track...son of Yolanda Gardner...@kwsarge on Instagram...born Mekhi Sargent on Oct. 9, 1997 in Key West, Fla.



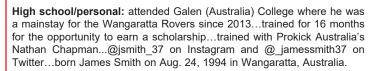
JAMES SMITH PUNTER • 6'5" • 231 LBS • COLLEGE: CINCINNATI

Signed by the Titans as an undrafted free agent on May 14, 2021... appeared in 49 games as a punter over four seasons at Cincinnati (2017-20) and punted 235 times for 10,245 yards (43.6 avg.) with a long of 72 over his career...added three touchbacks, 111 fair catches, 91 punts placed inside the 20 and 43 punts of 50+ yards...finished his career as Cincinnati's all-time leader in punting yardage, ranks second in punting average and tied for third in punts.

As a senior (2020), saw action in 10 games and punted 40 times for 1,754 yards (43.9 avg.) including a long of 60...added one touchback, 21 fair catches, 18 punts placed inside the 20 and eight punts of 50+yards...added one carry for nine yards...earned second team All-AAC honors...as a junior (2019), appeared in a career-best 14 games and recorded 72 punts for 3,053 yards (42.4 avg.) with a long of 59...tallied one touchback, 37 fair catches, 27 punts placed inside the 20 and 10 punts of 50+ yards...earned second team All-AAC accolades...as a sophomore (2018), played in 13 games and punted 59 times for 2,750 yards (46.6 avg.) including a career-best long of 72...posted one touchback, 20 fair catches, 25 punts placed

inside the 20 and 16 punts of 50+ yards... his 46.6-yard average was the second-best mark in program history...finalist for the Ray Guy Award...first team All-AAC selection... earned second team FWAA All-America

honors and third team Associated Press All-America recognition...as a freshman (2017), appeared in 12 games and recorded 64 punts for 2,688 yards (42.0 avg.) with a long of 65...led the conference with a net punting average of 41.0...added 33 fair catches, 21 punts placed inside the 20 and nine punts of 50+ yards...was a first team All-AAC selection...majored in communications at Cincinnati.







2020 REVIEW

Tennessee Titans 2021 Media Guide 2020 Review

2020-2021 TITANS TRANSACTIONS

September 26 Activated WR CAMERON BATSON from the practice squad to the

September 29 Placed LS BEAU BRINKLEY and DL DaQUAN JONES on reserve/ COVID-19; placed TE TOMMY HUDSON on practice squad reserve/

active roster standard elevation

	2020	August 10	Placed OLB JOSH SMITH on reserve/COVID-19
January 20	Signed DE AMANI BLEDSOE, RB DALYN DAWKINS, LB NIGEL	August 11	Placed OLB VIC BEASLEY JR. on non-football injury; waived injured
-	HÄRRIS, TE PARKER HESSE, C DANIEL MUNYER, CB KAREEM		OLB REGGIE GILBERT
	ORR, OL DAVID QUESSENBERRY, WR TREVION THOMPSON, RB SHAUN WILSON and QB LOGAN WOODSIDE to future contracts	August 13	Signed free agent OLB WYATT RAY
January 21	Signed OLB JOSH SMITH to a future contract	August 17	Signed free agent OLB JAMAL DAVIS II
January 23	Signed CB KENNETH DURDEN to a future contract	August 17	Moved WR COREY DAVIS from physically unable to perform to active roster
January 30	Hired ANTHONY MIDGET as secondary coach	August 19	Waived RB DALYN DAWKINS, TE PARKER HESSE, QB COLE
February 3	Signed TE COLE HERDMAN to a future contract		McDONALD and WR KYLE WILLIAMS; signed free agents WR
February 6	Hired JIM HASLETT as inside linebackers coach; elevated RYAN		KRISHAWN HOGAN, RB MARCUS MARSHALL, QB TREVOR SIEMIAN and TE GEOFF SWAIM
	CROW to assistant special teams coach, MATT EDWARDS to defensive assistant and SCOTT BOOKER to safeties coach	August 20	Activated DL JACK CRAWFORD off reserve/COVID-19
February 24	Hired ZAK KUHR as defensive quality control	August 22	Activated OLB JOSH SMITH off reserve/COVID-19; waived OLB
March 11	Terminated vested veteran CB CHRIS MILTON		JOSH SMITH
March 12	Signed free agent CB CHRIS MILTON; terminated vested veterans RB DION LEWIS and OLB CAMERON WAKE	August 26	Waived LB KHAYLAN KEARSE-THOMAS and RB CAMERON SCARLETT; signed free agent RB JEREMY McNICHOLS
March 13	Terminated vested veteran K RYAN SUCCOP; terminated vested	August 27	Signed free agent LB WILL COMPTON
March 46	veteran TE DELANIE WALKER with failed physical	September 2	Waived OL AVERY GENNESY; signed free agent DB DOUG MIDDLETON
March 16 March 19	Designated RB DERRICK HENRY as the Franchise Player Traded DT JURRELL CASEY to the Denver Broncos for their 2020	September 3	Waived K GREG JOSEPH; signed free agent K STEPHEN
Walcii 19	seventh-round selection (237th overall)	September 5	GOSTKOWSKI Activated OLB VIC BEASLEY JR. from non-football injury; terminated
March 21	Signed unrestricted free agent T DENNIS KELLY	ocptember o	vested veterans DB IBRAHEIM CAMPBELL, G ZAC KERIN, DB
March 24	Signed unrestricted free agent TE MYCOLE PRUITT		DOUG MIDDLETON, CB CHRIS MILTON, RB SENORISE PERRY, QB TREVOR SIEMIAN and CB TYE SMITH; waived OLB JAMAL
March 25	Signed free agent T TY SAMBRAILO		DAVIS II, WR RASHARD DAVIS, CB KENNETH DURDEN, LB
March 26	Signed unrestricted free agent LB NICK DZUBNAR		CALE GARRETT, WR KRISHAWN HOGAN, TE TOMMY HUDSON, DT JOEY IVIE, T BRANDON KEMP, WR MASON KINSEY, RB
March 31 April 2	Signed unrestricted free agent OLB VIC BEASLEY JR. Signed RB DERRICK HENRY as the Franchise Player		MARCUS MARSHALL, K TUCKER McCANN, RB JEREMY
April 8	Signed unrestricted free agent DL JACK CRAWFORD		McNICHOLS, CB KAREEM ORR, T DAVID QUESSENBERRY, OLB
April 10	Signed unrestricted free agent DL BKAMALEI CORREA		WYATT RAY, NT KOBE SMITH, DT TEAIR TART, OLB D'ANDRE WALKER, WR NICK WESTBROOK-IKHINE and WR KRISTIAN
April 17	Signed free agent OL AVERY GENNESY		WILKERSON
April 21	Signed unrestricted free agent CB TYE SMITH	September 6	Signed OLB JAMAL DAVIS II, TE TOMMY HUDSON, T BRANDON
April 23	Drafted T ISAIAH WILSON (first round, 29th overall)		KEMP, K TUCKER McCANN, RB JEREMY McNICHOLS, CB KAREEM ORR, T DAVID QUESSENBERRY, OLB WYATT RAY,
April 24	Drafted CB KRISTIAN FULTON (second round, 61st overall) and RB DARRYNTON EVANS (third round, 93rd overall)		QB TREVOR SIEMIAN, NT KOBE SMITH, CB TYE SMITH, DT TEAIR TART and WR NICK WESTBROOK-IKHINE to the practice
April 25	Drafted DL LARRELL MURCHISON (fifth round, 174th overall) and QB COLE McDONALD (seventh round, 224th overall); traded a 2020 seventh-round pick (237th overall) to the Kansas City Chiefs for their		squad; placed DB DANE CRUIKSHANK on injured reserve; placed T ISAIAH WILSON on reserve/COVID-19; signed free agents CB CHRIS MILTON and RB SENORISE PERRY
	2021 sixth-round pick; drafted DB CHRIS JACKSON (seventh round,	September 7	Waived WR CAMERON BATSON
April 29	243rd overall) Signed free agent G ZAC KERIN	September 8	Signed free agent OLB JADEVEON CLOWNEY; signed DB CHRIS MILLER to the practice squad; waived OLB REGGIE GILBERT from
April 30	Signed free agent RB SENORISE PERRY		reserve/injured with an injury settlement
May 1	Signed free agent DB IBRAHEIM CAMPBELL	September 9	Signed WR CAMERON BATSON and LB MALIK JEFFERSON to the
May 6	Signed free agent CB JOHNATHAN JOSEPH	Sentember 13	practice squad Released LB MALIK JEFFERSON and DB CHRIS MILLER from the
May 7	Signed the following undrafted free agents: C AARON BREWER, LB CALE GARRETT, TE TOMMY HUDSON, LB KHAYLAN KEARSE-	oeptember 13	practice squad; signed LB DAREN BATES to the practice squad
	THOMAS, T BRANDON KEMP, WR MASON KINSEY, K TUCKER McCANN, T ANTHONY McKINNEY, RB CAMERON SCARLETT, NT KOBE SMITH, DT TEAIR TART, WR NICK WESTBROOK-IKHINE, WR KRISTIAN WILKERSON and WR KYLE WILLIAMS	·	Placed CB ADOREE' JACKSON on injured reserve; signed CB TYE SMITH from the practice squad to the active roster; activated RB JEREMY McNICHOLS and WR NICK WESTBROOK-IKHINE from the practice squad to the active roster standard elevation
May 27	Signed fifth-round choice DL LARRELL MURCHISON and seventh-round choice DB CHRIS JACKSON	September 15	Waived WR CODY HOLLISTER; released OLB JAMAL DAVIS II from the practice squad; signed OLB TUZAR SKIPPER to the practice squad
June 22	Signed seventh-round choice QB COLE McDONALD	September 16	Signed WR NICK WESTBROOK-IKHINE from the practice squad to
July 22	Signed third-round choice RB DARRYNTON EVANS		the active roster
July 26	Terminated vested veteran G ZAC KERIN; waived DE AMANI BLEDSOE, LB NIGEL HARRIS, TE COLE HERDMAN and WR TREVION THOMPSON; waived RB SHAUN WILSON non-football	•	Signed WR CODY HOLLISTER, DB PICASSO NELSON and DB MAURICE SMITH to the practice squad
	injury	September 19	Activated WR CAMERON BATSON and RB JEREMY McNICHOLS from the practice squad to the active roster standard elevation
July 28	Signed second-round choice CB KRISTIAN FULTON; terminated vested veteran OLB JORDAN WILLIAMS; placed LB JAYON BROWN and WR COREY DAVIS on physically unable to perform; placed OLB VIC BEASLEY JR. on reserve/did not report; placed T ANTHONY MCKINNEY on reserve/voluntary opt-out; placed T	·	Released DB PICASSO NELSON, DB MAURICE SMITH and NT KOBE SMITH from the practice squad; signed CB BREON BORDERS, CB GREG MABIN and WR CHESTER ROGERS to the practice squad
August 3	ISAIAH WILSON on reserve/COVID-19 Signed first-round choice T ISAIAH WILSON; activated T ISAIAH	ochtettinet 23	Placed RB SENORISE PERRY on injured reserve; signed RB JEREMY McNICHOLS from the practice squad to the active roster
	WILSON off reserve/COVID-19; signed free agent G ZAC KERIN	September 24	Placed CB GREG MABIN on practice squad reserve/COVID-19

Moved LB JAYON BROWN from physically unable to perform to

Activated OLB VIC BEASLEY JR. from reserve/did not report; placed

DL JACK CRAWFORD on reserve/COVID-19

August 5

August 7

Tennessee Titans 2021 Media Guide 2020 Review 2020 Review

2020-2021 TITANS TRANSACTIONS

COVID-19;	signed	КB	D'ON I A	FOREMAN	and	DB	MAURICE
SMITH to th	e practio	ce sq	uad				

- September 30 Placed OLB KAMALEI CORREA on reserve/COVID-19
- October 1 Placed CB KRISTIAN FULTON on reserve/COVID-19
- October 2 Placed WR ADAM HUMPHRIES on reserve/COVID-19; placed WR CAMERON BATSON on practice squad reserve/COVID-19
- October 3 Placed DT JEFFERY SIMMONS on reserve/COVID-19
- October 5 Placed FB/RB KHARI BLASINGAME on reserve/COVID-19
- October 7 Placed WR COREY DAVIS on reserve/COVID-19
- October 8 Placed TE MYCOLE PRUITT on reserve/COVID-19; placed CB BREON BORDERS on practice squad reserve/COVID-19; placed TE TOMMY HUDSON on practice squad/suspended
- October 10 Activated T ISAIAH WILSON from reserve/COVID-19 with an exemption; restored CB GREG MABIN to the practice squad from practice squad reserve/COVID-19
- October 11 Activated LS BEAU BRINKLEY and DL DaQUAN JONES from reserve/COVID-19
- October 12 Signed LS MATT OVERTON to the practice squad
- October 13 Activated OLB KAMALEI CORREA and CB KRISTIAN FULTON from reserve/COVID-19; activated LB DAREN BATES, WR CODY HOLLISTER, CB KAREEM ORR and OL DAVID QUESSENBERRY from the practice squad to the active roster COVID-19 replacement
- October 14 Activated WR ADAM HUMPHRIES from reserve/COVID-19; restored WR CAMERON BATSON to the practice squad from practice squad reserve/COVID-19
- October 15 Activated DT JEFFERY SIMMONS from reserve/COVID-19; placed RB DARRYNTON EVANS on injured reserve; designated DB DANE CRUIKSHANK to return to practice; traded OLB KAMALEI CORREA and a 2021 seventh-round draft choice to the Jacksonville Jaguars for their 2021 sixth-round draft choice
- October 16 Activated FB/RB KHARI BLASINGAME from reserve/COVID-19
- October 17 Activated LB DAREN BATES and WR CAMERON BATSON from the practice squad to the active roster COVID-19 replacement; activated CB KAREEM ORR from the practice squad to the active roster standard elevation
- October 19 Placed T TAYLOR LEWAN on injured reserve; activated WR COREY DAVIS from reserve/COVID-19
- October 20 Activated TE MYCOLE PRUITT from reserve/COVID-19; restored CB BREON BORDERS to the practice squad from practice squad reserve/COVID-19; released CB GREG MABIN and DB MAURICE SMITH from the practice squad; signed TE PARKER HESSE to the practice squad
- October 21 Designated CB ADOREE' JACKSON to return to practice
- October 24 Activated DB DANE CRUIKSHANK from reserve/injured, designated for return; activated LB DAREN BATES and OL DAVID QUESSENBERRY from the practice squad to the active roster standard elevation
- October 26 Terminated vested veteran LB WILL COMPTON
- October 27 Signed LB DAREN BATES and OL DAVID QUESSENBERRY from the practice squad to the active roster; signed T PAUL ADAMS and LB WILL COMPTON to the practice squad
- October 28 Designated RB SENORISE PERRY to return to practice
- October 31 Placed CB KRISTIAN FULTON on injured reserve; signed CB KAREEM ORR from the practice squad to the active roster; activated CB BREON BORDERS and RB D'ONTA FOREMAN from the practice squad to the active roster standard elevation
- November 2 Waived DT ISAIAH MACK; traded a 2021 sixth-round draft choice from the Jacksonville Jaguars to the Los Angeles Chargers for CB DESMOND KING II
- November 3 Terminated vested veterans LS BEAU BRINKLEY and CB JOHNATHAN JOSEPH
- November 4 Terminated vested veteran OLB VIC BEASLEY JR.
- November 5 Signed LS MATT ORZECH from the Miami Dolphins' practice squad
- November 7 Placed P BRETT KERN and CB TYE SMITH on injured reserve; waived C DANIEL MUNYER; signed free agent P RYAN ALLEN; signed WR CAMERON BATSON, CB BREON BORDERS, RB D'ONTA FOREMAN and DT TEAIR TART from the practice squad to the active roster; activated LS MATT OVERTON and OLB WYATT RAY from the practice squad to the active roster standard elevation; placed K TUCKER McCANN on practice squad injured; signed P TREVOR DANIEL to the practice squad
- November 9 Signed CB GREG MABIN to the practice squad

- November 10 Signed DL MILES BROWN, C DANIEL MUNYER and K GIORGIO TAVECCHIO to the practice squad
- November 11 Placed DB DANE CRUIKSHANK on injured reserve; activated CB ADOREE' JACKSON from reserve/injured, designated for return
- November 12 Activated P TREVOR DANIEL and LS MATT OVERTON from the practice squad to the active roster standard elevation
- November 13 Activated TE TOMMY HUDSON to the practice squad from practice squad/suspended
- November 16 Placed LB DAVID LONG JR. on reserve/COVID-19; designated RB DARRYNTON EVANS to return to practice
- November 17 Terminated vested veteran P RYAN ALLEN
- November 18 Activated RB SENORISE PERRY from reserve/injured, designated for return
- November 19 Signed P TREVOR DANIEL from the practice squad to the active roster; signed P RYAN ALLEN to the practice squad
- November 20 Practice squad QB TREVOR SIEMIAN signed to the New Orleans Saints active roster
- November 21 Placed OLB JADEVEON CLOWNEY and CB KAREEM ORR on injured reserve; signed CB GREG MABIN from the practice squad to the active roster; activated LB WILL COMPTON and OLB TUZAR SKIPPER from the practice squad to the active roster standard elevation; activated LS MATT OVERTON from the practice squad to the active roster COVID-19 replacement
- November 24 Placed LB JAYON BROWN and T TY SAMBRAILO on injured reserve; waived P TREVOR DANIEL and CB GREG MABIN; released P RYAN ALLEN and K GIORGIO TAVECCHIO from the practice squad; signed QB DeSHONE KIZER and K SAM SLOMAN to the practice squad; designated CB KRISTIAN FULTON, P BRETT KERN and CB TYE SMITH to return to practice
- November 26 Signed P TREVOR DANIEL to the practice squad
- November 27 Signed T MARSHALL NEWHOUSE to the practice squad
- November 28 Activated P BRETT KERN and CB TYE SMITH from reserve/injured, designated for return; activated LB DAVID LONG JR. from reserve/COVID-19; placed DB CHRIS JACKSON on reserve/COVID-19; signed LS MATT OVERTON from the practice squad to the active roster; activated LB WILL COMPTON from the practice squad to the active roster standard elevation; activated OLB TUZAR SKIPPER from the practice squad to the active roster COVID-19 replacement; signed OLB BROOKS REED to the practice squad
- November 30 Waived LS MATT ORZECH
- **December 1** Signed **LB WILL COMPTON** from the practice squad to the active roster
- December 2 Signed LS MATT ORZECH to the practice squad
- December 5 Activated T MARSHALL NEWHOUSE from the practice squad to the active roster standard elevation; activated OLB TUZAR SKIPPER from the practice squad to the active roster COVID-19 replacement; suspended T ISAIAH WILSON for one game
- December 7 Activated RB DARRYNTON EVANS from reserve/injured, designated for return; activated T ISAIAH WILSON from reserve/suspended by the club
- December 8 Placed WR ADAM HUMPHRIES on injured reserve; placed P TREVOR DANIEL on practice squad reserve/COVID-19
- December 9 Designated CB KAREEM ORR to return to practice; placed T ISAIAH WILSON on reserve/non-football illness
- **December 10** Activated **CB CHRIS JACKSON** from reserve/COVID-19
- **December 11** Signed **T MARSHALL NEWHOUSE** from the practice squad to the active roster
- December 12 Placed CB BREON BORDERS on injured reserve; activated CB KAREEM ORR from reserve/injured; activated OLB WYATT RAY and OLB TUZAR SKIPPER from the practice squad to the active roster standard elevation
- December 15 Activated CB KRISTIAN FULTON from reserve/injured, designated for return; placed OLB TUZAR SKIPPER on practice squad injured
- December 19 Placed WR KALIF RAYMOND on reserve/COVID-19; activated C DANIEL MUNYER and OLB BROOKS REED from the practice squad to the active roster standard elevation; activated OLB WYATT RAY from the practice squad to the active roster COVID-19 replacement; signed OLB NATE ORCHARD to the practice squad; restored P TREVOR DANIEL to the practice squad from practice squad reserve/COVID-19; placed WR CODY HOLLISTER on practice squad reserve/COVID-19
- December 24 Placed CB CHRIS MILTON on injured reserve; signed OLB WYATT RAY from the practice squad to the active roster; signed WR

Tennessee Titans 2021 Media Guide 2020 Review

2020-2021 TITANS TRANSACTIONS

December 25	RASHARD DAVIS to the practice squad Activated WR KALIF RAYMOND from reserve/COVID-19	March 19	Signed unrestricted free agents DL DENICO AUTRY, LS MORGAN COX, OLB BUD DUPREE and T KENDALL LAMM; signed free
December 26	Activated OLB BROOKS REED from the practice squad to the active roster standard elevation	March 22	agent CB JANORIS JENKINS Signed unrestricted free agents CB KEVIN JOHNSON and T TY
December 28	Placed K STEPHEN GOSTKOWSKI on reserve/COVID-19	Manak 00	SAMBRAILO
December 29 December 30	Placed P BRETT KERN on reserve/COVID-19 Restored WR CODY HOLLISTER to the practice squad from practice	March 23	Signed unrestricted free agents LB JAYON BROWN, WR JOSH REYNOLDS and TE GEOFF SWAIM; signed free agent OLB OLA ADENIYI
	squad reserve/COVID-19	March 30	Signed unrestricted free agent S MATTHIAS FARLEY
		April 7	Hired JIM SCHWARTZ as senior defensive assistant
	<u>2021</u>	April 23	Signed free agents LB B.J. BELLO, DT WOODROW HAMILTON, DT BRUCE HECTOR and CB CHRIS JONES
January 2	Activated P BRETT KERN from reserve/COVID-19; activated K SAM SLOMAN from the practice squad to the active roster standard elevation; activated OLB BROOKS REED from the practice squad to the active roster COVID-19 replacement	April 29 April 30	Claimed OL ELIJAH NKANSAH off waivers from the Indianapolis Colts; drafted CB CALEB FARLEY (first round, 22nd overall) Drafted OL DILLON RADUNZ (second round, 53rd overall), LB
January 3	Placed DT TEAIR TART on reserve/COVID-19		MONTY RICE (third round, 92nd overall) and CB ELIJAH MOLDEN (third round, 100th overall)
January 6	Released WR RASHARD DAVIS from the practice squad; signed WR MARCUS JOHNSON to the practice squad; restored OLB TUZAR SKIPPER to the practice from practice squad injured	May 1	Drafted WR DEZ FITZPATRICK (fourth round, 109th overall), OLB RASHAD WEAVER (fourth round, 135th overall), WR RACEY McMATH (sixth round, 205th overall), S BRADY BREEZE (sixth
January 7	Activated K STEPHEN GOSTKOWSKI from reserve/COVID-19;		round, 215th overall)
January 11	placed G/C AARON BREWER on reserve/COVID-19 Signed T PAUL ADAMS , WR RASHARD DAVIS , TE PARKER	May 4	Signed free agent WR FRED BROWN
January 11	HESSE, WR CODY HOLLISTER, TE TOMMY HUDSON, LB JAN JOHNSON, T BRANDON KEMP, QB DESHONE KIZER, K	May 6	Waived CB KAREEM ORR; signed free agents RB BRIAN HILL, CB GREG MABIN and LB JUSTIN MARCH
	TUCKER McCANN, C DANIEL MUNYER, OLB NATE ORCHARD, LS MATT ORZECH, WR CHESTER ROGERS and OLB TUZAR	May 10	Terminated vested veteran OLB NATE ORCHARD; waived TE PARKER HESSE and LS MATT ORZECH
1	SKIPPER to future contracts	May 11	Signed free agent CB QUENTON MEEKS
January 13 January 14	Signed TE JARED PINKNEY to a future contract Signed LB DAVIN BELLAMY and DT DAYLON MACK to future contracts	May 14	Signed the following undrafted free agents: G COLE BANWART, FB TORY CARTER, TE MILLER FORRISTALL, K BLAKE HAUBEIL, OL CHANDON HERRING, DT NAQUAN JONES, TE BRILEY
January 15	Offensive coordinator ARTHUR SMITH is named head coach of the Atlanta Falcons		MOORE, OLB JUSTUS REED, RB MEKHI SARGENT and P JAMES SMITH; signed first-round choice CB CALEB FARLEY, second-round choice T DILLON RADUNZ, fourth-round choice WR
January 18	Activated G/C AARON BREWER and DT TEAIR TART from reserve/COVID-19		DEZ FITZPATRICK , sixth-round choice WR RACEY McMATH and sixth-round choice S BRADY BREEZE
January 21 January 29	Signed WR MASON KINSEY to a future contract Elevated SHANE BOWEN to defensive coordinator, TODD	May 17	Waived WR RASHARD DAVIS; waived non-football injury LB DAVIN BELLAMY; signed free agent WR KALIJA LIPSCOMB
	DOWNING to offensive coordinator, RYAN CROW to outside	May 26	Signed free agent T CHRISTIAN DILAURO
	linebackers coach, MATT EDWARDS to assistant special teams coach, ZAK KUHR to inside linebackers assistant and LUKE STECKEL to tight ends coach; hired KENECHI UDEZE as defensive line assistant	June 3	Waived DT DAYLON MACK; waived DT JULLIAN TAYLOR with injury waiver; signed free agents DT TREVON COLEY and DT ABRY JONES
February 1	Signed DB MAURICE SMITH to a future contract	June 4	Waived injured T ANTHONY McKINNEY; placed CB KEVIN
February 11	Hired ERIK FRAZIER as offensive skill assistant and JASON HOUGHTALING as offensive line assistant	June 8	JOHNSON on reserve/retired; signed free agent G ADAM COON Waived T ANTHONY McKINNEY from reserve/injured with an injury
February 25	Terminated vested veterans WR ADAM HUMPHRIES and CB CHRIS MILTON; waived CB BREON BORDERS; signed free agent DT JULLIAN TAYLOR	June 9	settlement Traded a second-round pick in the 2022 NFL Draft and a conditional fourth-round pick in the 2023 NFL Draft to the Atlanta Falcons for WR
March 1	Signed free agent CB BREON BORDERS		JULIO JONES and a sixth-round draft pick in the 2023 NFL Draft
March 9	Signed free agent WR MARCUS JOHNSON	June 10	Signed fourth-round choice OLB RASHAD WEAVER
March 10	Terminated vested veterans CB MALCOLM BUTLER and S KENNY VACCARO	June 17	Waived OLB JUSTUS REED; signed free agent CB KEVIN PETERSON
March 16	Terminated vested veterans CB ADOREE' JACKSON and T	July 23	Signed third-round choice CB ELIJAH MOLDEN
March 17	DENNIS KELLY Traded T ISAIAH WILSON and a 2022 seventh-round selection to	July 24	Signed third-round choice LB MONTY RICE
	the Miami Dolphins for their 2021 seventh-round selection; signed free agent TE ANTHONY FIRKSER		

TENNESSEE TITANS 2020 REGULAR SEASON PARTICIPATION CHART

	9/14	9/20	9/27	10/13	10/18	10/25	11/1	11/8	11/12	11/22	11/29	12/6	12/13	12/20	12/27	1/3	1 5	Season	Totals	
Player	@Den	Jax	@Min		Hou	Pit	@Cin	Chi	Ind	@Bal	@Ind	Cle	@Jax	Det	@GB	@Hou	GP	GS	DNP	IA
Adams, Paul		Х	Х	Х	Х	Χ	PS	PS	PS	PS	PS	PS	PS	PS	PS	PS	0	0	0	0
Allen, Ryan		Χ	X	X	X	Χ	X	Р	IA	PS	X	Χ	X	X	X	X	1	0	0	1
Bates, Daren	PS	PS	PS	Р	Р	Ρ	Р	Р	Р	Р	Р	Р	P	Р	Р	Р	13	0	0	0
Batson, Cameron .	PS	Ρ	WR	R/PSC	Р	PS	PS	Р	Р	Р	Р	Р	P	Р	Р	Р	12	1	0	0
Beasley Jr., Vic	IA	IA	Р	Р	Р	Р	Р	Χ	Х	Χ	X	Χ	X	X	Х	Χ	5	0	0	2
Blasingame, Khari	Р	FB	Р	R/C	FB	Р	Р	FB	FB	FB	FB	Р	P	FB	Р	Р	15	7	0	0
Borders, Breon		Χ	PS	R/PSC	1	PS	Р	CB	СВ	CB	CB	CB	IR	IR	IR	IR	6	5	0	0
Brewer, Aaron		DNP	IA	Р	DNP	Р	DNP	Р	Р	LG	Р	Р	P	Р	Р	Р	12	1	3	1
Brinkley, Beau		Р	Р	Р	P	Р	Р	X	X	X	X	X	X	Х	X	X	7	0	0	0
Brown, A.J		IA.	IA_	P	WR	WR	WR	WR	P	WR	WR	WR	WR	WR	WR	WR	14	12	0	2
Brown, Jayon		ILB	ILB	ILB	ILB	ILB	ILB	ILB	ILB	ILB	IR	IR	IR	IR	IR	IR	10	10	0	0
Brown, Miles		X	Х	X	X	X	X	Х	PS	PS	PS	PS	PS	PS	PS	PS	0	0	0	0
Butler, Malcolm		CB	CB	CB	CB	CB	CB	CB	CB	CB	CB	CB	CB	CB	CB	CB	16	16	0	0
Byard, Kevin		FS	FS	FS	FS	FS	FS	FS	FS	FS	FS	FS	FS	FS	FS	FS	16	16	0	0
Clowney, Jadeveon		OLB P	OLB P	OLB P	OLB	OLB P	OLB PS	IA	OLB PS	IR P	IR	IR P	IR P	IR P	IR P	IR P	8	8	0	<u>1</u>
Compton, Will		P	P		IA V			PS X			ILB		1 '	-	-	X	12	1 0		1
Correa, Kamalei Crawford, Jack		DE	DE	IA DE	X	X P	X P	DE	X	X DE	X DE	X DE	DE	X DE	X P	P	16	9	0	0
Cruikshank, Dane.		IR	IR	IR	IR	Р	IA	P	IR	IR	IR	IR	IR	IR	IR	IR	2	0	0	1
Daniel, Trevor		X	X	Х	X	X	X	PS	P	P	X	PS	R/PSC	PS	PS	PS	2	0	0	0
Davis II, Jamal		X	X	X	X	X	X	X	X	X	X	X	X	X	X	X	0	0	0	0
Davis, Corey		WR	WR	R/C	R/C	WR	WR	WR	P	P	WR	WR	WR	WR	WR	WR	14	12	0	0
Davis, Nate		RG	RG	RG	RG	RG	RG	RG	RG	RG	RG	RG	RG	RG	RG	RG	16	16	0	0
Davis, Rashard		Х	X	Х	X	Х	X	X	X	X	Х	X	X	X	PS	PS	0	0	0	0
Dickerson, Matt		P	ΙA	P	ΙA	IA	IA	ΙA	IA	P	P	P	P	P	P	Р	10	0	0	6
Douglas, Jamil		IA	P	P	P	P	P	P	P	P	P	<u>.</u> Р	P	<u>.</u> Р	P	P	14	0	0	2
Dzubnar, Nick		P	Р	Р	P.	Р	Р	Р	P	P	Р	P	P	Р	Р	Р	16	0	0	0
Evans, Darrynton .		ΙA	Р	Р	IR	IR	IR	iR	IR	iR	IR	iR	IA.	Р	Р	Р	5	0	0	3
Evans, Rashaan		ILB	ILB	ILB	ILB	ILB	ILB	ILB	ILB	ILB	ILB	ILB	ILB	ILB	ILB	ILB	16	16	0	0
Firkser, Anthony		Р	Р	TE	Р	Р	Р	Р	Р	Р	Р	Р	P	Р	Р	Р	16	1	0	0
Foreman, D'Onta .		Х	Х	PS	PS	PS	Р	Р	Р	Р	Р	Р	IA	ΙA	IA	IA	6	0	0	4
Fulton, Kristian	P	Р	Р	IA	СВ	СВ	IR	IR	IR	IR	IR	IR	IR	IA	IA	Р	6	2	0	3
Gostkowski, Stephe	en P	Ρ	Р	Р	Р	Ρ	Р	Р	Р	Р	Р	Р	P	Р	Р	R/C	15	0	0	0
Henry, Derrick	RB	RB	RB	RB	RB	RB	RB	RB	RB	RB	RB	RB	RB	RB	RB	RB	16	16	0	0
Hesse, Parker	X	Χ	Χ	Χ	X	PS	PS	PS	PS	PS	PS	PS	PS	PS	PS	PS	0	0	0	0
Hollister, Cody	P	PS	PS	Р	PS	PS	PS	PS	PS	PS	PS	PS	PS	R/PSC	R/PSC	PS	2	0	0	0
Hooker, Amani	P	Р	Р	Р	Р	Р	Р	Р	Р	SS	Р	Р	SS	SS	Р	Р	16	3	0	0
Hudson, Tommy	PS	PS	PS		P/SUS			P/SUS	P/SUS	PS	PS	PS	PS	PS	PS	PS	0	0	0	0
Humphries, Adam.		Р	WR	R/C	P	Р	Р	IA	IA	IA	IA	Р	IR	IR	IR	IR	7	1	0	4
Jackson, Adoree'.		IR	IR	IR	IR	IR	IR	IR	IA	IA	IA	IA	IA	P	CB	СВ	3	2	0	5
Jackson, Chris		Р	IA	СВ	IA	Р	DB	Р	Р	Р	R/C	R/C	P	Р	Р	IA	11	3	0	3
Jones, Ben		С	С	С	С	С	С	С	С	С	С	С	C	С	С	С	16	16	0	0
Jones, DaQuan		NT	NT	NT	NT	NT	NT	NT	NT	NT	NT	NT	NT	NT	NT	NT	16	16	0	0
Joseph, Johnathan		СВ	СВ	СВ	СВ	Р	СВ	X	X	X	X	X	X	X	X	X	7	6	0	0
Kalu, Joshua		P RT	P RT	P RT	P RT	IA RT	P RT	P RT	P RT	P RT	P RT	P RT	P RT	P RT	P RT	P RT	15 16	0 16	0	1 0
Kelly, Dennis				PS			PS	PS	PS			PS	PS		PS	PS	ı	0	-	0
Kemp, Brandon Kern, Brett		PS P	PS P	P	PS P	PS P	P	IR	IR	PS IR	PS P	P	P	PS P	P	P	0 13	0	0	0
King II, Desmond .		X	X	X	X	X	X	CB	CB	P	СВ	Р	P	СВ	Р	СВ	9	5	0	0
Kizer, DeShone		X	X	X	X	X	X	Х	X	X	PS	PS	PS	PS	PS	PS	0	0	0	0
Landry III, Harold .		OLB	OLB	OLB	OLB	OLB	OLB	OLB	OLB	OLB	OLB	OLB	OLB	OLB	OLB	OLB	16	16	0	0
Lewan, Taylor		LT	LT	LT	LT	IR	IR	IR	IR	IR	IR	IR	IR	IR	IR	IR	5	5	0	0
Long Jr., David		P	P	P	P	IA	P	Р	P	R/C	P	ILB	ILB	ILB	ILB	ILB	14	5	0	1
Mabin, Greg		X	PS	PS	PS	X	X	X	PS	DNP	X	X	X	X	X	X	0	0	1	0
Mack, Isaiah		IA	Р	Р	Р	Р	Р	Χ	X	X	Χ	Χ	X	X	X	X	6	0	0	1
McCann, Tucker		PS	PS	PS	PS	PS	PS	PS-I	PS-I	PS-I	PS-I	PS-I	PS-I	PS-I	PS-I	PS-I	0	0	0	0
McKinney, Anthony	. R/O	R/O	R/O	R/O	R/O	R/O	R/O	R/O	R/O	R/O	R/O	R/O	R/O	R/O	R/O	R/O	0	0	0	0
McNichols, Jeremy		Р	Р	Р	Р	Р	Р	Р	Р	Р	Р	Р	P	Р	Р	Р	16	0	0	0
Milton, Chris	P	Р	Р	Р	Р	Р	Р	Р	Р	Р	Р	Р	P	Р	IR	IR	14	0	0	0
Munyer, Daniel	P	Р	Р	IA	IA	IA	IA	X	PS	PS	PS	PS	PS	IA	PS	PS	3	0	0	5
Murchison, Larrell.	IA	Р	Р	Р	Р	Р	Р	Р	Р	IA	IA	IA	Р	ΙA	IA	Р	10	0	0	6
Nelson, Picasso	X	PS	X	X	X	Χ	X	X	X	X	X	X	X	X	X	X	0	0	0	0
Newhouse, Marsha	II. X	X	X	Χ	X	X	X	X	X	X	PS	DNP	P	Р	Р	Р	4	0	1	0
Orchard, Nate	X	Χ	Χ	X	Х	Χ	Χ	Χ	Х	Χ	Χ	Χ	X	PS	PS	PS	0	0	0	0
Orr, Kareem		PS	PS	Р	Р	PS	Р	IA	DNP	IR	IR	IR	Р	Р	IA	IA	5	0	1	3
Orzech, Matt		Χ	Χ	Х	Х	Χ	Χ	Χ	IA	IA	IA	PS	PS	PS	PS	PS	0	0	0	3
Overton, Matt		Χ	Χ	PS	PS	PS	PS	Р	Р	Р	Р	Р	Р	Р	Р	Р	9	0	0	0
Perry, Senorise		Р	IR	IR	IR	IR	IR	IR	IR	Р	Р	Р	P	Р	IA	IA	7	0	0	2
Pruitt, MyCole		Р	Р	R/C	R/C	TE	TE	P	IA	IA	IA	TE	P	Р	Р	Р	11	4	0	3
Quessenberry, Dav	id PS	PS	PS	Р	PS	Р	Р	Р	Р	Р	LT	LT	LT	LT	LT	LT	12	6	0	0

Tennessee Titans 2021 Media Guide 2020 Review

TENNESSEE TITANS 2020 REGULAR SEASON PARTICIPATION CHART

9/14	9/20	9/27	10/13	10/18	10/25	11/1	11/8	11/12	11/22	11/29	12/6	12/13	12/20	12/27	1/3	8	Season	Totals	
Player @Den	Jax	@Min	Buf	Hou	Pit	@Cin	Chi	Ind	@Bal	@Ind	Cle	@Jax	Det	@GB	@Hou	GP	GS	DNP	IA
Ray, WyattPS	PS	PS	PS	PS	PS	PS	Р	PS	PS	PS	PS	IA	Р	Р	OLB	4	1	0	1
Raymond, Kalif P	WR	Р	WR	Р	Р	Р	Р	WR	Р	Р	Р	Р	R/C	Р	Р	15	3	0	0
Reed, Brooks X	X	X	X	X	X	X	X	X	X	X	PS	PS	IA	OLB	Р	2	1	0	1
Roberson, Derick IA	IA	IA	IA	Р	IA	IA	Р	Р	OLB	Р	Р	Р	Р	IA	IA	8	1	0	8
Rogers, Chester X	X	PS	PS	PS	PS	PS	PS	PS	PS	PS	PS	PS	PS	PS	PS	0	0	0	0
Saffold III, Rodger LG	LG	LG	LG	LG	LG	LG	LG	LG	ΙA	LG	LG	LG	LG	LG	LG	15	15	0	1
Sambrailo, Ty P	Р	Р	Р	Р	LT	LT	LT	LT	LT	IR	IR	IR	IR	IR	IR	10	5	0	0
Siemian, Trevor PS	PS	PS	PS	PS	PS	PS	PS	PS	Χ	X	X	X	X	X	Χ	0	0	0	0
Simmons, Jeffery DT	DT	DT	R/C	DT	DT	DT	DT	DT	DT	DT	DT	DT	DT	DT	DT	15	15	0	0
Skipper, Tuzar X	PS	PS	PS	PS	PS	PS	PS	PS	Р	Р	OLB	OLB	PS-I	PS-I	PS-I	4	2	0	0
Sloman, Sam X	Х	Χ	Х	Х	Χ	Χ	Х	X	Х	PS	PS	PS	PS	PS	Р	1	0	0	0
Smith, Jonnu TE	TE	TE	TE	TE	TE	TE	TE	TE	TE	Р	IA	TE	TE	TE	TE	15	14	0	1
Smith, Kobe PS	PS	Χ	X	X	X	X	X	X	X	X	X	X	X	X	Χ	0	0	0	0
Smith, Maurice X	PS	Χ	PS	PS	Χ	X	X	X	Χ	X	X	X	X	X	Χ	0	0	0	0
Smith, Tye P	Р	Р	Р	Р	CB	IA	IR	IR	IR	Р	Р	СВ	CB	Р	Р	12	3	0	1
Swaim, Geoff IA	IA	IA	TE	Р	Р	IA	IA	TE	TE	TE	TE	TE	IA	TE	TE	10	8	0	6
Tannehill, RyanQB	QB	QB	QB	QB	QB	QB	QB	QB	QB	QB	QB	QB	QB	QB	QB	16	16	0	0
Tart, Teair PS	PS	PS	PS	PS	PS	PS	Р	Р	Р	Р	Р	SUS	Р	DE	R/C	7	1	0	0
Tavecchio, Giorgio X	X	Χ	X	X	X	X	X	PS	PS	X	X	X	X	X	Χ	0	0	0	0
Vaccaro, KennySS	SS	SS	SS	SS	SS	SS	SS	SS	IA	SS	SS	IA	IA	SS	SS	13	13	0	3
Westbrook-Ikhine, Nick . IA	Р	Р	Р	WR	Р	Р	Р	Р	Р	Р	IA	Р	Р	Р	Р	14	1	0	2
Wilson, Isaiah R/C	R/C	R/C	R/C	IA	IA	IA	IA	IA	DNP	Р	SUS	NFI	NFI	NFI	NFI	1	0	1	5
Woodside, Logan DNP	DNP	DNP	DNP	DNP	DNP	DNP	DNP	Р	Р	Р	DNP	P	Р	Р	DNP	6	0	10	0

Starters indicated by position (QB, RB, ILB, etc.); P = played but did not start; DNP = active but did not play; IA = inactive for game; PS = practice squad; PS - I = practice squad injured; P/SUS = practice squad/suspended; X = not on roster; IR = injured reserve; SUS = reserve/suspended; NFI = non-football illness; PUP = physically unable to perform; R/O = reserve/opt-out; R/C = reserve/COVID-19; R/PSC = reserve/practice squad COVID-19

TENNESSEE TITANS 2020 POSTSEASON PARTICIPATION CHART

	1/10	Po	stseas	on Tota	ls		1/10	l Po	stseas	on Tota	ls		1/10	Pos	stseas	on Tota	ıls
Player	Bal	GP	GS	DNP	IA	Player	Bal	GP	GS	DNP	IA	Player	Bal	GP	GS	DNP	IA
Adams, Paul	PS	0	0	0	0	Hooker, Amani	Р	1	0	0	0	Quessenberry, Davi	d LT	1	1	0	0
Bates, Daren	Р	1	0	0	0	Hudson, Tommy	PS	0	0	0	0	Ray, Wyatt	Р	1	0	0	0
Batson, Cameron	Р	1	0	0	0	Humphries, Adam	IR	0	0	0	0	Raymond, Kalif	Р	1	0	0	0
Blasingame, Khari	FB	1	1	0	0	Jackson, Adoree'	CB	1	1	0	0	Reed, Brooks	Р	1	0	0	0
Borders, Breon	IR	0	0	0	0	Jackson, Chris	IA	0	0	0	1	Roberson, Derick	IA	0	0	0	1
Brewer, Aaron	R/C	0	0	0	0	Johnson, Marcus	PS	0	0	0	0	Rogers, Chester	PS	0	0	0	0
Brown, A.J.	WR	1	1	0	0	Jones, Ben	С	1	1	0	0	Saffold III, Rodger	LG	1	1	0	0
Brown, Jayon	IR	0	0	0	0	Jones, DaQuan	NT	1	1	0	0	Sambrailo, Ty	IR	0	0	0	0
Brown, Miles	PS	0	0	0	0	Kalu, Joshua	Р	1	0	0	0	Simmons, Jeffery	DT	1	1	0	0
Butler, Malcolm	CB	1	1	0	0	Kelly, Dennis	RT	1	1	0	0	Skipper, Tuzar	PS	0	0	0	0
Byard, Kevin	FS	1	1	0	0	Kemp, Brandon	PS	0	0	0	0	Sloman, Sam	PS	0	0	0	0
Clowney, Jadeveon	IR	0	0	0	0	Kern, Brett	Ρ	1	0	0	0	Smith, Jonnu	TE	1	1	0	0
Compton, Will	Р	1	0	0	0	King II, Desmond	Р	1	0	0	0	Smith, Tye	Р	1	0	0	0
Crawford, Jack	Р	1	0	0	0	Kizer, DeShone	PS	0	0	0	0	Swaim, Geoff	TE	1	1	0	0
Cruikshank, Dane	IR	0	0	0	0	Landry III, Harold	OLB	1	1	0	0	Tannehill, Ryan	QB	1	1	0	0
Daniel, Trevor	PS	0	0	0	0	Lewan, Taylor	IR	0	0	0	0	Tart, Teair	R/C	0	0	0	0
Davis, Corey	Р	1	0	0	0	Long Jr., David	ILB	1	1	0	0	Vaccaro, Kenny	SS	1	1	0	0
Davis, Nate	RG	1	1	0	0	McCann, Tucker	PS-I	0	0	0	0	Westbrook-Ikhine, Ni	ck P	1	0	0	0
Dickerson, Matt	DE	1	1	0	0	McKinney, Anthony	R/O	0	0	0	0	Wilson, Isaiah	NFI	0	0	0	0
Douglas, Jamil	Р	1	0	0	0	McNichols, Jeremy	Ρ	1	0	0	0	Woodside, Logan	DNP	0	0	1	0
Dzubnar, Nick	OLB	1	1	0	0	Milton, Chris	IR	0	0	0	0						
Evans, Darrynton	Р	1	0	0	0	Munyer, Daniel	DNP	0	0	1	0						
Evans, Rashaan	ILB	1	1	0	0	Murchison, Larrell	Р	1	0	0	0						
Firkser, Anthony	Р	1	0	0	0	Newhouse, Marshal	ΙP	1	0	0	0						
Foreman, D'Onta	IA	0	0	0	1	Orchard, Nate	PS	0	0	0	0						
Fulton, Kristian	Р	1	0	0	0	Orr, Kareem	IA	0	0	0	1						
Gostkowski, Stephe	n P	1	0	0	0	Orzech, Matt	PS	0	0	0	0						
Henry, Derrick	RB	1	1	0	0	Overton, Matt	Р	1	0	0	0						
Hesse, Parker	PS	0	0	0	0	Perry, Senorise	IA	0	0	0	1						
Hollister, Cody	PS	0	0	0	0	Pruitt, MyCole	Р	1	0	0	0						

Starters indicated by position (QB, RB, ILB, etc.); P = played but did not start; DNP = active but did not play; IA = inactive for game; PS = practice squad; PS - I = practice squad injured; P/SUS = practice squad/suspended; X = injured reserve; SUS = practice squad/suspended; X = injured reserve/suspended; X =

Tennessee Titans 2021 Media Guide 2020 Review

2020 TENNESSEE TITANS REGULAR SEASON STATISTICS

Won 11, Los	t 5				
Date	W-L	Score	ОТ	Opponent	Attendance
09/14	W	16-14		at Denver	
09/20	W	33-30		Jacksonville	
09/27	W	31-30		at Minnesota	
10/13	W	42-16		Buffalo	8,403
10/18	W	42-36	OT	Houston	10,166
10/25	L	24-27		Pittsburgh	10,355
11/01	L	20-31		at Cincinnati	9,712
11/08	W	24-17		Chicago	13,871
11/12	L	17-34		Indianapolis	13,949
11/22	W	30-24	OT	at Baltimore	
11/29	W	45-26		at Indianapolis	12,464
12/06	L	35-41		Cleveland	13,986
12/13	W	31-10		at Jacksonville	15,896
12/20	W	46-25		Detroit	13,797
12/27	L	14-40		at Green Bay	
01/03	W	41-38		at Houston	12,504

Statistic	Tenn.	0
Total First Downs	381	Opp. 391
Rushing	142	113
Passing	203	247
Penalty	36	31
3rd Down: Made/Att	84/182	111/214
3rd Down Pct.	46.2	51.9
4th Down: Made/Att	10/16	15/26
4th Down Pct.	62.5	57.7
Possession Avg.	28:28	31:32
Total Net Yards	6,343	6,372
Avg. Per Game	396.4	398.3
Total Plays	1,031	1,076
Avg. Per Play	6.2	5.9
Net Yards Rushing	2,690	1,933
Avg. Per Game	168.1	120.8
Total Rushes	521	427
Net Yards Passing	3,653	4,439
Avg. Per Game	228.3	277.4
Sacked/Yards Lost	25/173	19/154
Gross Yards	3,826	4,593
Att./Completions	485/316	630/423
Completion Pct.	65.2	67.1
Had Intercepted	7	15
Punts/Average	50/45.1	45/47.7
Net Punting Avg.	50/40.1	45/41.8
Penalties/Yards	86/783	103/840
Fumbles/Ball Lost	15/5	21/8
Touchdowns	62	55
Rushing	26	18
Passing	33	36
Returns	3	1

Score By Periods	Q1	Q2	Q3	Q4	ОТ	PTS
Team	96	144	101	138	12	491
Opponents	77	143	97	122	0	439

Scoring	TD	Rush	Rec	Ret	K-PAT	FG	s	PTS
Henry	17	17	0	0			0	104
Gostkowski	0	0	0	0	46/48	18/26	0	100
A. Brown	12	0	11	1b			0	72
J. Smith	9	1	8	0			0	54
Sloman	0	0	0	0	5/5	2/2	0	11
Tannehill	7	7	0	0			0	46
C. Davis	5	0	5	0			0	30
Pruitt	3	0	2	1c			0	18
Humphries	2	0	2	0			0	12
Batson	1	0	1	0			0	6
D. Evans	1	0	1	0			0	6
Firkser	1	0	1	0			0	6
Foreman	1	0	1	0			0	6
King	1	0	0	1a			0	6
McNichols	1	1	0	0			0	6
Swaim	1	0	1	0			0	6
Westbrook-Ikhine	0	0	0	0			0	2
Team	62	26	33	3	51/53	20/28	0	491
Opponents	55	18	36	1	42/47	21/23	1	439

a - 63-yd fumble return vs. Chi, 11/8; b - 42-yd kickoff return at lnd, 11/29; c - 3-yd fumble recovery vs. Cle

2-Pt Conv: Tannehill 2, Henry, Westbrook, **TM 4-7**, **OPP 1-8 Sacks:** Landry 5.5, Simmons 3, Crawford 2, D. Jones 2, King 1, J. Brown 1, Fulton 1, Ray 1, Reed 1, Vaccaro 1, R. Evans 0.5, TM 19, OPP 25

FUM/Lost: Tannehill 6/1, Henry 3/2, A. Brown 2/1, Batson 1/0, Brinkley 1/0, C. Davis 1/1, Douglas 1/0

Rushing	No.	Yds	Avg	Long	TD			
Henry	378	2,027	5.4	94t	17			
					7			
Tannehill	43	266	6.2	45t				
McNichols	47	204	4.3	20	1			
Foreman	22	95	4.3	15	0			
D. Evans	14	54	3.9	9	0			
Batson	4	20	5.0	11	0			
Woodside	7	10	1.4	18	0			
Perry	2	9	4.5	6	0			
Hooker	1	4	4.0	4	0			
J. Smith	2	4	2.0	3	1			
	1				0			
Raymond		-3	-3.0	-3				
Team	521	2,690	5.2	94t	26			
Opponents	427	1,933	4.5	59	18			
Receiving	No.	Yds	Avg	Long	TD			
	70	1.075		73t	11			
A. Brown		,	15.4					
C. Davis	65	984	15.1	75t	5			
J. Smith	41	448	10.9	63	8			
Firkser	39	387	9.9	45	1			
Humphries	23	228	9.9	23	2			
•								
Henry	19	114	6.0	53	0			
Batson	12	100	8.3	18	1			
McNichols	12	55	4.6	9	0			
Raymond	9	187	20.8	61	0			
Swaim	9	83	9.2	16	1			
Pruitt	5	49	9.8	22t	2			
Blasingame	4	39	9.8	16	0			
Westbrook-Ikhine	3	33	11.0	19	0			
D. Evans	2	27	13.5	24	1			
Hollister	1	12	12.0	12	0			
Foreman	1	5	5.0	5t	1			
Tannehill	1	0	0.0	0	0			
Team	316	3,826	12.1	75t	33			
Opponents	423	4,593	10.9	75t	36			
Opponents	423	4,595	10.9	731	30			
				_				
Interceptions	No.	Yds	Avg	Long	<u>TD</u>			
Butler	4	111	27.8	68	0			
Hooker	4	11	2.8	6	0			
	1	44						
Fulton	1	44	44.0	44	0			
Fulton Cruikshank	1	13	44.0 13.0	44 13	0			
Fulton	1 1		44.0	44	0			
Fulton Cruikshank	1	13	44.0 13.0	44 13	0			
Fulton Cruikshank Joseph Borders	1 1 1	13 5 0	44.0 13.0 5.0 0.0	44 13 5 0	0 0 0			
Fulton Cruikshank Joseph Borders J. Brown	1 1 1	13 5 0 0	44.0 13.0 5.0 0.0 0.0	44 13 5 0	0 0 0 0			
Fulton Cruikshank Joseph Borders J. Brown Byard	1 1 1 1	13 5 0 0	44.0 13.0 5.0 0.0 0.0	44 13 5 0 0	0 0 0 0 0			
Fulton Cruikshank Joseph Borders J. Brown Byard Landry	1 1 1 1 1	13 5 0 0 0	44.0 13.0 5.0 0.0 0.0 0.0	44 13 5 0 0 0	0 0 0 0 0 0			
Fulton Cruikshank Joseph Borders J. Brown Byard	1 1 1 1 1 1 0	13 5 0 0	44.0 13.0 5.0 0.0 0.0	44 13 5 0 0 0 0 5	0 0 0 0 0 0 0			
Fulton Cruikshank Joseph Borders J. Brown Byard Landry	1 1 1 1 1	13 5 0 0 0	44.0 13.0 5.0 0.0 0.0 0.0	44 13 5 0 0 0	0 0 0 0 0 0			
Fulton Cruikshank Joseph Borders J. Brown Byard Landry T. Smith Team	1 1 1 1 1 1 0 15	13 5 0 0 0 5 189	44.0 13.0 5.0 0.0 0.0 0.0 0.0 12.6	44 13 5 0 0 0 0 5 68	0 0 0 0 0 0 0 0			
Fulton Cruikshank Joseph Borders J. Brown Byard Landry T. Smith	1 1 1 1 1 1 0	13 5 0 0 0 0 5	44.0 13.0 5.0 0.0 0.0 0.0 0.0	44 13 5 0 0 0 0 5	0 0 0 0 0 0 0			
Fulton Cruikshank Joseph Borders J. Brown Byard Landry T. Smith Team Opponents	1 1 1 1 1 1 0 15 7	13 5 0 0 0 0 5 189 81	44.0 13.0 5.0 0.0 0.0 0.0 0.0 12.6 11.6	44 13 5 0 0 0 5 68 25	0 0 0 0 0 0 0 0 0	In	Lα	E
Fulton Cruikshank Joseph Borders J. Brown Byard Landry T. Smith Team Opponents Punting	1 1 1 1 1 1 0 15 7	13 5 0 0 0 5 189 81	44.0 13.0 5.0 0.0 0.0 0.0 0.0 12.6 11.6	44 13 5 0 0 0 5 68 25	0 0 0 0 0 0 0 0 0 0 0	<u>In</u> 22	Lg 66	<u> </u>
Fulton Cruikshank Joseph Borders J. Brown Byard Landry T. Smith Team Opponents Punting Kern	1 1 1 1 1 1 0 15 7	13 5 0 0 0 5 189 81 Yds	44.0 13.0 5.0 0.0 0.0 0.0 0.0 12.6 11.6 Avg 45.8	44 13 5 0 0 0 0 5 68 25 Net	0 0 0 0 0 0 0 0 0 0 0 0 0 0 0 0 0 0 0	22	66	0
Fulton Cruikshank Joseph Borders J. Brown Byard Landry T. Smith Team Opponents Punting Kern Allen	1 1 1 1 1 1 0 15 7 No.	13 5 0 0 0 0 5 189 81 Yds	44.0 13.0 5.0 0.0 0.0 0.0 0.0 12.6 11.6 45.8 50.5	44 13 5 0 0 0 0 5 68 25 Net 41.5 40.0	0 0 0 0 0 0 0 0 0 0 0 0 0 0 0 0	22 0	66 65	0
Fulton Cruikshank Joseph Borders J. Brown Byard Landry T. Smith Team Opponents Punting Kern Allen Daniel	1 1 1 1 1 1 1 0 15 7	13 5 0 0 0 5 189 81 Yds 1,695 404 157	44.0 13.0 5.0 0.0 0.0 0.0 0.0 12.6 11.6 Avg 45.8 50.5 39.3	44 13 5 0 0 0 0 5 68 25 Net 41.5 40.0 30.0	0 0 0 0 0 0 0 0 0 0 0 0 0 0 0	22 0 0	66 65 52	0 0 1
Fulton Cruikshank Joseph Borders J. Brown Byard Landry T. Smith Team Opponents Punting Kern Allen	1 1 1 1 1 1 0 15 7 No.	13 5 0 0 0 0 5 189 81 Yds	44.0 13.0 5.0 0.0 0.0 0.0 0.0 12.6 11.6 45.8 50.5	44 13 5 0 0 0 0 5 68 25 Net 41.5 40.0	0 0 0 0 0 0 0 0 0 0 0 0 0 0 0 0	22 0	66 65	0
Fulton Cruikshank Joseph Borders J. Brown Byard Landry T. Smith Team Opponents Punting Kern Allen Daniel	1 1 1 1 1 1 1 0 15 7	13 5 0 0 0 5 189 81 Yds 1,695 404 157	44.0 13.0 5.0 0.0 0.0 0.0 0.0 12.6 11.6 Avg 45.8 50.5 39.3	44 13 5 0 0 0 0 5 68 25 Net 41.5 40.0 30.0	0 0 0 0 0 0 0 0 0 0 0 0 0 0 0	22 0 0	66 65 52	0 0 1
Fulton Cruikshank Joseph Borders J. Brown Byard Landry T. Smith Team Opponents Punting Kern Allen Daniel Team	1 1 1 1 1 1 0 15 7 No.	13 5 0 0 0 0 5 189 81 Yds 1,695 404 157 2,256	44.0 13.0 5.0 0.0 0.0 0.0 0.0 12.6 11.6 Avg 45.8 50.5 39.3 45.1	44 13 5 0 0 0 0 5 68 25 Net 41.5 40.0 30.0 40.1	0 0 0 0 0 0 0 0 0 0 0 0 0 0 0 0 0 0 0	22 0 0 22	66 65 52 66	0 0 1 1
Fulton Cruikshank Joseph Borders J. Brown Byard Landry T. Smith Team Opponents Punting Kern Allen Daniel Team Opponents	1 1 1 1 1 1 0 15 7 No.	13 5 0 0 0 0 5 189 81 Yds 1,695 404 157 2,256 2,147	44.0 13.0 5.0 0.0 0.0 0.0 12.6 11.6 45.8 50.5 39.3 45.1 47.7	44 13 5 0 0 0 0 5 68 25 Net 41.5 40.0 30.0 40.1 41.8	0 0 0 0 0 0 0 0 0 0 0 0 0 0 0 0 0 0 0	22 0 0 22 19	66 65 52 66	0 0 1 1
Fulton Cruikshank Joseph Borders J. Brown Byard Landry T. Smith Team Opponents Punting Kern Allen Daniel Team Opponents Punt Returns	1 1 1 1 1 1 1 0 15 7 No. 37 8 4 50 45	13 5 0 0 0 0 5 189 81 Yds 1,695 404 157 2,256 2,147	44.0 13.0 5.0 0.0 0.0 0.0 12.6 11.6 Avg 45.8 50.5 39.3 45.1 47.7	44 13 5 0 0 0 5 68 25 Net 41.5 40.0 30.0 40.1 41.8	0 0 0 0 0 0 0 0 0 0 0 0 0 0 0 4 3 3	22 0 0 22 19	66 65 52 66	0 0 1 1
Fulton Cruikshank Joseph Borders J. Brown Byard Landry T. Smith Team Opponents Punting Kern Allen Daniel Team Opponents Punt Returns Raymond	1 1 1 1 1 1 1 0 15 7 No. 37 8 4 50 45	13 5 0 0 0 0 5 189 81 Yds 1,695 404 157 2,256 2,147 FC	44.0 13.0 5.0 0.0 0.0 0.0 0.0 12.6 11.6 Avg 45.8 50.5 39.3 45.1 47.7 Yds	44 13 5 0 0 0 5 68 25 Net 41.5 40.0 40.1 41.8 Avg 9.0	0 0 0 0 0 0 0 0 0 0 0 0 0 0 4 3 1 0 4 3 1 1	22 0 0 22 19 TD	66 65 52 66	0 0 1 1
Fulton Cruikshank Joseph Borders J. Brown Byard Landry T. Smith Team Opponents Punting Kern Allen Daniel Team Opponents Punt Returns Raymond Batson	1 1 1 1 1 1 1 0 15 7 No. 37 8 4 50 45 Ret 23	13 5 0 0 0 0 5 189 81 Yds 1,695 404 157 2,256 2,147 FC	44.0 13.0 5.0 0.0 0.0 0.0 0.0 12.6 11.6 Avg 45.8 50.5 39.3 45.1 47.7 Yds 208	44 13 5 0 0 0 5 68 25 Net 41.5 40.0 30.0 40.1 41.8 Avg 9.0	0 0 0 0 0 0 0 0 0 0 0 0 0 0 0 0 4 3 1	22 0 0 22 19 TD 0	66 65 52 66	0 0 1 1
Fulton Cruikshank Joseph Borders J. Brown Byard Landry T. Smith Team Opponents Punting Kern Allen Daniel Team Opponents Punt Returns Raymond	1 1 1 1 1 1 1 0 15 7 No. 37 8 4 50 45	13 5 0 0 0 0 5 189 81 Yds 1,695 404 157 2,256 2,147 FC	44.0 13.0 5.0 0.0 0.0 0.0 0.0 12.6 11.6 Avg 45.8 50.5 39.3 45.1 47.7 Yds	44 13 5 0 0 0 5 68 25 Net 41.5 40.0 40.1 41.8 Avg 9.0	0 0 0 0 0 0 0 0 0 0 0 0 0 0 4 3 1 0 4 3 1 1	22 0 0 22 19 TD	66 65 52 66	0 0 1 1
Fulton Cruikshank Joseph Borders J. Brown Byard Landry T. Smith Team Opponents Punting Kern Allen Daniel Team Opponents Punt Returns Raymond Batson	1 1 1 1 1 1 1 5 7 No. 37 8 4 50 45 Ret 23	13 5 0 0 0 0 5 189 81 Yds 1,695 404 157 2,256 2,147 FC	44.0 13.0 5.0 0.0 0.0 0.0 0.0 12.6 11.6 Avg 45.8 50.5 39.3 45.1 47.7 Yds 208	44 13 5 0 0 0 5 68 25 Net 41.5 40.0 30.0 40.1 41.8 Avg 9.0	0 0 0 0 0 0 0 0 0 0 0 0 0 0 0 0 4 3 1	22 0 0 22 19 TD 0	66 65 52 66	0 0 1 1
Fulton Cruikshank Joseph Borders J. Brown Byard Landry T. Smith Team Opponents Punting Kern Allen Daniel Team Opponents Punt Returns Raymond Batson Team	1 1 1 1 1 1 1 1 5 7 No. 37 8 4 50 45 Ret 23	13 5 0 0 0 0 5 189 81 Yds 1,695 404 157 2,256 2,147 FC	44.0 13.0 5.0 0.0 0.0 0.0 0.0 12.6 11.6 Avg 45.8 50.5 39.3 45.1 47.7 Yds 208 0 208	444 13 5 0 0 0 5 68 25 Net 41.5 40.0 30.0 40.1 41.8 Avg 9.0 9.0	0 0 0 0 0 0 0 0 0 0 0 0 0 0 4 3 1 0 4 3 3 Long 40	22 0 0 22 19 TD 0 0	66 65 52 66	0 0 1 1
Fulton Cruikshank Joseph Borders J. Brown Byard Landry T. Smith Team Opponents Punting Kern Allen Daniel Team Opponents Punt Returns Raymond Batson Team Opponents	1 1 1 1 1 1 1 0 15 7 No. 37 8 4 50 45 Ret 23 0 23 20	13 5 0 0 0 5 189 81 Yds 1,695 404 157 2,256 2,147 FC 11 1 12 13	44.0 13.0 5.0 0.0 0.0 0.0 0.0 12.6 11.6 Avg 45.8 50.5 39.3 45.1 47.7 Yds 208 0 208 171	44 13 5 0 0 0 5 68 25 Net 41.5 40.0 40.1 41.8 Avg 9.0 9.0 8.6	0 0 0 0 0 0 0 0 0 0 0 0 0 0 0 0 4 3 1 0 4 3 4 4 5 5 5 6 6 7 7 8 8 8 9 8 9 8 9 8 9 8 9 8 9 8 9 8 9	22 0 0 22 19 TD 0 0	66 65 52 66	0 0 1 1
Fulton Cruikshank Joseph Borders J. Brown Byard Landry T. Smith Team Opponents Punting Kern Allen Daniel Team Opponents Punt Returns Raymond Batson Team Opponents Kickoff Returns	1 1 1 1 1 1 1 1 1 1 1 1 1 1 1 1 1 1 1	13 5 0 0 0 5 189 81 Yds 1,695 404 157 2,256 2,147 FC 11 1 12 13 Yds	44.0 13.0 5.0 0.0 0.0 0.0 12.6 11.6 45.8 50.5 39.3 45.1 47.7 Yds 208 0 208 171	44 13 5 0 0 0 5 68 25 Net 41.5 40.0 30.0 40.1 41.8 Avg 9.0 9.0 8.6 Long	0 0 0 0 0 0 0 0 0 0 0 0 0 0 0 4 3 1 0 4 3 4 40 57 TD	22 0 0 22 19 TD 0 0	66 65 52 66	0 0 1 1
Fulton Cruikshank Joseph Borders J. Brown Byard Landry T. Smith Team Opponents Punting Kern Allen Daniel Team Opponents Punt Returns Raymond Batson Team Opponents Kickoff Returns Raymond Raymond	1 1 1 1 1 1 1 0 15 7 No. 37 8 4 50 45 Ret 23 0 0 15 0 15 0 15 0 15 0 15 0 15 0 15 0	13 5 0 0 0 5 189 81 Yds 1,695 404 157 2,256 2,147 FC 11 1 12 13 Yds 275	44.0 13.0 5.0 0.0 0.0 0.0 0.0 12.6 11.6 Avg 45.8 50.5 39.3 45.1 47.7 Yds 208 0 208 171 Avg 18.3	444 13 5 0 0 0 5 68 25 Net 41.5 40.0 30.0 40.1 41.8 Avg 9.0 8.6 Long	0 0 0 0 0 0 0 0 0 0 0 0 0 0 0 0 0 0 0	22 0 0 22 19 TD 0 0	66 65 52 66	0 0 1 1
Fulton Cruikshank Joseph Borders J. Brown Byard Landry T. Smith Team Opponents Punting Kern Allen Daniel Team Opponents Punt Returns Raymond Batson Team Opponents Kickoff Returns Raymond Batson Baymond Batson	1 1 1 1 1 1 1 0 15 7 No. 37 8 4 50 45 Ret 23 0 23 20 No.	13 5 0 0 0 0 5 189 81 Yds 1,695 404 157 2,256 2,147 FC 11 1 12 13 Yds 275 231	44.0 13.0 5.0 0.0 0.0 0.0 0.0 12.6 11.6 Avg 45.8 50.5 39.3 45.1 47.7 Yds 208 0 208 171 Avg 18.3 21.0	444 13 5 0 0 0 5 68 25 Net 41.5 40.0 40.1 41.8 Avg 9.0 9.0 8.6 Long 30 35	0 0 0 0 0 0 0 0 0 0 0 0 0 0 0 0 0 4 3 1 0 4 3 3 4 5 5 7 7 7 7 7 7 7 7 7 7 7 7 7 7 7 7 7	22 0 0 22 19 TD 0 0	66 65 52 66	0 0 1 1
Fulton Cruikshank Joseph Borders J. Brown Byard Landry T. Smith Team Opponents Punting Kern Allen Daniel Team Opponents Punt Returns Raymond Batson Team Opponents Kickoff Returns Raymond Batson D. Evans	1 1 1 1 1 1 1 1 1 1 1 1 1 1 1 1 1 1 1	13 5 0 0 0 0 5 189 81 Yds 1,695 404 157 2,256 2,147 FC 11 1 12 13 Yds 275 231 206	44.0 13.0 5.0 0.0 0.0 0.0 0.0 12.6 11.6 Avg 45.8 50.5 345.1 47.7 Yds 208 0 208 171 Avg 18.3 21.0 22.9	44 13 5 0 0 0 5 68 25 Net 41.5 40.0 30.0 40.1 41.8 Avg 9.0 9.0 8.6 Long 30 35 31	0 0 0 0 0 0 0 0 0 0 0 0 0 0 0 0 0 0 0	22 0 0 22 19 TD 0 0	66 65 52 66	0 0 1 1
Fulton Cruikshank Joseph Borders J. Brown Byard Landry T. Smith Team Opponents Punting Kern Allen Daniel Team Opponents Punt Returns Raymond Batson Team Opponents Kickoff Returns Raymond Batson Baymond Batson	1 1 1 1 1 1 1 0 15 7 No. 37 8 4 50 45 Ret 23 0 23 20 No.	13 5 0 0 0 0 5 189 81 Yds 1,695 404 157 2,256 2,147 FC 11 1 12 13 Yds 275 231	44.0 13.0 5.0 0.0 0.0 0.0 0.0 12.6 11.6 Avg 45.8 50.5 39.3 45.1 47.7 Yds 208 0 208 171 Avg 18.3 21.0	444 13 5 0 0 0 5 68 25 Net 41.5 40.0 40.1 41.8 Avg 9.0 9.0 8.6 Long 30 35	0 0 0 0 0 0 0 0 0 0 0 0 0 0 0 0 0 4 3 1 0 4 3 3 4 5 5 7 7 7 7 7 7 7 7 7 7 7 7 7 7 7 7 7	22 0 0 22 19 TD 0 0	66 65 52 66	0 0 1 1
Fulton Cruikshank Joseph Borders J. Brown Byard Landry T. Smith Team Opponents Punting Kern Allen Daniel Team Opponents Punt Returns Raymond Batson Team Opponents Kickoff Returns Raymond Batson D. Evans	1 1 1 1 1 1 1 1 1 1 1 1 1 1 1 1 1 1 1	13 5 0 0 0 0 5 189 81 Yds 1,695 404 157 2,256 2,147 FC 11 1 12 13 Yds 275 231 206	44.0 13.0 5.0 0.0 0.0 0.0 0.0 12.6 11.6 Avg 45.8 50.5 39.3 45.1 47.7 Yds 208 0 208 171 Avg 18.3 21.0 22.9 11.0	44 13 5 0 0 0 5 68 25 Net 41.5 40.0 30.0 40.1 41.8 Avg 9.0 9.0 8.6 Long 30 35 31	0 0 0 0 0 0 0 0 0 0 0 0 0 0 0 0 0 0 0	22 0 0 22 19 TD 0 0	66 65 52 66	0 0 1 1
Fulton Cruikshank Joseph Borders J. Brown Byard Landry T. Smith Team Opponents Punting Kern Allen Daniel Team Opponents Punt Returns Raymond Batson Team Opponents Kickoff Returns Raymond Batson Description	1 1 1 1 1 1 0 15 7 No. 37 8 4 50 45 Ret 23 0 23 20 No.	13 5 0 0 0 0 5 189 81 Yds 1,695 404 157 2,256 2,147 FC 11 1 12 13 Yds 275 231 206 11 42	44.0 13.0 5.0 0.0 0.0 0.0 0.0 12.6 11.6 Avg 45.8 50.3 45.1 47.7 Yds 208 0 208 171 Avg 18.3 21.0 22.9 11.0 42.0	444 13 5 0 0 0 0 5 68 25 Net 41.5 40.0 30.0 40.1 41.8 Avg 9.0 9.0 8.6 Long 30 35 31 11 42t	0 0 0 0 0 0 0 0 0 0 0 0 0 0 0 0 0 0 4 3 1 0 4 4 3 	22 0 0 22 19 TD 0 0	66 65 52 66	0 0 1 1
Fulton Cruikshank Joseph Borders J. Brown Byard Landry T. Smith Team Opponents Punting Kern Allen Daniel Team Opponents Punt Returns Raymond Batson Team Opponents Kickoff Returns Raymond Batson D. Evans Blasingame A. Brown Kalu	1 1 1 1 1 1 0 15 7 No. 37 8 4 50 45 Ret 23 0 23 20 No.	13 5 0 0 0 0 5 189 81 Yds 1,695 404 157 2,256 2,147 FC 11 1 12 13 Yds 275 231 206 11 42 2	44.0 13.0 5.0 0.0 0.0 0.0 0.0 12.6 11.6 Avg 45.8 50.5 39.3 45.1 47.7 Yds 208 0 208 171 Avg 18.3 21.0 22.9 11.0 42.0 2.0	444 13 5 0 0 0 0 5 68 25 Net 41.5 40.0 30.0 40.1 41.8 Avg 9.0 9.0 8.6 Long 30 35 31 11 42t 2	0 0 0 0 0 0 0 0 0 0 0 0 0 0 0 0 0 0 4 3 1 0 4 4 3 5 7 7 7 7 7 0 0 0 0 0 0 0 0 0 0 0 0 0 0	22 0 0 22 19 TD 0 0	66 65 52 66	0 0 1 1
Fulton Cruikshank Joseph Borders J. Brown Byard Landry T. Smith Team Opponents Punting Kern Allen Daniel Team Opponents Punt Returns Raymond Batson Team Opponents Kickoff Returns Raymond Batson D. Evans Blasingame A. Brown Kalu Team	1 1 1 1 1 1 1 1 1 1 1 1 1 1 1 1 1 1 1	13 5 0 0 0 0 5 189 81 Yds 1,695 404 157 2,256 2,147 FC 11 1 12 13 Yds 275 231 206 11 42 2767	44.0 13.0 5.0 0.0 0.0 0.0 0.0 12.6 11.6 4vg 45.8 50.5 39.3 45.1 47.7 Yds 208 0 208 171 Avg 18.3 21.0 22.9 11.0 42.0 2.0 20.2	444 13 5 0 0 0 0 5 68 25 Net 41.5 40.0 30.0 40.1 41.8 Avg 9.0 9.0 8.6 Long 30 35 31 11 42t 22 42t	0 0 0 0 0 0 0 0 0 0 0 0 0 0 0 0 0 0 0	22 0 0 22 19 TD 0 0	66 65 52 66	0 0 1 1
Fulton Cruikshank Joseph Borders J. Brown Byard Landry T. Smith Team Opponents Punting Kern Allen Daniel Team Opponents Punt Returns Raymond Batson Team Opponents Kickoff Returns Raymond Batson D. Evans Blasingame A. Brown Kalu	1 1 1 1 1 1 0 15 7 No. 37 8 4 50 45 Ret 23 0 23 20 No.	13 5 0 0 0 0 5 189 81 Yds 1,695 404 157 2,256 2,147 FC 11 1 12 13 Yds 275 231 206 11 42 2	44.0 13.0 5.0 0.0 0.0 0.0 0.0 12.6 11.6 Avg 45.8 50.5 39.3 45.1 47.7 Yds 208 0 208 171 Avg 18.3 21.0 22.9 11.0 42.0 2.0	444 13 5 0 0 0 0 5 68 25 Net 41.5 40.0 30.0 40.1 41.8 Avg 9.0 9.0 8.6 Long 30 35 31 11 42t 2	0 0 0 0 0 0 0 0 0 0 0 0 0 0 0 0 0 0 4 3 1 0 4 4 3 5 7 7 7 7 7 0 0 0 0 0 0 0 0 0 0 0 0 0 0	22 0 0 22 19 TD 0 0	66 65 52 66	0 0 1 1
Fulton Cruikshank Joseph Borders J. Brown Byard Landry T. Smith Team Opponents Punting Kern Allen Daniel Team Opponents Punt Returns Raymond Batson Team Opponents Kickoff Returns Raymond Batson D. Evans Blasingame A. Brown Kalu Team	1 1 1 1 1 1 1 1 1 1 1 1 1 1 1 1 1 1 1	13 5 0 0 0 0 5 189 81 Yds 1,695 404 157 2,256 2,147 FC 11 1 12 13 Yds 275 231 206 11 42 2767	44.0 13.0 5.0 0.0 0.0 0.0 0.0 12.6 11.6 4vg 45.8 50.5 39.3 45.1 47.7 Yds 208 0 208 171 Avg 18.3 21.0 22.9 11.0 42.0 2.0 20.2	444 13 5 0 0 0 0 5 68 25 Net 41.5 40.0 30.0 40.1 41.8 Avg 9.0 9.0 8.6 Long 30 35 31 11 42t 22 42t	0 0 0 0 0 0 0 0 0 0 0 0 0 0 0 0 0 0 0	22 0 0 22 19 TD 0 0	66 65 52 66	0 0 1 1
Fulton Cruikshank Joseph Borders J. Brown Byard Landry T. Smith Team Opponents Punting Kern Allen Daniel Team Opponents Punt Returns Raymond Batson Team Opponents Kickoff Returns Raymond Batson Team Opponents Kickoff Returns Raymond Batson D. Evans Blasingame A. Brown Kalu Team Opponents Field Goals	1 1 1 1 1 1 1 1 1 1 1 1 1 1 1 1 1 1 1	13 5 0 0 0 0 5 189 81 Yds 1,695 404 157 2,256 2,147 FC 11 1 12 13 Yds 275 231 206 11 42 2767	44.0 13.0 5.0 0.0 0.0 0.0 0.0 12.6 11.6 4vg 45.8 50.5 39.3 45.1 47.7 Yds 208 0 208 171 Avg 18.3 21.0 22.9 11.0 42.0 2.0 20.2	444 13 5 0 0 0 5 68 25 Net 41.5 40.0 30.0 40.1 41.8 Avg 9.0 9.0 8.6 Long 30 35 31 11 42t 2 42t 49	0 0 0 0 0 0 0 0 0 0 0 0 0 0 0 0 0 0 0	22 0 0 22 19 TD 0 0	66 65 52 66	0 0 1 1
Fulton Cruikshank Joseph Borders J. Brown Byard Landry T. Smith Team Opponents Punting Kern Allen Daniel Team Opponents Punt Returns Raymond Batson Team Opponents Kickoff Returns Raymond Batson D. Evans Blasingame A. Brown Kalu Team Opponents	1 1 1 1 1 1 1 1 1 1 1 1 1 1 1 1 1 1 1	13 5 0 0 0 0 5 189 81 Yds 1,695 404 157 2,256 2,147 FC 11 1 12 13 Yds 275 231 206 11 42 2 767 823	44.0 13.0 5.0 0.0 0.0 0.0 0.0 12.6 11.6 Avg 45.8 50.5 39.3 45.1 47.7 Yds 208 0 171 Avg 18.3 21.0 22.9 11.0 42.0 2.0 20.2 22.2	444 13 5 0 0 0 0 5 68 25 Net 41.5 40.0 30.0 40.1 41.8 Avg 9.0 9.0 8.6 Long 30 35 31 11 42t 2 42t 49	0 0 0 0 0 0 0 0 0 0 0 0 0 0 0 0 0 0 0	22 0 0 22 19 TD 0 0	66 65 52 66	0 0 1 1
Fulton Cruikshank Joseph Borders J. Brown Byard Landry T. Smith Team Opponents Punting Kern Allen Daniel Team Opponents Punt Returns Raymond Batson Team Opponents Kickoff Returns Raymond Batson Team Opponents Kickoff Returns Raymond Batson D. Evans Blasingame A. Brown Kalu Team Opponents Field Goals	1 1 1 1 1 1 1 1 1 1 1 1 1 1 1 1 1 1 1	13 5 0 0 0 0 5 189 81 Yds 1,695 404 157 2,256 2,147 FC 11 1 12 13 Yds 275 231 206 11 42 2 767 823 20-29 2/3	44.0 13.0 5.0 0.0 0.0 0.0 0.0 12.6 11.6 Avg 45.8 50.5 39.3 45.1 47.7 Yds 208 0 208 171 Avg 18.3 21.0 22.9 11.0 42.0 2.0 20.2 22.2	444 13 5 0 0 0 5 68 25 Net 41.5 40.0 30.0 40.1 41.8 Avg 9.0 8.6 Long 30 35 31 11 42t 2 42t 49 40-49 5/10	0 0 0 0 0 0 0 0 0 0 0 0 0 0 0 0 0 0 0	22 0 0 22 19 TD 0 0	66 65 52 66	0 0 1 1
Fulton Cruikshank Joseph Borders J. Brown Byard Landry T. Smith Team Opponents Punting Kern Allen Daniel Team Opponents Punt Returns Raymond Batson Team Opponents Kickoff Returns Raymond Batson Team Opponents Kickoff Returns Raymond Batson Team Opponents Field Goals Gostkowski Sloman	1 1 1 1 1 1 1 1 1 1 1 1 1 1 1 1 1 1 1	13 5 0 0 0 0 5 189 81 Yds 1,695 404 157 2,256 2,147 FC 11 1 12 13 Yds 275 231 206 11 42 2 767 823 202 203 207 207 207 207 207 207 207 207	44.0 13.0 5.0 0.0 0.0 0.0 0.0 12.6 11.6 Avg 45.8 50.5 39.3 45.1 47.7 Yds 208 0 208 171 Avg 18.3 21.0 22.9 11.0 42.0 20.2 20.2 22.2 30-39 4/5	444 13 5 0 0 0 0 5 68 25 Net 41.5 40.0 30.0 40.1 41.8 Avg 9.0 9.0 8.6 Long 30 35 31 11 42t 2 42t 49 40-49 5/10 1/1	0 0 0 0 0 0 0 0 0 0 0 0 0 0 0 0 0 0 4 3 1 0 4 4 3 2 1 0 0 0 0 0 0 0 0 0 0 0 0 0 0 0 0 0 0	22 0 0 22 19 TD 0 0	66 65 52 66	0 0 1 1
Fulton Cruikshank Joseph Borders J. Brown Byard Landry T. Smith Team Opponents Punting Kern Allen Daniel Team Opponents Punt Returns Raymond Batson Team Opponents Kickoff Returns Raymond Batson Team Opponents Kickoff Returns Raymond Batson Team Opponents Field Goals Gostkowski Sloman Team	1 1 1 1 1 1 1 1 1 1 1 1 1 1 1 1 1 1 1	13 5 0 0 0 0 5 189 81 Yds 1,695 404 157 2,256 2,147 FC 11 1 12 13 Yds 275 231 206 11 42 2 767 823 20/20 2/3 0/4 0/4 0/4 0/4 0/4 0/4 0/4 0/4	44.0 13.0 5.0 0.0 0.0 0.0 0.0 12.6 11.6 Avg 45.8 50.5 39.3 45.1 47.7 Yds 208 0 208 171 Avg 18.3 21.0 22.9 11.0 22.9 11.0 22.9 11.0 12.0 20.2 22.2 30-39	444 13 5 0 0 0 0 5 68 25 Net 41.5 40.0 30.0 40.1 41.8 Avg 9.0 9.0 8.6 Long 30 35 31 11 42t 2 42t 49 40-49 5/10 1/1 6/11	0 0 0 0 0 0 0 0 0 0 0 0 0 0 0 0 0 0 4 3 1 0 4 4 3 2 5 7 7 7 8 0 0 0 0 0 0 0 0 0 0 0 0 0 0 0 0	22 0 0 22 19 TD 0 0	66 65 52 66	0 0 1 1
Fulton Cruikshank Joseph Borders J. Brown Byard Landry T. Smith Team Opponents Punting Kern Allen Daniel Team Opponents Punt Returns Raymond Batson Team Opponents Kickoff Returns Raymond Batson Team Opponents Kickoff Returns Raymond Batson Team Opponents Field Goals Gostkowski Sloman	1 1 1 1 1 1 1 1 1 1 1 1 1 1 1 1 1 1 1	13 5 0 0 0 0 5 189 81 Yds 1,695 404 157 2,256 2,147 FC 11 1 12 13 Yds 275 231 206 11 42 2 767 823 202 203 207 207 207 207 207 207 207 207	44.0 13.0 5.0 0.0 0.0 0.0 0.0 12.6 11.6 Avg 45.8 50.5 39.3 45.1 47.7 Yds 208 0 208 171 Avg 18.3 21.0 22.9 11.0 42.0 20.2 20.2 22.2 30-39 4/5	444 13 5 0 0 0 0 5 68 25 Net 41.5 40.0 30.0 40.1 41.8 Avg 9.0 9.0 8.6 Long 30 35 31 11 42t 2 42t 49 40-49 5/10 1/1	0 0 0 0 0 0 0 0 0 0 0 0 0 0 0 0 0 0 4 3 1 0 4 4 3 2 1 0 0 0 0 0 0 0 0 0 0 0 0 0 0 0 0 0 0	22 0 0 22 19 TD 0 0	66 65 52 66	0 0 1 1

Gostkowski: (47N,44B,42N,25G) (51G,49G) (39G,31G, 30G,51G,54G,55G) () (27B,37N) (51G,45N) (53N) (40G) (50G,44N) (40G,40G,22G) (49G) () (53G) (38G) () ()

(51G,45N) (53N) (40G) (30G,44N) (40G,40G,22G) (49G) () (33G) (36G) () () (37G,37G) (53N) (40G) (50G,44N) (40G,40G,22G) (49G) () (53G) (38G) () (47G,37G) (27G,37G) (27G,47G) (27

(27G,43G) (53B,53G) (53G) () (24G,43G,28G,51G)

Passing	Att	Cmp	Yds	Cmp%	Yds/Att	TD	TD%	Int	Int%	Long	Sack/Lost	Rating
Tannehill	481	315	3,819	65.5	7.94	33	6.9	7	1.5	75t	24/173	106.5
Woodside	3	1	7	33.3	2.33	0	0.0	0	0.0	7	0/0	42.4
Kern	1	0	0	0.0	0.00	0	0.0	0	0.0		0/0	39.6
Humphries	0	0	0			0		0			1/0	
Team	485	316	3,826	65.2	7.89	33	6.8	7	1.4	75t	25/173	105.9
Opponents	630	423	4,593	67.1	7.29	36	5.7	15	2.4	75t	19/154	97.5

Tennessee Titans 2021 Media Guide 2020 Review

2020 TENNESSEE TITANS REGULAR SEASON DEFENSIVE STATISTICS

		TACKLE	S	SAC	CKS	I		INTE	RCEPTIC	NS			FUMI	BLES	
PLAYER	Tot	Solo	Asst	Sk	Yds	QBP	TFL	No	Yds	Lg	TD	PD	FF	FR	Yds
Byard, Kevin	111	79	32	0.0	0.0	2	1	1	0	0	0	7	1	0	0
Butler, Malcolm	100	86	14	0.0	0.0	0	1	4	111	68	0	14	0	0	0
Evans, Rashaan	96	59	37	0.5	0.5	6	1	0	0	0	0	5	0	1	25
Vaccaro, Kenny	83	62	21	1.0	4.0	4	6	0	0	0	0	5	0	1	53
Brown, Jayon	76	45	31	1.0	6.0	4	5	1	0	0	0	8	2	0	0
Landry III, Harold	69	46	23	5.5	45.5	32	10	1	0	0	0	5	0	0	0
Long Jr., David	50	28	22	0.0	0.0	1	2	0	0	0	0	2	0	0	0
Jones, DaQuan	49	29	20	2.0	13.0	10	6	0	0	0	0	0	1	0	0
Simmons, Jeffery	49	24	25	3.0	24.0	20	3	0	0	0	0	5	1	3	0
Hooker, Amani	44	30	14	0.0	0.0	0	1	4	11	6	0	8	0	0	0
King II, Desmond	31	21	10	1.0	2.0	3	2	0	0	0	0	2	0	1	63t
Joseph, Johnathan	29	25	4	0.0	0.0	0	2	1	5	5	0	5	1	0	0
Crawford, Jack	28	20	8	2.0	28.0	9	3	0	0	0	0	0	1	0	0
Borders, Breon	27	22	5	0.0	0.0	0	1	1	0	0	0	6	0	0	0
Jackson, Chris	21	12	9	0.0	0.0	0	1	0	0	0	0	1	0	0	0
Clowney, Jadeveon	19	14	5	0.0	0.0	10	4	0	0	0	0	4	1	0	0
Fulton, Kristian	16	14	2	1.0	7.0	1	1	1	44	44	0	1	0	0	0
Smith, Tye	14	10	4	0.0	0.0	0	1	0	5	5	0	1	0	0	0
Compton, Will	14	8	6	0.0	0.0	0	0	0	0	0	0	0	0	1	0
Jackson, Adoree'	12	9	3	0.0	0.0	0	0	0	0	0	0	0	0	0	0
Dickerson, Matt	10	4	6	0.0	0.0	1	0	0	0	0	0	0	0	0	0
Kalu, Joshua	8	7	1	0.0	0.0	0	0	0	0	0	0	0	1	0	0
Roberson, Derick	6	4	2	0.0	0.0	4	0	0	0	0	0	1	1	0	0
Orr, Kareem	5	5	0	0.0	0.0	0	0	0	0	0	0	0	0	0	0
Skipper, Tuzar	5	4	1	0.0	0.0	0	0	0	0	0	0	0	0	0	0
Tart, Teair	5	2	3	0.0	0.0	2	1	0	0	0	0	1	0	0	0
Murchison, Larrell	5	1	4	0.0	0.0	0	1	0	0	0	0	0	0	0	0
Beasley Jr., Vic	3	2	1	0.0	0.0	0	1	0	0	0	0	0	1	0	0
Reed, Brooks	3	2	1	1.0	7.0	1	1	0	0	0	0	0	0	0	0
Correa, Kamalei	2	1	1	0.0	0.0	2	0	0	0	0	0	0	0	0	0
Mack, Isaiah	2	1	1	0.0	0.0	1	0	0	0	0	0	0	0	0	0
Dzubnar, Nick	1	1	0	0.0	0.0	0	0	0	0	0	0	0	0	0	0
Ray, Wyatt	1	1	0	1.0	17.0	2	1	0	0	0	0	0	0	0	0
Raymond, Kalif	1	1	0	0.0	0.0	0	0	0	0	0	0	0	0	0	0
Cruikshank, Dane	0	0	0	0.0	0.0	0	0	1	13	13	0	1	0	0	0
Total	995	679	316	19.0	154.0	115	56	15	189	68	0	82	11	7	63t

TITANS SPECIAL TEAMS STATISTICS

		TACKLE	S	FUM	BLES	Е	BLOCKS	
PLAYER	Tot	Solo	Asst	FF	FR	PAT	FG	PUNT
Dzubnar, Nick	13	6	7	0	0	0	0	0
Bates, Daren	8	6	2	0	0	0	0	0
Kalu, Joshua	8	5	3	0	0	0	0	0
Hooker, Amani	7	5	2	0	0	0	0	0
Long Jr., David	4	2	2	1	0	0	0	0
Compton, Will	4	1	3	0	0	0	0	0
Milton, Chris	3	3	0	0	0	0	0	0
Blasingame, Khari	3	2	1	0	0	0	0	0
Jackson, Chris	3	2	1	0	0	0	0	0
Perry, Senorise	3	2	1	0	0	0	0	0
Roberson, Derick	3	1	2	0	0	0	0	0
Westbrook-Ikhine, Nick	(2	2	0	0	0	0	0	0
Orr, Kareem	2	0	2	0	1	0	0	0
Douglas, Jamil	1	1	0	0	0	0	0	0
Evans, Darrynton	1	1	0	0	0	0	0	0
Gostkowski, Stephen	1	1	0	0	0	0	0	0
Ray, Wyatt	1	1	0	0	0	0	0	0
Reed, Brooks	1	1	0	0	0	0	0	0
Smith, Tye	1	1	0	0	0	0	0	0
Cruikshank, Dane	1	0	1	0	0	0	0	0
Raymond, Kalif	1	0	1	0	0	0	0	0
Swaim, Geoff	1	0	1	0	0	0	0	0
Jones, DaQuan	0	0	0	0	0	0	1	0
TEAM TOTALS:	72	43	29	1	1	0	1	0

MISCELLANEOUS STATISTICS

		TACKLE	ES	FUM	BLES
PLAYER	Tot	Solo	Asst	FF	FR
Brown, A.J.	1	1	0	0	0
Davis, Corey	1	1	0	0	0
Firkser, Anthony	1	1	0	0	0
Jones, Ben	1	1	0	0	0
Raymond, Kalif	1	1	0	0	0
Smith, Jonnu	1	1	0	0	0
Sambrailo, Ty	1	0	1	0	0
Westbrook-Ikhine, Nicl	< 1	0	1	0	1
Tannehill, Ryan	0	0	0	0	3
Batson, Cameron	0	0	0	0	1
Henry, Derrick	0	0	0	0	1
Kelly, Dennis	0	0	0	0	1
Kern, Brett	0	0	0	0	1
Pruitt, MyCole	0	0	0	0	1
TEAM TOTALS:	8	6	2	0	9

Legend:
Tot Total Tackles

Solo ... Unassisted Tackles
Asst. ... Assisted Tackles
Sk ... Quarterback Sacks
Yds ... Yards Lost on Sack
QBP ... Quarterback Pressure
TFL ... Tackle for Loss
Int ... Interceptions

Yds Interception Return Yards TD Interceptions Return Touchdowns

PD Passes Defensed
FF Forced Fumble
FR Fumble Recoveries
Yds Yards on Fumble Returns

Tennessee Titans 2021 Media Guide 2020 Review

2020 TENNESSEE TITANS POSTSEASON STATISTICS

Won 0, Lost 1

Date	W-L	Score OT	Opponent	Attendance
01/10	L	13-20	Baltimore	14.029

Statistic	Tenn		Орр.		
Total First Downs	12		22		
Rushing	1		13		
Passing	9		8		
Penalty	2		1		
3rd Down: Made/Att	4/12		7/13		
3rd Down Pct.	33.3		53.8		
4th Down: Made/Att	1/1		0/0		
4th Down Pct.	100.0)	0.0		
Possession Avg.	26:22	2	33:38	3	
Total Net Yards	209		401		
Avg. Per Game	209.0)	401.0)	
Total Plays	49		64		
Avg. Per Play	4.3		6.3		
Net Yards Rushing	51		236		
Avg. Per Game	51.0		236.0)	
Total Rushes	22		35		
Net Yards Passing	158		165		
Avg. Per Game	158.0)	165.0)	
Sacked/Yards Lost	1/7		5/14		
Gross Yards	165		179		
Att./Completions	26/18	3	24/17	7	
Completion Pct.	69.2		70.8		
Had Intercepted	1		1		
Punts/Average	5/45.0	6	2/50.	5	
Net Punting Avg.	5/45.0	6	2/46.	5	
Penalties/Yards	2/10		5/60		
Fumbles/Ball Lost	0/0		0/0		
Touchdowns	1		2		
Rushing	0		2		
Passing	1		0		
Returns	0		0		
0 0 0 1 1 04				~=	DT0

Score By Period	ds Q1	Q2	Q3	Q4	ОТ	PTS
Team	10	0	0	3	0	13
Opponents	0	10	7	3	0	20

Scoring	TD	Rush	Rec	Ret	K-PAT	FG	S	PTS
Gostkowski	0	0	0	0	1/1	2/2	0	7
A. Brown	1	0	1	0			0	6
Team	1	0	1	0	1/1	2/2	0	13
Opponents	2	2	0	0	2/2	2/3	0	20

Opponents	2	2	-	0 1/1 0 2/2	2/2		13 20	,	45G,250 (33G,5	3) 2N,51G)			
2-Pt Conv: 7	TM 0-0	, OPP (0-0										
Sacks: Land FUM/Lost: N		oickersc	on 1, D. J	ones 1, Re	ed 1, TM 5	, OPP 1							
Passing		Att	Cm	p Yds	Cmp%	Yds/A	tt TD	TD%	Int	Int%	Long	Sack/Lost	Rating
Tannehill		26	18	165	69.2	6.35	1	3.8	1	3.8	35	1/7	83.0
Team		26	18	165	69.2	6.35	1	3.8	1	3.8	35	1/7	83.0
Opponents		24	17	179	70.8	7.46	0	0.0	1	4.2	28	5/14	74.8

Rushing	No.	Yds	Avg	Long	TD			
Henry	18	40	2.2	8	0			
Tannehill	2	6	3.0	4	0			
McNichols	1	4	4.0	4	0			
D. Evans	1	1	1.0	1	0			
Team	22	51	2.3	8	0			
Opponents	35	236	6.7	48t	2			
Receiving	No.	Yds	Avg	Long	TD			
A. Brown	6	83	13.8	28	1			
Henry	3	11	3.7	7	0			
Firkser	2	44	22.0	35	0			
Westbrook-Ikhine	2	17	8.5	12	0			
J. Smith	2	9	4.5	5	0			
Batson	1	6	6.0	6	0			
Swaim	1	5	5.0	5	0			
Tannehill	1	-10	-10.0	-10	0			
Team	18	165	9.2	35	1			
Opponents	17	179	10.5	28	0			
оррононю	••		. 0.0		•			
Interceptions	No.	Yds	Avq	Long	TD			
Butler	1	0	0.0	0	0			
Team	1	0	0.0	0	0			
Opponents	1	13	13.0	13	0			
Punting	No.	Yds	Avg	Net	ТВ	<u>In</u>	Lg	В
Kern	5	228	45.6	45.6	0	4	53	0
Kern Team	5 5	228 228	45.6 45.6	45.6 45.6	0 0	4 4	53 53	0 0
Kern	5	228	45.6	45.6	0	4	53	0
Kern Team Opponents	5 5 2	228 228 101	45.6 45.6 50.5	45.6 45.6 46.5	0 0 0	4 4 0	53 53	0 0
Kern Team Opponents Punt Returns	5 5 2 Ret	228 228 101 FC	45.6 45.6 50.5 Yds	45.6 45.6 46.5 Avg	0 0 0 Long	4 4 0 TD	53 53	0 0
Kern Team Opponents Punt Returns Raymond	5 5 2 Ret	228 228 101 FC	45.6 45.6 50.5 Yds	45.6 45.6 46.5 Avg 4.0	0 0 0 Long	4 4 0 TD 0	53 53	0 0
Kern Team Opponents Punt Returns Raymond Team	5 5 2 Ret 2 2	228 228 101 FC 0	45.6 45.6 50.5 Yds 8	45.6 45.6 46.5 Avg 4.0 4.0	0 0 0 Long 6 6	4 4 0 TD 0 0	53 53	0 0
Kern Team Opponents Punt Returns Raymond	5 5 2 Ret	228 228 101 FC	45.6 45.6 50.5 Yds	45.6 45.6 46.5 Avg 4.0	0 0 0 Long	4 4 0 TD 0	53 53	0 0
Kern Team Opponents Punt Returns Raymond Team Opponents	5 5 2 Ret 2 2 0	228 228 101 FC 0 0 3	45.6 45.6 50.5 Yds 8 8 0	45.6 45.6 46.5 Avg 4.0 4.0	0 0 0 Long 6 6	4 4 0 TD 0 0	53 53	0 0
Kern Team Opponents Punt Returns Raymond Team Opponents Kickoff Returns	5 5 2 Ret 2 2 0	228 228 101 FC 0 0 3	45.6 45.6 50.5 Yds 8 8 0	45.6 45.6 46.5 Avg 4.0 4.0 	0 0 0 Long 6 6 	4 4 0 TD 0 0	53 53	0 0
Kern Team Opponents Punt Returns Raymond Team Opponents Kickoff Returns D. Evans	5 5 2 Ret 2 2 0 No. 2	228 228 101 FC 0 0 3 Yds	45.6 45.6 50.5 Yds 8 8 0 Avg 23.0	45.6 45.6 46.5 Avg 4.0 4.0 Long 25	0 0 0 Long 6 6 6 TD	4 4 0 TD 0 0	53 53	0 0
Kern Team Opponents Punt Returns Raymond Team Opponents Kickoff Returns D. Evans Team	5 5 2 Ret 2 2 0 No. 2 2 2	228 228 101 FC 0 0 3 Yds 46 46	45.6 45.6 50.5 Yds 8 8 0 Avg 23.0 23.0	45.6 45.6 46.5 Avg 4.0 4.0 Long 25 25	0 0 0 ELong 6 6 6 TD 0	4 4 0 TD 0 0	53 53	0 0
Kern Team Opponents Punt Returns Raymond Team Opponents Kickoff Returns D. Evans	5 5 2 Ret 2 2 0 No. 2	228 228 101 FC 0 0 3 Yds	45.6 45.6 50.5 Yds 8 8 0 Avg 23.0	45.6 45.6 46.5 Avg 4.0 4.0 Long 25	0 0 0 Long 6 6 6 TD	4 4 0 TD 0 0	53 53	0 0
Kern Team Opponents Punt Returns Raymond Team Opponents Kickoff Returns D. Evans Team	5 5 2 Ret 2 2 0 No. 2 2 2	228 228 101 FC 0 0 3 Yds 46 46 20	45.6 45.6 50.5 Yds 8 8 0 Avg 23.0 23.0	45.6 45.6 46.5 Avg 4.0 4.0 Long 25 25 20	0 0 0 ELONG 6 6 TD 0 0	4 4 0 TD 0 0	53 53	0 0
Kern Team Opponents Punt Returns Raymond Team Opponents Kickoff Returns D. Evans Team Opponents	5 5 2 Ret 2 2 0 No. 2 2 1	228 228 101 FC 0 0 3 Yds 46 46 20	45.6 45.6 50.5 Yds 8 8 0 Avg 23.0 23.0 20.0	45.6 45.6 46.5 Avg 4.0 4.0 Long 25 25 20	0 0 0 ELONG 6 6 TD 0 0	4 4 0 TD 0 0	53 53	0 0
Kern Team Opponents Punt Returns Raymond Team Opponents Kickoff Returns D. Evans Team Opponents Field Goals	5 5 2 Ret 2 2 2 0 No. 2 2 1	228 228 101 FC 0 0 3 Yds 46 46 20	45.6 45.6 50.5 Yds 8 8 0 Avg 23.0 23.0 20.0	45.6 45.6 46.5 Avg 4.0 4.0 Long 25 25 20	0 0 0 6 6 TD 0 0 0	4 4 0 TD 0 0	53 53	0 0
Kern Team Opponents Punt Returns Raymond Team Opponents Kickoff Returns D. Evans Team Opponents Field Goals Gostkowski Team	5 5 2 Ret 2 2 0 No. 2 2 1 1-19	228 228 101 FC 0 0 3 Yds 46 46 20 20-29	45.6 45.6 50.5 Yds 8 8 0 Avg 23.0 23.0 20.0	45.6 45.6 46.5 4.0 4.0 Long 25 25 20 40-49	0 0 0 6 6 6 TD 0 0 0 0	4 4 0 TD 0 0	53 53	0 0
Kern Team Opponents Punt Returns Raymond Team Opponents Kickoff Returns D. Evans Team Opponents Field Goals Gostkowski	5 5 2 Ret 2 2 0 No. 2 2 1 1-19 0/0 0/0	228 228 101 FC 0 0 3 Yds 46 46 20 20-29 1/1 1/1	45.6 45.6 50.5 Yds 8 8 0 23.0 23.0 20.0 30-39 0/0 0/0	45.6 45.6 46.5 4.0 4.0 Long 25 25 20 40-49 1/1	0 0 0 6 6 TD 0 0 0 0/0 0/0	4 4 0 TD 0 0	53 53	0 0

Gostkowski: (45G,25G)

2020 TENNESSEE TITANS POSTSEASON DEFENSIVE STATISTICS

		TACKLES	S	SA	CKS			INTE	RCEPTIC	NS	- 1		FUME	BLES	
PLAYER	Tot	Solo	Asst	Sk	Yds	QBP	TFL	No	Yds	Lg	TD	PD	FF	FR	Yds
Landry III, Harold	10	8	2	2.0	0.0	2	1	0	0	0	0	0	0	0	0
Vaccaro, Kenny	9	6	3	0.0	0.0	0	0	0	0	0	0	0	0	0	0
Evans, Rashaan	9	5	4	0.0	0.0	0	1	0	0	0	0	0	0	0	0
Jackson, Adoree'	8	8	0	0.0	0.0	0	0	0	0	0	0	0	0	0	0
King II, Desmond	6	5	1	0.0	0.0	0	0	0	0	0	0	0	0	0	0
Butler, Malcolm	5	4	1	0.0	0.0	0	0	1	0	0	0	2	0	0	0
Long Jr., David	5	4	1	0.0	0.0	1	0	0	0	0	0	0	0	0	0
Byard, Kevin	5	2	3	0.0	0.0	0	0	0	0	0	0	1	0	0	0
Jones, DaQuan	3	2	1	1.0	8.0	1	1	0	0	0	0	0	0	0	0
Simmons, Jeffery	3	2	1	0.0	0.0	0	1	0	0	0	0	0	0	0	0
Dickerson, Matt	1	1	0	1.0	1.0	1	1	0	0	0	0	0	0	0	0
Dzubnar, Nick	1	1	0	0.0	0.0	0	0	0	0	0	0	0	0	0	0
Reed, Brooks	1	1	0	1.0	5.0	1	1	0	0	0	0	0	0	0	0
Murchison, Larrell	1	0	1	0.0	0.0	0	0	0	0	0	0	0	0	0	0
Total	67	49	18	5.0	14.0	6	6	1	0	0	0	3	0	0	0

TITANS SPECIAL TEAMS STATISTICS

		TACKLE	S	FUM	BLES	В	LOCKS	
PLAYER	Tot	Solo	Asst	FF	FR	PAT	FG	PUNT
Westbrook-Ikhine, Nic	k 1	1	0	0	0	0	0	0
TEAM TOTALS:	1	1	0	0	0	0	0	0

MISCELLANEOUS STATISTICS

		TACKLI	ES	FUM	BLES
PLAYER	Tot	Solo	Asst	FF	FR
Raymond, Kalif	1	1	0	0	0
TEAM TOTALS:	1	1	0	0	0

Legend:

Tot. Total Tackles
Solo. Unassisted Tackles
Asst. Assisted Tackles
Sk. Quarterback Sacks
Yds. Yards Lost on Sack
QBP. Quarterback Pressure
TFL Tackle for Loss
Int. Interceptions

Yds Interception Return Yards
TD Interceptions Return Touchdowns

PD Passes Defensed

FF Forced Fumble

FR Fumble Recoveries

Yds ... Yards on Fumble Returns

2020 TITANS REGULAR SEASON GAME-BY-GAME OFFENSIVE STATISTICS

_							71 O11		I U.		/				145		
	Sept 14 @ Den	Sept 20 Jax	Sept 27 @ Min	Oct 13 Buf	Oct 18 Hou	Oct 25 Pit	Nov 1 @ Cin	Nov 8 Chi	Nov 12 Ind	Nov 22 @ Bal	Nov 29 @ Ind	Dec 6 Cle	Dec 13 @ Jax	Dec 20 Det	Dec 27 @ GB	Jan 3 @ Hou	2020 Totals
Points	16	33	31	42	42	24	20	24	17	30	45	35	31	46	14	41	491
1st Qtr	0	14	6	7	14	0	0	3	7	7	14	0	7	14	0	3	96
2nd Qtr	7	10	3	14	7	7	7	7	10	3	21	7	10	10	7	14	144
3rd Qtr	0	6	16	7	0	10	0	7	0	3	3	14	14	0	7	14	101
4th Qtr	9	3	6	14	15	7	13	7	0	11	7	14	0	22	0	10	138
Overtime TDs (Ru-P-Ret)	0	0	0	0	6	0	0	0	0	6	0	0	0	0	0	0	12
PATs (M/A)	0-2-0 1-2	0-4-0 3-4	2-0-0 1-1	3-3-0 6-6	2-4-0 4-4	1-2-0 3-3	1-2-0 2-2	0-2-1 3-3	1-1-0 2-2	1-2-0 1-1	4-1-1 6-6	1-3-1 3-3	2-2-0 4-4	3-3-0 5-5	1-1-0 2-2	4-1-0 5-5	26-33-3 51-53
2PT Convs (M/A)	0-0	0-0	0-1	0-0	1-1	0-0	0-1	0-0	0-0	1-1	0-0	1-2	0-0	1-1	0-0	0-0	4-7
FGs (M/A)	1-4	2-2	6-6	0-0	0-2	1-2	0-1	1-1	1-2	3-3	1-1	0-0	1-1	1-1	0-0	2-2	20-28
Safeties	0	0	0	0	0	0	0	0	0	0	0	0	0	0	0	0	0
First Downs	26	23	23	25	31	15	27	11	25	26	28	25	25	28	15	28	381
Rushing	6	7	10	9	9	5	12	4	9	8	16	4	10	10	6	17	142
Passing	17	12	13	14	20	8	13	7	9	16	9	18	11	17	9	10	203
Penalty	3	4	0	2	2	2	2	0	7	2	3	3	4	1	0	1	36
3rd Down Conv (M/A)	7-16	7-11	3-13	6-10	6-10	5-13	5-9	6-15	3-10	5-12	5-12	2-10	3-9	9-11	5-11	7-10	84-182
3rd Down Conv Pct	43.75%	63.64%	23.08%	60.00%	60.00%	38.46%	55.56%	40.00%	30.00%	41.67%	41.67%	20.00%	33.33%	81.82%	45.45%	70.00%	46.15%
4th Down Conv (M/A)	1-1	0-0	1-1	1-1	0-0	0-1	1-1	0-0	0-1	1-1	1-1	3-4	1-2	0-0	0-1	0-1	10-16
4th Down Conv Pct	100.00%	0.00%	100.00%	100.00%	0.00%	0.00%	100.00%	0.00%	0.00%	100.00%	100.00%	75.00%	50.00%	0.00%	0.00%	0.00%	62.50%
Red Zone Conv (M/A)	2-3	4-4	2-4	6-6	4-6	2-2	3-4	1-1	2-4	2-5	4-5	4-5	2-3	5-5	1-2	4-5	48-64
Red Zone Conv Pct	66.67%	100.00%	50.00%	100.00%	66.67%	100.00%	75.00%	100.00%	50.00%	40.00%	80.00%	80.00%	66.67%	100.00%	50.00%	80.00%	75.00%
Goal to Go Conv (M/A)	2-2	1-1	2-2	4-4	3-3	2-2	2-3	1-1	2-2	1-2	2-2	1-1	2-2	4-4	0-0	3-3	32-34
Goal to Go Conv Pct		100.00%		100.00%	100.00%	100.00%	66.67%	100.00%	100.00%	50.00%	100.00%	100.00%	100.00%		0.00%	100.00%	94.12%
Total Net Yards	377	354	444	334	601	292	441	228	294	423	449	431	454	463	260	492	6343
Total Off. Plays	78	59	73	62	70	56	60	55	60	68	68	66	65	66	55	70	1031
Avg. Gain Per Play	4.8	6.0	6.1	5.4	8.6	5.2	7.4	4.1	4.9	6.2	6.6	6.5	7.0	7.0	4.7	7.0	6.2
Net Yards Rushing	130	123	134	139	263	82	218	92	157	173	229	62	249	195	156	288	2690
Total Rushing Plays	34	34 3.6	35 3.8	34 4.1	27 9.7	23 3.6	29 7.5	31	32 4.9	34 5.1	45 5.1	18 3.4	40 6.2	38 5.1	27 5.8	41 7.0	521 5.2
Avg. Gain Per Rush Net Yards Passing	3.8	231	310	195	338	210	223	136	137	250	220	369	205	268	104	204	3653
Times Sacked	1	1	1	0	2	2	1	3	137	2	1	3	1	1	2	2	25
Yards Lost on Sacks	2	8	11	0	26	10	10	22	10	16	1	20	7	5	17	12	173
Gross Yards Passing	249	239	321	195	364	220	233	158	147	266	221	389	212	273	121	216	3826
Pass Attempts	43	24	37	28	41	31	30	21	27	32	22	45	24	27	26	27	485
Pass Completions	29	18	23	21	30	18	18	10	15	23	13	29	19	21	11	18	316
Completion Pct	67.44%	75.00%	62.16%	75.00%	73.17%	58.06%	60.00%	47.62%	55.56%	71.88%	59.09%	64.44%	79.17%	77.78%	42.31%	66.67%	65.15%
Avg. Gain Per Pass	5.6	9.2	8.2	7.0	7.9	6.4	7.2	5.7	4.9	7.4	9.6	7.7	8.2	9.6	3.7	7.0	7.2
Interceptions	0	0	1	0	1	0	1	0	0	1	0	1	0	0	2	0	7
Fumbles / Fum. Lost	0-0	0-0	2-0	0-0	1-1	1-0	0-0	0-0	0-0	3-0	0-0	4-2	1-1	0-0	1-0	2-1	15-5
Penalties	5	4	4	6	7	7	7	6	3	4	9	5	7	3	3	6	86
PenaltyYards	37	30	45	46	73	73	68	57	30	44	63	52	78	22	15	50	783
Punts	4	3	3	3	1	4	2	8	3	2	4	3	4	1	4	1	50
Gross Punting Avg.	51.0	40.7	47.7	42.7	54.0	60.5	36.0	50.5	21.3	46.5	40.0	46.0	41.3	47.0	43.5	46.0	45.1
Touchbacks	0	0	1	0	0	0	1	1	0	0	0	0	0	0	1	0	4
Inside20	2	3	1	3	0	1	1	0	0	0	4	0	4	1	1	1	22
Punts Blocked	0	0	0	0	0	0	0	0	1	0	0	0	0	0	0	0	1
Net Punting Avg. Punt Returns	47.0	40.7	41.0	43.0	54.0	39.8	26.0	40.0	21.3	43.0	40.0	45.7	41.3	48.0	38.5	44.0	40.1
Punt Returns Punt Return Yards	3 19	1 0	2 5	2 40	3 20	1 5	1	3 49	1 2	0	4 52	0	2 13	0	0	0	23 208
Punt Return Yards Punt Return Avg.	6.3	0.0	2.5	20.0	6.7	5.0	3.0	16.3	2.0	0.0	13.0	0.0	6.5	0.0	0.0	0.0	9.0
Fair Catches	1	0.0	2.5	0	0.7	1	0	2	0	2	13.0	2	0.5	1	0.0	1	12
Kickoff Returns	1	4	1	2	3	3	2	2	2	3	2	4	0	2	6	1	38
Kickoff Return Yards	19	54	30	35	63	43	30	37	60	47	60	83	0	45	145	16	767
Kickoff Return Avg.	19.0	13.5	30.0	17.5	21.0	14.3	15.0	18.5	30.0	15.7	30.0	20.8	0.0	22.5	24.2	16.0	20.2
Time of Possession	32:40	26:38	31:32	27:36	31:50	23:23	24:03	26:06	28:42	33:33	35:33	23:14	31:43	28:21	23:23	31:04	28:28
Turnover Differential	+1	+2	+2	+3	-2	+3	-1	+2	0	0	+1	-2	0	+3	-1	0	+11

2020 TITANS GAME-BY-GAME DEFENSIVE STATISTICS

	8) Јах	(a)	Buf	Hou	Pit	@ Cin	Chi	lnd	@ Bal	pul @	Cle	@ Јах	Det	@ GB	@ Hou	otals
	Sept 14 Den	Sept 20	Sept 27 Min	Oct 13	Oct 18	Oct 25	Nov 1	Nov 8 C	Nov 12	Nov 22	Nov 29	Dec 6 (Dec 13	Dec 20	Dec 27	Jan 3 @	2020 Totals
Points	14	30	30	16	36	27	31	17	34	30	26	41	10	25	40	38	439
1st Qtr	7	7	7	7	0	7	3	0	3	7	7	10	0	7	6	3	77
2nd Qtr	0	3	10	3	10	17	14	0	10	3	7	28	3	8	13	6	143
3rd Qtr	0	7	7	0	13	3	0	0	14	3	0	3	7	3	14	19	97
4th Qtr	7	13	6	6	13	0	14	17	7	11	12	0	0	7	7	10	122
Overtime	0	0	0	0	0	0	0	0	0	6	0	0	0	0	0	0	0
TDs (Ru-P-Ret)	1-1-0	1-3-0	1-3-0	0-2-0	1-4-0	1-2-0	2-2-0	0-2-0	2-1-1	1-2-0	2-2-0	1-4-0	0-1-0	2-1-0	2-4-0	1-3-0	18-36-1
PATs (M/A)	2-2	3-4	3-3	1-1	3-4	3-3	4-4	2-2	4-4	1-1	2-2	5-5	1-1	2-3	4-5	2-3	42-47
2PT Convs (M/A)	0-0	0-0	0-1	0-1	0-1	0-0	0-0	0-0	0-0	1-1	0-2	0-0	0-0	0-0	0-1	0-1	1-8
FGs (M/A)	0-0	1-1	1-2	1-1	1-1	2-2	1-1	1-1	2-2	3-3	0-0	2-2	1-2	1-1	0-0	4-4	21-23
Safeties	0	0	0	0	0	0	0	0	0	0	0	0	0	1	0	0	1
First Downs	19	30	22	23	25	23	27	22	26	26	27	26	20	27	27	26	391
Rushing	6	9	10	7	6	6	7	2	11	8	6	5	3	8	12	6	113
Passing	12	20	11	16	17	15	16	17	14	16	17	18	16	18	14	17	247
Penalty	1	1	1	0	2	2	4	3	1	2	4	3	1	1	1	3	31
3rd Down Conv (M/A)	3-9	10-14	4-10	13-17	7-14	13-18	10-15	2-15	4-12	5-12	5-13	10-16	5-14	7-12	4-8	5-12	111-214
3rd Down Conv Pct	33.33%	71.43%	40.00%	76.47%	50.00%	72.22%	66.67%	13.33%	33.33%	41.67%	38.46%	62.50%	35.71%	58.33%	50.00%	41.67%	51.87%
4th Down Conv (M/A)	0-1	1-1	0-1	0-0	3-3	0-0	1-1	3-4	3-5	1-1	1-2	0-1	1-3	0-1	1-2	1-1	15-26
4th Down Conv Pct	0.00%	100.00%	0.00%	0.00%	100.00%	0.00%	100.00%	75.00%	60.00%	100.00%	50.00%	0.00%	33.33%	0.00%	50.00%	100.00%	57.69%
Red Zone Conv (M/A)	2-3	4-5	2-2	2-2	4-4	3-5	4-5	2-3	3-6	2-5	4-4	4-5	1-3	3-4	4-5	2-5	45-65
Red Zone Conv Pct	66.67%	80.00%	100.00%		100.00%	60.00%	80.00%	66.67%	50.00%	40.00%	100.00%	80.00%	33.33%	75.00%	80.00%	40.00%	69.23%
Goal to Go Conv (M/A) Goal to Go Conv Pct	1-2 50.00%	1-1	1-1 100.00%	0-0	4-4 100.00%	2-2 100.00%	2-2 100.00%	2-3 66.67%	1-2 50.00%	1-2 50.00%	3-3 100.00%	3-3 100.00%	1-1 100.00%	3-4 75.00%	4-4 100.00%	1-2 50.00%	29-35 82.86%
Total Net Yards	323	480	464	370	412	362	367	375	430	423	336	458	354	430	448	457	6372
Total Off. Plays	59	74	62	69	67	74	69	75	69	68	67	70	69	65	63	61	1076
Avg. Gain Per Play	5.5	6.5	7.5	5.4	6.1	4.9	5.3	5.0	6.2	6.2	5.0	6.5	5.1	6.6	7.1	7.5	5.9
Net Yards Rushing	107	165	226	95	92	94	118	56	133	173	56	118	91	123	234	96	1933
Total Rushing Plays	26	27	33	22	27	25	32	20	29	34	21	36	15	27	37	17	427
Avg. Gain Per Rush	4.1	6.1	6.8	4.3	3.4	3.8	3.7	2.8	4.6	5.1	2.7	3.3	6.1	4.6	6.3	5.6	4.5
Net Yards Passing	216	315	238	275	320	268	249	319	297	250	280	340	263	307	214	361	4439
Times Sacked	0	2	2	1	2	0	0	3	1	2	2	0	0	0	1	4	19
Yards Lost on Sacks	0	24	13	10	15	0	0	16	11	16	15	0	0	0	17	24	154
Gross Yards Passing	216	339	251	285	335	268	249	335	308	266	295	340	263	307	231	385	4593
Pass Attempts	33	45	27	46	38	49	37	52	39	32	44	34	54	38	25	40	630
Pass Completions	22	30	16	29	28	32	26	36	29	23	24	26	31	27	21	29	423
Completion Pct	66.67%	66.67%	59.26%	63.04%	73.68%	65.31%	70.27%	69.23%	74.36%	71.88%	54.55%	76.47%	57.41%	71.05%	84.00%	72.50%	67.14%
Avg. Gain Per Pass	6.5	6.7	8.2	5.9	8.0	5.5	6.7	5.8	7.4	7.4	6.1	10.0	4.9	8.1	8.2	8.2	6.8
Interceptions	0	2	2	2	0	3	0	0	0	1	1	0	1	1	1	1	15
Fumbles / Fum. Lost	4-1	2-0	2-1	2-1	0-0	2-0	1-0	3-2	0-0	3-0	0-0	1-1	0-0	3-2	1-0	0-0	21-8
Penalties	5	8	3	10	4	8	7	5	9	4	6	13	10	3	0	6	103
PenaltyYards	56	60	20	56	46	69	45	35	73	44	50	92	80	33	0	44	840
Punts	5	2	3	2	4	2	3	6	1	2	5	3	4	1	0	1	45
Gross Punting Avg.	48.8	40.0	44.0	64.0	52.3	50.0	43.3	49.7	46.0	46.5	50.8	41.0	49.8	36.0	0.0	42.0	47.7
Touchbacks	0	0	0	0	1	0	0	1	0	0	0	0	1	0	0	0	3
Inside20	3	1	1	1	1	2	2	2	1	0	1	1	0	1	0	1	19
Punts Blocked	0	0	0	0	0	0	0	0	0	0	0	0	0	0	0	0	0
Net Punting Avg. Punt Returns	45.0	40.0	42.3	44.0	42.3	47.5	42.3	38.2	44.0	43.0	40.4	41.0	41.5	36.0	0.0	42.0	41.8
Punt Returns Punt Return Yards	16	0	0	-1	0	83	0	64	0	0	0	1	0	-1	0	2	171
Punt Return Yards Punt Return Avg.	8.0	0.0	0.0	-1.0	0.0	27.7	0.0	10.7	0.0	0.0	0.0	0.3	0.0	-1.0	0.0	2.0	8.6
Fair Catches	1	1	2	1	0.0	1	1	0	1	2	2	0.5	2	0	0.0	0	13
Kickoff Returns	0	1	2	6	2	1	4	3	3	3	2	0	1	4	2	4	37
Kickoff Return Yards	0	0	47	138	39	17	97	53	67	47	49	0	16	116	35	95	823
Kickoff Return Avg.	0.0	0.0	23.5	23.0	19.5	17.0	24.3	17.7	22.3	15.7	24.5	0.0	16.0	29.0	17.5	23.8	22.2
Time of Possession	27:20	33:22	28:28	32:24	31:40	36:37	35:57	33:54	31:18	33:33	24:27	36:46	28:17	31:39	36:37	28:56	31:32

PLAYOFF OFFENSE

2020 Totals 10 Bal Jan **Points** 13 13 1st Qtr 10 10 0 0 2nd Otr 3rd Qtr 0 0 4th Qtr 3 3 0 Overtime 0 TDs (Ru-P-Ret) 0-1-0 0-1-0 PATs (M/A) 1-1 1-1 2PT Convs (M/A) 0-0 0-0 FGs (M/A) 2-2 2-2 Safeties 0 0 First Downs 12 12 Rushing 1 9 9 **Passing** Penalty 2 2 4-12 4-12 3rd Down Conv (M/A) 3rd Down Conv Pct 33.33% 33.33% 4th Down Conv (M/A) 1-1 1-1 4th Down Conv Pct 100.00% 100.00% Red Zone Conv (M/A) 1-2 1-2 Red Zone Conv Pct 50.00% 50.00% Goal to Go Conv (M/A) 1-2 1-2 Goal to Go Conv Pct 50.00% 50.00% Total Net Yards 209 209 Total Off. Plays 49 49 Avg. Gain Per Play 4.3 4.3 **Net Yards Rushing** 51 51 **Total Rushing Plays** 22 22 Avg. Gain Per Rush 2.3 2.3 **Net Yards Passing** 158 158 Times Sacked 1 1 Yards Lost on Sacks 7 7 **Gross Yards Passing** 165 165 **Pass Attempts** 26 26 **Pass Completions** 18 18 **Completion Pct** 69.23% 69.23% 5.9 Avg. Gain Per Pass 5.9 Interceptions 1 Fumbles / Fum. Lost 0-0 0-0 **Penalties** 2 2 PenaltyYards 10 10 5 **Punts** 5 **Gross Punting Avg.** 45.6 45.6 Touchbacks 0 0 Inside20 4 4 **Punts Blocked** 0 0 Net Punting Avg. 45.6 45.6 **Punt Returns** 2 2 **Punt Return Yards** 8 8 Punt Return Avg. 4.0 4.0 Fair Catches 0 0 2 **Kickoff Returns** 2 Kickoff Return Yards 46 46 23.0 Kickoff Return Avg. 23.0 Time of Possession 26:22 26:22 **Turnover Differential**

PLAYOFF DEFENSE

	-	s s
	10 Ba	Tot
	Jan	2020
Points	20	20
1st Qtr	0	0
2nd Qtr	10	10
3rd Qtr	7	7
4th Qtr	3	3
Overtime	0	0
TDs (Ru-P-Ret)	2-0-0	2-0-0
PATs (M/A)	2-2	2-2
2PT Convs (M/A)	0-0	0-0
FGs (M/A)	2-3	2-3
Safeties	0	0
First Downs	22	22
Rushing	13	13
Passing	8	8
Penalty	1	1
3rd Down Conv (M/A)	7-13	7-13
3rd Down Conv Pct	53.85%	53.85%
4th Down Conv (M/A)	0-0	0-0
4th Down Conv Pct	0.00%	0.00%
Red Zone Conv (M/A)	1-3	1-3
Red Zone Conv Pct	33.33%	33.33%
Goal to Go Conv (M/A)	1-1	1-1
Goal to Go Conv Pct	100.00%	100.00%
Total Net Yards	401	401
Total Off. Plays	64	64
Avg. Gain Per Play	6.3	6.3
Net Yards Rushing	236	236
Total Rushing Plays	35	35
Avg. Gain Per Rush	6.7	6.7
Net Yards Passing	165	165
Times Sacked	5	5
Yards Lost on Sacks	14	14
Gross Yards Passing	179	179
Pass Attempts	24	24
Pass Completions	17	17
Completion Pct	70.83%	70.83%
Avg. Gain Per Pass	5.7	5.7
Interceptions	1	1
Fumbles / Fum. Lost	0-0	0-0
Penalties	5	5
PenaltyYards	60	60
Punts	2	2
Gross Punting Avg.	50.5	50.5
Touchbacks	0	0
Inside20	0	0
Punts Blocked	0	0
Net Punting Avg.	46.5	46.5
Punt Returns	0	0
Punt Return Yards	0	0
Punt Return Avg.	0.0	0.0
Fair Catches	3	3
Kickoff Returns	1	1
Kickoff Return Yards	20	20
Kickoff Return Avg.	20.0	20.0
Time of Possession	33:38	33:38

2020 TITANS GAME-BY-GAME STARTERS

OFFENSE

Date		Орр	WR/TE	LT	LG	С	RG	RT	TE	TE/WR/FB	QB	WR	RB
Sept 14	@	Den	C. Davis (WR)	T. Lewan	R. Saffold	B. Jones	N. Davis	D. Kelly	J. Smith	M. Pruitt (TE)	R. Tannehill	A. Brown	D. Henry
Sept 20		Jax	C. Davis (WR)	T. Lewan	R. Saffold	B. Jones	N. Davis	D. Kelly	J. Smith	K. Blasingame (FB)	R. Tannehill	K. Raymond	D. Henry
Sept 27	@	Min	C. Davis (WR)	T. Lewan	R. Saffold	B. Jones	N. Davis	D. Kelly	J. Smith	C. Batson (WR)	R. Tannehill	A. Humphries	D. Henry
Oct 13		Buf	A. Firkser (TE)	T. Lewan	R. Saffold	B. Jones	N. Davis	D. Kelly	J. Smith	G. Swaim (TE)		K. Raymond	D. Henry
Oct 18		Hou	N. Westbrook- Ikhine (WR)	T. Lewan	R. Saffold	B. Jones	N. Davis	D. Kelly	J. Smith	K. Blasingame (FB)	R. Tannehill	A. Brown	D. Henry
Oct 25		Pit	C. Davis (WR)	T. Sambrailo	R. Saffold	B. Jones	N. Davis	D. Kelly	J. Smith	M. Pruitt (TE)	R. Tannehill	A. Brown	D. Henry
Nov 1	@	Cin	C. Davis (WR)	T. Sambrailo	R. Saffold	B. Jones	N. Davis	D. Kelly	J. Smith	M. Pruitt (TE)	R. Tannehill	A. Brown	D. Henry
Nov 8		Chi	C. Davis (WR)	T. Sambrailo	R. Saffold	B. Jones	N. Davis	D. Kelly	J. Smith	K. Blasingame (FB)	iv. iaimeiiii	A. Brown	D. Henry
Nov 12		Ind	G. Swaim (TE)	T. Sambrailo	R. Saffold	B. Jones	N. Davis	D. Kelly	J. Smith	K. Blasingame (FB)	N. Iaillieilli	K. Raymond	D. Henry
Nov 22	@	Bal	G. Swaim (TE)	T. Sambrailo	A. Brewer	B. Jones	N. Davis	D. Kelly	J. Smith	K. Blasingame (FB)	it. iaiiiieiiiii	A. Brown	D. Henry
Nov 29	@	Ind	C. Davis (WR)	D. Quessenberry	R. Saffold	B. Jones	N. Davis	D. Kelly	G. Swaim	K. Blasingame (FB)	R. Tannehill	A. Brown	D. Henry
Dec 6		Cle	C. Davis (WR)	D. Quessenberry	R. Saffold	B. Jones	N. Davis	D. Kelly	G. Swaim	M. Pruitt (TE)	R. Tannehill	A. Brown	D. Henry
Dec 13	@	Jax	C. Davis (WR)	D. Quessenberry	R. Saffold	B. Jones	N. Davis	D. Kelly	J. Smith	G. Swaim (TE)	R. Tannehill	A. Brown	D. Henry
Dec 20		Det	C. Davis (WR)	D. Quessenberry	R. Saffold	B. Jones	N. Davis	D. Kelly	J. Smith	K. Blasingame (FB)	R. Tannehill	A. Brown	D. Henry
Dec 27	@	GB	C. Davis (WR)	D. Quessenberry	R. Saffold	B. Jones	N. Davis	D. Kelly	J. Smith	G. Swaim (TE)	R. Tannehill	A. Brown	D. Henry
Jan 3	@	Hou	C. Davis (WR)	D. Quessenberry	R. Saffold	B. Jones	N. Davis	D. Kelly	J. Smith	G. Swaim (TE)	R. Tannehill	A. Brown	D. Henry
PLAYOFF	FS												
Jan 10		Bal	G. Swaim (TE)	D. Quessenberry	R. Saffold	B. Jones	N. Davis	D. Kelly	J. Smith	K. Blasingame (FB)	R. Tannehill	A. Brown	D. Henry

DEFENSE

Date		Opp	DL/CB	NT	DT	OLB/CB	ILB	ILB	OLB	СВ	СВ	SS	FS
Sept 14	@	Den	C. Jackson (DB)	D. Jones	J. Simmons	J. Clowney (OLB)	R. Evans	J. Brown	H. Landry	M. Butler	J. Joseph	K. Vaccaro	K. Byard
Sept 20		Jax	J. Crawford (DE)	D. Jones	J. Simmons	J. Clowney (OLB)	R. Evans	J. Brown	H. Landry	M. Butler	J. Joseph	K. Vaccaro	K. Byard
Sept 27	@	Min	J. Crawford (DE)	D. Jones	J. Simmons	J. Clowney (OLB)	R. Evans	J. Brown	H. Landry	M. Butler	J. Joseph	K. Vaccaro	K. Byard
Oct 13		Buf	C. Jackson (CB)	D. Jones	J. Crawford (DE)	J. Clowney (OLB)	R. Evans	J. Brown	H. Landry	M. Butler	J. Joseph	K. Vaccaro	K. Byard
Oct 18		Hou	K. Fulton (CB)	D. Jones	J. Simmons	J. Clowney (OLB)	R. Evans	J. Brown	H. Landry	M. Butler	J. Joseph	K. Vaccaro	K. Byard
Oct 25		Pit	K. Fulton (CB)	D. Jones	J. Simmons	J. Clowney (OLB)	R. Evans	J. Brown	H. Landry	M. Butler	T. Smith	K. Vaccaro	K. Byard
Nov 1	@	Cin	C. Jackson (DB)	D. Jones	J. Simmons	J. Clowney (OLB)	R. Evans	J. Brown	H. Landry	M. Butler	J. Joseph	K. Vaccaro	K. Byard
Nov 8		Chi	J. Crawford (DE)	D. Jones	J. Simmons	B. Borders (CB)	R. Evans	J. Brown	H. Landry	M. Butler	D. King	K. Vaccaro	K. Byard
Nov 12		Ind	B. Borders (CB)	D. Jones	J. Simmons	J. Clowney (OLB)	R. Evans	J. Brown	H. Landry	M. Butler	D. King	K. Vaccaro	K. Byard
Nov 22	@	Bal	J. Crawford (DE)	D. Jones	J. Simmons	D. Roberson (OLB)	R. Evans	J. Brown	H. Landry	M. Butler	A. Hooker	B. Borders	K. Byard
Nov 29	@	Ind	J. Crawford (DE)	D. Jones	J. Simmons	B. Borders (CB)	R. Evans	W. Compton	H. Landry	M. Butler	D. King	K. Vaccaro	K. Byard
Dec 6		Cle	J. Crawford (DE)	D. Jones	J. Simmons	T. Skipper (OLB)	R. Evans	D. Long	H. Landry	M. Butler	B. Borders	K. Vaccaro	K. Byard
Dec 13	@	Jax	J. Crawford (DE)	D. Jones	J. Simmons	T. Skipper (OLB)	R. Evans	D. Long	H. Landry	M. Butler	T. Smith	A. Hooker	K. Byard
Dec 20		Det	J. Crawford (DE)	D. Jones	J. Simmons	D. King (CB)	R. Evans	D. Long	H. Landry	M. Butler	T. Smith	A. Hooker	K. Byard
Dec 27	@	GB	T. Tart (DE)	D. Jones	J. Simmons	B. Reed (OLB)	R. Evans	D. Long	H. Landry	M. Butler	A. Jackson	K. Vaccaro	K. Byard
Jan 3	@	Hou	D. King (CB)	D. Jones	J. Simmons	W. Ray (OLB)	R. Evans	D. Long	H. Landry	M. Butler	A. Jackson	K. Vaccaro	K. Byard
PLAYOF	FS												
Jan 10		Bal	M. Dickerson (DT)	D. Jones	J. Simmons	N. Dzubnar (OLB)	R. Evans	D. Long	H. Landry	M. Butler	A. Jackson	K. Vaccaro	K. Byard

Bold denotes rookie

2020 TITANS GAME-BY-GAME INDIVIDUAL PASSING STATISTICS **RYAN TANNEHILL** Rat Date Opp W-L GP / GS Att Cmp Pct Yds Yd/Att TD TD% Int Int% Sk Yds Lg Sept 14 @ Den W S 43 29 67.4 249 5.8 2 4.7 0 0.0 23 1 2 97.9 W S 24 18 75.0 239 10.0 4 16.7 0.0 63 145.7 Sept 20 Jax 0 1 8 @ W S 37 0 Min 23 62 2 321 87 0.0 1 27 61 1 11 78.8 Sept 27 S W 28 21 3 20 0 0 129.3 Oct 13 Buf 75.0 195 7.0 10.7 0 0.0 W S 41 2 Oct 18 Hou 30 73.2 366 8.9 4 9.8 2.4 53 22 122.6 1 S 2 30 2 Oct 25 Pit L 18 60.0 220 7.3 6.7 0 0.0 73t 10 104.9 Nov 1 Cin S 30 18 60.0 233 7.8 2 3.3 27 10 92.8 104.9 Chi W S 21 10 47.6 7.5 2 9.5 0 0.0 40 3 22 Nov 8 158 Nov 12 Ind L S 27 15 55.6 147 5.4 1 3.7 0 0.0 21 1 10 83.4 Nov 22 @ Bal W S 31 22 71.0 259 8.4 2 6.5 1 3.2 50 2 16 104.1 Nov 29 @ Ind W S 22 13 59.1 221 10.0 1 4.5 0 0.0 69t 1 108.3 1 Dec 6 Cle S 45 29 64.4 389 8.6 3 6.7 1 2.2 43 3 20 104.8 Dec 13 @ Jax W S 24 19 79.2 212 8.8 2 8.3 0 0.0 37t 1 7 131.3 W S 27 21 3 0 1 5 Dec 20 Det 77.8 273 10.1 11.1 0.0 75t 145.8 Dec 27 @ GB L S 24 11 45.8 121 5.0 1 4.2 2 8.3 19 2 17 40.5 @ S 2 Jan 3 Hou W 27 18 66.7 216 8.0 1 3.7 0 0.0 52 12 103.3 75t 481 315 3,819 33 7 1.5 24 173 106.5 2020 Totals 11-5 1 16 65.5 7.9 6.9 16 Jan 10 Bal S 26 18 69.2 165 6.3 1 3.8 1 3.8 35 1 83.0 7 Playoff Totals: 1 18 69.2 165 1 3.8 35 7 83.0 0-1 1 26 6.3 3.8 1 1

Date		Opp	W-L	GP / GS	Att	Cmp	Pct	Yds	Yd/Att	TD	TD%	Int	Int%	Lg	Sk	Yds	Rat
Sept 14	@	Den	W	DNP	0	0	-	0	-	0	-	0	-	0	0	0	-
Sept 20		Jax	W	DNP	0	0	-	0	-	0	-	0	-	0	0	0	-
Sept 27	@	Min	W	DNP	0	0	-	0	-	0	-	0	-	0	0	0	-
Oct 13		Buf	W	DNP	0	0	-	0	-	0	-	0	-	0	0	0	-
Oct 18		Hou	W	DNP	0	0	-	0	-	0	-	0	-	0	0	0	-
Oct 25		Pit	L	DNP	0	0	-	0	-	0	-	0	-	0	0	0	-
Nov 1	@	Cin	L	DNP	0	0	-	0	-	0	-	0	-	0	0	0	-
Nov 8		Chi	W	DNP	0	0	-	0	-	0	-	0	-	0	0	0	-
Nov 12		Ind	L	р	0	0	-	0	-	0	-	0	-	0	0	0	-
Nov 22	@	Bal	W	р	1	1	100.0	7	7.0	0	0.0	0	0.0	7	0	0	95.8
Nov 29	@	Ind	W	р	0	0	-	0	-	0	-	0	-	0	0	0	-
Dec 6		Cle	L	DNP	0	0	-	0	-	0	-	0	-	0	0	0	-
Dec 13	@	Jax	W	р	0	0	-	0	-	0	-	0	-	0	0	0	-
Dec 20		Det	W	n	0	0	_	0	_	0	_	0	-	0	0	0	_

0

0

7

0

0

0.0

2.3

0

0

0

0

0

0.0

0.0

0

0

0

0

0

0.0

0.0

0

0

7

0

0

0

0

0

0

0

0

0

0

0

0

39.6

42.4

Other passers: Brett Kern (1 for 0 yards, incomplete, vs. PIT, 10/25)

L

W

11-5

0-1

р

DNP

DNP

6 /

0 / 0

2

0

3

0

0

0

0

1

0

0

0.0

33.3

LOGAN WOODSIDE

@ GB

@

Hou

Bal

Dec 27

Jan 3

Jan 10
Playoff Totals:

2020 Totals

		20	120	TI	TA	NS G	AME	-BY-	GAM	1E IN	(DIVIDU	AL R	USH	ING	S	TAT	ISTI	CS			
KHARI BLASI	NGAN	/IE (RB/F	В)								DARRYNTON	I EVAN	IS (RB)								
Date		Орр	GP	1	GS	Att	Yds	Avg	Lg	TD	Date		Орр	GP	1	GS	Att	Yds	Avg	Lg	TD
Sept 14	@	Den		р		0	0	-	0	0	Sept 14	@	Den		IA		0	0	-	0	0
Sept 20		Jax		S		0	0	-	0	0	Sept 20		Jax		IA		0	0	-	0	0
Sept 27	@	Min		р		0	0	-	0	0	Sept 27	@	Min		р		3	9	3.0	4	0
Oct 13		Buf		R/C		Placed	on Reser	ve/COVID)-19 Oct.	5, 2020.	Oct 13		Buf		р		2	12	6.0	9	0
Oct 18		Hou		S		0	0	-	0	0	Oct 18		Hou		IR						
Oct 25		Pit		р		0	0	-	0	0	Oct 25		Pit		IR						
Nov 1	@	Cin		р		0	0	-	0	0	Nov 1	@	Cin		IR						
Nov 8		Chi		S		0	0	-	0	0	Nov 8		Chi		IR		D.			0 . 45	0000
Nov 12		Ind		S		0	0	-	0	0	Nov 12		Ind		IR		Placed	on injure	d Reserve	Oct. 15,	2020.
Nov 22	@	Bal		S		0	0	-	0	0	Nov 22	@	Bal		IR						
Nov 29	@	Ind		S		0	0	-	0	0	Nov 29	@	Ind		IR						
Dec 6		Cle		р		0	0	-	0	0	Dec 6		Cle		IR						
Dec 13	@	Jax		р		0	0	-	0	0	Dec 13	@	Jax		ΙA		0	0	-	0	0
Dec 20		Det		S		0	0	-	0	0	Dec 20		Det		р		8	30	3.8	9	0
Dec 27	@	GB		р		0	0	-	0	0	Dec 27	@	GB		р		1	3	3.0	3	0
Jan 3	@	Hou		р		0	0	-	0	0	Jan 3	@	Hou		р		0	0	-	0	0
2020 Totals			15	1	7	0	0	-	0	0	2020 Totals			5	1	0	14	54	3.9	9	0
Jan 10		Bal		S		0	0	-	0	0	Jan 10		Bal		р		1	1	1.0	1	0

0 Playoff Totals:

1.0

Playoff Totals:

D'ONTA FORE	MAN	(RB)									DERRICK HEN	IRY (I	RB)								
Date		Орр	GP	1	GS	Att	Yds	Avg	Lg	TD	Date		Орр	GP	1	GS	Att	Yds	Avg	Lg	TD
Sept 14	@	Den		NOR							Sept 14	@	Den		S		31	116	3.7	13	0
Sept 20		Jax		NOR		Adde		Practice 29, 2020		Sept.	Sept 20		Jax		S		25	84	3.4	14	0
Sept 27	@	Min		NOR			•	_0, _0_0			Sept 27	@	Min		S		26	119	4.6	16	2
Oct 13		Buf		PS		0	0	-	0	0	Oct 13		Buf		S		19	57	3.0	12	2
Oct 18		Hou		PS		0	0	-	0	0	Oct 18		Hou		S		22	212	9.6	94t	2
Oct 25		Pit		PS		Signed	to the Ad	ctive Rost	er Nov. 7	, 2020.	Oct 25		Pit		S		20	75	3.8	17	1
Nov 1	@	Cin		р		5	37	7.4	15	0	Nov 1	@	Cin		S		18	112	6.2	21	1
Nov 8		Chi		р		5	11	2.2	3	0	Nov 8		Chi		S		21	68	3.2	26	0
Nov 12		Ind		р		7	18	2.6	8	0	Nov 12		Ind		S		19	103	5.4	20	0
Nov 22	@	Bal		р		1	1	1.0	1	0	Nov 22	@	Bal		S		28	133	4.8	29t	1
Nov 29	@	Ind		р		4	28	7.0	12	0	Nov 29	@	Ind		S		27	178	6.6	31	3
Dec 6		Cle		р		0	0	-	0	0	Dec 6		Cle		S		15	60	4.0	10	0
Dec 13	@	Jax		IA		0	0	-	0	0	Dec 13	@	Jax		S		26	215	8.3	47	2
Dec 20		Det		IA		0	0	-	0	0	Dec 20		Det		S		24	147	6.125	33	1
Dec 27	@	GB		IA		0	0	-	0	0	Dec 27	@	GB		S		23	98	4.3	10	0
Jan 3	@	Hou		IA		0	0	-	0	0	Jan 3	@	Hou		S		34	250	7.4	52t	2
2020 Totals			6	1	0	22	95	4.3	15	0	2020 Totals			16	7	16	378	2027	5.4	94t	17
Jan 10		Bal		р		0	0	-	0	0	Jan 10		Bal		S		18	40	2.2	8	0
Playoff Totals:			1	1	0	0	0	_	0	0	Playoff Totals:			1	7	1	18	40	2.2	8	0

2020 TITANS GAME-BY-GAME INDIVIDUAL RUSHING STATISTICS

JEREMY MCNI	СНОІ	S (RB)									SENORISE PE	RRY	(RB)								
Date		Орр	GP	1	GS	Att	Yds	Avg	Lg	TD	Date		Орр	GP	1	GS	Att	Yds	Avg	Lg	TD
Sept 14	@	Den		р		0	0	-	0	0	Sept 14	@	Den		р		0	0	-	0	0
Sept 20		Jax		р		2	7	3.5	4	0	Sept 20		Jax		р		2	9	4.5	6	0
Sept 27	@	Min		р		0	0	-	0	0	Sept 27	@	Min		IR						
Oct 13		Buf		р		9	28	3.1	7	0	Oct 13		Buf		IR						
Oct 18		Hou		р		5	51	10.2	20	0	Oct 18		Hou		IR						
Oct 25		Pit		р		1	2	2.0	2	0	Oct 25		Pit		IR		Place	d on Inju	red Rese 2020.	erve Sep	ot. 23,
Nov 1	@	Cin		р		4	49	12.3	17	0	Nov 1	@	Cin		IR				2020.		
Nov 8		Chi		р		2	10	5.0	5	0	Nov 8		Chi		IR						
Nov 12		Ind		р		3	26	8.7	16	0	Nov 12		Ind		IR						
Nov 22	@	Bal		р		0	0	-	0	0	Nov 22	@	Bal		р		0	0	-	0	0
Nov 29	@	Ind		р		8	20	2.5	6	0	Nov 29	@	Ind		р		0	0	-	0	0
Dec 6		Cle		р		2	2	1.0	1t	1	Dec 6		Cle		р		0	0	-	0	0
Dec 13	@	Jax		р		11	9	0.8	6	0	Dec 13	@	Jax		p		0	0	-	0	0
Dec 20		Det		р		0	0	-	0	0	Dec 20		Det		р		0	0	-	0	0
Dec 27	@	GB		р		0	0	-	0	0	Dec 27	@	GB		IA		0	0	-	0	0
Jan 3	@	Hou		р		0	0	-	0	0	Jan 3	@	Hou		IA		0	0	-	0	0
2020 Totals			16	1	0	47	204	4.3	20	1	2020 Totals			7	1	0	2	9	4.5	6	0
Jan 10		Bal		р		1	4	4.0	4	0	Jan 10		Bal		IA		0	0	-	0	0
Playoff Totals:			1	1	0	1	4	4.0	4	0	Playoff Totals:			0	1	0	0	0	-	0	0

RYAN TANNE	HILL (QB)									LOGAN WOOI	DSIDI	E (QB)						
Date		Орр	GP	1	GS	Att	Yds	Avg	Lg	TD	Date		Орр	GP / GS	Att	Yds	Avg	Lg	TD
Sept 14	@	Den		S		3	14	4.7	11	0	Sept 14	@	Den	DNP	0	0	-	0	0
Sept 20		Jax		S		4	12	3.0	8	0	Sept 20		Jax	DNP	0	0	-	0	0
Sept 27	@	Min		S		4	9	2.3	10	0	Sept 27	@	Min	DNP	0	0	-	0	0
Oct 13		Buf		S		4	42	10.5	23	1	Oct 13		Buf	DNP	0	0	-	0	0
Oct 18		Hou		S		0	0	-	0	0	Oct 18		Hou	DNP	0	0	-	0	0
Oct 25		Pit		S		2	5	2.5	4	0	Oct 25		Pit	DNP	0	0	-	0	0
Nov 1	@	Cin		S		2	20	10.0	15	0	Nov 1	@	Cin	DNP	0	0	-	0	0
Nov 8		Chi		S		3	3	1.0	5	0	Nov 8		Chi	DNP	0	0	-	0	0
Nov 12		Ind		S		2	9	4.5	5	0	Nov 12		Ind	р	0	0	-	0	0
Nov 22	@	Bal		S		4	35	8.8	21	0	Nov 22	@	Bal	р	0	0	-	0	0
Nov 29	@	Ind		S		2	3	1.5	2	1	Nov 29	@	Ind	р	3	-5	-1.7	-1	0
Dec 6		Cle		S		0	0	-	0	0	Dec 6		Cle	DNP	0	0	-	0	0
Dec 13	@	Jax		S		0	0	-	0	0	Dec 13	@	Jax	р	1	18	18.0	18	0
Dec 20		Det		S		3	21	7	17t	2	Dec 20		Det	р	3	-3	-1	-1	0
Dec 27	@	GB		S		3	55	18.3	45t	1	Dec 27	@	GB	р	0	0	-	0	0
Jan 3	@	Hou		S		7	38	5.4	11	2	Jan 3	@	Hou	DNP	0	0	-	0	0
2020 Totals			16	1	16	43	266	6.2	45t	7	2020 Totals			6 / 0	7	10	1.4	18	0
Jan 10		Bal		S		2	6	3.0	4	0	Jan 10		Bal	DNP	0	0	-	0	0
Playoff Totals:			1	1	1	2	6	3.0	4	0	Playoff Totals:			0 / 0	0	0	0.0	0	0

Other rushers: Cameron Batson (1 for 11 yards vs. JAX, 9/20); Adam Humphries (1 for 0 yards at MIN, 9/27); Kalif Raymond (1 for -3 yards at MIN, 9/27); Jonnu Smith (1 for 1 yard vs. IND, 11/12); Cameron Batson (1 for 4 yards at BAL, 11/23); Cameron Batson (1 for 5 yards at IND, 11/30); Cameron Batson (1 for 0 yards vs. CLE, 12/6); Amani Hooker (1 for 4 yards at JAX, 12/13); Jonnu Smith (1 for 3 yards at JAX, 12/13)

CAMERON BA	TSON	(WR)									KHARI BLASII	NGAN	ME (RB/F	FB)							
Date		Орр	GP	1	GS	No	Yds	Avg	Lg	TD	Date		Opp	GP	1	GS	No	Yds	Avg	Lg	TD
Sept 14	@	Den		PS		0	0	-	0	0	Sept 14	@	Den		р		1	5	5.0	5	0
Sept 20		Jax		р		2	26	13.0	18	0	Sept 20		Jax		S		0	0	-	0	0
Sept 27	@	Min		S		0	0	-	0	0	Sept 27	@	Min		р		0	0	-	0	0
Oct 13		Buf		R/C		Placed	on Reser	ve/COVID	-19 Oct.	2, 2020.	Oct 13		Buf		R/C		Placed	on Reserv	e/COVID-	19 Oct. 5	, 2020.
Oct 18		Hou		р		1	13	13	13	0	Oct 18		Hou		S		0	0	-	0	0
Oct 25		Pit		PS		0	0	-	0	0	Oct 25		Pit		р		0	0	-	0	0
Nov 1	@	Cin		PS		Signed	to the A	ctive Rost	er Nov. 7	, 2020.	Nov 1	@	Cin		р		1	5	5.0	5	0
Nov 8		Chi		р		1	6	6.0	6	0	Nov 8		Chi		S		0	0	-	0	0
Nov 12		Ind		р		2	8	4.0	5	0	Nov 12		Ind		S		1	13	13.0	13	0
Nov 22	@	Bal		р		2	21	10.5	14	0	Nov 22	@	Bal		S		0	0	-	0	0
Nov 29	@	Ind		р		0	0	-	0	0	Nov 29	@	Ind		S		1	16	16.0	16	0
Dec 6		Cle		р		3	14	4.7	8t	1	Dec 6		Cle		р		0	0	-	0	0
Dec 13	@	Jax		р		0	0	-	0	0	Dec 13	@	Jax		р		0	0	-	0	0
Dec 20		Det		р		0	0	-	0	0	Dec 20		Det		S		0	0	-	0	0
Dec 27	@	GB		р		1	12	12.0	12	0	Dec 27	@	GB		р		0	0	-	0	0
Jan 3	@	Hou		р		0	0	-	0	0	Jan 3	@	Hou		р		0	0	-	0	0
2020 Totals			12	/	1	12	100	8.3	18	1	2020 Totals			15	/	7	4	39	9.8	16	0
Jan 10		Bal		р		1	6	6.0	6	0	Jan 10		Bal		S		0	0	-	0	0
Playoff Totals:			1	1	0	1	6	6.0	6	0	Playoff Totals:		·	1	1	1	0	0	-	0	0

A.J. BROWN (WR)										COREY DAVIS	(WR)								
Date	•	Орр	GP	1	GS	No	Yds	Avg	Lg	TD	Date	•	Орр	GP	1	GS	No	Yds	Avg	Lg	TD
Sept 14	@	Den		S		5	39	7.8	12	0	Sept 14	@	Den		S		7	101	14.4	23	0
Sept 20		Jax		IA		0	0	-	0	0	Sept 20		Jax		S		3	36	12.0	17	1
Sept 27	@	Min		IΑ		0	0	-	0	0	Sept 27	@	Min		S		5	69	13.8	38	0
Oct 13		Buf		р		7	82	11.7	16t	1	Oct 13		Buf		R/C		Dlacad	D	re/COVID-	10 Oct 7	7 2020
Oct 18		Hou		S		5	58	11.6	18	2	Oct 18		Hou		R/C		Placed	on Reserv	re/COVID-	19 Oct. 7	, 2020.
Oct 25		Pit		S		6	153	25.5	73t	1	Oct 25		Pit		S		6	35	5.8	7	1
Nov 1	@	Cin		S		4	24	6.0	9t	1	Nov 1	@	Cin		S		8	128	16.0	27	1
Nov 8		Chi		S		4	101	25.3	40t	1	Nov 8		Chi		S		0	0	-	0	0
Nov 12		Ind		р		1	21	21.0	21	0	Nov 12		Ind		р		5	67	13.4	20	0
Nov 22	@	Bal		S		4	62	15.5	25	1	Nov 22	@	Bal		р		5	113	22.6	50	0
Nov 29	@	Ind		S		4	98	24.5	69t	1	Nov 29	@	Ind		S		3	70	23.3	37	0
Dec 6		Cle		S		4	87	21.8	40	0	Dec 6		Cle		S		11	182	16.5	43	1
Dec 13	@	Jax		S		7	112	16.0	37t	1	Dec 13	@	Jax		S		3	34	11.3	19	0
Dec 20		Det		S		5	44	8.8	14	1	Dec 20		Det		S		4	110	27.5	75t	1
Dec 27	@	GB		S		4	43	10.8	12	0	Dec 27	@	GB		S		0	0	-	0	0
Jan 3	@	Hou		S		10	151	15.1	52	1	Jan 3	@	Hou		S		5	39	7.8	19	0
2020 Totals			14	1	12	70	1075	15.4	73t	11	2020 Totals			14	1	12	65	984	15.1	75t	5
Jan 10		Bal		S		6	83	13.8	28	1	Jan 10		Bal		р		0	0	-	0	0
Playoff Totals:			1	1	1	6	83	13.8	28	1	Playoff Totals:			1	1	0	0	0	-	0	0

DARRYNTON	EVAN	S (RB)									ANTHONY FIR	KSEI	R (TE)								
Date		Орр	GP	1	GS	No	Yds	Avg	Lg	TD	Date		Орр	GP	1	GS	No	Yds	Avg	Lg	TD
Sept 14	@	Den		IA		0	0	_	0	0	Sept 14	@	Den		р		2	5	2.5	6	0
Sept 20		Jax		IA		0	0	-	0	0	Sept 20		Jax		р		4	45	11.3	16	0
Sept 27	@	Min		р		0	0	-	0	0	Sept 27	@	Min		р		0	0	-	0	0
Oct 13		Buf		р		0	0	-	0	0	Oct 13		Buf		S		3	19	6.3	12	0
Oct 18		Hou		IR							Oct 18		Hou		р		8	113	14.1	45	1
Oct 25		Pit		IR							Oct 25		Pit		р		2	7	3.5	4	0
Nov 1	@	Cin		IR							Nov 1	@	Cin		р		2	36	18.0	26	0
Nov 8		Chi		IR		Dlacad	an Iniusa	d Reserve	004 15	2020	Nov 8		Chi		р		3	19	6.3	12	0
Nov 12		Ind		IR		Placed	on injure	a Reserve	e Oct. 15	, 2020.	Nov 12		Ind		р		1	5	5.0	5	0
Nov 22	@	Bal		IR							Nov 22	@	Bal		р		4	33	8.3	12	0
Nov 29	@	Ind		IR							Nov 29	@	Ind		р		0	0	-	0	0
Dec 6		Cle		IR							Dec 6		Cle		р		5	51	10.2	14	0
Dec 13	@	Jax		IA		0	0	-	0	0	Dec 13	@	Jax		р		1	5	5.0	5	0
Dec 20		Det		р		2	27	13.5	24	1	Dec 20		Det		р		1	20	20	20	0
Dec 27	@	GB		р		0	0	-	0	0	Dec 27	@	GB		р		1	11	11.0	11	0
Jan 3	@	Hou		р		0	0	-	0	0	Jan 3	@	Hou		р		2	18	9.0	12	0
2020 Totals			5	1	0	2	27	13.5	24	1	2020 Totals			16	1	1	39	387	9.9	45	1
Jan 10		Bal		р		0	0	-	0	0	Jan 10		Bal		р		2	44	22.0	35	0
Playoff Totals:			1	/	0	0	0	-	0	0	Playoff Totals:			1	1	0	2	44	22.0	35	0

DERRICK HEN	RY (F	RB)									CODY HOLLIS	STER	(WR)								
Date	-	Орр	GP	1	GS	No	Yds	Avg	Lg	TD	Date		Opp	GP	1	GS	No	Yds	Avg	Lg	TD
Sept 14	@	Den		S		3	15	5.0	6	0	Sept 14	@	Den		р		0	0	-	0	0
Sept 20		Jax		S		0	0	-	0	0	Sept 20		Jax		PS			Waived	on Sept. 15	2020.	
Sept 27	@	Min		S		2	11	5.5	6	0	Sept 27	@	Min		PS		Added	to the Prac	ctice Squad	Sept. 17,	2020.
Oct 13		Buf		S		1	6	6.0	6	0	Oct 13		Buf		р		1	12	12.0	12	0
Oct 18		Hou		S		2	52	26.0	53	0	Oct 18		Hou		PS		0	0	-	0	0
Oct 25		Pit		S		2	-3	-1.5	-1	0	Oct 25		Pit		PS		0	0	-	0	0
Nov 1	@	Cin		S		0	0	-	0	0	Nov 1	@	Cin		PS		0	0	-	0	0
Nov 8		Chi		S		0	0	-	0	0	Nov 8		Chi		PS		0	0	-	0	0
Nov 12		Ind		S		1	6	6.0	6	0	Nov 12		Ind		PS		0	0	-	0	0
Nov 22	@	Bal		S		1	-1	-1.0	-1	0	Nov 22	@	Bal		PS		0	0	-	0	0
Nov 29	@	Ind		S		2	7	3.5	4	0	Nov 29	@	Ind		PS		0	0	-	0	0
Dec 6		Cle		S		1	9	9.0	9	0	Dec 6		Cle		PS		0	0	-	0	0
Dec 13	@	Jax		S		2	7	3.5	6	0	Dec 13	@	Jax		PS		0	0	-	0	0
Dec 20		Det		S		2	5	2.5	6	0	Dec 20		Det	R/	PS	0	Pla	ced on Pra	actice Squa	ad Reser	ve/
Dec 27	@	GB		S		0	0	-	0	0	Dec 27	@	GB	R/	/PS	0		C	OVID-19.		
Jan 3	@	Hou		S		0	0	-	0	0	Jan 3	@	Hou		0		0	0	-	0	0
2020 Totals			16	/	16	19	114	6.0	53	0	2020 Totals			2	1	0	1	12	12.0	12	0
Jan 10		Bal		S		3	11	3.7	7	0	Jan 10		Bal		PS		0	0	-	0	0
Playoff Totals:			1	1	1	3	11	3.7	7	0	Playoff Totals:			0	/	0	0	0	-	0	0

ADAM HUMPH	RIES	(WR)									JEREMY MCNI	СНО	LS (RB)								
Date		Opp	GP	1	GS	No	Yds	Avg	Lg	TD	Date		Opp	GP	1	GS	No	Yds	Avg	Lg	TD
Sept 14	@	Den		р		6	47	7.8	10	0	Sept 14	@	Den		р		0	0	-	0	0
Sept 20		Jax		р		5	48	9.6	18t	1	Sept 20		Jax		р		0	0	-	0	0
Sept 27	@	Min		S		4	41	10.3	23	0	Sept 27	@	Min		р		1	5	5.0	5	0
Oct 13		Buf		R/C		Placed o	n Reserv	/e/COVID	-19 Oct. 2	2, 2020.	Oct 13		Buf		р		1	3	3.0	3	0
Oct 18		Hou		р		6	64	10.7	22t	1	Oct 18		Hou		р		2	11	5.5	9	0
Oct 25		Pit		р		1	19	19.0	19	0	Oct 25		Pit		р		0	0	-	0	0
Nov 1	@	Cin		р		0	0	-	0	0	Nov 1	@	Cin		р		0	0	-	0	0
Nov 8		Chi		IA		0	0	-	0	0	Nov 8		Chi		р		0	0	-	0	0
Nov 12		Ind		IA		0	0	-	0	0	Nov 12		Ind		p		1	8	8.0	8	0
Nov 22	@	Bal		IA		0	0	-	0	0	Nov 22	@	Bal		р		1	2	2.0	2	0
Nov 29	@	Ind		IA		0	0	-	0	0	Nov 29	@	Ind		p		0	0	-	0	0
Dec 6		Cle		р		1	9	9.0	9	0	Dec 6		Cle		р		3	15	5.0	8	0
Dec 13	@	Jax		IR							Dec 13	@	Jax		p		1	0	0.0	0	0
Dec 20		Det		IR		Places	l on Injure	ed Reserv	o Doc 8	2020	Dec 20		Det		р		1	5	5	5	0
Dec 27	@	GB		IR		Flacec	i ori irijure	u Keseiv	e Dec. o,	2020.	Dec 27	@	GB		р		1	6	6.0	6	0
Jan 3	@	Hou		IR							Jan 3	@	Hou		р		0	0	-	0	0
2020 Totals			7	1	1	23	228	9.9	23	2	2020 Totals			16	1	0	12	55	4.6	9	0
Jan 10		Bal		IR		Placed	on Injure	ed Reserv	e Dec. 8,	2020.	Jan 10		Bal		р		0	0	-	0	0
Playoff Totals:			0	/	0	0	0	-	0	0	Playoff Totals:			1	1	0	0	0	-	0	0

SENORISE PEI	RRY ((RB)									MYCOLE PRU	ITT (TE)								
Date		Орр	GP	1	GS	No	Yds	Avg	Lg	TD	Date		Орр	GP	1	GS	No	Yds	Avg	Lg	TD
Sept 14	@	Den		р		0	0	-	0	0	Sept 14	@	Den		S		1	1	1.0	1	1
Sept 20		Jax		р		0	0	-	0	0	Sept 20		Jax		р		0	0	-	0	0
Sept 27	@	Min		IR							Sept 27	@	Min		р		2	16	8	10	0
Oct 13		Buf		IR							Oct 13		Buf		R/C		Dlacad	on Boson	e/COVID-	10 Oot 9	2020
Oct 18		Hou		IR							Oct 18		Hou		R/C		Flaceu	on Reserv	e/COVID-	19 Oct. c	, 2020.
Oct 25		Pit		IR		Placed (on Injure	d Reserve	Sept. 23	3, 2020.	Oct 25		Pit		S		0	0	-	0	0
Nov 1	@	Cin		IR							Nov 1	@	Cin		S		0	0	-	0	0
Nov 8		Chi		IR							Nov 8		Chi		р		0	0	-	0	0
Nov 12		Ind		IR							Nov 12		Ind		IΑ		0	0	-	0	0
Nov 22	@	Bal		р		0	0	-	0	0	Nov 22	@	Bal		IΑ		0	0	-	0	0
Nov 29	@	Ind		р		0	0	-	0	0	Nov 29	@	Ind		IΑ		0	0	-	0	0
Dec 6		Cle		р		0	0	-	0	0	Dec 6		Cle		S		1	22	22.0	22t	1
Dec 13	@	Jax		р		0	0	-	0	0	Dec 13	@	Jax		р		0	0	-	0	0
Dec 20		Det		р		0	0	-	0	0	Dec 20		Det		р		1	10	10	10	0
Dec 27	@	GB		IA		0	0	-	0	0	Dec 27	@	GB		р		0	0	-	0	0
Jan 3	@	Hou		IA		0	0	-	0	0	Jan 3	@	Hou		р		0	0	-	0	0
2020 Totals			7	1	0	0	0	-	0	0	2020 Totals			11	/	4	5	49	9.8	22t	2
Jan 10		Bal		IA		0	0	-	0	0	Jan 10		Bal		р		0	0	-	0	0
Playoff Totals:			0	1	0	0	0	-	0	0	Playoff Totals:			1	/	0	0	0	-	0	0

2020 TITANS GAME-BY-GAME INDIVIDUAL RECEIVING STATISTICS

KALIF RAYMO	ND (V	VR)									JONNU SMITH	l (TE)									
Date	`	Ópp	GP	1	GS	No	Yds	Avg	Lg	TD	Date	` '	Орр	GP	1	GS	No	Yds	Avg	Lg	TD
Sept 14	@	Den		р		0	0	-	0	0	Sept 14	@	Den		S		4	36	9.0	22	1
Sept 20		Jax		S		0	0	-	0	0	Sept 20		Jax		S		4	84	21.0	63	2
Sept 27	@	Min		р		3	118	39.3	61	0	Sept 27	@	Min		S		5	61	12.2	21	0
Oct 13		Buf		S		2	26	13.0	20	0	Oct 13		Buf		S		5	40	8.0	14	2
Oct 18		Hou		р		3	32	10.7	20	0	Oct 18		Hou		S		1	13	13.0	13	0
Oct 25		Pit		р		0	0	-	0	0	Oct 25		Pit		S		1	9	9.0	9	0
Nov 1	@	Cin		р		1	11	11.0	11	0	Nov 1	@	Cin		S		2	29	14.5	19	0
Nov 8		Chi		р		0	0	-	0	0	Nov 8		Chi		S		2	32	16.0	30	1
Nov 12		Ind		S		0	0	-	0	0	Nov 12		Ind		S		2	14	7.0	8	0
Nov 22	@	Bal		р		0	0	-	0	0	Nov 22	@	Bal		S		4	20	5.0	8	1
Nov 29	@	Ind		р		0	0	-	0	0	Nov 29	@	Ind		р		0	0	-	0	0
Dec 6		Cle		р		0	0	-	0	0	Dec 6		Cle		IA		0	0	-	0	0
Dec 13	@	Jax		р		0	0	-	0	0	Dec 13	@	Jax		S		2	20	10.0	11	0
Dec 20		Det		R/C		Placed	on Reserv	e/COVID-	19 Dec. 19	9, 2020.	Dec 20		Det		S		5	52	10.4	19	0
Dec 27	@	GB		р		0	0	-	0	0	Dec 27	@	GB		S		3	30	10.0	12t	1
Jan 3	@	Hou		р		0	0	-	0	0	Jan 3	@	Hou		S		1	8	8.0	8	0
2020 Totals			15	/	3	9	187	20.8	61	0	2020 Totals			15	1	14	41	448	10.9	63	8
Jan 10		Bal		р		0	0	-	0	0	Jan 10		Bal		S		2	9	4.5	5	0
Playoff Totals:			1	1	0	0	0	-	0	0	Playoff Totals:			1	1	1	2	9	4.5	5	0

GEOFF SWAIN	1 (TE)										NICK WESTBE	ROOK	K-IKHINE	(WR)							
Date		Opp	GP	/	GS	No	Yds	Avg	Lg	TD	Date		Opp	GP	1	GS	No	Yds	Avg	Lg	TD
Sept 14	@	Den		IA		0	0	-	0	0	Sept 14	@	Den		IΑ		0	0	-	0	0
Sept 20		Jax		IA		0	0	-	0	0	Sept 20		Jax		р		0	0	-	0	0
Sept 27	@	Min		IA		0	0	-	0	0	Sept 27	@	Min		р		0	0	-	0	0
Oct 13		Buf		S		0	0	-	0	0	Oct 13		Buf		р		1	7	7.0	7	0
Oct 18		Hou		р		2	10	5.0	8	0	Oct 18		Hou		S		0	0	-	0	0
Oct 25		Pit		р		0	0	-	0	0	Oct 25		Pit		р		0	0	-	0	0
Nov 1	@	Cin		IA		0	0	-	0	0	Nov 1	@	Cin		р		0	0	-	0	0
Nov 8		Chi		IA		0	0	-	0	0	Nov 8		Chi		р		0	0	-	0	0
Nov 12		Ind		S		0	0	-	0	0	Nov 12		Ind		р		0	0	-	0	0
Nov 22	@	Bal		S		1	9	9.0	9	0	Nov 22	@	Bal		р		1	7	7.0	7	0
Nov 29	@	Ind		S		3	30	10.0	12	0	Nov 29	@	Ind		р		0	0	-	0	0
Dec 6		Cle		S		0	0	-	0	0	Dec 6		Cle		IA		0	0	-	0	0
Dec 13	@	Jax		S		3	34	11.3	16	1	Dec 13	@	Jax		р		0	0	-	0	0
Dec 20		Det		IA		0	0	-	0	0	Dec 20		Det		р		0	0	-	0	0
Dec 27	@	GB		S		0	0	-	0	0	Dec 27	@	GB		р		1	19	19.0	19	0
Jan 3	@	Hou		S		0	0	-	0	0	Jan 3	@	Hou		р		0	0	-	0	0
2020 Totals			10	1	8	9	83	9.2	16	1	2020 Totals			14	/	1	3	33	11.0	19	0
Jan 10		Bal		S		1	5	5.0	5	0	Jan 10		Bal		р		2	17	8.5	12	0
Playoff Totals:			1	1	1	1	5	5.0	5	0	Playoff Totals:			1	1	0	2	17	8.5	12	0

Other receivers: Ryan Tannehill (1 for 0 yards at MIN, 9/27); (1 for -10 yards vs. BAL, 1/10). D'Onta Foreman (1 for 5 yards vs. IND, 11/12)

2020 TITANS GAME-BY-GAME INDIVIDUAL PUNTING STATISTICS RYAN ALLEN R Avg Date Opp GP 1 GS Blk No. Yds Avg Ret Yds TB ln Lg Net NOR Sept 14 @ Den Sept 20 Jax NOR @ Sept 27 Min NOR Oct 13 Buf **NOR** Signed as a free agent on Nov. 7, 2020. NOR Oct 18 Hou Oct 25 Pit NOR @ Cin NOR Nov 1 404 50.5 64 10.7 0 0 40.0 Nov 8 Chi р 8 6 65 Nov 12 Ind IΑ 0 0 0.0 0 0.0 0 0 0 0.0 PS 0 0 0.0 0 0.0 0 0 0.0 Nov 22 Bal 0 Nov 29 @ Ind NOR Dec 6 Cle NOR NOR Dec 13 (a) .Jax Waived on Nov. 24, 2020. Dec 20 Det NOR @ Dec 27 GB NOR NOR Jan 3 @ Hou 2020 Totals 1 1 0 8 404 50.5 6 64 10.7 1 0 65 0 40.0 Jan 10 Bal Waived on Nov. 24, 2020 Playoff Totals: 0 0 0 0 0 0 0 0 0 0 TREVOR DANIEL Date Орр GP GS No. Yds Avg Ret Yds R Avg TB In Lg Blk Net Sept 14 @ Den NOR Sept 20 NOR Jax Sept 27 @ Min NOR Oct 13 Buf NOR Signed to the Practice Squad on Nov. 7, 2020. Oct 18 Hou NOR Oct 25 Pit NOR Nov 1 @ Cin NOR 0 0 0.0 0.0 0 0 0 0.0 Nov 8 Chi PS 0 2 64 32.0 0 0 21.3 Nov 12 Ind р 0 0 47 1 Nov 22 @ Bal 2 93 46.5 7.0 0 0 52 0 43.0 р Nov 29 Ind PS 0 0 0.0 0 0.0 0 0 0.0 @ 0 Dec 6 Cle PS 0 0 0.0 0.0 0 0 0 0.0 Dec 13 @ Jax R/PSC Placed on Practice Squad Reserve/COVID-19 Dec. 8, 2020. 0.0 PS 0 0 0.0 0.0 0 Dec 20 Det 0 Dec 27 @ GB PS 0 0 0.0 0 0.0 0 0 0 0.0 @ Hou PS 0 0 0.0 0 0.0 0 0 0 0.0 Jan 3 4 157 39.3 1 7.0 0 0 52 1 30.0 2020 Totals 2 0 7 Bal 0 0 0 0 0 Jan 10 PS 0 0 0 -**Playoff Totals:** 0 0 0 0 0 0 0 0 **BRETT KERN** Date Opp GP / GS No. Yds Avg Ret Yds R Avg TB In Lg Blk Net @ 4 2 16 8.0 2 n 47.0 Sept 14 Den 204 51.0 0 66 р Sept 20 3 122 40.7 0.0 3 40.7 Jax 1 0 0 57 0 р Sept 27 Min р 3 143 47.7 0 0 1 59 0 41.0 Oct 13 Buf р 3 128 42.7 1 -1 -1.0 0 3 55 0 43.0 Oct 18 Hou 54 54.0 0 0.0 0 0 54 0 54.0 1 р Oct 25 Pit р 4 242 60.5 3 83 27.7 0 63 0 39.8 @ Nov 1 Cin 2 72 36.0 0 0 36 0 26.0 IR Chi Nov 8 Ind IR Placed on Injured Reserve Nov. 7, 2020. Nov 12 Nov 22 @ Bal IR Nov 29 4 160 40.0 0 0 0 4 48 0 40.0 @ Ind р Cle 3 46.0 3 0.3 0 0 54 45.7 Dec 6 138 1 р Dec 13 @ Jax р 4 165 41.3 0 0 0 4 50 0 41.3 Dec 20 47 47.0 -1 -1.0 47 48.0 Det 1 0 0 р 1 Dec 27 @ GB р 4 174 43.5 0 0 1 60 0 38.5 @ Jan 3 Hou 46 46.0 2 2.0 0 46 0 44.0 р 2020 Totals 13 0 37 1,695 45.8 13 100 7.7 3 22 66 0 41.5 Jan 10 Bal 5 228 45.6 0 0 0 4 53 0 45.6

Other punters: None

/ 0

5

228

45.6

Playoff Totals:

0

0

0

4

53

0

45.6

2020 TITANS GAME-BY-GAME INDIVIDUAL RETURN STATISTICS

CAMERON BAT	SON							PUNT RI	ETURNS				KICK	OFF RETU	IRNS	
Date		Орр	GP	1	GS	No	FC	Yds	Avg	Lg	TD	No	Yds	Avg	Lg	TD
Sept 14	@	Den		PS		0	0	0	-	0	0	0	0	-	0	0
Sept 20		Jax		р		0	0	0	-	0	0	0	0	-	0	0
Sept 27	@	Min		S		0	0	0	-	0	0	0	0	-	0	0
Oct 13		Buf		R/C					Place	d on Rese	erve/COVID-	19 Oct. 2,	2020.			
Oct 18		Hou		р		0	0	0	-	0	0	0	0	-	0	0
Oct 25		Pit		PS		0	0	0	-	0	0	0	0	-	0	0
Nov 1	@	Cin		PS					Sigr	ned to the	Active Roste	r Nov. 7, 2	020.			
Nov 8		Chi		р		0	0	0	-	0	0	1	23	23.0	23	0
Nov 12		Ind		р		0	0	0	-	0	0	2	60	30.0	35	0
Nov 22	@	Bal		р		0	0	0	-	0	0	3	47	15.7	19	0
Nov 29	@	Ind		р		0	0	0	-	0	0	1	18	18.0	18	0
Dec 6		Cle		р		0	0	0	-	0	0	4	83	20.8	27	0
Dec 13	@	Jax		р		0	0	0	-	0	0	0	0	-	0	0
Dec 20		Det		р		0	1	0	-	0	0	0	0	-	0	0
Dec 27	@	GB		р		0	0	0	-	0	0	0	0	-	0	0
Jan 3	@	Hou		р		0	0	0	-	0	0	0	0	-	0	0
2020 Totals			12	/	1	0	1	0	-	0	0	11	231	21.0	35	0
Jan 10		Bal		p		0	0	0		0	0	0	0	-	0	0
Playoff Totals:			1	/	0	0	0	0	-	0	0	0	0	-	0	0
DARRYNTON E	VANS							PUNT RI	ETURNS				KICH	OFF RETU	IRNS	
Date		Opp	GP	1	GS	No	FC	Yds	Avg	Lg	TD	No	Yds	Avg	Lg	TD
Sept 14	@	Den		IA		0	0	0	-	0	0	0	0	-	0	0
Sept 20		Jax		IA		0	0	0	-	0	0	0	0	-	0	0
Sept 27	@	Min		р		0	0	0	-	0	0	0	0	-	0	0
Oct 13		Buf		р		0	0	0	-	0	0	0	0	-	0	0
Oct 18		Hou		IR												
Oct 25		Pit		IR												
Nov 1	@	Cin		IR												
Nov 8		Chi		IR					Plac	ed on Inju	red Reserve	Oct. 15, 2	.020			
Nov 12	@	Ind		IR IR						•						
Nov 22 Nov 29	@	Bal Ind		IR												
Dec 6	w	Cle		IR												
Dec 13	@	Jax		IA		0	0	0	-	0	0	0	0	_	0	0
Dec 20	<u>@</u>	Det		р		0	0	0	-	0	0	2	45	22.5	28	0
Dec 27	@	GB		р		0	0	0	-	0	0	6	145	24.2	31	0
Jan 3	@	Hou		р		0	0	0	-	0	0	1	16	16.0	16	0
2020 Totals			5	1	0	0	0	0	-	0	0	9	206	22.9	31	0
Jan 10		Bal		р		0	0	0	-	0	0	2	46	23.0	25	0
Playoff Totals:			1	1	0	0	0	0	-	0	0	2	46	23.0	25	0
KALIF RAYMON	ND							PUNT RI						OFF RETU		
Date		Opp	GP	_/	GS	No	FC	Yds	Avg	Lg	TD	No	Yds	Avg	Lg	TD
Sept 14	@	Den		р		3	1	19	6.3	11	0	1	19	19.0	19	0
Sept 20		Jax		S		1	0	0	0.0	0	0	3	52	17.3	23	0
Sept 27	@	Min		р		2	1	5	2.5	3	0	1	30	30.0	30	0
Oct 13 Oct 18		Buf Hou		S		2	0	40	20.0 6.7	40 16	0	2	35 63	17.5 21.0	22 23	0
Oct 18		Pit		p p		1	1	20 5	5.0	5	0	3	63 43	14.3	23	0
Nov 1	@	Cin		-		1	0	3	3.0	3	0	1	19	19.0	19	0
Nov 8	w	Chi		p p		3	2	49	16.3	21	0	1	19	14.0	14	0
Nov 12		Ind		S		1	0	2	2.0	2	0	0	0	-	0	0
Nov 22	@	Bal		р		0	2	0	-	0	0	0	0	-	0	0
Nov 29	@	Ind		р		4	1	52	13.0	17	0	0	0	-	0	0
Dec 6		Cle		р		0	2	0	-	0	0	0	0	-	0	0
Dec 13	@	Jax		р		2	0	13	6.5	13	0	0	0	-	0	0
Dec 20		Det		R/C							rve/COVID-1					
Dec 27	@	GB		р		0	0	0	-	0	0	0	0	-	0	0
Jan 3	@	Hou		р		0	1	0	-	0	0	0	0	-	0	0
2020 Totals			15	1	3	23	11	208	9.0	40	0	15	275	18.3	30	0
Jan 10		Bal		р		2	0	8	4.0	6	0	0	0	-	0	0
Playoff Totals:			1	/	0	2	0	8	4.0	6	0	0	0	-	0	0

DAREN BATE	S (LE	3)						TAC	CKLES					INTER	CEPTIC	NS		FU	MBLES		
Date		Орр	GP	1	GS	Tot	Solo	Asst	Sk	Yds	QBP	TFL	No	Yds	Lg	TD	PD	FF	FR	Yds	SpT
Sept 14	@	Den		PS		0	0	0	0.0	0.0	0	0	0	0	0	0	0	0	0	0	0
Sept 20		Jax		PS		0	0	0	0.0	0.0	0	0	0	0	0	0	0	0	0	0	0
Sept 27	@	Min		PS							Signe	d to the	Active	Roster C	Oct. 27,	2020.					
Oct 13		Buf		р		0	0	0	0.0	0.0	0	0	0	0	0	0	0	0	0	0	0
Oct 18		Hou		р		0	0	0	0.0	0.0	0	0	0	0	0	0	0	0	0	0	1
Oct 25		Pit		р		0	0	0	0.0	0.0	0	0	0	0	0	0	0	0	0	0	1
Nov 1	@	Cin		р		0	0	0	0.0	0.0	0	0	0	0	0	0	0	0	0	0	1
Nov 8		Chi		р		0	0	0	0.0	0.0	0	0	0	0	0	0	0	0	0	0	2
Nov 12		Ind		р		0	0	0	0.0	0.0	0	0	0	0	0	0	0	0	0	0	0
Nov 22	@	Bal		р		0	0	0	0.0	0.0	0	0	0	0	0	0	0	0	0	0	2
Nov 29	@	Ind		р		0	0	0	0.0	0.0	0	0	0	0	0	0	0	0	0	0	0
Dec 6		Cle		р		0	0	0	0.0	0.0	0	0	0	0	0	0	0	0	0	0	0
Dec 13	@	Jax		р		0	0	0	0.0	0.0	0	0	0	0	0	0	0	0	0	0	1
Dec 20		Det		р		0	0	0	0.0	0.0	0	0	0	0	0	0	0	0	0	0	0
Dec 27	@	GB		р		0	0	0	0.0	0.0	0	0	0	0	0	0	0	0	0	0	0
Jan 3	@	Hou		р		0	0	0	0.0	0.0	0	0	0	0	0	0	0	0	0	0	0
2020 Totals			13	1	0	0	0	0	0.0	0.0	0	0	0	0	0	0	0	0	0	0	8
Jan 10		Bal		р		0	0	0	0.0	0	0	0	0	0	0	0	0	0	0	0	0
Playoff Totals:			1	7	0	0	0	0	0.0	0	0	0	0	0	0	0	0	0	0	0	0

VIC BEASLEY	.IR	(OLB)				l		TΔ(CKLES				l	INTER	EPTIC	NS		FU	MBLES		I
Date	UIV.	Орр	GP	1	GS	Tot	Solo	Asst	Sk	Yds	QBP	TFL	No	Yds	Lg	TD	PD	FF	FR	Yds	SpT
Sept 14	@	Den		IA		0	0	0	0.0	0.0	0	0	0	0	0	0	0	0	0	0	0
Sept 20		Jax		IA		0	0	0	0.0	0.0	0	0	0	0	0	0	0	0	0	0	0
Sept 27	@	Min		р		0	0	0	0.0	0.0	0	0	0	0	0	0	0	0	0	0	0
Oct 13		Buf		р		1	0	1	0.0	0.0	0	0	0	0	0	0	0	0	0	0	0
Oct 18		Hou		р		0	0	0	0.0	0.0	0	0	0	0	0	0	0	0	0	0	0
Oct 25		Pit		р		2	2	0	0.0	0.0	0	1	0	0	0	0	0	1	0	0	0
Nov 1	@	Cin		р		0	0	0	0.0	0.0	0	0	0	0	0	0	0	0	0	0	0
Nov 8		Chi		NOR																	
Nov 12		Ind		NOR																	
Nov 22	@	Bal		NOR																	
Nov 29	@	Ind		NOR																	
Dec 6		Cle		NOR								Waiv	ed on I	Nov. 4, 2	020.						
Dec 13	@	Jax		NOR																	
Dec 20		Det		NOR																	
Dec 27	@	GB		NOR																	
Jan 3	@	Hou		NOR																	
2020 Totals			5	1	0	3	2	1	0.0	0.0	0	1	0	0	0	0	0	1	0	0	0
Jan 10		Bal		NOR								Waiv	ed on I	Nov. 4, 2	020.						
Playoff Totals:			0	1	0	0	0	0	0.0	0	0	0	0	0	0	0	0	0	0	0	0

BREON BORD	ERS	(CB)						TAC	CKLES					INTER	CEPTIC	NS		FU	MBLES		
Date		Орр	GP	1	GS	Tot	Solo	Asst	Sk	Yds	QBP	TFL	No	Yds	Lg	TD	PD	FF	FR	Yds	SpT
Sept 14	@	Den		NOR							Signod	to the E	Practico	Squad S	Sont 2	1 2020					
Sept 20		Jax		NOR							Signed	to the r	ractice	Squau (Sept. 2	1, 2020.					
Sept 27	@	Min		PS		0	0	0	0.0	0.0	0	0	0	0	0	0	0	0	0	0	0
Oct 13		Buf		PS		0	0	0	0.0	0.0	0	0	0	0	0	0	0	0	0	0	0
Oct 18		Hou		PS		0	0	0	0.0	0.0	0	0	0	0	0	0	0	0	0	0	0
Oct 25		Pit		PS							Signe	ed to the	Active	Roster I	Nov. 7,	2020.					
Nov 1	@	Cin		р		3	2	1	0.0	0.0	0	0	0	0	0	0	0	0	0	0	0
Nov 8		Chi		S		9	7	2	0.0	0.0	0	0	0	0	0	0	1	0	0	0	0
Nov 12		Ind		S		5	5	0	0.0	0.0	0	0	0	0	0	0	0	0	0	0	0
Nov 22	@	Bal		S		2	2	0	0.0	0.0	0	0	0	0	0	0	1	0	0	0	0
Nov 29	@	Ind		S		2	2	0	0.0	0.0	0	0	1	0	0	0	2	0	0	0	0
Dec 6		Cle		S		6	4	2	0.0	0.0	0	1	0	0	0	0	2	0	0	0	0
Dec 13	@	Jax		IR																	
Dec 20		Det		IR							Diago	اما مملم	urad D	eserve D	10	2020					
Dec 27	@	GB		IR							Flace	u on mj	urea Ke	eserve D	ec. 12,	2020.					
Jan 3	@	Hou		IR																	
2020 Totals			6	/	5	27	22	5	0.0	0.0	0	1	1	0	0	0	6	0	0	0	0
Jan 10		Bal		IR							Place	d on Inj	ured Re	eserve D	ec. 12,	2020.					
Playoff Totals:			0	1	0	0	0	0	0.0	0	0	0	0	0	0	0	0	0	0	0	0

JAYON BROW	/N (L	В)						TAC	CKLES					INTER	CEPTIC	NS		FU	MBLES		
Date	-	Орр	GP	1	GS	Tot	Solo	Asst	Sk	Yds	QBP	TFL	No	Yds	Lg	TD	PD	FF	FR	Yds	SpT
Sept 14	@	Den		S		5	2	3	0.0	0.0	0	1	0	0	0	0	0	0	0	0	0
Sept 20		Jax		S		7	3	4	0.0	0.0	1	1	0	0	0	0	1	0	0	0	0
Sept 27	@	Min		S		8	6	2	0.0	0.0	2	0	0	0	0	0	1	0	0	0	0
Oct 13		Buf		S		5	3	2	0.0	0.0	0	0	0	0	0	0	0	1	0	0	0
Oct 18		Hou		S		10	4	6	0.0	0.0	0	1	0	0	0	0	0	0	0	0	0
Oct 25		Pit		S		8	7	1	0.0	0.0	0	0	1	0	0	0	4	0	0	0	0
Nov 1	@	Cin		S		12	7	5	0.0	0.0	0	0	0	0	0	0	0	0	0	0	0
Nov 8		Chi		S		11	6	5	1.0	6.0	1	1	0	0	0	0	1	1	0	0	0
Nov 12		Ind		S		7	5	2	0.0	0.0	0	0	0	0	0	0	1	0	0	0	0
Nov 22	@	Bal		S		3	2	1	0.0	0.0	0	1	0	0	0	0	0	0	0	0	0
Nov 29	@	Ind		IR																	
Dec 6		Cle		IR																	
Dec 13	@	Jax		IR							Diago	اما مماما	urad D	N	a. 24	2020					
Dec 20		Det		IR							Place	a on m	urea R	eserve N	OV. 24,	2020.					
Dec 27	@	GB		IR																	
Jan 3	@	Hou		IR																	
2020 Totals			10	1	10	76	45	31	1.0	6.0	4	5	1	0	0	0	8	2	0	0	0
Jan 10		Bal		IR							Place	d on Inj	ured R	eserve N	ov. 24,	2020.					
Playoff Totals:			0	1	0	0	0	0	0.0	0	0	0	0	0	0	0	0	0	0	0	0

MALCOLM BU	TLE	R (CB)						TAC	CKLES					INTER	CEPTIC	NS		FU	MBLES		
Date		Орр	GP	1	GS	Tot	Solo	Asst	Sk	Yds	QBP	TFL	No	Yds	Lg	TD	PD	FF	FR	Yds	SpT
Sept 14	@	Den		S		3	3	0	0.0	0.0	0	0	0	0	0	0	0	0	0	0	0
Sept 20		Jax		S		11	8	3	0.0	0.0	0	0	0	0	0	0	2	0	0	0	0
Sept 27	@	Min		S		4	4	0	0.0	0.0	0	0	0	0	0	0	2	0	0	0	0
Oct 13		Buf		S		7	7	0	0.0	0.0	0	1	2	97	68	0	2	0	0	0	0
Oct 18		Hou		S		8	8	0	0.0	0.0	0	0	0	0	0	0	1	0	0	0	0
Oct 25		Pit		S		8	7	1	0.0	0.0	0	0	0	0	0	0	0	0	0	0	0
Nov 1	@	Cin		S		8	4	4	0.0	0.0	0	0	0	0	0	0	1	0	0	0	0
Nov 8		Chi		S		4	3	1	0.0	0.0	0	0	0	0	0	0	2	0	0	0	0
Nov 12		Ind		S		7	5	2	0.0	0.0	0	0	0	0	0	0	1	0	0	0	0
Nov 22	@	Bal		S		4	4	0	0.0	0.0	0	0	0	0	0	0	0	0	0	0	0
Nov 29	@	Ind		S		4	4	0	0.0	0.0	0	0	0	0	0	0	0	0	0	0	0
Dec 6		Cle		S		8	7	1	0.0	0.0	0	0	0	0	0	0	0	0	0	0	0
Dec 13	@	Jax		S		3	3	0	0.0	0.0	0	0	1	11	11	0	2	0	0	0	0
Dec 20		Det		S		9	8	1	0.0	0.0	0	0	0	0	0	0	0	0	0	0	0
Dec 27	@	GB		S		6	6	0	0.0	0.0	0	0	1	3	3	0	1	0	0	0	0
Jan 3	@	Hou		S		6	5	1	0.0	0.0	0	0	0	0	0	0	0	0	0	0	0
2020 Totals			16	1	16	100	86	14	0.0	0.0	0	1	4	111	68	0	14	0	0	0	0
Jan 10		Bal		S		5	4	1	0.0	0	0	0	1	0	0	0	2	0	0	0	0
Playoff Totals:			1	1	1	5	4	1	0.0	0	0	0	1	0	0	0	2	0	0	0	0

KEVIN BYARD	(S)							TAC	CKLES					INTER	CEPTIC	NS		FU	MBLES		
Date		Орр	GP	1	GS	Tot	Solo	Asst	Sk	Yds	QBP	TFL	No	Yds	Lg	TD	PD	FF	FR	Yds	SpT
Sept 14	@	Den		S		9	8	1	0.0	0.0	0	0	0	0	0	0	1	1	0	0	0
Sept 20		Jax		S		3	2	1	0.0	0.0	0	0	0	0	0	0	0	0	0	0	0
Sept 27	@	Min		S		4	1	3	0.0	0.0	0	0	0	0	0	0	1	0	0	0	0
Oct 13		Buf		S		2	2	0	0.0	0.0	0	0	0	0	0	0	1	0	0	0	0
Oct 18		Hou		S		8	6	2	0.0	0.0	0	0	0	0	0	0	0	0	0	0	0
Oct 25		Pit		S		6	6	0	0.0	0.0	0	0	0	0	0	0	0	0	0	0	0
Nov 1	@	Cin		S		7	4	3	0.0	0.0	1	0	0	0	0	0	1	0	0	0	0
Nov 8		Chi		S		7	4	3	0.0	0.0	1	0	0	0	0	0	0	0	0	0	0
Nov 12		Ind		S		10	6	4	0.0	0.0	0	0	0	0	0	0	0	0	0	0	0
Nov 22	@	Bal		S		7	5	2	0.0	0.0	0	0	0	0	0	0	1	0	0	0	0
Nov 29	@	Ind		S		7	7	0	0.0	0.0	0	0	0	0	0	0	0	0	0	0	0
Dec 6		Cle		S		6	4	2	0.0	0.0	0	0	0	0	0	0	0	0	0	0	0
Dec 13	@	Jax		S		11	8	3	0.0	0.0	0	0	0	0	0	0	0	0	0	0	0
Dec 20		Det		S		11	6	5	0.0	0.0	0	1	1	0	0	0	2	0	0	0	0
Dec 27	@	GB		S		9	6	3	0.0	0.0	0	0	0	0	0	0	0	0	0	0	0
Jan 3	@	Hou		S		4	4	0	0.0	0.0	0	0	0	0	0	0	0	0	0	0	0
2020 Totals			16	1	16	111	79	32	0.0	0.0	2	1	1	0	0	0	7	1	0	0	0
Jan 10		Bal		S		5	2	3	0.0	0	1	0	0	0	0	0	1	0	0	0	0
Playoff Totals:			1	1	1	5	2	3	0.0	0	1	0	0	0	0	0	1	0	0	0	0

JADEVEON CLO	OWNE	Y (OLB)						TAC	CKLES					INTER	CEPTIC	NS		FU	MBLES		
Date		Орр	GP	1	GS	Tot	Solo	Asst	Sk	Yds	QBP	TFL	No	Yds	Lg	TD	PD	FF	FR	Yds	SpT
Sept 14	@	Den		S		3	2	1	0.0	0.0	1	1	0	0	0	0	0	0	0	0	0
Sept 20		Jax		S		2	2	0	0.0	0.0	3	0	0	0	0	0	0	0	0	0	0
Sept 27	@	Min		S		2	1	1	0.0	0.0	2	1	0	0	0	0	1	0	0	0	0
Oct 13		Buf		S		1	1	0	0.0	0.0	0	0	0	0	0	0	2	0	0	0	0
Oct 18		Hou		S		2	1	1	0.0	0.0	2	1	0	0	0	0	0	0	0	0	0
Oct 25		Pit		S		4	3	1	0.0	0.0	0	0	0	0	0	0	1	1	0	0	0
Nov 1	@	Cin		S		1	1	0	0.0	0.0	1	0	0	0	0	0	0	0	0	0	0
Nov 8		Chi		IA		0	0	0	0.0	0.0	0	0	0	0	0	0	0	0	0	0	0
Nov 12		Ind		S		4	3	1	0.0	0.0	1	1	0	0	0	0	0	0	0	0	0
Nov 22	@	Bal		IR																	
Nov 29	@	Ind		IR																	
Dec 6		Cle		IR																	
Dec 13	@	Jax		IR							Place	d on Inj	ured Re	eserve N	ov. 21,	2020.					
Dec 20		Det		IR																	
Dec 27	@	GB		IR																	
Jan 3	@	Hou		IR																	
2020 Totals			8	1	8	19	14	5	0.0	0.0	10	4	0	0	0	0	4	1	0	0	0
Jan 10		Bal		IR							Place	d on Inj	ured Re	eserve N	lov. 21,	2020.					
Playoff Totals:			0	/	0	0	0	0	0.0	0	0	0	0	0	0	0	0	0	0	0	0

WILL COMPTO	ON (L	.B)						TAC	CKLES					INTER	CEPTIC	NS		FU	MBLES		
Date		Орр	GP	1	GS	Tot	Solo	Asst	Sk	Yds	QBP	TFL	No	Yds	Lg	TD	PD	FF	FR	Yds	SpT
Sept 14	@	Den		р		3	1	2	0.0	0.0	0	0	0	0	0	0	0	0	0	0	0
Sept 20		Jax		р		0	0	0	0.0	0.0	0	0	0	0	0	0	0	0	0	0	0
Sept 27	@	Min		р		0	0	0	0.0	0.0	0	0	0	0	0	0	0	0	0	0	0
Oct 13		Buf		р		1	1	0	0.0	0.0	0	0	0	0	0	0	0	0	0	0	0
Oct 18		Hou		IA		0	0	0	0.0	0.0	0	0	0	0	0	0	0	0	0	0	0
Oct 25		Pit		р		0	0	0	0.0	0.0	0	0	0	0	0	0	0	0	0	0	2
Nov 1	@	Cin		PS					Waive	d on O	ct. 26, 20	020. Sig	ned to	the Prac	tice Sq	uad on (Oct. 27,	2020.			
Nov 8		Chi		PS		0	0	0	0.0	0.0	0	0	0	0	0	0	0	0	0	0	0
Nov 12		Ind		PS							Signe	d to the	Active	Roster [Dec. 1,	2020.					
Nov 22	@	Bal		р		6	3	3	0.0	0.0	0	0	0	0	0	0	0	0	0	0	0
Nov 29	@	Ind		S		3	2	1	0.0	0.0	0	0	0	0	0	0	0	0	0	0	0
Dec 6		Cle		р		1	1	0	0.0	0.0	0	0	0	0	0	0	0	0	0	0	1
Dec 13	@	Jax		р		0	0	0	0.0	0.0	0	0	0	0	0	0	0	0	0	0	0
Dec 20		Det		р		0	0	0	0.0	0.0	0	0	0	0	0	0	0	0	1	0	0
Dec 27	@	GB		р		0	0	0	0.0	0.0	0	0	0	0	0	0	0	0	0	0	1
Jan 3	@	Hou		р		0	0	0	0.0	0.0	0	0	0	0	0	0	0	0	0	0	0
2020 Totals			12	1	1	14	8	6	0.0	0.0	0	0	0	0	0	0	0	0	1	0	4
Jan 10		Bal		р		0	0	0	0.0	0	0	0	0	0	0	0	0	0	0	0	0
Playoff Totals:			1	1	0	0	0	0	0.0	0	0	0	0	0	0	0	0	0	0	0	0

JACK CRAWF	ORD	(DL)						TAC	CKLES					INTER	CEPTIC	NS		FU	MBLES		
Date		Opp	GP	1	GS	Tot	Solo	Asst	Sk	Yds	QBP	TFL	No	Yds	Lg	TD	PD	FF	FR	Yds	SpT
Sept 14	@	Den		р		0	0	0	0.0	0.0	0	0	0	0	0	0	0	0	0	0	0
Sept 20		Jax		S		1	1	0	1.0	20.0	1	1	0	0	0	0	0	0	0	0	0
Sept 27	@	Min		S		1	1	0	0.0	0.0	0	0	0	0	0	0	0	0	0	0	0
Oct 13		Buf		S		1	1	0	0.0	0.0	1	0	0	0	0	0	0	0	0	0	0
Oct 18		Hou		р		1	1	0	0.0	0.0	1	0	0	0	0	0	0	0	0	0	0
Oct 25		Pit		р		2	1	1	0.0	0.0	0	0	0	0	0	0	0	0	0	0	0
Nov 1	@	Cin		р		0	0	0	0.0	0.0	0	0	0	0	0	0	0	0	0	0	0
Nov 8		Chi		S		1	0	1	0.0	0.0	2	0	0	0	0	0	0	0	0	0	0
Nov 12		Ind		р		5	2	3	0.0	0.0	1	0	0	0	0	0	0	0	0	0	0
Nov 22	@	Bal		S		0	0	0	0.0	0.0	0	0	0	0	0	0	0	0	0	0	0
Nov 29	@	Ind		S		2	2	0	0.0	0.0	0	0	0	0	0	0	0	0	0	0	0
Dec 6		Cle		S		7	6	1	0.0	0.0	0	1	0	0	0	0	0	1	0	0	0
Dec 13	@	Jax		S		2	2	0	0.0	0.0	1	0	0	0	0	0	0	0	0	0	0
Dec 20		Det		S		1	1	0	0.0	0.0	1	0	0	0	0	0	0	0	0	0	0
Dec 27	@	GB		р		3	1	2	0.0	0.0	0	0	0	0	0	0	0	0	0	0	0
Jan 3	@	Hou		р		1	1	0	1.0	8.0	1	1	0	0	0	0	0	0	0	0	0
2020 Totals			16	1	9	28	20	8	2.0	28.0	9	3	0	0	0	0	0	1	0	0	0
Jan 10		Bal		р		0	0	0	0.0	0	0	0	0	0	0	0	0	0	0	0	0
Playoff Totals:			1	1	0	0	0	0	0.0	0	0	0	0	0	0	0	0	0	0	0	0

DANE CRUIKS	SHAN	NK (DB)						TAC	CKLES					INTER	CEPTIC	NS		FUI	MBLES		
Date		Орр	GP	1	GS	Tot	Solo	Asst	Sk	Yds	QBP	TFL	No	Yds	Lg	TD	PD	FF	FR	Yds	SpT
Sept 14	@	Den		IR																	
Sept 20		Jax		IR																	
Sept 27	@	Min		IR							Place	d on Inj	jured R	eserve S	Sept. 6,	2020.					
Oct 13		Buf		IR																	
Oct 18		Hou		IR																	
Oct 25		Pit		р		0	0	0	0.0	0.0	0	0	1	13	13	0	1	0	0	0	0
Nov 1	@	Cin		IA		0	0	0	0.0	0.0	0	0	0	0	0	0	0	0	0	0	0
Nov 8		Chi		р		0	0	0	0.0	0.0	0	0	0	0	0	0	0	0	0	0	1
Nov 12		Ind		IR																	
Nov 22	@	Bal		IR																	
Nov 29	@	Ind		IR																	
Dec 6		Cle		IR							Diago	اما مماما	ad D		lav. 11	2020					
Dec 13	@	Jax		IR							Place	a on inj	urea K	eserve N	10V. 11,	2020.					
Dec 20		Det		IR																	
Dec 27	@	GB		IR																	
Jan 3	@	Hou		IR																	
2020 Totals			2	1	0	0	0	0	0.0	0.0	0	0	1	13	13	0	1	0	0	0	1
Jan 10		Bal		IR							Place	d on Inj	ured R	eserve N	lov. 11,	2020.					
Playoff Totals:			0	/	0	0	0	0	0.0	0	0	0	0	0	0	0	0	0	0	0	0

MATT DICKER	SON	I (DE)						TAC	CKLES					INTER	CEPTIC	NS		FU	MBLES	·	
Date		Opp	GP	1	GS	Tot	Solo	Asst	Sk	Yds	QBP	TFL	No	Yds	Lg	TD	PD	FF	FR	Yds	SpT
Sept 14	@	Den		р		0	0	0	0.0	0.0	0	0	0	0	0	0	0	0	0	0	0
Sept 20		Jax		р		0	0	0	0.0	0.0	0	0	0	0	0	0	0	0	0	0	0
Sept 27	@	Min		IA		0	0	0	0.0	0.0	0	0	0	0	0	0	0	0	0	0	0
Oct 13		Buf		р		2	0	2	0.0	0.0	0	0	0	0	0	0	0	0	0	0	0
Oct 18		Hou		IA		0	0	0	0.0	0.0	0	0	0	0	0	0	0	0	0	0	0
Oct 25		Pit		IA		0	0	0	0.0	0.0	0	0	0	0	0	0	0	0	0	0	0
Nov 1	@	Cin		IA		0	0	0	0.0	0.0	0	0	0	0	0	0	0	0	0	0	0
Nov 8		Chi		IA		0	0	0	0.0	0.0	0	0	0	0	0	0	0	0	0	0	0
Nov 12		Ind		IA		0	0	0	0.0	0.0	0	0	0	0	0	0	0	0	0	0	0
Nov 22	@	Bal		р		2	1	1	0.0	0.0	0	0	0	0	0	0	0	0	0	0	0
Nov 29	@	Ind		р		1	0	1	0.0	0.0	1	0	0	0	0	0	0	0	0	0	0
Dec 6		Cle		р		1	0	1	0.0	0.0	0	0	0	0	0	0	0	0	0	0	0
Dec 13	@	Jax		р		3	3	0	0.0	0.0	0	0	0	0	0	0	0	0	0	0	0
Dec 20		Det		р		0	0	0	0.0	0.0	0	0	0	0	0	0	0	0	0	0	0
Dec 27	@	GB		р		1	0	1	0.0	0.0	0	0	0	0	0	0	0	0	0	0	0
Jan 3	@	Hou		р		0	0	0	0.0	0.0	0	0	0	0	0	0	0	0	0	0	0
2020 Totals			10	1	0	10	4	6	0.0	0.0	1	0	0	0	0	0	0	0	0	0	0
Jan 10		Bal		S		1	1	0	1.0	1	1	1	0	0	0	0	0	0	0	0	0
Playoff Totals:			1	1	1	1	1	0	1.0	1	1	1	0	0	0	0	0	0	0	0	0

NICK DZUBNA	AR (L	В)						TAC	CKLES					INTER	CEPTIC	NS		FU	MBLES	·	
Date		Орр	GP	1	GS	Tot	Solo	Asst	Sk	Yds	QBP	TFL	No	Yds	Lg	TD	PD	FF	FR	Yds	SpT
Sept 14	@	Den		р		1	1	0	0.0	0.0	0	0	0	0	0	0	0	0	0	0	0
Sept 20		Jax		р		0	0	0	0.0	0.0	0	0	0	0	0	0	0	0	0	0	0
Sept 27	@	Min		р		0	0	0	0.0	0.0	0	0	0	0	0	0	0	0	0	0	0
Oct 13		Buf		р		0	0	0	0.0	0.0	0	0	0	0	0	0	0	0	0	0	3
Oct 18		Hou		р		0	0	0	0.0	0.0	0	0	0	0	0	0	0	0	0	0	1
Oct 25		Pit		р		0	0	0	0.0	0.0	0	0	0	0	0	0	0	0	0	0	1
Nov 1	@	Cin		р		0	0	0	0.0	0.0	0	0	0	0	0	0	0	0	0	0	1
Nov 8		Chi		р		0	0	0	0.0	0.0	0	0	0	0	0	0	0	0	0	0	1
Nov 12		Ind		р		0	0	0	0.0	0.0	0	0	0	0	0	0	0	0	0	0	0
Nov 22	@	Bal		р		0	0	0	0.0	0.0	0	0	0	0	0	0	0	0	0	0	1
Nov 29	@	Ind		р		0	0	0	0.0	0.0	0	0	0	0	0	0	0	0	0	0	0
Dec 6		Cle		р		0	0	0	0.0	0.0	0	0	0	0	0	0	0	0	0	0	1
Dec 13	@	Jax		р		0	0	0	0.0	0.0	0	0	0	0	0	0	0	0	0	0	0
Dec 20		Det		р		0	0	0	0.0	0.0	0	0	0	0	0	0	0	0	0	0	1
Dec 27	@	GB		р		0	0	0	0.0	0.0	0	0	0	0	0	0	0	0	0	0	2
Jan 3	@	Hou		р		0	0	0	0.0	0.0	0	0	0	0	0	0	0	0	0	0	1
2020 Totals			16	1	0	1	1	0	0.0	0.0	0	0	0	0	0	0	0	0	0	0	13
Jan 10		Bal		S		1	1	0	0.0	0	0	0	0	0	0	0	0	0	0	0	0
Playoff Totals:			1	1	1	1	1	0	0.0	0	0	0	0	0	0	0	0	0	0	0	0

RASHAAN EV	ANS	(LB)						TAC	CKLES					INTER	CEPTIC	NS		FU	MBLES		
Date		Орр	GP	1	GS	Tot	Solo	Asst	Sk	Yds	QBP	TFL	No	Yds	Lg	TD	PD	FF	FR	Yds	SpT
Sept 14	@	Den		S		1	0	1	0.0	0.0	0	0	0	0	0	0	0	0	0	0	0
Sept 20		Jax		S		7	6	1	0.0	0.0	0	0	0	0	0	0	0	0	0	0	0
Sept 27	@	Min		S		7	4	3	0.0	0.0	0	0	0	0	0	0	0	0	1	25	0
Oct 13		Buf		S		8	6	2	0.0	0.0	0	0	0	0	0	0	0	0	0	0	0
Oct 18		Hou		S		7	5	2	0.0	0.0	1	0	0	0	0	0	0	0	0	0	0
Oct 25		Pit		S		5	2	3	0.0	0.0	0	0	0	0	0	0	1	0	0	0	0
Nov 1	@	Cin		S		7	3	4	0.0	0.0	0	0	0	0	0	0	0	0	0	0	0
Nov 8		Chi		S		4	1	3	0.5	0.5	1	0	0	0	0	0	0	0	0	0	0
Nov 12		Ind		S		6	4	2	0.0	0.0	0	0	0	0	0	0	0	0	0	0	0
Nov 22	@	Bal		S		9	5	4	0.0	0.0	1	0	0	0	0	0	0	0	0	0	0
Nov 29	@	Ind		S		4	3	1	0.0	0.0	0	0	0	0	0	0	1	0	0	0	0
Dec 6		Cle		S		6	3	3	0.0	0.0	1	1	0	0	0	0	0	0	0	0	0
Dec 13	@	Jax		S		8	6	2	0.0	0.0	1	0	0	0	0	0	2	0	0	0	0
Dec 20		Det		S		8	5	3	0.0	0.0	0	0	0	0	0	0	0	0	0	0	0
Dec 27	@	GB		S		5	3	2	0.0	0.0	1	0	0	0	0	0	0	0	0	0	0
Jan 3	@	Hou		S		4	3	1	0.0	0.0	0	0	0	0	0	0	1	0	0	0	0
2020 Totals			16	1	16	96	59	37	0.5	0.5	6	1	0	0	0	0	5	0	1	25	0
Jan 10		Bal		S		9	5	4	0.0	0	1	1	0	0	0	0	0	0	0	0	0
Playoff Totals:			1	- /	1	9	5	4	0.0	0	1	1	0	0	0	0	0	0	0	0	0

KRISTIAN FUL	TON	(CB)						TAC	CKLES					INTER	CEPTIC	NS		FUI	MBLES		
Date		Opp	GP	1	GS	Tot	Solo	Asst	Sk	Yds	QBP	TFL	No	Yds	Lg	TD	PD	FF	FR	Yds	SpT
Sept 14	@	Den		р		4	3	1	0.0	0.0	0	0	0	0	0	0	0	0	0	0	0
Sept 20		Jax		р		3	3	0	0.0	0.0	0	0	1	44	44	0	1	0	0	0	0
Sept 27	@	Min		р		2	2	0	1.0	7.0	1	1	0	0	0	0	0	0	0	0	0
Oct 13		Buf		IA							Placed	on Res	erve/C0	OVID-19	Oct. 10), 2020.					
Oct 18		Hou		S		3	3	0	0.0	0.0	0	0	0	0	0	0	0	0	0	0	0
Oct 25		Pit		S		3	2	1	0.0	0.0	0	0	0	0	0	0	0	0	0	0	0
Nov 1	@	Cin		IR																	
Nov 8		Chi		IR																	
Nov 12		Ind		IR																	
Nov 22	@	Bal		IR							Place	ed on In	jured R	eserve (Oct. 31,	2020					
Nov 29	@	Ind		IR																	
Dec 6		Cle		IR																	
Dec 13	@	Jax		IR																	
Dec 20		Det		IA		0	0	0	0.0	0.0	0	0	0	0	0	0	0	0	0	0	0
Dec 27	@	GB		IA		0	0	0	0.0	0.0	0	0	0	0	0	0	0	0	0	0	0
Jan 3	@	Hou		р		1	1	0	0.0	0.0	0	0	0	0	0	0	0	0	0	0	0
2020 Totals			6	1	2	16	14	2	1.0	7.0	1	1	1	44	44	0	1	0	0	0	0
Jan 10		Bal		р		0	0	0	0.0	0	0	0	0	0	0	0	0	0	0	0	0
Playoff Totals:			1	1	0	0	0	0	0.0	0	0	0	0	0	0	0	0	0	0	0	0

AMANI HOOK	ER (I	OB)						TAC	CKLES					INTER	CEPTIC	NS		FU	MBLES	·	
Date		Орр	GP	1	GS	Tot	Solo	Asst	Sk	Yds	QBP	TFL	No	Yds	Lg	TD	PD	FF	FR	Yds	SpT
Sept 14	@	Den		р		0	0	0	0.0	0.0	0	0	0	0	0	0	0	0	0	0	1
Sept 20		Jax		р		2	2	0	0.0	0.0	0	0	0	0	0	0	1	0	0	0	0
Sept 27	@	Min		р		1	1	0	0.0	0.0	0	0	1	3	3	0	1	0	0	0	0
Oct 13		Buf		р		2	2	0	0.0	0.0	0	0	0	0	0	0	0	0	0	0	1
Oct 18		Hou		р		1	1	0	0.0	0.0	0	0	0	0	0	0	0	0	0	0	0
Oct 25		Pit		р		3	2	1	0.0	0.0	0	0	1	0	0	0	2	0	0	0	1
Nov 1	@	Cin		р		1	0	1	0.0	0.0	0	0	0	0	0	0	0	0	0	0	1
Nov 8		Chi		р		7	5	2	0.0	0.0	0	0	0	0	0	0	0	0	0	0	2
Nov 12		Ind		р		1	1	0	0.0	0.0	0	0	0	0	0	0	0	0	0	0	0
Nov 22	@	Bal		S		6	3	3	0.0	0.0	0	0	1	6	6	0	2	0	0	0	0
Nov 29	@	Ind		р		0	0	0	0.0	0.0	0	0	0	0	0	0	1	0	0	0	0
Dec 6		Cle		р		2	1	1	0.0	0.0	0	0	0	0	0	0	0	0	0	0	0
Dec 13	@	Jax		S		7	5	2	0.0	0.0	0	1	0	0	0	0	0	0	0	0	0
Dec 20		Det		S		7	5	2	0.0	0.0	0	0	0	0	0	0	0	0	0	0	0
Dec 27	@	GB		р		2	1	1	0.0	0.0	0	0	0	0	0	0	0	0	0	0	0
Jan 3	@	Hou		р		2	1	1	0.0	0.0	0	0	1	2	2	0	1	0	0	0	1
2020 Totals			16	1	3	44	30	14	0.0	0.0	0	1	4	11	6	0	8	0	0	0	7
Jan 10		Bal		р		0	0	0	0.0	0	0	0	0	0	0	0	0	0	0	0	0
Playoff Totals:			1	/	0	0	0	0	0.0	0	0	0	0	0	0	0	0	0	0	0	0

ADOREE' JAG	cksc	N (CB)						TAC	CKLES					INTER	CEPTIC	NS		FU	MBLES		1
Date		Орр	GP	1	GS	Tot	Solo	Asst	Sk	Yds	QBP	TFL	No	Yds	Lg	TD	PD	FF	FR	Yds	SpT
Sept 14	@	Den		IR																	
Sept 20		Jax		IR																	
Sept 27	@	Min		IR																	
Oct 11		Buf		IR							Dlass	راما مما	urad Da		+ 11	2020					
Oct 18		Hou		IR							Place	a on mj	urea Re	eserve Se	әрі. 14,	2020.					
Oct 25		Pit		IR																	
Nov 1	@	Cin		IR																	
Nov 8		Chi		IR																	
Nov 12		Ind		IA		0	0	0	0.0	0.0	0	0	0	0	0	0	0	0	0	0	0
Nov 22	@	Bal		IA		0	0	0	0.0	0.0	0	0	0	0	0	0	0	0	0	0	0
Nov 29	@	Ind		IA		0	0	0	0.0	0.0	0	0	0	0	0	0	0	0	0	0	0
Dec 6		Cle		IA		0	0	0	0.0	0.0	0	0	0	0	0	0	0	0	0	0	0
Dec 13	@	Jax		IA		0	0	0	0.0	0.0	0	0	0	0	0	0	0	0	0	0	0
Dec 20		Det		р		2	1	1	0.0	0.0	0	0	0	0	0	0	0	0	0	0	0
Dec 27	@	GB		S		6	4	2	0.0	0.0	0	0	0	0	0	0	0	0	0	0	0
Jan 3	@	Hou		S		4	4	0	0.0	0.0	0	0	0	0	0	0	0	0	0	0	0
2020 Totals			3	1	2	12	9	3	0.0	0.0	0	0	0	0	0	0	0	0	0	0	0
Jan 10		Bal		S		8	8	0	0.0	0	0	0	0	0	0	0	0	0	0	0	0
Playoff Totals:			1	1	1	8	8	0	0.0	0	0	0	0	0	0	0	0	0	0	0	0

CHRIS JACKS	ON (DB)						TAC	CKLES					INTER	CEPTIC	NS		FU	MBLES		
Date		Орр	GP	1	GS	Tot	Solo	Asst	Sk	Yds	QBP	TFL	No	Yds	Lg	TD	PD	FF	FR	Yds	SpT
Sept 14	@	Den		S		1	0	1	0.0	0.0	0	0	0	0	0	0	0	0	0	0	0
Sept 20		Jax		р		6	3	3	0.0	0.0	0	0	0	0	0	0	0	0	0	0	0
Sept 27	@	Min		IA		0	0	0	0.0	0.0	0	0	0	0	0	0	0	0	0	0	0
Oct 13		Buf		S		4	3	1	0.0	0.0	0	0	0	0	0	0	1	0	0	0	0
Oct 18		Hou		IA		0	0	0	0.0	0.0	0	0	0	0	0	0	0	0	0	0	0
Oct 25		Pit		р		3	2	1	0.0	0.0	0	0	0	0	0	0	0	0	0	0	0
Nov 1	@	Cin		S		4	2	2	0.0	0.0	0	1	0	0	0	0	0	0	0	0	2
Nov 8		Chi		р		0	0	0	0.0	0.0	0	0	0	0	0	0	0	0	0	0	0
Nov 12		Ind		р		0	0	0	0.0	0.0	0	0	0	0	0	0	0	0	0	0	0
Nov 22	@	Bal		р		0	0	0	0.0	0.0	0	0	0	0	0	0	0	0	0	0	1
Nov 29	@	Ind		R/C							Dlacad	an Daa		OVID-19	Nav. 20	2020					
Dec 6		Cle		R/C							Placed	on Res	erve/CC	7VID-19	INOV. Z	5, 2020.					
Dec 13	@	Jax		р		0	0	0	0.0	0.0	0	0	0	0	0	0	0	0	0	0	0
Dec 20		Det		р		3	2	1	0.0	0.0	0	0	0	0	0	0	0	0	0	0	0
Dec 27	@	GB		р		0	0	0	0.0	0.0	0	0	0	0	0	0	0	0	0	0	0
Jan 3	@	Hou		IA		0	0	0	0.0	0.0	0	0	0	0	0	0	0	0	0	0	0
2020 Totals			11	1	3	21	12	9	0.0	0.0	0	1	0	0	0	0	1	0	0	0	3
Jan 10		Bal		IA		0	0	0	0.0	0	0	0	0	0	0	0	0	0	0	0	0
Playoff Totals:			0	1	0	0	0	0	0.0	0	0	0	0	0	0	0	0	0	0	0	0

DAQUAN JON	ES (DL)						TAC	CKLES					INTER	CEPTIC	NS		FUI	MBLES		
Date		Opp	GP	1	GS	Tot	Solo	Asst	Sk	Yds	QBP	TFL	No	Yds	Lg	TD	PD	FF	FR	Yds	SpT
Sept 14	@	Den	-	S		2	1	1	0.0	0.0	0	0	0	0	0	0	0	0	0	0	0
Sept 20		Jax		S		4	3	1	0.0	0.0	0	0	0	0	0	0	0	0	0	0	0
Sept 27	@	Min		S		2	2	0	0.0	0.0	2	0	0	0	0	0	0	0	0	0	0
Oct 13		Buf		S		2	1	1	0.0	0.0	0	0	0	0	0	0	0	0	0	0	0
Oct 18		Hou		S		4	2	2	0.5	1.5	1	2	0	0	0	0	0	0	0	0	0
Oct 25		Pit		S		3	1	2	0.0	0.0	0	0	0	0	0	0	0	0	0	0	0
Nov 1	@	Cin		S		2	1	1	0.0	0.0	1	0	0	0	0	0	0	0	0	0	0
Nov 8		Chi		S		7	4	3	0.5	0.5	2	2	0	0	0	0	0	0	0	0	0
Nov 12		Ind		S		5	4	1	1.0	11.0	1	1	0	0	0	0	0	0	0	0	0
Nov 22	@	Bal		S		1	1	0	0.0	0.0	0	0	0	0	0	0	0	0	0	0	0
Nov 29	@	Ind		S		4	3	1	0.0	0.0	1	0	0	0	0	0	0	0	0	0	0
Dec 6		Cle		S		3	1	2	0.0	0.0	0	0	0	0	0	0	0	0	0	0	0
Dec 13	@	Jax		S		1	0	1	0.0	0.0	1	1	0	0	0	0	0	0	0	0	0
Dec 20		Det		S		3	3	0	0.0	0.0	1	0	0	0	0	0	0	1	0	0	0
Dec 27	@	GB		S		2	1	1	0.0	0.0	0	0	0	0	0	0	0	0	0	0	0
Jan 3	@	Hou		S		4	1	3	0.0	0.0	0	0	0	0	0	0	0	0	0	0	0
2020 Totals			16	1	16	49	29	20	2.0	13.0	10	6	0	0	0	0	0	1	0	0	0
Jan 10		Bal		S		3	2	1	1.0	8.0	1	1	0	0	0	0	0	0	0	0	0
Playoff Totals:			1	1	1	3	2	1	1.0	8.0	1	1	0	0	0	0	0	0	0	0	0

JOHNATHAN	JOSE	EPH (CB)						TAC	CKLES					INTER	CEPTIC	NS		FU	MBLES		
Date		Орр	GP	1	GS	Tot	Solo	Asst	Sk	Yds	QBP	TFL	No	Yds	Lg	TD	PD	FF	FR	Yds	SpT
Sept 14	@	Den		S		2	2	0	0.0	0.0	0	0	0	0	0	0	0	0	0	0	0
Sept 20		Jax		S		4	2	2	0.0	0.0	0	0	0	0	0	0	1	0	0	0	0
Sept 27	@	Min		S		7	7	0	0.0	0.0	0	1	1	5	5	0	1	1	0	0	0
Oct 13		Buf		S		2	2	0	0.0	0.0	0	0	0	0	0	0	1	0	0	0	0
Oct 18		Hou		S		1	1	0	0.0	0.0	0	0	0	0	0	0	0	0	0	0	0
Oct 25		Pit		р		3	3	0	0.0	0.0	0	1	0	0	0	0	1	0	0	0	0
Nov 1	@	Cin		S		10	8	2	0.0	0.0	0	0	0	0	0	0	1	0	0	0	0
Nov 8		Chi		NOR																	
Nov 12		Ind		NOR																	
Nov 22	@	Bal		NOR																	
Nov 29	@	Ind		NOR																	
Dec 6		Cle		NOR								Waiv	ed on I	Nov. 3, 2	020.						
Dec 13	@	Jax		NOR																	
Dec 20		Det		NOR																	
Dec 27	@	GB		NOR																	
Jan 3	@	Hou		NOR																	
2020 Totals			7	1	6	29	25	4	0.0	0.0	0	2	1	5	5	0	5	1	0	0	0
Jan 10		Bal		NOR								Waiv	ed on I	Nov. 3, 2	020.						
Playoff Totals:		•	0	1	0	0	0	0	0.0	0	0	0	0	0	0	0	0	0	0	0	0

JOSHUA KAL	U (DE	3)				ĺ		TAC	CKLES					INTER	CEPTIC	NS		FU	MBLES		
Date		Орр	GP	1	GS	Tot	Solo	Asst	Sk	Yds	QBP	TFL	No	Yds	Lg	TD	PD	FF	FR	Yds	SpT
Sept 14	@	Den		р		1	1	0	0.0	0.0	0	0	0	0	0	0	0	1	0	0	0
Sept 20		Jax		р		0	0	0	0.0	0.0	0	0	0	0	0	0	0	0	0	0	0
Sept 27	@	Min		р		0	0	0	0.0	0.0	0	0	0	0	0	0	0	0	0	0	1
Oct 13		Buf		р		0	0	0	0.0	0.0	0	0	0	0	0	0	0	0	0	0	1
Oct 18		Hou		р		0	0	0	0.0	0.0	0	0	0	0	0	0	0	0	0	0	0
Oct 25		Pit		IA		0	0	0	0.0	0.0	0	0	0	0	0	0	0	0	0	0	0
Nov 1	@	Cin		р		0	0	0	0.0	0.0	0	0	0	0	0	0	0	0	0	0	0
Nov 8		Chi		р		0	0	0	0.0	0.0	0	0	0	0	0	0	0	0	0	0	3
Nov 12		Ind		р		0	0	0	0.0	0.0	0	0	0	0	0	0	0	0	0	0	1
Nov 22	@	Bal		р		4	3	1	0.0	0.0	0	0	0	0	0	0	0	0	0	0	0
Nov 29	@	Ind		р		0	0	0	0.0	0.0	0	0	0	0	0	0	0	0	0	0	0
Dec 6		Cle		р		0	0	0	0.0	0.0	0	0	0	0	0	0	0	0	0	0	0
Dec 13	@	Jax		р		1	1	0	0.0	0.0	0	0	0	0	0	0	0	0	0	0	0
Dec 20		Det		р		2	2	0	0.0	0.0	0	0	0	0	0	0	0	0	0	0	2
Dec 27	@	GB		р		0	0	0	0.0	0.0	0	0	0	0	0	0	0	0	0	0	0
Jan 3	@	Hou		р		0	0	0	0.0	0.0	0	0	0	0	0	0	0	0	0	0	0
2020 Totals			15	1	0	8	7	1	0.0	0.0	0	0	0	0	0	0	0	1	0	0	8
Jan 10		Bal		р		0	0	0	0.0	0	0	0	0	0	0	0	0	0	0	0	0
Playoff Totals:			1	/	0	0	0	0	0.0	0	0	0	0	0	0	0	0	0	0	0	0

DESMOND KIN	IG II	(DB)						TAC	CKLES					INTER	CEPTIC	NS		FUI	MBLES		
Date		Орр	GP	1	GS	Tot	Solo	Asst	Sk	Yds	QBP	TFL	No	Yds	Lg	TD	PD	FF	FR	Yds	SpT
Sept 14	@	Den		NOR																	
Sept 20		Jax		NOR																	
Sept 27	@	Min		NOR																	
Oct 13		Buf		NOR							Ac	quired	via trad	e on Nov	ı. 2, 202	20.					
Oct 18		Hou		NOR																	
Oct 25		Pit		NOR																	
Nov 1	@	Cin		NOR																	
Nov 8		Chi		S		2	2	0	0.0	0.0	0	0	0	0	0	0	0	0	1	63t	0
Nov 12		Ind		S		5	2	3	0.0	0.0	0	0	0	0	0	0	0	0	0	0	0
Nov 22	@	Bal		р		4	3	1	0.0	0.0	0	0	0	0	0	0	2	0	0	0	0
Nov 29	@	Ind		S		3	2	1	0.0	0.0	1	0	0	0	0	0	0	0	0	0	0
Dec 6		Cle		р		6	3	3	0.0	0.0	1	0	0	0	0	0	0	0	0	0	0
Dec 13	@	Jax		р		3	3	0	0.0	0.0	0	1	0	0	0	0	0	0	0	0	0
Dec 20		Det		S		2	1	1	0.0	0.0	0	0	0	0	0	0	0	0	0	0	0
Dec 27	@	GB		р		2	2	0	0.0	0.0	0	0	0	0	0	0	0	0	0	0	0
Jan 3	@	Hou		S		4	3	1	1.0	2.0	1	1	0	0	0	0	0	0	0	0	0
2020 Totals			9	/	5	31	21	10	1.0	2.0	3	2	0	0	0	0	2	0	1	63t	0
Jan 10		Bal		р		6	5	1	0.0	0	0	0	0	0	0	0	0	0	0	0	0
Playoff Totals:			1	1	0	6	5	1	0.0	0	0	0	0	0	0	0	0	0	0	0	0

HAROLD LAN	DRY	III (OLB)						TAC	CKLES					INTER	CEPTIC	NS		FU	MBLES		
Date		Opp	GP	1	GS	Tot	Solo	Asst	Sk	Yds	QBP	TFL	No	Yds	Lg	TD	PD	FF	FR	Yds	SpT
Sept 14	@	Den		S		4	4	0	0.0	0.0	3	1	0	0	0	0	0	0	0	0	0
Sept 20		Jax		S		5	2	3	0.0	0.0	3	0	1	0	0	0	2	0	0	0	0
Sept 27	@	Min		S		5	3	2	0.0	0.0	3	0	0	0	0	0	1	0	0	0	0
Oct 13		Buf		S		3	3	0	1.0	10.0	1	1	0	0	0	0	0	0	0	0	0
Oct 18		Hou		S		6	5	1	0.5	1.5	2	1	0	0	0	0	0	0	0	0	0
Oct 25		Pit		S		3	3	0	0.0	0.0	1	1	0	0	0	0	0	0	0	0	0
Nov 1	@	Cin		S		5	3	2	0.0	0.0	0	0	0	0	0	0	1	0	0	0	0
Nov 8		Chi		S		4	3	1	1.0	9.0	4	1	0	0	0	0	1	0	0	0	0
Nov 12		Ind		S		5	4	1	0.0	0.0	0	1	0	0	0	0	0	0	0	0	0
Nov 22	@	Bal		S		7	4	3	1.0	9.0	1	1	0	0	0	0	0	0	0	0	0
Nov 29	@	Ind		S		1	1	0	1.0	9.0	2	1	0	0	0	0	0	0	0	0	0
Dec 6		Cle		S		3	2	1	0.0	0.0	1	0	0	0	0	0	0	0	0	0	0
Dec 13	@	Jax		S		2	2	0	0.0	0.0	3	0	0	0	0	0	0	0	0	0	0
Dec 20		Det		S		4	1	3	0.0	0.0	3	0	0	0	0	0	0	0	0	0	0
Dec 27	@	GB		S		8	3	5	0.0	0.0	0	1	0	0	0	0	0	0	0	0	0
Jan 3	@	Hou		S		4	3	1	1.0	7.0	5	1	0	0	0	0	0	0	0	0	0
2020 Totals			16	/	16	69	46	23	5.5	45.5	32	10	1	0	0	0	5	0	0	0	0
Jan 10		Bal		S		10	8	2	2.0	0	4	1	0	0	0	0	0	0	0	0	0
Playoff Totals:			1	1	1	10	8	2	2.0	0	4	1	0	0	0	0	0	0	0	0	0

DAVID LONG	JR. (I	LB)						TAC	CKLES					INTER	CEPTIC	NS		FU	MBLES		
Date		Opp	GP	1	GS	Tot	Solo	Asst	Sk	Yds	QBP	TFL	No	Yds	Lg	TD	PD	FF	FR	Yds	SpT
Sept 14	@	Den		р		3	2	1	0.0	0.0	0	1	0	0	0	0	0	0	0	0	0
Sept 20		Jax		р		0	0	0	0.0	0.0	0	0	0	0	0	0	0	0	0	0	0
Sept 27	@	Min		р		0	0	0	0.0	0.0	0	0	0	0	0	0	0	0	0	0	0
Oct 13		Buf		р		2	1	1	0.0	0.0	0	0	0	0	0	0	0	0	0	0	2
Oct 18		Hou		р		0	0	0	0.0	0.0	0	0	0	0	0	0	0	0	0	0	0
Oct 25		Pit		IA		0	0	0	0.0	0.0	0	0	0	0	0	0	0	0	0	0	0
Nov 1	@	Cin		р		0	0	0	0.0	0.0	0	0	0	0	0	0	0	0	0	0	0
Nov 8		Chi		р		0	0	0	0.0	0.0	0	0	0	0	0	0	0	0	0	0	1
Nov 12		Ind		р		2	1	1	0.0	0.0	0	0	0	0	0	0	0	0	0	0	1
Nov 22	@	Bal		R/C							Placed	on Res	erve/C0	OVID-19	Nov. 16	5, 2020.					
Nov 29	@	Ind		р		3	2	1	0.0	0.0	1	0	0	0	0	0	1	0	0	0	0
Dec 6		Cle		S		6	3	3	0.0	0.0	0	0	0	0	0	0	0	0	0	0	0
Dec 13	@	Jax		S		5	2	3	0.0	0.0	0	0	0	0	0	0	0	0	0	0	0
Dec 20		Det		S		12	6	6	0.0	0.0	0	0	0	0	0	0	1	0	0	0	0
Dec 27	@	GB		S		9	8	1	0.0	0.0	0	1	0	0	0	0	0	0	0	0	0
Jan 3	@	Hou		S		8	3	5	0.0	0.0	0	0	0	0	0	0	0	0	0	0	0
2020 Totals			14	1	5	50	28	22	0.0	0.0	1	2	0	0	0	0	2	0	0	0	4
Jan 10		Bal		S		5	4	1	0.0	0	1	0	0	0	0	0	0	0	0	0	0
Playoff Totals:			1	1	1	5	4	1	0.0	0	1	0	0	0	0	0	0	0	0	0	0

ISAIAH MACK	(DT)							TAC	CKLES					INTER	CEPTIC	NS		FU	MBLES		
Date	` '	Орр	GP	1	GS	Tot	Solo	Asst	Sk	Yds	QBP	TFL	No	Yds	Lg	TD	PD	FF	FR	Yds	SpT
Sept 14	@	Den		р		0	0	0	0.0	0.0	0	0	0	0	0	0	0	0	0	0	0
Sept 20		Jax		IA		0	0	0	0.0	0.0	0	0	0	0	0	0	0	0	0	0	0
Sept 27	@	Min		р		0	0	0	0.0	0.0	0	0	0	0	0	0	0	0	0	0	0
Oct 13		Buf		р		0	0	0	0.0	0.0	1	0	0	0	0	0	0	0	0	0	0
Oct 18		Hou		р		2	1	1	0.0	0.0	0	0	0	0	0	0	0	0	0	0	0
Oct 25		Pit		р		0	0	0	0.0	0.0	0	0	0	0	0	0	0	0	0	0	0
Nov 1	@	Cin		р		0	0	0	0.0	0.0	0	0	0	0	0	0	0	0	0	0	0
Nov 8		Chi		NOR																	
Nov 12		Ind		NOR																	
Nov 22	@	Bal		NOR																	
Nov 29	@	Ind		NOR																	
Dec 6		Cle		NOR								Waiv	ed on I	Nov. 2, 2	020.						
Dec 13	@	Jax		NOR																	
Dec 20		Det		NOR																	
Dec 27	@	GB		NOR																	
Jan 3	@	Hou		NOR																	
2020 Totals			6	1	0	2	1	1	0.0	0.0	1	0	0	0	0	0	0	0	0	0	0
Jan 10		Bal		NOR								Waiv	ed on I	Nov. 2, 2	020.						
Playoff Totals:			0	1	0	0	0	0	0.0	0	0	0	0	0	0	0	0	0	0	0	0

CHRIS MILTO	N (CE	3)						TAC	CKLES					INTER	CEPTIC	NS		FU	MBLES	·	
Date		Орр	GP	1	GS	Tot	Solo	Asst	Sk	Yds	QBP	TFL	No	Yds	Lg	TD	PD	FF	FR	Yds	SpT
Sept 14	@	Den		р		0	0	0	0.0	0.0	0	0	0	0	0	0	0	0	0	0	0
Sept 20		Jax		р		0	0	0	0.0	0.0	0	0	0	0	0	0	0	0	0	0	0
Sept 27	@	Min		р		0	0	0	0.0	0.0	0	0	0	0	0	0	0	0	0	0	1
Oct 13		Buf		р		0	0	0	0.0	0.0	0	0	0	0	0	0	0	0	0	0	1
Oct 18		Hou		р		0	0	0	0.0	0.0	0	0	0	0	0	0	0	0	0	0	0
Oct 25		Pit		р		0	0	0	0.0	0.0	0	0	0	0	0	0	0	0	0	0	0
Nov 1	@	Cin		р		0	0	0	0.0	0.0	0	0	0	0	0	0	0	0	0	0	0
Nov 8		Chi		р		0	0	0	0.0	0.0	0	0	0	0	0	0	0	0	0	0	1
Nov 12		Ind		р		0	0	0	0.0	0.0	0	0	0	0	0	0	0	0	0	0	0
Nov 22	@	Bal		р		0	0	0	0.0	0.0	0	0	0	0	0	0	0	0	0	0	0
Nov 29	@	Ind		р		0	0	0	0.0	0.0	0	0	0	0	0	0	0	0	0	0	0
Dec 6		Cle		р		0	0	0	0.0	0.0	0	0	0	0	0	0	0	0	0	0	0
Dec 13	@	Jax		р		0	0	0	0.0	0.0	0	0	0	0	0	0	0	0	0	0	0
Dec 20		Det		р		0	0	0	0.0	0.0	0	0	0	0	0	0	0	0	0	0	0
Dec 27	@	GB		IR							Place	d on Ini	urod Pa	eserve D	00 24	2020					
Jan 3	@	Hou		IR							Flace	u on mj	uieu ixe	sserve D	ec. 24,	2020.					
2020 Totals			14	1	0	0	0	0	0.0	0.0	0	0	0	0	0	0	0	0	0	0	3
Jan 10		Bal		IR							Place	d on Inj	ured Re	eserve D	ec. 24,	2020.					
Playoff Totals:			0	1	0	0	0	0	0.0	0	0	0	0	0	0	0	0	0	0	0	0

LARRELL MUF	RCHI	SON (DL)						TAC	CKLES					INTER	CEPTIC	NS		FU	MBLES		
Date		Орр	GP	1	GS	Tot	Solo	Asst	Sk	Yds	QBP	TFL	No	Yds	Lg	TD	PD	FF	FR	Yds	SpT
Sept 14	@	Den		IA		0	0	0	0.0	0.0	0	0	0	0	0	0	0	0	0	0	0
Sept 20		Jax		р		1	0	1	0.0	0.0	0	0	0	0	0	0	0	0	0	0	0
Sept 27	@	Min		р		0	0	0	0.0	0.0	0	0	0	0	0	0	0	0	0	0	0
Oct 13		Buf		р		2	1	1	0.0	0.0	0	1	0	0	0	0	0	0	0	0	0
Oct 18		Hou		р		0	0	0	0.0	0.0	0	0	0	0	0	0	0	0	0	0	0
Oct 25		Pit		р		0	0	0	0.0	0.0	0	0	0	0	0	0	0	0	0	0	0
Nov 1	@	Cin		р		0	0	0	0.0	0.0	0	0	0	0	0	0	0	0	0	0	0
Nov 8		Chi		р		0	0	0	0.0	0.0	0	0	0	0	0	0	0	0	0	0	0
Nov 12		Ind		р		0	0	0	0.0	0.0	0	0	0	0	0	0	0	0	0	0	0
Nov 22	@	Bal		IA		0	0	0	0.0	0.0	0	0	0	0	0	0	0	0	0	0	0
Nov 29	@	Ind		IA		0	0	0	0.0	0.0	0	0	0	0	0	0	0	0	0	0	0
Dec 6		Cle		IA		0	0	0	0.0	0.0	0	0	0	0	0	0	0	0	0	0	0
Dec 13	@	Jax		р		1	0	1	0.0	0.0	0	0	0	0	0	0	0	0	0	0	0
Dec 20		Det		IA		0	0	0	0.0	0.0	0	0	0	0	0	0	0	0	0	0	0
Dec 27	@	GB		IA		0	0	0	0.0	0.0	0	0	0	0	0	0	0	0	0	0	0
Jan 3	@	Hou		р		1	0	1	0.0	0.0	0	0	0	0	0	0	0	0	0	0	0
2020 Totals			10	1	0	5	1	4	0.0	0.0	0	1	0	0	0	0	0	0	0	0	0
Jan 10		Bal		р		1	0	1	0.0	0	0	0	0	0	0	0	0	0	0	0	0
Playoff Totals:			1	1	0	1	0	1	0.0	0	0	0	0	0	0	0	0	0	0	0	0

KAREEM ORR	(CB)						TAC	CKLES					INTER	CEPTIC	NS		FU	MBLES		
Date		Opp	GP	1	GS	Tot	Solo	Asst	Sk	Yds	QBP	TFL	No	Yds	Lg	TD	PD	FF	FR	Yds	SpT
Sept 14	@	Den		PS		0	0	0	0.0	0.0	0	0	0	0	0	0	0	0	0	0	0
Sept 20		Jax		PS		0	0	0	0.0	0.0	0	0	0	0	0	0	0	0	0	0	0
Sept 27	@	Min		PS		0	0	0	0.0	0.0	0	0	0	0	0	0	0	0	0	0	0
Oct 13		Buf		р		4	4	0	0.0	0.0	0	0	0	0	0	0	0	0	0	0	0
Oct 18		Hou		р		0	0	0	0.0	0.0	0	0	0	0	0	0	0	0	0	0	0
Oct 25		Pit		PS							Signe	d to the	Active	Roster C	Oct. 31,	2020.					
Nov 1	@	Cin		р		1	1	0	0.0	0.0	0	0	0	0	0	0	0	0	0	0	1
Nov 8		Chi		IA		0	0	0	0.0	0.0	0	0	0	0	0	0	0	0	0	0	0
Nov 12		Ind		DNP		0	0	0	0.0	0.0	0	0	0	0	0	0	0	0	0	0	0
Nov 22	@	Bal		IR																	
Nov 29	@	Ind		IR							Place	d on Inj	ured Re	eserve N	ov. 21,	2020.					
Dec 6		Cle		IR																	
Dec 13	@	Jax		р		0	0	0	0.0	0.0	0	0	0	0	0	0	0	0	0	0	0
Dec 20		Det		р		0	0	0	0.0	0.0	0	0	0	0	0	0	0	0	0	0	1
Dec 27	@	GB		IA		0	0	0	0.0	0.0	0	0	0	0	0	0	0	0	0	0	0
Jan 3	@	Hou		IA		0	0	0	0.0	0.0	0	0	0	0	0	0	0	0	0	0	0
2020 Totals			5	1	0	5	5	0	0.0	0.0	0	0	0	0	0	0	0	0	0	0	2
Jan 10		Bal		IA		0	0	0	0.0	0.0	0	0	0	0	0	0	0	0	0	0	0
Playoff Totals:			0	1	0	0	0	0	0.0	0.0	0	0	0	0	0	0	0	0	0	0	0

WYATT RAY (DLB)							TAC	CKLES					INTER	CEPTIC	NS		FU	MBLES		1
Date		Орр	GP	1	GS	Tot	Solo	Asst	Sk	Yds	QBP	TFL	No	Yds	Lg	TD	PD	FF	FR	Yds	SpT
Sept 14	@	Den		PS		0	0	0	0.0	0.0	0	0	0	0	0	0	0	0	0	0	0
Sept 20		Jax		PS		0	0	0	0.0	0.0	0	0	0	0	0	0	0	0	0	0	0
Sept 27	@	Min		PS		0	0	0	0.0	0.0	0	0	0	0	0	0	0	0	0	0	0
Oct 13		Buf		PS		0	0	0	0.0	0.0	0	0	0	0	0	0	0	0	0	0	0
Oct 18		Hou		PS		0	0	0	0.0	0.0	0	0	0	0	0	0	0	0	0	0	0
Oct 25		Pit		PS		0	0	0	0.0	0.0	0	0	0	0	0	0	0	0	0	0	0
Nov 1	@	Cin		PS		0	0	0	0.0	0.0	0	0	0	0	0	0	0	0	0	0	0
Nov 8		Chi		р		0	0	0	0.0	0.0	0	0	0	0	0	0	0	0	0	0	0
Nov 12		Ind		PS		0	0	0	0.0	0.0	0	0	0	0	0	0	0	0	0	0	0
Nov 22	@	Bal		PS		0	0	0	0.0	0.0	0	0	0	0	0	0	0	0	0	0	0
Nov 29	@	Ind		PS		0	0	0	0.0	0.0	0	0	0	0	0	0	0	0	0	0	0
Dec 6		Cle		PS		0	0	0	0.0	0.0	0	0	0	0	0	0	0	0	0	0	0
Dec 13	@	Jax		IA		0	0	0	0.0	0.0	0	0	0	0	0	0	0	0	0	0	0
Dec 20		Det		р		0	0	0	0.0	0.0	0	0	0	0	0	0	0	0	0	0	1
Dec 27	@	GB		р		1	1	0	1.0	17.0	1	1	0	0	0	0	0	0	0	0	0
Jan 3	@	Hou		S		0	0	0	0.0	0.0	1	0	0	0	0	0	0	0	0	0	0
2020 Totals		•	4	1	1	1	1	0	1.0	17.0	2	1	0	0	0	0	0	0	0	0	1
Jan 10		Bal		р		0	0	0	0.0	0.0	0	0	0	0	0	0	0	0	0	0	0
Playoff Totals:			1	1	0	0	0	0	0.0	0.0	0	0	0	0	0	0	0	0	0	0	0

BROOKS REE	D (0	LB)						TAC	CKLES					INTER	CEPTIC	NS		FU	MBLES		
Date		Opp	GP	1	GS	Tot	Solo	Asst	Sk	Yds	QBP	TFL	No	Yds	Lg	TD	PD	FF	FR	Yds	SpT
Sept 14	@	Den		NOR																	
Sept 20		Jax		NOR																	
Sept 27	@	Min		NOR																	
Oct 13		Buf		NOR																	
Oct 18		Hou		NOR																	
Oct 25		Pit		NOR							Sign	ed to P	ractice	Squad D	ec. 1, 2	2020.					
Nov 1	@	Cin		NOR																	
Nov 8		Chi		NOR																	
Nov 12		Ind		NOR																	
Nov 22	@	Bal		NOR																	
Nov 29	@	Ind		NOR																	
Dec 6		Cle		PS		0	0	0	0.0	0.0	0	0	0	0	0	0	0	0	0	0	0
Dec 13	@	Jax		PS		0	0	0	0.0	0.0	0	0	0	0	0	0	0	0	0	0	0
Dec 20		Det		PS		0	0	0	0.0	0.0	0	0	0	0	0	0	0	0	0	0	0
Dec 27	@	GB		S		1	1	0	0.0	0.0	0	0	0	0	0	0	0	0	0	0	0
Jan 3	@	Hou		р		2	1	1	1.0	7.0	1	1	0	0	0	0	0	0	0	0	1
2020 Totals			2	1	1	3	2	1	1.0	7.0	1	1	0	0	0	0	0	0	0	0	1
Jan 10		Bal		р		1	1	0	1.0	5.0	1	1	0	0	0	0	0	0	0	0	0
Playoff Totals:			1	1	0	1	1	0	1.0	5.0	1	1	0	0	0	0	0	0	0	0	0

DERICK ROBE	RSC	N (OLB)						TAC	CKLES					INTER	CEPTIC	NS		FU	MBLES		
Date		Орр	GP	1	GS	Tot	Solo	Asst	Sk	Yds	QBP	TFL	No	Yds	Lg	TD	PD	FF	FR	Yds	SpT
Sept 14	@	Den		IA		0	0	0	0.0	0.0	0	0	0	0	0	0	0	0	0	0	0
Sept 20		Jax		IA		0	0	0	0.0	0.0	0	0	0	0	0	0	0	0	0	0	0
Sept 27	@	Min		IA		0	0	0	0.0	0.0	0	0	0	0	0	0	0	0	0	0	0
Oct 13		Buf		IA		0	0	0	0.0	0.0	0	0	0	0	0	0	0	0	0	0	0
Oct 18		Hou		р		0	0	0	0.0	0.0	0	0	0	0	0	0	0	0	0	0	0
Oct 25		Pit		IA		0	0	0	0.0	0.0	0	0	0	0	0	0	0	0	0	0	0
Nov 1	@	Cin		IA		0	0	0	0.0	0.0	0	0	0	0	0	0	0	0	0	0	0
Nov 8		Chi		р		3	2	1	0.0	0.0	1	0	0	0	0	0	1	0	0	0	1
Nov 12		Ind		р		0	0	0	0.0	0.0	0	0	0	0	0	0	0	0	0	0	0
Nov 22	@	Bal		S		1	1	0	0.0	0.0	1	0	0	0	0	0	0	0	0	0	0
Nov 29	@	Ind		р		0	0	0	0.0	0.0	1	0	0	0	0	0	0	0	0	0	2
Dec 6		Cle		р		1	1	0	0.0	0.0	0	0	0	0	0	0	0	0	0	0	0
Dec 13	@	Jax		р		0	0	0	0.0	0.0	1	0	0	0	0	0	0	0	0	0	0
Dec 20		Det		р		1	0	1	0.0	0.0	0	0	0	0	0	0	0	1	0	0	0
Dec 27	@	GB		IA		0	0	0	0.0	0.0	0	0	0	0	0	0	0	0	0	0	0
Jan 3	@	Hou		IA		0	0	0	0.0	0.0	0	0	0	0	0	0	0	0	0	0	0
2020 Totals			8	1	1	6	4	2	0.0	0.0	4	0	0	0	0	0	1	1	0	0	3
Jan 10		Bal		IA		0	0	0	0.0	0.0	0	0	0	0	0	0	0	0	0	0	0
Playoff Totals:			0	1	0	0	0	0	0.0	0.0	0	0	0	0	0	0	0	0	0	0	0

JEFFERY SIMM	MONS	(DT)																1			
Date		Орр	GP	1	GS	Tot	Solo	Asst	Sk	Yds	QBP	TFL	No	Yds	Lg	TD	PD	FF	FR	Yds	SpT
Sept 14	@	Den		S		4	3	1	0.0	0.0	0	0	0	0	0	0	0	0	1	0	0
Sept 20		Jax		S		3	0	3	0.0	0.0	0	0	0	0	0	0	1	0	0	0	0
Sept 27	@	Min		S		5	3	2	1.0	6.0	5	1	0	0	0	0	0	0	0	0	0
Oct 13		Buf		R/C							Placed	on Res	erve/CO	VID-19 li	st Oct. 3	3, 2020.					
Oct 18		Hou		S		6	4	2	1.0	12.0	2	1	0	0	0	0	0	0	0	0	0
Oct 25		Pit		S		3	1	2	0.0	0.0	2	0	0	0	0	0	1	0	0	0	0
Nov 1	@	Cin		S		4	2	2	0.0	0.0	1	0	0	0	0	0	0	0	0	0	0
Nov 8		Chi		S		3	3	0	0.0	0.0	0	0	0	0	0	0	1	1	1	0	0
Nov 12		Ind		S		2	0	2	0.0	0.0	0	0	0	0	0	0	1	0	0	0	0
Nov 22	@	Bal		S		3	1	2	0.0	0.0	1	0	0	0	0	0	0	0	0	0	0
Nov 29	@	Ind		S		4	2	2	1.0	6.0	2	1	0	0	0	0	1	0	0	0	0
Dec 6		Cle		S		7	3	4	0.0	0.0	1	0	0	0	0	0	0	0	0	0	0
Dec 13	@	Jax		S		1	1	0	0.0	0.0	1	0	0	0	0	0	0	0	0	0	0
Dec 20		Det		S		2	0	2	0.0	0.0	2	0	0	0	0	0	0	0	1	0	0
Dec 27	@	GB		S		2	1	1	0.0	0.0	1	0	0	0	0	0	0	0	0	0	0
Jan 3	@	Hou		S		0	0	0	0.0	0.0	2	0	0	0	0	0	0	0	0	0	0
2020 Totals			15	1	15	49	24	25	3.0	24.0	20	3	0	0	0	0	5	1	3	0	0
Jan 10		Bal		S		3	2	1	0.0	0.0	0	1	0	0	0	0	0	0	0	0	0
Playoff Totals:			1	1	1	3	2	1	0.0	0.0	0	1	0	0	0	0	0	0	0	0	0

TUZAR SKIPP	ER (OLB)						TAC	CKLES					INTER	CEPTIC	NS		FU	MBLES		
Date	•	Орр	GP	1	GS	Tot	Solo	Asst	Sk	Yds	QBP	TFL	No	Yds	Lg	TD	PD	FF	FR	Yds	SpT
Sept 14	@	Den		NOR							Signed	to the F	ractice	Squad S	Sept. 15	5, 2020.					
Sept 20		Jax		PS		0	0	0	0.0	0.0	0	0	0	0	0	0	0	0	0	0	0
Sept 27	@	Min		PS		0	0	0	0.0	0.0	0	0	0	0	0	0	0	0	0	0	0
Oct 13		Buf		PS		0	0	0	0.0	0.0	0	0	0	0	0	0	0	0	0	0	0
Oct 18		Hou		PS		0	0	0	0.0	0.0	0	0	0	0	0	0	0	0	0	0	0
Oct 25		Pit		PS		0	0	0	0.0	0.0	0	0	0	0	0	0	0	0	0	0	0
Nov 1	@	Cin		PS		0	0	0	0.0	0.0	0	0	0	0	0	0	0	0	0	0	0
Nov 8		Chi		PS		0	0	0	0.0	0.0	0	0	0	0	0	0	0	0	0	0	0
Nov 12		Ind		PS		0	0	0	0.0	0.0	0	0	0	0	0	0	0	0	0	0	0
Nov 22	@	Bal		р		0	0	0	0.0	0.0	0	0	0	0	0	0	0	0	0	0	0
Nov 29	@	Ind		р		0	0	0	0.0	0.0	0	0	0	0	0	0	0	0	0	0	0
Dec 6		Cle		S		4	4	0	0.0	0.0	0	0	0	0	0	0	0	0	0	0	0
Dec 13	@	Jax		S		1	0	1	0.0	0.0	0	0	0	0	0	0	0	0	0	0	0
Dec 20		Det		IR																	
Dec 27	@	GB		IR						F	laced or	n Practi	ce Squa	ad-Injure	d Dec.	15, 2020	Э.				
Jan 3	@	Hou		IR																	
2020 Totals			4	/	2	5	4	1	0.0	0.0	0	0	0	0	0	0	0	0	0	0	0
Jan 10		Bal		PS		0	0	0	0.0	0.0	0	0	0	0	0	0	0	0	0	0	0
Playoff Totals:			0	1	0	0	0	0	0.0	0.0	0	0	0	0	0	0	0	0	0	0	0

TYE SMITH (C	B)							TAC	CKLES					INTER	CEPTIC	NS		FU	MBLES		
Date		Opp	GP	/	GS	Tot	Solo	Asst	Sk	Yds	QBP	TFL	No	Yds	Lg	TD	PD	FF	FR	Yds	SpT
Sept 14	@	Den		р		0	0	0	0.0	0.0	0	0	0	0	0	0	0	0	0	0	0
Sept 20		Jax		р		2	1	1	0.0	0.0	0	0	0	0	0	0	0	0	0	0	0
Sept 27	@	Min		р		0	0	0	0.0	0.0	0	0	0	0	0	0	0	0	0	0	0
Oct 13		Buf		р		2	2	0	0.0	0.0	0	0	0	0	0	0	0	0	0	0	0
Oct 18		Hou		р		1	1	0	0.0	0.0	0	0	0	0	0	0	0	0	0	0	0
Oct 25		Pit		S		4	3	1	0.0	0.0	0	0	0	5	5	0	0	0	0	0	0
Nov 1	@	Cin		IA		0	0	0	0.0	0.0	0	0	0	0	0	0	0	0	0	0	0
Nov 8		Chi		IR																	
Nov 12		Ind		IR							Place	ed on In	jured R	eserve N	Nov. 7, 2	2020.					
Nov 22	@	Bal		IR																	
Nov 29	@	Ind		р		0	0	0	0.0	0.0	0	0	0	0	0	0	0	0	0	0	0
Dec 6		Cle		р		0	0	0	0.0	0.0	0	0	0	0	0	0	0	0	0	0	1
Dec 13	@	Jax		S		3	2	1	0.0	0.0	0	1	0	0	0	0	1	0	0	0	0
Dec 20		Det		S		2	1	1	0.0	0.0	0	0	0	0	0	0	0	0	0	0	0
Dec 27	@	GB		р		0	0	0	0.0	0.0	0	0	0	0	0	0	0	0	0	0	0
Jan 3	@	Hou		р		0	0	0	0.0	0.0	0	0	0	0	0	0	0	0	0	0	0
2020 Totals			12	1	3	14	10	4	0.0	0.0	0	1	0	5	5	0	1	0	0	0	1
Jan 10		Bal		р		0	0	0	0.0	0.0	0	0	0	0	0	0	0	0	0	0	0
Playoff Totals:		•	1	1	0	0	0	0	0.0	0.0	0	0	0	0	0	0	0	0	0	0	0

TEAIR TART (DT)							TAC	CKLES					INTER	CEPTIC	NS		FU	MBLES		
Date		Орр	GP	1	GS	Tot	Solo	Asst	Sk	Yds	QBP	TFL	No	Yds	Lg	TD	PD	FF	FR	Yds	SpT
Sept 14	@	Den		PS		0	0	0	0.0	0.0	0	0	0	0	0	0	0	0	0	0	0
Sept 20		Jax		PS		0	0	0	0.0	0.0	0	0	0	0	0	0	0	0	0	0	0
Sept 27	@	Min		PS		0	0	0	0.0	0.0	0	0	0	0	0	0	0	0	0	0	0
Oct 13		Buf		PS		0	0	0	0.0	0.0	0	0	0	0	0	0	0	0	0	0	0
Oct 18		Hou		PS		0	0	0	0.0	0.0	0	0	0	0	0	0	0	0	0	0	0
Oct 25		Pit		PS		0	0	0	0.0	0.0	0	0	0	0	0	0	0	0	0	0	0
Nov 1	@	Cin		PS							Signe	ed to the	Active	Roster I	Nov. 7,	2020.					
Nov 8		Chi		р		0	0	0	0	0	1	0	0	0	0	0	0	0	0	0	0
Nov 12		Ind		р		0	0	0	0.0	0.0	0	0	0	0	0	0	1	0	0	0	0
Nov 22	@	Bal		р		1	0	1	0.0	0.0	0	0	0	0	0	0	0	0	0	0	0
Nov 29	@	Ind		р		1	1	0	0.0	0.0	1	0	0	0	0	0	0	0	0	0	0
Dec 6		Cle		р		0	0	0	0.0	0.0	0	0	0	0	0	0	0	0	0	0	0
Dec 13	@	Jax		SUS							Placed (on Rese	erve/Su	spended	Dec. 1	3, 2020.					
Dec 20		Det		р		1	1	0	0.0	0.0	0	1	0	0	0	0	0	0	0	0	0
Dec 27	@	GB		S		2	0	2	0.0	0.0	0	0	0	0	0	0	0	0	0	0	0
Jan 3	@	Hou		R/C							Placed	on Res	serve/C	OVID-19	Jan. 3	, 2021.					
2020 Totals			7	/	1	5	2	3	0.0	0.0	2	1	0	0	0	0	1	0	0	0	0
Jan 10		Bal		R/C							Placed	on Res	serve/C	OVID-19	Jan. 3	, 2021.					
Playoff Totals:			0	1	0	0	0	0	0.0	0.0	0	0	0	0	0	0	0	0	0	0	0

KENNY VACC	ARO	(S)						TAC	CKLES					INTER	CEPTIC	NS		FU	MBLES	·	
Date		Орр	GP	1	GS	Tot	Solo	Asst	Sk	Yds	QBP	TFL	No	Yds	Lg	TD	PD	FF	FR	Yds	SpT
Sept 14	@	Den		S		6	4	2	0.0	0.0	0	1	0	0	0	0	1	0	0	0	0
Sept 20		Jax		S		11	10	1	1.0	4.0	2	2	0	0	0	0	2	0	0	0	0
Sept 27	@	Min		S		5	4	1	0.0	0.0	0	0	0	0	0	0	0	0	0	0	0
Oct 13		Buf		S		4	4	0	0.0	0.0	0	1	0	0	0	0	0	0	0	0	0
Oct 18		Hou		S		8	5	3	0.0	0.0	1	0	0	0	0	0	1	0	0	0	0
Oct 25		Pit		S		4	4	0	0.0	0.0	0	0	0	0	0	0	0	0	0	0	0
Nov 1	@	Cin		S		4	3	1	0.0	0.0	1	0	0	0	0	0	0	0	0	0	0
Nov 8		Chi		S		6	3	3	0.0	0.0	0	0	0	0	0	0	0	0	0	0	0
Nov 12		Ind		S		8	5	3	0.0	0.0	0	0	0	0	0	0	0	0	0	0	0
Nov 22	@	Bal		IA		0	0	0	0.0	0.0	0	0	0	0	0	0	0	0	0	0	0
Nov 29	@	Ind		S		9	7	2	0.0	0.0	0	0	0	0	0	0	0	0	0	0	0
Dec 6		Cle		S		6	5	1	0.0	0.0	0	0	0	0	0	0	1	0	1	53	0
Dec 13	@	Jax		IA		0	0	0	0.0	0.0	0	0	0	0	0	0	0	0	0	0	0
Dec 20		Det		IA		0	0	0	0.0	0.0	0	0	0	0	0	0	0	0	0	0	0
Dec 27	@	GB		S		5	3	2	0.0	0.0	0	2	0	0	0	0	0	0	0	0	0
Jan 3	@	Hou		S		7	5	2	0.0	0.0	0	0	0	0	0	0	0	0	0	0	0
2020 Totals			13	1	13	83	62	21	1.0	4.0	4	6	0	0	0	0	5	0	1	53	0
Jan 10		Bal		S		9	6	3	0.0	0.0	0	0	0	0	0	0	0	0	0	0	0
Playoff Totals:			1	1	1	9	6	3	0.0	0.0	0	0	0	0	0	0	0	0	0	0	0

2020 TITANS GAME-BY-GAME FIELD GOALS & SCORING BY QUARTER

							TITAI	NS					C	PPO	NENTS	
Date		Орр	1ST	2ND	3RD	4TH	от	TOTAL	FIELD GOALS	1ST	2ND	3RD	4TH	от	TOTAL	FIELD GOALS
Sept 14	@	Den	0	7	0	9	0	16	S. Gostkowski 47WR, 44B, 42WL, (25)	7	0	0	7	0	14	
Sept 20		Jax	14	10	6	3	0	33	S. Gostkowski (51), (49)	6	3	7	13	0	30	J. Lambo (35)
Sept 27	@	Min	6	3	16	6	0	31	S. Gostkowski (39), (31), (30), (51), (54), (55)	7	10	7	6	0	30	D. Bailey (41), 49WR
Oct 13		Buf	7	14	7	14	0	42		7	3	0	6	0	16	T. Bass (43)
Oct 18		Hou	14	7	0	15	6	42	S. Gostkowski 27B, 37WR	0	10	13	13	0	36	K. Fairbairn (38)
Oct 25		Pit	0	7	10	7	0	24	S. Gostkowski (51), 45WR	7	17	3	0	0	27	C. Boswell (38), (30)
Nov 1	@	Cin	0	7	0	13	0	20	S. Gostkowski 53RU	3	14	0	14	0	31	R. Bullock (33)
Nov 8		Chi	3	7	7	7	0	24	S. Gostkowski (40)	0	0	0	17	0	17	C. Santos (22)
Nov 12		Ind	7	10	0	0	0	17	S. Gostkowski (50), 44WR	3	10	14	7	0	34	R. Blankenship (24), (43)
Nov 22	@	Bal	7	3	3	11	6	30	S. Gostkowski (40), (40), (22)	3	11	7	3	0	24	J. Tucker (30), (27), (29)
Nov 29	@	Ind	14	21	3	7	0	45	S. Gostkowski (49)	7	7	0	12	0	26	
Dec 6		Cle	0	7	14	14	0	35		10	18	3	0	0	41	C. Parkey (27), (43)
Dec 13	@	Jax	7	10	14	0	0	31	S. Gostkowski (53)	0	3	7	0	0	10	A. Rosas 53B, (53)
Dec 20		Det	14	10	0	22	0	46	S. Gostkowski (38)	7	8	3	7	0	25	M. Prater (53)
Dec 27	@	GB	0	7	7	0	0	14		6	13	14	7	0	40	
Jan 3	@	Hou	3	14	14	10	0	41	S.Sloman (47) (37)	3	6	19	10	0	38	K.Fairbairn (24) (43) (28) (51)
2020 Totals			96	144	101	138	12	491		76	133	97	122	0	439	
Jan 10		Bal	10	0	0	3	0	13	S. Gostkowski (45), (25)	0	10	7	3	0	20	J. Tucker (33), 52WR, (51)
Playoff Totals:			10	0	0	3	0	13		0	10	7	3	0	20	

2020 TITANS GAME-BY-GAME SCORING

Game 1	Titane @	Brancae Sant 4	14 2020		
Team	Qtr	Broncos, Sept. 1 Time	Play Description (Drive Plays-Yards, Time)	Titans	Broncos
Broncos	1	0:26	N.Fant 9 yd. pass from D.Lock (B.McManus kick) (10-63, 4:57)	0	7
Titans	2	9:21	M.Pruitt 1 yd. pass from R.Tannehill (S.Gostkowski kick) (5-23, 2:23)	7	7
Titans	4	13:49	J.Smith 1 yd. pass from R.Tannehill (kick failed, wl) (15-82, 7:02)	13	7
Broncos	4	9:08	M.Gordon 1 yd. run (B.McManus kick) (9-75, 4:41)	13	14
Titans	4	0:17	S.Gostkowski 25 yd. Field Goal (12-83, 2:48)	16	14
Game 2:	laquare (Titans, Sept. 2	0.2020		
Team	Qtr	Time	Play Description (Drive Plays-Yards, Time)	Jaguars	Titans
Titans	1	13:22	J.Smith 13 yd. pass from R.Tannehill (S.Gostkowski kick) (3-77, 1:38)	0	7
Titans	1	5:43	C.Davis 9 yd. pass from R.Tannehill (S.Gostkowski kick) (5-30, 1:56)	0	14
Jaguars	1	3:43	T.Eifert 19 yd. pass from G.Minshew (J.Lambo kick) (6-75, 2:00)	7	14
Titans	2	1:47	J.Smith 4 yd. pass from R.Tannehill (S.Gostkowski kick) (13-85, 5:50)	7	21
Jaguars	2	0:12	J.Lambo 35 yd. Field Goal (10-58, 1:35)	10	21
Titans	2	0:00	S.Gostkowski 51 yd. Field Goal (2-16, 0:12)	10	24
Jaguars	3	7:04	J.Robinson 17 yd. run (J.Lambo kick) (14-89, 7:56)	17	24
Titans	3 4	2:04 14:16	A.Humphries 18 yd. pass from R.Tannehill (kick failed, hlu) (9-75, 5:00) K.Cole 2 yd. pass from G.Minshew (kick failed, hru) (7-75, 2:48)	17 23	30 30
Jaguars Jaguars	4	7:25	C.Thompson 14 yd. pass from G.Minshew (J.Lambo kick) (9-86, 5:02)	30	30
Titans	4	1:36	S.Gostkowski 49 yd. Field Goal (8-29, 1:53)	30	33
		Vikings, Sept. 27			
Team	Qtr	Time	Play Description (Drive Plays-Yards, Time)	Titans	Vikings
Titans	1	11:44	S. Gostkowski 39 yd. Field Goal (6-54, 3:16)	3	0
Titans Vikings	1 1	6:01 2:43	S.Gostkowski 31 yd. Field Goal (4-7, 0:52) D.Cook 39 yd. run (D.Bailey kick) (7-76, 3:18)	6 6	0 7
Vikings	2	8:56	A.Thielen 16 yd. pass from K.Cousins (D.Bailey kick) (10-88, 5:52)	6	, 14
Titans	2	3:18	S.Gostkowski 30 yd. Field Goal (12-63, 5:38)	9	14
Vikings	2	1:41	D.Bailey 41 yd. Field Goal (7-52, 1:37)	9	17
Titans	3	8:57	S.Gostkowski 51 yd. Field Goal (5-28, 1:18)	12	17
Vikings	3	8:04	J.Jefferson 71 yd. pass from K.Cousins (D.Bailey kick) (2-73, 0:53)	12	24
Titans	3	3:53	D.Henry 1 yd. run (S.Gostkowski kick) (8-75, 4:11)	19	24
Titans	3	1:22	D.Henry 1 yd. run (pass failed) (3-65, 1:17)	25	24
Vikings	4	10:17	K.Rudolph 3 yd. pass from K.Cousins (pass failed) (10-75, 6:05)	25	30
Titans Titans	4 4	6:31 1:44	S.Gostkowski 54 yd. Field Goal (10-39, 3:46) S.Gostkowski 55 yd. Field Goal (9-44, 1:58)	28 31	30 30
IIIaiis	7	1.77	S. Obstrowski 33 yd. Field Obal (3-44, 1.30)	31	30
Game 4:	Bills @ Ti	tans, Oct. 13, 20	20		
Team	Qtr	Time	Play Description (Drive Plays-Yards, Time)	Bills	Titans
Titans	1	12:45	A.Brown 16 yd. pass from R.Tannehill (S.Gostkowski kick) (2-16, 0:44)	0	7
Bills Titans	1 2	6:02 13:54	I.McKenzie 3 yd. pass from J.Allen (T.Bass kick) (15-76, 6:43) D.Henry 1 yd. run (S.Gostkowski kick) (7-30, 3:05)	7 7	7 14
Bills	2	8:35	T.Bass 43 yd. Field Goal (10-50, 5:19)	10	14
Titans	2	0:16	R.Tannehill 10 yd. run (S.Gostkowski kick) (12-90, 2:39)	10	21
Titans	3	1:49	J.Smith 4 yd. pass from R.Tannehill (S.Gostkowski kick) (3-12, 1:16)	10	28
Bills	4	10:00	T.Yeldon 22 yd. pass from J.Allen (pass failed) (14-90, 6:49)	16	28
Titans	4	3:57	D.Henry 9 yd. run (S.Gostkowski kick) (11-75, 6:03)	16	35
Titans	4	1:59	J.Smith 7 yd. pass from R.Tannehill (S.Gostkowski kick) (6-18, 1:50)	16	42
Gamo 5:	Toyans @	Titans, Oct. 18,	2020		
Team	Qtr	Time	Play Description (Drive Plays-Yards, Time)	Texans	Titans
Titans	1	6:57	A.Firkser 7 yd. pass from R.Tannehill (S.Gostkowski kick) (9-80, 4:23)	0	7
Titans	1	0:12	A.Brown 6 yd. pass from R.Tannehill (S.Gostkowski kick) (10-71, 5:14)	0	14
Texans	2	8:56	D.Fells 1 yd. pass from D.Watson (K.Fairbairn kick) (13-82, 6:16)	7	14
Titans	2	3:34	A.Humphries 22 yd. pass from R.Tannehill (S.Gostkowski kick) (11-85, 5:22)	7	21
Texans	2	0:00	K.Fairbairn 38 yd. Field Goal (11-55, 3:34)	10	21
Texans	3 3	6:15 4:35	Da.Johnson 1 yd. run (K.Fairbairn kick) (5-79, 2:32) R.Cobb 4 yd. pass from D.Watson (kick failed, wl) (3-4, 1:22)	17 23	21 21
Texans Titans	4	9:23	D.Henry 94 yd. run (R.Tannehill-N.Westbrook pass) (1-94, 0:14)	23	29
Texans	4	8:37	W.Fuller 53 yd. pass from D.Watson (K.Fairbairn kick) (2-75, 0:46)	30	29
Texans	4	1:50	B.Cooks 1 yd. pass from D.Watson (pass failed) (15-69, 6:40)	36	29
Titans	4	0:04	A.Brown 7 yd. pass from R.Tannehill (S.Gostkowski kick) (9-76, 1:46)	36	36
Titans	5	6:30	D.Henry 5 yd. run	36	42
Game 6.	Stanlara 6	n Titane Oot 35	3 2020		
Team	Qtr	Titans, Oct. 25 Time	o, 2020 Play Description (Drive Plays-Yards, Time)	Steelers	Titans
Steelers	1	5:42	D.Johnson 11 yd. pass from B.Roethlisberger (C.Boswell kick) (16-75, 9:18)	7	0
Steelers	2	12:16	B.Snell 1 yd. run (C.Boswell kick) (13-61, 7:05)	14	0
Titans	2	5:26	C.Davis 4 yd. pass from R.Tannehill (S.Gostkowski kick) (12-75, 6:50)	14	7
Steelers	2	2:50	C.Boswell 38 yd. Field Goal (7-55, 2:36)	17	7
Steelers	2	0:52	D.Johnson 9 yd. pass from B.Roethlisberger (C.Boswell kick) (3-17, 0:43)	24	7
Steelers	3	10:26	C.Boswell 30 yd. Field Goal (7-54, 2:53)	27	7
Titans Titans	3 3	9:36 2:55	A.Brown 73 yd. pass from R.Tannehill (S.Gostkowski kick) (2-75, 0:50) S.Gostkowski 51 yd. Field Goal (43, 0:49)	27 27	14 17
Titans	3 4	10:13	S.Gostkowski 51 yd. Fleid Goai (43, 0:49) D.Henry 1 yd. run (S.Gostkowski kick) (12-70, 5:25)	27 27	24
110110	-7	10.10	2	21	47

2020 TITANS GAME-BY-GAME SCORING

			ECEC ITTARS CALLE DI CALLE SCORING		
Game 7:	Titans @	Bengals, Nov. 1, 2	020		
Team	Qtr	Time	Play Description (Drive Plays-Yards, Time)	Titans	Bengals
Bengals	1	9:48	R.Bullock 33 yd. Field Goal (12-57, 5:12)	0	3
Bengals	2	10:26	S.Perine 1 yd. run (R.Bullock kick) (9-57, 4:59)	0	10
Titans	2	6:04	D.Henry 3 yd. run (S.Gostkowski kick) (10-75, 4:22)	7	10
Bengals	2	0:32	G.Bernard 12 yd. run (R.Bullock kick) (9-73, 5:32)	7	17
Bengals	4	13:55	T.Boyd 7 yd. pass from J.Burrow (R.Bullock kick) (12-86, 5:37)	7	24
Titans	4	11:20	A.Brown 9 yd. pass from R.Tannehill (S.Gostkowski kick) (9-75, 2:35)	14	24
Bengals	4	7:30	G.Bernard 6 yd. pass from J.Burrow (R.Bullock kick) (7-44, 3:50)	14	31
Titans	4	5:56	C.Davis 12 yd. pass from R.Tannehill (pass failed) (6-75, 1:34)	20	31
Game 8:	Bears @	Titans, Nov. 8, 202	0		
Team	Qtr	Time	Play Description (Drive Plays-Yards, Time)	Bears	Titans
Titans	1	4:22	S.Gostkowski 40 yd. Field Goal (8-56, 4:09)	0	3
Titans	2	4:39	A.Brown 40 yd. pass from R.Tannehill (S.Gostkowski kick) (12-91, 6:10)	0	10
Titans	3	4:41	D.King 63 yd. fumble return (S.Gostkowski kick)	0	17
Bears	4	12:30	C.Santos 22 yd. Field Goal (15-63, 7:11)	3	17
Titans	4	8:10	J.Smith 2 yd. pass from R.Tannehill (S.Gostkowski kick) (8-76, 4:20)	3	24
Bears	4	5:06	R.Nall 6 yd. pass from N.Foles (C.Santos kick) (9-75, 3:04)	10 17	24 24
Bears	4	1:04	4 J.Graham 8 yd. pass from N.Foles (C.Santos kick) (8-80, 0:58)	17	24
Game 9: 0	Colts @ T	itans, Nov. 12, 202	0		
Team	Qtr	Time	Play Description (Drive Plays-Yards, Time)	Colts	Titans
Titans	1	11:50	D.Foreman 5 yd. pass from R.Tannehill (S.Gostkowski kick) (6-67, 3:10)	0	7
Colts	1	0:36	R.Blankenship 24 yd. Field Goal (11-69, 4:30)	3	7
Titans	2	11:12	S.Gostkowski 50 yd. Field Goal (8-43, 4:24)	3	10
Colts	2	7:49	N.Hines 13 yd. pass from P.Rivers (R.Blankenship kick) (8-80, 3:23)	10	10
Titans	2	2:54	J.Smith 1 yd. run (S.Gostkowski kick) (9-75, 4:55)	10	17
Colts	2	0:00	R.Blankenship 43 yd. Field Goal (13-51, 2:54)	13	17
Colts	3	2:51	N.Hines 2 yd. run (R.Blankenship kick) (4-27, 1:18)	20	17
Colts	3	1:52	T.Carrie 6 yd. return of blocked punt (R.Blankenship kick)	27	17
Colts	4	9:21	J.Brissett 2 yd. run (R.Blankenship kick) (4-66, 2:50)	34	17
Game 10:	Titans @	Ravens, Nov. 22,	2020		
Team	Qtr	Time	Play Description (Drive Plays-Yards, Time)	Titans	Ravens
Titans	1	8:37	J.Smith 1 yd. pass from R.Tannehill (S.Gostkowski kick) (9-79, 5:16)	7	0
Ravens	1	1:50	J.Tucker 30 yd. Field Goal (13-63, 6:47)	7	3
Ravens	2	11:05	J.Tucker 27 yd. Field Goal (7-13, 3:03)	7	6
Ravens	2	5:17	J.Dobbins 2 yd. run (L.Jackson-J.Dobbins pass) (9-60, 4:08)	7	14
Titans	2	0:48	S.Gostkowski 40 yd. Field Goal (14-53, 4:29)	10	14
Ravens	3	9:34	M.Andrews 31 yd. pass from L.Jackson (J.Tucker kick) (7-74, 3:52)	10	21
Titans	3	5:33	S. Gostkowski 40 yd. Field Goal (8-53, 4:01)	13	21
Titans Titans	4 4	11:12 2:18	S.Gostkowski 22 yd. Field Goal (12-81, 5:34) A.Brown 14 yd. pass from R.Tannehill (R.Tannehill run) (10-90, 5:25)	16 24	21 21
ritario		2.10	7.2515 WH 1 1 ye. page Holl 14. familioniii (14. familioniii 141) (10 50, 0.25)	2.	
		Colts, Nov. 29, 20			
Team Titons	<u>Qtr</u> 1	Time	Play Description (Drive Plays-Yards, Time)	Titans	Colts
Titans Colts	1	9:12 2:34	D.Henry 12 yd. run (S.Gostkowski kick) (10-75, 5:48) T.Burton 11 yd. pass from P.Rivers (R.Blankenship kick) (12-75, 6:38)	7 7	0 7
Titans	1	0:09	A.Brown 69 yd. pass from R.Tannehill (S.Gostkowski kick) (4-75, 2:25)	14	7
Colts	2	12:51	J.Brissett 1 yd. run (R.Blankenship kick) (6-75, 2:18)	14	14
Titans	2	6:15	D.Henry 1 yd. run (S.Gostkowski kick) (8-65, 3:29)	21	14
Titans	2	1:41	D.Henry 11 yd. run (S.Gostkowski kick) (9-86, 2:44)	28	14
Titans	2	0:20	R.Tannehill 1 yd. run (S.Gostkowski kick) (5-44, 0:53)	35	14
Titans	3	0:44	S.Gostkowski 49 yd. Field Goal (8-32, 4:54)	38	14
Colts	4	13:23	J.Brissett 1 yd. run (run failed) (9-75, 2:21)	38	20
Colts	4	2:34	T.Hilton 5 yd. pass from P.Rivers (pass failed) (11-94, 3:21)	38	26
Titans	4	2:29	A.Brown 42 yd. kickoff return (S.Gostkowski kick) (0-0, 0:05)	45	26
Game 12	Browns	@ Titans, Dec. 6, 2	020		
Team Team	Qtr	Time	Play Description (Drive Plays-Yards, Time)	Browns	Titans
Browns	1	10:43	C.Parkey 27 yd. Field Goal (8-66, 4:17)	3	0
Browns	1	3:19	J.Landry 2 yd. pass from B.Mayfield (C.Parkey kick) (9-59, 4:32)	10	0
Browns	2	14:56	K.Lamm 1 yd. pass from B.Mayfield (C.Parkey kick) (6-21, 3:13)	17	0
Titans	2	13:14	C.Davis 17 yd. pass from R.Tannehill (S.Gostkowski kick) (4-74, 1:42)	17	7
Browns	2	13:04	D.Peoples-Jones 75 yd. pass from B.Mayfield (C.Parkey kick) (1-75, 0:10)	24	7
Browns	2	5:46	R.Higgins 17 yd. pass from B.Mayfield (C.Parkey kick) (11-90, 5:38)	31	7
Browns	2	0:55	N.Chubb 1 yd. run (C.Parkey kick) (9-65, 3:22)	38	7
Titans	3	13:52	M.Pruitt 22 yd. pass from R.Tannehill (run failed) (3-75, 1:08)	38	13
Titans	3	9:08	M.Pruitt 3 yd. fumble recovery (R.Tannehill run) (6-61, 2:10)	38	21
Browns	3	5:29	C.Parkey 43 yd. Field Goal (8-50, 3:39)	41	21
Titans	4	1:23	J.McNichols 1 yd. run (S.Gostkowski kick) (15-91, 4:20)	41	28
Titans	4	0:28	C.Batson 8 yd. pass from R.Tannehill (S.Gostkowski kick) (4-13, 0:20)	41	35

2020 TITANS GAME-BY-GAME SCORING

Геат	Qtr	aguars, Dec. 1 Time	Play Description (Drive Plays-Yards, Time)	Titans	Jaguars
itans	1	7:56	A.Brown 37 yd. pass from R.Tannehill (S.Gostkowski kick) (3-57, 1:12)	7	0
aguars	2	3:27	A.Rosas 53 yd. Field Goal (4-5, 0:55)	7	3
tans	2	0:44	D.Henry 36 yd. run (S.Gostkowski kick) (5-75, 2:43)	14	3
itans	2	0:00	S.Gostkowski 53 yd. Field Goal (3-28, 0:09)	17	3
itans	3	12:24	G.Swaim 5 yd. pass from R.Tannehill (S.Gostkowski kick) (5-75, 2:36)	24	3
itans	3	8:48	D.Henry 1 yd. run (S.Gostkowski kick) (6-48, 2:43)	31	3
aguars	3	2:29	K.Cole Sr. 5 yd. pass from G.Minshew II (A.Rosas kick) (11-60, 5:49)	31	10
aguars	3	2.23	K. Sole St. 5 yd. pass from S. Willishew II (A. Kosas Kick) (11-50, 5.45)	01	10
ame 14: eam	: Lions @ T Qtr	itans, Dec. 20, Time	2020 Play Description (Drive Plays-Yards, Time)	Lions	Titans
tans	1	8:40	D.Henry 3 yd. run (S.Gostkowski kick) (12-75, 6:20)	0	7
ions	1	1:34	M.Jones 2 yd. pass from M.Stafford (M.Prater kick) (14-75, 7:06)	7	7
itans	1	1:22	C.Davis 75 yd. pass from R.Tannehill (S.Gostkowski kick) (1-75, 0:12)	7	14
itans	2	9:28	R.Tannehill 17 yd. run (S.Gostkowski kick) (8-93, 3:14)	7	21
ions	2	3:31	R.Tannehill sacked in end zone by R.Okwara for a Safety	9	21
ions	2	1:02	D.Swift 2 yd. run (kick failed, wl) (5-55, 2:29)	15	21
tans	2	0:00	S.Gostkowski 38 yd. Field Goal (8-52, 1:02)	15	24
ions	3	4:09	S.Goskowski 36 yd. Field Goal (6-58, 1:02) M.Prater 53 yd. Field Goal (6-58, 1:49)	18	24
		4.09 14:30			
itans itans	4		R.Tannehill 3 yd. run (D.Henry run) (9-83, 4:39)	18 18	32
itans	4	9:00	A.Brown 2 yd. pass from R.Tannehill (S.Gostkowski kick) (6-34, 3:02)	18	39
ions	4	6:23	D.Swift 6 yd. run (M.Prater kick) (6-60, 2:37) D. Evens 3 yd. pass from P. Tappabill (S. Castkowski kiek) (10, 45, 4:16)	25 25	39 46
itans	4	2:07	D.Evans 3 yd. pass from R.Tannehill (S.Gostkowski kick) (10-45, 4:16)	25	46
		ackers, Dec. 2	•	Titono	Dookoro
eam ackers	Qtr 1	9:55	Play Description (Drive Plays-Yards, Time) D.Adams 5 yd. pass from A.Rodgers (kick failed, wl) (8-60, 5:05)	Titans 0	Packers 6
ackers	2		E.St. Brown 21 yd. pass from A.Rodgers (run failed) (10-80, 5:56)	0	12
		14:54 10:46	- · · · · · · · · · · · · · · · · · · ·	0	
ackers	2		D.Adams 7 yd. pass from A.Rodgers (M.Crosby kick) (6-34, 2:44)	7	19
itans	2	0:37	J.Smith 12 yd. pass from R.Tannehill (S.Gostkowski kick) (10-71, 3:39)		19
itans	3	12:01	R.Tannehill 45 yd. run (S.Gostkowski kick) (5-66, 2:59)	14	19
ackers	3	10:27	D.Adams 8 yd. pass from A.Rodgers (M.Crosby kick) (3-66, 1:34)	14	26
Packers	3	3:35	A.Dillon 30 yd. run (M.Crosby kick) (9-74, 5:48)	14	33
			A.Dillon 7 yd. run (M.Crosby kick) (9-91, 6:03)		40
ackers	4	2:25		14	
ame 16:	: Titans @ T	exans, Jan. 3,	2021		_
Same 16: eam	: Titans @ T Qtr	exans, Jan. 3, Time	2021 Play Description (Drive Plays-Yards, Time)	Titans	Texans
Same 16: eam itans	: Titans @ T Qtr 1	exans, Jan. 3, Time 6:41	2021 Play Description (Drive Plays-Yards, Time) S.Sloman 47 yd. Field Goal (4-2, 0:55)	Titans 3	0
ame 16: eam itans exans	: Titans @ T Qtr 1 1	exans, Jan. 3, Time 6:41 1:42	2021 Play Description (Drive Plays-Yards, Time) S.Sloman 47 yd. Field Goal (4-2, 0:55) K.Fairbairn 24 yd. Field Goal (11-72, 4:59)	Titans 3 3	0 3
iame 16: eam itans exans itans	Titans @ To Qtr 1 1 2	exans, Jan. 3, <u>Time</u> 6:41 1:42 14:51	2021 Play Description (Drive Plays-Yards, Time) S.Sloman 47 yd. Field Goal (4-2, 0:55) K.Fairbairn 24 yd. Field Goal (11-72, 4:59) D.Henry 52 yd. run (S.Sloman kick) (4-75, 1:51)	Titans 3 3 10	0 3 3
eame 16: eam itans exans itans exans	2 Titans @ T Qtr 1 1 2 2	exans, Jan. 3, <u>Time</u> 6:41 1:42 14:51 8:15	2021 Play Description (Drive Plays-Yards, Time) S.Sloman 47 yd. Field Goal (4-2, 0:55) K.Fairbairn 24 yd. Field Goal (11-72, 4:59) D.Henry 52 yd. run (S.Sloman kick) (4-75, 1:51) K.Fairbairn 43 yd. Field Goal (11-51, 6:36)	Titans 3 3 10 10	0 3 3 6
eame 16: eam itans exans itans exans itans	1 1 2 2 2 2	exans, Jan. 3, <u>Time</u> 6:41 1:42 14:51 8:15 4:29	2021 Play Description (Drive Plays-Yards, Time) S.Sloman 47 yd. Field Goal (4-2, 0:55) K.Fairbairn 24 yd. Field Goal (11-72, 4:59) D.Henry 52 yd. run (S.Sloman kick) (4-75, 1:51) K.Fairbairn 43 yd. Field Goal (11-51, 6:36) A.Brown 4 yd. pass from R.Tannehill (S.Sloman kick) (7-75, 3:46)	Titans 3 3 10 10 17	0 3 3 6 6
Game 16: eam itans exans itans exans itans exans	1 1 2 2 2 2 2	6:41 1:42 14:51 8:15 4:29 0:10	Play Description (Drive Plays-Yards, Time) S.Sloman 47 yd. Field Goal (4-2, 0:55) K.Fairbairn 24 yd. Field Goal (11-72, 4:59) D.Henry 52 yd. run (S.Sloman kick) (4-75, 1:51) K.Fairbairn 43 yd. Field Goal (11-51, 6:36) A.Brown 4 yd. pass from R.Tannehill (S.Sloman kick) (7-75, 3:46) K.Fairbairn 28 yd. Field Goal (12-50, 4:19)	Titans 3 3 10 10 17 17	0 3 3 6 6 9
tame 16: eam itans exans itans exans itans exans	: Titans @ T Qtr 1 1 2 2 2 2 2 3	exans, Jan. 3, <u>Time</u> 6:41 1:42 14:51 8:15 4:29	2021 Play Description (Drive Plays-Yards, Time) S.Sloman 47 yd. Field Goal (4-2, 0:55) K.Fairbairn 24 yd. Field Goal (11-72, 4:59) D.Henry 52 yd. run (S.Sloman kick) (4-75, 1:51) K.Fairbairn 43 yd. Field Goal (11-51, 6:36) A.Brown 4 yd. pass from R.Tannehill (S.Sloman kick) (7-75, 3:46) K.Fairbairn 28 yd. Field Goal (12-50, 4:19) D.Henry 6 yd. run (S.Sloman kick) (10-75, 5:07)	Titans 3 3 10 10 17 17 24	0 3 3 6 6 9
itame 16: eam itans exans itans exans itans exans itans	: Titans @ T Qtr 1 1 2 2 2 2 2 3 3	exans, Jan. 3, <u>Time</u> 6:41 1:42 14:51 8:15 4:29 0:10 9:53 8:08	Play Description (Drive Plays-Yards, Time) S.Sloman 47 yd. Field Goal (4-2, 0:55) K.Fairbairn 24 yd. Field Goal (11-72, 4:59) D.Henry 52 yd. run (S.Sloman kick) (4-75, 1:51) K.Fairbairn 43 yd. Field Goal (11-51, 6:36) A.Brown 4 yd. pass from R.Tannehill (S.Sloman kick) (7-75, 3:46) K.Fairbairn 28 yd. Field Goal (12-50, 4:19) D.Henry 6 yd. run (S.Sloman kick) (10-75, 5:07) B.Cooks 38 yd. pass from D.Watson (kick failed, wr) (4-75, 1:45)	Titans 3 3 10 10 17 17 24 24	0 3 3 6 6 9 9
dame 16: eam itans exans itans exans itans exans itans exans itans exans	: Titans @ T Qtr 1 1 2 2 2 2 2 3 3 3	exans, Jan. 3, <u>Time</u> 6:41 1:42 14:51 8:15 4:29 0:10 9:53 8:08 4:29	2021 Play Description (Drive Plays-Yards, Time) S.Sloman 47 yd. Field Goal (4-2, 0:55) K.Fairbairn 24 yd. Field Goal (11-72, 4:59) D.Henry 52 yd. run (S.Sloman kick) (4-75, 1:51) K.Fairbairn 43 yd. Field Goal (11-51, 6:36) A.Brown 4 yd. pass from R.Tannehill (S.Sloman kick) (7-75, 3:46) K.Fairbairn 28 yd. Field Goal (12-50, 4:19) D.Henry 6 yd. run (S.Sloman kick) (10-75, 5:07)	Titans 3 3 10 10 17 17 24 24 31	0 3 3 6 6 9 9 15
dame 16: eam itans exans itans exans itans exans itans exans itans	: Titans @ T Qtr 1 1 2 2 2 2 2 3 3	exans, Jan. 3, <u>Time</u> 6:41 1:42 14:51 8:15 4:29 0:10 9:53 8:08	Play Description (Drive Plays-Yards, Time) S.Sloman 47 yd. Field Goal (4-2, 0:55) K.Fairbairn 24 yd. Field Goal (11-72, 4:59) D.Henry 52 yd. run (S.Sloman kick) (4-75, 1:51) K.Fairbairn 43 yd. Field Goal (11-51, 6:36) A.Brown 4 yd. pass from R.Tannehill (S.Sloman kick) (7-75, 3:46) K.Fairbairn 28 yd. Field Goal (12-50, 4:19) D.Henry 6 yd. run (S.Sloman kick) (10-75, 5:07) B.Cooks 38 yd. pass from D.Watson (kick failed, wr) (4-75, 1:45)	Titans 3 3 10 10 17 17 24 24	0 3 3 6 6 9 9 15 15 21
itans exans exans exans	: Titans @ T Qtr 1 1 2 2 2 2 2 3 3 3	exans, Jan. 3, <u>Time</u> 6:41 1:42 14:51 8:15 4:29 0:10 9:53 8:08 4:29	Play Description (Drive Plays-Yards, Time) S.Sloman 47 yd. Field Goal (4-2, 0:55) K.Fairbairn 24 yd. Field Goal (11-72, 4:59) D.Henry 52 yd. run (S.Sloman kick) (4-75, 1:51) K.Fairbairn 43 yd. Field Goal (11-51, 6:36) A.Brown 4 yd. pass from R.Tannehill (S.Sloman kick) (7-75, 3:46) K.Fairbairn 28 yd. Field Goal (12-50, 4:19) D.Henry 6 yd. run (S.Sloman kick) (10-75, 5:07) B.Cooks 38 yd. pass from D.Watson (kick failed, wr) (4-75, 1:45) R.Tannehill 5 yd. run (S.Sloman kick) (8-77, 3:39)	Titans 3 3 10 10 17 17 24 24 31	0 3 3 6 6 9 9 15
itans exans itans exans itans exans itans exans itans exans itans exans exans exans	: Titans @ T Qtr 1 1 2 2 2 2 2 3 3 3 3	exans, Jan. 3, <u>Time</u> 6:41 1:42 14:51 8:15 4:29 0:10 9:53 8:08 4:29 2:59	Play Description (Drive Plays-Yards, Time) S.Sloman 47 yd. Field Goal (4-2, 0:55) K.Fairbairn 24 yd. Field Goal (11-72, 4:59) D.Henry 52 yd. run (S.Sloman kick) (4-75, 1:51) K.Fairbairn 43 yd. Field Goal (11-51, 6:36) A.Brown 4 yd. pass from R.Tannehill (S.Sloman kick) (7-75, 3:46) K.Fairbairn 28 yd. Field Goal (12-50, 4:19) D.Henry 6 yd. run (S.Sloman kick) (10-75, 5:07) B.Cooks 38 yd. pass from D.Watson (kick failed, wr) (4-75, 1:45) R.Tannehill 5 yd. run (S.Sloman kick) (8-77, 3:39) B.Cooks 20 yd. pass from D.Watson (pass failed) (3-65, 1:30)	Titans 3 3 10 10 17 17 24 24 31 31	0 3 3 6 6 9 9 15 15 21
itans exans itans exans itans exans itans exans itans exans itans exans exans exans exans	: Titans @ T Qtr 1 1 2 2 2 2 2 3 3 3 3 3	exans, Jan. 3, <u>Time</u> 6:41 1:42 14:51 8:15 4:29 0:10 9:53 8:08 4:29 2:59 1:20	Play Description (Drive Plays-Yards, Time) S.Sloman 47 yd. Field Goal (4-2, 0:55) K.Fairbairn 24 yd. Field Goal (11-72, 4:59) D.Henry 52 yd. run (S.Sloman kick) (4-75, 1:51) K.Fairbairn 43 yd. Field Goal (11-51, 6:36) A.Brown 4 yd. pass from R.Tannehill (S.Sloman kick) (7-75, 3:46) K.Fairbairn 28 yd. Field Goal (12-50, 4:19) D.Henry 6 yd. run (S.Sloman kick) (10-75, 5:07) B.Cooks 38 yd. pass from D.Watson (kick failed, wr) (4-75, 1:45) R.Tannehill 5 yd. run (S.Sloman kick) (8-77, 3:39) B.Cooks 20 yd. pass from D.Watson (pass failed) (3-65, 1:30) D.Johnson 1 yd. run (K.Fairbairn kick) (3-28, 1:32) P.Brown 7 yd. pass from D.Watson (K.Fairbairn kick) (6-52, 2:59) R.Tannehill 5 yd. run (S.Sloman kick) (19-75, 8:32)	Titans 3 3 10 10 17 17 24 24 31 31 31	0 3 3 6 6 9 9 15 15 21 28
itans exans itans	: Titans @ T Qtr 1 1 2 2 2 2 2 3 3 3 3 3	exans, Jan. 3, <u>Time</u> 6:41 1:42 14:51 8:15 4:29 0:10 9:53 8:08 4:29 2:59 1:20 10:14	Play Description (Drive Plays-Yards, Time) S.Sloman 47 yd. Field Goal (4-2, 0:55) K.Fairbairn 24 yd. Field Goal (11-72, 4:59) D.Henry 52 yd. run (S.Sloman kick) (4-75, 1:51) K.Fairbairn 43 yd. Field Goal (11-51, 6:36) A.Brown 4 yd. pass from R.Tannehill (S.Sloman kick) (7-75, 3:46) K.Fairbairn 28 yd. Field Goal (12-50, 4:19) D.Henry 6 yd. run (S.Sloman kick) (10-75, 5:07) B.Cooks 38 yd. pass from D.Watson (kick failed, wr) (4-75, 1:45) R.Tannehill 5 yd. run (S.Sloman kick) (8-77, 3:39) B.Cooks 20 yd. pass from D.Watson (pass failed) (3-65, 1:30) D.Johnson 1 yd. run (K.Fairbairn kick) (3-28, 1:32) P.Brown 7 yd. pass from D.Watson (K.Fairbairn kick) (6-52, 2:59)	Titans 3 3 10 10 17 17 24 24 31 31 31	0 3 3 6 6 9 9 15 15 21 28 35
Packers Packer	: Titans @ T Qtr 1 1 2 2 2 2 2 3 3 3 3 3 4 4	exans, Jan. 3, Time 6:41 1:42 14:51 8:15 4:29 0:10 9:53 8:08 4:29 2:59 1:20 10:14 1:42	Play Description (Drive Plays-Yards, Time) S.Sloman 47 yd. Field Goal (4-2, 0:55) K.Fairbairn 24 yd. Field Goal (11-72, 4:59) D.Henry 52 yd. run (S.Sloman kick) (4-75, 1:51) K.Fairbairn 43 yd. Field Goal (11-51, 6:36) A.Brown 4 yd. pass from R.Tannehill (S.Sloman kick) (7-75, 3:46) K.Fairbairn 28 yd. Field Goal (12-50, 4:19) D.Henry 6 yd. run (S.Sloman kick) (10-75, 5:07) B.Cooks 38 yd. pass from D.Watson (kick failed, wr) (4-75, 1:45) R.Tannehill 5 yd. run (S.Sloman kick) (8-77, 3:39) B.Cooks 20 yd. pass from D.Watson (pass failed) (3-65, 1:30) D.Johnson 1 yd. run (K.Fairbairn kick) (3-28, 1:32) P.Brown 7 yd. pass from D.Watson (K.Fairbairn kick) (6-52, 2:59) R.Tannehill 5 yd. run (S.Sloman kick) (19-75, 8:32)	Titans 3 3 10 10 10 17 17 24 24 31 31 31 31 31	0 3 3 6 6 9 9 15 15 21 28 35 35
itans exans exans exans exans exans exans exans exans exans itans	: Titans @ T Qtr 1 1 2 2 2 2 2 2 3 3 3 3 3 4 4 4 4	exans, Jan. 3, Time 6:41 1:42 14:51 8:15 4:29 0:10 9:53 8:08 4:29 2:59 1:20 10:14 1:42 0:18	Play Description (Drive Plays-Yards, Time) S.Sloman 47 yd. Field Goal (4-2, 0:55) K.Fairbairn 24 yd. Field Goal (11-72, 4:59) D.Henry 52 yd. run (S.Sloman kick) (4-75, 1:51) K.Fairbairn 43 yd. Field Goal (11-51, 6:36) A.Brown 4 yd. pass from R.Tannehill (S.Sloman kick) (7-75, 3:46) K.Fairbairn 28 yd. Field Goal (12-50, 4:19) D.Henry 6 yd. run (S.Sloman kick) (10-75, 5:07) B.Cooks 38 yd. pass from D.Watson (kick failed, wr) (4-75, 1:45) R.Tannehill 5 yd. run (S.Sloman kick) (8-77, 3:39) B.Cooks 20 yd. pass from D.Watson (pass failed) (3-65, 1:30) D.Johnson 1 yd. run (K.Fairbairn kick) (3-28, 1:32) P.Brown 7 yd. pass from D.Watson (K.Fairbairn kick) (6-52, 2:59) R.Tannehill 5 yd. run (S.Sloman kick) (19-75, 8:32) K.Fairbairn 51 yd. Field Goal (8-58, 1:24) S.Sloman 37 yd. Field Goal (3-56, 0:18)	Titans 3 3 10 10 10 17 17 24 24 31 31 31 31 38 38	0 3 3 6 6 9 9 15 15 21 28 35 35 38
itans exans exans exans itans exans exans exans exans exans litans	: Titans @ T Qtr 1 1 2 2 2 2 2 2 3 3 3 3 3 4 4 4 4	exans, Jan. 3, Time 6:41 1:42 14:51 8:15 4:29 0:10 9:53 8:08 4:29 2:59 1:20 10:14 1:42 0:18 0:00	Play Description (Drive Plays-Yards, Time) S.Sloman 47 yd. Field Goal (4-2, 0:55) K.Fairbairn 24 yd. Field Goal (11-72, 4:59) D.Henry 52 yd. run (S.Sloman kick) (4-75, 1:51) K.Fairbairn 43 yd. Field Goal (11-51, 6:36) A.Brown 4 yd. pass from R.Tannehill (S.Sloman kick) (7-75, 3:46) K.Fairbairn 28 yd. Field Goal (12-50, 4:19) D.Henry 6 yd. run (S.Sloman kick) (10-75, 5:07) B.Cooks 38 yd. pass from D.Watson (kick failed, wr) (4-75, 1:45) R.Tannehill 5 yd. run (S.Sloman kick) (8-77, 3:39) B.Cooks 20 yd. pass from D.Watson (pass failed) (3-65, 1:30) D.Johnson 1 yd. run (K.Fairbairn kick) (3-28, 1:32) P.Brown 7 yd. pass from D.Watson (K.Fairbairn kick) (6-52, 2:59) R.Tannehill 5 yd. run (S.Sloman kick) (19-75, 8:32) K.Fairbairn 51 yd. Field Goal (8-58, 1:24) S.Sloman 37 yd. Field Goal (3-56, 0:18)	Titans 3 3 10 10 10 17 17 24 24 31 31 31 31 38 38	0 3 3 6 6 9 9 15 15 21 28 35 35 38
eame 16: eam itans exans itans exans itans exans itans exans exans exans exans exans exans exans	1 1 1 2 2 2 2 2 3 3 3 3 3 4 4 4 4 4 4 4 4 4 4	exans, Jan. 3, Time 6:41 1:42 14:51 8:15 4:29 0:10 9:53 8:08 4:29 2:59 1:20 10:14 1:42 0:18 0:00 ens @ Titans,	Play Description (Drive Plays-Yards, Time) S.Sloman 47 yd. Field Goal (4-2, 0:55) K.Fairbairn 24 yd. Field Goal (11-72, 4:59) D.Henry 52 yd. run (S.Sloman kick) (4-75, 1:51) K.Fairbairn 43 yd. Field Goal (11-51, 6:36) A.Brown 4 yd. pass from R.Tannehill (S.Sloman kick) (7-75, 3:46) K.Fairbairn 28 yd. Field Goal (12-50, 4:19) D.Henry 6 yd. run (S.Sloman kick) (10-75, 5:07) B.Cooks 38 yd. pass from D.Watson (kick failed, wr) (4-75, 1:45) R.Tannehill 5 yd. run (S.Sloman kick) (8-77, 3:39) B.Cooks 20 yd. pass from D.Watson (pass failed) (3-65, 1:30) D.Johnson 1 yd. run (K.Fairbairn kick) (3-28, 1:32) P.Brown 7 yd. pass from D.Watson (K.Fairbairn kick) (6-52, 2:59) R.Tannehill 5 yd. run (S.Sloman kick) (19-75, 8:32) K.Fairbairn 51 yd. Field Goal (8-58, 1:24) S.Sloman 37 yd. Field Goal (3-56, 0:18)	Titans 3 3 10 10 17 17 24 24 31 31 31 31 31 31 38 38 41	0 3 3 6 6 9 9 15 15 21 28 35 35 38
itans exans exans exans exans exans exans	1 1 1 2 2 2 2 2 3 3 3 3 4 4 4 4 4 4 4 4 4 4 4	exans, Jan. 3, Time 6:41 1:42 14:51 8:15 4:29 0:10 9:53 8:08 4:29 2:59 1:20 10:14 1:42 0:18 0:00 ens @ Titans, Time	Play Description (Drive Plays-Yards, Time) S.Sloman 47 yd. Field Goal (4-2, 0:55) K.Fairbairn 24 yd. Field Goal (11-72, 4:59) D.Henry 52 yd. run (S.Sloman kick) (4-75, 1:51) K.Fairbairn 43 yd. Field Goal (11-51, 6:36) A.Brown 4 yd. pass from R.Tannehill (S.Sloman kick) (7-75, 3:46) K.Fairbairn 28 yd. Field Goal (12-50, 4:19) D.Henry 6 yd. run (S.Sloman kick) (10-75, 5:07) B.Cooks 38 yd. pass from D.Watson (kick failed, wr) (4-75, 1:45) R.Tannehill 5 yd. run (S.Sloman kick) (8-77, 3:39) B.Cooks 20 yd. pass from D.Watson (pass failed) (3-65, 1:30) D.Johnson 1 yd. run (K.Fairbairn kick) (3-28, 1:32) P.Brown 7 yd. pass from D.Watson (K.Fairbairn kick) (6-52, 2:59) R.Tannehill 5 yd. run (S.Sloman kick) (19-75, 8:32) K.Fairbairn 51 yd. Field Goal (8-58, 1:24) S.Sloman 37 yd. Field Goal (3-56, 0:18) Jan. 10, 2021 Play Description (Drive Plays-Yards, Time)	Titans 3 3 10 10 17 17 24 24 31 31 31 31 31 41 Ravens	0 3 3 6 6 9 9 15 15 21 28 35 35 38 38
itans exans exans itans exans exans itans exans itans	1 1 1 2 2 2 2 2 3 3 3 3 4 4 4 4 4 4 4 4 4 4 4	exans, Jan. 3, Time 6:41 1:42 14:51 8:15 4:29 0:10 9:53 8:08 4:29 2:59 1:20 10:14 1:42 0:18 0:00 ens @ Titans, Time 5:39	Play Description (Drive Plays-Yards, Time) S.Sloman 47 yd. Field Goal (4-2, 0:55) K.Fairbairn 24 yd. Field Goal (11-72, 4:59) D.Henry 52 yd. run (S.Sloman kick) (4-75, 1:51) K.Fairbairn 43 yd. Field Goal (11-51, 6:36) A.Brown 4 yd. pass from R.Tannehill (S.Sloman kick) (7-75, 3:46) K.Fairbairn 28 yd. Field Goal (12-50, 4:19) D.Henry 6 yd. run (S.Sloman kick) (10-75, 5:07) B.Cooks 38 yd. pass from D.Watson (kick failed, wr) (4-75, 1:45) R.Tannehill 5 yd. run (S.Sloman kick) (8-77, 3:39) B.Cooks 20 yd. pass from D.Watson (pass failed) (3-65, 1:30) D.Johnson 1 yd. run (K.Fairbairn kick) (3-28, 1:32) P.Brown 7 yd. pass from D.Watson (K.Fairbairn kick) (6-52, 2:59) R.Tannehill 5 yd. run (S.Sloman kick) (19-75, 8:32) K.Fairbairn 51 yd. Field Goal (8-58, 1:24) S.Sloman 37 yd. Field Goal (3-56, 0:18) Jan. 10, 2021 Play Description (Drive Plays-Yards, Time) A.Brown 10 yd. pass from R.Tannehill (S.Gostkowski kick) (10-70, 6:11)	Titans 3 3 10 10 17 17 24 24 31 31 31 31 41 38 38 41 Ravens	0 3 3 6 6 9 9 15 15 21 28 35 35 38 38
itans exans exans itans	: Titans @ T Qtr 1 1 2 2 2 2 2 3 3 3 3 4 4 4 4 4 4 4 4 7 1 1 1 2 2 2 2 2 1 3 3 3 3 4 4 4 4 4 4 1 1 1 1 1 1 1 1 1	exans, Jan. 3, Time 6:41 1:42 14:51 8:15 4:29 0:10 9:53 8:08 4:29 2:59 1:20 10:14 1:42 0:18 0:00 ens @ Titans, Time 5:39 1:38 9:59	Play Description (Drive Plays-Yards, Time) S.Sloman 47 yd. Field Goal (4-2, 0:55) K.Fairbairn 24 yd. Field Goal (11-72, 4:59) D.Henry 52 yd. run (S.Sloman kick) (4-75, 1:51) K.Fairbairn 43 yd. Field Goal (11-51, 6:36) A.Brown 4 yd. pass from R.Tannehill (S.Sloman kick) (7-75, 3:46) K.Fairbairn 28 yd. Field Goal (12-50, 4:19) D.Henry 6 yd. run (S.Sloman kick) (10-75, 5:07) B.Cooks 38 yd. pass from D.Watson (kick failed, wr) (4-75, 1:45) R.Tannehill 5 yd. run (S.Sloman kick) (8-77, 3:39) B.Cooks 20 yd. pass from D.Watson (pass failed) (3-65, 1:30) D.Johnson 1 yd. run (K.Fairbairn kick) (3-28, 1:32) P.Brown 7 yd. pass from D.Watson (K.Fairbairn kick) (6-52, 2:59) R.Tannehill 5 yd. run (S.Sloman kick) (19-75, 8:32) K.Fairbairn 51 yd. Field Goal (8-58, 1:24) S.Sloman 37 yd. Field Goal (3-56, 0:18) Jan. 10, 2021 Play Description (Drive Plays-Yards, Time) A.Brown 10 yd. pass from R.Tannehill (S.Gostkowski kick) (10-70, 6:11) S.Gostkowski 45 yd. Field Goal (7-45, 2:42) J.Tucker 33 yd. Field Goal (12-60, 6:39)	Titans 3 3 10 10 17 17 24 24 31 31 31 31 31 31 31 38 38 41 Ravens 0 0 3	0 3 3 6 6 9 9 15 15 21 28 35 35 38 38 Titans 7 10
itans exans exans itans exans exans itans exans	: Titans @ T Qtr 1 1 2 2 2 2 3 3 3 3 4 4 4 4 4 4 4 1 1 1 2 2 2 2 2 1 3 3 3 3 3 4 4 4 4 4 1 1 1 1 1 1 1 1 1	exans, Jan. 3, Time 6:41 1:42 14:51 8:15 4:29 0:10 9:53 8:08 4:29 2:59 1:20 10:14 1:42 0:18 0:00 ens @ Titans, Time 5:39 1:38 9:59 2:32	Play Description (Drive Plays-Yards, Time) S.Sloman 47 yd. Field Goal (4-2, 0:55) K.Fairbairn 24 yd. Field Goal (11-72, 4:59) D.Henry 52 yd. run (S.Sloman kick) (4-75, 1:51) K.Fairbairn 43 yd. Field Goal (11-51, 6:36) A.Brown 4 yd. pass from R.Tannehill (S.Sloman kick) (7-75, 3:46) K.Fairbairn 28 yd. Field Goal (12-50, 4:19) D.Henry 6 yd. run (S.Sloman kick) (10-75, 5:07) B.Cooks 38 yd. pass from D.Watson (kick failed, wr) (4-75, 1:45) R.Tannehill 5 yd. run (S.Sloman kick) (8-77, 3:39) B.Cooks 20 yd. pass from D.Watson (pass failed) (3-65, 1:30) D.Johnson 1 yd. run (K.Fairbairn kick) (3-28, 1:32) P.Brown 7 yd. pass from D.Watson (K.Fairbairn kick) (6-52, 2:59) R.Tannehill 5 yd. run (S.Sloman kick) (19-75, 8:32) K.Fairbairn 51 yd. Field Goal (8-58, 1:24) S.Sloman 37 yd. Field Goal (3-56, 0:18) Jan. 10, 2021 Play Description (Drive Plays-Yards, Time) A.Brown 10 yd. pass from R.Tannehill (S.Gostkowski kick) (10-70, 6:11) S.Gostkowski 45 yd. Field Goal (7-45, 2:42) J.Tucker 33 yd. Field Goal (12-60, 6:39) L.Jackson 48 yd. run (J.Tucker kick) (7-82, 4:03)	Titans 3 3 10 10 10 17 17 24 24 31 31 31 31 31 31 31 31 38 38 41 Ravens 0 0 3 10	0 3 3 6 6 9 9 15 15 21 28 35 35 38 38 38
itans exans exans itans	: Titans @ T Qtr 1 1 2 2 2 2 2 3 3 3 3 4 4 4 4 4 4 4 4 7 1 1 1 2 2 2 2 2 1 3 3 3 3 4 4 4 4 4 4 1 1 1 1 1 1 1 1 1	exans, Jan. 3, Time 6:41 1:42 14:51 8:15 4:29 0:10 9:53 8:08 4:29 2:59 1:20 10:14 1:42 0:18 0:00 ens @ Titans, Time 5:39 1:38 9:59	Play Description (Drive Plays-Yards, Time) S.Sloman 47 yd. Field Goal (4-2, 0:55) K.Fairbairn 24 yd. Field Goal (11-72, 4:59) D.Henry 52 yd. run (S.Sloman kick) (4-75, 1:51) K.Fairbairn 43 yd. Field Goal (11-51, 6:36) A.Brown 4 yd. pass from R.Tannehill (S.Sloman kick) (7-75, 3:46) K.Fairbairn 28 yd. Field Goal (12-50, 4:19) D.Henry 6 yd. run (S.Sloman kick) (10-75, 5:07) B.Cooks 38 yd. pass from D.Watson (kick failed, wr) (4-75, 1:45) R.Tannehill 5 yd. run (S.Sloman kick) (8-77, 3:39) B.Cooks 20 yd. pass from D.Watson (pass failed) (3-65, 1:30) D.Johnson 1 yd. run (K.Fairbairn kick) (3-28, 1:32) P.Brown 7 yd. pass from D.Watson (K.Fairbairn kick) (6-52, 2:59) R.Tannehill 5 yd. run (S.Sloman kick) (19-75, 8:32) K.Fairbairn 51 yd. Field Goal (8-58, 1:24) S.Sloman 37 yd. Field Goal (3-56, 0:18) Jan. 10, 2021 Play Description (Drive Plays-Yards, Time) A.Brown 10 yd. pass from R.Tannehill (S.Gostkowski kick) (10-70, 6:11) S.Gostkowski 45 yd. Field Goal (7-45, 2:42) J.Tucker 33 yd. Field Goal (12-60, 6:39)	Titans 3 3 10 10 17 17 24 24 31 31 31 31 31 31 31 38 38 41 Ravens 0 0 3	0 3 3 6 6 9 9 15 15 21 28 35 35 38 38 Titans 7 10

2020 TITANS GAME-BY-GAME SUMMARIES



Week 1: Titans 16, Broncos 14 Monday, Sept. 14, 2020 • 8:20 p.m. MT • Empower Field at Mile High



GAME RECAP

In Week 1 of the 2020 NFL season, the Titans traveled to Denver to take on the Broncos on Monday Night Football. Tennessee won by a score of 16-14.

Denver got on the board first with a 10-play, 63-yard scoring drive. Broncos RB **Melvin Gordon III** and QB **Drew Lock** each rushed for a first down, and Lock tossed a 12-yard pass to Broncos WR **Jerry Jeudy** to help move the chains. Ultimately, Lock connected with Broncos TE **Noah Fant** for a nine-yard score and an early 7-0 lead.

In the second quarter at the Denver 21-yard line, Lock tossed a two-yard pass to Gordon III, but S **Kevin Byard** forced a fumble and the ball was recovered by DL **Jeffery Simmons**. Tennessee took possession and capitalized on the turnover. RB **Derrick Henry** contributed 13 yard on the ground as QB **Ryan Tannehill** hit TE **MyCole Pruitt** for a one-yard touchdown to tie the game, 7-7.

On the ensuing Denver drive, the Broncos drove into Titans territory but were denied a score. On first-and-goal at the Tennessee two-yard line, Broncos RB **Phillip Lindsay** gained one yard on the ground, but Denver was stopped on the following three downs. On fourth down, Lock tossed a shovel pass to Broncos TE **Jake Butt**, who was taken down by Simmons and DL **DaQuan Jones** for no gain to preserve the score.

In the second half, the Titans took the lead with a 15-play, 82-yard scoring drive. Tannehill completed two first-down passes to WR Corey Davis, one to WR Adam Humphries, and Henry added one rushing first down before Tannehill threw a one-yard touchdown pass to TE Jonnu Smith. The extra point attempt was no good as the Titans pulled ahead, 13-7. The Broncos responded on the ensuing possession with a scoring drive of their own. Gordon III rushed for a gain of 25, and Jeudy contributed a 21-yard reception before Gordon ran in a one-yard score as the Broncos retook the lead, 14-13.

Late in the fourth quarter, the Titans offense moved efficiently down the field for an 83-yard scoring drive that took 2:48 to complete. With 17 seconds remaining in regulation, K Stephen Gostkowski tacked on a 25-yard field goal to put the Titans ahead, 16-14. Tennessee's defense preserved the score and the Titans opened up the season with a primetime victory.

SCORING					
	1	2	3	4	Final
Tennessee	0	7	0	9	16
Denver	7	0	0	7	14

TEAM	SCORING PLAY	TIME
Broncos	N.Fant 9 yd. pass from D.Lock (B.McManus kick)	1-0:26
Titans	M.Pruitt 1 yd. pass from R.Tannehill (S.Gostkowski kick)	2-9:21
Titans	J.Smith 1 yd. pass from R.Tannehill (kick failed, wl)	4-13:49
Broncos	M.Gordon 1 yd. run (B.McManus kick)	4-9:08
Titans	S.Gostkowski 25 yd. Field Goal	4-0:17

Missed FGs: S. Gostkowski 47WR, 44B, 42WL

Attendance: 0 Time of Game: 3:06

Weather: 79°, Mostly Clear, Wind SE 10 mph

Referee: Scott Novak



TEAM STATISTICS

	Titans	Broncos
TOTAL FIRST DOWNS	26	19
THIRD DOWN EFFICIENCY	7-16-44%	3-9-33%
FOURTH DOWN EFFICIENCY	1-1-100%	0-1-0%
TOTAL NET YARDS	377	323
Plays - Avg.	78-4.8	59-5.5
NET YARDS RUSHING	130	107
Rushes - Avg.	34-3.8	26-4.1
NET YARDS PASSING	247	216
Sacks - Yards Lost	1-2	0-0
PASS ATT-COMP-INT	43-29-0	33-22-0
PUNTS - Avg.	4-51.0	5-46.4
Net Punting Average	47.0	42.6
PUNT RETURNS - Yards	3-19	2-16
KICKOFF RETURNS - Yards	1-19	0-0
INTERCEPTIONS - Yards	0-0	0-0
PENALTIES Number and Yards	5-37	5-56
FUMBLES - Lost	0-0	4-1
TOUCHDOWNS	2	2
EXTRA POINTS Made-Attempts	1-2	2-2
RED ZONE EFFICIENCY	2-3-67%	2-3-67%
GOAL TO GO EFFICIENCY	2-2-100%	1-2-50%
SAFETIES	0	0
GIVEAWAYS	0	1
TAKEAWAYS	1	0
TIME OF POSSESSION	32:40	27:20

TITA	NS S	STARTERS				BRC	ONC	OS STARTERS	3		
OFF	ENS	E	DEFE	NSE		OFF	ENS	E	DEFE	NSE	
WR	84	C.Davis	DB	35	C.Jackson	LT	72	G.Bolles	DE	96	S.Harris
TE	81	J.Smith	NT	90	D.Jones	LG	66	D.Risner	NT	98	M.Purcell
LT	77	T.Lewan	DT	98	J.Simmons	С	79	L.Cushenberry	/DE	99	J.Casey
RT	76	R.Saffold	OLB	99	J.Clowney	RG	61	G.Glasgow	SLB	97	J.Attaochu
С	60	B.Jones	ILB	54	R.Evans	RT	68	E.Wilkinson	WLB	55	B.Chubb
RG	64	N.Davis	ILB	55	J.Brown	TE	87	N.Fant	ILB	45	A.Johnson
RT	71	D.Kelly	OLB	58	H.Landry	WR	81	T.Patrick	ILB	47	J.Jewell
TE	85	M.Pruitt	CB	33	J.Joseph	RB	25	M.Gordon	LCB	21	A.Bouye
WR	11	A.Brown	SS	24	K.Vaccaro	QB	3	D.Lock	RCB	29	B.Callahan
QB	17	R.Tannehill	FS	31	K.Byard	WR	17	D.Hamilton	SS	22	K.Jackson
RB	22	D.Henry	CB	21	M.Butler	RB	30	P.Lindsay	FS	31	J.Simmons

RB 22 D.He	enry			l.Butler				
TITAN	S INDIV	IDUAL S	TATIS	TICS				
Rushing	Att	Yds	Avg	Lg	TD			
D.Henry	31	116	3.7	13	0			
R.Tannehill	3	14	4.7	11	0			
Total	34	130	3.8	13	0			
Passing	Att Cn	np Yds	TD	Lg IN	Rt			
R.Tannehill		29 249	2		97.9			
Total	43	29 249	2	23 0	97.9			
Receiving	No	Yds	Avg	Lg	TD			
C.Davis	7	101	14.4	23	0			
A.Humphries	6	47	7.8	10	0			
A.Brown	5	39	7.8	12	0			
J.Smith	4	36	9.0	22	1			
D.Henry	3	15	5.0	6	0			
A.Firkser	2	5	2.5	6	0			
K.Blasingame	1	5	5.0	5	0			
M.Pruitt	1	1	1.0	1	1			
Total	29	249	8.6	23	2			
Interceptions	No	Yds	Avg	Lg	TD			
None								
Leading Tack	ers (Pre	ess Box	Totals	:)				
	Leading Tacklers (Press Box Totals) K. Byard 9-8-1; K. Vaccaro 6-5-1; J. Brown 5-3-2							
Sacks: None								

FF: K. Byard 1; J. Kalu 1 FR: J. Simmons 1

BRONCOS INDIVIDUAL STATISTICS

Rushing	Att	Yds	Avg	Lg	TD
M.Gordon	15	78	5.2	25	1
P.Lindsay	7	24	3.4	10	0
D.Lock	3	5	1.7	3	0
R.Freeman	1	0	0.0	0	0
Total	26	107	4.1	25	1
Passing	Att Cmn	2hY	TD I	a IN	Rt

Passing	Att	Cmp	Yds	TD	Lg	IN	Rt
D.Lock	33	22	216	1	31	0	95.0
Total	33	22	216	1	31	0	95.0
Receiving		No	Yds	Avg		Lg	TD
NI Cont		_	0.4	46.0		24	- 4

5	81	16.2	31	1
4	56	14.0	25	0
4	29	7.3	15	0
3	8	2.7	8	0
1	18	18.0	18	0
1	12	12.0	12	0
1	11	11.0	11	0
1	7	7.0	7	0
1	0	0.0	0	0
1	-6	-6.0	-6	0
22	216	9.8	31	1
	4 4 3 1 1 1 1 1	4 56 4 29 3 8 1 18 1 12 1 11 1 7 1 0 1 -6	4 56 14.0 4 29 7.3 3 8 2.7 1 18 18.0 1 12 12.0 1 11 11.0 1 7 7.0 1 0 0.0 1 -6 -6.0	4 56 14.0 25 4 29 7.3 15 3 8 2.7 8 1 18 18.0 18 1 12 12.0 12 1 11 11.0 11 1 7 7.0 7 1 0 0.0 0 1 -6 -6.0 -6

Interceptions No Yds Avg Lg TD

Leading Tacklers (Press Box Totals)

A. Johnson 12-8-4; B. Callahan 8-6-2; J. Jewell 8-5-3

Sacks: J. Attaochu 1 FF: None FR: None

2020 TITANS GAME-BY-GAME SUMMARIES



Week 2: Titans 33, Jaguars 30 Sunday, Sept. 20, 2020 • 12:00 p.m. CT • Nissan Stadium



In Week 2 of the 2020 season, the Titans hosted the Jacksonville Jaguars for their home opener and won by a score of 33-30. Tennessee advanced to 2-0 on the season for the first time since 2008.

The Titans opened up the game with a three-play scoring drive that elapsed 98 seconds. QB Ryan Tannehill's first pass of the game went 63 yards to TE Jonnu Smith, and two plays later Smith caught a 13-yard score for an early 7-0 Titans lead. On the following Jacksonville possession, rookie CB Kristian Fulton picked off Jaguars QB Gardner Minshew II and returned the ball 44 yards. Tennessee capitalized on the turnover as Tannehill threw a nine-yard touchdown to WR Corey Davis, 14-7 Titans. Jacksonville then responded with a touchdown drive of their own. Minshew II hit Jaguars WR DJ Chark Jr. for a 45-yard gain before ultimately tossing a 19-yard touchdown to Jaguars TE Tyler Eifert to cut the score in half, 14-7.

In the second quarter Tennessee extended its lead on another touchdown by Smith. Tannehill threw a four-yard score to Smith for a 21-7 advantage. Both teams successfully added a field goal each to make it 24-10 with the Titans ahead heading into halftime.

Jacksonville had the ball to begin the second half and quickly inched closer to the Titans with a 14-play scoring drive. Jaguars RB **James Robinson** scurried into the end zone on a 17-yard rush to make it a 24-17 game. On the ensuing Tennessee possession, RB **Derrick Henry** contributed a 14-yard gain and Davis caught a 17-yard pass to move the chains. Facing pressure and absorbing a hit as he threw the ball, Tannehill launched an 18-yard touchdown pass to WR **Adam Humphries**. The extra point was no good as Tennessee pulled out ahead, 30-17.

On the ensuing Jacksonville drive, Minshew II led his offense on a 75-yard scoring drive that resulted in a two-yard touchdown reception by Jaguars WR **Keelan Cole Sr.** Jacksonville's extra point attempt failed, 30-23 Titans.

In the fourth quarter, Jacksonville tied the game 30-30. After two catches for 32 yards contributed by Jaguars WR **Chris Conley**, Minshew was able to hit Jaguars RB **Chris Thompson** for a 14-yard touchdown to knot the score.

For the second consecutive week, Tannehill engineered a game-winning drive for

Tennessee. Beginning at their own 40-yard line, the Titans moved down to the Jacksonville 31-yard line to allow K **Stephen Gostkowski** the opportunity to convert the go-ahead 49-yard field goal with 1:36 remaining in the game, 33-30. The Jaguars offense took the field with a minute and a half to go and DT **Jeffery Simmons** tipped a Minshew II seonc-down pass that was intercepted by outside linebacker **Harold Landry III** to preserve a Titans victory.

SCORING						
	1	2	3	4	Final	
Jacksonville	7	3	7	13	30	
Tennessee	14	10	6	3	33	

TEAM	SCORING PLAY	TIME
Titans	J.Smith 13 yd. pass from R.Tannehill (S.Gostkowski kick)	1-13:22
Titans	C.Davis 9 yd. pass from R.Tannehill (S.Gostkowski kick)	1-5:43
Jaguars	T.Eifert 19 yd. pass from G.Minshew (J.Lambo kick)	1-3:43
Titans	J.Smith 4 yd. pass from R.Tannehill (S.Gostkowski kick)	2-1:47
Jaguars	J.Lambo 35 yd. Field Goal	2-0:12
Titans	S.Gostkowski 51 yd. Field Goal	2-0:00
Jaguars	J.Robinson 17 yd. run (J.Lambo kick)	3-7:04
Titans	A.Humphries 18 yd. pass from R.Tannehill (kick failed, hlu)	3-2:04
Jaguars	K.Cole 2 yd. pass from G.Minshew (kick failed, hru)	4-14:16
Jaguars	C.Thompson 14 yd. pass from G.Minshew (J.Lambo kick)	4-7:25
Titans	S.Gostkowski 49 yd. Field Goal	4-1:36

Missed FGs: None Attendance: 0 Time of Game: 2:59

Weather: 72°, Sunny, Wind WE 5 mph

Referee: Clay Martin



TEAM STATISTICS

	Jaguars	Titans
TOTAL FIRST DOWNS	30	23
THIRD DOWN EFFICIENCY	10-14-71%	7-11-64%
FOURTH DOWN EFFICIENCY	1-1-100%	0-0-0%
TOTAL NET YARDS	480	354
Plays - Avg.	74-6.5	59-6.0
NET YARDS RUSHING	165	123
Rushes - Avg.	27-6.1	34-3.6
NET YARDS PASSING	315	231
Sacks - Yards Lost	2-24	1-8
PASS ATT-COMP-INT	45-30-2	24-18-0
PUNTS - Avg.	2-40.0	3-40.7
Net Punting Average	40.0	40.7
PUNT RETURNS - Yards	1-0	1-0
KICKOFF RETURNS - Yards	1-0	4-54
INTERCEPTIONS - Yards	0-0	2-44
PENALTIES Number and Yards	8-60	4-30
FUMBLES - Lost	2-0	0-0
TOUCHDOWNS	4	4
EXTRA POINTS Made-Attempts	3-4	3-4
RED ZONE EFFICIENCY	4-5-80%	4-4-100%
GOAL TO GO EFFICIENCY	1-1-100%	1-1-100%
SAFETIES	0	0
GIVEAWAYS	2	0
TAKEAWAYS	0	2
TIME OF POSSESSION	33:22	26:38

JAG	JUAF	RS STARTERS	<u> </u>			TITA	ANS	STARTERS			
OFF	ENS	E	DEFENSE		OFF	OFFENSE			DEFENSE		
WR	17	D.Chark	DE	41	J.Allen	WR	84	C.Davis	DE	94	J.Crawford
LT	74	C.Robinson	NT	95	A.Jones	TE	81	J.Smith	NT	90	D.Jones
G	68	A.Norwell	DT	90	T.Bryan	LT	77	T.Lewan	DT	98	J.Simmons
C	65	B.Linder	DE	96	A.Gotsis	RT	76	R.Saffold	OLB	99	J.Clowney
G	60	A.Cann	WLB	44	M.Jack	С	60	B.Jones	ILB	54	R.Evans
LT	75	J.Taylor	MLB	47	J.Schobert	RG	64	N.Davis	ILB	55	J.Brown
TE	80	J.O'Shaughnessy	/SLB	48	L.Jacobs	RT	71	D.Kelly	OLB	58	H.Landry
QB	15	G.Minshew	CB	37	T.Herndon	FB	41	K.Blasingame	eCB	33	J.Joseph
RB	30	J.Robinson	FS	42	A.Wingard	WR	14	K.Raymond	SS	24	K.Vaccaro
TE	88	T.Eifert	SS	29	J.Jones	QB	17	R.Tannehill	FS	31	K.Byard
TE	86	B.Ellefson	CB	23	C.Henderson	RB	22	D.Henry	CB	21	M.Butler

JAGUARS INDIVIDUAL STATISTICS									
Rushing		Att	Yds	Avg		Lg	TD		
J.Robinson		16	102	6.4		39	1		
L.Shenault		5	37	7.4		14	0		
G.Minshew		4	19	4.8		11	0		
C.Thompson		2	7	3.5		5	0		
Total		27	165	6.1		39	1		
Passing	Att	Cmp	Yds	TD	Lg	IN	Rt		
G.Minshew	45	30	339	3	45	2	92.7		
Total	45	30	339	3	45	2	92.7		
Receiving		No	Yds	Avg		Lg	TD		
Receiving K.Cole		No 6	Yds 58	Avg 9.7		Lg 23	<u>TD</u> 1		
K.Cole		6	58	9.7		23	1		
K.Cole D.Chark C.Conley		6 4	58 84	9.7 21.0		23 45	1 0		
K.Cole D.Chark		6 4 4	58 84 48	9.7 21.0 12.0		23 45 24	1 0 0		
K.Cole D.Chark C.Conley J.O'Shaughnes		6 4 4 4	58 84 48 40	9.7 21.0 12.0 10.0		23 45 24 13	1 0 0 0		
K.Cole D.Chark C.Conley J.O'Shaughnes T.Eifert		6 4 4 4 3	58 84 48 40 36	9.7 21.0 12.0 10.0 12.0		23 45 24 13 19	1 0 0 0 1		
K.Cole D.Chark C.Conley J.O'Shaughnes T.Eifert L.Shenault		6 4 4 4 3 3	58 84 48 40 36 35	9.7 21.0 12.0 10.0 12.0 11.7		23 45 24 13 19 14	1 0 0 0 1		
K.Cole D.Chark C.Conley J.O'Shaughnes T.Eifert L.Shenault C.Thompson		6 4 4 4 3 3	58 84 48 40 36 35 20	9.7 21.0 12.0 10.0 12.0 11.7 6.7		23 45 24 13 19 14 14	1 0 0 0 1 0		
K.Cole D.Chark C.Conley J.O'Shaughnes T.Eifert L.Shenault C.Thompson J.Robinson	ssy	6 4 4 3 3 3 3	58 84 48 40 36 35 20 18	9.7 21.0 12.0 10.0 12.0 11.7 6.7 6.0		23 45 24 13 19 14 14 6	1 0 0 0 1 0 1		

Leading Tacklers (Press Box Totals)	
M. Jack 11-6-5; J. Schobert 10-6-4; A. Wingard	
9-7-2	

Sacks: K. Chaisson 1 FF: None FR: None

Rushing	Att	Yds	Avg	Lg	TD
D.Henry	25	84	3.4	14	0
R.Tannehill	4	12	3.0	8	0
C.Batson	1	11	11.0	11	0
S.Perry	2	9	4.5	6	0
J.McNichols	2	7	3.5	4	0
Total	34	123	3.6	14	0

TITANS INDIVIDUAL STATISTICS

Passing	Att	Cmp	Yds	TD	Lg	IN	Rt
R.Tannehill	24	18	239	4	63	014	5.7
Total	24	18	239	4	63	014	5.7

Yds Avg

No

J.Smith	4	84	21.0	63	2
A.Firkser	4	45	11.3	16	0
C.Davis	3	36	12.0	17	1
C.Batson	2	26	13.0	18	0
Total	18	239	13.3	63	4
Interceptions	No	Yds	Avg	Lg	TD
Interceptions K. Fulton	No	Yds 44	Avg 44.0	Lg 44	TD 0

Leading Tacklers (Press Box Totals)

Receiving

A.Humphries

K. Vaccaro 11-10-1; M. Butler 11-8-3; R. Evans 7-6-1

Sacks: K. Vaccaro 1; J. Crawford 1 FF: None FR: None

2020 TITANS GAME-BY-GAME SUMMARIES



Week 3: Titans 31, Vikings 30 Sunday, Sept. 27, 2020 • 12:00 p.m. CT • U.S. Bank Stadium



In Week 3 of the 2020 season, the Titans traveled to Minnesota to face the Vikings and won by a score of 31-30. K **Stephen Gostkowski** was a career-best six-for-six on field goals and RB **Derrick Henry** added two rushing scores to propel the Titans to a 3-0 start.

Tennessee put up a 54-yard scoring drive on their opening possession. WR Kalif Raymond made a 44-yard catch to move the chains as Gostkowski converted a 39-yard field goal for an early 3-0 lead. Later in the first quarter, CB Johnathan Joseph forced Vikings RB Dalvin Cook to fumble the ball and LB Rashaan Evans recovered the fumble. Evans scooped the ball up and ran 25 yards to the Minnesota 20-yard line to set the Titans up in position for a 31-yard field goal. Tennessee moved ahead, 6-0. On the ensuing Minnesota possession, the Vikings put together a seven-play, 76-yard scoring drive. Vikings QB Kirk Cousins connected with Vikings WR Justin Jefferson for an 11-yard gain before Cook took off for a 39-yard rushing score. Minnesota took the lead, 7-6.

In the second quarter, QB Ryan Tannehill threw an interception in the end zone to Vikings S Harrison Smith. Minnesota capitalized on the turnover and produced an 88-yard scoring drive, which was capped with a 16-yard touchdown reception by Vikings WR Adam Thielen for a 14-6 Minnesota advantage. Each team tacked on a field goal in the second quarter to make it a 17-9 game heading into halftime.

In the third quarter, Tennessee inched closer to Minnesota with a 51-yard field goal to make it a 17-12 game. However, on the ensuing Vikings possession Cousins threw a 71-yard touchdown pass to Jefferson as Minnesota extended the lead, 24-12.

On the following Tennessee drive, WR **Corey Davis** contributed a 38-yard reception to give Tennessee a first down at the Minnesota eight-yard line. Ultimately, Henry ran into the end zone on a one-yard score to make it a 24-19 game. After forcing the Vikings to punt on their next possession, Tennessee put together another scoring drive. With a 61-yard catch contributed by Raymond, Henry again rushed for a one-yard score to give Tennessee the lead. The Titans were unsuccessful on a two-point conversion attempt and took the lead, 25-24.

The Vikings retook the lead with a 10-play, 75-yard scoring drive. Cousins connected with Vikings TE **Kyle Rudolph** for a three-yard touchdown, but Minnesota's two-point conversion attempt failed as the Vikings took a 30-25 advantage.

Trailing by five points, the Titans engineered a 10-play scoring drive on that saw Gost-

kowski nail a 54-yard field goal to make it a 30-28 game. After forcing the Vikings to punt, Tennessee added another field goal on its next possession as Gostkowski's 55-yard kick gave the Titans a 31-30 lead with just under two minutes left to play.

With Minnesota facing a fourth-and-24 from their own 26-yard line, and Tennessee looking to preserve a lead, Cousins threw a pass deep right and it was intercepted by DB **Amani Hooker** to seal a Titans victory.

SCORING						
	1	2	3	4	Final	
Tennessee	. 6	3	16	6	31	
Minnesota	7	10	7	6	30	
TEAM	SCORING PL	AY				TIME
Titans	S.Gostkowski	39 yd. F	ield Goal			1-11:44
Titans	S.Gostkowski	31 yd. F	ield Goal			1-6:01
Vikings	D.Cook 39 yd	run (D.I	Bailey kick)		1-2:43
Vikings	A.Thielen 16 y	d. pass	from K.Co	usins (D.	Bailey kick)	2-8:56
Titans	S.Gostkowski	30 yd. F	ield Goal			2-3:18
Vikings	D.Bailey 41 yo	d. Field (Goal			2-1:41
Titans	S.Gostkowski	51 yd. F	ield Goal			3-8:57
Vikings	J.Jefferson 71	yd. pas	s from K.C	ousins ([D.Bailey kick) 3-8:04
Titans	D.Henry 1 yd.	run (S.C	Sostkowski	kick)		3-3:53
Titans	D.Henry 1 yd.	run (pas	ss failed)			3-1:22
Vikings	K.Rudolph 3 y	d. pass	from K.Cou	usins (pa	ss failed)	4-10:17
Titans	S.Gostkowski	54 yd. F	ield Goal			4-6:31
Titans	S.Gostkowski	55 yd. F	ield Goal			4-1:44

Missed FGs: D. Bailey 49WR Attendance: 0 Time of Game: 3:10 Weather: Indoors Referee: Clete Blakeman



TEAM STATISTICS

	Titans	Vikings
TOTAL FIRST DOWNS	23	22
THIRD DOWN EFFICIENCY	3-13-23%	4-10-40%
FOURTH DOWN EFFICIENCY	1-1-100%	0-1-0%
TOTAL NET YARDS	444	464
Plays - Avg.	73-6.1	62-7.5
NET YARDS RUSHING	134	226
Rushes - Avg.	35-3.8	33-6.8
NET YARDS PASSING	310	238
Sacks - Yards Lost	1-11	2-13
PASS ATT-COMP-INT	37-23-1	27-16-2
PUNTS - Avg.	3-47.7	3-44.0
Net Punting Average	41.0	42.3
PUNT RETURNS - Yards	2-5	0-0
KICKOFF RETURNS - Yards	1-30	2-47
INTERCEPTIONS - Yards	2-8	1-16
PENALTIES Number and Yards	4-45	3-20
FUMBLES - Lost	2-0	2-1
TOUCHDOWNS	2	4
EXTRA POINTS Made-Attempts	1-2	3-4
RED ZONE EFFICIENCY	2-4-50%	2-2-100%
GOAL TO GO EFFICIENCY	2-2-100%	1-1-100%
SAFETIES	0	0
GIVEAWAYS	1	3
TAKEAWAYS	3	1
TIME OF POSSESSION	31:32	28:28

TITANS STARTERS	VIKI	NGS	STARTERS						
OFFENSE	DEFE	ENSE		OFF	ENS	E	DEFE	NSE	
WR 84 C.Davis	DE	94	J.Crawford	WR	18	J.Jefferson	LE	95	I.Odenigbo
TE 81 J.Smith	NT	90	D.Jones	LT	71	R.Reiff	NT	93	S.Stephen
LT 77 T.Lewan	DT	98	J.Simmons	LG	78	D.Dozier	DT	94	J.Johnson
LG 76 R.Saffold	OLB	99	J.Clowney	С	56	G.Bradbury	RE	91	Y.Ngakoue
C 60 B.Jones	ILB	54	R.Evans	RG	73	D.Samia	SLB	50	E.Wilson
RG 64 N.Davis	ILB	55	J.Brown	RT	75	B.O'Neill	MLB	54	E.Kendricks
RT 71 D.Kelly	OLB	58	H.Landry	TE	82	K.Rudolph	CB	29	K.Boyd
WR 10 A.Humphries	CB	33	J.Joseph	WR	19	A.Thielen	LCB	20	J.Gladney
QB 17 R.Tannehill	SS	24	K.Vaccaro	QB	8	K.Cousins	RCB	24	H.Hill
RB 22 D.Henry	FS	31	K.Byard	HB	33	D.Cook	SS	22	H.Smith
WR 13 C.Batson	СВ	21	M.Butler	FB	30	C.Ham	FS	41	A.Harris

TITANS INDIVIDUAL STATISTICS

Rushing	Att	Yds	Avg	Lg	TD
D.Henry	26	119	4.6	16	2
R.Tannehill	4	9	2.3	10	0
D.Evans	3	9	3.0	4	0
A.Humphries	1	0	0.0	0	0
K.Raymond	1	-3	-3.0	-3	0
Total	35	134	3.8	16	2
Passing	Att C	mp Yd	s TD	Lg IN	Rt
R.Tannehill	37	23 32		61 1	78.8
Total	37	23 32		61 1	78.8
Iotai	31	25 52		01 1	70.0
Receiving	No	Yds	Avg	Lg	TD
C.Davis	5	69	13.8	38	0
J.Smith	5	61	12.2	21	0
A.Humphries	4	41	10.3	23	0
K.Raymond	3	118	39.3	61	0
M.Pruitt	2	16	8.0	10	0
D.Henry	2	11	5.5	6	0
J.McNichols	1	5	5.0	5	0
R.Tannehill	1	0	0.0	0	0
Total	23	321	14.0	61	0
Interceptions	No	Yds	Avg	Lg	TD
J.Joseph	1		5.0	<u></u> 5	0
A.Hooker	1	•	3.0	3	0
Total	2	-	4.0	5 5	0
iulai		. 0	4.0	5	U

Leading Tacklers (Press Box Totals)

J. Brown 8-6-2; J. Joseph 7-7-0; R. Evans 7-4-3
Sacks: J. Simmons 1; K. Fulton 1
FF: J. Joseph 1 FR: R. Evans 1

VIKINGS INDIVIDUAL STATISTICS

Rushing		Att	Yds	Avg		Lg	TD
D.Cook		22	181	8.2		39	1
A.Mattison		8	27	3.4		15	0
K.Cousins		2	14	7.0		14	0
A.Thielen		1	4	4.0		4	0
Total		33	226	6.8		39	1
		_					
Passing	Att	Cmp		TD	Lg	IN	Rt
K.Cousins	27	16		3	71		96.4
Total	27	16	251	3	71	2	96.4
Receiving		No	Yds	Avg		Lg	TD
J.Jefferson		7	175	25.0		71	1
A.Thielen		3	29	9.7		16	1
D.Cook		2	18	9.0		15	0
K.Rudolph		2	11	5.5		8	1
C.Ham		1	11	11.0		11	0
C.Beebe		1	7	7.0		7	0
Total		16	251	15.7		71	3
Interceptions		No	Yds	Avg		Lg	TD
H.Smith		1	16	16.0		16	0
Total		1	16	16.0		16	0
			_				
Leading Tackl			s Box				

E. Kendricks 10-6-4; H. Smith 9-6-3; A. Harris 8-6-2

Sacks: Y. Ngakoue 1 FF: Y. Ngakoue FR: None

2020 TITANS GAME-BY-GAME SUMMARIES



Week 5: Titans 42, Bills 16 Tuesday, Oct. 13, 2020 • 6:05 p.m. CT • Nissan Stadium



In Week 5 of the 2020 season, the Titans hosted the Buffalo Bills for a Tuesday night matchup that was rescheduled due to Tennessee's COVID-19 outbreak. With just two days of practice before the game after Saint Thomas Sports Park was closed, and 16 days since their Week 3 contest, the Titans used three takeaways and six total touchdowns to beat the Bills by a score of 42-16.

Buffalo had possession of the ball to begin the game, but on the third play, Bills QB **Josh Allen** threw an interception to CB **Malcolm Butler** who returned the ball 29 yards to the Buffalo 16-yard line. Tennessee quickly took a 7-0 lead as QB **Ryan Tannehill** tossed a 16-yard touchdown strike to WR **A.J. Brown**. On their ensuing possession, Buffalo put together a 76-yard scoring drive that culminated in Allen throwing a three-yard touchdown to Bills WR **Isaiah McKenzie** to tie the game, 7-7. Later in the first quarter, WR **Kalif Raymond** recorded a 40-yard punt return to put the Titans in good field position at the Buffalo 30-yard line, and he also contributed a 20-yard catch on the drive. Ultimately, RB **Derrick Henry** ran in a one-yard score for a 14-7 lead.

In the second quarter, Buffalo added a 10-play scoring drive with Bills TE **Dawson Knox**, Bills WR **Stefon Diggs** and Bills WR **Gabriel Davis** contributing first down receptions. However, the Titans defense kept Buffalo at bay and forced them to settle for a 43-yard field goal to make it 14-10. Later in the second quarter, the Titans put together a 90-yard scoring drive to close out the first half of the game on top. Henry and Tannehill rushed for first downs and Brown added a 12-yard gain before Tannehill took the ball into the end zone himself for a 10-yard touchdown and a 21-10 halftime lead.

On Buffalo's opening drive of the second half, the Bills drove from their own three-yard line to the Tennessee 33-yard line. However, Allen threw his second pick of the day to Butler, who intercepted the ball at the Tennessee 20-yard line and returned it a career-long 68 yards. Tennessee took possession in the red zone and capitalized as Tannehill threw a four-yard touchdown to TE **Jonnu Smith** for a 28-10 advantage.

In the fourth quarter, Buffalo tacked on a 90-yard scoring drive with assistance by two first-down receptions by Bills WR Cole Beasley. Allen connected with Bills RB T.J. Yeldon for a 22-yard score, but Buffalo's two-point conversion attempt failed as Allen threw an incompletion. Buffalo cut Tennessee's lead to 28-16. However, Tennessee then constructed back-to-back scoring drives. First came an 11-play, 75-yard scoring drive that saw Tannehill

contribute a 23-yard rushing gain before Henry capped the drive with a nine-yard touch-down for a 35-16 lead. On the ensuing kickoff, LB **David Long Jr.** caused Bills WR Andre Roberts to fumble the return and it was recovered by CB **Kareem Orr**. Tennessee took possession at the Buffalo 18-yard line and capitalized on the third turnover of the night as Smith caught a seven-yard touchdown. The Titans took a 42-16 lead to seal a victory and hand Buffalo it's first loss of the season.

SCORING						
	1	2	3	4	Final	
Buffalo	7	3	0	6	16	
Tennessee	7	14	7	14	42	

TEAM	SCORING PLAY	TIME
Titans	A.Brown 16 yd. pass from R.Tannehill (S.Gostkowski kick	()1-12:45
Bills	I.McKenzie 3 yd. pass from J.Allen (T.Bass kick)	1-6:02
Titans	D.Henry 1 yd. run (S.Gostkowski kick)	2-13:54
Bills	T.Bass 43 yd. Field Goal	2-8:35
Titans	R.Tannehill 10 yd. run (S.Gostkowski kick)	2-0:16
Titans	J.Smith 4 yd. pass from R.Tannehill (S.Gostkowski kick)	3-1:49
Bills	T.Yeldon 22 yd. pass from J.Allen (pass failed)	4-10:00
Titans	D.Henry 9 yd. run (S.Gostkowski kick)	4-3:57
Titans	J.Smith 7 yd. pass from R.Tannehill (S.Gostkowski kick)	4-1:59

Missed FGs: None Attendance: 8,403 Time of Game: 2:55 Weather: 73°, W N 3mph Referee: Carl Cheffers



TEAM STATISTICS

	Bills	Titans
TOTAL FIRST DOWNS	23	25
THIRD DOWN EFFICIENCY	13-17-76%	6-10-60%
FOURTH DOWN EFFICIENCY	0-0-0%	1-1-100%
TOTAL NET YARDS	370	334
Plays - Avg.	69-5.4	62-5.4
NET YARDS RUSHING	95	139
Rushes - Avg.	22-4.3	34-4.1
NET YARDS PASSING	275	195
Sacks - Yards Lost	1-10	0-0
PASS ATT-COMP-INT	46-29-2	28-21-0
PUNTS - Avg.	2-64.0	3-42.7
Net Punting Average	44.0	43.0
PUNT RETURNS - Yards	11	2-40
KICKOFF RETURNS - Yards	6-138	2-35
INTERCEPTIONS - Yards	0-0	2-97
PENALTIES Number and Yards	10-56	6-46
FUMBLES - Lost	2-1	0-0
TOUCHDOWNS	2	6
EXTRA POINTS Made-Attempts	1-2	6-6
RED ZONE EFFICIENCY	2-2-100%	6-6-100%
GOAL TO GO EFFICIENCY	0-0-0%	4-4-100%
SAFETIES	0	0
GIVEAWAYS	3	0
TAKEAWAYS	0	3
TIME OF POSSESSION	32:24	27:36

BILLS STARTERS					TITANS STARTERS					
OFFENSE	DEFENSE		OFF	OFFENSE			DEFENSE			
LT 73 D.Dawkins	LDE 93	T.Murphy	TE	87	G.Swaim	DE	94	J.Crawford		
LG 70 C.Ford	DT 91	E.Oliver	TE	81	J.Smith	NT	90	D.Jones		
C 60 M.Morse	DT 99	H.Phillips	LT	77	T.Lewan	OLB	99	J.Clowney		
RG 66 B.Winters	RDE 55	J.Hughes	LG	76	R.Saffold	ILB	54	R.Evans		
RT 75 Da.Williams	MLB 49	T.Edmunds	С	60	B.Jones	ILB	55	J.Brown		
TE 88 D.Knox	WLB 53	T.Dodson	RG	64	N.Davis	OLB	58	H.Landry		
QB 17 J.Allen	NCB 47	C.Lewis	RT	71	D.Kelly	CB	35	C.Jackson		
RB 26 D.Singletary	FS 31	D.Marlowe	WR	14	K.Raymond	CB	33	J.Joseph		
WR 14 S.Diggs	RCB 29	J.Norman	TE	86	A.Firkser	SS	24	K.Vaccaro		
WR 13 G.Davis	S 21	J.Poyer	QB	17	R.Tannehill	FS	31	K.Byard		
WR 19 I.McKenzie	SS 23	M.Hyde	RB	22	D.Henry	CB	21	M.Butler		

DII 1 0	INTERNATIONAL PROPERTY.	OTATIOTICO
BILLS	INDIVIDUAL	STATISTICS

Rushing		Att	Yds	Avg		Lg	TD
T.Yeldon		7	52	7.4		34	0
D.Singletary		11	25	2.3		6	0
J.Allen		4	18	4.5		7	0
Total		22	95	4.3		34	0
Passing	Att	Cmp	Yds	TD	Lg	IN	Rt
J.Allen	41	26	263	2	22	2	77.6
M.Barkley	5	3	22	0	11	0	70.4
Total	46	29	285	2	22	2	76.8
Receiving		No	Yds	Avg		Lq	TD
S.Diggs		10	106	10.6		19	0
C.Beasley		6	53	8.8		14	0
G.Davis		5	58	11.6		15	0
I.McKenzie		4	7	1.8		9	1
T.Yeldon		1	22	22.0		22	1
A.Roberts		1	16	16.0		16	0
D.Knox		1	15	15.0		15	0
D.Singletary		1	8	8.0		8	0
Total		29	285	9.8		22	2
Interceptions None		No	Yds	Avg		Lg	TD
Leading Tackl	ore i	(Pros	s Boy	Totals	٠,		

Leading Tacklers (Press Box Totals)

T. Edmunds 8-4-4; J. Norman 7-7-0; J. Poyer 7-7-0

Sacks: None FF: None FR: None

TITANS INDIVIDUAL STATISTICS

Rushing	Att	Yds	Avg		g TD
D.Henry	19	57	3.0		2 2
R.Tannehill	4	42	10.5	2	.3 1
J.McNichols	9	28	3.1		7 0
D.Evans	2	12	6.0		9 0
Total	34	139	4.1	2	3 3
Passing	Att Cn		TD	Lg I	N Rt
R.Tannehill	28	21 195	3	20	0129.3
Total	28	21 195	3	20	0129.3
Receiving	No	Yds	Avg	L	g TD
A.Brown	7	82	11.7	1	6 1
J.Smith	5	40	8.0	1	4 2
A.Firkser	3	19	6.3	1	2 0
K.Raymond	2	26	13.0	2	0 0
C.Hollister	1	12	12.0	1	2 0
N.Westbrook	1	7	7.0		7 0
D.Henry	1	6	6.0		6 0
J.McNichols	1	3	3.0		3 0
Total	21	195	9.3	2	0 3
Interceptions	No	Yds	Ava		a TD
			Avg		
M. Butler	2	97	48.5	-	0 8
Total	2	97	48.5	6	8 0

Leading Tacklers (Press Box Totals)

R. Evans 9-7-2; M. Butler 7-6-1; J. Brown 5-3-2

Sacks: H. Landry 1 FF: J. Brown 1 FR: None

2020 TITANS GAME-BY-GAME SUMMARIES



Week 6: Titans 42, Texans 36 Sunday, Oct. 18, 2020 • 12:00 p.m. CT • Nissan Stadium



In Week 6 of the 2020 season, the Titans hosted the division opponent Houston Texans and won in overtime by a score of 42-36. Tennessee set a franchise record with 601 net yards of offense, and posted just the fourth all-time NFL performance with a 200-yard rusher (RB **Derrick Henry**), 300-yard passer (QB **Ryan Tannehill**) and 100-yard receiver (TE **Anthony Firkser**) while advancing to 5-0 on the season.

The Titans took an early 14-0 lead in the first quarter. First, Tannehill guided the team on an 80-yard scoring drive that saw an 18-yard gain on the ground by Henry and first down receptions by WR A.J. Brown, WR Cameron Batson and Firkser. Tannehill threw a seven-yard touchdown to Firkser to put the Titans up, 7-0. On the following Tennessee possession, Henry contributed a 34-yard rush before Tannehill connected with Brown for a six-yard touchdown. The Titans moved ahead, 14-0.

In the second quarter, Houston responded with a touchdown of their own. Facing a third-and-one at the Tennessee one-yard line, Texans RB **David Johnson** ran up the middle but was denied for no gain by LB **Rashaan Evans** and DT **Jeffery Simmons**. However, Houston was successful on the fourth-down attempt, as Texans QB **Deshaun Watson** threw a one-yard touchdown to Texans TE **Darren Fells**. Houston cut Tennessee's lead in half, 14-7.

On the ensuing Tennessee possession, the Titans constructed an 11-play scoring drive. WR Kallf Raymond caught a 20-yard ball to move the chains before WR Adam Humphries extended the lead to 21-7 with a 22-yard touchdown catch. As Houston got the ball back, the Texans were able to tack on a 38-yard field goal to make it a 21-10 game heading into halftime.

In the third quarter, Houston scored 13 points to take a 23-21 lead. First, Fells contributed catches of 11 and 35 yards to move the chains before David Johnson ran into the end zone for a one-yard score. On the ensuing drive, Tannehill was strip-sacked by Texans DE **J.J. Watt** and the ball was recovered by Texans OLB **Jacob Martin** at the Tennessee four-yard line. Houston capitalized on the turnover as Watson connected with Texans WR **Randall Cobb** for a four-yard touchdown. The extra point was no good as Houston took the lead, 23-21.

In the fourth quarter with the Titans trailing by two, the Tennessee offense took over at their own six-yard line. On the first play of the drive, Henry promptly took the handoff and raced 94 yards for a go-ahead touchdown. Tannehill connected with WR **Nick Westbrook-Ikhine** for a successful two-point conversion to make it a 29-23 game.

Houston immediately responded and took the lead back on a two-play scoring drive. Watson threw a 22-yard pass to Texans TE **Pharaoh Brown** before nailing Texans WR **Will Fuller V** for a 53-yard score and a 30-29 lead. As the Tennessee offense took the field needing to score, Tannehill was intercepted on a deep pass by Texans CB **Bradley Roby**. Houston took possession at their own 31-yard line and engineered a 15-play scoring drive that culminated in a one-yard touchdown pass from Watson to Texans WR **Brandin Cooks**. Houston elected to attempt a two-point conversion, but Watson's pass was incomplete after Simmons batted the ball, and the score remained 36-29.

Down seven points with under two minutes remaining in regulation, Tannehill took command of the offense and completed eight consecutive passes, including a game-tying seven-yard touchdown to Brown with four seconds left in regulation. After the successful extra point, the game was tied at 36-36 and heading for overtime.

36-36 and heading for overtime.

After winning the coin toss, Tennessee had possession of the ball first. Henry took a short pass 53 yards to flip field position, and then at the Houston 27-yard line, RB **Jeremy McNichols** added a 17-yard rush. Ultimately, in Wildcat formation, Henry took the direct snap and ran into the end zone for a walk-off five-yard touchdown. Tennessee beat Houston by a score of 42-36 and advanced to a 5-0 record on the season.

SCORING						
	1	2	3	4	ОТ	Final
Houston	0	10	13	13	0	36
Tennessee	14	7	0	15	6	42
TEAM	SCORING	PLAY				TIME
Titans	A.Firkser 7	yd. pass fro	m R.Tan	nehill (S.G	iostkowski l	kick) 1-6:57
Titans	A.Brown 6	yd. pass fro	m R.Tanr	nehill (S.G	ostkowski k	ick) 1-0:12
Texans	D.Fells 1 yo	d. pass from	D.Watso	on (K.Fairb	airn kick)	2-8:56
Titans	A.Humphries	s 22 yd. pass	from R.Ta	annehill (S.	Gostkowski I	kick) 2-3:34
Texans	K.Fairbairn	38 yd. Field	d Goal			2-0:00
Texans	Da.Johnson	n 1 yd. run (K.Fairbai	irn kick)		3-6:15
Texans	R.Cobb 4 y	d. pass fror	n D.Wats	on (kick fa	iled, wl)	3-4:35
Titans	D.Henry 94	yd. run (R.	Tannehill-	-N.Westbre	ook pass)	4-9:23
Texans	W.Fuller 53	yd. pass fr	om D.Wa	tson (K.Fa	irbairn kick) 4-8:37
Texans	B.Cooks 1	yd. pass fro	m D.Wats	son (pass	failed)	4-1:50
Titans	A.Brown 7	yd. pass fro	m R.Tanr	nehill (S.G	ostkowski k	ick) 4-0:04
Titans	D.Henry 5 V	/d. run				5-6:30

Missed FGs: S. Gostkowski 27B, 37WR

Attendance: 10,166

Time of Game: 3:12

Weather: 61°, Cloudy, wind S 10mph

Referee: Alex Kemp



TEAM STATISTICS

	Texans	Titans
TOTAL FIRST DOWNS	25	31
THIRD DOWN EFFICIENCY	7-14-50%	6-10-60%
FOURTH DOWN EFFICIENCY	3-3-100%	0-0-0%
TOTAL NET YARDS	412	601
Plays - Avg.	67-6.1	70-8.6
NET YARDS RUSHING	92	263
Rushes - Avg.	27-3.4	27-9.7
NET YARDS PASSING	320	338
Sacks - Yards Lost	2-15	2-26
PASS ATT-COMP-INT	38-28-0	41-30-1
PUNTS - Avg.	4-52.3	1-54.0
Net Punting Average	42.3	54.0
PUNT RETURNS - Yards	1-0	3-20
KICKOFF RETURNS - Yards	2-39	3-63
INTERCEPTIONS - Yards	1-0	0-0
PENALTIES Number and Yards	4-46	7-73
FUMBLES - Lost	0-0	1-1
TOUCHDOWNS	5	6
EXTRA POINTS Made-Attempts	3-5	5-5
FIELD GOALS Made-Attempts	1-1	0-2
RED ZONE EFFICIENCY	4-4-100%	4-6-67%
GOAL TO GO EFFICIENCY	4-4-100%	3-3-100%
SAFETIES	0	0
GIVEAWAYS	0	2
TAKEAWAYS	2	0
TIME OF POSSESSION	31:40	31:50

TEXANS STARTERS					TITANS STARTERS					
OFFENSE	OFFENSE DEFENSE		OFF	OFFENSE			DEFENSE			
QB 4 D.Watson	DE	99 J.Watt	WR	15	N.Westbrook	NT	90	D.Jones		
RB 31 Da.Johnson	DT	92 B.Dunn	TE	81	J.Smith	DT	98	J.Simmons		
TE 85 P.Brown	DE	96 P.Hall	LT	77	T.Lewan	OLB	99	J.Clowney		
WR 15 W.Fuller	LB	91 C.Watkins	LG	76	R.Saffold	ILB	54	R.Evans		
WR 13 B.Cooks	LB	41 Z.Cunningham	С	60	B.Jones	ILB	55	J.Brown		
TE 87 D.Fells	LB	50 T.Adams	RG	64	N.Davis	OLB	58	H.Landry		
LT 78 L.Tunsil	LB	57 B.Scarlett	RT	71	D.Kelly	CB	26	K.Fulton		
LG 64 S.Kelemete	CB	21 B.Roby	FB	41	K.Blasingame	eCB	33	J.Joseph		
C 66 N.Martin	CB	26 V.Hargreaves	WR	11	A.Brown	SS	24	K.Vaccaro		
RG 73 Z.Fulton	S	20 Ju.Reid	QB	17	R.Tannehill	FS	31	K.Byard		
RT 71 T.Howard	S	23 E.Murray	RB	22	D.Henry	СВ	21	M.Butler		

TEXAN	IS IN	DIVIE	UAL S	TATIS	STIC	cs	
Rushing		Att	Yds	Avq		Lq	TD
Da.Johnson		19	57	3.0		11	1
D.Watson		4	26	6.5		11	0
D.Johnson		4	9	2.3		10	0
Total		27	92	3.4		11	1
Passing	Att	Cmp	Yds	TD	Lg	IN	Rt
D.Watson	37	28	335	4	53	01	138.9
R.Cobb	1	(0	0	0	0	39.6
Total	38	28	335	4	53	01	135.3
Receiving		No	Yds	Avg		Lg	TD
B.Cooks		No 9	Yds 68	7.6		Lg 19	<u>TD</u> 1
B.Cooks W.Fuller		9					1
B.Cooks W.Fuller D.Fells		9 6 6	68 123 85	7.6 20.5 14.2		19 53 35	1 1 1
B.Cooks W.Fuller D.Fells R.Cobb		9 6 6 3	68 123 85 17	7.6 20.5 14.2 5.7		19 53 35 7	1 1 1 1
B.Cooks W.Fuller D.Fells R.Cobb P.Brown		9 6 6 3 2	68 123 85 17 28	7.6 20.5 14.2 5.7 14.0		19 53 35 7 22	1 1 1 1 0
B.Cooks W.Fuller D.Fells R.Cobb P.Brown Da.Johnson		9 6 6 3 2	68 123 85 17 28 12	7.6 20.5 14.2 5.7 14.0 12.0		19 53 35 7 22 12	1 1 1 1 0 0
B.Cooks W.Fuller D.Fells R.Cobb P.Brown Da.Johnson D.Johnson		9 6 6 3 2 1	68 123 85 17 28 12 2	7.6 20.5 14.2 5.7 14.0 12.0 2.0		19 53 35 7 22 12 2	1 1 1 1 0 0
B.Cooks W.Fuller D.Fells R.Cobb P.Brown Da.Johnson		9 6 6 3 2	68 123 85 17 28 12	7.6 20.5 14.2 5.7 14.0 12.0		19 53 35 7 22 12	1 1 1 1 0 0
B.Cooks W.Fuller D.Fells R.Cobb P.Brown Da.Johnson D.Johnson Total		9 6 6 3 2 1 1 28	68 123 85 17 28 12 2	7.6 20.5 14.2 5.7 14.0 12.0 2.0 12.0		19 53 35 7 22 12 2	1 1 1 1 0 0 0 4 TD
B.Cooks W.Fuller D.Fells R.Cobb P.Brown Da.Johnson D.Johnson Total Interceptions B. Roby		9 6 6 3 2 1 1 28 No	68 123 85 17 28 12 2 335 Yds	7.6 20.5 14.2 5.7 14.0 12.0 2.0 12.0 Avg		19 53 35 7 22 12 2 53 Lg	1 1 1 1 0 0 0 4 TD
B.Cooks W.Fuller D.Fells R.Cobb P.Brown Da.Johnson D.Johnson Total		9 6 6 3 2 1 1 28	68 123 85 17 28 12 2 335 Yds	7.6 20.5 14.2 5.7 14.0 12.0 2.0 12.0		19 53 35 7 22 12 2 53	1 1 1 1 0 0 0 4 TD

Leading Tacklers (Press Box Totals)
T. Adams 8-6-2; Z. Cunningham 8-2-6; P. Hall

Sacks: T. Adams 1; J. Watt 1 FF: J. Watt 1 FR: J. Martin 1

TITANS	INDIVIDUAL	_ STATISTICS

Rusning	Αtt		rus Avg		Lg		עו
D.Henry		22	212	9.6		94	2
J.McNichols		5	51	10.2		20	0
Total		27	263	9.7		94	2
		_					
Passing	Att	Cmp	Yds	TD	Lg	IN	Rt
R.Tannehill	41	30	364	4	53	11	22.4
Total	41	30	364	4	53	11	22.4
						_	
Receiving		No	Yds	Avg		Lg	TD
A.Firkser		8	113	14.1		45	1
A.Humphries		6	64	10.7		22	1
A.Brown		5	56	11.2		18	2
K.Raymond		3	32	10.7		20	0
D.Henry		2	52	26.0		53	0
J.McNichols		2	11	5.5		9	0
G.Swaim		2	10	5.0		8	0
J.Smith		1	13	13.0		13	0
C.Batson		1	13	13.0		13	0
Total		30	364	12.1		53	4
Interceptions		No	Yds	Avg		Lg	TD

Leading Tacklers (Press Box Totals)

J. Brown 10-4-6; M. Butler 8-8-0; K. Byard 8-6-2

Sacks: J. Simmons 1; D. Jones 1 FF: J. Brown 1 FR: None

2020 Review Tennessee Titans 2021 Media Guide

2020 TITANS GAME-BY-GAME SUMMARIES



Week 7: Titans 24, Steelers 27 Sunday, Oct. 25, 2020 • 12:00 p.m. CT • Nissan Stadium



In Week 7 of the 2020 season the Titans hosted the Pittsburgh Steelers in a showdown between two undefeated teams, marking just the sixth contest in the Super Bowl era that featured two unbeaten squads in Week 7 or later. The game was initially scheduled for Week 4 but postponed after Tennessee's COVID-19 outbreak. Pittsburgh came out with a victory by a score of 27-24, handing the Titans their first loss of the season.

Pittsburgh got on the board on the team's opening possession with a 16-play drive. Steelers QB Ben Roethlisberger threw first down passes to Steelers WR Diontae Johnson and WR Ray-Ray McCloud, and Steelers RB James Conner added a first down on the ground before Roethlisberger connected with Johnson for an 11-vard touchdown as Pittsburgh took an early 7-0 lead.

In the second quarter, Pittsburgh doubled the lead with a 61-yard touchdown drive. Steelers TE Eric Ebron contributed a 22-yard reception, and Steelers WR JuJu Smith-Schuster added a 21-yard catch before Steelers RB Benny Snell Jr. scored on a one-yard touchdown rush to make it 14-0 Pittsburgh. On the ensuing Tennessee possession, the Titans replied with a touchdown drive of their own. QB Ryan Tannehill threw a 13-yard pass to WR A.J. Brown and a 19-yard gain to WR Adam Humphries before connecting with WR Corey Davis for a four-yard touchdown strike. Tennessee cut the lead, 14-7.

Pittsburgh added two more scores in the second quarter. First, Steelers RB James Conner accounted for 50 of the 55 yards on a possession that resulted in a 38-yard field goal. Next, McCloud returned a punt 57 yards to give Pittsburgh the ball at the Tennessee 17-yard line. Roethlisberger was able to toss a nine-yard touchdown to Johnson to make it a 24-7 game heading into halftime.

On the Steelers opening drive of the second half, Pittsburgh tacked on a 30-yard field goal for a 27-7 advantage, which ultimately became the only points scored by the Steelers in the second half. However, on the ensuing possession, Tannehill quickly found Brown for a 73-yard touchdown as Tennessee inched closer, 27-14.

Later in the third quarter, Roethlisberger's pass was tipped by DT Jeffery Simmons and caught by LB Jayon Brown at the Steelers 30-yard line. Tennessee capitalized on the turnover with a 51-yard field goal to make it a 27-17 game.

In the fourth quarter, Tennessee constructed a 70-yard scoring drive that featured RB Derrick Henry accounting for 43 yards. Ultimately, Henry dove into the end zone for a one-yard

touchdown to make it a one possession game, 27-24. On the following Pittsburgh possession, the Steelers drove from their own nine-vard line to the Tennessee 19-vard line. However. Roethlisberger threw an interception in the end zone to DB Amani Hooker for a touchback. With two and a half minutes remaining in regulation and the Titans trailing by three, Tennessee moved the ball efficiently from their own 25-yard line to the Pittsburgh 28-yard line. With 19 seconds remaining, K Stephen Gostkowski attempted a game-tying 45-yard field goal, but the kick went wide right as Pittsburgh handed Tennessee their first loss of the season, 27-24. SCOPING

SCOKING						
	1	2	3	4	Final	
Pittsburgh	7	17	3	0	27	
Tennessee	0	7	10	7	24	
TEAM 000	DINIO DI	A 3./				TIME

l	ILAM	SCORING PLAY	IIME
l	Steelers	D.Johnson 11 yd. pass from B.Roethlisberger (C.Boswell kick)	1-5:42
l	Steelers	B.Snell 1 yd. run (C.Boswell kick)	2-12:16
l	Titans	C.Davis 4 yd. pass from R.Tannehill (S.Gostkowski kick)	2-5:26
l	Steelers	C.Boswell 38 yd. Field Goal	2-2:50
l	Steelers	D.Johnson 9 yd. pass from B.Roethlisberger (C.Boswell kick)	2-0:52
l	Steelers	C.Boswell 30 yd. Field Goal	3-10:26
l	Titans	A.Brown 73 yd. pass from R.Tannehill (S.Gostkowski kick)	3-9:36
l	Titans	S.Gostkowski 51 yd. Field Goal	3-2:55
l	Titans	D.Henry 1 yd. run (S.Gostkowski kick)	4-10:13

Missed FGs: S. Gostkowski 45WR

Attendance: 10,355 Time of Game: 3:06

Weather: 55°, Cloudy, wind NNW 3 mph

Referee: Shawn Hochuli



TEAM STATISTICS

	Steelers	Titans
TOTAL FIRST DOWNS	23	15
THIRD DOWN EFFICIENCY	13-18-72%	5-13-38%
FOURTH DOWN EFFICIENCY	0-0-0%	0-1-0%
TOTAL NET YARDS	362	292
Plays - Avg.	74-4.9	56-5.2
NET YARDS RUSHING	94	82
Rushes - Avg.	25-3.8	23-3.6
NET YARDS PASSING	268	210
Sacks - Yards Lost	0-0	2-10
PASS ATT-COMP-INT	49-32-3	31-18-0
PUNTS - Avg.	2-50.0	4-60.5
Net Punting Average	47.5	39.8
PUNT RETURNS - Yards	3-83	1-5
KICKOFF RETURNS - Yards	1-17	3-43
INTERCEPTIONS - Yards	0-0	3-18
PENALTIES Number and Yards	8-69	7-73
FUMBLES - Lost	2-0	1-0
TOUCHDOWNS	3	3
EXTRA POINTS Made-Attempts	3-3	3-3
FIELD GOALS Made-Attempts	2-2	1-2
RED ZONE EFFICIENCY	3-5-60%	
GOAL TO GO EFFICIENCY	2-2-100%	2-2-100%
SAFETIES	0	0
GIVEAWAYS	3	0
TAKEAWAYS	0	3
TIME OF POSSESSION	36:37	23:23

STEELERS STARTERS	<u>S</u>		TITA	NS:	STARTERS			
OFFENSE	DEFENSE		OFF	ENS	E	DEFE	NSE	
WR 18 D.Johnson	DT 97	C.Heyward	WR	84	C.Davis	NT	90	D.Jones
LT 78 A.Villanueva	NT 94	T.Alualu	TE	81	J.Smith	DT	98	J.Simmons
LG 71 M.Feiler	DE 91	S.Tuitt	LT	70	T.Sambrailo	OLB	99	J.Clowney
C 53 M.Pouncey	LOLB 90	T.Watt	LG	76	R.Saffold	ILB	54	R.Evans
RG 66 D.DeCastro	LILB 41	R.Spillane	С	60	B.Jones	ILB	55	J.Brown
RT 76 C.Okorafor	RILB 98	V.Williams	RG	64	N.Davis	OLB	58	H.Landry
TE 85 E.Ebron	ROLB 48	B.Dupree	RT	71	D.Kelly	CB	23	T.Smith
RB 30 J.Conner	LCB 23	J.Haden	TE	85	M.Pruitt	CB	26	K.Fulton
TE 11 C.Claypool	FS 39	M.Fitzpatrick	WR	11	A.Brown	SS	24	K.Vaccaro
QB 7 B.Roethlisberger	SS 34	Te.Edmunds	QB	17	R.Tannehill	FS	31	K.Byard
WR 19 J.Smith-Schuster	rRCB 22	S.Nelson	RB	22	D.Henry	СВ	21	M.Butler

STEELERS INDIVIDUAL STATISTICS

Rushing	Att	Yds	Avg	Lg	TD
J.Conner	20	82	4.1	24	0
A.McFarland	1	6	6.0	6	0
J.Samuels	1	5	5.0	5	0
B.Snell	2	2	1.0	1	1
B.Roethlisberger	1	-1	-1.0	-1	0
Total	25	94	3.8	24	1
Passing At	t Cm	p Yds	TD	Lg IN	Rt
B.Roethlisberger 49			2	28 3	67.4
Total 49	3	2 268	2	28 3	67.4
Receiving	No	Yds	Ava	La	TD
Receiving J.Smith-Schuster	No	Yds 85	Avg 9.4	Lg 28	TD
J.Smith-Schuster	9	85	9.4	28	0
J.Smith-Schuster D.Johnson	9	85 80	9.4 8.9	28 14	0 2
J.Smith-Schuster D.Johnson E.Ebron	9 9 6	85 80 50	9.4 8.9 8.3	28 14 22	0 2 0
J.Smith-Schuster D.Johnson E.Ebron J.Conner	9 9 6 3	85 80 50 29	9.4 8.9 8.3 9.7	28 14 22 18	0 2 0 0
J.Smith-Schuster D.Johnson E.Ebron J.Conner V.McDonald	9 9 6 3 2	85 80 50 29 14	9.4 8.9 8.3 9.7 7.0	28 14 22 18 9	0 2 0 0
J.Smith-Schuster D.Johnson E.Ebron J.Conner V.McDonald R.McCloud	9 9 6 3 2	85 80 50 29 14 12	9.4 8.9 8.3 9.7 7.0 6.0	28 14 22 18 9	0 2 0 0 0

Leading Tacklers (Press Box Totals)

V. Williams 10-9-1; J. Haden 7-4-3; T. Watt 5-4-1

Sacks: V. Williams 1; T. Watt 1 FF: None FR: J. None

None

TITANS INDIVIDUAL STATISTICS

Rushing		Att	Yds	Avg		Lg	TD
D.Henry		20	75	3.8		17	1
R.Tannehill		2	5	2.5		4	0
J.McNichols		1	2	2.0		2	0
Total		23	82	3.6		17	1
Passing	Att	Cmp	Yds	TD	Lg	IN	Rt
R.Tannehill	30	18	3 220	2	73	0.	104.9
B.Kern	1	(0 (0	0	0	39.6
Total	31	18	220	2	73	0	101.5
Receiving		No	Yds	Avg		Lg	TD
A.Brown		6	153	25.5		73	1
C.Davis		6	35	5.8		7	1
A.Firkser		2	7	3.5		4	0
D.Henry		2	-3	-1.5		-1	0

A.Humphries	1	19	19.0	19	0
J.Smith	1	9	9.0	9	0
Total	18	220	12.2	73	2
Interceptions	No	Yds	Avg	Lg	TD
Interceptions D.Cruikshank	<u>No</u> 1	<u>Yds</u> 13	13.0	Lg 13	<u> 1D</u>
	No 1 1				
D.Cruikshank	1	13	13.0	13	0

Leading Tacklers (Press Box Totals)

J. Brown 8-7-1; M. Butler 8-7-1; K. Byard 6-6-0

Sacks: None

FF: J. Clowney 1; V. Beasley 1 FR: None

2020 TITANS GAME-BY-GAME SUMMARIES



Week 8: Titans 20, Bengals 31 Sunday, Nov. 1, 2020 • 1:00 p.m. ET • Paul Brown Stadium



In Week 8 of the 2020 season the Titans traveled to Cincinnati to face the Bengals and fell by a score of 31-20.

Cincinnati got on the board on their opening possession and never relinquished the lead. Bengals QB **Joe Burrow** constructed a 12-play, 57-yard drive that saw two first down receptions by Bengals WR **Tee Higgins** and culminated in a 33-yard field goal by Bengals K **Randy Bullock**. Cincinnati took a 3-0 lead. Later in the first quarter, Tennessee drove down the field into Bengals territory with aid by a 24-yard reception by WR **Corey Davis**. However, K **Stephen Gostkowski**'s 53-yard attempt hit the upright as the score remained 3-0.

In the second quarter, Cincinnati extended the lead with a nine-play, 57-yard scoring drive. Bengals WR **Tyler Boyd** contributed a 13-yard catch before Bengals RB **Samaje Perine** scored on a one-yard touchdown run for a 10-0 lead. However, Tennessee responded on the ensuing possession with a scoring drive of their own that featured eight consecutive run plays. RB **Derrick Henry** carried the ball six times for 43 yards, and RB **D'Onta Foreman** added two carries for 14 yards, before Henry found the end zone on a three-yard touchdown run. The Titans cut the lead, 10-7.

The Bengals put together a 73-yard scoring drive on their ensuing possession. Higgins contributed two first-down receptions which allowed Bengals HB **Giovani Bernard** to score on a 12-yard touchdown as Cincinnati took a 17-7 lead into halftime.

In the fourth quarter, Burrow found Boyd in the end zone for a seven-yard touchdown to extend Cincinnati's lead to 24-7. On the ensuing Titans possession, Tennessee put together a 75-yard scoring drive. With two first-down rushes contributed by Henry, a first-down catch by Davis, and another first-down carry added by RB **Jeremy McNichols**, Tannehill was then able to connect with WR **A.J. Brown** for a nine-yard touchdown, 24-14 Bengals.

Cincinnati responded with another touchdown on their following drive. Perine contributed a 16-yard run and Boyd caught an 18-yard reception before Burrow threw a six-yard touchdown strike to Bernard. The Bengals widened the lead, 31-14.

Trailing by 17, Tennessee replied on their ensuing possession with a touchdown score to inch closer to Cincinnati. TE **Anthony Firkser** caught two passes for 36 yards, and Davis added two receptions for 22 yards, before Tannehill connected with Davis for a 12-yard touchdown. The point after conversion attempt was unsuccessful, 31-20. Ultimately Tennessee could not construct a comeback and fell on the road to Cincinnati.

SCORING						
	1	2	3	4	Final	
Tennessee	0	7	0	13	20	
Cincinnati	3	14	0	14	31	

TEAM	SCORING PLAY	TIME
Bengals	R.Bullock 33 yd. Field Goal	1-9:48
Bengals	S.Perine 1 yd. run (R.Bullock kick)	2-10:26
Titans	D.Henry 3 yd. run (S.Gostkowski kick)	2-6:04
Bengals	G.Bernard 12 yd. run (R.Bullock kick)	2-0:32
Bengals	T.Boyd 7 yd. pass from J.Burrow (R.Bullock kick)	4-13:55
Titans	A.Brown 9 yd. pass from R.Tannehill (S.Gostkowski kick)	4-11:20
Bengals	G.Bernard 6 yd. pass from J.Burrow (R.Bullock kick)	4-7:30
Titans	C.Davis 12 yd. pass from R.Tannehill (pass failed)	4-5:56

Missed FGs: S. Gostkowski 53RU

Attendance: 9,712 Time of Game: 3:09

Weather: 48°, Sunny, wind W 24 mph

Referee: Scott Novak



TEAM STATISTICS

	Titans	Bengals
TOTAL FIRST DOWNS	27	27
THIRD DOWN EFFICIENCY	5-9-56%	10-15-67%
FOURTH DOWN EFFICIENCY	1-1-100%	1-1-100%
TOTAL NET YARDS	441	367
Plays - Avg.	60-7.4	69-5.3
NET YARDS RUSHING	218	118
Rushes - Avg.	29-7.5	
NET YARDS PASSING	223	249
Sacks - Yards Lost	1-10	0-0
PASS ATT-COMP-INT	30-18-1	37-26-0
PUNTS - Avg.	2-36.0	
Net Punting Average	26.0	42.3
PUNT RETURNS - Yards	1-3	0-0
KICKOFF RETURNS - Yards	2-30	4-97
INTERCEPTIONS - Yards	0-0	1-0
PENALTIES Number and Yards	7-68	
FUMBLES - Lost	0-0	1-0
TOUCHDOWNS	3	4
EXTRA POINTS Made-Attempts	2-3	4-4
FIELD GOALS Made-Attempts	0-1	1-1
RED ZONE EFFICIENCY	3-4-75%	
GOAL TO GO EFFICIENCY	2-3-67%	2-2-100%
SAFETIES	0	0
GIVEAWAYS	1	0
TAKEAWAYS	0	1
TIME OF POSSESSION	24:03	35:57

TITANS STARTERS			BENGA	LS STARTERS	3		
OFFENSE	DEFENSE	:	OFFENS	SE .	DEFE	NSE	
WR 84 C.Davis	DB 35	C.Jackson	WR 18	A.Green	LDE	91	A.Bledsoe
TE 81 J.Smith	NT 90	D.Jones	LOT 77	H.Adeniji	NT	99	C.Covington
LT 70 T.Sambrailo	DT 98	J.Simmons	LG 63	D.Calhoun	DT	76	M.Daniels
LG 76 R.Saffold III	OLB 99	J.Clowney	C 53	B.Price	RDE	58	C.Lawson
C 60 B.Jones	ILB 54	R.Evans	RG 62	A.Redmond	LB	56	J.Bynes
RG 64 N.Davis	ILB 55	J.Brown	ROT 74	F.Johnson	LB	57	G.Pratt
RT 71 D.Kelly	OLB 58	H.Landry III	TE 89	D.Sample	DE/D	T70	M.Hunt
TE 85 M.Pruitt	CB 33	J.Joseph	WR 19	A.Tate	CB	38	L.Sims
WR 11 A.Brown	SS 24	K.Vaccaro	WR 85	T.Higgins	CB	22	W.Jackson III
QB 17 R.Tannehill	FS 31	K.Byard	QB 9	J.Burrow	S	24	V.Bell
RB 22 D.Henry	CB 21	M.Butler	HB 25	G.Bernard	S	30	J.Bates III

|--|

Rushing	Att	Yds	Avg	Lg	<u>TD</u>
D.Henry	18	112	6.2	21	1
J.McNichols	4	49	12.3	17	0
D.Foreman	5	37	7.4	15	0
R.Tannehill	2	20	10.0	15	0
Total	29	218	7.5	21	1
Passing	Att Cm	p Yds	TD	Lg IN	Rt
R.Tannehill	30 1	8 233	2	27 1	92.8
Total	30 1	8 233	2	27 1	92.8
Receiving	No	Yds	Avg	Lg	<u>TD</u>
C.Davis	8	128	16.0	27	1
A.Brown	4	0.4	~ ^	^	4
,	4	24	6.0	9	1
A.Firkser	2	36	18.0	26	0
				-	
A.Firkser	2	36	18.0	26	0
A.Firkser J.Smith	2	36 29	18.0 14.5	26 19	0
A.Firkser J.Smith K.Raymond	2 2 1	36 29 11	18.0 14.5 11.0	26 19 11	0 0
A.Firkser J.Smith K.Raymond K.Blasingame	2 2 1 1	36 29 11 5	18.0 14.5 11.0 5.0	26 19 11 5	0 0 0 0

Leading Tacklers (Press Box Totals)

J. Brown 12-7-5; J. Joseph 9-7-2; M. Butler 8-5-3

Sacks: None FF: None FR: None

BENGALS INDIVIDUAL STATISTICS

Rushing	Att	Yds	Avg	Lg	<u>TD</u>
G.Bernard	15	62	4.1	12	1
S.Perine	10	32	3.2	16	1
J.Burrow	3	9	3.0	7	0
T.Boyd	2	9	4.5	5	0
T.Higgins	2	6	3.0	6	0
Total	32	118	3.7	16	2
Passing	Att Cmp	Yds	TD	Lg IN	Rt
J.Burrow	37 26	249	2	24 01	106.7
Total	37 26	249	2	24 0	106.7
Receiving	No	Yds	Avg	Lg	TD
A.Tate	7	65	9.3	15	0
T.Higgins	6	78	13.0	24	0
T.Boyd	6	67	11.2	18	1
G.Bernard	3	16	5.3	10	1
A.Green	2	19	9.5	13	0
S.Perine	1	2	2.0	2	0
C.Carter	1	2	2.0	2	0
Total	26	249	9.6	24	2
Interceptions	No	Yds	Avg	Lg	TD
J. Bates III	1	0	0.0	0	0
Total	1	0	0.0	0	0

Leading Tacklers (Press Box Totals)

J. Bates 11-9-2; L. Sims 6-6-0; V. Bell 5-3-2

Sacks: L. Wilson 1 FF: None FR: None

2020 TITANS GAME-BY-GAME SUMMARIES



Week 9: Titans 24, Bears 17 Sunday, Nov. 8, 2020 • 12:00 p.m. CT • Nissan Stadium



In Week 9 of the 2020 season the Titans hosted the Chicago Bears and won by a score of 24-17. Tennessee's defense limited Chicago to two third-down conversions on 15 attempts and allowed the Bears to rush for just 56 yards. Tennessee's defense limited Chicago to two third-down conversions on 15 attempts and allowed the Bears to rush for just 56 yards.

Tennessee got on the board first with an eight-play, 56-yard scoring drive and never relinquished the lead. WR **A.J. Brown** caught a 38-yard pass to help move the chains before K **Stephen Gostkowski** ultimately made a 40-yard field goal for an early 3-0 lead.

In the second quarter, the Titans extended the lead with a 91-yard scoring drive. RB **Derrick Henry** carried the ball for five consecutive plays, and Brown added a 17-yard reception before he then bulldozed his way into the end zone on a 40-yard touchdown catch to make it 10-0 Tennessee.

In the third quarter with Chicago driving toward the red zone, Bears QB **Nick Foles** threw a short pass to Bears RB **David Montgomery**, but DL **Jeffery Simmons** forced him to fumble. CB **Desmond King II** scooped up the fumble and returned it for a 63-yard touchdown to extend the Titans lead, 17-0.

Chicago got on the board in the fourth quarter on a 15-play scoring drive. Bears WR Allen Robinson II contributed a 23-yard catch to help move the sticks but Chicago was halted at the Tennessee four-yard line. Bears K Cairo Santos converted a 23-yard field goal to make it a 17-3 game. On the ensuing Titans possession, Tennessee quickly added another touchdown. Henry broke free for a 26-yard gain, and QB Ryan Tannehill threw a 30-yard pass to TE Jonnu Smith to give the Titans a first down at the Chicago two-yard line. On the next play, Tannehill tossed a two-yard touchdown pass to Smith to put Tennessee up, 24-3.

Chicago responded on the next possession with a touchdown of their own. Robinson contributed a 27-yard catch to bring the Bears into Titans territory before Foles ultimately connected with Bears RB **Ryan Nall** for a six-yard touchdown. Chicago moved closer, 24-10.

Later in the fourth quarter, the Bears tacked on another score on an 80-yard possession. Nall added two first-down receptions, and Robinson contributed an 11-yard first down, before Foles threw an eight-yard touchdown to Bears TE **Jimmy Graham**. Chicago made it a one possession game at 24-17 but could not recover an onside kick as the Titans advanced to 6-2 on the season.

SCORING						
	1	2	3	4	Final	
Chicago	0	0	0	17	17	
Tennessee	3	7	7	7	24	

TEAM	SCORING PLAY	TIME
Titans	S.Gostkowski 40 yd. Field Goal	1-4:22
Titans	A.Brown 40 yd. pass from R.Tannehill (S.Gostkowski kick	()2-4:39
Titans	D.King 63 yd. fumble return (S.Gostkowski kick)	3-4:41
Bears	C.Santos 22 yd. Field Goal	4-12:30
Titans	J.Smith 2 yd. pass from R.Tannehill (S.Gostkowski kick)	4-8:10
Bears	R.Nall 6 yd. pass from N.Foles (C.Santos kick)	4-5:06
Bears	J.Graham 8 yd. pass from N.Foles (C.Santos kick)	4-1:04

Missed FGs: None Attendance: 13,871 Time of Game: 3:07

Weather: 77°, Sunny, wind SE 14 mph

Referee: Ronald Torbert



TEAM STATISTICS

	Bears	Titans
TOTAL FIRST DOWNS	22	11
THIRD DOWN EFFICIENCY	2-15-13%	6-15-40%
FOURTH DOWN EFFICIENCY	3-4-75%	0-0-0%
TOTAL NET YARDS	375	228
Plays - Avg.	75	55
NET YARDS RUSHING	56	92
Rushes - Avg.	20-2.8	31-3.0
NET YARDS PASSING	319	136
Sacks - Yards Lost	3-16	3-22
PASS ATT-COMP-INT	52-36-0	21-10-0
PUNTS - Avg.	6-49.7	8-50.5
Net Punting Average	38.2	40.0
PUNT RETURNS - Yards	6-64	3-49
KICKOFF RETURNS - Yards	3-53	2-37
INTERCEPTIONS - Yards	0-0	0-0
PENALTIES Number and Yards	5-35	6-57
FUMBLES - Lost	3-2	0-0
TOUCHDOWNS	2	3
EXTRA POINTS Made-Attempts	2-2	3-3
FIELD GOALS Made-Attempts	1-1	1-1
RED ZONE EFFICIENCY	2-3-67%	
GOAL TO GO EFFICIENCY	2-3-67%	
SAFETIES	0	0
GIVEAWAYS	2	0
TAKEAWAYS	0	2
TIME OF POSSESSION	33:54	26:06

BEARS	STARTERS				TITANS STARTERS						
OFFENS	SE .	DEFE	NSE		OFF	OFFENSE			DEFENSE		
WR 12	A.Robinson	DT	96	A.Hicks	WR	84	C.Davis	DE	94	J.Crawford	
TE 80	J.Graham	NT	98	B.Nichols	TE	81	J.Smith	NT	90	D.Jones	
RT 69	R.Coward	DE	92	B.Urban	LT	70	T.Sambrailo	DT	98	J.Simmons	
RG 74	G.Ifedi	OLB	52	K.Mack	LG	76	R.Saffold III	ILB	54	R.Evans	
C 64	A.Bars	ILB	58	R.Smith	С	60	B.Jones	ILB	55	J.Brown	
	A.Hambright	ILB	59	D.Trevathan	RG	64	N.Davis	OLB	58	H.Landry III	
LT 72	C.Leno	OLB	94	R.Quinn	RT	71	D.Kelly	CB	39	B.Borders	
QB 9	N.Foles	CB	23	K.Fuller	WR	11	A.Brown	CB	33	D.King	
WR 88	R.Ridley	S	38	Ta.Gipson	QB	17	R.Tannehill	SS	24	K.Vaccaro	
WR 84	C.Patterson	S	39	E.Jackson	FB	41	K.Blasingam	eFS	31	K.Byard	
WR 11	D.Mooney	СВ	33	J.Johnson	RB	22	D.Henry	СВ	21	M.Butler	

Rushing

D.Henry

BEARS	INDIVIDUAL	STATISTICS

Rushing	Att		Yds	Av	q	Lg	TD
D.Montgomery		14	30	2.	1	5	0
C.Patterson		3	13	4.3	3	6	0
B.Mingo		1	11	11.0	О	11	0
N.Foles		2	2	1.0	0	2	0
Total		20	56	2.8	В	11	0
Passing	Att	Cm	p Yd:	s TD	Lg	IN	Rt
N.Foles	52	3	6 33	5 2	34	0	99.4
Total	52	3	6 33	5 2	34	0	99.4
Receiving		No	Yds	Av	9	Lg	TD
A.Robinson		7	81	11.0	6	27	0
J.Graham		6	55	9.2	2	24	1
A.Miller		5	59	11.8	В	34	0
D.Mooney		5	43	8.0	6	22	0
R.Nall		4	35	8.8	В	16	1
C.Patterson		4	27	6.8	В	9	0
D.Montgomery		3	12	4.0	0	13	0
R.Ridley		2	23	11.	5	18	0
Total		36	335	9.3	3	34	2
Interceptions		No	Yds	Av	9	Lg	TD
None							

Leading Tacklers (Press Box Totals)

R. Smith 11-9-2; A. Hicks 6-4-2; B. Skrine 6-4-2

Sacks: R. Smith 1; M. Edwards 1; B. Nichols 1 FF: None FR: None

TITANS INDIVIDUAL STATISTICS

68

Avg

3.2

0

26

D.Foreman		5	11	2.2		3	0
J.McNichols		2	10	5.0		5	0
R.Tannehill		3	3	1.0		5	0
Total		31	92	3.0		26	0
Passing	Att	Cmp	Yds	TD	Lg	IN	Rt
R.Tannehill	21	10	158	2	40	01	04.9
Total	21	10	158	2	40	01	04.9
Receiving		No	Yds	Avg		Lg	TD
A.Brown		4	101	25.3		40	1
A.Firkser		3	19	6.3		12	0
J.Smith		2	32	16.0		30	1
C.Batson		1	6	6.0		6	0
Total		10	158	15.8		40	2
Interceptions		No	Yds	Avg		Lg	TD
None							

Leading Tacklers (Press Box Totals)

J. Brown 10-6-4; B. Borders 9-7-2; D. Jones 7-5-2; A. Hooker 7-5-2

Sacks: J Brown 1; H. Landry 1; R. Evans 0.5; D. Jones 0.5 FF: J. Brown 1; J. Simmons 1 FR: J. Simmons 1;

D. King 1

2020 Review Tennessee Titans 2021 Media Guide

2020 TITANS GAME-BY-GAME SUMMARIES



Week 10: Titans 17, Colts 34 Thursday, Nov. 12, 2020 • 7:20 p.m. CT • Nissan Stadium



In Week 10 of the 2020 season the Titans hosted Indianapolis for a Thursday Night Football matchup, the first of two meetings within a three-week span against the Colts. Tennessee lost the contest by a score of 34-17 and fell to 6-3 on the season.

The Titans opened with a touchdown on their first possession. WR Cameron Batson gave the offense good field position with a 35-yard kick return, and QB Ryan Tannehill threw firstdown passes to FB/RB Khari Blasingame, WR A.J. Brown and WR Corey Davis. The drive culminated in a five-yard touchdown pass to RB D'Onta Foreman and an early 7-0 lead. As Indianapolis took over for their first series, Colts QB Philip Rivers quided his offense down into Tennessee territory. Facing a fourth-and-one at the Titans 29-yard line, Colts RB Jordan Wilkins took the handoff but was swiftly stuffed by CB Malcolm Butler and caused a turnover on downs.

Later in the first quarter, Indianapolis put together an 11-play scoring drive and was able to tack on a field goal to make it a 7-3 game.

Tennessee extended the lead in the second quarter with an eight-play scoring drive. RB Derrick Henry broke free for a 20-yard gain to move the sticks before K Stephen Gostkowski converted a 50-yard field goal, 10-3 Titans. However, Indianapolis knotted the score on the ensuing possession. Rivers threw first-down passes to Colts RB Nyheim Hines, Colts WR Michael Pittman Jr., and to Colts RB Jonathan Taylor, before Hines caught a 13-yard touchdown pass to make it a 10-10 contest.

The Titans replied immediately and scored a touchdown to regain the lead. Henry rushed for two first downs and Davis added an 18-yard grab before TE Jonnu Smith ran in for a one-yard rushing score. Tennessee went ahead of Indianapolis, 17-10. The Colts regained possession and quickly constructed a scoring drive before the end of the first half. Facing a second-and-eight at the Tennessee nine-yard line with 16 seconds remaining, Rivers was sacked by DL DaQuan Jones for a loss of 11. Indianapolis was forced to settle for a field goal, making it a 17-13 game heading into halftime.

In the third quarter, the Titans defense registered a goal line stand but they suffered a three-and-out at their own 10-yard line. P Trevor Daniel shanked the punt and pushed the Colts back just 17 yards. Indianapolis took over at the Tennessee 27-yard line and quickly found the end zone as Hines ran for a two-yard touchdown. The Colts took the lead, 20-17. On the following Tennessee possession, the Titans again had a three-and-out at their own

26-yard line. Daniel's punt was blocked by Colts LB **E.J. Speed** and returned for a six-yard touchdown by Colts CB **T.J. Carrie**. Indianapolis took a 27-17 lead.

In the fourth quarter, Indianapolis recorded a four-play scoring drive. Pittman caught a 40-yard pass to flip field position as Colts QB Jacoby Brissett entered the game and rushed for a two-yard score. Indianapolis took a 34-17 lead. The Titans were unable to mount a comeback and fell to the Colts at home.

SCORING						
	1	2	3	4	Final	
Indianapolis	3	10	14	7	34	
Tennessee	7	10	0	0	17	

TEAM	SCORING PLAY	TIME
Titans	D.Foreman 5 yd. pass from R.Tannehill (S.Gostkowski kick)	1-11:50
Colts	R.Blankenship 24 yd. Field Goal	1-0:36
Titans	S.Gostkowski 50 yd. Field Goal	2-11:12
Colts	N.Hines 13 yd. pass from P.Rivers (R.Blankenship kick)	2-7:49
Titans	J.Smith 1 yd. run (S.Gostkowski kick)	2-2:54
Colts	R.Blankenship 43 yd. Field Goal	2-0:00
Colts	N.Hines 2 yd. run (R.Blankenship kick)	3-2:51
Colts	T.Carrie 6 yd. return of blocked punt (R.Blankenship kick)	3-1:52
Colts	J.Brissett 2 yd. run (R.Blankenship kick)	4-9:21

Missed FGs: S. Gostkowski 44WR

Attendance: 13,949 Time of Game: 2:57

Weather: 56°, Clear, wind N 6 mph

Referee: Brad Allen



TEAM STATISTICS

	Colts	Titans
TOTAL FIRST DOWNS	26	25
THIRD DOWN EFFICIENCY	4-12-33%	3-10-30%
FOURTH DOWN EFFICIENCY	3-5-60%	0-1-0%
TOTAL NET YARDS	430	294
Plays - Avg.	69-6.2	60-4.9
NET YARDS RUSHING	133	157
Rushes - Avg.	29-4.6	32-4.9
NET YARDS PASSING	297	137
Sacks - Yards Lost	1-11	1-10
PASS ATT-COMP-INT	39-29-0	27-15-0
PUNTS - Avg.	1-46.0	3-21.3
Net Punting Average	44.0	21.3
PUNT RETURNS - Yards	0-0	1-2
KICKOFF RETURNS - Yards	3-67	2-60
INTERCEPTIONS - Yards	0-0	0-0
PENALTIES Number and Yards	9-73	3-30
FUMBLES - Lost	0-0	0-0
TOUCHDOWNS	4	2
EXTRA POINTS Made-Attempts	4-4	2-2
FIELD GOALS Made-Attempts	2-2	1-2
RED ZONE EFFICIENCY	3-6-50%	2-4-50%
GOAL TO GO EFFICIENCY	1-2-50%	2-2-100%
SAFETIES	0	0
GIVEAWAYS	0	0
TAKEAWAYS	0	0
TIME OF POSSESSION	31:18	28:42

COLTS	STARTERS				TI	TITANS STARTERS							
OFFENS	SE	DEFE	INSE		OI	OFFENSE				DEFENSE			
WR 13	T.Hilton	DE	50	J.Houston	TE		87	G.Swaim	NT	90	D.Jones		
LT 74	A.Castonzo	DT	99	D.Buckner	TE		81	J.Smith	DT	98	J.Simmons		
LG 56	Q.Nelson	NT	90	G.Stewart	LT		70	T.Sambrailo	OLB	99	J.Clowney		
C 78	R.Kelly	DE	96	D.Autry	LC	ì	76	R.Saffold III	ILB	54	R.Evans		
RG 64	M.Glowinski	WLB	53	D.Leonard	С		60	B.Jones	ILB	55	J.Brown		
RT 72	B.Smith	MLB	54	A.Walker	R	3	64	N.Davis	OLB	58	H.Landry III		
TE 80	T.Burton	SAM	58	B.Okereke	R	•	71	D.Kelly	CB	39	B.Borders		
WR 11	M.Pittman	CB	38	T.Carrie	W	7	14	K.Raymond	CB	33	D.King		
WR 14	Z.Pascal	FS	32	J.Blackmon	QI	3	17	R.Tannehill	SS	24	K.Vaccaro		
QB 17	P.Rivers	SS 37 K.Willis		FE	} .	41	K.Blasingame	eFS	31	K.Byard			
RB 28	RB 28 J.Taylor CB 27 X.Rhodes						22	D.Henry	СВ	21	M.Butler		
	COLTS INDIVIDUAL STATISTICS							TITANS INDIVIDUAL STATISTICS					

J.Smith Total

	TE	80	T.Burton		SAM	58	B.Oke	reke	:	R1	7	1 D).Kelly	CI
	WR	11	M.Pittmar	1	CB	38	T.Carr	ie		W	R 1	4 K	(.Raymond	CI
	WR	14 Z.Pascal FS 32		J.Blac	kmo	n	QI	3 1	7 F	R.Tannehill	SS			
	QB	17	P.Rivers		SS	37	K.Willi	s		FE	4	1 K	(.Blasingam	eFS
	RB	28	J.Taylor		CB	27	X.Rho	des		RE	3 2	2 D	D.Henry	CE
COLTS INDIVIDUAL STATISTICS											TIT	ANS INDIV	DU	
	Rus	hing		٩tt	Yds	A۱	vg	Lg	TD	Rι	ıshiı	ng	Att	
	N.Hi	nes		12	70	5	5.8	14	1	D.	Hen	ry	19	

0.11111111		0		0.0	,		0
M.Pittman		1	21	21.0)	21	0
J.Taylor		7	12	1.7	7	4	0
J.Brissett		1	2	2.0)	2	1
Total		29	133	4.6	6	21	2
Passing	Att	Cm	p Yd:	s TD	Lg	IN	Rt
P.Rivers	39	2	9 30	8 1	40	0	105.5
Total	39	2	9 30	8 1	40	0	105.5
Receiving		No	Yds	Αν <u>ς</u>	1	Lg	TD
M.Pittman		7	101	14.4	1	40	0
N.Hines		5	45	9.0)	13	1
T.Hilton		4	40	10.0)	12	0
Z.Pascal		4	33	8.3	3	18	0
T.Burton		3	24	8.0)	14	0
M.Alie-Cox		3	19	6.3	3	11	0
J.Taylor		2	25	12.5	5	14	0
D.Harris		1	21	21.0)	21	0
Total		29	308	10.6	6	40	1

Interceptions Yds Ava

Leading Tacklers (Press Box Totals) D. Leonard 9-3-6; K. Willis 8-5-3; D. Buckner 5-3-

2; G. Stewart 5-3-2

Sacks: D. Autry 1 FF: None FR: None

Rushing	Att	Yds	Avg	Lg	TD
D.Henry	19	103	5.4	20	0
J.McNichols	3	26	8.7	16	0
D.Foreman	7	18	2.6	8	0
R.Tannehill	2	9	4.5	5	0

Passing	Att	Cmp	Yds	TD	La	IN	R
R.Tannehill		15					
Total	27	15	147	1	21	0	83.4

Receiving	No	Yds	Avg	Lg	TD
C.Davis	5	67	13.4	20	0
J.Smith	2	14	7.0	8	0
C.Batson	2	8	4.0	5	0
A.Brown	1	21	21.0	21	0
K.Blasingame	1	13	13.0	13	0
J.McNichols	1	8	8.0	8	0
D.Henry	1	6	6.0	6	0
A.Firkser	1	5	5.0	5	0
D.Foreman	1	5	5.0	5	1
Total	15	147	9.8	21	1

Interceptions No Yds Avg Lg TD

Leading Tacklers (Press Box Totals)

K. Byard 10-6-4; K. Vaccaro 8-5-3; J. Brown 7-5-2

Sacks: D. Jones 1 FF: None FR: None

2020 TITANS GAME-BY-GAME SUMMARIES



Week 11: Titans 30, Ravens 24 Sunday, Nov. 22, 2020 • 1:00 p.m. ET • M&T Bank Stadium

SCORING



5-5:21

In Week 11 of the 2020 season the Titans traveled to Baltimore to face the Ravens and won in overtime by a score of 30-24.

Tennessee got on the board first on it's opening possession with a nine-play, 79-yard scoring drive. QB Ryan Tannehill threw passes for first downs to WR Cameron Batson, TE Anthony Firkser and TE Jonnu Smith, before connecting with Smith for a one-yard touchdown and an early 7-0 lead. On the following Baltimore possession, the Ravens drove down into the red zone but were held to a 30-yard field goal to make it a 7-3 contest.

In the second quarter, Tannehill was intercepted by Ravens OLB **Tyus Bowser** who returned the ball 25 yards to give Baltimore possession at the Tennessee 22-yard line. The Ravens were kept out of the end zone but capitalized on the turnover with a 27-yard field goal to make it a 7-6 game. Later in the second quarter, Baltimore put together a nine-play scoring drive to take the lead. Ravens QB **Lamar Jackson** threw a 30-yard pass to Ravens TE **Mark Andrews** to move the sticks before Ravens RB **J.K. Dobbins** found the end zone on a two-yard rushing score. Baltimore's two-point conversion attempt was successful as Jackson connected with Dobbins to make it 14-7 Baltimore.

The Titans added points on the ensuing possession with a 14-play scoring drive that saw a 20yard rush by Tannehill and featured QB Logan Woodside throwing a seven-yard pass to WR Nick Westbrook-Ikhine on a fake punt. K Stephen Gostkowski successfully made a 40-yard kick, 14-10 Baltimore.

The Ravens extended the lead in the third quarter as Jackson found Andrews for a 31-yard touchdown to make it 21-10 in favor of Baltimore. However, Tennessee replied immediately and began to gain momentum. First, the Titans added another 40-yard field goal to make it a 21-13 game. Then on the ensuing Baltimore possession, DB **Amani Hooker** picked off Jackson to give the Titans possession at their own 15-yard line. The drive resulted in a 12-play, 81-yard possession with WR **Corey Davis** adding a 16-yard reception and RB **Derrick Henry** contributing 36 yards on the ground. Ultimately, Gostkowski converted a 22-yard field goal as the Titans inched closer, 21-16.

Later in the fourth quarter, Tennessee took the lead as Tannehill engineered a 90-yard scoring drive. Davis made a 22-yard catch and WR A.J. Brown caught a 25-yard ball to get the Titans into the red zone. Tannehill then connected with Brown who bulldozed his way into the end zone for a 14-yard touchdown. The two-point conversion attempt was successful as Tannehill ran it in himself, and Tennessee took a 24-21 lead. Baltimore took over with 2:18 remaining in regulation and replied with a field goal to tie the game at 24-24 and send it to overtime.

Baltimore won the coin toss and had possession first. However, the Tennessee defense stifled the Ravens, sacking Jackson for a loss of nine and forcing Baltimore to punt. The Titans offense took the

field and swiftly gained ground. Davis caught two passes for 25 yards and Brown posted an 11-yard catch before Henry took the handoff and ran 29 yards for a walk-off game-winning touchdown. Tennessee won the overtime road game by a score of 30-24.

	1	2	3	4	ОТ	Final
Tennesse	e 7	3	3	11	6	30
Baltimore	9 3	11	7	3	0	24
TEAM	SCORING PL	AY				TIME
Titans	J.Smith 1 yd.	pass from	R.Tann	ehill (S.Go	stkowski kio	ck) 1-8:37
Ravens	J.Tucker 30 ye	1-1:50				
Ravens	J.Tucker 27 ye	2-11:05				
Ravens	J.Dobbins 2 y	d. run (L.	Jackson-	J.Dobbins	pass)	2-5:17
Titans	S.Gostkowski	40 yd. Fi	eld Goal			2-0:48
Ravens	M.Andrews 31	yd. pass	from L.	Jackson (J	I.Tucker kick	() 3-9:34
Titans	S.Gostkowski	40 yd. Fi	eld Goal			3-5:33
Titans	S.Gostkowski	22 yd. Fi	eld Goal			4-11:12
Titans	A.Brown 14 ye	d. pass fro	om R.Tar	nnehill (R.	Tannehill rur	n) 4-2:18
Ravens	J.Tucker 29 ye	d. Field G	ioal			4-0:15

Missed FGs: None Attendance: 0 Time of Game: 3:13

Titans

Weather: 53°, Cloudy, wind E 6 mph

D.Henry 29 yd. run

Referee: Alex Kemp



TEAM STATISTICS

	Titans	Ravens
TOTAL FIRST DOWNS	26	21
THIRD DOWN EFFICIENCY	5-12-42%	9-15-60%
FOURTH DOWN EFFICIENCY	1-1-100%	0-0-0%
TOTAL NET YARDS	423	306
Plays - Avg.	68-6.2	63-4.9
NET YARDS RUSHING	173	129
Rushes - Avg.	34-5.1	33-3.9
NET YARDS PASSING	250	177
Sacks - Yards Lost	2-16	1-9
PASS ATT-COMP-INT	32-23-1	29-17-1
PUNTS - Avg.	2-46.5	3-42.0
Net Punting Average	43.0	42.0
PUNT RETURNS - Yards	0-0	1-7
KICKOFF RETURNS - Yards	3-47	2-54
INTERCEPTIONS - Yards	1-6	1-25
PENALTIES Number and Yards	4-44	6-81
FUMBLES - Lost	3-0	0-0
TOUCHDOWNS	3	2
EXTRA POINTS Made-Attempts	2-2	2-2
FIELD GOALS Made-Attempts	3-3	3-3
RED ZONE EFFICIENCY	2-5-40%	1-4-25%
GOAL TO GO EFFICIENCY	1-2-50%	0-1-0%
SAFETIES	0	0
GIVEAWAYS	1	1
TAKEAWAYS	1	1
TIME OF POSSESSION	33:33	31:06

TIT/	ANS	STARTERS				RAV	ENS	STARTERS			
OFF	OFFENSE DEFENSE			OFF	ENS	E	DEFE	NSE	.		
FB	41	K.Blasingam	e DE	94	J.Crawford	WR	83	W.Snead	DT	92	J.Madubuike
TE	81	J.Smith	NT	90	D.Jones	WR	15	M.Brown	NT	71	J.Ellis
LT	70	T.Sambrailo	DT	98	J.Simmons	C/G	68	M.Skura	DE	95	D.Wolfe
LG	62	A.Brewer	OLB	50	D.Roberson	LT	78	O.Brown	RUSH	190	P.McPhee
С	60	B.Jones	ILB	54	R.Evans	LG	77	B.Bozeman	MLB	48	P.Queen
RG	64	N.Davis	ILB	55	J.Brown	С	65	P.Mekari	WLB	40	M.Harrison
RT	71	D.Kelly	OLB	58	H.Landry III	RG	72	B.Powers	SAM	99	M.Judon
TE	87	G.Swaim	CB	39	B.Borders	RT	70	D.Fluker	LCB	24	M.Peters
QB	17	R.Tannehill	SS	37	A.Hooker	QB	8	L.Jackson	SS	36	C.Clark
RB	22	D.Henry	FS	31	K.Byard	RB	35	G.Edwards	FS	32	D.Elliott
WR	11	A.Brown	СВ	21	M.Butler	FB	42	P.Ricard	RCB	44	M.Humphrey

0

0

RB 22 D).Henry	FS	31 K.	Byard		RB	35	(
WR 11 A	.Brown	CB	21 M	.Butler		FB	42	-	
TITANS INDIVIDUAL STATISTICS									
Rushing	Att	Yds	Avg	Lg	<u>TD</u>	Rus	shing	1	
D.Henry	28	133	4.8	29	1	J.D	obbin	ıs	
R.Tannehill	4	35	8.8	21	0	L.Ja	ackso	n	
C.Batson	1	4	4.0	4	0	G.E	dwar	d	

1.0

6.0

Passing	Att	Cmp	Yds	TD	Lg	IN	Rt
R.Tannehill	31	22	259	2	50	11	04.1
L.Woodside	1	1	7	0	7	0	95.8
Total	32	23	266	2	50	11	04.4

Receiving	No	Yds	Avg	Lg	TD
C.Davis	5	113	22.6	50	0
A.Brown	4	62	15.5	25	1
A.Firkser	4	33	8.3	12	0
J.Smith	4	20	5.0	8	1
C.Batson	2	21	10.5	14	0
G.Swaim	1	9	9.0	9	0
N.Westbrook-Ikh	ine 1	7	7.0	7	0
J.McNichols	1	2	2.0	2	0
D.Henry	1	-1	-1.0	-1	0
Total	23	266	11.6	50	2
Interceptions	No	Yds	Avg	Lg	TD
A Hooker	1	6	6.0	6	Ω

Leading Tacklers (Press Box Totals)

R. Evans 9-5-4; K. Byard 7-5-2; H. Landry 7-4-3

Sacks: H. Landry 1 FF: None FR: None

Total

D.Foreman

RAVENS INDIVIDUAL STATISTICS

Rushing	Att	Yds	Avg	Lg	TD
J.Dobbins	15	70	4.7	11	1
L.Jackson	13	51	3.9	14	0
G.Edwards	3	6	2.0	3	0
M.Ingram	2	2	1.0	2	0
Total	33	129	3.9	14	1

Passing	Att	Cmp	Yds	TD	Lg	IN	Rt
L.Jackson	29	17	186	1	31	1	74.8
Total	29	17	186	1	31	1	74.8

No	Yds	Avg	Lg	TD
5	96	19.2	31	1
4	28	7.0	16	0
3	23	7.7	9	0
2	15	7.5	9	0
1	14	14.0	14	0
1	5	5.0	5	0
1	5	5.0	5	0
17	186	10.9	31	1
	5 4 3 2 1 1	5 96 4 28 3 23 2 15 1 14 1 5 1 5	5 96 19.2 4 28 7.0 3 23 7.7 2 15 7.5 1 14 14.0 1 5 5.0 1 5 5.0	5 96 19.2 31 4 28 7.0 16 3 23 7.7 9 2 15 7.5 9 1 14 14.0 14 1 5 5.0 5 1 5 5.0 5

Interceptions	No	Yds	Avg	Lg	TD
T.Bowser	1	25	25.0	25	0
Total	1	25	25.0	25	0

<u>Leading Tacklers (Press Box Totals)</u> P. Queen 9-3-6; M. Humphrey 8-8-0; M. Harrison

Sacks: M. Judon 1; Y. Ngakoue 1 FF: Y. Ngakoue 1 FR: None

2020 TITANS GAME-BY-GAME SUMMARIES



Week 12: Titans 45, Colts 26 Sunday, Nov. 29, 2020 • 1:00 p.m. ET • Lucas Oil Stadium



In Week 12 of the 2020 season the Titans traveled to Indianapolis to face the Colts for the second time in a three-week span. Tennessee won by a score of 45-26, advancing to 8-3 on the season and taking first place in the AFC South.

The Titans got on the board on their opening possession with a 10-play, 75-yard scoring drive. RB **Derrick Henry** amassed 46 all-purpose yards including a 12-yard rushing score that gave Tennessee an early 7-0 lead. Indianapolis responded on their opening possession, as Colts QB **Philip Rivers** threw an 11-yard touchdown to Colts TE **Trey Burton** to tie the game 7-7. On their next possession, the Titans came right back with a four-play scoring drive as QB **Ryan Tannehill** threw a 69-yard touchdown to WR **A.J. Brown** to put Tennessee ahead, 14-7.

In the second quarter, Indianapolis added a touchdown to tie the game again. Rivers connected with Burton and Colts RB Nyheim Hines for a pair of 19-yard passes to move the chains, before Colts backup QB Jacoby Brissett entered the game to run in a one-yard score, 14-14. Later in the second quarter, Tennessee pulled ahead of Indianapolis and added three touchdowns on consecutive possessions. Henry rushed first for an 11-yard touchdown and then a one-yard score, and Tannehill added a one-yard touchdown run to make it a 35-14 game. Henry completed the first half of the contest with 17 carries for 140 yards and three touchdowns.

In the third quarter with Indianapolis at their own 27-yard line, Rivers attempted a deep pass but it was intercepted by CB **Breon Borders**. Tennessee took possession at their own 37-yard line and moved the ball into Colts territory. K **Stephen Gostkowski** converted a 49-yard field goal as the Titans increased the lead, 38-14.

In the fourth quarter, Indianapolis constructed a 75-yard scoring drive that included a field position-flipping 50-yard pass from Rivers to Colts WR T.Y. Hilton that gave Indianapolis possession at the Tennessee three-yard line. Brissett entered the game and ran into the end zone for his second one-yard touchdown. Indianapolis' two-point conversion attempt failed, 38-20. Later in the fourth quarter with the Colts trailing by 18 points, Rivers led Indianapolis on an 11-play, 94-yard scoring drive that culminated in a five-yard touchdown reception by Hilton. The Colts attempted a two-point conversion, but the try was unsuccessful, 38-26. On the ensuing kickoff, the Colts attempted an onside kick with Tennessee's hands team on the field. However, Brown caught the kick in stride and ran it 42 yards into the end zone for a touchdown. The Titans took a 45-26 lead and sealed a divisional road win at Indianapolis.

þ	SCORING						
١		1	2	3	4	Final	
	Tennessee	14	21	3	7	45	
ı	Indiananolis	7	7	0	12	26	

TEAM	SCORING PLAY	TIME
Titans	D.Henry 12 yd. run (S.Gostkowski kick)	1-9:12
Colts	T.Burton 11 yd. pass from P.Rivers (R.Blankenship kick)	1-2:34
Titans	A.Brown 69 yd. pass from R.Tannehill (S.Gostkowski kick	c)1-0:09
Colts	J.Brissett 1 yd. run (R.Blankenship kick)	2-12:51
Titans	D.Henry 1 yd. run (S.Gostkowski kick)	2-6:15
Titans	D.Henry 11 yd. run (S.Gostkowski kick)	2-1:41
Titans	R.Tannehill 1 yd. run (S.Gostkowski kick)	2-0:20
Titans	S.Gostkowski 49 yd. Field Goal	3-0:44
Colts	J.Brissett 1 yd. run (run failed)	4-13:23
Colts	T.Hilton 5 yd. pass from P.Rivers (pass failed)	4-2:34
Titans	A.Brown 42 yd. kickoff return (S.Gostkowski kick)	4-2:29

Missed FGs: None Attendance: 12,464 Time of Game: 3:24 Weather: Indoors Referee: John Hussey



TEAM STATISTICS

	Titans	Colts
TOTAL FIRST DOWNS	28	27
THIRD DOWN EFFICIENCY	5-12-42%	5-13-38%
FOURTH DOWN EFFICIENCY	1-1-100%	1-2-50%
TOTAL NET YARDS	449	336
Plays - Avg.	68-6.6	67-5.0
NET YARDS RUSHING	229	56
Rushes - Avg.	45-5.1	21-2.7
NET YARDS PASSING	220	280
Sacks - Yards Lost	1-1	2-15
PASS ATT-COMP-INT	22-13-0	44-24-1
PUNTS - Avg.	4-40.0	5-50.8
Net Punting Average	40.0	40.4
PUNT RETURNS - Yards	4-52	0-0
KICKOFF RETURNS - Yards	2-60	2-49
INTERCEPTIONS - Yards	1-0	0-0
PENALTIES Number and Yards	9-63	6-50
FUMBLES - Lost	0-0	0-0
TOUCHDOWNS	6	4
EXTRA POINTS Made-Attempts	6-6	2-4
FIELD GOALS Made-Attempts	1-1	0-0
RED ZONE EFFICIENCY	4-5-80%	4-4-100%
GOAL TO GO EFFICIENCY	2-2-100%	3-3-100%
SAFETIES	0	0
GIVEAWAYS	0	1
TAKEAWAYS	1	0
TIME OF POSSESSION	35:33	24:27

TITANS STARTERS		COLTS STARTERS	
OFFENSE DEF	ENSE	OFFENSE	DEFENSE
WR 84 C.Davis DE	94 J.Crawford	WR 13 T.Hilton	DE 50 J.Houston
TE 87 G.Swaim NT	90 D.Jones	LT 74 A.Castonzo	DT 94 T.Lewis
LT 72 D.QuessenberryDT	98 J.Simmons	LG 56 Q.Nelson	NT 90 G.Stewart
LG 76 R.Saffold III ILB	53 W.Compton	C 63 D.Pinter	DT 76 T.Stallworth
C 60 B.Jones ILB	54 R.Evans	RG 64 M.Glowinski	WLB 53 D.Leonard
RG 64 N.Davis OLB	58 H.Landry III	RT 72 B.Smith	MLB 54 A.Walker
RT 71 D.Kelly CB	39 B.Borders	TE 84 J.Doyle	SAM 44 Z.Franklin
WR 11 A.Brown CB	33 D.King II	WR 14 Z.Pascal	CB 23 K.Moore
QB 17 R.Tannehill SS	24 K.Vaccaro	WR 11 M.Pittman	FS 32 J.Blackmon
FB 41 K.Blasingame FS	31 K.Byard	QB 17 P.Rivers	SS 37 K.Willis
RB 22 D.Henry CB	21 M.Butler	RB 21 N.Hines	CB 27 X.Rhodes

|--|

Rushing		Att	Yds	Av	g	Lg	TD
D.Henry		27	178	6.0	6	31	3
D.Foreman		4	28	7.0	0	12	0
J.McNichols		8	20	2.	5	6	0
C.Batson		1	5	5.0	0	5	0
R.Tannehill		2	3	1.	5	2	1
L.Woodside		3	-5	-1.	7	-1	0
Total		45	229			31	4
Passing	Att	Cm	р Үс	s TD	Lg	IN	Rt
R.Tannehill	22	1	13 22	21 1	69	01	08.3
Total	22	1	3 22	21 1	69	01	08.3
Receiving		No	Yds	Ave	a	Lg	TD
A.Brown		4	98	24.	5	69	1
C.Davis		3	70	23.	3	37	0
G.Swaim		3	30	10.0	0	12	0
D.Henry		2	7	3.	5	4	0
K.Blasingame		1	16	16.0	0	16	0
Total		13	221	17.0	0	69	1
					-	- •	
Interceptions		No	Yds	Ave	q	Lg	TD
B. Borders		1	О	0.0	0	0	0

Leading Tacklers (Press Box Totals)

K. Vaccaro 9-7-2; K. Byard 7-7-0; M. Butler 4-4-0

0.0

Sacks: J. Simmons 1; H. Landry 1 FF: None FR: None

Total

COLTS INDIVIDUAL STATISTICS

Rushing		Att	Yds	Avg		Lg	TD
N.Hines		10	29	2.9		10	0
J.Wilkins		6	22	3.7		11	0
J.Brissett		4	3	0.8		2	2
D.Harris		1	2	2.0		2	0
Total		21	56	2.7		11	2
Passing	Att	Cmp		TD	Lg	IN	Rt
P.Rivers	42	24	295	2	50	1	84.9
J.Brissett	2	0	0	0	0	0	39.6
Total	44	24	295	2	50	1	81.2
Receiving		No	Yds	Avg		Lg	TD
N.Hines		8	66	8.3		19	0
T.Hilton		4	81	20.3		50	1
T.Burton		3	42	14.0		19	1
J.Wilkins		3	35	11.7		21	0
M.Pittman		2	28	14.0		14	0
M.Alie-Cox		2	19	9.5		11	0
Z.Pascal		1	23	23.0		23	0
D.Harris		1	1	1.0		1	0
Total		24	295	12.3		50	2
I		NI-	V-I-	A			TD
Interceptions None		No	Yds	Avg		Lg	<u>TD</u>
NOTIC							

Leading Tacklers (Press Box Totals)

D. Leonard 14-10-4; A. Walker 6-3-3; T. Lewis 5-5-0

Sacks: D. Leonard 1 FF: None FR: None

2020 TITANS GAME-BY-GAME SUMMARIES



Week 13: Titans 35, Browns 41 Sunday, Dec. 6, 2020 • 12:00 p.m. CT • Nissan Stadium



In Week 13 of the 2020 season, the Titans hosted the Browns in a matchup of two 8-3 teams. Despite scoring 28 points in the second half and recording 431 total net yards of offense, Tennessee fell to Cleveland by a score of 41-35.

Cleveland got on the board on their opening possession with an eight-play scoring drive that culminated in a 27-yard field goal. The Browns took a 3-0 lead and never relinquished it. Later in the first quarter, Cleveland manufactured a nine-play scoring drive to increase the lead to 10-0. Browns QB Baker Mayfield connected with Browns RB Nick Chubb for a 26-yard gain before throwing a two-yard touchdown pass to Browns WR Jarvis Landry. On the ensuing Titans possession, Browns DT Sheldon Richardson forced RB Derrick Henry to fumble the ball and it was recovered by Browns ST Karl Joseph. Cleveland took possession at the Tennessee 21-yard line and capitalized on the turnover as Mayfield tossed a one-yard touchdown to Browns T Kendall Lamm to make it a 17-0 game.

The Titans got on the board in the second quarter with a four-play scoring drive. QE Ryan Tannehill threw a 40-yard pass to WR A.J. Brown to help move the chains before connecting with WR Corey Davis for a 17-yard touchdown to make it 17-7. However, Cleveland responded on their next possession with a quick one-play scoring drive as Mayfield threw a 75-yard touchdown pass to Browns WR Donovan Peoples-Jones to extend the lead, 24-7. Cleveland added two more touchdowns in the second quarter. First, Mayfield tossed a 17-yard touchdown to WR Rashard Higgins, and then Chubb ran in a one-yard rushing score as the Browns took a 38-7 lead into halftime.

Tennessee opened up the second half with two consecutive touchdown drives. First was a three-play scoring drive as Henry ran for 10 yards, Tannehill threw a 43-yard strike to Davis, and then culminated in Tannehill tossing a 22-yard touchdown to TE **MyCole Pruitt**. However, the two-point conversion attempt was unsuccessful as the Titans made it a 38-13 game. Next came a six-play scoring drive with Davis contributing two catches for 40 yards to move the sticks. At the Cleveland 19-yard line, Tannehill threw an 18-yard pass to Brown, but Brown fumbled the ball. Pruitt scooped it up and ran in a three-yard fumble recovery touchdown. Tannehill rushed for a successful two-point conversion attempt as Tennessee inched closer, 38-21.

On the following Cleveland possession, the Browns drove down the field into Titans territory, but Tennessee limited their opponent to a field goal. The 43-yard kick which made it a 41-21 game became Cleveland's only points scored in the second half.

In the fourth quarter, the Titans tacked on two touchdowns to make it a one-score game. They executed a 15-play, 91-yard scoring drive that saw four receptions for 47 yards by Davis, and four catches for 37 yards by TE Anthony Firkser. Ultimately, RB Jeremy McNichols rushed in a one-yard touchdown to make it 41-28. On the following Browns possession, DL Jack Crawford forced Mayfield

to fumble the ball. S Kenny Vaccaro recovered it and returned the fumble 53 yards to give the Titans possession at the Cleveland 13-yard line with 48 seconds remaining in regulation. Tannehill connected with WR Cameron Batson for an eight-yard touchdown to cut Cleveland's lead to 41-35. However, Tennessee couldn't recover an onside kick and fell to the Browns at home.

SCORING

	1	2	3	4	Final
Cleveland	10	28	3	0	41
Tennessee	0	7	14	14	35

TEAM	SCORING PLAY	TIME
Browns	C.Parkey 27 yd. Field Goal	1-10:43
Browns	J.Landry 2 yd. pass from B.Mayfield (C.Parkey kick)	1-3:19
Browns	K.Lamm 1 yd. pass from B.Mayfield (C.Parkey kick)	2-14:56
Titans	C.Davis 17 yd. pass from R.Tannehill (S.Gostkowski kick)	2-13:14
Browns	D.Peoples-Jones 75 yd. pass from B.Mayfield (C.Parkey kick)	2-13:04
Browns	R.Higgins 17 yd. pass from B.Mayfield (C.Parkey kick)	2-5:46
Browns	N.Chubb 1 yd. run (C.Parkey kick)	2-0:55
Titans	M.Pruitt 22 yd. pass from R.Tannehill (run failed)	3-13:52
Titans	M.Pruitt 3 yd. fumble recovery (R.Tannehill run)	3-9:08
Browns	C.Parkey 43 yd. Field Goal	3-5:29
Titans	J.McNichols 1 yd. run (S.Gostkowski kick)	4-1:23
Titans	C.Batson 8 yd. pass from R.Tannehill (S.Gostkowski kick)	4-0:28

Missed FGs: None Attendance: 13,986 Time of Game: 3:23

Weather: 52°, Sunny, wind SE 1 mph

Referee: Clete Blakeman



TEAM STATISTICS

	Browns	Titans
TOTAL FIRST DOWNS	26	25
THIRD DOWN EFFICIENCY	10-16-63%	2-10-20%
FOURTH DOWN EFFICIENCY	0-1-0%	3-4-75%
TOTAL NET YARDS	458	431
Plays - Avg.	70-6.5	66-6.5
NET YARDS RUSHING	118	62
Rushes - Avg.	36-3.3	18-3.4
NET YARDS PASSING	340	369
Sacks - Yards Lost	0-0	3-20
PASS ATT-COMP-INT	34-26-0	45-29-1
PUNTS - Avg.	3-41.0	3-46.0
Net Punting Average	41.0	45.7
PUNT RETURNS - Yards	3-1	0-0
KICKOFF RETURNS - Yards	0-0	4-83
INTERCEPTIONS - Yards	1-21	0-0
PENALTIES Number and Yards	13-92	5-52
FUMBLES - Lost	1-1	4-2
TOUCHDOWNS	5	5
EXTRA POINTS Made-Attempts	5-5	4-5
FIELD GOALS Made-Attempts	2-2	0-0
RED ZONE EFFICIENCY	4-5-80%	4-5-80%
GOAL TO GO EFFICIENCY	3-3-100%	1-1-100%
SAFETIES	0	0
GIVEAWAYS	1	3
TAKEAWAYS	3	1
TIME OF POSSESSION	36:46	23:14

BROWN	IS STARTERS			TITANS STARTERS						
OFFENSE		DEFENSE		OFFENSE			DEFENSE			
WR 80	J.Landry	DE	95	M.Garrett	WR	84	C.Davis	DE	94	J.Crawford
LT 71	J.Wills	DT	98	S.Richardson	TE	87	G.Swaim	NT	90	D.Jones
LG 75	J.Bitonio	DT	65	L.Ogunjobi	LT	72	D.Quessenberr	/DT	98	J.Simmons
C 64	J.Tretter	DE	54	O.Vernon	LG	76	R.Saffold III	OLB	59	T.Skipper
RG 77	W.Teller	WILL	51	M.Wilson	С	60	B.Jones	ILB	54	R.Evans
RT 78	J.Conklin	MIKE	93	B.Goodson	RG	64	N.Davis	ILB	51	D.Long
TE 81	A.Hooper	SAM	90	J.Elliott	RT	71	D.Kelly	OLB	58	H.Landry III
WR 82	R.Higgins	CB	39	T.Mitchell	TE	85	M.Pruitt	CB	39	B.Borders
QB 6	B.Mayfield	CB	28	K.Johnson	WR	11	A.Brown	SS	24	K.Vaccaro
RB 24	N.Chubb	FS	23	A.Sendejo	QB	17	R.Tannehill	FS	31	K.Byard
FB 88	H.Bryant	SS	42	K.Joseph	RB	22	D.Henry	СВ	21	M.Butler

Rushing

BROWNS INDIVIDUAL STATISTICS

Rushing		Att	Yds	Avg		Lg	TD
N.Chubb		18	80	4.4		29	1
K.Hunt		14	33	2.4		8	0
B.Mayfield		4	5	1.3		3	0
Total		36	118	3.3		29	1
Passing	Att	Cm	yds o	TD	Lg	IN	Rt
B.Mayfield	33	2	5 334	4	75	01	147.0
J.Landry	1		1 6	0	6	0	91.7
Total	34	2	6 340	4	75	01	146.7
Receiving		No	Yds	Avg		Lg	TD
J.Landry		8	62	7.8		13	1
R.Higgins		6	95	15.8		35	1
K.Hunt		3	24	8.0		13	0
D.Peoples-Jon	es	2	92	46.0		75	1
A.Hooper		2	24	12.0		16	0
N.Chubb		1	26	26.0		26	0
B.Mayfield		1	6	6.0		6	0
D.Johnson		1	5	5.0		5	0
D.Njoku		1	5	5.0		5	0
K.Lamm		1	1	1.0		1	1
Total		26	340	13.1		75	4
			2 70			. •	•

Leading Tacklers (Press Box Totals)

Interceptions

M. Stewart Jr.

Total

A. Sendejo 8-7-1; M. Smiith 7-3-4; M. Wilson 6-4-2 Sacks: M. Smith 1; M. Garrett 1; L. Ogunjobi FF: M. Smith 1; S. Richardson 1; T. Mitchell 1 FR: K. Joseph 1; K. Johnson 1

Yds

21 21.0

Ava

21.0

TD

21 0

TITANS INDIVIDUAL STATISTICS

Att Yds Avg Lg TD

D.Henry		15	60	4.0		10	0
J.McNichols		2	2	1.0		1	1
C.Batson		1	0	0.0		0	0
Total		18	62	3.4		10	1
Passing	Att	Cmp	Yds	TD	Lg	IN	Rt
Passing R.Tannehill	45	Cmp 29	Yds 389	TD 3	Lg 43		Rt 04.8
						11	

Receiving	INU	ius	Avy	Ly	שו
C.Davis	11	182	16.5	43	1
A.Firkser	5	51	10.2	14	0
A.Brown	4	87	21.8	40	0
J.McNichols	3	15	5.0	8	0
C.Batson	3	14	4.7	8	1
M.Pruitt	1	22	22.0	22	1
A.Humphries	1	9	9.0	9	0
D.Henry	1	9	9.0	9	0
Total	29	389	13.4	43	3

Interceptions No Yds Avg Lg

Leading Tacklers (Press Box Totals)
M. Butler 8-7-1; J. Crawford 7-6-1; J. Simmons 7-3-4

Sacks: None

FF: J. Crawford 1 FR: K. Vaccaro

2020 Review Tennessee Titans 2021 Media Guide

2020 TITANS GAME-BY-GAME SUMMARIES



Week 14: Titans 31, Jaguars 10 Sunday, Dec. 13, 2020 • 1:00 p.m. ET • TIAA Bank Stadium



In Week 14 of the 2020 season, the Titans traveled to Jacksonville and defeated the Jaguars by score of 31-10. Tennessee improved to 9-4 on the season and secured it's fifth consecutive winning season.

On Jacksonville's opening possession, the Jaguars drove into Tennessee territory but were forced to settle for a field goal attempt. However, DL **DaQuan Jones** blocked Jaguars K Aldrick Rosas' kick to keep the game scoreless. On the opening Titans possession, Tennessee constructed a quick three-play scoring drive that saw QB Ryan Tannehill throw a 37-yard touchdown pass to WR A.J. Brown on a flea-flicker. The Titans took an early 7-0 lead.

In the second quarter, Tannehill threw a five-yard pass to WR Corey Davis, but Jaguars DL Dawuane Smoot forced a fumble which was recovered by Jaguars DT Doug Costin. Jacksonville took possession at the Tennessee 40-yard line but were held to a field goal again as Rosas successfully kicked a 53-yarder to make it a 7-3 game.

The Titans increased the lead on the ensuing possession. RB Derrick Henry accounted for all 75 yards of the scoring drive, including a 36-yard touchdown run to put Tennessee ahead, 14-3 with under a minute left in the first half. After quickly forcing Jacksonville to punt, the Titans regained possession at their own 37-yard line with nine seconds remaining until halftime. Tannehill quickly threw a 19-yard pass to Davis, followed by a nine-yard ball to TE Jonnu Smith to put Tennessee in field goal range. K Stephen Gostkowski successfully made a 53-yard field goal to give the Titans a 17-3 advantage heading into halftime.

Tennessee opened up the second half with two consecutive touchdowns. The first score came on a five-play drive that saw Henry break free for a 47-yard gain to the Jaguars' five-yard line. Tannehill quickly connected with TE Geoff Swaim for a five-yard touchdown to make it 24-3. After CB Malcolm Butler intercepted Glennon on the ensuing Jacksonville possession, Tennessee took over at the Jaguars' 48-yard line and constructed a six-play scoring drive. Brown contributed a 17-yard catch and Swaim added a 16-yard reception to move the chains, as Henry ultimately ran in a one-yard score for a 31-3 lead.

Jaguars QB Gardner Minshew II entered the game at quarterback on Jacksonville's ensuing possession and guided his team on a 10-play scoring drive that was capped by a five-yard touchdown pass to Jaguars WR Keelan Cole Sr., 31-10.

Ultimately, Tennessee was able to preserve a 21-point lead and won on the road in Jacksonville by a final score of 31-10.

SCORING					
	1	2	3	4	Final
Tennessee	7	10	14	0	31
Jacksonville	0	3	7	0	10

TEAM	SCORING PLAY	TIME
Titans	A.Brown 37 yd. pass from R.Tannehill (S.Gostkowski kicl	k)1-7:56
Jaguars	A.Rosas 53 yd. Field Goal	2-3:27
Titans	D.Henry 36 yd. run (S.Gostkowski kick)	2-0:44
Titans	S.Gostkowski 53 yd. Field Goal	2-0:00
Titans	G.Swaim 5 yd. pass from R.Tannehill (S.Gostkowski kick) 3-12:24
Titans	D.Henry 1 yd. run (S.Gostkowski kick)	3-8:48
Jaguars	K.Cole Sr. 5 yd. pass from G.Minshew II (A.Rosas kick)	3-2:59

Missed FGs: A. Rosas 53B Attendance: 15,896 Time of Game: 3:02

Weather: 69°, Partly Cloudy, wind N 2 mph

Referee: Adrian Hill



TEAM STATISTICS

	Titans	Jaguars
TOTAL FIRST DOWNS	25	20
THIRD DOWN EFFICIENCY	3-9-33%	5-14-36%
FOURTH DOWN EFFICIENCY	1-2-50%	1-3-33%
TOTAL NET YARDS	454	354
Plays - Avg.	65-7.0	69-5.1
NET YARDS RUSHING	249	91
Rushes - Avg.	40-6.2	15-6.1
NET YARDS PASSING	205	263
Sacks - Yards Lost	1-7	0-0
PASS ATT-COMP-INT	24-19-0	54-31-1
PUNTS - Avg.	4-41.3	4-49.8
Net Punting Average	41.3	41.5
PUNT RETURNS - Yards	2-13	0-0
KICKOFF RETURNS - Yards	0-0	1-16
INTERCEPTIONS - Yards	1-11	0-0
PENALTIES Number and Yards	7-78	10-80
FUMBLES - Lost	1-1	0-0
TOUCHDOWNS	4	1
EXTRA POINTS Made-Attempts	4-4	1-1
FIELD GOALS Made-Attempts	1-1	1-2
RED ZONE EFFICIENCY	2-3-67%	
GOAL TO GO EFFICIENCY	2-2-100%	1-1-100%
SAFETIES	0	0
GIVEAWAYS	1	1
TAKEAWAYS	. 1	1
TIME OF POSSESSION	31:43	28:17

TITA	NS	STARTERS				JAG	UAF	RS STARTERS				
OFF	ENS	Ε	DEFE	ENSE		OFF	ENS	E	DEFE	NSE		
WR	84	C.Davis	DE	94	J.Crawford	WR	17	D.Chark Jr.	DL	94	D.Smoot	
TE	81	J.Smith	NT	90	D.Jones	LT	74	C.Robinson	NT	99	D.Ekuale	
LT	72	D.Quessenberr	yDT	98	J.Simmons	LG	78	B.Bartch	DT	58	D.Costin	
LG	76	R.Saffold III	OLB	59	T. Skipper	С	69	T.Shatley	DE	96	A.Gotsis	
С	60	B.Jones	ILB	54	R.Evans	RG	60	A.Cann	WLB	44	M.Jack	
RG	64	N.Davis	ILB	51	D.Long Jr.	RT	75	J.Taylor	MLB	47	J.Schobert	
RT	71	D.Kelly	OLB	58	H.Landry III	TE	80	J.O'Shaughnessy	CB	35	S.Jones IV	
TE	87	G.Swaim	FS	31	K.Byard	QB	2	M.Glennon	FS	26	J.Wilson	
WR	11	A.Brown	CB	21	M.Butler	RB	30	J.Robinson	SS	29	J.Jones	
QB	17	R.Tannehill	S	37	A.Hooker	TE	88	T.Eifert	LCB	37	T.Herndon	
RB	22	D.Henry	DB	23	T.Smith	WR	10	L.Shenault Jr.	LB	43	J.Giles-Harris	

|--|

Rushing	Att	Yds	Avg	Lg	TD
D.Henry	26	215	8.3	47	2
L.Woodside	1	18	18.0	18	0
J.McNichols	11	9	0.8	6	0
A.Hooker	1	4	4.0	4	0
J.Smith	1	3	3.0	3	0
Total	40	249	6.2	47	2
Passing	Att Cn	np Yds	TD	Lg IN	Rt
R.Tannehill		19 212	2	37 01	131.3
Total	24	19 212	2	37 01	131.3
Receiving	No	Yds	Avg	Lg	TD
A.Brown	7	112	16.0	37	1
G.Swaim	3	34	11.3	16	1
C.Davis	3	34	11.3	19	0
J.Smith	2	20	10.0	11	0
D.Henry	2	7	3.5	6	0
A.Firkser	1	5	5.0	5	0
J.McNichols	1	0	0.0	0	0
Total	19	212	11.2	37	2
Interceptions	No	Yds	Avg	Lg	TD
M. Butler	1	11	11.0	11	0
Total	1	11	11.0	11	0

Leading Tacklers (Press Box Totals)

K. Byard 11-8-3; R. Evans 8-6-2; A. Hooker 7-5-2

Sacks: None FF: None FR: None

JAGUARS INDIVIDUAL STATISTICS

Rushing		Att	Yds	Avg		Lg	TD
J.Robinson		12	67	5.6		47	0
G.Minshew II		2	22	11.0		13	0
L.Shenault Jr.		1	2	2.0		2	0
Total		15	91	6.1		47	0
Passing	Att	Cmp	Yds	TD	Lg	IN	Rt
G.Minshew II	31	18	178	1	27	0	85.1
M.Glennon	23	13	85	0	22	1	46.5
Total	54	31	263	1	27	1	68.7
Receiving		No	Yds	Avg		Lg	TD
K.Cole Sr.		7	67	9.6		22	1
L.Shenault Jr.		6	49	8.2		22	0
D.Ozigbo		4	30	7.5		12	0
J.Robinson		4	16	4.0		9	0
C. Johnson		2	33	16.5		27	Ω

Interceptions	No	Yds	Avg	Lg	TD
Total	31	263	8.5	27	1
E.Saubert	1	4	4.0	4	0
D.Ogunbowale	1	12	12.0	12	0
J.O'Shaughnessy	2	14	7.0	10	0
D.Chark Jr.	2	16	8.0	11	0
T.Eifert	2	22	11.0	18	0
C.Johnson	2	33	16.5	27	0
J.Robinson	4	16	4.0	9	0
D.Ozigbo	4	30	7.5	12	0
L.Shenault Jr.	6	49	8.2	22	0

Interceptions

Leading Tacklers (Press Box Totals)

M. Jack 10-7-3; T. Herndon 9-7-2; J. Schobert 8-5-3

Sacks: J. Giles-Harris 1 FF: D. Smoot 1 FR: D. Costin 1

2020 TITANS GAME-BY-GAME SUMMARIES



Week 15: Titans 46, Lions 25 Sunday, Dec. 20, 2020 • 12:00 p.m. CT • Nissan Stadium



In Week 15 of the 2020 season, the Titans hosted the Detroit Lions and won by a score of 46-25. Tennessee's 463 yards on offense marked the team's fifth consecutive game with at least 400 total net yards, and the defense totaled three takeaways as the Titans reached 10 wins on the season.

The Titans got on the board on the team's opening possession with a 12-play, 75-yard drive that culminated in a three-yard rushing score by RB **Derrick Henry** for a 7-0 lead. On Detroit's opening possession, Lions QB **Matthew Stafford** also drove his team 75 yards, as the threw a two-yard touchdown to Lions WR **Marvin Jones Jr.** to tie the game, 7-7. However, the Titans quickly took the lead back with a one-play scoring drive, as QB **Ryan Tannehill** threw a 75-yard bomb to WR **Corey Davis** for a 14-7 advantage.

In the second quarter, Tennessee tacked on another score with a 93-yard drive. Henry contributed 46 yards on the ground before Tannehill ran the ball into the end zone for a 17-yard rushing touchdown, 21-7. On the ensuing Detroit possession, Lions RB **D'Andre Swift** took the handoff at the Tennessee one-yard line, but DL **DaQuan Jones** forced him to fumble the ball. LB **Will Compton** recovered the fumble to give the Titans possession at their own three-yard line. However, two plays later, Lions DE **Romeo Okwara** sacked Tannehill in the end zone for a safety to make it 21-9.

Later in the second quarter, Stafford threw a 39-yard pass to Jones to give the Lions a first down at the Tennessee two-yard line. On the next play, Swift ran in a two-yard score, but the extra point attempt was no good as Detroit cut into Tennessee's lead, 21-15. As the Titans took the field with just over a minute left in the first half, Tennessee was able to move the ball and manage the clock to get into position for a successful 38-yard Stephen Gostkowski field goal kick. The Titans tacked on three points and took a 24-15 lead into halftime.

In the third quarter, Lions K Matt Prater converted a 53-yard field goal to inch closer to the Titans, 24-18. However, the following Tennessee possession resulted in an 83-yard scoring drive as TE Anthony Firkser made a 20-yard catch, Davis caught a 14-yard pass, and Henry broke free for a 33-yard gain to give the Titans a first-and-goal at the three-yard line. Ultimately, Tannehill took the ball into the end zone again for his second rushing score of the day, a three-yard touchdown. The two-point conversion attempt was successful as Henry bulldozed in for the extra points. 32-18.

Later in the fourth quarter, Tannehill found WR A.J. Brown in the end zone for a

two-yard touchdown to extend the lead to 39-18. However, Detroit immediately replied on their ensuing possession with a 60-yard drive that culminated in a six-yard rushing score by Swift to make it 39-15. A failed onside kick saw Davis recover the ball and the Titans took possession at the Lions 45-yard line. Tennessee moved the ball down the field, as Tannehill connected with RB Darrynton Evans for a three-yard touchdown to conclude the scoring. Tennessee extended the lead to 46-25 and preserved the score to seal a victory.

1	SCORING							
		1	2	3	4	Final		
	Detroit	7	8	3	7	25		
	Tennessee	14	10	0	22	46		
٠	TEAM	SCORING I	PLAY				TIME	
	Titans	D.Henry 3 y	d. run (S.Go	stkowsł	ki kick)		1-8:40	
1	Lions	M.Jones 2 y	d. pass fron	n M.Staf	ford (M.Pr	ater kick)	1-1:34	
١	Titans	C.Davis 75	yd. pass froi	m R.Tan	nehill (S.G	Sostkowski	kick) 1-1:22	
	Titans	R.Tannehill	17 yd. run (\$	S.Gostko	owski kick)	2-9:28	
	Lions	R.Tannehill	sacked in er	nd zone	by R.Okw	ara for a Sa	afety 2-3:31	
	Lions	D.Swift 2 yo	I. run (kick fa	ailed, wl)			2-1:02	
	Titans	S.Gostkows	ki 38 yd. Fie	eld Goal			2-0:00	
١	Lions	M.Prater 53	yd. Field G	oal			3-4:09	
	Titans	R.Tannehill	3 yd. run (D	.Henry r	un)		4-14:30	
	Titans	A.Brown 2 y	d. pass fron	n R.Tanr	nehill (S.G	ostkowski k	kick) 4-9:00	
	Lions	D.Swift 6 yo	l. run (M.Pra	iter kick)			4-6:23	
١	Titans	D.Evans 3 y	d. pass fron	n R.Tanr	nehill (S.G	ostkowski k	kick) 4-2:07	

Missed FGs: None Attendance: 13,797 Time of Game: 3:00

Weather: 46°, Cloudy, wind WSW 5 mph

Referee: Jerome Boger



TEAM STATISTICS

	Lions	Titans
TOTAL FIRST DOWNS	27	28
THIRD DOWN EFFICIENCY	7-12-58%	9-11-82%
FOURTH DOWN EFFICIENCY	0-1-0%	0-0-0%
TOTAL NET YARDS	430	463
Plays - Avg.	65-6.6	66-7.0
NET YARDS RUSHING	123	195
Rushes - Avg.	27-4.6	38-5.1
NET YARDS PASSING	307	268
Sacks - Yards Lost	0-0	1-5
PASS ATT-COMP-INT	38-27-1	27-21-0
PUNTS - Avg.	1-36.0	1-47.0
Net Punting Average	36.0	48.0
PUNT RETURNS - Yards	11	0-0
KICKOFF RETURNS - Yards	4-116	2-45
INTERCEPTIONS - Yards	0-0	1-0
PENALTIES Number and Yards	3-33	3-22
FUMBLES - Lost	3-2	0-0
TOUCHDOWNS	3	6
EXTRA POINTS Made-Attempts	2-3	6-6
FIELD GOALS Made-Attempts	1-1	1-1
RED ZONE EFFICIENCY	3-4-75%	5-5-100%
GOAL TO GO EFFICIENCY	3-4-75%	4-4-100%
SAFETIES	1	0
GIVEAWAYS	3	0
TAKEAWAYS	0	3
TIME OF POSSESSION	31:39	28:21

LIONS STARTERS TITANS								STARTERS			
OFF	ENS	E	DEF	ENSE		OFF	OFFENSE		DEFENSE		
WR	80	D.Amendola	DT	97	N.Williams	WR	84	C.Davis	DE	94	J.Crawford
TE	88	T.Hockenson	DT	92	K.Strong	TE	81	J.Smith	NT	90	D.Jones
LT	68	T.Decker	DT	91	J.Penisini	LT	72	D.Quessenberry	/DT	98	J.Simmons
LG	73	J.Jackson	DL	95	R.Okwara	LG	76	R.Saffold III	ILB	54	R.Evans
С	66	J.Dahl	LB	52	Ch.Jones	С	60	B.Jones	ILB	51	D.Long Jr.
RG	76	O.Aboushi	LB	58	J.Collins	RG	64	N.Davis	OLB	58	H.Landry III
RT	72	H.Vaitai	LB	40	J.Davis	RT	71	D.Kelly	DB	23	T.Smith
WR	11	M.Jones	CB	24	A.Oruwariye	WR	11	A.Brown	CB	33	D.King II
QB	9	M.Stafford	CB	38	M.Ford	QB	17	R.Tannehill	FS	31	K.Byard
WR	12	M.Sanu	S	42	J.Kearse	FB	41	K.Blasingame	CB	21	M.Butler
RB	32	D.Swift	S	26	D.Harmon	RB	22	D.Henry	DB	37	A.Hooker

LIONS INDIVIDUAL STATISTICS								
Rushing	Att	Yds	Avg	Lg	TD			
D.Swift	15	67	4.5	11	2			
A.Peterson	6	23	3.8	8	0			
M.Stafford	2	12	6.0	12	0			
C.Daniel	1	11	11.0	11	0			
J.Agnew	1	7	7.0	7	0			
C.Moore	1	3	3.0	3	0			

0

123

0.0

4.6

0

12

Passing	Att	Cmp	Yds	TD	Lg	IN	Rt
M.Stafford	32	22	252	1	44	01	102.6
C.Daniel	6	5	55	0	21	1	65.3
Total	38	27	307	1	44	1	92.8

27

T.Hockenson

Total

None

Receiving	No	Yds	Avg	Lg	TD
M.Jones	10	112	11.2	39	1
M.Sanu	4	38	9.5	14	0
D.Swift	4	15	3.8	8	0
D.Amendola	3	20	6.7	11	0
T.Hockenson	2	18	9.0	11	0
H.Bryant	1	44	44.0	44	0
Q.Cephus	1	36	36.0	36	0
J.Agnew	1	13	13.0	13	0
J.James	1	11	11.0	11	0
Total	27	307	11.4	44	1
Interceptions	No	Yds	Avg	Lg	TD

Leading Tacklers (Press Box Totals)
D. Harmon 10-5-5; J. Kearse 7-5-2; A. Bryant 7-4-3
Sacks: R. Okwara 1 FF: None FR: None

TITANS INDIVIDUAL STATISTICS

Rusning	Att	Yas	Avg	Lg	טו
D.Henry	24	147	6.1	33	1
D.Evans	8	30	3.8	9	0
R.Tannehill	3	21	7.0	17	2
L.Woodside	3	-3	-1.0	-1	0
Total	38	195	5.1	33	3
Passing	Att Cmp	Yds	TD	Lg IN	Rt

Passing	Att	Cmp	Yds	TD	Lg	IN	Rt
R.Tannehill	27	21	273	3	75	01	45.8
Total	27	21	273	3	75	01	45.8

No Yds Avg Lg TD

0.0

0.0

0 0

Interceptions	No	Yds	Avg	Lg	TD
Total	21	273	13.0	75	3
J.McNichols	1	5	5.0	5	0
M.Pruitt	1	10	10.0	10	0
A.Firkser	1	20	20.0	20	0
D.Henry	2	5	2.5	6	0
D.Evans	2	27	13.5	24	1
C.Davis	4	110	27.5	75	1
A.Brown	5	44	8.8	14	1
J.Smith	5	52	10.4	19	0

Leading Tacklers (Press Box Totals)
D. Long 12-6-6; K. Byard 10-6-4; M. Butler 9-8-1

Sacks: None

K. Byard

Total

Receiving

FF: D. Jones 1; D. Roberson 1 **FR:** W. Compton 1; J. Simmons 1

2020 TITANS GAME-BY-GAME SUMMARIES



Week 16: Titans 14, Packers 40 Sunday, Dec. 27, 2020 • 7:20 p.m. CT • Lambeau Field



In Week 16 of the 2020 season, the Titans traveled to Green Bay to face the Packers on Sunday Night Football and lost by a score of 40-14.

Green Bay got on the board on their opening possession and never relinquished the lead.Packers QB **Aaron Rodgers** led his team on an eight-play, 60-yard scoring drive that culminated in a five-yard touchdown pass to Packers WR **Davante Adams**, but the extra point attempt was no good as Green Bay took a 6-0 lead.

Green Bay extended the lead in the second quarter with touchdowns on back-to-back possessions. First, Rodgers guided the Packers on an 80-yard drive that ended with a 21-yard touchdown pass to Packers WR **Equanimeous St. Brown.** Green Bay elected to attempt a two-point conversion, but the rush was unsuccessful, 12-0. On the ensuing Titans possession, QB **Ryan Tannehill** was intercepted and Green Bay took possession at the Tennessee 34-yard line. The Packers capitalized on the turnover as Rodgers connected with Adams for a seven-yard touchdown and a 19-0 lead.

Later in the second quarter, the Titans got on the board after a 10-play scoring drive. WR **A.J. Brown** caught two first-down passes to help move the chains before Tannehill threw a 12-yard touchdown to TE **Jonnu Smith** to make it 19-7.

Tennessee began the second half with possession of the ball and quickly doubled their points scored with a five-play scoring drive. Tannehill threw a first-down pass to Brown before taking the ball into the end zone himself with a 45-yard touchdown rush. The Titans cut into Green Bay's lead, 19-14. However, the Packers immediately responded with a touchdown on their next possession. Packers RB **Aaron Jones** broke free for a 59-yard gain to set up an eight-yard touchdown pass from Rodgers to Adams as Green Bay extended the lead, 26-14. Later in the third quarter, Green Bay added another score on a 74-yard scoring drive. Facing a fourth-and-one at the Tennessee 30-yard line, Packers RB **AJ Dillon** took the ball into the end zone for a 30-yard rushing touchdown to give Green Bay a 33-14 advantage.

In the fourth quarter, the Packers tacked on a final touchdown as Dillon found the end zone for a seven-yard touchdown to make it a 40-14 game and hand the Titans a road loss in Green Bay.

SCORING						
	1	2	3	4	Final	
Tennessee	0	7	7	0	14	
Green Bay	6	13	14	7	40	

TEAM	SCORING PLAY	TIME
Packers	D.Adams 5 yd. pass from A.Rodgers (kick failed, wl)	1-9:55
Packers	E.St. Brown 21 yd. pass from A.Rodgers (run failed)	2-14:54
Packers	D.Adams 7 yd. pass from A.Rodgers (M.Crosby kick)	2-10:46
Titans	J.Smith 12 yd. pass from R.Tannehill (S.Gostkowski kick)	2-0:37
Titans	R.Tannehill 45 yd. run (S.Gostkowski kick)	3-12:01
Packers	D.Adams 8 yd. pass from A.Rodgers (M.Crosby kick)	3-10:27
Packers	A.Dillon 30 yd. run (M.Crosby kick)	3-3:35
Packers	A.Dillon 7 vd. run (M.Crosby kick)	4-2:25

Missed FGs: None Attendance: 0 Time of Game: 2:46

Weather: 28°, Snow, wind N 15 mph

Referee: Brad Allen



TEAM STATISTICS

	Titans	Packers
TOTAL FIRST DOWNS	15	27
THIRD DOWN EFFICIENCY	5-11-45%	4-8-50%
FOURTH DOWN EFFICIENCY	0-1-0%	1-2-50%
TOTAL NET YARDS	260	448
Plays - Avg.	55-4.7	63-7.1
NET YARDS RUSHING	156	234
Rushes - Avg.	27-5.8	37-6.3
NET YARDS PASSING	104	214
Sacks - Yards Lost	2-17	1-17
PASS ATT-COMP-INT	26-11-2	25-21-1
PUNTS - Avg.	4-43.5	0-0.0
Net Punting Average	38.5	0.0
PUNT RETURNS - Yards	0-0	0-0
KICKOFF RETURNS - Yards	6-145	2-35
INTERCEPTIONS - Yards	1-3	2-19
PENALTIES Number and Yards	3-15	0-0
FUMBLES - Lost	1-0	1-0
TOUCHDOWNS	2	6
EXTRA POINTS Made-Attempts	2-2	4-6
FIELD GOALS Made-Attempts	0-0	0-0
RED ZONE EFFICIENCY	1-2-50%	4-5-80%
GOAL TO GO EFFICIENCY	0-0-0%	4-4-100%
SAFETIES	0	0
GIVEAWAYS	2	1
TAKEAWAYS	1	2
TIME OF POSSESSION	23:23	36:37

TITANS STARTERS PACKERS STARTERS									
OFFENSE	OFFENSE DEFENSE		OFFENSE			DEFENSE			
WR 84 C.Davis	DE 9	93	T.Tart	WR	17	D.Adams	DE	94	D.Lowry
TE 81 J.Smith	NT 9	90	D.Jones	LT	69	D.Bakhtiari	NT	97	K.Clark
LT 72 D.Quessenberry	yDT 9	98	J.Simmons	LG	74	E.Jenkins	DE	96	K.Keke
LG 76 R.Saffold III	OLB 4	12	B.Reed	С	63	C.Linsley	OLB	91	P.Smith
C 60 B.Jones	ILB 5	54	R.Evans	RG	77	B.Turner	ILB	58	C.Kirksey
RG 64 N.Davis	ILB 5	51	D.Long Jr.	RT	71	R.Wagner	ILB	51	K.Barnes
RT 71 D.Kelly	OLB 5	58	H.Landry III	TE	89	M.Lewis	OLB	55	Z.Smith
TE 87 G.Swaim	CB 2	25	A.Jackson	TE	49	D.Dafney	CB	23	J.Alexander
WR 11 A.Brown	SS 2	24	K.Vaccaro	WR	13	A.Lazard	CB	20	K.King
QB 17 R.Tannehill	FS 3	31	K.Byard	QB	12	A.Rodgers	S	31	A.Amos
RB 22 D.Henry	CB 2	21	M.Butler	RB	33	A.Jones	S	26	D.Savage

Total

TITANS INDIVIDUAL STATISTICS									
Rushing	Att	Yds	Ava	La	TD				
D.Henry	23	98	4.3	10	0				

D.Henry		23		98	4.3		10	0
R.Tannehill		3		55	18.3		45	1
D.Evans		1		3	3.0		3	0
Total		27		156	5.8		45	1
								_
Passing	Att	Cm	ıρ	Yds	TD	Lg	IN	Rt
R.Tannehill	24		11	121	1	19	2	40.5
L.Woodside	2		0	0	0	0	0	39.6
Total	26	•	11	121	1	19	2	37.5
Receiving		No	,	Yds	Avg		Lq	TD
A.Brown		4		43	10.8		12	0
J.Smith		3		30	10.0		12	1
N.Westbrook-II	chine	1		19	19.0		19	0
C.Batson		1		12	12.0		12	0
A.Firkser		1		11	11.0		11	0

Total	11	121	11.0	19	1
Interceptions	No	Yds	Avg	Lg	TD
M. Butler	1	3	3.0	3	0
Total	1	3	3.0	3	0

6.0

Leading Tacklers (Press Box Totals)
D. Long 9-8-1; K. Byard 9-6-3; H. Landry 8-3-5

Sacks: W. Ray 1 FF: None FR: None

.I McNichols

PACKERS INDIVIDUAL STATISTICS

Rushing		Att	Yds	Avg		Lg	TD
A.Dillon		21	124	5.9		30	2
A.Jones		10	94	9.4		59	0
A.Rodgers		3	19	6.3		14	0
T.Boyle		3	-3	-1.0		-1	0
Total		37	234	6.3		59	2
Passing	Att	Cmp	Yds	TD	Lg	IN	Rt
A.Rodgers	25	21	231	4	32	1	128.1

21 231

4 32

1 128.1

25

Receiving	No	Yds	Avg	Lg	TD
D.Adams	11	142	12.9	32	3
A.Jones	2	14	7.0	9	0
A.Lazard	2	14	7.0	7	0
T.Austin	2	5	2.5	6	0
E.St. Brown	1	21	21.0	21	1
R.Tonyan	1	17	17.0	17	0
D.Dafney	1	13	13.0	13	0
A.Dillon	1	5	5.0	5	0

21	231	11.0	32	4
No	Yds	Avg	Lg	TD
1	10	10.0	10	0
1	9	9.0	9	0
2	19	9.5	10	0
	No 1 1	No Yds 1 10 1 9	No Yds Avg 1 10 10.0 1 9 9.0	No Yds Avg Lg 1 10 10.0 10 1 9 9.0 9

Leading Tacklers (Press Box Totals)

K. Barnes 7-5-2; A. Amos 5-4-1; R. Gary 5-3-2

Sacks: Z. Smith 1; C. Kirksey 1 FF: Z. Smith 1 FR: None

Tennessee Titans 2021 Media Guide 2020 Review

2020 TITANS GAME-BY-GAME SUMMARIES



Week 17: Titans 41, Texans 38 Sunday, Jan. 3, 2021 • 3:25 p.m. CT • NRG Stadium



GAME RECAP

In Week 17 of the 2020 season, the Titans traveled to Houston for the regular season finale. RB **Derrick Henry** surpassed 2,000 rushing yards on the season and helped Tennessee clinch the AFC South title after defeating the Texans by a score of 41-38.

Tennessee got on the board first after capitalizing on a turnover as DB **Amani Hooker** picked off Texans QB **Deshaun Watson** to give the Titans possession at the Houston 31-yard line. Rookie K **Sam Sloman** converted a 47-yard field goal to make it 3-0. On the following Houston possession, Watson led the Texans on a 72-yard scoring drive that saw Texans K **Ka'imi Fairbairn** convert a 24-yard field goal to tie the game 3-3.

On the first play of the second quarter, Henry took the handoff and raced 52 yards into the end zone for a touchdown as Tennessee pulled ahead, 10-3. On the ensuing Texans possession Watson was sacked twice in the red zone, first by OLB **Brooks Reed** and second by OLB **Harold Landry III**, as the Texans were forced to settle for another field goal to make it 10-6.

Tennessee regained possession and immediately responded as Tannehill connected with WR A.J. **Brown** for a four-yard touchdown to make it 17-6 Titans. On the ensuing drive, the Texans were held to their third field goal of the day as Fairbairn kicked a 28-yarder to make it 17-9 heading into halftime.

The third quarter saw five combined touchdowns by the Titans and Texans. Tennessee opened up the second half with the ball and increased the lead to 24-9 as Henry scored on a six-yard rushing touchdown. As the Texans got the ball back, Watson connected with Texans WR **Brandin Cooks** for a 38-yard touchdown. However, the extra point attempt was no good as Houston inched closer, 24-15. Next, the Titans put together a 77-yard scoring drive with help from a 45-yard rush by Henry, before Tannehill took the ball into the end zone himself for a five-yard touchdown. Tennessee extended the lead, 31-15. Houston then added a touchdown of their own on a three-play scoring drive. Texans RB David Johnson rushed twice for 45 yards before Watson connected with Cooks for a 20-yard touchdown. Houston elected to go for a two-point conversion, but the pass failed, 31-21.

On the following Tennessee possession, Texans ILB **Zach Cunningham** forced Henry to fumble and the ball was recovered by Texans DE **Carlos Watkins**. Houston began their drive at the Tennessee 28-yard line and Johnson scored on a one-yard rushing touchdown to make it a 31-28 game.

Houston took a 35-31 lead in the fourth quarter as Watson threw a seven-yard touchdown to Texans TE **Pharaoh Brown**. Trailing by four points, the Titans then compiled a season-long 19-play scoring drive that took 8:32 off the clock and included four third-down conversions culminating in a five-yard rushing score by Tannehill. Tennessee retook the lead, 38-35. However, Houston took possession back with 1:38 remaining in regulation and Watson tossed a 32-yard pass to Johnson to get

the Texans down the field. Fairbairn converted a 51-yard field goal to tie the game 38-38 with 18 seconds remaining in regulation.

Down by three points, the Titans offense took the field and Tannehill quickly threw a field-flipping 52-yard pass to Brown. Then, Sloman's 37-yard game-winning field goal attempt bounced off of the upright and through as time expired to give Tennessee a 41-38 win and the AFC South title.

SCORING						
	1	2	3	4	Final	
Tennessee	3	14	14	10	41	
Houston	3	6	19	10	38	

TEAM	SCORING PLAY	TIME
Titans	S.Sloman 47 yd. Field Goal	1-6:41
Texans	K.Fairbairn 24 yd. Field Goal	1-1:42
Titans	D.Henry 52 yd. run (S.Sloman kick)	2-14:51
Texans	K.Fairbairn 43 yd. Field Goal	2-8:15
Titans	A.Brown 4 yd. pass from R.Tannehill (S.Sloman kick)	2-4:29
Texans	K.Fairbairn 28 yd. Field Goal	2-0:10
Titans	D.Henry 6 yd. run (S.Sloman kick)	3-9:53
Texans	B.Cooks 38 yd. pass from D.Watson (kick failed, wr)	3-8:08
Titans	R.Tannehill 5 yd. run (S.Sloman kick)	3-4:29
Texans	B.Cooks 20 yd. pass from D.Watson (pass failed)	3-2:59
Texans	D.Johnson 1 yd. run (K.Fairbairn kick)	3-1:20
Texans	P.Brown 7 yd. pass from D.Watson (K.Fairbairn kick)	4-10:14
Titans	R.Tannehill 5 yd. run (S.Sloman kick)	4-1:42
Texans	K.Fairbairn 51 yd. Field Goal	4-0:18
Titans	S.Sloman 37 yd. Field Goal	4-0:00

Missed FGs: None; Attendance: 12,504; Time of Game: 3:13; Weather: 66°, Sunny, SSW 11 mph; Referee: Shawn Hochuli



TEAM STATISTICS

	Titans	Texans
TOTAL FIRST DOWNS	28	26
THIRD DOWN EFFICIENCY	7-10-70%	5-12-42%
FOURTH DOWN EFFICIENCY	0-1-0%	1-1-100%
TOTAL NET YARDS	492	457
Plays - Avg.	70-7.0	61-7.5
NET YARDS RUSHING	288	96
Rushes - Avg.	41-7.0	17-5.6
NET YARDS PASSING	204	361
Sacks - Yards Lost	2-12	4-24
PASS ATT-COMP-INT	27-18-0	40-29-1
PUNTS - Avg.	1-46.0	1-42.0
Net Punting Average	44.0	42.0
PUNT RETURNS - Yards	0-0	1-2
KICKOFF RETURNS - Yards	1-16	4-95
INTERCEPTIONS - Yards	1-2	0-0
PENALTIES Number and Yards	6-50	6-44
FUMBLES - Lost	2-1	0-0
TOUCHDOWNS	5	4
EXTRA POINTS Made-Attempts	5-5	2-4
RED ZONE EFFICIENCY	4-5-80%	2-5-40%
GOAL TO GO EFFICIENCY	3-3-100%	1-2-50%
SAFETIES	0	0
GIVEAWAYS	1	1
TAKEAWAYS	1	1
TIME OF POSSESSION	31:04	28:56

TITANS STARTERS TEXANS STARTERS										
OFFENS	SE	DEFE	NSE		OFF	ENS	E	DEFE	NSE	
WR 84	C.Davis	NT	90	D.Jones	QB	4	D.Watson	DE	99	J.Watt
TE 81	J.Smith	DT	98	J.Simmons	RB	31	D.Johnson	DT	91	C.Watkins
LT 72	D.Quessenberr	OLB	57	W.Ray	WR	16	K.Coutee	DT	90	R.Blacklock
LG 76	R.Saffold III	ILB	54	R.Evans	WR	13	B.Cooks	DE	94	C.Omenihu
C 60	B.Jones	ILB	51	D.Long Jr.	TE	87	D.Fells	LB	41	Z.Cunningham
RG 64	N.Davis	OLB	58	H.Landry III	TE	85	P.Brown	LB	50	T.Adams
RT 71	D.Kelly	CB	33	D.King II	LT	63	R.Johnson	LB	52	J.Greenard
TE 87	G.Swaim	CB	25	A.Jackson	LG	74	M.Scharping	CB	35	K.Crossen
WR 11	A.Brown	SS	24	K.Vaccaro	С	66	N.Martin	CB	26	V.Hargreaves
QB 17	R.Tannehill	FS	31	K.Byard	RG	73	Z.Fulton	S	33	A.Moore
RB 22	D.Henry	CB	21	M.Butler	RT	67	C.Heck	S	32	L.Johnson

Rushing	Att	Yds	Avg	Lg	TD
D.Henry	34	250	7.4	52	2
R.Tannehill	7	38	5.4	11	2
Total	41	288	7.0	52	4

Passing

A.Hooker Total Att Cmp Yds TD Lg IN Rt

TITANS INDIVIDUAL STATISTICS

R.Tannehill	27	18	216	1	52	01	03.3
Total	27	18	216	1	52	01	03.3
Receiving	No	•	Yds	Avg		Lg	TD
A.Brown	10)	151	15.1		52	1
C.Davis	5	5	39	7.8		19	0
A.Firkser	2	2	18	9.0		12	0
J.Smith	1		8	8.0		8	0
Total	18	3	216	12.0		52	1
Interceptions	No)	Yds	Avg		Lg	TD

Leading Tacklers (Coaching Totals)
D. Long 8-3-5; K. Vaccaro 7-5-2; M. Butler 6-5-1

Sacks: H. Landry 1; B. Reed 1; D. King 1; J. Crawford 1
FF: None FR: None

TEXANS INDIVIDUAL STATISTICS

Rushing		Att	Yds	Avg		Lg	TD
D.Johnson	14		84	6.0		26	1
D.Watson	3		12	4.0		7	0
Total	17		96	5.6		26	1
Passing	Att	Cmp	Yds	TD	Lg	IN	Rt
D.Watson	39	28	365	3	42	1	115.9
A.McCarron	1	1	20	0	20	0	118.8
Total	40	29	385	3	42	1	117.2
Receiving		No	Yds	Avg		Lg	TD
Receiving B.Cooks		No 11	Yds 166	Avg 15.1		Lg 38	TD 2
B.Cooks		11	166	15.1		38	2
B.Cooks K.Coutee		11 6	166 90	15.1 15.0		38 42	2
B.Cooks K.Coutee P.Brown		11 6 5	166 90 48	15.1 15.0 9.6		38 42 14	2 0 1
B.Cooks K.Coutee P.Brown D.Johnson		11 6 5 3	166 90 48 36	15.1 15.0 9.6 12.0		38 42 14 32	2 0 1 0
B.Cooks K.Coutee P.Brown D.Johnson C.Hansen		11 6 5 3 2	166 90 48 36 16	15.1 15.0 9.6 12.0 8.0		38 42 14 32 12	2 0 1 0

Leading Tacklers (Press Box Totals)

Z. Cunningham 13-8-5; A. Moore 10-4-6; J. Green-

ard 9-5-4

Interceptions No Yds Avg Lg TD

Sacks: C. Omenihu 1; C. Watkins 1 FF: Z. Cunningham 1; A. Moore 1 FR: C. Watkins 1

2020 TITANS GAME-BY-GAME SUMMARIES



Wild Card Weekend: Titans 13, Ravens 20 Sunday, Jan. 10, 2021 • 12:00 p.m. CT • Nissan Stadium



In the AFC Wild Card Round, the Titans hosted the Baltimore Ravens and fell by a score of 20-13.

Tennessee got on the board first and built a 10-0 lead in the opening quarter. The Titans first touchdown came on a 10-play scoring drive that saw WR A.J. Brown contribute three receptions for 52 yards, including a 10-yard touchdown pass from QB Ryan Tannehill, to put Tennessee ahead 7-0. On the ensuing Baltimore possession, Ravens QB Lamar Jackson threw an interception to CB Malcolm Butler. The Titans took possession at their own 28-yard line and capitalized on the turnover as K Stephen Gostkowski converted a 45-yard field goal to make it a 10-0 game.

In the second quarter, Baltimore got into the red zone, but Jackson was sacked on third down by OLB **Brooks Reed**. The Ravens were forced to settle for a 33-yard field goal to make it a 10-3 contest. Later in the second quarter, facing a third-and-nine at the Tennessee 48-yard line, Jackson broke free for a 48-yard rushing touchdown to even the score 10-10.

Baltimore began the second half with possession of the ball and tacked on a touchdown on a 77-yard scoring drive. Jackson accounted for 34 yards on four carries to move the chains before Ravens RB **J.K. Dobbins** scored on a four-yard rush. Baltimore pulled ahead, 17-10.

In the fourth quarter, Tennessee inched within four points with a 25-yard field goal that made it 17-13, Baltimore. However, the Ravens added a field goal in the fourth quarter as well as Ravens K **Justin Tucker** converted a 51-yard attempt to make it 20-13. As Tennessee took possession down by seven with just over four minutes remaining, the Titans began driving. Tannehill was intercepted by Ravens CB **Marcus Peters**. The Titans ran out of time to mount a comeback and fell to the Ravens at home.

SCORING					
	1	2	3	4	Final
Baltimore	0	10	7	3	20
Tennessee	10	0	0	3	13

TEAM	SCORING PLAY	TIME
Titans	A.Brown 10 yd. pass from R.Tannehill (S.Gostkowski kic	k)1-5:39
Titans	S.Gostkowski 45 yd. Field Goal	1-1:38
Ravens	J.Tucker 33 yd. Field Goal	2-9:59
Ravens	L.Jackson 48 yd. run (J.Tucker kick)	2-2:32
Ravens	J.Dobbins 4 yd. run (J.Tucker kick)	3-9:01
Titans	S.Gostkowski 25 yd. Field Goal	4-14:56
Ravens	J.Tucker 51 yd. Field Goal	4-4:19

Missed FGs: J. Tucker 52WR Attendance: 14,029 Time of Game: 2:45

Weather: 33°, Cloudy, wind NE 1 mph

Referee: Jerome Boger



TEAM	STA	ATIS	TICS

	Ravens	Titans
TOTAL FIRST DOWNS	22	12
THIRD DOWN EFFICIENCY	7-13-54%	4-12-33%
FOURTH DOWN EFFICIENCY	0-0-0%	1-1-100%
TOTAL NET YARDS	401	209
Plays - Avg.	64-6.3	49-4.3
NET YARDS RUSHING	236	51
Rushes - Avg.	35-6.7	22-2.3
NET YARDS PASSING	165	158
Sacks - Yards Lost	5-14	1-7
PASS ATT-COMP-INT	24-17-1	26-18-1
PUNTS - Avg.	2-50.5	5-45.6
Net Punting Average	46.5	45.6
PUNT RETURNS - Yards	0-0	2-8
KICKOFF RETURNS - Yards	1-20	2-46
INTERCEPTIONS - Yards	1-13	1-0
PENALTIES Number and Yards	5-60	2-10
FUMBLES - Lost	0-0	0-0
TOUCHDOWNS	2	1
EXTRA POINTS Made-Attempts	2-2	1-1
FIELD GOALS Made-Attempts	2-3	2-2
RED ZONE EFFICIENCY	1-3-33%	1-2-50%
GOAL TO GO EFFICIENCY	1-1-100%	1-2-50%
SAFETIES	0	0
GIVEAWAYS	1	1
TAKEAWAYS	1	1
TIME OF POSSESSION	33:38	26:22

RAV	ENS	STARTERS				TITA	NS:	STARTERS			
OFF	ENS	E	DEFE	NSE		OFFENSE			DEFE	NSE	
WR	80	M.Boykin	DT	93	C.Campbell	TE	87	G.Swaim	NT	92	M.Dickerson
LT	78	O.Brown	NT	98	B.Williams	TE	81	J.Smith	DT	90	D.Jones
LG	77	B.Bozeman	DE	95	D.Wolfe	LT	72	D.Quessenberr	yDT	98	J.Simmons
С	65	P.Mekari	OLB	90	P.McPhee	LG	76	R.Saffold III	OLB	49	N.Dzubnar
RG	72	B.Powers	ILB	40	M.Harrison	С	60	B.Jones	ILB	54	R.Evans
RT	74	T.Phillips	WLB	58	L.Fort	RG	64	N.Davis	ILB	51	D.Long Jr.
TE	89	M.Andrews	SAM	99	M.Judon	RT	71	D.Kelly	OLB	58	H.Landry III
TE	85	E.Tomlinson	LCB	24	M.Peters	WR	11	A.Brown	CB	25	A.Jackson
QB	8	L.Jackson	FS	32	D.Elliott	QB	17	R.Tannehill	SS	24	K.Vaccaro
FB	42	P.Ricard	SS	36	C.Clark	FB	41	K.Blasingame	eFS	31	K.Byard
RB	27	J.Dobbins	RCB	44	M.Humphrey	RB	22	D.Henry	СВ	21	M.Butler

Rushing

D.Henry

D.Evans

Total

R.Tannehill

J.McNichols

	obbins			.Clark .Humph	rey
RAVE	NS INDIV	IDUAL S	STATIS	STICS	
Rushing	Att	Yds	Avq	Lq	TD
L.Jackson	16	136	8.5	48	1
J.Dobbins	9	43	4.8	12	1
G.Edwards	8	38	4.8	8	0
M.Brown	2	19	9.5	15	0
Total	35	236	6.7	48	2
Passing	Att Cn	np Yds	TD	Lg IN	Rt
L.Jackson		17 179		28 1	74.8
Total		17 179	-	28 1	74.8
Receiving	No	Yds	Avg	Lg	TD
M.Brown	7	109	15.6	28	0
M.Andrews	4	41	10.3	17	0
P.Ricard	3	26	8.7	11	0
W.Snead	2	9	4.5	5	0
J.Dobbins	1	-6	-6.0	-6	0
Total	17	179	10.5	28	0
Interceptions	. No	Yds	Ava	Lq	TD
M.Peters	1	13	13.0	13	0
Total	1	13	13.0	13	0
Leading Tack P. McPhee 6-5 5-4-1					э у
Sacks: D.Wol	fe 1				

Passing	Att	Cm	pΥ	ds	TD	Lg	IN	Rt
R.Tannehill	26	1	8 1	65	1	35	1	83.0
Total	26	1	8 1	65	1	35	1	83.0
Receiving		No	Yd	s	Avg		Lg	TD
A.Brown		6	8	3	13.8		28	1
D.Henry		3	1	1	3.7		7	0
A.Firkser		2	4	4	22.0		35	0
N.Westbrook-II	khine	2	1	7	8.5		12	0
J.Smith		2		9	4.5		5	0
C.Batson		1		6	6.0		6	0
G.Swaim		1		5	5.0		5	0
R.Tannehill		1	-1	0	-10.0		-10	0
Total		18	16	5	9.2		35	1
Interceptions		No	Yd	s	Avg		Lg	TD
M.Butler		1		0	0.0		0	0
Total		1		0	0.0		0	0

TITANS INDIVIDUAL STATISTICS

18

22

Yds

40

6 3.0

4 4.0

51

2.2

1.0

2.3

TD

0

0

0

4 0

8 0

<u>Leading Tacklers (Press Box Totals)</u>
H. Landry III 10-8-2; K. Vaccaro 9-6-3; R. Evans 9-5-4

Sacks: H. Landry III 2; D. Jones 1; B. Reed 1; M. Dickerson 1 FF: None FR: None

FF: None FR: None



RECORDS

ALL-PRO AND PRO BOWL LEADERS

Most Associated Press All-Pro Seasons

Bruce Matthews, 7 Tony Banfield, 3 Charlie Hennigan, 3 Al Jamison, 3 Bob Talamini, 3 George Webster, 3 Robert Brazile, 2 Miller Farr, 2 Don Floyd, 2 Leon Gray, 2 Mike Munchak, 2

Most Pro Bowl Seasons

(AFL All-Star Game 1962-70; AFC-NFC Pro Bowl 1971-present)

Bruce Matthews, 14 Mike Munchak, 9 Elvin Bethea, 8 Robert Brazile, 7 Warren Moon, 6 Bob Talamini, 6 Earl Campbell, 5 Jurrell Casey, 5 Ray Childress, 5 Charlie Hennigan, 5 Ken Houston, 5 Blaine Bishop, 4 Curley Culp, 4 Eddie George, 4 Tony Banfield, 3 George Blanda, 3 Miller Farr, 3 Fred Glick, 3 Ed Husmann, 3 Haywood Jeffires, 3 Chris Johnson, 3 Jevon Kearse, 3 Brett Kern, 3 Taylor Lewan, 3 Steve McNair, 3 Jim Norton, 3 Bob Schmidt, 3 Delanie Walker, 3 George Webster, 3 Frank Wycheck, 3

Most Consecutive Pro Bowl Seasons

(AFL All-Star Game 1962-70; AFC-NFC Pro Bowl 1971-present)

Bruce Matthews, 14 Robert Brazile, 7 Mike Munchak, 7 Warren Moon, 6 Bob Talamini, 6 Jurrell Casey, 5 Charlie Hennigan, 5 Earl Campbell, 4 Ray Childress, 4 Curley Culp, 4 Eddie George, 4 Tony Banfield, 3 Blaine Bishop, 3 George Blanda, 3 Miller Farr, 3 Fred Glick, 3 Ed Husmann, 3 Haywood Jeffires, 3 Chris Johnson, 3 Jevon Kearse, 3 Brett Kern, 3 Taylor Lewan, 3 Bob Schmidt, 3 Delanie Walker, 3 George Webster, 3 Frank Wycheck, 3

ALL-TIME LEAGUE SEASON LEADERS

Rushing Yards

2020: **Derrick Henry**, 378-2,027 2019: **Derrick Henry**, 303-1,540 2009: Chris Johnson, 358-2,006 1980: Earl Campbell, 373-1,934 1979: Earl Campbell, 368-1,697 1978: Earl Campbell*, 302-1,450 1961: Billy Cannon, 200-948

Passing Touchdowns

1990: Warren Moon, 33 1961: George Blanda, 36

Passer Rating

2019: **Ryan Tannehill**, 117.5 2003: Steve McNair, 100.4

Receptions

1991: Haywood Jeffires, 100 1964: Charlie Hennigan, 101

Receiving Yards

1975: Ken Burrough, 1,063 1964: Charlie Hennigan, 1,546 1961: Charlie Hennigan, 1,746

Touchdowns

1979: Earl Campbell, 19 (19r) 1961: Bill Groman, 18 (1r, 17p)

<u>Interceptions</u>

2017: **Kevin Byard**, 8 1979: Mike Reinfeldt, 12 1967: Miller Farr, 10 1965: W.K. Hicks, 9 1963: Fred Glick, 12

Punting (Gross Avg.)

2017: **Brett Kern**, 49.7 1998: Craig Hentrich, 47.2 1993: Greg Montgomery, 45.6 1992: Greg Montgomery, 46.9

Punt Returns

2006: Pacman Jones, 12.9 1977: Billy Johnson, 15.4 1975: Billy Johnson, 15.3 1964: Bobby Jancik, 18.3

Kickoff Returns

2018: Darius Jennings, 31.7 1967: Zeke Moore*, 28.9 1963: Bobby Jancik, 29.3 1962: Bobby Jancik*, 30.3 1960: Ken Hall, 31.3

* Rookie

ALL-TIME TEAM LEADERS BY CATEGORY

CAR	REER RU	ISHING	3 YARD	S			SEA	SON R	USHING	G YAR	DS		
Player	Years	Att	Yds	Avg L	g TD	Player	<u> </u>	Year	Att	Yds	Avg	Lg	TD
Eddie George	1996-03	2,733	10,009	3.7 7	6 64	1. Derrick F	lenry	2020	378	2,027	5.4	94t	17
Earl Campbell	1978-84	1,979	8,574	4.3 81	t 73	Chris Joh	nson	2009	358	2,006	5.6	91t	14
Chris Johnson	2008-13	1,742	7,965	4.6 94		Earl Cam		1980	373	1,934	5.2	55t	13
4. Derrick Henry	2016-20	1,182	5,860	5.0 99		4. Earl Cam	•	1979	368	1,697	4.6	61t	19
Lorenzo White	1988-94	1,000	4,079	4.1 4		5. Derrick F	•	2019	303	1,540	5.1	74t	16
Hoyle Granger	1966-70,72		3,514	4.5 69		6. Eddie Ge	•	2000	403	1,509	3.7	35t	14
7. Steve McNair (QB)		614	3,439	5.6 71		7. Earl Cam		1978	302	1,450		81t	13
8. Mike Rozier	1985-90	910	3,426	3.8 4		8. Eddie Ge		1997	357	1,399	3.9	30	6
9. Charles Tolar	1960-66	907	3,277	3.6 4		9. Earl Cam	•	1981	361	1,376	3.8	43	10
10. Ronnie Coleman	1974-81	700	2,769	4.0 46		10. Eddie Ge	•	1996	335	1,368	4.1	76	8
11. Chris Brown	2003-07	643	2,757	4.3 5		11. Chris Joh		2010	316	1,364	4.3	76t	11
12. LenDale White	2006-09	628	2,349	3.7 80		12. Eddie Ge	•	1999	320	1,304	4.1	40	9
13. Allen Pinkett	1986-91	561	2,324	4.1 6		13. Earl Cam		1983	322	1,301	4.0	42	12
14. Gary Brown	1991-95	477	2,115	4.4 39		14. Eddie Ge	•	1998	348	1,294	3.7	37t	5
15. Fred Willis	1972-76	603	2,114	3.5 4		15. DeMarco	•	2016	293	1,287	4.4	75t	9
16. Billy Cannon	1960-63	512	2,111	4.1 6		16. Chris Joh		2012	276	1,243	4.5	94t	6
DeMarco Murray	2016-17	477	1,946	4.1 75		17. Chris Joh		2008	251	1,228	4.9	66t	9
18. Rodney Thomas	1995-00	495	1,847	3.7 74		18. Lorenzo \		1992	265	1,226	4.6	44 70t	7
19. Rob Carpenter	1977-81	433	1,788	4.1 7		19. Travis He	•	2006	270	1,211	4.5	70t	7
20. Larry Moriarty	1983-86	415	1,624	3.9 8	0 13	20. Hoyle Gra	anger	1967	236	1,194	5.1	67	6
			(CAREE	R PAS	SING YA	RDS						
Player	Years	Att	Cmp	Pct	Y		TD	Int	Lg	Sk	Lst	Ra	
 Warren Moon 	1984-93	4,546	2,632	57.9	33,68	35 7.41	196	166	87t	315	2,403	80	.4
Steve McNair	1995-05	3,871	2,305	59.5	27,14		156	103	83t	229	1,398	83	
George Blanda	1960-66	2,784	1,347	48.4	19,14		165	189	95	-	-	62	.5
Dan Pastorini	1971-79	2,768	1,426	51.5	16,86	6.09	96	139	85t	222	1,977	61	
Marcus Mariota	2015-19	1,765	1,110	62.9	13,20	7.48	76	44	75	155	992	89	.6
Vince Young	2006-10	1,190	689	57.9	8,09		42	42	73	75	415	75	
Kerry Collins	2006-10	1,081	613	56.7	6,80	04 6.29	33	29	80t	36	253	74	.6
8. Ryan Tannehill	2019-20	767	516	67.3	6,5		55	13	91t	55	385	110	
Ken Stabler	1980-81	742	458	61.7	5,19		27	46	79t	56	518	69	
10. Pete Beathard	1967-69	822	379	46.1	5,12		26	51	86t	-	-	51	
11. Jake Locker	2011-14	709	408	57.5	4,96		27	22	71t	60	378	79	
12. Matt Hasselbeck	2011-12	739	457	61.8	4,9		25	19	80t	33	256	82	
13. Chris Chandler	1995-96	676	409	60.5	4,5		33	21	76t	46	326	83	
14. Cody Carlson	1988-94	659	370	56.1	4,40		21	28	81	54	374	70	
15. Don Trull	1964-69	556	249	44.8	3,5		29	21	-	-	-	67	
16. Billy Volek	2001-05	517	312	60.3	3,50		26	13	55t	45	306	86	
17. Jacky Lee	1960-67	409	210	51.3	3,29		25	30	98t	-	-	68	
18. Gifford Nielsen	1978-83	498	273	54.8	3,2		20	22	48	47	354	70	
19. Neil O'Donnell	1999-03	367	215	58.6	2,66		16	11	67	18	144	83	
Oliver Luck	1983-86	413	233	56.4	2,54	14 6.16	13	21	66	33	261	64	.1
						SING YA		_					
Player	Year	Att	Cmp	Pct			TD	Int	Lg	Sk	Lst	Ra	
Warren Moon Warren Maan	1991	655	404	61.7	4,69		23	21	61t	23	174	81	
2. Warren Moon	1990	584	362	62.0	4,68		33	13	87t	36	252	96	
3. Ryan Tannehill	2020	481	315	65.5	3,8		33	7	75	24	173	106	
4. Warren Moon	1989	464	280	60.3	3,6		23	14	55	35	267	88	
5. Matt Hasselbeck	2011	518	319	61.6	3,5		18	14	80t	19	153	82	
6. Warren Moon	1986	488	256	52.5	3,48		13	26	81t	41	332	62	
7. Warren Moon	1993	520	303	58.3	3,48		21	21	80t	34	218	75 05	
8. Marcus Mariota	2016	451	276	61.2			26	9	60 55	23	156	95	
9. Steve McNair	2002	492	301	61.2			22	15 12	55 71t	21 37	121	84	
10. Steve McNair	2001 1984	431 450	264	61.3 57.6	3,3		21 12	12 14	71t 76	37 47	251 371	90 76	
11. Warren Moon	1984	450 362	259 187	57.6 51.7	3,33 3,33		36	22	76	4 <i>1</i> -	371 -	76 91	
12.George Blanda 13.George Blanda	1961	505	262	51.7			36 17	22 27	-		-	61	
13. George Blanda 14. Marcus Mariota	2017	453	281	62.0	3,28 3,28		17	27 15	- 75t	- 27	173	79	
14. Marcus Mariota 15. Steve McNair	1998	453 492	289	58.7			15	10	75t 47	33	173	79 80	
16. Steve McNair	2003	492	250	62.5	3,2 3,2		24	7	73	33 19	108	100	
17. Ken Stabler	1980	400 457	293	64.1	3,2 3,2		13	28	73 79t	27	264	68	
18. Steve McNair	2005	457 476	293	61.3	3,20 3,10		16	20 11	79t 57	20	134	82	
19. George Blanda	1963	423	292	53.0	3,00		24	25	- -	2 0	134	70	
20. Steve McNair	2000	396	248	62.6	2,84		15	13	56t	24	141	83	
		300	2.0	02.0	_,0				500				

ALL-TIME TEAM LEADERS BY CATEGORY

CAREER RECEPTIONS

SEASON RECEPTIONS

CAREER RECEPTIONS						<u> </u>	, ,,,,,,,,,,,,,,,,,,,,,,,,,,,,,,,,,,,,,	VECE		_			
Player	Years	No	Yds	Avg	Lg	TD	Player	Year	No	Yds	Avg	Lg	TD
Ernest Givins	1986-94	542	7,935	14.6	83t	46	Charlie Hennigan	1964	101	1,546	15.3	53	8
Haywood Jeffires	1987-95	515	6,119	11.9	87t	47	2. Haywood Jeffires	1991	100	1,181	11.8	44	7
3. Frank Wycheck (TE) 1995-03	482	4,958	10.3	42	27	3. Derrick Mason	2004	96	1,168	12.2	37t	7
4. Drew Hill	[^] 1985-91	480	7,477	15.6	81t	47	4. Derrick Mason	2003	95	1,303	13.7	50t	8
Derrick Mason	1997-04	453	6,114	13.5	71t	37	5. Delanie Walker	2015	94	1,088	11.6	61t	6
6. Charlie Hennigan	1960-66	410	6,823	16.6	80t	51	Kendall Wright	2013	94	1,079	11.5	45	2
7. Ken Burrough	1971-81	408	6,907	16.9	85t	47	7. Drew Hill	1991	90	1,109	12.3	61t	4
8. Delanie Walker (TE)		381	4,423	11.6	68	28	Haywood Jeffires	1992	90	913	10.1	47	9
9. Curtis Duncan	1987-93	322	3,935	12.2	72	20	9. Tim Smith	1983	83	1,176	14.2	47t	6
10. Nate Washington	2009-14	307	4,591	15.0	80t	28	10. Curtis Duncan	1992	82	954	11.6	72	1
11. Kendall Wright	2012-16	280	3,244	11.6	52t	18	Charlie Hennigan	1961	82	1.746	21.3	80	12
12. Drew Bennett	2001-06	273	4,033	14.8	55	25	12. Drew Bennett	2004	80	1,247	15.6	48t	11
13. Chris Johnson (RB)		272	2,003	7.4	69t	8	Butch Woolfolk	1985	80	814	10.2	80t	4
14. Eddie George (RB)	1996-03	259	2,144	8.3	54	10	14. Derrick Mason	2002	79	1,012	12.8	40	5
15. Bo Scaife (TE)	2005-10	251	2,383	9.5	44	12	15. Webster Slaughter	1993	77	904	11.7	41	5
16. Corey Davis	2017-20	207	2,851	13.8	75t	11	16. Delanie Walker	2017	74	807	10.9	42	3
17. Tim Smith	1980-86	206	3,107	15.0	75t	12	Drew Hill	1990	74	1,019	13.8	57	5
18. Alvin Reed (TE)	1967-72	199	2,818	14.2	60	11	Haywood Jeffires	1990	74	1.048	14.2	87t	8
19. Webster Slaughter	1992-94	184	2,236	12.2	57	11	Nate Washington	2011	74 74	1,048	13.8	57	7
Lorenzo White (RB)		184	1,674	9.1	69t	6	20. Derrick Mason	2001	73	1,128	15.5	71t	9
Lorenzo Wille (NB)	1900-94	104	1,074	9.1	091	U	20. Derlick Mason	2001	73	1,120	13.3	711	9
	CD DE	~=!\//!		DDC			CEVG				DDC		
CARE	ER RE	JEIVII	NG TA	KD3			SEAS	ON KI	ECEIVI	NG IA	NDO		
Player	Years	No No	Yds	Avg	Lg	TD	Player	Year	No	Yds	Avg	Lg	TD
_		_	_		Lg 83t	TD 46		_	_	_	_	Lg	TD 12
Player	Years	No	Yds	Avg			Player	Year	No	Yds	Avg 21.3		
Player 1. Ernest Givins	Years 1986-94	No 542	Yds 7,935	Avg 14.6	83t	46	Player 1. Charlie Hennigan	Year 1961	No 82	Yds 1,746	Avg	80	12
Player 1. Ernest Givins 2. Drew Hill	Years 1986-94 1985-91	No 542 480	Yds 7,935 7,477	Avg 14.6 15.6	83t 81t	46 47	Player 1. Charlie Hennigan 2. Charlie Hennigan	Year 1961 1964 1960	No 82 101	Yds 1,746 1,546	Avg 21.3 15.3	80 53	12 8
Player 1. Ernest Givins 2. Drew Hill 3. Ken Burrough	Years 1986-94 1985-91 1971-81	No 542 480 408	7,935 7,477 6,906	Avg 14.6 15.6 16.9	83t 81t 85t	46 47 47	Player 1. Charlie Hennigan 2. Charlie Hennigan 3. Bill Groman	Year 1961 1964	No 82 101 72	Yds 1,746 1,546 1,473	Avg 21.3 15.3 20.5	80 53 -	12 8 12
Player 1. Ernest Givins 2. Drew Hill 3. Ken Burrough 4. Charlie Hennigan	Years 1986-94 1985-91 1971-81 1960-66	No 542 480 408 410	7,935 7,477 6,906 6,823	Avg 14.6 15.6 16.9 16.6	83t 81t 85t 83	46 47 47 51	Player 1. Charlie Hennigan 2. Charlie Hennigan 3. Bill Groman 4. Derrick Mason	Year 1961 1964 1960 2003	No 82 101 72 95	Yds 1,746 1,546 1,473 1,303	21.3 15.3 20.5 13.7	80 53 - 50t	12 8 12 8
Player 1. Ernest Givins 2. Drew Hill 3. Ken Burrough 4. Charlie Hennigan 5. Haywood Jeffires 6. Derrick Mason	Years 1986-94 1985-91 1971-81 1960-66 1987-95 1997-04	No 542 480 408 410 515 453	Yds 7,935 7,477 6,906 6,823 6,119 6,114	Avg 14.6 15.6 16.9 16.6 11.9	83t 81t 85t 83 87t	46 47 47 51 47	Player 1. Charlie Hennigan 2. Charlie Hennigan 3. Bill Groman 4. Derrick Mason 5. Drew Bennett	Year 1961 1964 1960 2003 2004 1991	No 82 101 72 95 80 100	Yds 1,746 1,546 1,473 1,303 1,247 1,181	Avg 21.3 15.3 20.5 13.7 15.6 11.8	80 53 - 50t 48t	12 8 12 8 11 7
Player 1. Ernest Givins 2. Drew Hill 3. Ken Burrough 4. Charlie Hennigan 5. Haywood Jeffires 6. Derrick Mason 7. Frank Wycheck	Years 1986-94 1985-91 1971-81 1960-66 1987-95 1997-04 1995-03	No 542 480 408 410 515	7,935 7,477 6,906 6,823 6,119 6,114 4,958	Avg 14.6 15.6 16.9 16.6 11.9 13.5	83t 81t 85t 83 87t 71t	46 47 47 51 47 37	Player 1. Charlie Hennigan 2. Charlie Hennigan 3. Bill Groman 4. Derrick Mason 5. Drew Bennett 6. Haywood Jeffires 7. Tim Smith	Year 1961 1964 1960 2003 2004 1991 1983	No 82 101 72 95 80 100 83	Yds 1,746 1,546 1,473 1,303 1,247 1,181 1,176	Avg 21.3 15.3 20.5 13.7 15.6 11.8 14.2	80 53 - 50t 48t 44	12 8 12 8 11 7 6
Player 1. Ernest Givins 2. Drew Hill 3. Ken Burrough 4. Charlie Hennigan 5. Haywood Jeffires 6. Derrick Mason 7. Frank Wycheck 8. Nate Washington	Years 1986-94 1985-91 1971-81 1960-66 1987-95 1997-04 1995-03 2009-14	No 542 480 408 410 515 453 482 307	7,935 7,477 6,906 6,823 6,119 6,114 4,958 4,591	Avg 14.6 15.6 16.9 16.6 11.9 13.5 10.3 15.0	83t 81t 85t 83 87t 71t 42 80t	46 47 47 51 47 37 27 28	Player 1. Charlie Hennigan 2. Charlie Hennigan 3. Bill Groman 4. Derrick Mason 5. Drew Bennett 6. Haywood Jeffires 7. Tim Smith 8. Bill Groman	Year 1961 1964 1960 2003 2004 1991 1983 1961	82 101 72 95 80 100 83 50	Yds 1,746 1,546 1,473 1,303 1,247 1,181 1,176 1,175	Avg 21.3 15.3 20.5 13.7 15.6 11.8 14.2 23.5	80 53 - 50t 48t 44 47t 80	12 8 12 8 11 7 6
Player 1. Ernest Givins 2. Drew Hill 3. Ken Burrough 4. Charlie Hennigan 5. Haywood Jeffires 6. Derrick Mason 7. Frank Wycheck 8. Nate Washington 9. Delanie Walker	1986-94 1985-91 1971-81 1960-66 1987-95 1997-04 1995-03 2009-14 2013-19	No 542 480 408 410 515 453 482 307 381	Yds 7,935 7,477 6,906 6,823 6,119 6,114 4,958 4,591 4,423	Avg 14.6 15.6 16.9 16.6 11.9 13.5 10.3 15.0 11.6	83t 81t 85t 83 87t 71t 42 80t 68	46 47 47 51 47 37 27 28 28	Player 1. Charlie Hennigan 2. Charlie Hennigan 3. Bill Groman 4. Derrick Mason 5. Drew Bennett 6. Haywood Jeffires 7. Tim Smith 8. Bill Groman 9. Drew Hill	Year 1961 1964 1960 2003 2004 1991 1983 1961 1985	82 101 72 95 80 100 83 50 64	Yds 1,746 1,546 1,473 1,303 1,247 1,181 1,176 1,175 1,169	Avg 21.3 15.3 20.5 13.7 15.6 11.8 14.2 23.5 18.3	80 53 - 50t 48t 44 47t 80 57t	12 8 12 8 11 7 6 17
Player 1. Ernest Givins 2. Drew Hill 3. Ken Burrough 4. Charlie Hennigan 5. Haywood Jeffires 6. Derrick Mason 7. Frank Wycheck 8. Nate Washington 9. Delanie Walker 10. Drew Bennett	1986-94 1985-91 1971-81 1960-66 1987-95 1997-04 1995-03 2009-14 2013-19 2001-06	No 542 480 408 410 515 453 482 307 381 273	Yds 7,935 7,477 6,906 6,823 6,119 6,114 4,958 4,591 4,423 4,033	Avg 14.6 15.6 16.9 16.6 11.9 13.5 10.3 15.0 11.6 14.8	83t 81t 85t 83 87t 71t 42 80t 68 55t	46 47 47 51 47 37 27 28 28 28	Player 1. Charlie Hennigan 2. Charlie Hennigan 3. Bill Groman 4. Derrick Mason 5. Drew Bennett 6. Haywood Jeffires 7. Tim Smith 8. Bill Groman 9. Drew Hill 10. Derrick Mason	Year 1961 1964 1960 2003 2004 1991 1983 1961 1985 2004	82 101 72 95 80 100 83 50 64 96	Yds 1,746 1,546 1,473 1,303 1,247 1,181 1,176 1,175 1,169 1,168	Avg 21.3 15.3 20.5 13.7 15.6 11.8 14.2 23.5 18.3 12.2	80 53 - 50t 48t 44 47t 80 57t 37t	12 8 12 8 11 7 6 17 9 7
Player 1. Ernest Givins 2. Drew Hill 3. Ken Burrough 4. Charlie Hennigan 5. Haywood Jeffires 6. Derrick Mason 7. Frank Wycheck 8. Nate Washington 9. Delanie Walker 10. Drew Bennett 11. Curtis Duncan	1986-94 1985-91 1971-81 1960-66 1987-95 1997-04 1995-03 2009-14 2013-19 2001-06 1987-93	No 542 480 408 410 515 453 482 307 381 273 322	Yds 7,935 7,477 6,906 6,823 6,119 6,114 4,958 4,591 4,423 4,033 3,935	Avg 14.6 15.6 16.9 16.6 11.9 13.5 10.3 15.0 11.6 14.8 12.2	83t 81t 85t 83 87t 71t 42 80t 68 55t 72	46 47 47 51 47 37 27 28 28 25 20	Player 1. Charlie Hennigan 2. Charlie Hennigan 3. Bill Groman 4. Derrick Mason 5. Drew Bennett 6. Haywood Jeffires 7. Tim Smith 8. Bill Groman 9. Drew Hill 10. Derrick Mason 11. Drew Hill	Year 1961 1964 1960 2003 2004 1991 1983 1961 1985 2004 1988	82 101 72 95 80 100 83 50 64 96 72	Yds 1,746 1,546 1,473 1,303 1,247 1,181 1,176 1,175 1,169 1,168 1,141	Avg 21.3 15.3 20.5 13.7 15.6 11.8 14.2 23.5 18.3 12.2 15.8	80 53 50t 48t 44 47t 80 57t 37t 57t	12 8 12 8 11 7 6 17 9 7
Player 1. Ernest Givins 2. Drew Hill 3. Ken Burrough 4. Charlie Hennigan 5. Haywood Jeffires 6. Derrick Mason 7. Frank Wycheck 8. Nate Washington 9. Delanie Walker 10. Drew Bennett 11. Curtis Duncan 12. Chris Sanders	1986-94 1985-91 1971-81 1960-66 1987-95 1997-04 1995-03 2009-14 2013-19 2001-06 1987-93 1995-01	No 542 480 408 410 515 453 482 307 381 273 322 177	Yds 7,935 7,477 6,906 6,823 6,119 6,114 4,958 4,591 4,423 4,033 3,935 3,285	14.6 15.6 16.9 16.6 11.9 13.5 10.3 15.0 11.6 14.8 12.2 18.6	83t 81t 85t 83 87t 71t 42 80t 68 55t 72 83t	46 47 47 51 47 37 27 28 28 25 20 17	Player 1. Charlie Hennigan 2. Charlie Hennigan 3. Bill Groman 4. Derrick Mason 5. Drew Bennett 6. Haywood Jeffires 7. Tim Smith 8. Bill Groman 9. Drew Hill 10. Derrick Mason 11. Drew Hill Tim Smith	Year 1961 1964 1960 2003 2004 1991 1983 1961 1985 2004 1988 1984	82 101 72 95 80 100 83 50 64 96 72 69	Yds 1,746 1,546 1,473 1,303 1,247 1,181 1,176 1,175 1,169 1,168 1,141 1,141	21.3 15.3 20.5 13.7 15.6 11.8 14.2 23.5 18.3 12.2 15.8 16.5	80 53 - 50t 48t 44 47t 80 57t 37t 57t 75t	12 8 12 8 11 7 6 17 9 7 10 4
Player 1. Ernest Givins 2. Drew Hill 3. Ken Burrough 4. Charlie Hennigan 5. Haywood Jeffires 6. Derrick Mason 7. Frank Wycheck 8. Nate Washington 9. Delanie Walker 10. Drew Bennett 11. Curtis Duncan 12. Chris Sanders 13. Kendall Wright	1986-94 1985-91 1971-81 1960-66 1987-95 1997-04 1995-03 2009-14 2013-19 2001-06 1987-93 1995-01 2012-16	No 542 480 408 410 515 453 482 307 381 273 322 177 280	Yds 7,935 7,477 6,906 6,823 6,119 6,114 4,958 4,591 4,423 4,033 3,935 3,285 3,244	14.6 15.6 16.9 16.6 11.9 13.5 10.3 15.0 11.6 14.8 12.2 18.6 11.6	83t 81t 85t 83 87t 71t 42 80t 68 55t 72 83t 52t	46 47 47 51 47 37 27 28 28 25 20 17	Player 1. Charlie Hennigan 2. Charlie Hennigan 3. Bill Groman 4. Derrick Mason 5. Drew Bennett 6. Haywood Jeffires 7. Tim Smith 8. Bill Groman 9. Drew Hill 10. Derrick Mason 11. Drew Hill Tim Smith 13. Charley Frazier	Year 1961 1964 1960 2003 2004 1991 1983 1961 1985 2004 1988 1984 1966	82 101 72 95 80 100 83 50 64 96 72 69 57	Yds 1,746 1,546 1,473 1,303 1,247 1,181 1,176 1,175 1,169 1,168 1,141 1,141 1,129	21.3 15.3 20.5 13.7 15.6 11.8 14.2 23.5 18.3 12.2 15.8 16.5 19.8	80 53 - 50t 48t 44 47t 80 57t 37t 57t 75t 79	12 8 12 8 11 7 6 17 9 7 10 4 12
Player 1. Ernest Givins 2. Drew Hill 3. Ken Burrough 4. Charlie Hennigan 5. Haywood Jeffires 6. Derrick Mason 7. Frank Wycheck 8. Nate Washington 9. Delanie Walker 10. Drew Bennett 11. Curtis Duncan 12. Chris Sanders 13. Kendall Wright 14. Tim Smith	1986-94 1985-91 1971-81 1960-66 1987-95 1997-04 1995-03 2009-14 2013-19 2001-06 1987-93 1995-01 2012-16 1980-86	No 542 480 408 410 515 453 482 307 381 273 322 177 280 206	Yds 7,935 7,477 6,906 6,823 6,119 6,114 4,958 4,591 4,423 4,033 3,935 3,285 3,244 3,107	14.6 15.6 16.9 16.6 11.9 13.5 10.3 15.0 11.6 14.8 12.2 18.6 11.6 15.1	83t 81t 85t 83 87t 71t 42 80t 68 55t 72 83t 52t 75t	46 47 47 51 47 37 27 28 28 25 20 17 18	Player 1. Charlie Hennigan 2. Charlie Hennigan 3. Bill Groman 4. Derrick Mason 5. Drew Bennett 6. Haywood Jeffires 7. Tim Smith 8. Bill Groman 9. Drew Hill 10. Derrick Mason 11. Drew Hill Tim Smith 13. Charley Frazier 14. Derrick Mason	Year 1961 1964 1960 2003 2004 1991 1983 1961 1985 2004 1988 1984 1966 2001	82 101 72 95 80 100 83 50 64 96 72 69 57	Yds 1,746 1,546 1,473 1,303 1,247 1,181 1,176 1,175 1,169 1,168 1,141 1,141 1,129 1,128	21.3 15.3 20.5 13.7 15.6 11.8 14.2 23.5 18.3 12.2 15.8 16.5 19.8 15.5	80 53 - 50t 48t 44 47t 80 57t 37t 57t 75t 79 71t	12 8 12 8 11 7 6 17 9 7 10 4 12 9
Player 1. Ernest Givins 2. Drew Hill 3. Ken Burrough 4. Charlie Hennigan 5. Haywood Jeffires 6. Derrick Mason 7. Frank Wycheck 8. Nate Washington 9. Delanie Walker 10. Drew Bennett 11. Curtis Duncan 12. Chris Sanders 13. Kendall Wright 14. Tim Smith 15. Charley Frazier	1986-94 1985-91 1971-81 1960-66 1987-95 1997-04 1995-03 2009-14 2013-19 2001-06 1987-93 1995-01 2012-16 1980-86 1962-68	No 542 480 408 410 515 453 482 307 381 273 322 177 280 206 179	Yds 7,935 7,477 6,906 6,823 6,119 6,114 4,958 4,591 4,423 4,033 3,935 3,285 3,244 3,107 3,060	14.6 15.6 16.9 16.6 11.9 13.5 10.3 15.0 11.6 14.8 12.2 18.6 11.6 15.1 17.1	83t 81t 85t 83 87t 71t 42 80t 68 55t 72 83t 52t 75t 80	46 47 47 51 47 37 27 28 28 25 20 17 18 12 22	Player 1. Charlie Hennigan 2. Charlie Hennigan 3. Bill Groman 4. Derrick Mason 5. Drew Bennett 6. Haywood Jeffires 7. Tim Smith 8. Bill Groman 9. Drew Hill 10. Derrick Mason 11. Drew Hill Tim Smith 13. Charley Frazier 14. Derrick Mason 15. Drew Hill	Year 1961 1964 1960 2003 2004 1991 1983 1961 1985 2004 1988 1984 1966 2001 1986	82 101 72 95 80 100 83 50 64 96 72 69 57 73 65	Yds 1,746 1,546 1,473 1,303 1,247 1,181 1,176 1,175 1,169 1,168 1,141 1,141 1,129 1,128 1,112	21.3 15.3 20.5 13.7 15.6 11.8 14.2 23.5 18.3 12.2 15.8 16.5 19.8 15.5 17.1	80 53 50t 48t 44 47t 80 57t 37t 57t 75t 79 71t 81t	12 8 12 8 11 7 6 17 9 7 10 4 12 9 5
Player 1. Ernest Givins 2. Drew Hill 3. Ken Burrough 4. Charlie Hennigan 5. Haywood Jeffires 6. Derrick Mason 7. Frank Wycheck 8. Nate Washington 9. Delanie Walker 10. Drew Bennett 11. Curtis Duncan 12. Chris Sanders 13. Kendall Wright 14. Tim Smith 15. Charley Frazier 16. Bill Groman	1986-94 1985-91 1971-81 1960-66 1987-95 1997-04 1995-03 2009-14 2013-19 2001-06 1987-93 1995-01 2012-16 1980-86 1962-68 1960-62	No 542 480 408 410 515 453 482 307 381 273 322 177 280 206 179 143	Yds 7,935 7,477 6,906 6,823 6,119 6,114 4,958 4,591 4,423 4,033 3,935 3,285 3,244 3,107 3,060 2,976	14.6 15.6 16.9 16.6 11.9 13.5 10.3 15.0 11.6 14.8 12.2 18.6 11.6 15.1 17.1 20.8	83t 81t 85t 83 87t 71t 42 80t 68 55t 72 83t 52t 75t 80 80	46 47 47 51 47 37 27 28 28 25 20 17 18 12 22 32	Player 1. Charlie Hennigan 2. Charlie Hennigan 3. Bill Groman 4. Derrick Mason 5. Drew Bennett 6. Haywood Jeffires 7. Tim Smith 8. Bill Groman 9. Drew Hill 10. Derrick Mason 11. Drew Hill Tim Smith 13. Charley Frazier 14. Derrick Mason 15. Drew Hill 16. Drew Hill	Year 1961 1964 1960 2003 2004 1991 1983 1961 1985 2004 1988 1984 1966 2001 1986 1991	82 101 72 95 80 100 83 50 64 96 72 69 57 73 65 90	Yds 1,746 1,546 1,473 1,303 1,247 1,181 1,176 1,175 1,169 1,168 1,141 1,141 1,129 1,128 1,112 1,109	21.3 15.3 20.5 13.7 15.6 11.8 14.2 23.5 18.3 12.2 15.8 16.5 19.8 15.5 17.1 12.3	80 53 - 50t 48t 44 47t 80 57t 37t 57t 75t 79 71t 81t 61t	12 8 12 8 11 7 6 17 9 7 10 4 12 9 5 4
Player 1. Ernest Givins 2. Drew Hill 3. Ken Burrough 4. Charlie Hennigan 5. Haywood Jeffires 6. Derrick Mason 7. Frank Wycheck 8. Nate Washington 9. Delanie Walker 10. Drew Bennett 11. Curtis Duncan 12. Chris Sanders 13. Kendall Wright 14. Tim Smith 15. Charley Frazier 16. Bill Groman 17. Corey Davis	1986-94 1985-91 1971-81 1960-66 1987-95 1997-04 1995-03 2009-14 2013-19 2001-06 1987-93 1995-01 2012-16 1980-86 1962-68 1960-62 2017-20	No 542 480 408 410 515 453 482 307 381 273 322 177 280 206 179 143 207	Yds 7,935 7,477 6,906 6,823 6,119 6,114 4,958 4,591 4,423 4,033 3,935 3,285 3,244 3,107 3,060 2,976 2,851	14.6 15.6 16.9 16.6 11.9 13.5 10.3 15.0 11.6 14.8 12.2 18.6 11.6 15.1 17.1 20.8 13.8	83t 81t 85t 83 87t 71t 42 80t 68 55t 72 83t 52t 75t 80 80 75t	46 47 47 51 47 37 27 28 28 25 20 17 18 12 22 32 11	Player 1. Charlie Hennigan 2. Charlie Hennigan 3. Bill Groman 4. Derrick Mason 5. Drew Bennett 6. Haywood Jeffires 7. Tim Smith 8. Bill Groman 9. Drew Hill 10. Derrick Mason 11. Drew Hill Tim Smith 13. Charley Frazier 14. Derrick Mason 15. Drew Hill 16. Drew Hill 17. Delanie Walker	Year 1961 1964 1960 2003 2004 1991 1983 1961 1985 2004 1988 1984 1966 2001 1986 1991 2015	82 101 72 95 80 100 83 50 64 96 72 69 57 73 65 90 94	Yds 1,746 1,546 1,473 1,303 1,247 1,181 1,176 1,175 1,169 1,168 1,141 1,141 1,129 1,128 1,112 1,109 1,088	21.3 15.3 20.5 13.7 15.6 11.8 14.2 23.5 18.3 12.2 15.8 16.5 19.8 15.5 17.1 12.3 11.6	80 53 - 50t 48t 44 47t 80 57t 37t 57t 75t 79 71t 81t 61t	12 8 12 8 11 7 6 17 9 7 10 4 12 9 5 4 6
Player 1. Ernest Givins 2. Drew Hill 3. Ken Burrough 4. Charlie Hennigan 5. Haywood Jeffires 6. Derrick Mason 7. Frank Wycheck 8. Nate Washington 9. Delanie Walker 10. Drew Bennett 11. Curtis Duncan 12. Chris Sanders 13. Kendall Wright 14. Tim Smith 15. Charley Frazier 16. Bill Groman 17. Corey Davis 18. Alvin Reed	1986-94 1985-91 1971-81 1960-66 1987-95 1997-04 1995-03 2009-14 2013-19 2001-06 1987-93 1995-01 2012-16 1980-86 1962-68 1960-62 2017-20 1967-72	No 542 480 408 410 515 453 482 307 381 273 322 177 280 206 179 143 207 199	Yds 7,935 7,477 6,906 6,823 6,119 6,114 4,958 4,591 4,423 4,033 3,935 3,285 3,284 3,107 3,060 2,976 2,851 2,818	14.6 15.6 16.9 16.6 11.9 13.5 10.3 15.0 11.6 14.8 12.2 18.6 11.6 15.1 17.1 20.8 13.8 14.2	83t 81t 85t 83 87t 71t 42 80t 68 55t 72 83t 52t 75t 80 80 75t 60	46 47 47 51 47 37 27 28 28 25 20 17 18 12 22 32 11	Player 1. Charlie Hennigan 2. Charlie Hennigan 3. Bill Groman 4. Derrick Mason 5. Drew Bennett 6. Haywood Jeffires 7. Tim Smith 8. Bill Groman 9. Drew Hill 10. Derrick Mason 11. Drew Hill Tim Smith 13. Charley Frazier 14. Derrick Mason 15. Drew Hill 16. Drew Hill 17. Delanie Walker 18. Kendall Wright	Year 1961 1964 1960 2003 2004 1991 1983 1961 1985 2004 1988 1984 1966 2001 1986 1991 2015 2013	82 101 72 95 80 100 83 50 64 96 72 69 57 73 65 90 94	Yds 1,746 1,546 1,473 1,303 1,247 1,181 1,176 1,175 1,169 1,168 1,141 1,141 1,129 1,128 1,112 1,109 1,088 1,079	21.3 15.3 20.5 13.7 15.6 11.8 14.2 23.5 18.3 12.2 15.8 16.5 19.8 15.5 17.1 12.3 11.6 11.5	80 53 - 50t 48t 44 47t 80 57t 57t 75t 75t 79 71t 81t 61t 45	12 8 12 8 11 7 6 17 9 7 10 4 12 9 5 4 6
Player 1. Ernest Givins 2. Drew Hill 3. Ken Burrough 4. Charlie Hennigan 5. Haywood Jeffires 6. Derrick Mason 7. Frank Wycheck 8. Nate Washington 9. Delanie Walker 10. Drew Bennett 11. Curtis Duncan 12. Chris Sanders 13. Kendall Wright 14. Tim Smith 15. Charley Frazier 16. Bill Groman 17. Corey Davis 18. Alvin Reed 19. Kenny Britt	1986-94 1985-91 1971-81 1960-66 1987-95 1997-04 1995-03 2009-14 2013-19 2001-06 1987-93 1995-01 2012-16 1980-86 1962-68 1960-62 2017-20 1967-72 2009-13	No 542 480 408 410 515 453 482 307 381 273 322 177 280 206 179 143 207 199 157	Yds 7,935 7,477 6,906 6,823 6,119 6,114 4,958 4,591 4,423 4,033 3,935 3,285 3,244 3,107 3,060 2,976 2,851 2,818 2,450	14.6 15.6 16.9 16.6 11.9 13.5 10.3 15.0 11.6 14.8 12.2 18.6 11.6 15.1 17.1 20.8 13.8 14.2 15.6	83t 81t 85t 83 87t 71t 42 80t 68 55t 72 83t 52t 75t 80 80 75t 60 80t	46 47 47 51 47 37 27 28 28 25 20 17 18 12 22 32 11 11	Player 1. Charlie Hennigan 2. Charlie Hennigan 3. Bill Groman 4. Derrick Mason 5. Drew Bennett 6. Haywood Jeffires 7. Tim Smith 8. Bill Groman 9. Drew Hill 10. Derrick Mason 11. Drew Hill Tim Smith 13. Charley Frazier 14. Derrick Mason 15. Drew Hill 16. Drew Hill 17. Delanie Walker 18. Kendall Wright 19. A.J. Brown	Year 1961 1964 1960 2003 2004 1991 1983 1961 1985 2004 1988 1984 1966 2001 1986 1991 2015 2013 2020	82 101 72 95 80 100 83 50 64 96 72 69 57 73 65 90 94 94	Yds 1,746 1,546 1,473 1,303 1,247 1,181 1,176 1,175 1,169 1,168 1,141 1,141 1,129 1,128 1,112 1,109 1,088 1,079 1,075	21.3 15.3 20.5 13.7 15.6 11.8 14.2 23.5 18.3 12.2 15.8 16.5 19.8 15.5 17.1 12.3 11.6 11.5 15.4	80 53 - 50t 48t 44 47t 80 57t 37t 57t 75t 79 71t 81t 61t 45 73t	12 8 12 8 11 7 6 17 9 7 10 4 12 9 5 4 6 2 11
Player 1. Ernest Givins 2. Drew Hill 3. Ken Burrough 4. Charlie Hennigan 5. Haywood Jeffires 6. Derrick Mason 7. Frank Wycheck 8. Nate Washington 9. Delanie Walker 10. Drew Bennett 11. Curtis Duncan 12. Chris Sanders 13. Kendall Wright 14. Tim Smith 15. Charley Frazier 16. Bill Groman 17. Corey Davis 18. Alvin Reed	1986-94 1985-91 1971-81 1960-66 1987-95 1997-04 1995-03 2009-14 2013-19 2001-06 1987-93 1995-01 2012-16 1980-86 1962-68 1960-62 2017-20 1967-72	No 542 480 408 410 515 453 482 307 381 273 322 177 280 206 179 143 207 199	Yds 7,935 7,477 6,906 6,823 6,119 6,114 4,958 4,591 4,423 4,033 3,935 3,285 3,284 3,107 3,060 2,976 2,851 2,818	14.6 15.6 16.9 16.6 11.9 13.5 10.3 15.0 11.6 14.8 12.2 18.6 11.6 15.1 17.1 20.8 13.8 14.2	83t 81t 85t 83 87t 71t 42 80t 68 55t 72 83t 52t 75t 80 80 75t 60	46 47 47 51 47 37 27 28 28 25 20 17 18 12 22 32 11	Player 1. Charlie Hennigan 2. Charlie Hennigan 3. Bill Groman 4. Derrick Mason 5. Drew Bennett 6. Haywood Jeffires 7. Tim Smith 8. Bill Groman 9. Drew Hill 10. Derrick Mason 11. Drew Hill Tim Smith 13. Charley Frazier 14. Derrick Mason 15. Drew Hill 16. Drew Hill 17. Delanie Walker 18. Kendall Wright	Year 1961 1964 1960 2003 2004 1991 1983 1961 1985 2004 1988 1984 1966 2001 1986 1991 2015 2013	82 101 72 95 80 100 83 50 64 96 72 69 57 73 65 90 94	Yds 1,746 1,546 1,473 1,303 1,247 1,181 1,176 1,175 1,169 1,168 1,141 1,141 1,129 1,128 1,112 1,109 1,088 1,079	21.3 15.3 20.5 13.7 15.6 11.8 14.2 23.5 18.3 12.2 15.8 16.5 19.8 15.5 17.1 12.3 11.6 11.5	80 53 - 50t 48t 44 47t 80 57t 57t 75t 75t 79 71t 81t 61t 45	12 8 12 8 11 7 6 17 9 7 10 4 12 9 5 4 6

Λ.	D		D	C	~		D	IN	IG	
_	_	_	_	-			_			

Player	Years	TD	Rush	Rec	Ret	XPM	FGM	2PT	Points
1. Al Del Greco	1991-00	0	0	0	0	322	246	0	1,060
Rob Bironas	2005-13	0	0	0	0	315	239	0	1,032
George Blanda	1960-66	4	4	0	0	301	91	0	598
Tony Zendejas	1985-90	0	0	0	0	197	117	0	548
Ryan Succop	2014-19	0	0	0	0	178	117	0	529
Eddie George	1996-03	74	64	10	0	0	0	3	450
Earl Campbell	1978-84	73	73	0	0	0	0	0	438
Toni Fritsch	1977-81	0	0	0	0	149	81	0	392
9. Derrick Henry	2016-20	58	55	3	0	0	0	1	350
Chris Johnson	2008-13	58	50	8	0	0	0	1	350
11. Skip Butler	1972-77	0	0	0	0	122	70	0	332
12. Charlie Hennigan	1960-66	51	0	51	0	0	0	0	306
13. Ken Burrough	1971-81	48	1	47	0	0	0	0	288
Ernest Givins	1986-94	48	1	46	1	0	0	0	288
Haywood Jeffires	1987-95	47	0	47	0	0	0	3	288
16. Drew Hill	1985-91	47	0	47	0	0	0	0	282
17. Derrick Mason	1997-04	40	0	37	3	0	0	1	242
18. Steve McNair	1995-05	36	36	0	0	0	0	3	222
19. Lorenzo White	1988-94	36	29	6	1	0	0	0	216
20. Billy Cannon	1960-63	35	14	20	1	0	0	1	212

ALL-TIME TEAM LEADERS BY CATEGORY

				SEA	SON S	CORI	NG		
Player	Year	TD	Rush	Rec	Ret	XPM	FGM	2PT	Points
Ryan Succop	2017	0	0	0	0	31	35	0	136
Al Del Greco	1998	0	0	0	0	28	36	0	136
Rob Bironas	2007	0	0	0	0	28	35	0	133
Al Del Greco	1996	0	0	0	0	35	32	0	131
Rob Bironas	2008	0	0	0	0	40	29	0	127
Al Del Greco	1993	0	0	0	0	39	29	0	126
Gary Anderson	2003	0	0	0	0	42	27	0	123
Rob Bironas	2011	0	0	0	0	34	29	0	121
Rob Bironas	2009	0	0	0	0	37	27	0	118
Al Del Greco	2000	0	0	0	0	37	27	0	118
11. Rob Bironas	2013	0	0	0	0	41	25	0	116
12. George Blanda	1960	4	4	0	0	46	15	0	115
Tony Zendejas	1989	0	0	0	0	40	25	0	115
14. Earl Campbell	1979	19	19	0	0	0	0	0	114
Al Del Greco	1995	0	0	0	0	33	27	0	114
Tony Zendejas	1988	0	0	0	0	48	22	0	114
17. Al Del Greco	1997	0	0	0	0	32	27	0	113
18. George Blanda	1961	0	0	0	0	64	16	0	112
19. Joe Nedney	2002	0	0	0	0	36	25	0	111
20. Rob Bironas	2012	0	0	0	0	35	25	0	110
Rob Bironas	2010	0	0	0	0	38	24	0	110

CAREER I	CAREER KICKOFF RETURNS (YARDS)							I KICK	OFF R	ETURN	NS (AV	/G.)	
Player	Years	No	Yds	Avg	Lģ	TD	Player	Year	No	Yds	Avg	Ĺg	TD
 Bobby Jancik 	1962-67	158	4,185	26.5	61	0	 Darius Jennings 	2018	22	698	31.7	94t	1
Derrick Mason	1997-04	156	3,496	22.4	101t	1	Ken Hall	1960	19	594	31.3	104t	1
Carl Roaches	1980-84	150	3,276	21.8	97t	2	3. Bobby Jancik	1962	24	726	30.3	61	0
Billy Johnson	1974-80	121	2,902	24.0	81t	2	Bobby Jancik	1963	45	1,317	29.3	53	0
Marc Mariani	2010-13,16	118	2,838	24.1	98t	1	Chris Carr	2008	35	984	28.1	52	0
Mel Gray	1995-97	111	2,592	23.4	88	0	Carl Roaches	1981	28	769	27.5	96t	1
Adam Jones	2005-06	63	1,648	26.2	85	0	7. Billy Johnson	1974	29	785	27.1	67	0
8. Zeke Moore	1967-77	64	1,618	25.3	92t	1	8. Derrick Mason	2000	42	1,132	27.0	66	0
9. Darius Reynaud	2012-13	68	1,595	23.5	105t	1	Bob Gresham	1973	27	723	26.8	103t	1
Willie Drewrey	1985-93	75	1,581	21.1	50	0	10. Adam Jones	2005	43	1,127	26.2	85	0
11. Allen Pinkett	1986-91	80	1,577	19.7	48	0	11. Linzy Cole	1971	32	834	26.1	45	0
12. Jerry LeVias	1969-70	64	1,538	24.0	87	0	12. Adam Jones	2006	20	521	26.1	70	0
13. Bobby Wade	2005-06	50	1,194	23.9	48	0	13. Bobby Jancik	1966	34	875	25.7	53	0
14. Billy Cannon	1960-63	46	1,186	25.8	88t	1	14. Steve Brown	1983	31	795	25.6	93t	1
15. Leonard Harris	1987-93	53	1,130	21.3	63	0	15. Marc Mariani	2010	60	1,530	25.5	98t	1
16. Leon Washington	2013-14	47	1,219	25.9	95	0	16. Billy Johnson	1977	25	630	25.2	76t	1
17. Chris Carr	2008	35	984	28.1	52	0	17. Alvin Haymond	1973	28	703	25.1	47	0
18. Mike Archie	1996-98	46	961	20.9	50	0	18. Jerry LeVias	1969	38	940	24.7	87	0
19. Bob Gresham	1973-74	36	903	25.1	103t	1	19. Willie Drewrey	1985	26	642	24.7	50	0
20. Willie Tullis	1981-84	38	886	23.3	95t	1	20. Zeke Moore	1968	32	787	24.6	45	0

CAREER PUNT RETURNS (YARDS)								SEASON PUNT RETURNS (AVG.)							
Player	Years	No	FC	Yds	Avg	Ĺg	TD	Player	Year	No	FC	Yds `	Avg	_ Lg_	TD
Billy Johnson	1974-80	155	21	2,040	13.2	87t	5	Billy Johnson	1977	35	8	539	15.4	87t	2
Derrick Mason	1997-04	182	94	1,590	8.7	69t	2	2. Billy Johnson	1975	40	1	612	15.3	83t	3
Carl Roaches	1980-84	151	31	1,095	7.3	68	0	3. Billy Johnson	1974	30	3	409	13.6	49	0
Marc Mariani	2010-13,16	102	57	1,054	10.3	87t	2	Darius Reynaud	2012	31	17	410	13.2	81t	2
Willie Drewrey	1985-93	104	45	771	7.4	25	0	Derrick Mason	2000	51	17	662	13.0	69t	1
Adam Jones	2005-06	63	11	712	11.3	90t	4	Adam Jones	2006	34	3	440	12.9	90t	3
Mel Gray	1995-97	69	45	652	9.4	40	0	7. Marc Mariani	2010	27	17	329	12.2	87t	1
Bobby Jancik	1962-67	67	-	647	9.7	82	1	Justin McCareins	2003	29	17	330	11.4	58t	1
Darius Reynaud	2012-13	49	25	545	11.1	81t	2	Marc Mariani	2011	46	18	490	10.7	79t	1
10. Jerry LeVias	1969-70	60	19	505	8.4	46	0	10. Billy Johnson	1976	38	9	403	10.6	46	0
11. Kenny Johnson	1986-89	73	32	488	6.7	26	0	11. Mel Gray	1995	30	20	303	10.1	20	0
12. Adoree' Jackson	2017-20	53	19	464	8.8	46	0	12. Chris Carr	2008	32	20	323	10.1	44	0
13. Justin McCareins	2001-08	37	21	403	10.9	58t	1	13. Chris Davis	2007	31	12	293	9.5	39	0
14. Ernest Givins	1986-94	56	-	397	7.1	78t	1	14. Adam Jones	2005	29	8	272	9.4	52t	1
15. Larry Carwell	1967-68	36	6	381	10.6	54	0	15. Mel Gray	1996	22	15	205	9.3	40	0
16. Dexter McCluster	2014-15	46	29	372	8.1	48	0	Adoree' Jackson	2018	16	9	148	9.3	26	0
17. Fred Glick	1961-66	44	-	326	7.4	-	0	17. Dexter McCluster	2015	24	15	217	9.0	37	0
18. Chris Carr	2008	32	20	323	10.1	44	0	18. Fred Glick	1963	19	-	171	9.0	22	0
19. Chris Davis	2007-08	33	13	299	9.1	39	0	19. Willie Drewrey	1985	24	10	215	9.0	23	0
20. Ken Houston	1967-72	45	12	252	5.6	33	0	20. Derrick Mason	1999	26	15	225	8.7	65t	1

ALL-TIME TEAM LEADERS BY CATEGORY

CAREER PUNTING (PUNTS)									
Blk	Yds	Avg	ΤÈ	In20 [*]	Lg I				
5	40,228	45.9	47	355	79				
1	36,926	42.9	95	295	78				
7	21,961	42.1	-	-	79				
3	17,136	39.8	33	85	62				
	Blk 5 1 7	Blk Yds 5 40,228 1 36,926 7 21,961	Blk Yds Avg 5 40,228 45.9 1 36,926 42.9 7 21,961 42.1	Blk Yds Avg TB 5 40,228 45.9 47 1 36,926 42.9 95 7 21,961 42.1 -	5 40,228 45.9 47 355 1 36,926 42.9 95 295 7 21,961 42.1 - -				

			-				J ,		
Player	Years	Punt	Blk	Yds	Avg	TÈ	In20 [°]	Lg	NetAvg
1. Brett Kern	2009-20	876	5	40,228	45.9	47	355	79	40.8
2. Craig Hentrich	1998-09	861	1	36,926	42.9	95	295	78	37.2
3. Jim Norton	1960-68	522	7	21,961	42.1	-	-	79	-
Cliff Parsley	1977-82	431	3	17,136	39.8	33	85	62	32.3
Dan Pastorini	1971-79	316	1	12,530	39.7	-	-	74	-
6. Greg Montgomery	1988-93	310	6	13,529	43.6	35	74	77	36.6
7. Lee Johnson	1985-87	212	0	8,739	41.2	20	53	66	35.1
8. John James	1982-84	198	1	7,878	39.8	15	36	56	32.4
9. Rich Camarillo	1994-95	173	1	7,280	42.1	17	61	60	35.7
10. Reggie Roby	1996-97	140	1	6,022	43.0	8	50	68	36.7

SEASON PUNTING (AVERAGE)

Player	Year	Punt	Blk	Yds	Avg	TB	In20	Lg	NetAvg
1. Brett Kern	2017	75	0	3,728	49.7	5	28	74	44.6
2. Brett Kern	2012	81	2	3,855	47.6	5	30	71	40.4
3. Brett Kern	2015	88	0	4,175	47.4	1	34	61	40.3
Craig Hentrich	1998	69	0	3,258	47.2	11	18	71	39.2
5. Brett Kern	2019	78	0	3,672	47.1	2	37	70	43.1
Brett Kern	2018	74	1	3,483	47.1	3	39	62	41.7
Greg Montgomery	1992	53	2	2,487	46.9	9	14	66	37.3
8. Brett Kern	2014	88	1	4,118	46.8	7	28	79	40.8
9. Brett Kern	2020	37	0	1,695	45.8	3	22	66	41.5
10. Greg Montgomery	1993	54	0	2,462	45.6	5	13	77	39.1

CAREER INTERCEPTIONS									
Player	Years	No	Yds	Avg	Lg	TD			
1. Jim Norton	1960-68	45	592	13.2	56	1			
2. Cris Dishman	1988-96	31	348	11.2	43	1			
Fred Glick	1961-66	30	390	13.0	45	1			
Tony Banfield	1960-65	27	224	8.3	58	0			
W.K. Hicks	1964-69	27	457	16.9	62	0			
Darryll Lewis	1991-98	27	540	20.0	98t	5			
Mike Reinfeldt	1976-83	26	375	14.4	39	0			
Michael Griffin	2007-15	25	328	13.1	83t	1			
Ken Houston	1967-72	25	650	26.0	78	9			
10. Zeke Moore	1967-77	24	444	18.5	74	2			
 Willie Alexander 	1971-79	23	379	16.5	95t	1			
Samari Rolle	1998-04	23	349	15.2	81t	1			
13. Marcus Robertson	1991-00	22	428	19.5	69	0			
14. Gregg Bingham	1973-84	21	279	13.3	54	0			
15. Keith Bulluck	2000-09	19	192	10.1	35	1			
Miller Farr	1967-69	19	416	21.9	67	5			
17. Kevin Byard	2016-20	18	210	11.7	33	0			
Steve Brown	1983-90	18	264	14.7	44t	1			
19. Andre Dyson	2001-04	16	260	16.3	51t	3			
Bubba McDowell	1989-94	16	190	11.9	26t	1			
01 1 11	0000 11	4.0	000	400	0.41				

16

266

16.6

61t

SEA	SON I	NTERC	EPTIC	ONS		
Player	Year	No	Yds	Avg	Lg	TD
Fred Glick	1963	12	180	15.0	45	1
Mike Reinfeldt	1979	12	205	17.1	39	0
Miller Farr	1967	10	264	26.4	67	3
4. W.K. Hicks	1965	9	156	17.3	31	0
Ken Houston	1971	9	220	24.4	48t	4
Jim Norton	1961	9	150	16.7	36	0
7. Kevin Byard	2017	8	130	16.3	33	0
Tony Banfield	1961	8	136	17.0	58	0
Pete Jaquess	1964	8	141	17.6	98t	1
Richard Johnson	1990	8	100	12.5	35	1
Jim Norton	1962	8	75	9.4	36	0
12. Tony Banfield	1963	7	21	3.0	14	0
Michael Griffin	2008	7	172	24.6	83t	1
Jim Norton	1965	7	52	7.4	18	0
Marcus Robertson	1993	7	137	19.6	69	0
Samari Rolle	2000	7	140	20.0	81t	1
Jack Tatum 18.(15 tied with 6)	1980	7	100	14.3	35	0

		CAREER SA	CKS
Pla	ayer	Years	No
1.	Elvin Bethea	1968-83	105.0
2.	Ray Childress	1985-95	75.5
3.	Jesse Baker	1979-87	66.0
4.	William Fuller	1986-93	59.0
5.	Sean Jones	1988-93	57.5
6.	Jevon Kearse	1999-03, 08-09	52.0
7.	Jurrell Casey	2011-19	51.0
8.	Robert Brazile	1975-84	48.0
9.	Ted Washington	1973-82	45.0
10.	Derrick Morgan	2010-18	44.5
11.	Kyle Vanden Bosch	2005-09	38.5
12.	Curley Culp	1974-80	31.0

2006-11

Chris Hope

SEASON	SACKS
Year	No
1973	17.0
1979	15.5
1991	15.0
1976	14.5
1999	14.5
1971	13.0
1992	13.0
1993	13.0
2010	12.5
1990	12.5
n 2005	12.5
	1973 1979 1991 1976 1999 1971 1992 1993 2010 1990

ALL-TIME TEAM LEADERS BY CATEGORY

CAREER TACKLES (SINCE 1974)

SEASON TACKLES (SINCE 1974) Year No

CAREE	RIACKLE	S (SINCE 1974)	
Player	Years	No /	Player
Gregg Bingham	1973-84	1,970	1. Greg
Robert Brazile	1975-84	1,281	2. Greg
Keith Bulluck	2000-09	1,265	3. Greg
 Michael Griffin 	2007-15	912	4. Greg
Ted Washington	1973-82	907	5. Johr
Al Smith	1987-96	877	6. Robe
John Grimsley	1984-90	836	7. Greg
Blaine Bishop	1993-01	788	8. Greg
Ray Childress	1985-95	784	9. Greg
10. Steve Kiner	1974-78	738	Robe

	0-/101	JII	(515
	Player	Year	` No
	Gregg Bingham	1978	223
	Gregg Bingham	1980	212
	Gregg Bingham	1974	206
	Gregg Bingham	1979	203
	John Grimsley	1986	199
	Robert Abraham	1984	198
	Gregg Bingham	1976	191
	Gregg Bingham	1977	190
	Gregg Bingham	1975	185
	Robert Brazile	1978	185
1	t and the second		

YEAR-BY-YEAR LEADERS															
		RUS	HING						P	ASSII	NG				
Year	Player	Att	Yds	Avg	Lg	TD	Year	Player	Att	Cmp	Yds	Pct	TD	Int	Avg
1960	Billy Cannon	152	644	4.2	39	1	1960	George Blanda	363	169	2,413	46.6	24	22	6.7
1961	Billy Cannon	200	948	4.7	61t	6	1961	George Blanda	362	187	3,330	51.7	36	22	9.2
1962	Charles Tolar	244	1,012	4.1	25	7	1962	George Blanda	418	197	2,810	47.1	27	42	6.7
1963	Charles Tolar	194	659	3.4	33	3	1963	George Blanda	423	224	3,003	52.9	24	25	7.0
1964	Sid Blanks	145	<i>756</i>	5.2	91t	6	1964	George Blanda	505	262	3,282	51.9	17	27	6.4
1965 1966	Ode Burrell Ode Burrell	130 122	528 406	4.1	63 45	3 0	1965 1966	George Blanda	442 271	186 122	2,542	42.1 45.0	20 17	30 21	5.8
1966	Hoyle Granger	236	1,194	3.3 5.1	67t	6	1966	George Blanda Pete Beathard	231	94	1,764 1,114	40.7	9	14	6.4 4.8
1968	Hoyle Granger	202	848	4.2	47	7	1968	Pete Beathard	223	105	1,559	47.1	7	16	6.9
1969	Hoyle Granger	186	740	4.0	23	3	1969	Pete Beathard	370	180	2,455	48.6	10	21	6.4
1970	Joe Dawkins	124	517	4.2	49t	2	1970	Charley Johnson	281	144	1,652	51.2	7	12	5.9
1971	Robert Holmes	112	323	2.9	31	4	1971	Dan Pastorini	270	127	1,702	47.0	7	21	6.3
1972	Fred Willis	134	461	3.4	43	0	1972	Dan Pastorini	299	144	1,711	48.2	7	11	5.7
1973	Fred Willis	171	579	3.4	25	4	1973	Dan Pastorini	290	154	1,482	53.1	5	17	5.1
1974	Willie Rodgers	122	413	3.4	20	5	1974	Dan Pastorini	247	140	1,571	56.7	10	10	6.4
1975	Ronnie Coleman	175	790	4.5	46t	5	1975	Dan Pastorini	342	163	2,053	47.7	14	16	6.0
1976	Ronnie Coleman	171	684	4.0	39	2	1976	Dan Pastorini	309	167	1,785	53.5	10	10	5.7
1977	Ronnie Coleman	185	660	3.6	22	5	1977	Dan Pastorini	319	169	1,987	53.0	13	18	6.2
1978	Earl Campbell	302	1,450	4.8	81t	13	1978	Dan Pastorini	368	199	2,473	54.1	16	17	6.7
1979	Earl Campbell	368	1,697	4.6	61t	19	1979	Dan Pastorini	324	163	2,090	50.3	14	18	6.5
1980 1981	Earl Campbell	373	1,934	5.2	55t	13	1980 1981	Ken Stabler	454	293	3,202	64.5	13	28 18	7.0
1981	Earl Campbell Earl Campbell	361 157	1,376 538	3.9 3.4	43 22	10 2	1981	Ken Stabler	285 125	165 66	1,988 877	57.9 52.8	14 6	6	6.9 7.0
1982	Earl Campbell	322	1,301	4.0	42	12	1983	Archie Manning Oliver Luck	217	124	1,375	57.1	8	13	6.3
1984	Larry Moriarty	189	785	4.0	51	6	1984	Warren Moon	450	259	3,338	57.1 57.6	12	14	7.4
1985	Mike Rozier	133	462	3.5	30	8	1985	Warren Moon	377	200	2,709	53.1	15	19	7.2
1986	Mike Rozier	199	662	3.3	19t	4	1986	Warren Moon	488	256	3,489	52.5	13	26	7.2
1987	Mike Rozier	229	957	4.2	41	3	1987	Warren Moon	368	184	2,806	50.0	21	18	7.6
1988	Mike Rozier	251	1,002	4.0	28	10	1988	Warren Moon	294	160	2,327	54.4	17	8	7.9
1989	Alonzo Highsmith	128	531	4.1	25	4	1989	Warren Moon	464	280	3,631	60.3	23	14	7.8
1990	Lorenzo White	168	702	4.2	22	8	1990	Warren Moon	584	362	4,689	62.0	33	13	8.0
1991	Allen Pinkett	171	720	4.2	32	9	1991	Warren Moon	655	404	4,690	61.7	23	21	7.2
1992	Lorenzo White	265	1,226	4.6	44	7	1992	Warren Moon	346	224	2,521	64.7	18	12	7.3
1993	Gary Brown	195	1,002	5.1	26	6	1993	Warren Moon	520	303	3,485	58.3	21	21	6.7
1994	Lorenzo White	191	757	4.0	33	3	1994	Billy Joe Tolliver	240	121	1,287	50.4	6	7	5.4
1995	Rodney Thomas	251	947	3.8	74t <i>7</i> 6	5 8	1995 1996	Chris Chandler	356 320	225 184	2,460 2,099	63.2	17 16	10 11	6.9 6.6
<i>1996</i> 1997	Eddie George Eddie George	335 357	<i>1,368</i> 1,399	<i>4.1</i> 3.9	30	6	1996	Chris Chandler Steve McNair	415	216	2,099	57.5 52.0	14	13	6.4
1998	Eddie George	348	1,399	3.7	37t	5	1998	Steve McNair	492	289	3,228	58.7	15	10	6.5
1999	Eddie George	320	1,304	4.1	40	9	1999	Steve McNair	331	187	2,179	56.5	12	8	6.6
2000	Eddie George	403	1,509	3.7	35t	14	2000	Steve McNair	396	248	2,847	62.6	15	13	7.2
2001	Eddie George	315	939	3.0	27	5	2001	Steve McNair	431	264	3,350	61.3	21	12	7.8
2002	Eddie George	343	1,165	3.4	35	12	2002	Steve McNair	492	301	3,387	61.2	22	15	6.9
2003	Eddie George	312	1,031	3.3	27	5	2003	Steve McNair	400	250	3,215	62.5	24	7	8.0
2004	Chris Brown	220	1,067	4.9	52	6	2004	Billy Volek	357	218	2,486	61.1	18	10	7.0
2005	Chris Brown	224	851	3.8	38t	5	2005	Steve McNair	476	292	3,161	61.3	16	11	6.6
2006	Travis Henry	270	1,211	4.5	70t	7	2006	Vince Young	357	184	2,199	51.5	12	13	6.2
2007	LenDale White	303	1,110	3.7	28	7	2007	Vince Young	382	238	2,546	62.3	9	17	6.7
2008	Chris Johnson	251	1,228	4.9	66t	9	2008	Kerry Collins	415	242	2,676	58.3	12	7	6.5
2009	Chris Johnson	358	2,006	5.6	91t	14	2009	Vince Young Kerry Collins	259	152	1,879	58.7	10	7	7.3
2010	Chris Johnson Chris Johnson	316 262	1,364 1,047	4.3	76t 48t	11	2010 2011	Matt Hasselbeck	278 518	160	1,823 3,571	57.6	14	8 14	6.6 6.9
2011 2012	Chris Johnson	276	1,047	4.0 4.5	94t	4 6	2011	Jake Locker	314	319 177	2,176	61.6 56.4	18 10	11	6.9
2012	Chris Johnson	279	1,243	3.9	30t	6	2012	Ryan Fitzpatrick	350	217	2,170	62.0	14	12	7.0
2014	Bishop Sankey	152	569	3.7	22	2	2014	Zach Mettenberger	179	107	1,412	59.8	8	7	7.9
2015	Antonio Andrews	143	520	3.6	38	3	2015	Marcus Mariota	370	230	2,818	62.2	19	10	7.6
2016	DeMarco Murray	293	1,287	4.4	75t	9	2016	Marcus Mariota	451	276	3,426	61.2	26	9	7.6
2017	Derrick Henry	176	744	4.2	75t	5	2017	Marcus Mariota	453	281	3,232	62.0	13	15	7.1
2018	Derrick Henry	215	1,059	4.9	99t	12	2018	Marcus Mariota	331	228	2,528	68.9	11	8	7.6
2019	Derrick Henry	303	1,540	5.1	74t	16	2019	Ryan Tannehill	286	201	2,742	70.3	22	6	9.6
2020	Derrick Henry	378	2,027	5.4	94t	17	2020	Ryan Tannehill	481	315	3,819	65.5	33	7	7.9

YEAR-BY-YEAR LEADERS

RECEIVING								SCORING						
Year	Player	No	Yds	Avg	Lg	TD	Year	Player	TD	PAT	FG	Tot		
1960	Bill Groman	72	1,473	20.5	80t	12	1960	George Blanda	4	46	15	115		
1961	Charlie Hennigan	82	1,746	21.3	80t	12	1961	George Blanda	0	64	16	112		
1962	Charlie Hennigan	54	867	16.1	75t	8	1962	George Blanda	0	48	11	81		
1963	Charlie Hennigan	61	1,051	17.2	83t	10	1963	George Blanda	0	37	9	64		
1964	Charlie Hennigan	101	1,546	15.3	53t	8	1964	George Blanda	0	38	13	76		
1965	Ode Burrell (RB)	55	650	11.8	52t	4	1965	George Blanda	0	28	11	61		
1966	Charles Frazier	57	1,129	19.8	79t	12	1966	George Blanda	0	39	16	87		
1967	Hoyle Granger (RB)	31	300	9.6	43	3	1967	John Wittenborn	0	30	14	72		
1968	Alvin Reed (TE)	46	747	16.2	60	5	1968	Wayne Walker	0	26	8	50		
1969	Alvin Reed (TE)	51	664	13.0	43	2	1969	Roy Gerela	0	29	19	86		
1970 1971	Alvin Reed (TE) Jim Beirne	47 38	604 550	12.9 14.5	34 40	2 1	1970	Roy Gerela	0	23	18	77		
1971	Fred Willis (RB)	36 45	297	6.6	27	2	1971	Mark Moseley	0	25	16	73		
1973	Fred Willis (RB)	57	371	6.5	50	1	1972	Skip Butler	0	12	16	51		
1974	Ken Burrough	36	492	13.7	51	2	1973	Skip Butler	0	15	21	66		
1975	Ken Burrough	53	1,063	20.1	77t	8	1974	Skip Butler	0	29	9	56		
1976	Ken Burrough	51	932	18.2	69	7	1975	Skip Butler	0	31	18	85		
1977	Ken Burrough	43	816	19.0	85t	8	1976	Skip Butler	0	24	16 12	72 55		
1978	Ken Burrough	47	624	13.3	44	2	1977 1978	Toni Fritsch	0	19 <i>0</i>	0	55 78		
1979	Ken Burrough	40	752	18.8	55t	6	1978	Earl Campbell (RB)	<i>13</i> 19	0	0	114		
1980	Mike Barber (TE)	59	712	12.1	79t	5	1980	Earl Campbell (RB) Toni Fritsch	0	26	19	83		
1981	Ken Burrough	40	668	16.7	71t	7	1981	Toni Fritsch	0	32	15	77		
1982	Dave Casper (TE)	36	573	15.9	38	6	1982	Dave Casper (TE)	6	0	0	36		
1983	Tim Smith	83	1,176	14.2	47t	6	1983	Florian Kempf	0	33	17	84		
1984	Tim Smith	69	1,141	16.5	75t	4	1984	Joe Cooper	0	13	11	46		
1985	Butch Woolfolk (RB)	80	814	10.2	80t	4 5	1985	Tony Zendejas	0	29	21	92		
1986 1987	Drew Hill Ernest Givins	65 53	1,112 933	17.1 17.6	81t 83t	5 6	1986	Tony Zendejas	Ö	28	22	94		
1988	Drew Hill	72	1,141	15.8	57t	10	1987	Tony Zendejas	0	32	20	92		
1989	Drew Hill	66	938	14.2	50	8	1988	Tony Zendejas	0	48	22	114		
1990	Haywood Jeffires	74	1,048	14.2	87t	8	1989	Tony Zendejas	0	40	25	115		
	Drew Hill	74	1,019	13.8	57	5	1990	Lorenzo White (RB)	12	0	0	72		
1991	Haywood Jeffires	100	1,181	11.8	44	7	1991	lan Howfield	0	25	13	64		
1992	Haywood Jeffires	90	913	10.1	47	9	1992	Al Del Greco	0	41	21	104		
1993	Webster Slaughter	77	904	11.7	41	5	1993	Al Del Greco	0	39	29	126		
1994	Webster Slaughter	68	846	12.4	57	2	1994	Al Del Greco	0	18	16	66		
	Haywood Jeffires	68	783	11.5	50	6	1995	Al Del Greco	0	33	27	114		
1995	Haywood Jeffires	61	684	11.2	35t	8	1996	Al Del Greco	0	35	32	131		
1996	Frank Wycheck (TE)	53	511	9.6	29	6	1997	Al Del Greco	0	32 28	27	113		
1997 1998	Frank Wycheck (TE) Frank Wycheck (TE)	63 70	748 768	11.9 11.0	42 38	4 2	1998 1999	Al Del Greco Al Del Greco	0 0	20 43	36 21	136 106		
1999	Frank Wycheck (TE)	69	641	9.3	35	2	2000	Al Del Greco	0	37	27	118		
2000	Frank Wycheck (TE)	70	636	9.1	26	4	2000	Joe Nedney	0	34	20	94		
2001	Derrick Mason	73	1,128	15.5	71t	9	2002	Joe Nedney	0	36	25	111		
2002	Derrick Mason	79	1,012	12.8	40	5	2003	Gary Anderson	0	42	27	123		
2003	Derrick Mason	95	1,303	13.7	50t	8	2004	Gary Anderson	0	37	17	88		
2004	Derrick Mason	96	1,168	12.2	37t	7	2005	Rob Bironas	0	30	23	99		
2005	Drew Bennett	58	738	12.7	55t	4	2006	Rob Bironas	0	32	22	98		
2006	Drew Bennett	46	737	16.0	39	3	2007	Rob Bironas	0	28	35	133		
2007	Justin Gage Roydell Williams	55 55	750 719	13.6 13.1	73 48	2 4	2008	Rob Bironas	0	40	29	127		
2008	Bo Scaife (TE)	58	561	9.7	44	2	2009	Rob Bironas	0	37	27	118		
2009	Chris Johnson (RB)	50	503	10.1	69t	2	2010	Rob Bironas	0	38	24	110		
2010	Chris Johnson (RB)	44	245	5.6	25	1	2011	Rob Bironas	0	34	29	121		
2011	Nate Washington	74	1,023	13.8	57	7	2012	Rob Bironas	0	35	25	110		
2012	Kendall Wright	64	626	9.8	38	4	2013	Rob Bironas	0	41 27	25	116		
2013	Kendall Wright	94	1,079	11.5	45	2	2014 2015	Ryan Succop Ryan Succop	0 0	29	19 14	84 71		
2014	Delanie Walker	63	890	14.1	68	4	2015	Ryan Succop	0	29 39	22	105		
2015	Delanie Walker	94	1,088	11.6	61t	6	2016	Ryan Succop	0	39 31	35	136		
2016	Rishard Matthews	65	945	14.5	60	9	2017	Ryan Succop	0	28	26	106		
	Delanie Walker	65	800	12.3	47	7	2010	Derrick Henry	18	0	0	108		
2017	Delanie Walker	74	807	10.9	42	3	2020	Derrick Henry	17	0	0	104		
2018	Corey Davis	65 52	891 1.051	13.7	51	4				-	-			
2019 2020	A.J. Brown A.J. Brown	52 70	1,051 1,075	20.2 15.4	91t 73t	8 11								
2020	A.U. DIOWII	, 0	1,013	13.4	731									

YEAR-BY-YEAR LEADERS

	KIC	KOFF	RETU	RNS			PUNT RETURNS							
Year	Player	No	Yds	Avg	Lg	TD	Year	Player	No	Yds	Avg	Lg	TD	
1960	Ken Hall	19	594	31.3	104t	1	1960	Billy Cannon	4	96	24.0	51	0	
1961	Billy Cannon	18	439	24.4	47	0	1961	Billy Cannon	9	70	7.8	20	0	
1962	Bobby Jancik	24	726	30.3	61	0	1962	Bobby Jancik	14	164	11.7	21	0	
1963	Bobby Jancik	45	1,315	29.3	53	0	1963	Bobby Jancik	13	145	11.2	56	0	
1964	Ode Burrell	17	449	26.4	93t	1	1964	Bobby Jancik	14	220	15.7	82t	1	
1965	Bobby Jancik	18	430	23.9	43	0	1965	Bobby Jancik	12	85	7.1	25	0	
1966	Bobby Jancik	34	875	25.7	53	0	1966	Ode Burrell	8	76	9.5	29	0	
1967	Zeke Moore	14	405	28.9	92	1	1967	Larry Carwell	9	154	17.1	54	0	
1968	Zeke Moore	32	787	24.6	45	0	1968	Sid Blanks	22	179	8.1	39	0	
1969	Jerry LeVias	38	940	24.7	87	0	1969	Jerry LeVias	35	292	8.3	46	0	
1970	Jerry LeVias	26	598	23.0	37	0	1970	Jerry LeVias	25	213	8.5	33	0	
1971	Linzy Cole	32	834	26.1	45	0	1971	Linzy Cole	14	107	7.6	31	0	
1972	Willie Rodgers	17	335	19.7	31	0	1972	Ken Houston	25	148	5.9	33	0	
1973 <i>1974</i>	Bob Gresham	27 29	723 785	26.8 <i>27.1</i>	103t <i>67</i>	1 0	1973 <i>1974</i>	Jeff Severson	16 <i>30</i>	126 <i>40</i> 9	7.9 13.6	74 <i>4</i> 9	0 <i>0</i>	
1974	Billy Johnson Billy Johnson	33	765 798	24.2	81t	1	1974	Billy Johnson Billy Johnson	40	612	15.3	83t	3	
1975	Billy Johnson	26	579	22.2	53	0	1975	Billy Johnson	39	397	10.2	46	0	
1977	Billy Johnson	25	630	25.2	76t	1	1977	Billy Johnson	35	539	15.4	87t	2	
1978	Johnnie Dirden	32	780	24.4	60	0	1978	Ronnie Coleman	16	142	8.9	32	0	
1979	Richard Ellender	24	514	21.4	35	0	1979	Richard Ellender	31	203	6.5	36	0	
1980	Carl Roaches	37	746	20.2	46	0	1980	Carl Roaches	47	384	8.2	68	0	
1981	Carl Roaches	28	769	27.5	96t	1	1981	Carl Roaches	39	296	7.6	40	0	
1982	Carl Roaches	21	441	21.0	45	0	1982	Carl Roaches	19	104	5.5	25	0	
1983	Steve Brown	31	795	25.6	93t	1	1983	Carl Roaches	20	159	8.0	23	Ö	
1984	Carl Roaches	30	679	22.6	49	0	1984	Carl Roaches	26	152	5.8	18	0	
1985	Willie Drewrey	26	642	24.7	52	0	1985	Willie Drewrey	24	215	9.0	23	0	
1986	Willie Drewrey	25	500	20.0	32	0	1986	Willie Drewrey	25	262	7.7	25	0	
	Allen Pinkett	26	519	20.0	48	0	1987	Kenny Johnson	24	196	8.2	26	0	
1987	Curtis Duncan	28	546	19.5	62	0	1988	Kenny Johnson	30	170	5.7	16	0	
1988	Leonard Harris	34	678	19.9	56	0	1989	Kenny Johnson	19	122	6.4	19	0	
1989	Kenny Johnson	21	372	17.7	39	0	1990	Gerald McNeil	30	172	5.7	26	0	
1990	Gerald McNeil	27	551	20.4	64	0	1991	Pat Coleman	22	138	6.3	24	0	
1991	Allen Pinkett	26	508	19.5	41	0	1992	Webster Slaughter	20	142	7.1	20	0	
1992	Pat Coleman	14	290	20.7	28	0	1993	Willie Drewrey	41	275	6.7	18	0	
1993	Willie Drewrey	15	293	19.5	34	0	1994	Ernest Givins	37	210	5.7	78t	1	
1994	Todd McNair	23	481	20.9	44	0	1995	Mel Gray	30	303	10.1	20	0	
1995	Mel Gray	53	1,183	22.3	54	0	1996	Mel Gray	22	205	9.3	40	0	
1996	Mel Gray	50	1,224	24.5	88	0	1997	Mel Gray	17	144	8.5	30	0	
<i>1997</i> 1998	Derrick Mason	26	551 013	21.2	<i>54</i> 50	0	1998 1999	Derrick Mason	31	228	7.4	25	0	
1998	Mike Archie Derrick Mason	42 41	913 805	21.7 19.6	41	0 0	2000	Derrick Mason Derrick Mason	26 51	225 662	8.7 13.0	65t 69t	1 1	
2000	Derrick Mason	42	1,132	27.0	66	0	2000	Derrick Mason	20	128	6.4	20	0	
2000	Derrick Mason	34	748	22.0	101t	1	2001	John Simon	13	113	8.7	30	0	
2002	John Simon	20	371	18.6	29	Ö	2002	Justin McCareins	29	330	11.4	58t	1	
2003	Jake Schifino	35	703	20.1	39	0	2004	Derrick Mason	24	93	3.9	13	0	
2004	Jason McAddley	38	849	22.3	45	Ő	2005	Pacman Jones	29	272	9.4	52t	1	
2005	Pacman Jones	43	1,127	26.2	85	0	2006	Pacman Jones	34	440	12.9	90t	3	
2006	Bobby Wade	50	1,194	23.9	48	0	2007	Chris Davis	31	293	9.5	39	0	
2007	Michael Griffin	18	422	23.4	48	0	2008	Chris Carr	32	323	10.1	44	0	
2008	Chris Carr	35	984	28.1	52	0	2009	Alvin Pearman	11	112	10.2	18	0	
2009	Kenny Britt	24	523	21.8	56	0	2010	Marc Mariani	27	329	12.2	87t	1	
2010	Marc Mariani	60	1,530	25.5	98t	1	2011	Marc Mariani	46	490	10.7	79t	1	
2011	Marc Mariani	32	748	23.4	49	0	2012	Darius Reynaud	31	410	13.2	81t	2	
2012	Darius Reynaud	53	1,240	23.4	105t	1	2013	Darius Reynaud	18	135	7.5	35	0	
2013	Leon Washington	16	481	30.1	95	0	2014	Dexter McCluster	22	155	7.0	48	0	
2014	Leon Washington	31	738	23.8	52	0	2015	Dexter McCluster	24	217	9.0	37	0	
2015	Dexter McCluster	13	285	21.9	32	0	2016	Marc Mariani	29	235	8.1	18	0	
2016	Marc Mariani	26	560	21.5	37	0	2017	Adoree' Jackson	34	290	8.5	46	0	
2017	Adoree' Jackson	25	578	23.1	57	0	2018	Adoree' Jackson	16	148	9.3	26	0	
2018	Darius Jennings	22	698	31.7	94t	1	2019	Adam Humphries	12	78	6.5	21	0	
2019	Kalif Raymond	18	403	22.4	45	0	2020	Kalif Raymond	23	208	9.0	40	0	
2020	Kalif Raymond	15	275	18.3	30	0								

YEAR-BY-YEAR LEADERS

	INTE	RCE	PTION	S				SA	CKS	
Year	Player	No	Yds	Avg	Lg	TD	Year	Player	Total	
1960	Mark Johnston (CB)	4	42	10.5	33	0	1960	Don Floyd (DE)	4	
	Dennit Morris (LB)	4	32	8.0	26	0	1961	Doug Cline (LB)	6	
1061	Julian Spence (S)	4 9	5 150	1.3	5	0	1962	Ed Husmann (DT)	10 5	
1961 1962	Jim Norton (S) Jim Norton (S)	8	150 75	16.7 9.4	36 36	0	1963	Ed Husmann (DT) Gary Cutsinger (DE)	5	
1963	Fred Glick (S)	12	180	15.0	40	1	1964	Ed Husmann (DT)	4	
1964	Pete Jaquess (CB)	8	141	17.6	98t	1		Don Floyd (DÈ)	4	
1965	W.K. Hicks (CB)	9	156	17.3	31	0	1965	Gary Cutsinger (DE)	7	
1966	Jim Norton (S)	4	125	31.3	56	0	1966	Gary Cutsinger (DE)	5	
1967	Fred Glick (S) Miller Farr (CB)	4 10	47 264	11.8 26.4	41 67	0 3	1967 1968	George Rice (DT) Pat Holmes (DE)	6 6	
1968	Ken Houston (S)	5	160	32.0	66t	2	1969	Elvin Bethea (DE)	14	
1969	Miller Farr (CB)	6	48	8.0	35	0	1970	Elvin Bethea (DE)	9.5	
1970	Zeke Moore (CB)	6	85	14.2	32	0	1971	Elvin Bethea (DE)	13	
1971	Ken Houston (S)	9	220	24.4	48t	4	1972	Mike Tilleman (DT)	12	
1972	Bob Atkins (S) John Charles (S)	2 2	37 6	18.5 3.0	34 6	0	1973 1974	Elvin Bethea (DE) Ted Washington (LB)	17 11	
1973	Guy Roberts (LB)	4	55	13.8	27	0	1975	Curly Culp (DT)	11.5	
	Jeff Severson (S)	4	24	6.0	19	0	1976	Elvin Bethea (DE)	14.5	
1974	Bob Atkins (S)	6	85	14.2	36	0	1977	James Young (DE)	7.5	
1975	Zeke Moore (CB)	5	137	27.4	74	0	1978	Elvin Bethea (DE)	8	
1976 1977	C.L. Whittington (S) Mike Reinfeldt (S)	5 5	103 78	20.6 15.6	50 30	0	<i>1979</i> 1980	Jesse Baker (DE) Mike Stensrud (DE)	15.5 7	
1978	Willie Alexander (CB)	5	51	10.2	29	0	1981	Jesse Baker (DE)	10	
1979	Mike Reinfeldt (S)	12	205	17.1	39	Ō	1982	Jesse Baker (DE)	7.5	
1980	Jack Tatum (S) ´	7	100	14.3	35	0	1983	Jesse Baker (DE)	5.5	
1981	Greg Stemrick (CB)	3	94	31.3	38	0	1984	Jesse Baker (DE)	11	
1982	Carter Hartwig (DB)	3 1	78 31	26.0 31.0	36 31	0	1985 1986	Jesse Baker (DE)	5.5 5	
1902	Robert Brazile (LB) Gregg Bingham (LB)	1	8	8.0	8	0	1987	Ray Childress (DE) Ray Childress (DE)	6	
	Vernon Perry (S)	1	8	8.0	8	Ő	1988	Ray Childress (DE)	8.5	
1983	Willie Tullis (DB)	5	65	13.0	44	0		William Fuller (DE)	8.5	
1984	Willie Tullis (DB)	4	48	12.0	22	0	1989	Ray Childress (DE)	8.5	
1985 1986	Steve Brown (CB)	5 3	41 24	8.2 8.0	22 24	0	1990 1991	Sean Jones (DE)	12.5 15	
1900	Allen Lyday (S) Patrick Allen (CB)	3	20	6.7	18	0	1991	William Fuller (DE) Ray Childress (DE)	13	
1987	Keith Bostic (S)	6	-14	-2.3	7	Ő	1993	Sean Jones (DE)	13	
1988	Jeff Donaldson (S)	4	29	7.3	23	0	1994	Lamar Lathon (DE)	8.5	
1989	Steve Brown (CB)	5	54	10.8	41	0	1995	Anthony Cook (DE)	4.5	
1990	Richard Johnson (CB)	8 6	100	12.5	35	1 0	1006	Henry Ford (DE)	4.5 7.5	
1991 1992	Cris Dishman (CB) Jerry Gray (CB)	6	61 24	10.2 4.0	43 22	0	1996 1997	Anthony Cook (DE) Kenny Holmes (DE)	7.5 7	
1993	Marcus Robertson (S)	7	137	19.6	69	Ő	1001	Gary Walker (DT)	7	
1994	Darryll Lewis (CB)	5	57	11.4	20	0	1998	Lonnie Marts (LB)	4	
1995	Darryll Lewis (CB)	6	145	24.2	98t	1	1999	Jevon Kearse (DE)	14.5	
1996 1997	Darryll Lewis (CB) Darryll Lewis (CB)	5 5	103 115	20.6 23.0	53 47t	1 1	2000 2001	Jevon Kearse (DE) Jevon Kearse (DE)	11.5 10.0	
1991	Marcus Robertson (S)	5	127	25.4	48	0	2001	Kevin Carter (DE)	10.0	
1998	Darryll Lewis (CB)	4	40	10.0	33	Ö	2003	Jevon Kearse (DE)	9.5	
1999	Samari Rolle (CB)	4	65	16.3	30	0	2004	Kevin Carter (DE)	6.0	
2000	Samari Rolle (CB)	7	140	20.0	81t	1	2005	Kyle Vanden Bosch (DE)	12.5	
2001	Andre Dyson (CB) Samari Rolle (CB)	3 3	36 3	<i>12.0</i> 1.0	<i>36</i> 3	<i>0</i> 0	2006 2007	Kyle Vanden Bosch (DE) Kyle Vanden Bosch (DE)	6.5 12	
2002	Lance Schulters (S)	6	56	9.3	28	0	2007	Albert Haynesworth (DT)	8.5	
2003	Samari Rolle (CB)	6	141	23.5	52	Ö	2009	Jacob Ford (DE)	5.5	
2004	Andre Dyson (CB)	6	135	22.5	44	0	2010	Jason Babin (DÉ)	12.5	
2005	Reynaldo Hill (CB)	3	88	29.3	52t	1	2011	Karl Klug (DT)	7.0	
2006 2007	Chris Hope (S) Keith Bulluck (LB)	5 5	105 63	21.0 12.6	61t 35	1 0	2012 2013	Derrick Morgan (DE) Jurrell Casey (DT)	6.5 10.5	
2007	Michael Griffin (S)	7	172	24.6	83t	1	2013	Derrick Morgan (OLB)	6.5	
2009	Cortland Finnegan (CB)	5	194	38.8	80	1	2015	Jurrell Casey (DT)	7.0	
2010	Michael Griffin (S)	4	50	12.5	28	0		Brian Orakpo (OLB)	7.0	
2011	Michael Griffin (S)	2	0	0.0	0	0	2016	Brian Orakpo (OLB)	10.5	
2012	Jason McCourty (CB) Michael Griffin (S)	2 4	52 59	26.0 14.8	30 33	0	2017 2018	Derrick Morgan (OLB) Jurrell Casey (DT)	7.5 7.0	
2012	Jason McCourty (CB)	4	29	7.3	28	0	2016 2019	Harold Landry III (OLB)	9.0	
2013	Alterraun Verner (CB)	5	68	13.6	34	1	2020	Harold Landry III (OLB)	5.5	
2014	Jason McCourty (CB)	3	0	0.0	0	0				
2015	Zach Brown (LB)	2	45	22.5	45	0				
2016	Coty Sensabaugh (CB) Perrish Cox (CB)	2	42 3	21.0 1.0	26t 3	1 0				
2017	Kevin Byard (S)	8	130	16.3	33	0				
2018	Kevin Byard (S)	4	1	0.3	1	Ö				
2019	Kevin Byard (S)	5	79	15.8	28	0				
2020	Malcolm Butler (CB)	4	111	27.8	68 6	0				
	Amani Hooker (S)	4	11	2.8	6	0				

YEAR-BY-YEAR LEADERS

	TACKLI	ES (SIN	NCE 1974)	
Year	Player	Solo	Assist	Total
1974	Gregg Bingham (LB)	128	78	206
1975	Gregg Bingham (LB)	110	75	185
1976	Gregg Bingham (LB)	100	91	191
1977	Gregg Bingham (LB)	95	95	190
1978	Gregg Bingham (LB)	109	114	223
1979	Gregg Bingham (LB)	100	103	203
1980	Gregg Bingham (LB)	112	100	212
1981	Gregg Bingham (LB)	112	60	172
1982	Daryl Hunt (LB)	61	24	85
1983	Gregg Bingham (LB)	87	48	135
1984	Robert Abraham (LB)	106	92	198
1985	Avon Riley (LB)	80	67	147
1986	John Grimsley (LB)	112	87	199
1987	Al Smith (LB)	46	56	102
1988	John Grimsley (LB)	70	45	115
1989	John Grimsley (LB)	73	30	103
1990	Al Smith (LB)	78	26	104
1991	Al Smith (LB)	101	45	146
1992	Al Smith (LB)	70	52	122
1993	Al Smith (LB)	67	28	95
1994	Al Smith (LB)	97	45	142
1995	Blaine Bishop (S)	75	22	97

73

61

ឧឧ

36

36

57

100

97

145

Year	Player	Solo	Assist	Total	
1999	Blaine Bishop (S)	83	30	113	
	Eddie Robinson (LB)	64	49	113	
2000	Randall Godfrey (LB)	97	72	169	
2001	Randall Godfrey (LB)	79	32	111	
2002	Keith Bulluck (LB)	116	64	180	
2003	Keith Bulluck (LB)	110	61	171	
2004	Keith Bulluck (LB)	108	63	171	
2005	Keith Bulluck (LB)	106	44	150	
2006	Keith Bulluck (LB)	107	54	161	
2007	David Thornton (LB)	97	43	140	
2008	Keith Bulluck (LB)	83	37	120	
2009	Stephen Tulloch (LB)	95	37	132	
2010	Stephen Tulloch (LB)	121	48	169	
2011	Jordan Babineaux (S)	81	36	117	
2012	Akeem Ayers (LB)	79	31	110	
2013	Bernard Pollard (S)	93	49	142	
2014	Wesley Woodyard (LB)	66	68	134	
2015	Avery Williamson (LB)	79	58	137	
2016	Avery Williamson (LB)	76	73	149	
2017	Wesley Woodyard (LB)	104	68	172	
2018	Wesley Woodyard (LB)	85	39	124	
2019	Rashaan Evans (LB)	84	55	139	
2020	Kevin Byard (S)	79	32	111	

INDIVIDUAL RECORDS: SERVICE

Number	of Games	Dlayod in	Dogular	Sassan

1960-77: 14 games

1978-81,1983-86, 1988-present: 16 games

Blaine Bishop (S)

Joe Bowden (LB)

Barron Wortham (LB)

1982: 9 games 1987: 15 games

1996

1997

1998

Most Seasons

19 Bruce Matthews, 1983-2001 16 Elvin Bethea, 1968-83 13 Brad Hopkins, 1993-2005 12 Gregg Bingham, 1973-84 12 Mike Munchak, 1982-93 12 Craig Hentrich, 1998-09 12 Brett Kern, 2009-20

Most Seasons, Active

12 **Brett Kern**, 2009-20 7 DaQuan Jones, 2014-20 7 **Taylor Lewan**, 2014-20

Most Games Played

296 Bruce Matthews, 1983-2001 210 Elvin Bethea, 1968-83 194 Brad Hopkins, 1993-2005 183 **Brett Kern**, 2009-20 177 Craig Hentrich, 1998-2009 173 Gregg Bingham, 1973-84160 Ray Childress, 1985-95

159 Mike Munchak, 1982-93 157 Keith Bulluck, 2000-09 152 Benji Olson, 1998-2007

151 Al Del Greco, 1991-2000 148 Michael Roos, 2005-14 147 Robert Brazile, 1975-84

146 Ted Thompson, 1975-84
145 Zeke Moore, 1967-77
144 Rob Bironas, 2005-13

144 Ken Burrough, 1971-81141 Michael Griffin, 2007-15

141 Warren Moon, 1984-93

Most Games Played, Active

183 Brett Kern, 2009-2099 DaQuan Jones, 2014-20

Most Consecutive Games Played

232 Bruce Matthews, 1987-2001
177 Brett Kern, 2009-20
147 Robert Brazile, 1975-84
146 Craig Hentrich, 1998-2007

144 Rob Bironas, 2005-13

135 Beau Brinkley, 2012-20

135 Elvin Bethea, 1968-77135 Keith Bulluck, 2000-09

134 Gregg Bingham, 1973-81

Most Consecutive Games Played, Active

Eddie George, 1996-2003

79 **Kevin Byard**, 2016-20 47 DaQuan Jones, 2018-20

Most Consecutive Games Started

128

Bruce Matthews, 1987-2001
Robert Brazile, 1975-84
Elvin Bethea, 1968-77
Gregg Bingham, 1973-81
Eddie George, 1996-2003

127 Keith Bulluck, 2001-09

Most Consecutive Games Started, Active

Kevin Byard, 2016-20 48 DaQuan Jones, 2018-20 **Harold Landry III**, 2018-20 **Rashaan Evans**, 2019-20

INDIVIDUAL RECORDS: SCORING

Most Seasons Leading Team

9 Rob Bironas, 2005-139 Al Del Greco, 1992-2000

7 George Blanda, 1960-66

5 Ryan Succop, 2014-18

5 Tony Zendejas, 1985-90

Most Consecutive Seasons Leading Team

9 Rob Bironas, 2005-13

9 Al Del Greco, 1992-2000

7 George Blanda, 1960-66

5 Ryan Succop, 2014-18

5 Tony Zendejas, 1985-89

POINTS

Career

1,060 Al Del Greco, 1991-2000 (322 PAT, 246 FG)

1,032 Rob Bironas, 2005-13 (315 PAT, 239 FG)

598 George Blanda, 1960-66 (4 TD, 301 PAT, 91 FG)

548 Tony Zendejas, 1985-90 (197 PAT, 117 FG)

529 Ryan Succop, 2014-19 (178 PAT, 117 FG)

450 Eddie George, 1996-2003 (74 TD, 3 two-point)

438 Earl Campbell, 1978-84 (73 TD)

IMPIMI	DECODD	C. CCODING
	REGURD	S: SCORING

		INDIVIDUAL RECURDS: SCURING	
Season 136	Ryan Succop, 2017 (31 PAT, 35 FG)	3 21 times, last by Antonio Brown, @ Pittsburgh, 11/16/17	Most Two-Point Conversions, Season 3 Haywood Jeffires, 1994
136	Al Del Greco, 1998 (28 PAT, 36 FG)		
133	Rob Bironas, 2007 (28 PAT, 35 FG)	Most Consecutive Team Games Scoring TD	Most Two-Point Conversions, Game
131	Al Del Greco, 1996 (35 PAT, 32 FG)	8 Bill Groman, 1961	1 34 times, last by Derrick Henry vs.
127	Rob Bironas, 2008 (40 PAT, 29 FG)	6 DeMarco Murray, 2016	Detroit, 12/20/20 (run)
126	Al Del Greco, 1993 (39 PAT, 29 FG)	5 Derrick Henry, 2020	
123	Gary Anderson, 2003 (42 PAT, 27	5 Derrick Henry, 2019	Most Two-Point Conversions, Opponent,
	FG)	5 Hoyle Granger, 1967	Game
	•	5 Ken Burrough, 1977	Charles Johnson @ Pittsburgh,
Most Sea	asons, 100 or More Points	5 Earl Campbell, 1979	11/1/98 (pass, pass)
8	Al Del Greco, 1992-93, 1995-2000	5 Earl Campbell, 1983	(1.1.1.4)
7	Rob Bironas, 2007-13	5 Chris Sanders, 1995	FIELD COALC
3	Ryan Succop, 2016-18	5 Eddie George, 1998-99	FIELD GOALS
2	George Blanda, 1960-61	5 Kenny Britt, 2010	
2	Tony Zendejas, 1988-89	o Rolliny Blike, 2010	Most Attempted, Career
2	Derrick Henry, 2019-20	DOINTS AFTER TOUGHDOWNIO	295 Al Del Greco, 1991-2000
2	Derrick Herriy, 2019-20	POINTS AFTER TOUCHDOWNS	279 Rob Bironas, 2005-13
Canan	Deckie		187 George Blanda, 1960-66
Season,		Career	163 Tony Zendejas, 1985-90
92	Tony Zendejas, 1985 (29 PAT, 21	322 Al Del Greco, 1991-2000	140 Ryan Succop, 2014-19
0.0	FG)	315 Rob Bironas, 2005-13	122 Skip Butler, 1972-77
86	Roy Gerela, 1969 (29 PAT, 19 FG)	301 George Blanda, 1960-66	, , , , , ,
72	Bill Groman, 1960 (12 TD)	197 Tony Zendejas, 1985-90	Most Attempted, Season
		178 Ryan Succop, 2014-19	42 Ryan Succop, 2017
Game		149 Toni Fritsch, 1977-81	40 Roy Gerela, 1969
30	Billy Cannon, @ N.Y. Titans,	140 10111111111111111111111111111111111	39 Al Del Greco, 1998
	12/10/61 (5 TD)	Season	I to the second of the second
26	Rob Bironas, @ Hou., 10/21/07 (8	64 George Blanda, 1961	· · · · · · · · · · · · · · · · · · ·
	FG, 2 PAT)		38 Al Del Greco, 1996
26	George Blanda, vs. L.A. Chargers,	48 George Blanda, 1962	37 Tony Zendejas, 1989
	9/18/60 (3 TD, 5 PAT, 1 FG)	Tony Zendejas, 1988	35 Al Del Greco, 1997
0		Game	Most Attempted, Game
Game, O		8 George Blanda, vs. N.Y. Titans,	8 Rob Bironas, @ Houston, 10/21/07
24	Art Powell, @ Oakland, 12/22/63	10/14/62	6 George Blanda, vs. N.Y. Titans,
24	Corey Dillon, @ Cincinnati, 12/4/97	7 George Blanda, @ Denver, 11/5/61	10/9/60
19	Robbie Gould, @ San Francisco,	7 George Blanda, vs. N.Y. Titans,	6 George Blanda, vs. Denver, 9/14/63
	12/17/17	11/19/61	6 Skip Butler, @ Cleveland, 10/12/75
19	Cody Parkey, @ Philadelphia,	7 George Blanda, @ Oakland,	6 Al Del Greco, vs. Atlanta, 12/5/93
	11/23/14	12/22/63	6 Stephen Gostkowski, @
19	Horst Muhlmann, vs. Cincinnati,	7 Teddy Garcia, vs. Cleveland,	Minnesota, 9/27/20
	12/17/72	12/9/90	Willinesota, 3/21/20
Most Cor	nsecutive Games Scoring		Most Attempted, Opponent, Game
	•	Most Made, Opponent, Game	7 Tom Dempsey, Philadelphia,
67	Al Del Greco, 1994-00	8 Stephen Gostkowski, @ New	11/12/72
46	Rob Bironas, 2006-08	England, 10/18/09	6 Roy Gerela, Pittsburgh, 12/9/73
		7 Mason Crosby, @ Green Bay,	6 Jim Breech, @ Cincinnati, 11/1/87
	TOUCHDOWNS	12/23/12	6 John Carney, @ San Diego, 9/19/93
		7 Cotton Davidson, @ Oakland,	6 Sebastian Janikowski, @ Oakland,
Career		12/22/63	11/24/13
74	Eddie George, 1996-2003	7 Horst Muhlmann, vs. Cincinnati,	6 Robbie Gould, @ San Francisco,
73	Earl Campbell, 1978-84	12/17/72	12/17/17
58	Chris Johnson, 2008-13	7 Jim Breech, @ Cincinnati, 12/17/89	6 Cody Parkey, @ Philadelphia,
58	Derrick Henry , 2016-20	7 Sebastian Janikowski, @ Oakland,	11/23/14
	Charlie Hennigan, 1960-66	9/29/02	1 - 1
51	0 /	7 Lawrence Tynes, vs. Kansas City,	6 Blair Walsh, Minnesota, 9/11/16
48	Kenny Burrough, 1971-81	3 7	Mant Made Course
	Ernest Givins, 1986-94	12/13/04	Most Made, Career
_		Mark Conservation DAT-	246 Al Del Greco, 1991-2000
Season		Most Consecutive PATs	239 Rob Bironas, 2005-13
19	Earl Campbell, 1979	285 Rob Bironas, 2006-13	117 Ryan Succop, 2014-19
18	Derrick Henry, 2019	229 Al Del Greco, 1993-2000	117 Tony Zendejas,1985-90
18	Bill Groman, 1961	79 Gary Anderson, 2003-04	91 George Blanda, 1960-66
		76 Al Del Greco, 1991-93	81 Toni Fritsch, 1977-81
Game		75 Skip Butler, 1972-76	
5	Billy Cannon, @ N.Y. Titans,		Most Made, Season
	12/10/61	Most Two-Point Conversions, Career	36 Al Del Greco, 1998
		3 Eddie George, 1996-2003	35 Ryan Succop, 2017
Game, O	pponent	3 Haywood Jeffires, 1987-95	35 Rob Bironas, 2007
4	Art Powell, @ Oakland, 12/22/63	3 Steve McNair, 1995-2005	32 Al Del Greco, 1996
4	Bob Hayes, @ Dallas, 12/20/70	3 Ryan Tannehill , 2019-2020	29 Al Del Greco, 1993
4	Corey Dillon, @ Cincinnati, 12/4/97	11, an 14, 11, 2010 2020	29 Rob Bironas, 2008
7	3313, Dillott, @ Officialitati, 12/4/91		29 Rob Bironas, 2000 29 Rob Bironas, 2011
			20 1100 Billottas, 2011

INDIVIDUAL RECORDS: SCORING Rob Bironas, 2006-07 Most Made, Game 19 55 Matt Stover, Cleveland, 11/17/91 * 8 Rob Bironas, @ Houston, 10/21/07 13 Rob Bironas, 2011-12 54 (six times, last by Jason Myers, N.Y. 12 6 Stephen Gostkowski, @ Minnesota, Al Del Greco, 1998 Jets, 12/2/18) 12 Gary Anderson, 2003 5 Ryan Succop, vs. Indianapolis, 12 Rob Bironas, 2008 Highest Field Goal Percentage, Career (100 10 George Blanda, 1964-65 10/16/17 made) 5 Al Del Greco, @ Philadelphia, 10 George Blanda, 1966 85.7 Rob Bironas, 2005-13, (239 of 279) 10 Ryan Succop, 2016-17 83.6 Ryan Succop, 2014-19 (117 of 140) Roy Gerela, vs. Miami, 9/28/69 83.4 Al Del Greco, 1991-2000, (246 of * Denotes NFL Record **Longest Field Goal** 295) 60 Rob Bironas, vs. Indianapolis, Most Made, Opponent, Game 12/3/06 Season Robbie Gould, @ San Francisco, 56 Al Del Greco, vs. San Francisco, 92.3 Al Del Greco, 1998 (36 of 39) 12/17/17 10/27/96 92.3 Rob Bironas, 2010 (24 of 26) 6 Tom Dempsey, vs. Philadelphia, 56 Rob Bironas, @ Denver, 11/19/07 91.7 Ryan Succop, 2016 (22 of 24) Stephen Gostkowski, 90.6 Rob Bironas, 2011 (29 of 32) 11/12/72 55 John Carney, @ San Diego, 9/19/93 Rob Bironas, 2007 (35 of 39) 6 @ Minnesota, 9/27/20 89.7 5 8 times, last by Jason Myers, vs. 55 Rob Bironas, vs. Denver, 10/3/10 87.9 Rob Bironas, 2008 (29 of 33) N.Y. Jets, 12/2/18 55 Rob Bironas, vs. Houston, 12/29/13 87.5 Ryan Succop, 2015 (14 of 16) 55 George Blanda, vs. San Diego, 87.1 Gary Anderson, 2003 (27 of 31) Most Consecutive Field Goals Made 12/3/61 87.1 Al Del Greco, 1995 (27 of 31) Al Del Greco, 1998-99 54 Stephen Gostkowski, 86.7 Ryan Succop, 2018 (26 of 30) Rob Bironas, 2007-08 20 @ Minnesota, 9/27/20 Rob Bironas, 2010 20 54 George Blanda, @ Oakland, SAFETIES 20 Rob Bironas, 2011-12 11/11/62 Skip Butler, @ Buffalo, 9/19/76 19 Ryan Succop, 2016-17 54 Most Safeties, Career 19 Rob Bironas, 2007 54 Al Del Greco, vs. Kansas City, Elvin Bethea (1968-83) 2 Al Del Greco, 1995-96 18 9/20/92 2 James Young (1977-79) Ryan Succop, 2017 Ryan Succop, @ Buffalo, 10/7/18 16 54 15 Ryan Succop, 2014-15 Most Safeties, Game Al Del Greco, 1999-2000 **Longest Field Goal, Opponent** 14 41 times, last by Cameron Wake at 14 Rob Bironas, 2011 64 Matt Prater, @ Denver, 12/8/13 Cleveland (9/8/19), sack in end zone 56 Jason Myers, @ Jacksonville, **Most Consecutive Games With Field Goal** 12/24/16 56 Jason Elam, Denver, 11/26/95 Made 20 Rob Bironas, 2009-10 55 Chris Bahr, @ Cincinnati, 9/23/79 INDIVIDUAL RECORDS: RUSHING **Most Seasons Leading Team** Game 2,006 Chris Johnson, 2009 Earl Campbell, 1980 Eddie George, 1996-2003 1,934 8 39 Earl Campbell, vs. Seattle, 10/11/81 6 Earl Campbell, 1978-84 38 1,697 Earl Campbell, 1979 Earl Campbell, @ Kansas City, 6 1,540 Derrick Henry, 2019 Chris Johnson, 2008-13 10/12/80 Derrick Henry, 2017-20 1,509 4 37 Earl Campbell, vs. Cincinnati, Eddie George, 2000 4 Mike Rozier, 1985-90 10/4/81 1,450 Earl Campbell, 1978 Season, Rookie **Most Consecutive Seasons Leading Team** Game, Opponent Eddie George, 1996-2003 Corey Dillon, @ Cincinnati, 12/4/97 1,450 Earl Campbell, 1978 39 6 Earl Campbell, 1978-83 34 Eddie George, 1996 Rodney Hampton, N.Y. Giants, 1,368 6 Chris Johnson, 2008-13 11/21/94 1,228 Chris Johnson, 2008 4 Derrick Henry, 2017-20 33 Le'Veon Bell, Pittsburgh, 11/17/14 947 Rodney Thomas, 1995 Greg Pruitt, Cleveland, 12/3/81 32 Mike Rozier, 1985-88 756 Sid Blanks, 1964 32 Tony Collins, @ New England, 652 Rob Carpenter, 1977 11/28/82 **ATTEMPTS** 32 Melvin Gordon, @ San Diego, Game 250 Derrick Henry @ Houston, 1/3/21 Career 238 Derrick Henry vs. Jacksonville, Eddie George, 1996-2003 2,733 12/6/18 YARDS GAINED 1,979 Earl Campbell, 1978-84 228 Chris Johnson vs. Jacksonville, 1,742 Chris Johnson, 2008-13 11/1/09 1,182 Derrick Henry, 2016-20 Career 216 Billy Cannon, @ N.Y. Titans, 1,000 Lorenzo White, 1988-94 Eddie George, 1996-2003 10,009 12/10/61 Mike Rozier, 1985-90 Earl Campbell, 1978-84 910 8,574 216 Eddie George, vs. Oakland, 8/31/97 907 Charles Tolar, 1960-66 7,965 Chris Johnson, 2008-13 215 Derrick Henry, at Jacksonville, 773 Hoyle Granger, 1966-70, 72 5,860 Derrick Henry, 2016-20 12/13/20 4,079 Lorenzo White, 1988-94 Derrick Henry, vs. Houston, 212

Derrick Henry, 2020 378 3,426 Mike Rozier, 1985-90 12/29/19 Earl Campbell, 1980 373 206 Earl Campbell, @ Chicago, 11/16/80 368 Earl Campbell, 1979 Season 361 Earl Campbell, 1981 2,027 Derrick Henry, 2020

Hoyle Granger, 1966-70, 72

Steve McNair, 1995-05

10/18/20

Derrick Henry, @ Houston,

211

3,514

3,439

Season

403

Eddie George, 2000

INDIVIDUAL RECORDS: RUSHING

Game, O			nsecutive Seasons, 1,000 or More	5.18	Earl Campbell, 1980
246	Corey Dillon, @ Cincinnati, 12/4/97	Yards	Chris Johnson 2000 40	5.14	Gary Brown, 1993
215	Eric Dickerson, @ L.A. Rams,	6	Chris Johnson, 2008-13	5.08	Derrick Henry, 2019
204	12/9/84	5 4	Eddie George, 1996-2000	5.05	Hoyle Granger, 1967
204 201	Le'Veon Bell, Pittsburgh, 11/17/14 James Brooks, @ Cincinnati,	4 3	Earl Campbell, 1978-81 Derrick Henry, 2018-20		
20 I	James Brooks, @ Cincinnati, 12/23/90	2	Eddie George, 2002-03		TOUCHDOWNS
			•	Career	
ongest l			nes, 200 or More Yards, Season	73	Earl Campbell, 1978-84
99	Derrick Henry vs. Jacksonville,	4 3	Earl Campbell, 1980 Derrick Henry, 2020	64	Eddie George, 1996-2003
94	12/6/18 (TD) Derrick Henry vs. Houston,	3	Derrick Hellry, 2020	55	Derrick Henry, 2016-20
34	10/18/20 (TD)	Most Gar	nes, 100 or More Yards, Career	50	Chris Johnson, 2008-13
94	Chris Johnson vs. N.Y. Jets,	39	Earl Campbell, 1978-84	36	Steve McNair, 1995-2005
01	12/17/12 (TD)	36	Eddie George, 1996-03	29	Lorenzo White, 1988-94
91	Chris Johnson vs. Houston, 9/20/09	35	Chris Johnson, 2008-13	27	Mike Rozier, 1985-90
	(TD)	20	Derrick Henry, 2016-20	C	
91	Sid Blanks vs. N.Y. Jets, 12/13/64 (TD)	11	Hoyle Granger, 1966-70, 1972	Season	Ford Corrected 4070
89	Chris Johnson vs. Jacksonville,	8	Mike Rozier, 1985-90	19	Earl Campbell, 1979
	11/1/09 (TD)			17 16	Derrick Henry, 2020 Derrick Henry, 2019
87	Marcus Mariota vs. Jacksonville,	Most Gar	nes, 100 or More Yards, Season	15	LenDale White, 2008
	12/6/15 (TD)	12	Chris Johnson, 2009	14	Eddie George, 2000
85	Chris Johnson vs. Arizona, 11/29/09	11	Earl Campbell, 1979	14	Chris Johnson, 2009
	(TD)	10	Earl Campbell, 1980	1-7	J.1110 0011110011, 2000
83	Chris Johnson @ Buffalo, 10/21/12	10	Derrick Henry, 2020	Season, I	Rookie
	(TD)	8	Chris Johnson, 2010	13	Earl Campbell, 1978
81	Earl Campbell vs. Miami, 11/20/78	8	Eddie George, 1997		_a cap.c, .c.c
	(TD)	7	Hoyle Granger, 1967	Game	
ana/ !	Dun Onnanant	7	Earl Campbell, 1978, 1983	4	Derrick Henry, vs. Jacksonville,
_	Run, Opponent	Most Car	occutive Comes, 100 or Mars Vanda		12/6/18
97	Lamar Miller, @ Houston, 11/26/18		Secutive Games, 100 or More Yards	4	Earl Campbell, vs. Miami, 11/20/78
91	(TD) Wilbert Montgomery, @	12 7	Chris Johnson, 2009-10 Earl Campbell, 1979	4	Lorenzo White, vs. Cleveland,
31	Philadelphia, 12/19/82 (TD)	6	Earl Campbell, 1979 Earl Campbell, 1980		12/9/90
80	Donald Brown, @ Indianapolis,	5	Eddie George, 1998		
50	12/18/11 (TD)			Game, O	•
80	Corey Dillon at Cincinnati, 10/8/2000 (TD)		AVERAGE GAIN	3	Corey Dillon, @ Cincinnati, 12/4/97 12 times, last by Marshall Faulk, @ Ind., 9/4/94
80	Wray Carlton, vs. Buffalo, 12/5/65 (TD)	Career (I	Minimum 750 attempts)		ma., <i>0/4/04</i>
79	Bill Mathis, @ N.Y. Jets, 11/21/65	4.96	Derrick Henry (2016-20)	Most Con	secutive Games, Rushing
	4 000 14 1/	4.57	Chris Johnson (2008-13)	Touchdo	
	sons, 1,000 or More Yards	4.56	Hoyle Granger (1966-70, 1972)	6	Earl Campbell, 9/4/83-10/16/83
7	Eddie George, 1996-2000, 2002-03	4.33	Earl Campbell (1978-84)	5	Derrick Henry, 9/27/20-11/1/20
6 5	Chris Johnson, 2008-13 Earl Campbell, 1978-81, 1983	4.08	Lorenzo White (1988-94)	5	Derrick Henry, 11/3/19-12/8/19
3	Derrick Henry , 2018-20			5	Earl Campbell, 9/16/79–10/14/79
1	Nine players, last by DeMarco	Season		5	DeMarco Murray, 10/16/16-11/13/1
'	Murray in 2016	5.60	Chris Johnson, 2009	4	(Seven times, last by Derrick
		5.36	Derrick Henry, 2020		Henry, 12/2/18–12/22/18)
		5.21	Sid Blanks, 1964	<u> </u>	
		INDIVI	DUAL RECORDS: PASSING		
Most Sea	sons Leading Team	1 100	Vince Young, 2006-10	Game O	ononent
viost Sea 10	Warren Moon, 1984-93	1,190 1,081	Kerry Collins, 2006-10	Game, O 61	Colt McCoy, @ Cleveland, 10/2/11
9	Dan Pastorini, 1971-79	824	Pete Beathard, 1967-69	59	Peyton Manning, @ Denver, 12/8/1
8	Steve McNair, 1997-2003, 2005	767	Ryan Tannehill, 2019-20	54	Matt Barkley, @ Chicago, 11/27/16
J	212.10 (110.14.11, 1007 2000, 2000	739	Ken Stabler, 1980-81	54	Blake Bortles, Jacksonville, 10/27/1
lost Con	secutive Seasons Leading Team	. 30	,	54	Matt Schaub, Houston, 12/19/10
10	Warren Moon, 1984-93	Season		54	Eric Zeier, @ Cleveland, 11/5/95
9	Dan Pastorini, 1971-79	655	Warren Moon, 1991	53	(four times, last by Matt Ryan, @
7	George Blanda, 1960-66	584	Warren Moon, 1990		Atlanta, 9/29/19)
7	Steve McNair, 1997-2003	520	Warren Moon, 1993		,
	,	518	Matt Hasselbeck, 2011		COMPLETIONS
	ATTEMPTS	505	George Blanda, 1964		CONIFEEIIONS
	ALILIVIFIS	492	Steve McNair, 1998	Coross	
arocr		492	Steve McNair, 2002	Career	Warran Maan, 1094,02
Career 4,546	Warren Moon, 1984-93			2,632	Warren Moon, 1984-93 Steve McNair, 1995-2005
3,871	Steve McNair, 1995-2005	Game		2,305 1,426	Dan Pastorini, 1971-79
J,0/ I	Oleve Ivicivall, 1990-2000	68	George Blanda @ Buffalo 11/1/64	1,420	Dali Fasioiiii, 1971-79

George Blanda, @ Buffalo, 11/1/64

Billy Volek, @ Oakland, 12/19/04

George Blanda, vs. Oakland,

11/7/65

68

60

60

1,347

1,110

689

Vince Young, 2006-10

George Blanda, 1960-66

Marcus Mariota, 2015-19

2,784

2,767

George Blanda, 1960-66

Dan Pastorini, 1971-79

1,765 Marcus Mariota, 2015-19

117	П	11	П	n	П	И	Т	D	5	ſ	П	D	П	S:	П	77	П	И	R
	.,,			,,,,,,,,,,,,,,,,,,,,,,,,,,,,,,,,,,,,,,,	ш	J = 1	7			ш	u			ΡН	- 1	· /		ы	ш

		IUNIAIT	UAL KELUKUS: PASSING		
613	Kerry Collins, 2006-10	63.2	Chris Chandler, 1995 (225 of 356)	3	George Blanda, 1960-66
516 458	Ryan Tannehill, 2019-20 Ken Stabler, 1980-81	62.6 62.5	Steve McNair, 2000 (248 of 396) Steve McNair, 2003 (250 of 400)		nes, 400 or More Passing Yards,
C		Come (Mi	20 - 44	Career	Marray Marray 4004 02
Season 404	Warren Moon, 1991	95.7	n. 20 attempts) Marcus Mariota, @ Houston,	4 2	Warren Moon, 1984-93 Billy Volek, 2000-06
362	Warren Moon, 1990	33.7	11/26/18 (22 of 23)	2	George Blanda, 1960-66
319	Matt Hasselbeck, 2011	88.5	Chris Chandler, @ Cincinnati,	1	Ryan Fitzpatrick, 2013
315	Ryan Tannehill, 2020		9/24/95 (23 of 26)	1	Jacky Lee, 1960-63, 1966-67
303	Warren Moon, 1993	85.7	Ken Stabler, vs. Baltimore, 9/21/80	1	Steve McNair, 1995-2005
301	Steve McNair, 2002		(18 of 21)		
293	Ken Stabler, 1980	82.6	Steve McNair, vs. Indianapolis,		nes, 400 or More Passing Yards,
-amo		82.6	12/8/02 (19 of 23) Warren Moon, vs. Miami, 10/1/89	Season 2	Billy Volek, 2004
Same 41	Warren Moon, vs. Dallas, 11/10/91	02.0	(19 of 23)	2	George Blanda, 1961
40	Billy Volek, @ Oakland, 12/19/04	82.1	Ken Stabler, @ Cleveland, 9/15/80	2	Warren Moon, 1991
39	Billy Volek, @ San Diego, 10/3/04		(23 of 28)		,
37	George Blanda, @ Buffalo, 11/1/64	81.8	Marcus Mariota, vs. Jacksonville,	Most Gar	nes, 300 or More Passing Yards,
36	Ryan Fitzpatrick, vs. Arizona,		10/27/16 (18 of 22)	Career	
	12/15/13	80.0	Chris Chandler, @ Cleveland,	38	Warren Moon, 1984-93
36	Warren Moon, vs. Seattle, 11/7/93		11/5/95 (16 of 20)	15	George Blanda, 1960-66
ame. Or	pponent		VARRE CAINER	Most Gar	nes, 300 or More Passing Yards,
40	Colt McCoy, @ Cleveland, 10/2/11		YARDS GAINED	Season	,
39	Peyton Manning, @ Denver, 12/8/13	Coroor		9	Warren Moon, 1990
37	Peyton Manning, @ Indianapolis,	Career	Warren Moon, 1984-93	6	Warren Moon, 1991
	11/3/02		Steve McNair, 1995-2005		
36	Tim Couch, Cleveland, 9/22/02		George Blanda, 1960-66		secutive Games, 300 or More Pass
36	Peyton Manning, Indianapolis,		Dan Pastorini, 1971-79	ing Yards	
36	10/11/09 Drew Brees, New Orleans, 12/11/11	13,207	Marcus Mariota, 2015-19	4 3	Warren Moon, 1990 George Blanda, 1964
36	Patrick Mahomes, Kansas City,	8,098	Vince Young, 2006-10	3	Warren Moon, 1985
00	11/10/19	6,804	Kerry Collins, 2006-10	3	Warren Moon, 1991
36	Nick Foles, Chicago, 11/8/20	6,561	Ryan Tannehill, 2019-20		•
		5,190 5,128	Ken Stabler, 1980-81 Pete Beathard, 1967-69	Longest	Pass Completion (All TDs)
	tive Completions in a Game (Since	0,120	1 etc Beathard, 1307-03	98	Jacky Lee (to Willard Dewveall), vs.
997)		Season		0.5	S.D., 11/25/62
19	Marcus Mariota, @ Houston, 11/26/18	4,690	Warren Moon, 1991	95	George Blanda (to Dick Compton), vs. Buffalo, 12/5/65
15	Marcus Mariota, vs. Philadelphia,	4,689	Warren Moon, 1990	92	Jacky Lee (to Bill Groman), vs.
10	9/30/18	3,819	Ryan Tannehill, 2020	52	Denver, 11/20/60
	5,55,15	3,631	Warren Moon, 1989		266., 26, 66
onsecu	tive Completions to Begin a Game	3,571 3,489	Matt Hasselbeck, 2011 Warren Moon, 1986	Longest	Pass Completion, Opponent (All
Since 19		3,485	Warren Moon, 1993	TDs)	
19	Marcus Mariota, @ Houston,	0,400	Walter Wool, 1000	94	Jack Kemp (to Glenn Bass), Buffald
40	11/26/18	Game		00	10/11/64
10	Marcus Mariota, vs. Green Bay, 11/13/16	527	Warren Moon, @ Kansas City,	90	John McCormick (to Bob Scarpitto) @ Den 10/17/65
10	Steve McNair, @ New England,		12/16/90		@ Dell 10/17/00
10	9/20/98	492	Billy Volek, @ Oakland, 12/19/04	ТО	LICUDOWN DACCEC
		464	George Blanda, @ Buffalo, 10/29/61	10	UCHDOWN PASSES
COMP	PLETION PERCENTAGE	457 432	Jacky Lee, @ Boston, 10/13/61 Warren Moon, vs. Dallas, 11/10/91	Career	
	LETION ENOLWIAGE	402	vvancii ivioon, vs. Dallas, 11/10/91	196	Warren Moon, 1984-93
areer (N	linimum 1,500 attempts)	Game, Op	ponent	165	George Blanda, 1960-66
62.9	Marcus Mariota, 2015-19 (1,110 of	446	Patrick Mahomes, Kansas City,	156	Steve McNair, 1995-2005
	1,765)		11/10/19	96	Dan Pastorini, 1971-79
			Dayton Manning @ Indiananalia		
59.5	Steve McNair, 1995-2005 (2,305 of	425	Peyton Manning, @ Indianapolis,	_	
	3,871)		12/5/04	Season	0 8 4 4004
59.5 57.9	3,871) Warren Moon, 1984-93 (2,632 of	407	12/5/04 Tom Flores, @ Oakland, 12/22/63	36	George Blanda, 1961
57.9	3,871) Warren Moon, 1984-93 (2,632 of 4,546)	407 406	12/5/04 Tom Flores, @ Oakland, 12/22/63 Tony Romo, @ Dallas, 10/10/10	36 33	Warren Moon, 1990
	3,871) Warren Moon, 1984-93 (2,632 of 4,546) Dan Pastorini, 1971-79 (1,426 of	407 406 397	12/5/04 Tom Flores, @ Oakland, 12/22/63 Tony Romo, @ Dallas, 10/10/10 Peyton Manning, @ Denver, 12/8/13	36 33 33	Warren Moon, 1990 Ryan Tannehill, 2020
57.9	3,871) Warren Moon, 1984-93 (2,632 of 4,546)	407 406	12/5/04 Tom Flores, @ Oakland, 12/22/63 Tony Romo, @ Dallas, 10/10/10 Peyton Manning, @ Denver, 12/8/13 Matt Ryan, @ Atlanta, 9/29/19	36 33	Warren Moon, 1990
57.9 51.5	3,871) Warren Moon, 1984-93 (2,632 of 4,546) Dan Pastorini, 1971-79 (1,426 of 2,767)	407 406 397 397	12/5/04 Tom Flores, @ Oakland, 12/22/63 Tony Romo, @ Dallas, 10/10/10 Peyton Manning, @ Denver, 12/8/13	36 33 33 27	Warren Moon, 1990 Ryan Tannehill , 2020 George Blanda, 1962
57.9 51.5	3,871) Warren Moon, 1984-93 (2,632 of 4,546) Dan Pastorini, 1971-79 (1,426 of 2,767) George Blanda, 1960-66 (1,347 of	407 406 397 397	12/5/04 Tom Flores, @ Oakland, 12/22/63 Tony Romo, @ Dallas, 10/10/10 Peyton Manning, @ Denver, 12/8/13 Matt Ryan, @ Atlanta, 9/29/19 Andrew Luck, @ Indianapolis,	36 33 33 27 26	Warren Moon, 1990 Ryan Tannehill, 2020 George Blanda, 1962 Marcus Mariota, 2016
57.9 51.5 48.4 Season	3,871) Warren Moon, 1984-93 (2,632 of 4,546) Dan Pastorini, 1971-79 (1,426 of 2,767) George Blanda, 1960-66 (1,347 of 2,784)	407 406 397 397 393 389	12/5/04 Tom Flores, @ Oakland, 12/22/63 Tony Romo, @ Dallas, 10/10/10 Peyton Manning, @ Denver, 12/8/13 Matt Ryan, @ Atlanta, 9/29/19 Andrew Luck, @ Indianapolis, 9/28/14 Drew Brees, @ New Orleans, 11/8/15	36 33 33 27 26 24	Warren Moon, 1990 Ryan Tannehill , 2020 George Blanda, 1962 Marcus Mariota, 2016 Steve McNair, 2003
57.9 51.5 48.4 Season 70.3	3,871) Warren Moon, 1984-93 (2,632 of 4,546) Dan Pastorini, 1971-79 (1,426 of 2,767) George Blanda, 1960-66 (1,347 of 2,784) Ryan Tannehill, 2019 (201 of 286)	407 406 397 397 393	12/5/04 Tom Flores, @ Oakland, 12/22/63 Tony Romo, @ Dallas, 10/10/10 Peyton Manning, @ Denver, 12/8/13 Matt Ryan, @ Atlanta, 9/29/19 Andrew Luck, @ Indianapolis, 9/28/14 Drew Brees, @ New Orleans, 11/8/15 Jim McMahon, @ San Diego,	36 33 33 27 26 24 24 24	Warren Moon, 1990 Ryan Tannehill, 2020 George Blanda, 1962 Marcus Mariota, 2016 Steve McNair, 2003 George Blanda, 1963
57.9 51.5 48.4 Season 70.3 68.9	3,871) Warren Moon, 1984-93 (2,632 of 4,546) Dan Pastorini, 1971-79 (1,426 of 2,767) George Blanda, 1960-66 (1,347 of 2,784) Ryan Tannehill, 2019 (201 of 286) Marcus Mariota, 2018 (228 of 331)	407 406 397 397 393 389	12/5/04 Tom Flores, @ Oakland, 12/22/63 Tony Romo, @ Dallas, 10/10/10 Peyton Manning, @ Denver, 12/8/13 Matt Ryan, @ Atlanta, 9/29/19 Andrew Luck, @ Indianapolis, 9/28/14 Drew Brees, @ New Orleans, 11/8/15	36 33 33 27 26 24 24 24 24	Warren Moon, 1990 Ryan Tannehill, 2020 George Blanda, 1962 Marcus Mariota, 2016 Steve McNair, 2003 George Blanda, 1963 George Blanda, 1960
57.9 51.5 48.4 Season 70.3 68.9 65.6	3,871) Warren Moon, 1984-93 (2,632 of 4,546) Dan Pastorini, 1971-79 (1,426 of 2,767) George Blanda, 1960-66 (1,347 of 2,784) Ryan Tannehill, 2019 (201 of 286) Marcus Mariota, 2018 (228 of 331) Cody Carlson, 1992 (149 of 227)	407 406 397 397 393 389 389	12/5/04 Tom Flores, @ Oakland, 12/22/63 Tony Romo, @ Dallas, 10/10/10 Peyton Manning, @ Denver, 12/8/13 Matt Ryan, @ Atlanta, 9/29/19 Andrew Luck, @ Indianapolis, 9/28/14 Drew Brees, @ New Orleans, 11/8/15 Jim McMahon, @ San Diego, 9/17/89	36 33 33 27 26 24 24 24	Warren Moon, 1990 Ryan Tannehill, 2020 George Blanda, 1962 Marcus Mariota, 2016 Steve McNair, 2003 George Blanda, 1963 George Blanda, 1960 George Blanda, vs. N.Y. Titans,
57.9 51.5 48.4 Season 70.3 68.9	3,871) Warren Moon, 1984-93 (2,632 of 4,546) Dan Pastorini, 1971-79 (1,426 of 2,767) George Blanda, 1960-66 (1,347 of 2,784) Ryan Tannehill, 2019 (201 of 286) Marcus Mariota, 2018 (228 of 331)	407 406 397 397 393 389 389	12/5/04 Tom Flores, @ Oakland, 12/22/63 Tony Romo, @ Dallas, 10/10/10 Peyton Manning, @ Denver, 12/8/13 Matt Ryan, @ Atlanta, 9/29/19 Andrew Luck, @ Indianapolis, 9/28/14 Drew Brees, @ New Orleans, 11/8/15 Jim McMahon, @ San Diego,	36 33 33 27 26 24 24 24 24	Warren Moon, 1990 Ryan Tannehill, 2020 George Blanda, 1962 Marcus Mariota, 2016 Steve McNair, 2003 George Blanda, 1963 George Blanda, 1960

INDIVIDUAL RECORDS: PASSING

 Steve McNair, vs. Jacksonville, 12/26/99
 Warren Moon, at Cincinnati, 10/11/92
 Warren Moon, at Cleveland.

Warren Moon, at Cleveland, 11/18/90

Warren Moon, vs. Cincinnati, 10/14/90

* Tied for NFL record

Game, Opponent

- 6 Tom Flores, @ Oakland, 12/22/63 6 Tom Brady, @ New England, 10/18/09
- 6 Ryan Fitzpatrick, @ Houston, 11/30/14
- 5 Joe Namath, @ N.Y. Jets, 9/18/66
- 5 Craig Morton, @ Dallas, 12/20/70
- 5 Jim Kelly, Buffalo, 9/24/89
- 5 Kerry Collins,@ Oakland, 12/19/04
- 5 Ben Roethlisberger, @ Pittsburgh, 10/9/11
- 5 Blake Bortles, Jacksonville, 12/6/15

Most Consecutive Games, Touchdown Pass

- 23 Steve McNair, 2001-2002
- 21 Warren Moon, 1990-91
- 17 Warren Moon, 1992-93
- 15 George Blanda, 1963-64
- 14 George Blanda, 1964-65
- 13 Ryan Tannehill, 2020

HAD INTERCEPTED

Career

189 George Blanda, 1960-66 166 Warren Moon, 1984-93 139 Dan Pastorini, 1971-79

Season

42 George Blanda, 1962
 28 Ken Stabler, 1980
 26 Warren Moon, 1986

Game

George Blanda, @ Buffalo, 9/9/62George Blanda, vs. Denver, 11/14/65

Game, Opponent

- Joe Namath, @ N.Y. Jets, 10/15/67
 Bobby Hebert, Atlanta, 12/5/93
- 5 Rick Norton, @ Miami, 11/23/69
- 5 Keith Null, St. Louis, 12/13/09
- 4 8 times, last by Mark Sanchez, N.Y. Jets, 12/17/12

Most Consecutive Passes Attempted, No INT's

205 Marcus Mariota, 2018-19
161 Kerry Collins, 2008
159 Jake Locker, 2012-13
154 Billy Joe Tolliver, 1994

Most Attempts, No Interceptions, Game

56 Warren Moon, vs. Dallas, 11/10/91

PASSER RATING

Career (minimum 1,500 attempts)

- 89.6 Marcus Mariota, 2015-19 83.3 Steve McNair, 1995-05 80.4 Warren Moon, 1984-93
- 62.5 George Blanda, 1960-66

61.0 Dan Pastorini, 1971-79

Season (minimum 14 att. per team game)

- 117.5 **Ryan Tannehill**, 2019 106.5 **Ryan Tannehill**, 2020 100.4 Steve McNair, 2003 96.8 Warren Moon, 1990 95.6 Marcus Mariota, 2016
- 92.3 Marcus Mariota, 2018 91.5 Marcus Mariota, 2015
- 91.5 Marcus Mariota, 201591.3 George Blanda, 1961
- 90.2 Steve McNair, 2001

Game (minimum 20 attempts)

- 158.3 Chris Chandler, @ Cincinnati, 9/24/95
- 149.8 Marcus Mariota, vs. Green Bay, 11/13/16
- 148.1 Marcus Mariota, vs. Jacksonville, 10/27/16
- 147.7 Marcus Mariota, @ Houston, 11/26/18
- 146.8 Steve McNair, vs. Houston, 10/12/03
- 146.1 Warren Moon, @ Cleveland, 11/18/90
- 145.8 **Ryan Tannehill**, vs. Detroit, 12/20/20
- 145.7 **Ryan Tannehill**, vs. Jacksonville, 9/20/20
- 145.1 Warren Moon, vs. Buffalo, 11/26/90
- 143.1 Chris Chandler, vs. Denver, 11/26/95

INDIVIDUAL RECORDS: PASS RECEIVING

RECEPTIONS

Most Seasons Leading Team

- Ken Burrough, 1971-81
 Haywood Jeffires, 1987-95
- 5 Frank Wycheck, 1996-2000

Most Consecutive Seasons Leading Team

- 6 Ken Burrough, 1974-79
- 5 Frank Wycheck, 1996-2000
- 4 Delanie Walker, 2014-2017
- 4 Charlie Hennigan, 1961-64
- 4 Derrick Mason, 2001-04
- 3 Alvin Reed, 1968-70

Career

- 542 Ernest Givins, 1986-94515 Haywood Jeffires, 1987-95
- 482 Frank Wycheck, 1995-2002
- 480 Drew Hill, 1985-91
- 453 Derrick Mason, 1997-2004
- 410 Charlie Hennigan, 1960-66
- 408 Ken Burrough, 1971-81

Season

- 101 Charlie Hennigan, 1964100 Haywood Jeffires, 1991
- 96 Derrick Mason, 2004
- 95 Derrick Mason, 2003
- 94 Delanie Walker, 2015

- 94 Kendall Wright, 2013
- 90 Drew Hill, 1991
- 90 Haywood Jeffires, 1992

Game

- 13 Charlie Hennigan, @ Boston, 10/13/61
- Haywood Jeffires, @ N.Y. Jets, 10/13/91
- 13 Drew Bennett, @ Oakland, 12/19/04
- 12 Sid Blanks, @ San Diego, 9/12/64
- 12 Charlie Hennigan, @ Buffalo, 11/1/64
- 12 Charlie Hennigan, vs. Boston, 11/29/64
- 12 Derrick Mason, vs. Baltimore, 11/12/01
- 12 Derrick Mason, @ NYG, 12/1/02
- 12 Derrick Mason, @ San Diego, 10/3/04
- 12 Drew Bennett, vs. KC, 12/13/04
- 12 Kendall Wright, vs. Arizona, 12/15/13

Game, Opponent

- 12 Cris Carter, @ Minnesota, 10/8/95
- 12 Brian Westbrook, @ Philadelphia,
- 12 Chad Johnson, @ Cincinnati, 11/25/07

11/19/06

- 12 Reggie Wayne, @ Indianapolis, 12/30/07
- 12 Jordy Nelson, @ Green Bay, 11/13/16
- 12 Michael Thomas, New Orleans, 12/22/19
- 11 11 times, last by Brandin Cooks, at Houston, 1/3/21

Most Consecutive Games, Pass Reception

- 99 Frank Wycheck, 1996-2002
- 83 Delanie Walker, 2013-19
- 82 Ernest Givins, 1988-9382 Charlie Hennigan, 1960-66
- 80 Ken Burrough, 1971-78
- 76 Drew Hill, 1986-91
- 71 Nate Washington, 2009-13
- 63 Kendall Wright, 2012-16
- 58 Bob McLeod, 1961-6655 Charley Frazier, 1962-68

Most Seasons, 50 or More Pass Receptions

- 8 Ernest Givins, 1986-93
- 6 Drew Hill, 1985-86, 1988-91
- 6 Haywood Jeffires, 1990-95
- 6 Frank Wycheck, 1996-2001
- 5 Delanie Walker, 2013-17
- 5 Derrick Mason, 2000-04
- 4 Charlie Hennigan, 1961-64 3 Curtis Duncan, 1990-92

INDIVIDUAL RECORDS: PASS RECEIVING

Ν		-
Р	YARDS	
		Career
	Ernest Givins, 1986-94	7,935
	Drew Hill, 1985-91	7,477
	Ken Burrough, 1971-81	6,907
IV	Charlie Hennigan, 1960-66	6,823
г	Haywood Jeffires, 1987-95	6,119

Kendall Wright 2012-14

Season Charlie Hennigan, 1961 1.746 1 561 Charlie Hennigan, 1964

Game

3

272	Charlie Hennigan, @ Boston
	10/13/61

- 245 Haywood Jeffires, @ Kansas City, 12/16/90
- 233 Drew Bennett, vs. Kansas City, 12/13/04
- 232 Charlie Hennigan, @ Buffalo,10/29/61
- 225 Kenny Britt, vs. Philadelphia,
- 210 Drew Hill, @ Indianapolis,12/22/85

Game, Opponent

247	Art Powell, @ Oakland, 12/22/63
238	DeAndre Hopkins, @ Houston,
	11/30/14
	D 14 1 0 111/1 1 10/00

- Don Maynard, @ N.Y. Jets, 10/20/69 212
- Bake Turner, N.Y. Jets, 11/10/63 210

Longest Pass Reception (All TDs)

98	Willard Dewveall, vs. San Diego,
	11/25/62
95	Dick Compton, vs. Buffalo, 12/5/6

92 Bill Groman, vs. Denver, 11/20/60

Longest Pass Reception, Opponent (All TDs)

94	Glenn Bass, Buffalo, 10/11/64
90	Bob Scarpitto, @ Denver 10/17/65
86	Warrick Dunn, @ Atlanta, 11/23/03

Most Seasons, 1,000 or More Yds. Pass Receiving, Career

- 4 Derrick Mason, 2001-04 3 Charlie Hennigan, 1960-66
- 3 Drew Hill, 1985-91

Most Cons. Seasons, 1,000 or More Yds. Pass Rec., Career

- Derrick Mason, 2001-04 2 **A.J. Brown**, 2019-20
- Charlie Hennigan, 1963-64 2
- 2 Tim Smith, 1983-84

Most Games, 100 or More Yards Pass Receiving, Career

- 26 Charlie Hennigan, 1960-66 24 Drew Hill. 1985-91
- 18 Ernest Givins, 1986-94

Most Games, 100 or More Yards Pass Receiving, Season

Charlie Hennigan, 1964

TOUCHDOWNS

Career

51	Charlie Hennigan, 1960-66
47	Ken Burrough, 1971-81
47	Drew Hill, 1985-91
47	Haywood Jeffires, 1987-95
46	Ernest Givins, 1986-94

Season

17	Bill Groman, 1961
12	Bill Groman, 1960
12	Charlie Hennigan, 1961
12	Charles Frazier, 1966

Game

3 17 times, last by Kenny Britt, vs. Philadelphia, 10/24/10

Game, Opponent

- Art Powell, @ Oakland, 12/22/63 4 4 Bob Hayes, @ Dallas, 12/20/70
- 3 12 times, last by Davante Adams, @ Green Bay, 12/27/20

Most Consecutive Games Catching TD Pass

- Bill Groman, 10/1/1961-11/19/1961
- Bill Groman, 10/16/1960-11/25/1960 6
- 5 **A.J. Brown**. 10/13/2020–11/8/2020
- 5 Kenny Britt, 9/26/2010-10/24/2010
- 5 Chris Sanders, 11/12/1995-
- 12/10/1995
- 5 Ken Burrough, 11/6/1977-12/4/1977
- Kenny Britt, 12/26/2010-9/18/2011

- 4 Justin McCareins, 11/9/2003-12/1/2003
- Kevin Dyson, 11/4/2001-11/25/2001 4
- Willie Davis, 9/1/1996-09/29/1996 4
 - Curtis Duncan, 10/25/1987-11/15/1987
- 4 Dave Casper, 9/19/1982-12/5/1982
- Charlie Hennigan, 11/19/1961-4 12/10/1961

RECEIVING AVERAGE

Career (minimum 200 receptions)

4

- Ken Burrough, 1971-81 16.9 16.6 Charlie Hennigan, 1960-66
- Drew Hill, 1985-91 15.6
- 15.1 Tim Smith, 1980-86
- 15.0 Nate Washington, 2009-14
- 148 Drew Bennett, 2001-06
- 14.6 Ernest Givins, 1986-94
- 13.8 Corey Davis, 2017-20
- 13.5 Derrick Mason, 1997-04

Season (minimum 32 receptions per 16 games)

- 23.5 Chris Sanders, 1995
- Bill Groman, 1961 23.5
- 22.0 Charlie Joiner, 1971
- 21.3 Charlie Hennigan, 1961
- 20.5 Bill Groman, 1960
- 20.2 A.J. Brown, 2019
- Drew Hill, 1987 20.2
- 20.1 Ken Burrough, 1975
- Charley Frazier, 1966 198

Game (minimum 3 receptions)

- Bill Groman, vs. Den, 11/20/60 (3 60.7 rec.)
- 46.3 Willard Dewveall, at SD, 11/25/62 (3
- 44.7 Bill Groman, vs. Den, 11/05/61 (3 rec.)
- 42 0 Ernest Givins, at Cle, 11/22/87 (3 rec.)
- Drew Bennett, at Ind, 12/05/04 (3 41.3
- 40.7 Derrick Mason, vs. Cle, 12/02/01 (3
- 40 0 Butch Woolfolk, vs. Mia, 09/08/85 (3 rec.)

INDIVIDUAL RECORDS: PUNTING

PUNTS

Career

876	Brett Kern, 2009-20
861	Craig Hentrich, 1998-09
522	Jim Norton, 1960-68
431	Cliff Parsley, 1977-82
316	Dan Pastorini, 1971-79
310	Greg Montgomery, 1988-93

Season

96	Rich Camarillo, 1994
93	Cliff Parsley, 1979
91	Cliff Parsley, 1978

Game

- Rich Camarillo, vs. Pittsburgh, 11
- 11 Rich Camarillo, @ Pittsburgh,
- 10 10 times, last by Brett Kern, at Miami, 10/8/17

Game, Opponent

- Wayne Crow, @ Oakland, 9/11/60 11
- 11 Bob Parsons, Chicago, 11/6/77 Mark Royals, Pittsburgh, 11/6/94 11
- 7 times, last by Donnie Jones, 10 Houston, 12/2/12

Longest Punt

- 79 Brett Kern, vs. Indianapolis, 12/28/14
- 79 Jim Norton, vs. Kansas City, 11/22/64
- 78 Craig Hentrich, @ Pittsburgh, 1/2/2000
- 77 Greg Montgomery, @ San Diego, 9/19/93

Longest Punt, Opponent

- Paul Maguire, @Buffalo, 9/21/69 78
- 78 Marv Bateman,@Buffalo, 9/19/76
- 74 Chris Hanson, Jacksonville,
 - 11/20/05

INDIVIDUAL RECORDS: PUNTING

AVERAGE GROSS YARDS

Career (minimum 250 attempts)

- 45 9 Brett Kern, 2009-20
- 43.6 Greg Montgomery, 1988-93
- 42 9 Craig Hentrich, 1998-2009
- Jim Norton, 1960-68 42.1

Season

- Brett Kern, 2017 497
- 47.6 Brett Kern, 2012
- 47.4 Brett Kern, 2015
- 47.2 Craig Hentrich, 1998
- 47.1 Brett Kern, 2019
- 47.1 Brett Kern, 2018
- Greg Montgomery, 1992 46.9
- Brett Kern, 2014 46.8
- Brett Kern, 2020 45.8
- Greg Montgomery, 1993 45.6
- 45.0 Greg Montgomery, 1990

Game (4 punts)

- Brett Kern, vs. Pittsburgh, 10/25/20 60.5
- 59.2 Greg Montgomery vs. Buffalo,
 - 12/27/92
- Greg Montgomery @ San Diego. 57.6 9/19/93
- Craig Hentrich vs. Jacksonville, 57.5 11/4/01
- 56.8 Brett Kern vs. Seattle, 9/24/17
- Brett Kern vs. Cincinnati, 11/12/17 56.5
- 55.3 Craig Hentrich vs. Pittsburgh, 11/15/98
- 54.9 Brett Kern @ Miami. 10/8/17
- 54.7 Brett Kern vs. Indianapolis, 12/28/14

Brett Kern @ New England, 12/20/15 54.4

Game, Opponent (4 punts)

- Rohn Stark, @ Indianapolis, 9/13/92 58.3
- Brad Maynard, vs. N.Y. Giants, 55.4 10/1/00
- 55.3 Dave Jennings, @ N.Y. Giants, 12/5/82
- 55.1 Paul Maguire. @ Buffalo. 9/21/69 55.0 Lee Johnson, vs. Cincinnati,
- 55.0 Chris Jones, vs. Dallas, 9/14/14

AVERAGE NET YARDS (SINCE 1976)

Career (minimum 250 attempts)

10/24/93

- Brett Kern, 2009-20 40.8
- 37.2 Craig Hentrich, 1998-09
- Greg Montgomery, 1988-93 36.6
- 32.3 Cliff Parsley, 1977-82

Season (minimum 40 attempts per 16 games)

- 44.6 Brett Kern, 2017
- 43.1 Brett Kern, 2019
- 41.7 Brett Kern, 2018
- 40.8 Brett Kern, 2014
- Brett Kern, 2012 40.4
- 40.3 Brett Kern, 2015
- 39.7 Brett Kern, 2013
- Brett Kern, 2011 394 39.2 Craig Hentrich, 1998
- 39.1 Greg Montgomery, 1993

Game (minimum 4 punts)

- 50.2 Brett Kern @ Miami, 10/8/17
 - Brett Kern vs. Kansas City, 49.8 11/10/19
 - 498 Greg Montgomery vs. San Diego, 9/19/93
 - 49.4 Greg Montgomery vs. Buffalo, 12/27/92
- 49.2 Brett Kern vs. Buffalo. 10/6/19
- 49.0 Brett Kern @ Jacksonville, 11/25/12
- 48.8 Brett Kern @ Baltimore, 11/9/14 48.7 Brett Kern vs. Houston, 10/26/14
- 48.6 Brett Kern @ San Diego, 9/16/12
- 48 5 Craig Hentrich vs. Jacksonville,
- 11/4/01
- 48.2 Brett Kern vs. Seattle, 9/24/17

Game, Opponent (minimum 4 punts)

- Rohn Stark, @ Indianapolis, 9/13/92 59.5
- 50.0 Pat McAfee, vs. Indianapolis,
 - 9/27/15
- 49.8 Pat McAfee, @ Indianapolis, 12/9/12
- Shane Lechler, vs. Oakland, 9/12/10 49.5
- 49.4 Matt Haack, @ Miami, 10/8/17
- 493 Josh Miller, vs. Pittsburgh, 11/21/99
- 49.0 Kevin Huber, @ Cincinnati, 9/21/14
- Ben Graham, vs. Arizona, 11/29/09 48.0
- 48.0 Brian Hansen, vs. N.Y. Jets,
 - 12/24/94
- 47.8 Bryan Anger, @ Houston, 12/29/19

INDIVIDUAL RECORDS: PUNT RETURNS

Most Seasons Leading Team

- Carl Roaches, 1980-84 5
- 5 Derrick Mason, 1998-2001, 2004
- 4 Billy Johnson, 1974-80
- 4 Bobby Jancik, 1962-67

Most Consecutive Seasons Leading Team

- Carl Roaches, 1980-84 5
- 4 Billy Johnson, 1974-80
- 4 Bobby Jancik, 1962-67 4 Derrick Mason, 1998-2001
 - **PUNT RETURNS**

Career

- Derrick Mason, 1997-2004 182
- 155 Billy Johnson, 1974-80
- 151 Carl Roaches, 1980-84
- 104 Willie Drewrey, 1985-88, 1993
- 102 Marc Mariani, 2010-11, 2016

Season

- 51 Derrick Mason, 2000
- 47 Carl Roaches, 1980
- Marc Mariani, 2011 46
- 41 Willie Drewrey, 1993
- 40 Billy Johnson, 1975
- 39 Carl Roaches, 1981 38
- - Billy Johnson, 1976

Game

- Pacman Jones, @ Miami, 12/24/05
- 8 7 Billy Johnson, vs. Tampa Bay,
- 9/12/76 7 Willie Drewrey, vs. Indianapolis. 11/23/86

Game, Opponent

- Mike Fuller, San Diego, 12/17/78
- 7 Ron Fellows, Dallas, 12/13/82
- 7 Eric Metcalf, Cleveland, 11/8/92
- 6 6 times, last by Travis Benjamin, @
 - Cleveland, 9/20/15

YARDS GAINED

Career

- 2,040 Billy Johnson, 1974-80
- 1,590 Derrick Mason, 1997-2004
- 1,095 Carl Roaches, 1980-84
- 1,054 Marc Mariani, 2010-11, 2016 Willie Drewrey, 1985-88, 1993

Season

771

- Derrick Mason, 2000 662
- 612 Billy Johnson, 1975
- Billy Johnson, 1977 539

Game

Darius Reynaud, vs. Jacksonville, 160 12/30/12

- 127 Billy Johnson, vs. Cincinnati, 10/5/75
- 117 Derrick Mason, vs. Cleveland, 11/19/2000
- 113 Billy Johnson, @ San Francisco, 12/7/75
- 110 Billy Johnson, vs. Cleveland, 10/16/77
- 104 Billy Johnson, @ Cleveland, 9/22/74
- 104 Carl Roaches, @ Cincinnati, 9/28/80 103 Billy Johnson, vs. N.Y. Jets, 9/18/77
- 103 Marc Mariani, @ Carolina, 11/13/11
- Pacman Jones, vs. New England, 101 12/31/06

Game, Opponent

- Pete Athas, New Orleans, 10/3/76 161
- 154 Travis Benjamin, @ Cleveland, 9/20/15
- 133 Bruce Taylor, San Francisco,
- 11/15/70 126 Billy Johnson, Boston, 11/5/67
- 105 Dennis Northcutt, Cleveland, 9/22/02
- 102 R.W. McQuarters, Chicago, 11/14/04
- 100 Jon Staggers, Green Bay, 11/19/72

Longest Punt Return (All TDs)

Pacman Jones, @ Philadelphia, 90 11/19/06

INDIVIDUAL RECORDS: PUNT RETURNS

87 Billy Johnson, vs. Cleveland, 10/16/77 87 Marc Mariani, vs. Washington, 11/21/10 83 Billy Johnson, vs. Miami, 11/16/75

Longest Return, Opponent (All TDs)

Bill Baird, N.Y. Jets, 11/10/63 Jon Staggers, Green Bay, 11/19/72 85 83 Phillip Buchanan, @ Oakland, 9/29/02 82 Keith Moody, Buffalo, 10/15/78 82 Corey Sawyer, Cincinnati, 9/25/94

YARDAGE AVERAGE

Career 13.2

Billy Johnson, 1974-80

Season

Billy Johnson, 1977 15.4

TOUCHDOWNS

Career 5 4

Billy Johnson, 1974-80 Pacman Jones, 2005-06

Season

Billy Johnson, 1975 3 3 Pacman Jones, 2006

Game

2 Darius Reynaud, vs. Jacksonville (69 and 81 yards), 12/30/12 19 times, last by Tommie Campbell 1 (65 yds), vs. Detroit, 9/23/12

Game, Opponent

15 times, last by Jakeem Grant (74 yds), @ Miami, 10/9/16

INDIVIDUAL RECORDS: KICKOFF RETURNS

KICKOFF RETURNS

Most Seasons Leading Team

4 Billy Jancik, 1962-67 4 Billy Johnson, 1974-80 4 Carl Roaches, 1980-84

Most Consecutive Seasons Leading Team

Billy Johnson, 1974-77

Career

Bobby Jancik, 1962-67 158 Derrick Mason, 1997-2004 156 150 Carl Roaches, 1980-84 121 Billy Johnson, 1974-80 Marc Mariani, 2010-11, 2016 118 Mel Gray, 1995-97 111

Marc Mariani, 2010

Season 60

53 Darius Reynaud, 2012 53 Mel Gray, 1995 50 Mel Gray, 1996 50 Bobby Wade, 2006 45 Bobby Jancik. 1963 43 Pacman Jones, 2005 42 Mike Archie, 1998 42 Derrick Mason, 2000

Game

Bobby Jancik, vs. Boston, 12/8/63 8 8 Bobby Jancik, @ Oakland, 12/22/63 8 Jason McAddley, vs. Denver, 12/25/04

Game, Opponent

8 Brian Baschnagel, Chicago, 11/6/77 8 Antonio Chatman, @ Green Bay,

7 Bo Roberson, @ Oakland, 12/22/63

7 Glyn Milburn, Denver, 11/26/95 7 David Dunn, @ Cincinnati, 9/24/95

Aveion Cason, @ Detroit, 11/27/08

7 Deji Karim, @ Jacksonville, 10/18/10

7 Michael Walker, vs. Jacksonville, 11/24/19

YARDS GAINED

Career

Bobby Jancik, 1962-67 4,185 3.496 Derrick Mason, 1997-2004 3.276 Carl Roaches, 1980-84 2,902 Billy Johnson, 1974-80 2.838 Marc Mariani, 2010-11, 2016 2,592 Mel Gray, 1995-97

Season

1,530 Marc Mariani, 2010 1,317 Bobby Jancik, 1963 1,240 Darius Reynaud, 2012 1,224 Mel Gray, 1996 Bobby Wade, 2006 1.194 1,183 Mel Gray, 1995 1,132 Derrick Mason, 2000 1,127 Pacman Jones, 2005

Game

240 Bobby Jancik. @ Oakland. 12/22/63 221 Bobby Jancik, vs. Boston, 12/8/63 209 Leon Washington, @ Denver,

Game, Opponent

Brian Baschnagel, Chicago, 11/6/77 185 178 Glyn Milburn, Denver, 11/26/95 168 Deji Karim, @ Jacksonville, 10/18/10 167 LaRod Stephens-Howling, Arizona, 11/29/09

Longest Kickoff Return (All TDs)

Darius Reynaud, vs. Detroit, 9/23/12 105 104 Ken Hall, @ N.Y. Titans, 10/23/60

103 Bob Gresham, @ Cincinnati, 9/23/73

Derrick Mason, @ Cincinnati, 101 11/18/01

100 Marc Mariani (16 yards) & Tommie Campbell (84 yards), vs. Tampa Bay, 11/27/11

98 Marc Mariani, vs. Denver, 10/3/10

97 Carl Roaches, vs. Pittsburgh, 9/18/83

96 Carl Roaches, vs. Cincinnati, 10/4/81

Kickoff Return, Opponent (All TDs) Longest

Josh Huff, @ Philadelphia, 11/23/14 107 102 Jakeem Grant, @ Miami, 9/9/18 101 Eric Metcalf, Cleveland, 12/9/90 100 Art Baker, @ Buffalo, 9/9/62 100 Goldie Sellers, @ Denver, 10/2/66 99 Tremain Mack, @ Cincinnati, 11/14/99 99 LaRod Stephens-Howling, Arizona, 11/29/09

98 Alvis Whitted, Jacksonville, 12/26/99 97

Marc Logan, Miami, 10/1/89

AVERAGE YARDAGE

Career (75 returns) Bobby Jancik, 1962-67

Marc Mariani, 2010-11, 2016 24.1 24.0 Billy Johnson, 1974-80 23.4 Mel Gray, 1995-97 Derrick Mason, 1997-2004 22.4

21.8 Carl Roaches, 1980-84

Season

26.5

31.7 Darius Jennings, 2018 31.3 Ken Hall, 1960 30.3 Bobby Jancik, 1962

INDIVIDUAL RECORDS: KICKOFF RETURNS

TOUCHDOWNS

Career

Billy Johnson, 1974-80 2 2 Carl Roaches, 1980-84

Season 1

18 times, last by A.J. Brown, 2020

Game

1 18 times, last by A.J. Brown, @ Indianapolis, 11/29/20

Game, Opponent

13 times, last by Jakeem Grant, @ Miami, 9/9/18

INDIVIDUAL RECORDS: COMBINED YARDS

Combined Yards = Rushing + Receiving + Interception Returns + Kickoff Returns + Punt Returns + Fumble Returns

Career

- 12,153 Eddie George, 1996-03 (10,009 rushing, 2,144 receiving)
- 11,202 Derrick Mason, 1997-2004 (6,114 rec., 3,496 KO returns, 1,590 PR, 2 rushina)
- 9,985 Chris Johnson, 2008-2013 (7,966 rushing, 2,003 receiving, 17 KO returns)
- 9,292 Earl Campbell, 1978-84 (8,574 rushing, 718 receiving)
- Ernest Givins, 1986-94 (7,935 re-8,704 ceiving, 397 PR, 345 rushing, 27 KO returns)

- Drew Hill, 1985-91 (1 rushing, 7,477 7,500 receiving, 22 KO returns)
- Ken Burrough, 1971-81 (6,907 re-7,421 ceiving, 455 KO returns, 59 rushing)

Season

- 2.690 Derrick Mason, 2000 (1 rushing, 895) receiving, 1,132 kickoff returns, 662 punt returns)
- 2,509 Chris Johnson, 2009 (2,006 rushing, 503 receiving)
- **Derrick Henry**, 2020 (2,027 rush-2,141 ing, 114 receiving)
- 2,043 Billy Cannon, 1961, (948 rushing, 586 receiving, 70 punt returns, 439 kickoff returns)

- 2,004 Derrick Mason, 2001, (1,128 receiving, 748 kick returns, 128 punt returns)
- Earl Campbell, 1980, (1,934 rush-1.981 ing, 47 rec.)
- 1,962 Eddie George, 2000 (1,509 rushing, 453 rec.)

Game

373 Billy Cannon, @ N.Y. Titans, 12/10/61

INDIVIDUAL RECORDS: YARDS FROM SCRIMMAGE

Chris Johnson, 2009 (2,006 rushing,

Derrick Henry, 2020 (2,027 rush-

Earl Campbell, 1980 (1,934 rushing,

Eddie George, 2000 (1,509 rushing,

Scrimmage Yards = Rushing + Receiving

Career

- 12,153 Eddie George, 1996-2003 (10,009 rushing, 2,144 receiving)
- 9,968 Chris Johnson, 2008-2013 (7,966 rushing, 2,003 receiving)
- Earl Campbell, 1978-1984 (8,574 9,292 rushing, 718 receiving)
- 8,280 Ernest Givins, 1986-1994 (345 rushing, 7,935 receiving)
- 7.478 Drew Hill, 1985-1991 (1 rushing, 7,477 receiving)
- Game

Season *2,509

2,141

1,981

1,962

330 Billy Cannon, @ N.Y. Titans, 12/10/61

503 receiving)

47 receiving)

453 receiving)

* Denotes NFL Record

ing, 114 receiving)

- 284 Chris Johnson, vs. Houston, 9/20/09
- 272 Charlie Hennigan, @ Boston, 10/13/61
- 264 Derrick Henry, vs. Houston,
- 10/18/20
- 249 Eddie George, vs. Oakland, 12/9/99
- 245 Haywood Jeffires, @ Kansas City, 12/16/90
- 239 Chris Johnson, vs. Jacksonville, 11/1/09
- 238 Derrick Henry, vs. Jacksonville, 12/6/18

INDIVIDUAL RECORDS: INTERCEPTIONS

Most Seasons Leading Team

- Darryll Lewis, 1991-98 5
- 4 Samari Rolle, 1998-04
- 4 Michael Griffin, 2008, 2010-12
- 3 **Kevin Bvard**. 2017-19
- 3 Jason McCourty, 2011-12, 2014
- 3 Jim Norton, 1960-68

Most Consecutive Seasons Leading Team

Darryll Lewis, 1994-98 5

Career

45 Jim Norton, 1960-68 31 Cris Dishman, 1988-96 30 Freddy Glick, 1961-66

- 27 Tony Banfield, 1960-65
- 27 W.K. Hicks, 1964-69
- 27 Darryll Lewis, 1991-98 26
- Mike Reinfeldt, 1976-83
- 25 Ken Houston, 1967-72
- 25 Michael Griffin, 2007-15
- Zeke Moore, 1967-77 24
- 23 Willie Alexander, 1971-79
- 23 Samari Rolle, 1998-2004

Season

- Freddy Glick, 1963 12
- 12 Mike Reinfeldt, 1979
- 10 Miller Farr, 1967

Game

Nine players, last by Kevin Byard, @ Cleveland, 10/22/17

Game, Opponent

- Bobby Hunt, @ Kansas City, 10/4/64
- 3 8 times, last by Glover Quin, @ Houston, 11/28/10

Consecutive Games Intercepted By

- 5 Pete Jaquess, 1964
- 4 Freddy Glick, 1963
- 4 Jim Norton, 1967
- Miller Farr, 1967

INDIVIDUAL RECORDS: INTERCEPTIONS

- 4 Cris Dishman, 1991, 1993 4 Bo Orlando, 1991
- Michael Griffin, 2010 4

YARDS GAINED

650 Ken Houston, 1967-72 Jim Norton, 1960-68 592 540 Darryll Lewis, 1991-98 W.K. Hicks, 1964-69 457

Season

264 Miller Farr, 1967 220 Ken Houston, 1971 205 Mike Reinfeldt, 1979

Game

- 128 Miller Farr, @ N.Y. Jets, 10/15/67 115 Michael Griffin, vs. Pittsburgh, 12/21/08
- 109 Zach Brown, vs. Jacksonville, 12/30/12

Game, Opponent

- 177 Charlie McNeil, @ San Diego, 9/24/61
- 108 Bobby Hunt, @ Kansas City, 10/4/64

100 Rod Woodson, @ Oakland, 9/29/02

Cortland Finnegan, vs. Houston,

Longest Interception Returns (All TDs)

	9/21/08
98	Pete Jaquess, @ Oakland, 9/19/64
98	Darryll Lewis, @ Chicago, 10/22/95
97	Jordan Babineaux, @ Cleveland,
	10/2/11

95 Willie Alexander, @ Green Bay, 9/25/77

Longest Interception Returns, Opponent

98	Bob Suci, @ Boston, 11/1/63 (TD)
95	Marlon McCree @ Houston

- 12/21/03 (TD) 91 Booker Edgerson, @ Buffalo,
- 11/1/64 (TD) Glen Edwards, Pittsburgh, 9/30/73 86
- (TD) 86 Whitney Mercilus, Houston,
- 12/15/19 85 Adam Archuleta, @ St. Louis,
- 9/25/05 (TD) 82 Rod Woodson, @ Oakland, 9/29/02 (TD)

TOUCHDOWNS

Career

9 Ken Houston, 1967-72 5 Miller Farr, 1967-69 5 Darryll Lewis, 1991-98

Season

4 Ken Houston, 1971

Game

- Zach Brown, vs. Jacksonville, 2 12/30/12 2 Miller Farr, vs. Buffalo, 12/7/68 2 Ken Houston, vs. San Diego,
 - 12/19/71

Game, Opponent

Lemar Parrish, Cincinnati, 12/17/72 2 1 many times, last by Trumaine Johnson, vs. N.Y. Jets, 12/2/18

INDIVIDUAL RECORDS: SACKS

Career

Elvin Bethea, 1968-83 105 74.5 Ray Childress, 1985-95 Jesse Baker, 1979-87 66

Season

Elvin Bethea, 1973 17 15.5 Jesse Baker, 1979 15 William Fuller, 1991 14.5 Jevon Kearse, 1999

Game

- Ed Hussmann, vs. Dallas, 11/4/62
- 4 Ed Hussmann, vs. N.Y. Jets,
 - 11/14/62

- 4 Elvin Bethea, @ San Diego, 10/17/76
- 4 Jesse Baker, vs. Kansas City, 9/16/79
- 4 William Fuller, vs. Pittsburgh, 11/28/93
- 3.5 Jason Jones, vs. Pittsburgh, 12/21/08
- 3 34 times, last by Kyle Vanden Bosch, vs. NY Jets, 12/23/07

Consecutive Games, One or More Sacks

- Curley Culp. 1974-75 8
- 8 Jevon Kearse, 1999
- 7 Sean Jones, 1990
- 6 Jesse Baker, 1979

- 6 Jesse Baker, 1981-82
- 6 Jevon Kearse, 2003
- 5 Harold Landry III, 2019
- 5 Brian Orakpo, 2016
- 5 Sean Jones, 1992
- 5 William Fuller, 1991

Most Games with Two or More Sacks, Career

- 26 Elvin Bethea, 1968-83
- 13 Jesse Baker, 1979-87

10

- 13 Ray Childress, 1985-95
- Sean Jones, 1988-93 12
 - Jevon Kearse, 1999-2003

INDIVIDUAL RECORDS: FUMBLE RETURNS

Opponents' Fumble Returned for TD's, Career

- Keith Bulluck. 2000-09 4
- 3 Doug Cline, 1960-66
- 3 Marcus Robertson, 1991-2000
- 2 Johnny Peacock, 1969-70
- 2 Robert Lyles, 1984-90
- 2 Ray Childress, 1985-95
- 2 Cris Dishman, 1988-96
- 2 Antwan Odom, 2004-07 2
- Jason McCourty, 2009-16
- Wesley Woodyard, 2014-19

Opponents' Fumble Returned for TD's, Season

- Doug Cline, 1961 2
- 2 Marcus Robertson, 1997

2 Antwan Odom, 2005

Opponents' Fumble Returned for TD's, Game

59 times, last by Desmond King II vs. Chicago, 11/8/20

Longest Fumble Return (All TDs)

- C.L. Whittington, @ New Orleans, 96 10/3/76
- 93 Robert Lyles, @ Cincinnati, 10/19/86
- 92 Cortland Finnegan, vs. Jacksonville, 12/17/06

INDIVIDUAL RECORDS: BLOCKED KICKS

Blocked Punts Returned for Touchdowns, Career

2 Cris Dishman, 1988-96

1

Blocked Punts Returned for Touchdowns, Game

13 times, last by Jason McCourty, vs. Indianapolis. 10/30/11

Blocked Field Goals Returned for Touchdowns, Game

1 Mark Johnston, 62 yards (11/26/61 vs. Denver)

1 Tony Banfield, 50 yards (12/9/62 vs. Oak)

 Ken Houston, 71 yards (10/15/67 @ N.Y. Jets)

Donald Mitchell, 69 yards (10/21/01 @ Detroit)

Tye Smith, 63 yards (12/1/19 @ Indianapolis)

Blocked Field Goal, Last Time

1 DaQuan Jones @ Jacksonville, 12/13/20

Blocked Punt, Last time

1 Tim Shaw vs. Pittsburgh, 10/11/12

TEAM RECORDS: GAMES WON & LOST

GAMES WON

Most Consecutive Games Won

13 (Dec. 16, 2007-Nov. 16, 2008) 11 (Oct. 17, 1993-Jan. 2, 1994)

Most Consecutive Games Without Defeat

13 (Dec. 16, 2007-Nov. 16, 2008) 11 (Oct. 13, 1961-Sept. 9, 1962) 11 (Oct. 17, 1993-Jan. 2, 1994)

Most Games Won, Season

13 (1999, 2000, 2008)

12 (1993, 2003)

11 (1962, 1979, 1980, 1991, 2002, 2020)

Most Consecutive Games Won, Season

11 (Oct. 17, 1993-Jan. 2, 1994)

Most Consecutive Games Won, Start of Season

10 (Sept. 7-Nov. 16, 2008) 5 (Sept. 14-Oct. 18, 2020) 3 (Sept. 12-Sept. 26, 1999) 3 (Sept. 1-Sept. 16, 1991)

Most Consecutive Games Won, End of Season

11 (Oct. 17, 1993-Jan. 2, 1994)

Most Consecutive Games Without Defeat, Season

11 (Oct. 17, 1993-Jan. 2, 1994)

Most Consecutive Games w/out Defeat, Start of Season

10 (Sept. 7-Nov. 16, 2008) 5 (Sept. 14-Oct. 18, 2020) 3 (Sept. 12-Sept. 26, 1999) 3 (Sept. 1-Sept. 16, 1991)

Most Consecutive Games w/out Defeat, End of Season

11 (Oct. 17, 1993-Jan. 2, 1994)

Most Home Games Won, Season

8 (1999)

7 (1988, 1991, 1993, 2000, 2003, 2008)

Most Consecutive Home Games Won

12 (Sept. 12, 1999-Nov. 5, 2000) 10 (Oct. 6, 2002-Nov. 16, 2003) 9 (Dec. 6, 1987-Nov. 20, 1988) 9 (Nov. 26, 1990-Nov. 17, 1991)

Most Consecutive Home Games Without Defeat

12 (Sept. 12, 1999-Nov. 5, 2000) 10 (Oct. 6, 2002-Nov. 16, 2003) 9 (Dec. 6, 1987-Nov. 20, 1988) 9 (Nov. 26, 1990-Nov. 17, 1991)

Most Road Games Won, Season

6 (1996, 2000, 2008, 2020)

Most Consecutive Road Games Won

8 (Dec. 16, 2007-Nov. 27, 2008) 5 (Dec. 1, 2019-Sept. 27, 2020) 5 (Nov. 19, 2006-Sept. 24, 2007) 5 (Oct. 17-Dec. 25, 1993) 5 (Oct. 29, 1961-Sept. 9, 1962)

Most Consecutive Road Games Without

8 (Dec. 16, 2007-Nov. 27, 2008) 6 (Oct. 13, 1961-Sept. 9, 1962)

Most Shutout Games Won or Tied, Season

(@ Cincinnati, 9/23/79)

2 (1966, 1977, 1993)

Defeat

30-27

19-16

Overtime Wins, Regular Season

27-24 (vs. N.Y. Jets, 10/28/79) 23-20 (vs. Pittsburgh, 12/2/84) (@ Indianapolis, 9/4/88) 17-14 (vs. Dallas, 11/10/91) 26-23 23-20 (vs. Kansas City, 9/20/92) (@ Cincinnati, 10/6/96) 30-27 (vs. Oakland, 8/31/97) 24-21 (vs. Kansas City, 9/10/00) 17-14 31-28 (vs. Tampa Bay, 10/14/01)

32-29 (@ N.Y. Giants, 12/1/02) 26-20 (@ Houston, 12/10/06)

(vs. Green Bay, 11/2/08)

27-24 (vs. Miami, 12/20/09)

44-41 (vs. Detroit, 9/23/12)

34-28 (@ New Orleans, 11/8/15)

12-9 (@ Cleveland, 10/22/17)

26-23 (vs. Philadelphia, 9/30/18)

42-36 (vs. Houston, 10/18/20)

30-24 (@ Baltimore, 11/22/20)

GAMES LOST

Most Consecutive Games Lost

18 (Oct. 9, 1972-Oct. 28, 1973)

Most Consecutive Games Without a Victory

18 (Oct. 9, 1972-Oct. 28, 1973)

Most Games Lost, Season

14 (1983, 1994, 2014)

Most Consecutive Games Lost, Season

11 (Oct. 9-Dec. 17, 1972)

Most Consecutive Games Lost, Start of Season

10 (Sept. 4-Nov. 6, 1983)

Most Consecutive Games Lost, End of Season

11 (Oct. 9-Dec. 17, 1972)

Most Consecutive Games Without Victory, Season

11 (Oct. 9-Dec. 17, 1972)

Most Consecutive Games Without Victory, Start of Season

10 (Sept. 4-Nov. 6, 1983)

Most Consecutive Games Without Victory, End of Season

11 (Oct. 9-Dec. 17, 1972)

Most Consecutive Home Games Lost

13 (Oct. 9, 1972-Dec. 16, 1973)

Most Consecutive Home Games Without Victory

13 (Oct. 9, 1972-Dec. 16, 1973)

TEAM RECORDS: GAMES WON & LOST

Most Consecutive Road Games Lost

(Sept. 27, 1981-Nov. 4, 1984)

Most Consecutive Road Games Without Victory

23 (Sept. 27, 1981-Nov. 4, 1984)

Most Shutout Games Lost or Tied, Season

2 (1972, 1985)

TIE GAMES

Ties

31-31 (@ Boston, 10/13/61)

28-28 (@ N.Y. Jets, 10/15/67)

31-31 (vs. Cincinnati, 11/9/69)

20-20 (@ Denver, 11/16/69)

31-31 (@ San Diego, 10/25/70)

13-13 (vs. New Orleans, 10/3/71)

Most Tie Games, Season

2 (1969)

TEAM RECORDS: SCORING

Most Points, Season

513 (1961) 491 (2020)

491 (2020

435 (2003)

424 (1988)

Fewest Points, Season

136 (1982, nine games)

199 (1967)

Most Points, Game

58 (vs. Cleveland, 12/9/90)

56 (vs. N.Y. Titans, 10/14/62)

55 (vs. Oakland, 9/9/61)

55 (at Denver, 11/5/61

49 (vs. San Diego, 12/19/71)

49 (at Oakland, 12/22/63)

49 (vs. N.Y. Titans, 11/19/61)

48 (vs. Cincinnati, 10/14/90)

48 (at N.Y. Titans, 12/10/61)

48 (at Green Bay, 10/11/04)

Most Points, Both Teams, Game

101 (Oakland 52, Oilers 49, @ Oakland,

12/22/63)

88 (Buffalo 47, Oilers 41, @ Houston,

9/24/89)

Fewest Points, Game

0 (21 times, last at Denver, 10/13/19)

Fewest Points, Both Teams, Game

6 (Oilers 6, Pittsburgh 0, @ Houston,

12/4/80)

Most Points, Shutout Victory, Game

55 (Oilers vs. Oakland, 9/9/61)

Fewest Points, Shutout Victory, Game

6 (Oilers vs. Pittsburgh, 12/4/80)

Largest Margin of Victory, Game

55 (Oilers 55, Oakland 0, @ Houston,

9/9/61)

Largest Margin of Defeat, Game

59 (Titans 0 at New England 59,

10/18/09)

54 (Oilers 7 at Cincinnati 61, 12/17/89)

Smallest Margin of Victory, Game

1 (14 times, last Titans 31, Vikings 30, @ Min., 9/27/20)

Smallest Margin of Defeat, Game

1 (22 times, last Titans 19 @ Chargers 20, 10/21/18)

Most Points Overcome to Win Game

24 (at Cincinnati, 9/23/79)

23 (at New England, 11/12/78)

21 (at Atlanta, 11/23/03)

21 (vs. N.Y. Giants, 11/26/06)

Most Points, One Half

45 (vs. Cleveland, 12/9/90)

Most Points, First Quarter

24 (@ Indianapolis, 12/5/04)

21 (vs. Green Bay, 11/13/16)

21 (@ Tampa Bay, 9/13/15)

21 (vs. Houston, 12/19/10)

21 (@ Detroit, 11/27/08)

21 (vs. St. Louis, 10/31/99)

Most Points, Second Quarter

31 (vs. Cleveland, 12/9/90)

28 (vs. Cincinnati, 11/18/79)

Most Points, Third Quarter

28 (vs. Jacksonville, 11/24/19)

28 (vs. San Diego, 12/19/71)

28 (vs. Kansas City, 10/24/65)

Most Points, Fourth Quarter

27 (vs. Philadelphia, 10/24/10)

24 (vs. Denver. 11/26/61)

24 (vs. N.Y. Giants, 11/26/06)

24 (vs. Buffalo, 11/15/09)

Most Consecutive Games Scoring

160 (Nov. 14, 1999 - Dec. 21, 2008)

155 (Dec. 3, 1989 – Oct. 31, 1999)

121 (1977-85)

TOUCHDOWNS

Most Touchdowns, Season

66 (1961)

Fewest Touchdowns, Season

18 (1967)

Most Touchdowns, Game

(Oilers vs. N.Y. Titans, 10/14/62;

Oilers vs. Clev., 12/9/90)

Most Touchdowns, Both Teams, Game

(Oilers 7, Oakland 7, @ Oakland, 12/22/63)

POINTS AFTER TOUCHDOWN

Most PATs, Season

14

65 (1961)

Most PATs. Game

8 (Oilers vs. N.Y. Titans, 10/14/62)

7 (four times, last vs. Cleveland,

12/9/90)

Most PATs, Both Teams, Game

14 (Oilers 7, Oakland 7, @ Oakland,

12/22/63)

TWO-POINT CONVERSIONS

Most Two-Point Conversions, Season

4 (2020)

4 (1994)

Most Two-Point Conversions, Opponent, Season

4 (1999)

4 (1998)

Most Two-Point Conversions, Game

2 (vs. N.Y. Jets, 9/10/06)

1 (32 times, last vs. Detroit, 12/20/20)

Most Two-Point Conversions, Opponent, Game

3 (@ Pittsburgh, 11/1/98)

Most Two-Point Conversion Attempts, Season

7 (2020)

7 (1994)

Most Two-Point Conversion Attempts, Opp., Season

8 (2020)

6 (1999)

TEAM RECORDS: SCORING

FIELD GOALS

Most Field Goals Attempted, Season

(2017)40 (1969)39 (2007)38 (1996)37 (1989)

Most Field Goals Attempted, Game

(at Houston, 10/21/07) 8 6 (five times, last @ Minnesota, 9/27/20)

Most Field Goals Attempted, Both Teams, Game

10 (Buffalo 7, @ Oilers 3, 12/5/65) 9 (Tennessee 6, @ New England 3, 10/5/03)

9 (Washington 6, @ Tennessee 3, 11/21/10)

11/24/13)

9 (Tennessee 3, @ San Francisco 6, 12/17/17)

(Tennessee 3, @ Oakland 6,

(Detroit 4. @ Tennessee 5, 9/23/12)

Most Field Goals, Season

36 (1998)(2017)35 35 (2007)32 (1996)

9

9

29 (1993, 2008, 2011)

Fewest Field Goals, Season

8 (2019)8 (1968)

Most Field Goals, Game

8 (@ Houston, 10/21/07) 6 (@ Minnesota, 9/27/20) 5 (vs. Miami. 9/28/69: @Philadelphia. 12/3/00)

Most Field Goals, Both Teams, Game

9 (Tennessee 3, @ San Francisco 6, 12/17/17)

8 (Tennessee 3, @ Buffalo 5, 12/24/06)

8 (Tennessee 8, @ Houston 0, 10/21/07)

8 (Indianapolis 3, @ Tennessee 5, 10/16/17

7 (19 times, last Tennessee 6, @ Minnesota 1, 9/27/20)

TEAM RECORDS: FIRST DOWNS

Most First Downs, Season

381 (2020)376 (1990)

Fewest First Downs, Season

138 (1982, nine games) 199 (1976)

Most First Downs, Game

(vs. Cleveland, 12/9/90)

Fewest First Downs, Game

4 (at Cleveland, 10/21/73) 5 (vs. Jacksonville, 12/17/06)

Most First Downs, Both Teams, Game

(Tennessee 21, Detroit 36, @ Tennessee, 9/23/12, OT)

(Tennessee 31, Houston 25, @ Ten-56 nessee, 10/18/20, OT)

56 (Tennessee 32, Arizona 24, @ Tennessee, 12/15/13, OT)

56 (Houston 33, Buffalo 23, @ Houston, 9/24/89, OT)

55 (Three times, last Tennessee 28, Detroit 27, @ Tennessee, 12/20/20)

Most First Downs Rushing, Season

155 (1980)

Fewest First Downs Rushing, Season

52 (1982, nine games)

62 (1971)

Most First Downs Rushing, Game

(three times, last @ Houston, 17 1/3/21)

Fewest First Downs Rushing, Game

(six times, last @ Denver, 10/13/19)

Most First Downs Passing, Season

251 (1990)

Fewest First Downs Passing, Season

81 (1982, nine games)

86 (1967)

Most First Downs Passing, Game

(@ Oakland, 12/19/04)

Fewest First Downs Passing, Game

(twice, last @ Buffalo, 11/10/85)

Most First Downs By Penalty, Season

37 (2015)36 (2020)36 (2019)36 (2017)36 (2013)32 (2016)30 (1989)

Fewest First Downs By Penalty, Season

5 (1982, nine games)

10 (1967)

Most First Downs By Penalty, Game

7 (vs. Indianapolis, 11/12/20)

7 (@ Atlanta, 9/9/90)

TEAM RECORDS: NET YARDS GAINED

Most Yards Gained, Season

6.343 (2020)6,288 (1961)

6,222

(1990)**Fewest Yards Gained, Season**

2,373 (1982, nine games) 3,191 (1972)

Most Yards Gained, Game

607 (vs. Houston, 10/18/20, overtime) (vs. Dallas, 11/10/91, overtime) 583

Fewest Yards Gained, Game

81 (vs. Dallas, 11/24/74)

TEAM RECORDS: RUSHING

Most Rushing Attempts, Season

616 (1979) 605 (1978)

Fewest Rushing Attempts, Season

225 (1982, nine games)

324 (1965)

Most Rushing Attempts, Game

56 (vs. San Diego, 9/28/75) 55 (vs. Oakland, 9/9/61)

Fewest Rushing Attempts, Game

7 (vs. N.Y. Giants, 12/8/85) 9 (vs. Cincinnati, 10/24/76) 10 (@ San Diego, 9/16/12)

Most Yards Gained Rushing, Season

2,690 (2020) 2,635 (1980) 2,592 (2009) 2,571 (1979)

Fewest Yards Gained Rushing, Season

799 (1982, nine games)

1,106 (1971)

Most Yards Gained Rushing, Game

332 (@ Kansas City, 10/19/08) 305 (vs. Jacksonville, 11/1/09) 296 (vs. Kansas City, 11/27/77) 292 (@ Detroit, 11/27/08)

Fewest Yards Gained Rushing, Game

19 (twice, last vs. San Diego, 12/12/65)

Highest Average Gain Rushing, Season

5.2 (2009) 5.2 (2020) 5.0 (2019) 4.7 (2006)

4.6 (three times, last in 2016)

Most Touchdowns Rushing, Season

26 (2020) 26 (1988)

Fewest Touchdowns Rushing, Season

(1982, nine games)

6 (2014) 6 (1976)

5

Most Touchdowns Rushing, Game

(vs. L.A. Chargers, 9/18/60)

Fewest Touchdowns Rushing, Game

0 (many times, last vs. Chicago, 11/8/20)

TEAM RECORDS: PASSING

Most Passes Attempted, Season

667 (1991)

Fewest Passes Attempted, Season

287 (1982, nine games) 333 (1967)

Most Passes Attempted, Game

68 (@ Buffalo, 11/1/64 — 37 completed)

61 (vs. Oakland, 11/7/65 — 27 com-

pleted)

61 (@ Oakland, 12/19/04 — 40 completed)

Fewest Passes Attempted, Game

6 (vs. Cincinnati, 10/4/81)

Most Passes Attempted, Both Teams

98 (Titans 61, Oakland 37, @ Oakland, 12/19/04)

97 (Oilers 44, Denver 53, @ Houston, 12/2/62)

97 (Titans 42, Detroit 55, @ Tennessee, 9/23/12)

Most Passes Completed, Season

411 (1991)

Fewest Passes Completed, Season

144 (1967)

Most Passes Completed, Game

41 (vs. Dallas, 11/10/91 — overtime)

Fewest Passes Completed, Game

1 (vs. Cincinnati, 10/4/81)

Most Yards Gained Passing, Season

4,805 (1990)

Fewest Yards Gained Passing, Season

1,381 (1967)

Most Yards Gained Passing, Game

527 (@ Kansas City, 12/16/90)

Fewest Yards Gained Passing, Game

(@ New England, 10/18/09)

Most Times Sacked, Season

65 (1994) 58 (1985)

Fewest Times Sacked, Season

11 (1962) 12 (2008)

Most Times Sacked, Game

12 (vs. Dallas, 9/29/85)

Most Times Sacked, Both Teams, Game

14 (Oilers 12, Dallas 2, @ Houston, 9/29/85)

Most Touchdowns Passing, Season

48 (1961)

Fewest Touchdowns Passing, Season

9 (2007)

Most Touchdowns Passing, Game

(twice, last vs. N.Y. Titans, 10/14/62)

Most Touchdowns Passing, Both Teams, Game

11 (Oilers 5, Oakland 6, @ Oakland,

12/22/63)

Most Passes Had Intercepted, Season

48 (1962)*

Fewest Passes Had Intercepted, Season

7 (2020) 8 (2019) 9 (2003, 2008) 10 (1998)

Most Passes Had Intercepted, Game

6 (six times, last @ Cleveland, 11/30/86)

* Denotes League Record

TEAM RECORDS: PUNTING

Most Punts, Season

100 (1976) 96 (1994) 93 (1979)

Fewest Punts. Season

34 (1990)

Most Punts, Game

11 (three times, last @ Pittsburgh, 12/3/95)

Fewest Punts, Game

0 (five times, last vs. Cincinnati, 10/27/91)

Highest Average Distance, Punting, Season

49.7 (2017) 47.4 (2015) 47.2 (1998)

47.1 (2019) 46.8 (2014)

46.4 (2018)

45.3 (1993)

TEAM RECORDS: PUNTING

45.2 (1992)Highest Net Average, Punting, Season 40.1 (2020)44.6 39.4 (2017)(2012)Highest Average Distance, Punting, Game 43.1 (2019)394 (2011)60.5 (vs. Pittsburgh, 10/25/20) 417 (2018)39 2 (1998)59.2 (vs. Buffalo, 12/27/92) 40.8 (2014)39.2 (2013)40.3 (2015)

TEAM RECORDS: PUNT RETURNS & KICKOFF RETURNS

PUNT RETURNS

Most Punt Returns, Season

53 (2000)52 (1968)

Fewest Punt Returns, Season

15 (1960)

Most Punt Returns, Game

(vs. Tampa Bay, 9/12/76) 10

Most Yards, Punt Returns, Season

(2000)671 620 (1975)

Fewest Yards, Punt Returns, Season

104 (1982, 9 games)

118 (1961)

Highest Average, Punt Returns, Season

15.3 (2012)15.0 (1977)

Most Touchdowns, Punt Returns, Season

(1975, 2006 and 2012) 3

Most Touchdowns, Punt Returns, Game

(vs. Jacksonville, 12/30/12) 2 (19 times, last vs. Detroit, 9/23/12)

KICKOFF RETURNS

Most Kickoff Returns, Season

83 (1983)

Fewest Kickoff Returns, Season

23 (2018)28 (2017)30 (2019)31 (1993)32 (2011)33 (2016)33 (2015)

Most Kickoff Returns, Game

10 (twice, last at Cincinnati, 12/17/89)

Most Yards, Kickoff Returns, Season

1,835 (2006) (1981) 1,721

Fewest Yards, Kickoff Returns, Season

589 (1993)618 (2017)629 (2016)(2019)638 680 (2015)737 (2018)767 (2020)

Highest Average, Kickoff Returns, Season

32.0 (2018)*26.1 (2000)26.0 (2011)25.9 (1962)

Most Touchdowns, Kickoff Returns, Season

(three times, last in 1983)

Most Touchdowns, Kickoff Returns, Game

(18 times, last @ Indianapolis, 1 11/29/20)

TEAM RECORDS: FUMBLES

Most Fumbles, Season

42 (1994)41 (1985)

Fewest Fumbles, Season

10 (2017)

14 (1982, nine games)

15 (2020)

(1962, 1999, 2011 and 2016) 17

Most Fumbles, Game

(@ Pittsburgh, 12/9/73) 8

Most Fumbles Lost, Season

25 (1994)

Fewest Fumbles Lost, Season

(2020)(2018)6

7 (1967, 2006 and 2016) 8 (2008, 2011 and 2017)

Most Fumbles Lost, Game

(twice, last vs. Philadelphia, 12/2/91) 5

Most Opponents' Fumbles Recovered, Season

28 (1977)

Most Opponents' Fumbles Recovered, Game

(@ Kansas City, 10/12/69)

Fewest Opponents' Fumbles Recovered, Season

(2014)5 (2012)

6 (2016 and 2018)

7 (2009)

8 (five times, last in 2020)

TEAM RECORDS: BLOCKED KICKS

Most Blocked Field Goals, Season

(1961)

Most Blocked Field Goals, Game

2 (at Indianapolis, 12/1/19) 2 (at Baltimore, 12/14/97)

2 (at Cleveland, 9/13/81) 2 (vs. Denver, 11/26/61)

Most Blocked Extra Points, Season 3

(1975)

Most Blocked Extra Points, Game

(at Cincinnati, 12/23/90) 2 (vs. Miami, 11/16/75)

Most Blocked Punts, Season

3 (1988)

Most Blocked Punts, Game

(at Pittsburgh, 10/16/88) 2

(at Philadelphia, 10/2/88)

TEAM RECORDS: PENALTIES

Fewest Penalties, Season (any)

(1982, nine games)

58 (1963)

Fewest Penalties. 16-Game Season

(2018)84 (1983)

Most Penalties, Season

148 (1989)

Fewest Penalties, Game

(vs. Jacksonville, 12/24/11)

0 (@ Cincinnati, 10/29/72) Λ (@ Buffalo, 11/1/64)

n (vs. Kansas City, 10/27/63) n (vs. Oakland, 12/9/62)

Most Penalties, Game

18 (@ Jacksonville, 1/1/06)

Fewest Yards Penalized, Season (any)

424 (1982, nine games)

Fewest Yards Penalized, 16-Game Season

727 (2018) 773 (2007)

Most Yards Penalized, Season

1,150 (twice, last in 1988)

Most Yards Penalized, Game

(vs. Baltimore, 10/10/99)

TEAM RECORDS: DEFENSE

SCORING

Fewest Points Allowed, Season

191 (2000)199 (1967)226 (1975)

Most Points Allowed, Season

471 (2012)460 (1983)447 (1973)

Fewest Points Allowed, Game

(16 times, last at N.Y. Giants, 12/16/18)

Most Points Allowed, Game

(twice, last @ Cincinnati, 12/17/89)

Fewest Touchdowns Allowed, Season

18 (1967)

Most Touchdowns Allowed, Season

55 (2012)55 (2020)53 (1983)

FIRST DOWNS

Fewest First Downs Allowed, Season

(1969)

Most First Downs Allowed, Season

391 (2020)358 (2012)357 (2014)356 (1985)356 (2010)

Most First Downs Allowed, Game (since 1991)

39 (@ Denver, 12/8/13) 36 (vs. Detroit, 9/23/12) 34 (@ Cincinnati, 12/4/97) 33 (@ Houston, 10/1/17)

Fewest First Downs Allowed, Rushing, Season

62 (2000)

Most First Downs Allowed, Rushing, Season

147 (1972) Fewest First Downs Allowed, Passing, Season

89 (1976)

Most First Downs Allowed, Passing, Season

247 (2020)231 (2017)227 (2016)214 (2010)213 (2019)

Fewest First Downs Allowed, Penalty, Season

13 (twice, last in 1969)

Most First Downs Allowed, Penalty, Season

(1985)

NET YARDS

Fewest Yards Allowed, Season

3,375 (1968)

Most Yards Allowed, Season

6.372 (2020)6,155 (1985)

Fewest Yards Allowed, Game

(vs. Denver, 9/3/66)

Most Yards Allowed, Game

619 (@ New England, 10/18/09)

584 (@ Cincinnati, 12/17/89) 583 (vs. Detroit, OT, 9/23/12)

Fewest Total Plays Allowed, Season

610 (1982, nine games)

840 (1970)

Most Total Plays Allowed, Season

(2010)1.139 1,099 (2014)1,091 (1985)

Fewest Total Plays Allowed, Game

36 (vs. Denver, 9/3/66)

Most Total Plays Allowed, Game

(vs. Detroit, OT, 9/23/12) 92 91

(@ Philadelphia, 11/19/06)

91 (@ Denver, 12/8/13)

(@ Cleveland, 10/2/11) 87

86 (vs. Washington, 11/21/10) 85 (three times, last @ Cleveland, 11/30/86, OT)

RUSHING

Fewest Yards Allowed, Rushing, Season 1,027 (1960)

Most Yards Allowed, Rushing, Season

2,814 (1985)

Fewest Yards Allowed, Rushing, Game -14 (@ Boston, 11/25/60) 4 (vs. Buffalo, 11/23/97)

Most Yards Allowed, Rushing, Game (@ Dallas Texans, 10/1/61) 398

(vs. Kansas City, 10/24/65) 302

Fewest Touchdowns Allowed, Rushing, Season

5 (1996 and 2017)

Most Touchdowns Allowed, Rushing, Season

(1984)

27

Fewest Attempts Allowed, Rushing, Season

(1982, nine games) 298 356 (2016)362 (1962)

Most Attempts Allowed, Rushing, Season

596 (1984)

Fewest Attempts Allowed, Rushing, Game

9 (vs. Denver, 12/11/16) 10 (@ Indianapolis, 12/30/07) (vs. Miami, 10/1/89) 11

Most Attempts Allowed, Rushing, Game

(@ Dallas Texans, 10/1/61)

PASSING

Fewest Net Yards Allowed, Passing, Season 1,671 (1968)

Most Net Yards Allowed, Passing, Season

4,439 (2020)

4,307 (2016)

4,139 (2009)

4,084 (2001)

3 1	M	D	Б	۲ſ	מו	П	S:	П	Б	Б	Б	N	G	5
-1			, 7		- 3 6		- п		, 7		-			

			M KELUKUS: DEFENSE		
Fewest Net Yards Allow	ed. Passing. Game	51	(1979)	Highest A	Average Allowed, Punt Returns,
-52 (vs. Cincinnat		0.	(1010)	Season	
-16 (vs. Chicago,		Fewest S	acks, Season	13.9	(2002)
, ,	,	19	(2020)	13.6	(1961)
Most Net Yards Allowed	, Passing, Game	21	(1966)		(',
442 (vs. Detroit, C			,	Most Tou	chdowns Allowed, Punt Returns,
433 (vs. Kansas 0	City, 11/10/19)	Most Sad	ks, Game	Season	· ·
	and, 10/18/09)	9	vs. N.Y. Titans, 10/14/62	3	(2002)
425 (@ Indianapo	lis, 12/5/04)	9	vs. Cincinnati, 10/31/71	2	(1962, 1965 and 2016)
407 (@ Oakland,	12/22/63)	8	at Arizona, 12/10/17		
405 (vs. Buffalo, 1	0/11/64)	8	at Indianapolis, 11/26/17	k	(ICKOFF RETURNS
		8	at San Diego, 10/17/76	•	MOROTT RETORNO
Fewest Touchdowns All	owed, Passing,	8	at Buffalo, 11/10/85	Fewest O	pponent Kickoff Returns, Season
Season		8	at Cincinnati, 9/12/82	21	(2016)
10 (1967, 2000)				22	(2015)
			INTERCEPTIONS	25	(2018)
Most Touchdowns Allov	ved, Passing, Season			26	(1982, nine games)
36 (2020)		Most Inte	erceptions, Season	30	(2011)
35 (1966)		36	(1963)	31	(2014)
Farrant Attamenta Allares	d Dansing Consen		,	32	(1970, 1986, 2017)
Fewest Attempts Allowe		Fewest II	nterceptions, Season		,
284 (1982, nine gas) 324 (1972)	ames)	3	(1982, nine games)*	Most Opp	oonent Kickoff Returns, Season
324 (1972)		6	(1972)	81	(2003)
Most Attempts Allewed	Dessing Cassen			78	(1995, 1996)
Most Attempts Allowed, 635 (2016)	rassing, season	Most Inte	erceptions, Game	76	(1999, 2000)
630 (2020)		6	(six times, last vs. Atlanta, 12/5/93)	74	(2002)
625 (2010)				71	(1990, 1997, 2009)
605 (2017)		Most Inte	erceptions, Both Teams, Game		
604 (2009)		13	(Oilers 5, Denver 8, @ Houston,	Fewest Y	ards Allowed, Kickoff Returns,
598 (2019)			12/2/62)	Season	
591 (2011)				462	(2016)
(2011)			ds Returning Interceptions, Season	564	(1982, nine games)
Fewest Attempts Allowe	d Passing Game	676	(1962)	599	(2015)
11 (@ Pittsburgh				680	(2011)
ii (@ i iiiobaigi	, 0/11/00/		ds Returning Interceptions, Game	695	(1986)
Most Attempts Allowed,	Passing Game	245	(@ N.Y. Jets, 10/15/67)		
61 (@ Cleveland					ds Allowed, Kickoff Returns, Season
59 (@ Denver, 1			s, Returning Interceptions, Season	1,714	(2009)
57 (@ Pittsburgh	,	7	(1967)	1,675	(1996)
(@ : :::: :: 9:	,,			1,596	(1999)
Fewest Completions All	owed, Season		s, Returning Interceptions, Game	1,587	(2000)
158 (1968)	,	3	(vs. San Diego, 12/19/71)	1,528	(1997)
,				L avvaat A	versus Allewed Kickeff Deturns
Most Completions Allov	ved, Season		PUNT RETURNS		verage Allowed, Kickoff Returns,
423 (2020)				Season	(1992)
410 (2010)		Fewest C	pponent Punt Returns, Season	15.7	(1992)
404 (2009)		20	(2020)	Highest A	Average Allowed, Kickoff Returns,
388 (2016)		20	(1961)	Season	werage Allowed, Nickoli Neturis,
386 (2019)		23	(1990)	27.8	(2018)
374 (2012)				27.6	(2014)
369 (2011)			ponent Punt Returns, Season	27.0	(2014)
369 (2017)		64	(1979)	26.1	(2012)
		60	(twice, last in 1976)	25.0	(2008)
Fewest Completions All	•	l _		24.9	(1985, 2001)
2 (vs. Denver, 9	0/3/66)		ards Allowed, Punt Returns, Season	2-7.0	(.555, 255.)
		144	(2005)	Most Tou	chdowns Allowed, Kickoff Returns,
Most Completions Allov		160	(2000)	Season	cc.moralou, monon notalilo,
43 (vs. Detroit, C	,	171	(2020)	2	(1966, 1999)
40 (@ Cleveland		186	(1990)	_	·/
39 (@ Denver, 1					DUNTING
()	and, 10/18/09)		ds Allowed, Punt Returns, Season		PUNTING
37 (@ Indianapo	,	748	(1979)		. =
36 (six times, las	t vs. Chicago, 11/8/20)	668	(1976)		its Forced, Season
			Alleren I.B. (B)	105	(2000)
240	κe		verage Allowed, Punt Returns,	96	(1976)
SAC	NO	Season	(2005)	F 1 -	unto Forest Conserv
Marat Oraba O		4.5	(2005)		unts Forced, Season
Most Sacks, Season		5.3	(1969)	38	(1982, 9 games)
55 (2000)				45 56	(2020)
		I .		56	(1964, 1989)
54 (1999) 52 (1993)					

TEAM RECORDS: DEFENSE

Most Punts Forced, Game

11 (five times, last vs. Pittsburgh, 11/6/94)

Fewest Punts Forced, Game

5 times (11/12/78 at New England; 11/5/95 at Cleveland; 12/5/04 at Indianapolis; 9/26/10 at N.Y. Giants; 12/27/20 at Green Bay)

Lowest Punting Average Allowed (Gross), Season

37.1 (1960)

* Denotes League Record

ALL-TIME TWO-POINT CONVERSIONS

TITANS

4004 Ollans, 4.7	В.	0.0 Daga 4.7	40/44/00 Duf	Dahami Halaamin amus
1994 Oilers: 4-7 9/4/94 vs. Ind	Bucky Richardson to Reggie Brown	un 0-0, Pass 4-7 Good	12/14/03 vs. Buf	Robert Holcombe run Good
3/4/34 VS. IIIU	Bucky Richardson to Haywood Jeffr		2004 Titans: 1-2	Pass 0-1, Run 1-1
10/13/94 vs. Cle	Billy Joe Tolliver to Haywood Jeffrie		9/26/04 vs. Jax	Steve McNair to Derrick Mason NG
12/11/94 vs. Sea	Billy Joe Tolliver to Haywood Jeffrie		11/21/04 vs. Jax	Steve McNair run Good
	Billy Joe Tolliver to Todd McNair	NG		
12/18/94 vs. KC	Billy Joe Tolliver to Webster Slaught	ter NG	2005 Titans: 0-1	Pass 0-1, Run 0-0
12/24/94 vs. NYJ	Bucky Richardson to Haywood Jeffr	ries Good	10/30/05 vs. Oak	Steve McNair to Chris Brown NG
1995 Oilers: 2-5		Run 2-3, Pass 0-2	2006 Titans: 3-3	Run 2-2, Pass 1-1
10/8/95 vs. Min	Rodney Thomas run	Good	9/10/06 vs. NYJ	Travis Henry run Good
10/22/95 vs. Chi	Chris Chandler run	Good	40/4/00 Dal	Kerry Collins pass to Drew Bennett Good
11/12/95 vs. Cin 11/19/95 vs. KC	Will Furrer to Haywood Jeffires Rich Camarillo to Bruce Matthews	NG NG	10/1/06 vs. Dal	Vince Young run Good
11/19/95 vs. KC 12/24/95 vs. Buf	Rich Camarillo to Bruce Matthews Rodney Thomas run	NG NG	2007 Titans: 0-0	No Attempts
12/24/33 VS. Dui	Rouney momas run	NG	None	NO Attempts
1996 Oilers: 0-0		No Attempts	140110	
None			2008 Titans: 1-1	Run 0-0, Pass 1-1
			10/27/08 vs. Ind	Kerry Collins pass to Ahmard Hall Good
1997 Oilers: 2-4	R	un 1-3, Pass 1-1		
8/31/97 vs. Oak	Eddie George Run	Good	2009 Titans: 1-2	Run 1-1, Pass 0-1
9/28/97 vs. Pitt	Steve McNair to Frank Wycheck	Good	10/4/09 at Jax	Kerry Collins pass to Nate Washington NG
11/16/97 vs. Jax	Rodney Thomas run	NG		Chris Johnson run Good
12/14/97 vs. Bal	Steve McNair run	NG	0040 Titana 4 0	D 0.0. D 4.0.
1998 Oilers: 1-4	D.	ass 0-0, Run 1-4	2010 Titans: 1-2 9/19/10 vs. Pit	Run 0-0, Pass 1-2 Kerry Collins pass to Kenny Britt Good
9/27/98 vs. Jax	Eddie George run	NG	10/31/10 at SD	Vince Young pass incomplete to Chris Johnson NG
10/11/98 vs. Bal	Eddie George run	NG	10/31/10 at 0D	vince roung pass incomplete to offins soffinsoff. TVO
11/29/98 vs. Sea	Eddie George run	NG	2011 Titans: 0-0	No Attempts
12/20/98 vs. GB	Eddie George run	Good	None	
	J			
4000 ====				
1999 Titans: 1-3		ass 1-1, Run 0-2	2012 Titans: 1-1	Run 0-0, Pass 1-1
10/3/99 vs. SF	Eddie George run	NG	2012 Titans: 1-1 11/4/12 vs. Chi	Run 0-0, Pass 1-1 Matt Hasselbeck pass to Kenny Britt Good
10/3/99 vs. SF 11/28/99 vs. Cle	Eddie George run Frank Wycheck run	NG NG	11/4/12 vs. Chi	Matt Hasselbeck pass to Kenny Britt Good
10/3/99 vs. SF	Eddie George run	NG	11/4/12 vs. Chi 2013 Titans: 0-0	•
10/3/99 vs. SF 11/28/99 vs. Cle 12/5/99 vs. Bal	Eddie George run Frank Wycheck run	NG NG Good	11/4/12 vs. Chi	Matt Hasselbeck pass to Kenny Britt Good
10/3/99 vs. SF 11/28/99 vs. Cle	Eddie George run Frank Wycheck run	NG NG	11/4/12 vs. Chi 2013 Titans: 0-0	Matt Hasselbeck pass to Kenny Britt Good No Attempts
10/3/99 vs. SF 11/28/99 vs. Cle 12/5/99 vs. Bal 2000 Titans: 0-0	Eddie George run Frank Wycheck run	NG NG Good	11/4/12 vs. Chi 2013 Titans: 0-0 None	Matt Hasselbeck pass to Kenny Britt Good
10/3/99 vs. SF 11/28/99 vs. Cle 12/5/99 vs. Bal 2000 Titans: 0-0	Eddie George run Frank Wycheck run Steve McNair to Jackie Harris	NG NG Good	11/4/12 vs. Chi 2013 Titans: 0-0 None 2014 Titans: 0-1 10/26/14 vs.Hou	Matt Hasselbeck pass to Kenny Britt Good No Attempts Run 0-1, Pass 0-0 Leon Washington run NG
10/3/99 vs. SF 11/28/99 vs. Cle 12/5/99 vs. Bal 2000 Titans: 0-0 None 2001 Titans: 3-4 10/14/01 vs. TB	Eddie George run Frank Wycheck run Steve McNair to Jackie Harris Pa Steve McNair to Kevin Dyson	NG NG Good No Attempts ass 3-4, Run 0-0 Good	11/4/12 vs. Chi 2013 Titans: 0-0 None 2014 Titans: 0-1 10/26/14 vs.Hou 2015 Titans: 3-5	Matt Hasselbeck pass to Kenny Britt Good No Attempts Run 0-1, Pass 0-0 Leon Washington run NG Run 0-1, Pass 3-4
10/3/99 vs. SF 11/28/99 vs. Cle 12/5/99 vs. Bal 2000 Titans: 0-0 None 2001 Titans: 3-4 10/14/01 vs. TB 10/21/01 vs. Det	Eddie George run Frank Wycheck run Steve McNair to Jackie Harris Pa Steve McNair to Kevin Dyson Steve McNair to Drew Bennett	NG NG Good No Attempts ass 3-4, Run 0-0 Good Good	11/4/12 vs. Chi 2013 Titans: 0-0 None 2014 Titans: 0-1 10/26/14 vs.Hou 2015 Titans: 3-5 9/27/15 vs. Ind	Matt Hasselbeck pass to Kenny Britt Good No Attempts Run 0-1, Pass 0-0 Leon Washington run NG Run 0-1, Pass 3-4 Jalston Fowler run NG
10/3/99 vs. SF 11/28/99 vs. Cle 12/5/99 vs. Bal 2000 Titans: 0-0 None 2001 Titans: 3-4 10/14/01 vs. TB	Eddie George run Frank Wycheck run Steve McNair to Jackie Harris Pa Steve McNair to Kevin Dyson Steve McNair to Drew Bennett Steve McNair to Kevin Dyson	NG NG Good No Attempts ass 3-4, Run 0-0 Good Good NG	11/4/12 vs. Chi 2013 Titans: 0-0 None 2014 Titans: 0-1 10/26/14 vs.Hou 2015 Titans: 3-5 9/27/15 vs. Ind 11/8/15 at NO	Matt Hasselbeck pass to Kenny Britt Good No Attempts Run 0-1, Pass 0-0 Leon Washington run NG Run 0-1, Pass 3-4 Jalston Fowler run NG Marcus Mariota pass to Delanie Walker Good
10/3/99 vs. SF 11/28/99 vs. Cle 12/5/99 vs. Bal 2000 Titans: 0-0 None 2001 Titans: 3-4 10/14/01 vs. TB 10/21/01 vs. Det	Eddie George run Frank Wycheck run Steve McNair to Jackie Harris Pa Steve McNair to Kevin Dyson Steve McNair to Drew Bennett	NG NG Good No Attempts ass 3-4, Run 0-0 Good Good	11/4/12 vs. Chi 2013 Titans: 0-0 None 2014 Titans: 0-1 10/26/14 vs.Hou 2015 Titans: 3-5 9/27/15 vs. Ind 11/8/15 at NO 11/29/15 vs. Oak	Matt Hasselbeck pass to Kenny Britt Good No Attempts Run 0-1, Pass 0-0 Leon Washington run NG Run 0-1, Pass 3-4 Jalston Fowler run NG Marcus Mariota pass to Delanie Walker Good Marcus Mariota pass to Dorial Green-Beckham Good
10/3/99 vs. SF 11/28/99 vs. Cle 12/5/99 vs. Bal 2000 Titans: 0-0 None 2001 Titans: 3-4 10/14/01 vs. TB 10/21/01 vs. Det 12/16/01 vs. GB	Eddie George run Frank Wycheck run Steve McNair to Jackie Harris Pa Steve McNair to Kevin Dyson Steve McNair to Drew Bennett Steve McNair to Kevin Dyson Steve McNair to Derrick Mason	NG NG Good No Attempts ass 3-4, Run 0-0 Good Good NG Good	11/4/12 vs. Chi 2013 Titans: 0-0 None 2014 Titans: 0-1 10/26/14 vs.Hou 2015 Titans: 3-5 9/27/15 vs. Ind 11/8/15 at NO 11/29/15 vs. Oak 12/13/15 at N.Y. Jet	Matt Hasselbeck pass to Kenny Britt Good No Attempts Run 0-1, Pass 0-0 Leon Washington run NG Run 0-1, Pass 3-4 Jalston Fowler run NG Marcus Mariota pass to Delanie Walker Good Marcus Mariota pass to Dorial Green-Beckham Good s Marcus Mariota pass to Dexter McCluster Good
10/3/99 vs. SF 11/28/99 vs. Cle 12/5/99 vs. Bal 2000 Titans: 0-0 None 2001 Titans: 3-4 10/14/01 vs. TB 10/21/01 vs. Det 12/16/01 vs. GB	Eddie George run Frank Wycheck run Steve McNair to Jackie Harris Pa Steve McNair to Kevin Dyson Steve McNair to Drew Bennett Steve McNair to Kevin Dyson Steve McNair to Derrick Mason	NG NG Good No Attempts Ass 3-4, Run 0-0 Good Good NG Good NG Good	11/4/12 vs. Chi 2013 Titans: 0-0 None 2014 Titans: 0-1 10/26/14 vs.Hou 2015 Titans: 3-5 9/27/15 vs. Ind 11/8/15 at NO 11/29/15 vs. Oak	Matt Hasselbeck pass to Kenny Britt Good No Attempts Run 0-1, Pass 0-0 Leon Washington run NG Run 0-1, Pass 3-4 Jalston Fowler run NG Marcus Mariota pass to Delanie Walker Good Marcus Mariota pass to Dorial Green-Beckham Good
10/3/99 vs. SF 11/28/99 vs. Cle 12/5/99 vs. Bal 2000 Titans: 0-0 None 2001 Titans: 3-4 10/14/01 vs. TB 10/21/01 vs. Det 12/16/01 vs. GB	Eddie George run Frank Wycheck run Steve McNair to Jackie Harris Pa Steve McNair to Kevin Dyson Steve McNair to Drew Bennett Steve McNair to Kevin Dyson Steve McNair to Derrick Mason Pa Steve McNair run	NG NG Good No Attempts Ass 3-4, Run 0-0 Good Good NG Good NG Good NG Good	11/4/12 vs. Chi 2013 Titans: 0-0 None 2014 Titans: 0-1 10/26/14 vs.Hou 2015 Titans: 3-5 9/27/15 vs. Ind 11/8/15 at NO 11/29/15 vs. Oak 12/13/15 at N.Y. Jet 12/27/15 vs. Hou	Matt Hasselbeck pass to Kenny Britt Good No Attempts Run 0-1, Pass 0-0 Leon Washington run NG Run 0-1, Pass 3-4 Jalston Fowler run NG Marcus Mariota pass to Delanie Walker Good Marcus Mariota pass to Dorial Green-Beckham Good s Marcus Mariota pass to Dexter McCluster Good Zach Mettenberger pass to Anthony Fasano NG
10/3/99 vs. SF 11/28/99 vs. Cle 12/5/99 vs. Bal 2000 Titans: 0-0 None 2001 Titans: 3-4 10/14/01 vs. TB 10/21/01 vs. Det 12/16/01 vs. GB 2002 Titans: 2-6 9/8/02 vs. Phi	Eddie George run Frank Wycheck run Steve McNair to Jackie Harris Pa Steve McNair to Kevin Dyson Steve McNair to Drew Bennett Steve McNair to Kevin Dyson Steve McNair to Derrick Mason Pa Steve McNair run Eddie George run	NG NG Good No Attempts Ass 3-4, Run 0-0 Good Good NG Good NG Good NG Good NG Good	11/4/12 vs. Chi 2013 Titans: 0-0 None 2014 Titans: 0-1 10/26/14 vs.Hou 2015 Titans: 3-5 9/27/15 vs. Ind 11/8/15 at NO 11/29/15 vs. Oak 12/13/15 at N.Y. Jet 12/27/15 vs. Hou 2016 Titans: 0-5	Matt Hasselbeck pass to Kenny Britt Good No Attempts Run 0-1, Pass 0-0 Leon Washington run NG Run 0-1, Pass 3-4 Jalston Fowler run NG Marcus Mariota pass to Delanie Walker Good Marcus Mariota pass to Dorial Green-Beckham Good s Marcus Mariota pass to Dexter McCluster Good Zach Mettenberger pass to Anthony Fasano NG Run 0-0, Pass 0-5
10/3/99 vs. SF 11/28/99 vs. Cle 12/5/99 vs. Bal 2000 Titans: 0-0 None 2001 Titans: 3-4 10/14/01 vs. TB 10/21/01 vs. Det 12/16/01 vs. GB	Eddie George run Frank Wycheck run Steve McNair to Jackie Harris Pa Steve McNair to Kevin Dyson Steve McNair to Drew Bennett Steve McNair to Kevin Dyson Steve McNair to Derrick Mason Pa Steve McNair run Eddie George run Steve McNair to Derrick Mason	NG NG Good No Attempts Ass 3-4, Run 0-0 Good Good NG Good NG Good NG Good	11/4/12 vs. Chi 2013 Titans: 0-0 None 2014 Titans: 0-1 10/26/14 vs.Hou 2015 Titans: 3-5 9/27/15 vs. Ind 11/8/15 at NO 11/29/15 vs. Oak 12/13/15 at N.Y. Jet 12/27/15 vs. Hou	Matt Hasselbeck pass to Kenny Britt Good No Attempts Run 0-1, Pass 0-0 Leon Washington run NG Run 0-1, Pass 3-4 Jalston Fowler run NG Marcus Mariota pass to Delanie Walker Good Marcus Mariota pass to Dorial Green-Beckham Good s Marcus Mariota pass to Dexter McCluster Good Zach Mettenberger pass to Anthony Fasano NG Run 0-0, Pass 0-5 Marcus Mariota pass to DeMarco Murray NG
10/3/99 vs. SF 11/28/99 vs. Cle 12/5/99 vs. Bal 2000 Titans: 0-0 None 2001 Titans: 3-4 10/14/01 vs. TB 10/21/01 vs. Det 12/16/01 vs. GB 2002 Titans: 2-6 9/8/02 vs. Phi	Pasteve McNair to Derrick Mason Steve McNair to Frank Wycheck	NG NG Good No Attempts Ass 3-4, Run 0-0 Good Good NG Good ANG Good ANG Good ANG Good ANG Good ANG Good	11/4/12 vs. Chi 2013 Titans: 0-0 None 2014 Titans: 0-1 10/26/14 vs.Hou 2015 Titans: 3-5 9/27/15 vs. Ind 11/8/15 at NO 11/29/15 vs. Oak 12/13/15 at N.Y. Jet 12/27/15 vs. Hou 2016 Titans: 0-5 9/11/16 vs. Min	Matt Hasselbeck pass to Kenny Britt Good No Attempts Run 0-1, Pass 0-0 Leon Washington run NG Run 0-1, Pass 3-4 Jalston Fowler run NG Marcus Mariota pass to Delanie Walker Good Marcus Mariota pass to Dorial Green-Beckham Good s Marcus Mariota pass to Dexter McCluster Good Zach Mettenberger pass to Anthony Fasano NG Run 0-0, Pass 0-5 Marcus Mariota pass to DeMarco Murray NG
10/3/99 vs. SF 11/28/99 vs. Cle 12/5/99 vs. Bal 2000 Titans: 0-0 None 2001 Titans: 3-4 10/14/01 vs. TB 10/21/01 vs. Det 12/16/01 vs. GB 2002 Titans: 2-6 9/8/02 vs. Phi	Eddie George run Frank Wycheck run Steve McNair to Jackie Harris Pa Steve McNair to Kevin Dyson Steve McNair to Drew Bennett Steve McNair to Kevin Dyson Steve McNair to Derrick Mason Pa Steve McNair run Eddie George run Steve McNair to Derrick Mason	NG NG Good No Attempts Ass 3-4, Run 0-0 Good Good NG Good ASS 0-2, Run 2-4 NG Good NG Good NG Good	11/4/12 vs. Chi 2013 Titans: 0-0 None 2014 Titans: 0-1 10/26/14 vs.Hou 2015 Titans: 3-5 9/27/15 vs. Ind 11/8/15 at NO 11/29/15 vs. Oak 12/13/15 at N.Y. Jet 12/27/15 vs. Hou 2016 Titans: 0-5 9/11/16 vs. Min 9/18/16 at Det	Matt Hasselbeck pass to Kenny Britt Good No Attempts Run 0-1, Pass 0-0 Leon Washington run NG Run 0-1, Pass 3-4 Jalston Fowler run NG Marcus Mariota pass to Delanie Walker Good Marcus Mariota pass to Dorial Green-Beckham Good s Marcus Mariota pass to Dexter McCluster Good Zach Mettenberger pass to Anthony Fasano NG Run 0-0, Pass 0-5 Marcus Mariota pass to DeMarco Murray NG Marcus Mariota sacked NG
10/3/99 vs. SF 11/28/99 vs. Cle 12/5/99 vs. Bal 2000 Titans: 0-0 None 2001 Titans: 3-4 10/14/01 vs. TB 10/21/01 vs. Det 12/16/01 vs. GB 2002 Titans: 2-6 9/8/02 vs. Phi 9/29/02 vs. Oak	Eddie George run Frank Wycheck run Steve McNair to Jackie Harris Pa Steve McNair to Kevin Dyson Steve McNair to Drew Bennett Steve McNair to Kevin Dyson Steve McNair to Derrick Mason Pa Steve McNair run Eddie George run Steve McNair to Derrick Mason Steve McNair to Frank Wycheck Eddie George Run	NG NG Good No Attempts Ass 3-4, Run 0-0 Good Good NG Good NG Good NG Good NG	11/4/12 vs. Chi 2013 Titans: 0-0 None 2014 Titans: 0-1 10/26/14 vs.Hou 2015 Titans: 3-5 9/27/15 vs. Ind 11/8/15 at NO 11/29/15 vs. Oak 12/13/15 at N.Y. Jet 12/27/15 vs. Hou 2016 Titans: 0-5 9/11/16 vs. Min 9/18/16 at Det 10/23/16 vs. Ind	Matt Hasselbeck pass to Kenny Britt Good No Attempts Run 0-1, Pass 0-0 Leon Washington run NG Run 0-1, Pass 3-4 Jalston Fowler run NG Marcus Mariota pass to Delanie Walker Good Marcus Mariota pass to Dorial Green-Beckham Good s Marcus Mariota pass to Dexter McCluster Good Zach Mettenberger pass to Anthony Fasano NG Run 0-0, Pass 0-5 Marcus Mariota pass to DeMarco Murray Marcus Mariota sacked Aborted play, Brett Kern pass to Ryan Succop
10/3/99 vs. SF 11/28/99 vs. Cle 12/5/99 vs. Bal 2000 Titans: 0-0 None 2001 Titans: 3-4 10/14/01 vs. TB 10/21/01 vs. GB 2002 Titans: 2-6 9/8/02 vs. Phi 9/29/02 vs. Oak 12/1/02 vs. NYG 2003 Titans: 3-4	Eddie George run Frank Wycheck run Steve McNair to Jackie Harris Pa Steve McNair to Kevin Dyson Steve McNair to Drew Bennett Steve McNair to Kevin Dyson Steve McNair to Derrick Mason Pa Steve McNair run Eddie George run Steve McNair to Derrick Mason Steve McNair to Frank Wycheck Eddie George Run Steve McNair run	NG NG Good No Attempts ass 3-4, Run 0-0 Good Good NG Good NG Good NG NG Good NG NG Good NG Good NG NG Good NG	11/4/12 vs. Chi 2013 Titans: 0-0 None 2014 Titans: 0-1 10/26/14 vs.Hou 2015 Titans: 3-5 9/27/15 vs. Ind 11/8/15 at NO 11/29/15 vs. Oak 12/13/15 at N.Y. Jet 12/27/15 vs. Hou 2016 Titans: 0-5 9/11/16 vs. Min 9/18/16 at Det 10/23/16 vs. Ind 11/13/16 vs. GB 12/18/16 at KC	Run 0-1, Pass 0-0 Leon Washington run Run 0-1, Pass 3-4 Jalston Fowler run Marcus Mariota pass to Delanie Walker Marcus Mariota pass to Dorial Green-Beckham Good SMarcus Mariota pass to Dexter McCluster Zach Mettenberger pass to Anthony Fasano NG Run 0-0, Pass 0-5 Marcus Mariota pass to DeMarco Murray Marcus Mariota pass to DeMarco Murray Marcus Mariota pass to DeMarco Murray Marcus Mariota pass to Rishard Matthews MG Marcus Mariota pass to Rishard Matthews MG Marcus Mariota pass incomplete NG
10/3/99 vs. SF 11/28/99 vs. Cle 12/5/99 vs. Bal 2000 Titans: 0-0 None 2001 Titans: 3-4 10/14/01 vs. TB 10/21/01 vs. GB 2002 Titans: 2-6 9/8/02 vs. Phi 9/29/02 vs. Oak 12/1/02 vs. NYG 2003 Titans: 3-4 10/5/03 vs. NE	Eddie George run Frank Wycheck run Steve McNair to Jackie Harris Pa Steve McNair to Kevin Dyson Steve McNair to Drew Bennett Steve McNair to Kevin Dyson Steve McNair to Derrick Mason Pa Steve McNair run Eddie George run Steve McNair to Derrick Mason Steve McNair to Derrick Mason Steve McNair to Frank Wycheck Eddie George Run Steve McNair run Steve McNair run Steve McNair run	NG NG Good No Attempts Ass 3-4, Run 0-0 Good Good NG Good NG Good NG Good NG Good ASS O-2, Run 2-4 NG Good NG NG Good NG Ood NG Ood NG Ood NG NG Ood NG Ood NG Ood NG Ood NG Ood	11/4/12 vs. Chi 2013 Titans: 0-0 None 2014 Titans: 0-1 10/26/14 vs.Hou 2015 Titans: 3-5 9/27/15 vs. Ind 11/8/15 at NO 11/29/15 vs. Oak 12/13/15 vs. Hou 2016 Titans: 0-5 9/11/16 vs. Min 9/18/16 at Det 10/23/16 vs. Ind 11/13/16 vs. GB 12/18/16 at KC	Matt Hasselbeck pass to Kenny Britt Good No Attempts Run 0-1, Pass 0-0 Leon Washington run NG Run 0-1, Pass 3-4 Jalston Fowler run NG Marcus Mariota pass to Delanie Walker Good Marcus Mariota pass to Dorial Green-Beckham Good s Marcus Mariota pass to Dexter McCluster Good Zach Mettenberger pass to Anthony Fasano NG Run 0-0, Pass 0-5 Marcus Mariota pass to DeMarco Murray Marcus Mariota pass to Ryan Succop Marcus Mariota pass to Rishard Matthews NG
10/3/99 vs. SF 11/28/99 vs. Cle 12/5/99 vs. Bal 2000 Titans: 0-0 None 2001 Titans: 3-4 10/14/01 vs. TB 10/21/01 vs. GB 2002 Titans: 2-6 9/8/02 vs. Phi 9/29/02 vs. Oak 12/1/02 vs. NYG 2003 Titans: 3-4	Eddie George run Frank Wycheck run Steve McNair to Jackie Harris Pa Steve McNair to Kevin Dyson Steve McNair to Drew Bennett Steve McNair to Kevin Dyson Steve McNair to Derrick Mason Pa Steve McNair run Eddie George run Steve McNair to Derrick Mason Steve McNair to Frank Wycheck Eddie George Run Steve McNair run	NG NG Good No Attempts ass 3-4, Run 0-0 Good Good NG Good NG Good NG NG Good NG NG Good NG Good NG NG Good NG	11/4/12 vs. Chi 2013 Titans: 0-0 None 2014 Titans: 0-1 10/26/14 vs.Hou 2015 Titans: 3-5 9/27/15 vs. Ind 11/8/15 at NO 11/29/15 vs. Oak 12/13/15 at N.Y. Jet 12/27/15 vs. Hou 2016 Titans: 0-5 9/11/16 vs. Min 9/18/16 at Det 10/23/16 vs. Ind 11/13/16 vs. GB 12/18/16 at KC	Run 0-1, Pass 0-0 Leon Washington run Run 0-1, Pass 3-4 Jalston Fowler run Marcus Mariota pass to Delanie Walker Marcus Mariota pass to Dorial Green-Beckham Good SMarcus Mariota pass to Dexter McCluster Zach Mettenberger pass to Anthony Fasano NG Run 0-0, Pass 0-5 Marcus Mariota pass to DeMarco Murray Marcus Mariota pass to DeMarco Murray Marcus Mariota pass to DeMarco Murray Marcus Mariota pass to Ryan Succop Marcus Mariota pass to Rishard Matthews MG Marcus Mariota pass to Rishard Matthews MG Marcus Mariota pass incomplete NG

ALL-TIME TWO-POINT CONVERSIONS

TITANS

2018 Titans: 0-1	Run 0-0,	Pass 0-1	2020 Titans: 4-7	Run 3-4, Pa	ass 1-3
10/21/18 at LAC	Marcus Mariota pass to Taywan Taylor	NG	9/27/20 at Min	Ryan Tannehill pass to Jonnu Smith	NG
			10/18/20 vs. Hou	Ryan Tannehill pass to Nick Westbrook-Ikhine	Good
2019 Titans: 1-2	Run 1-1,	Pass 0-1	11/1/20 at Cin	Brett Kern pass intercepted by Josh Bynes	NG
11/3/19 at Car	Ryan Tannehill pass to Adam Humphries	NG	11/22/20 at Bal	Ryan Tannehill run	Good
11/10/19 vs. KC	Ryan Tannehill run	Good	12/6/20 vs. Cle	Derrick Henry run	NG
			12/6/20 at Cle	Ryan Tannehill run	Good
			12/20/20 vs. Det	Derrick Henry run	Good

Titans Overall Two-Point Statistics: 34-70 (48.6%)

OPPONENTS

		OPI	PONENTS		
1004 Onnonentos	2.2	Dum 2.2 Dags	0.0.00000000000000000000000000000000000	4.0	D 0 0 Dags 4 0
1994 Opponents: 10/13/94 vs. Cle	Tom Tupa Run	Run 2-2, Pass		Mark Brunell to Santana Moss	Run 0-0, Pass 1-2
10/13/94 vs. Cie 12/4/94 vs. Ari	Ronald Moore Run		od 10/22/06 at Was od 10/29/06 vs. Hou	Sage Rosenfels to Andre Johnso	Good on NG
12/4/94 VS. ATI	Ronald Moore Run	GC	00 10/29/06 VS. HOU	Sage Rosellels to Andre Johnson	on NG
1995 Opponents:		Run 0-0, Pass			Run 0-0, Pass 1-1
11/26/95 vs. Den	John Elway to Shannon Sharpe	!	NG 10/21/07 at Hou	Sage Rosenfels to Andre Davis	Good
12/17/95 vs. NYJ	Boomer Esiason to Fred Baxter	I	NG 2009 Onnonents	0.4	Dum 0.4 Dags 0.0
1006 Opponents	4.3	Dun 4.4 Dags	2008 Opponents:		Run 0-1, Pass 0-0
1996 Opponents: 9/15/96 vs. Bal	Vinny Testaverde pass	Run 1-1, Pass	9/21/08 vs. Hou	Aborted kick, Matt Turk run	NG
11/10/96 at NO	Michael Haynes run	Gd	-	1-1	Run 1-1, Pass 0-0
10/13/96 at Atl	Bobby Hebert pass to Roell Pres		NG 9/20/09 vs. Mia	Ricky Williams run	Good
	2002, 1100011 page 10 1 100		0/20/00 101 11114	. ueny rrimanie ran	0000
1997 Opponents:		Run 0-0, Pass			Run 0-2, Pass 0-0
10/5/97 vs. Sea	Rick Tuten (kicking form.) bad sn	ap, inc. pass	IG 10/31/10 at SD	Aborted kick, Kris Brown run	NG
4000.0	4.5		11/14/10 at Mia	Ronnie Brown run	NG
1998 Opponents:		Run 0-0, Pass		0.0	D 0 0 D 0 0
11/1/98 vs. Pit	Kordell Stewart to Charles Johns		od 2011 Opponents:		Run 0-2, Pass 0-0
	Mike Tomczak to Charles Johnso		od 12/11/11 vs. NO	Pierre Thomas run	NG
44/0/00 TD	Mike Tomczak to Will Blackwell		od 1/1/12 at Hou	Snap over Jake Delhomme's hea	ad, rec. by Ien. NG
11/8/98 vs. TB	Trent Dilfer to Bert Emanuel		NG	1.0	D 0.0 D 4.0
12/26/98 vs. Min	Randall Cunningham to Randy M	loss Go			Run 0-0, Pass 1-2
1000 0	4.0	D 0 4 Dans	9/23/12 vs. Det	Matthew Stafford pass to Nate Bi	
1999 Opponents: 9/12/99 vs. Cin	Jeff Blake to Willie Jackson	Run 0-1, Pass	I-5 od 12/30/12 vs. Jax	Chad Henne pass incomplete	NG
9/12/99 VS. CIII	Ki-Jana Carter run			1.1	Run 1-1, Pass 0-0
	Jeff Blake to Brian Milne		NG <u>2013 Opponents:</u> od <u>9/15/13 at Hou</u>	Arian Foster run	Good
9/19/99 vs. Cle	Tim Couch Pass incomplete		NG	Alian Fosier full	Good
10/17/99 vs. NO	B.J. Tolliver to Brett Bech		od 2014 Opponents:	0-1	Run 0-0, Pass 0-0
1/2/00 vs. Pit	Mike Tomczak to Hines Ward		od 12/14/14 vs. NYJ	Geno Smith pass incomplete	NG
1/2/00 V3. 1 It	Wike Torriczak to Filites Ward	00	ou 12/14/14 vs. 1415	Geno Smith pass incomplete	110
2000 Opponents:	0-0	No Attem			Run 0-0, Pass 0-1
None			12/6/15 vs. Jax	Blake Bortles pass incomplete	NG
2001 Opponents:	1-2	Run 1-1, Pass	0-1 2016 Opponents:	1-3	Run 1-2, Pass 0-1
10/7/01 vs. Bal	Elvis Grbac to Brandon Stokley		NG 10/16/16 vs. Cle	Cody Kessler pass incomplete	NG
12/2/01 vs. Cle	Jamel White run	Gd		Blake Bortles run	Good
			11/13/16 vs. GB	James Starks run	NG
2002 Opponents:	3-4	Run 0-0, Pass	3-4		
11/3/02 vs. Ind	Peyton Manning to Marvin Harris	on Go	od 2017 Opponents:	0-2	Run 0-0, Pass 0-2
11/17/02 vs. Pit	Kordell Stewart to Dan Kreider	Go	od 9/17/17 at Jax	Blake Bortles pass incomplete	NG
	Antwaan Randle El to Hines War	d Go	od 9/24/17 vs. Sea	Russell Wilson pass incomplete	NG
12/1/02 vs. NYG	Kerry Collins to Jeremy Shockey	1	√G		
			2018 Opponents:	0-0	No Attempts
2003 Opponents:		Run 0-0, Pass			
12/14/03 vs. Buf	Drew Bledsoe to Bernard Shaw		NG 2010 Onnonento.	2.4	Dun 0 0 Doos 2 4
2004 Opponents:	1-2	Run 0-0, Pass	2019 Opponents: 1-2 10/27/19 vs. TB	Jameis Winston pass incomplete	Run 0-0, Pass 2-4
9/26/04 vs. Jax	Byron Leftwich to Reggie William		od 10/27/19 vs. TB	Jameis Winston pass to Chris Go	
1/2/05 vs. Det	Joey Harrington to Reggie Williams		NG 11/24/19 vs. Jax	Nick Foles pass to DJ Chark	Good
., 2100 43. DGL	Josy Harrington to Noy Willams	'	11/24/19 vs. Jax	Nick Foles pass to 55 Chark Nick Foles pass incomplete	NG
2005 Opponents:	2-2	Run 0-0, Pass		THOR I GIGS Pass Incomplete	NG
10/11/05 vs. Hou	David Carr to Corey Bradford	·	od 2020 Opponents:	1-8	Run 0-2, Pass 1-6
11/27/05 vs. SF	Ken Dorsey to Terry Jackson		od 9/27/20 at Min	Kirk Cousins pass to Adam Thield	
	•		10/13/20 vs. Buf	Josh Allen pass to Cole Beasley	NG
			I	•	

ALL-TIME TWO-POINT CONVERSIONS

OPPONENTS

10/18/20 vs. Hou	Deshaun Watson pass to Randall Cobb	NG	Opponents Overa
11/22/20 at Bal	Lamar Jackson pass to J.K. Dobbins	Good	
11/29/20 at Ind	Jacoby Brissett run	NG	
11/29/20 at Ind	Philip Rivers pass to Zach Pascal	NG	
12/27/20 at GB	Aaron Jones run	NG	
1/3/21 at Hou	Deshaun Watson pass to Chad Hansen	NG	

Opponents Overall Statistics: 27-61 (44.3%)

ALL-TIME OPPONENT SHUTOUTS

ALL-TIME SHUTOUTS

ALL-TIME DEFENSIVE SHUTOUTS

Date	Opponent	Score
9/9/61	Oakland	55-0
9/10/66	Oakland	31-0
10/16/66	New York	24-0
10/13/68	at Boston	16-0
9/21/75	at New England	7-0
9/12/76	Tampa Bay	20-0
9/18/77	NY Jets	20-0
11/6/77	Chicago	47-0
12/4/80	Pittsburgh	6-0
10/22/89	Pittsburgh	27-0
9/27/92	San Diego	27-0
9/12/93	Kansas City	30-0
1/2/94	NY Jets	24-0
12/17/00	at Cleveland	24-0
12/25/00	Dallas	31-0
12/16/18	at NY Giants	17-0

Date	Opponent	Score
12/4/60	at Dallas	0-24
12/1/63	at San Diego	0-27
10/12/69	at Kansas City	0-24
11/2/69	at Boston	0-24
11/1/70	at St. Louis	0-44
9/19/71	at Cleveland	0-31
10/9/72	Oakland	0-34
11/5/72	at Cleveland	0-20
11/25/73	New England	0-32
11/24/74	Dallas	0-10
12/11/76	Pittsburgh	0-21
9/22/85	at Pittsburgh	0-20
11/10/85	at Buffalo	0-20
12/7/86	at San Diego	0-27
11/26/89	at Kansas City	0-34
11/7/99	at Miami	0-17

at Indianapolis

at Houston

Baltimore

at Denver

at New England

0-23

0-59

0-20

0-21 0-16

GAME-WINNING FIELD GOALS

12/28/08

10/18/09

11/28/10

10/14/18

10/13/19

The franchise has totaled 50 game-winning field goals since 1960, including three playoff game winners. **Rob Bironas** leads the franchise with 11 game-winning field goals, followed by the 10 by former Oiler/Titan **AI Del Greco** (1991-00). Bironas' 60-yard field goal vs. Indianapolis (12/3/06) ranks as the longest game-winning field goal in franchise history. A game-winning field goal is defined as one that was the final score of the game and gave the kicker's team the lead at any time in the fourth quarter or overtime.

Date	Орр.	Kicker	Length	Final Score	Date	Орр.	Kicker	Length	Final Score
10/24/65	Kansas City	Spikes	15	38-36	12/22/01	at Oakland	Nedney	21	13-10
10/31/65	at Buffalo	Blanda	8	19-17	12/01/02	at N.Y. Giants	Nedney	38	32-29*
10/26/69	Denver	Gerela	22	24-21	1/11/03	Pittsburgh	Nedney	26	34-31*
12/1/74	at Pittsburgh	Butler	34	13-10	1/3/04	at Baltimore	Anderson	46	20-17
9/17/78	San Francisco	Fritsch	19	20-19	12/11/05	Houston	Bironas	21	13-10
10/1/78	at Cleveland	Fritsch	19	16-13	10/15/06	at Washington	Bironas	30	25-22
9/23/79	at Cincinnati	Fritsch	29	30-27*	11/26/06	N.Y. Giants	Bironas	49	24-21
10/28/79	N.Y. Jets	Fritsch	35	27-24*	12/3/06	Indianapolis	Bironas	60	20-17
9/28/80	at Cincinnati	Fritsch	29	13-10	12/24/06	at Buffalo	Bironas	30	30-29
12/2/84	Pittsburgh	Cooper	30	23-20*	10/21/07	at Houston	Bironas	29	38-36
11/3/85	Kansas City	Zendejas	38	23-20	11/2/08	Green Bay	Bironas	41	19-16*
11/24/85	San Diego	Zendejas	51	37-35	11/23/09	at Houston	Bironas	53	20-17
1/3/88	Seattle	Zendejas	42	23-20*	12/20/09	Miami	Bironas	46	27-24*
9/4/88	at Indianapolis	Zendejas	35	17-14*	9/23/12	Detroit	Bironas	26	44-41*
11/13/89	Cincinnati	Zendejas	28	26-24	10/11/12	Pittsburgh	Bironas	40	26-23
11/10/91	Dallas	Del Greco	23	26-23*	1218/16	at Kansas City	Succop	53	19-17
9/20/92	Kansas City	Del Greco	39	23-20*	10/22/17	at Cleveland	Succop	47	12-9*
12/12/93	Cleveland	Del Greco	25	19-17	9/16/18	Houston	Succop	31	20-17
10/6/96	at Cincinnati	Del Greco	49	30-27*	9/23/18	at Jacksonville	Succop	28	9-6
8/31/97	Oakland	Del Greco	33	24-21*	9/14/20	at Denver	Gostkowski	25	16-14
12/13/98	at Jacksonville	Del Greco	41	16-13	9/20/20	Jacksonville	Gostkowski	49	33-30
9/12/99	Cincinnati	Del Greco	33	36-35	9/27/20	at Minnesota	Gostkowski	55	31-30
9/10/00	Kansas City	Del Greco	36	17-14*	1/3/21	at Houston	Sloman	37	41-38
11/5/00	Pittsburgh	Del Greco	29	9-7					
12/3/00	at Philadelphia	Del Greco	50	15-13	*Overtime	games			
10/14/01	Tampa Bay	Nedney	49	31-28*	Playoff gan				
10/21/01	at Detroit	Nedney	46	27-24	1				

ALL-TIME RETURN TOUCHDOWNS

INTERCEPTION RETURN TOUCHDOWNS

Yards	Player	Date	Орр	Result
99	Cortland Finnegan	9/21/2008	Hou	W, 31-12
98	Darryll Lewis	10/22/1995	@ Chi	L, 32-35
97	Jordan Babineaux	10/2/2011	@ Cle	W, 31-13
95	Willie Alexander	9/25/1977	@ GB	W, 16-10
95	Pete Jaquess	9/19/1964	Oak	W, 42-28
90	Mark Johnston	10/27/1963	KC	W, 28-7
87	Perry Phenix	11/12/2000	Bal	L, 23-24
83 83	Michael Griffin Adam Jones	12/21/2008 12/17/2006	Pit Jax	W, 31-14 W, 24-17
81	Samari Rolle	10/30/2000	@ Was	W, 24-17 W, 27-21
79	Zach Brown	12/30/2012	Jax	W, 38-20
76	Vincent Fuller	10/7/2007	Atl	W, 20-13
75	Vernon Perry	1/6/1980	@ Pit *	L, 13-27
73	Eugene Seale	10/4/1987	@ Den	W, 40-10
66	Ken Houston	9/14/1968	@ Mia	W, 24-10
62	Blaine Bishop	11/5/1995	@ Cle	W, 37-10
62	Miller Farr	11/26/1967	NE	W, 27-6
61 61	Chris Hope Vincent Fuller	12/17/2006 9/24/2007	Jax	W, 24-17 W, 31-14
60	Rocky Boiman	9/28/2007	@ NO @ Pit	W, 31-14 W, 30-13
58	Bubba McDowell	1/3/1993	@ Buf *	L, 38-41
56	Malcolm Butler	12/22/2018	Was	W, 25-16
52	Lamar Lathon	9/8/1991	@ Cin	W, 30-7
52	Miller Farr	12/7/1968	Buf	W, 35-6
52	Reynaldo Hill	10/30/2005	Oak	L, 25-34
51	Andre Dyson	10/12/2003	Hou	W, 38-17
51	Ken Houston	10/5/1969	Buf	W, 28-14
51 51	Miller Farr	10/15/1967	@ NYJ	T, 28-28
51 49	Zeke Moore Eddie Robinson	10/20/1969 11/12/1995	@ NYJ Cin	L, 17-26 L, 25-32
49	Colin McCarthy	11/11/2012	@ Mia	W, 37-3
48	Ken Houston	10/31/1971	Cin	W, 10-6
47	Darryll Lewis	9/19/1993	@ SD	L, 17-18
47	Darryll Lewis	11/2/1997	Jax	L, 24-30
45	Benny Nelson	9/19/1964	Oak	W, 42-28
45	Vincent Fuller	12/13/2009	STL	W, 47-7
44	Steve Brown	9/4/1988	@ Ind	W, 17-14
43 42	Ken Houston Donald Mitchell	10/15/1967 10/17/1999	@ NYJ @ NO	T, 28-28 W, 24-21
41	Cortland Finnegan	10/17/1999	Phi	W, 37-19
40	Will Witherspoon	12/9/2012	@ Ind	L, 23-27
40	Larry Carwell	11/17/1968	Den	W, 38-17
40	Miller Farr	12/7/1968	Buf	W, 35-6
39	Denard Walker	10/26/1997	@ Ari	W, 41-14
39	Cortland Finnegan	11/8/2009	@ SF	W, 34-27
39	Miller Farr	10/1/1967	Den	W, 10-6
38	Malcolm Butler	9/8/2019	@ Cle	W, 43-13
38 37	Bo Orlando Lamont Thompson	12/19/1993 9/11/2004	@ Pit @ Mia	W, 26-17 W, 17-7
36	Cris Dishman	12/4/1994	Ari	L, 12-30
36	Darryll Lewis	9/29/1996	@ Pit	L, 16-30
36	Domingo Bryant	12/18/1988	@ Cle	L, 23-28
35	Ken Houston	12/19/1971	SD	W, 49-33
34	J.C. Wilson	9/30/1979	Cle	W, 31-10
33	Darryll Lewis	10/20/1991	@ Mia	W, 17-13
32	Peter Sirmon	12/22/2002	@ Jax	W, 28-10
31 31	Roderick Hood Gene Babb	11/15/2009 11/11/1962	Buf @ Oak	W, 41-17 W, 28-20
30	Zach Brown	12/30/2012	Jax	W, 38-20
30	Richard Johnson	10/14/1990	Cin	W, 48-17
30	Ken Houston	12/23/1967	@ Mia	W, 41-10
29	Ken Houston	12/19/1971	SD	W, 49-33
28	Don Floyd	12/2/1962	Den	W, 34-17
27	Lonnie Marts	11/1/1998	@ Pit	W, 41-31
26	Coty Sensabaugh	9/13/2015	@ TB	W, 42-14
26 26	Vincent Fuller Bubba McDowell	11/15/2009	Buf Chi	W, 41-17
26 25	Bob Atkins	12/7/1992 12/19/1971	SD	W, 24-7 W, 49-33
24	Randall Godfrey	10/22/2000	@ Bal	w, 49-33 W, 14-6
	Country	. 5,, _ 500	<u> </u>	,

Yards	Player	Date	Орр	Result
24	Rich Coady	12/16/2002	NE	W, 24-7
23	Jim Norton	10/22/1967	@ KC	W, 24-19
23	Marqueston Huff	12/7/2014	NYG	L, 7-36
23	Alterraun Verner	9/15/2013	@ Hou	L, 24-30
22	Ken Houston	12/15/1968	NE	W, 45-17
22	Zeke Moore	11/3/1974	@ NYJ	W, 27-22
22	Steve Jackson	10/17/1993	@ NE	W, 28-14
22	Jayon Brown	12/30/2018	Ind	L, 17-33
21	Brad Kassell	9/18/2005	Bal	W, 25-10
20	Chuck Cecil	10/8/1995	@ Min	L, 17-23
17	Ken Houston	12/12/1971	@ Buf	W, 20-14
17	Johnny Baker	9/27/1964	@ Den	W, 38-17
16	Andre Dyson	9/22/2002	Cle	L, 28-31
15	Fred Glick	9/14/1963	Den	W, 20-14
15	Dave Ball	11/27/2008	@ Det	W, 47-10
11	Andre Dyson	11/9/2003	Mia	W, 31-7
9	Logan Ryan	1/4/20	@ NE*	W, 20-14
8	Keith Bulluck	12/25/2000	Dal	W, 31-0
1	Joe Bowden	11/8/1998	@ TB	W, 31-22

^{*} Postseason

FUMBLE RETURN TOUCHDOWNS

Yards	Player	Date	Орр	Result
96	C.L. Whittington	10/3/1976	@ NO	W, 31-26
93	Robert Lyles	10/19/1986	@ Cin	L, 28-31
92	Cortland Finnegan	12/17/2006	Jax	W, 24-17
83	Denard Walker	1/2/2000	@ Pit	W, 47-36
80	Marcus Robertson	9/5/1993	@ NO	L, 21-33
77	Jason McCourty	10/13/2013	@ Sea	L, 13-20
72	Alterraun Verner	9/23/2012	Det	W, 44-41
72	Terry Kinard	12/9/1990	Cle	W, 58-14
70	Al Smith	12/8/1991	Pit	W, 31-6
68	Ken Houston	9/26/1971	KC	L, 16-20
66	Zeke Moore	11/13/1977	@ Oak	L, 29-34
63	Desmond King II	11/8/2020	Chi	W, 24-17
62	Jason McCourty	11/30/2014	@ Hou	L, 21-45
61	Keith Bulluck	11/3/2002	@ Ind	W, 23-15
61	Samari Rolle	12/21/2003	@ Hou	W. 27-24
58	Cris Dishman	9/12/1993	KC	W, 30-0
55	Robert Lyles	12/6/1987	SD	W, 33-18
53	Rashaan Evans	11/10/2019	KC	W, 35-32
48	Willie Germany	9/21/1975	@ NE	W, 7-0
46	Jayon Brown	12/8/2019	@ Oak	W, 42-21
43	John Corker	12/14/1980	@ GB	W, 22-3
42	Marcus Robertson	11/27/1997	@ Dal	W, 27-14
41	Johnny Peacock	12/20/1970	@ Dal	L, 10-52
40	Tony Brown	10/29/2006	Hou	W, 28-22
39	Keith Bulluck	1/2/2005	Det	W, 24-19
38	Curley Culp	9/28/1975	SD	W, 33-17
38	Elvin Bethea	10/27/1974	@ Cin	W, 34-21
38	Tom Domres	11/16/1969	@ Den	T, 20-20
34	Gregg Bingham	11/6/1977	Chi	W, 47-0
32	Keith Bulluck	10/19/2003	@ Car	W, 37-17
30	Henry Ford	12/25/2000	Dal	W, 31-0
27	Marcus Robertson	11/23/1997	Buf	W, 31-14
27	Antwan Odom	11/20/2005	Jax	L, 28-31
27	Johnny Peacock	12/6/1969	NYJ	L, 26-34
25	Antwan Odom	9/25/2005	@ STL	L, 27-31
25	Keith Bostic	11/25/1984	@ Cle	L, 10-27
20	Jesse Baker	10/14/1979	@ Bal	W, 28-16
19	Garland Boyette	11/28/1971	Cle	L, 24-37
19	Cris Dishman	10/6/1991	Den	W, 42-14
19	Mike Dumas	9/1/1991	Oak	W, 47-17
16	Keith Bulluck	11/19/2006	@ Phi	W, 31-13
15	Johnny Meads	9/6/1992	Pit	L, 24-29
14	Jevon Kearse	1/2/2000	@ Pit	W, 47-36
14	Bobby Myers	9/9/2001	Mia	L, 23-31
12	Doug Cline	11/12/1961	NE	W, 27-15
12	Joe Bowden	10/18/1998	Cin	W, 44-14

ALL-TIME RETURN TOUCHDOWNS

Yards	Player	Date	Орр	Result
10	William Fuller	11/26/1992	@ Det	W, 24-21
8#	Mike Munchak	9/14/1986	Cle	L, 20-23
8	Ray Childress	11/1/1992	@ Pit	L, 20-21
7	Doug Cline	9/10/1966	Oak	W, 31-0
5	Greg Stemrick	10/9/1977	Pit	W, 27-10
4	Wesley Woodyard	12/24/2017	LAR	L, 23-27
3#	MyCole Pruitt	12/6/2020	Cle	L, 35-41
3	Wesley Woodyard	12/6/2015	Jax	W, 42-39
0	DaQuan Jones	1/1/2017	Hou	W, 24-17
0	Karl Klug	9/29/2013	NYJ	W, 38-13
0#	Erron Kinney	12/28/2003	TB	W, 33-13
0	Michael Roan	11/15/1998	Pit	W, 23-14
0	Ray Childress	12/5/1993	Atl	W, 33-17
0	Jeff Donaldson	9/21/1986	@ KC	L, 13-27
0	Mike Reinfeldt	9/19/1982	Sea	W, 23-21
0	Doug Cline	11/26/1961	Den	W, 45-14

[#] Own fumble recovery (all others opponent fumble recoveries)

PUNT RETURN TOUCHDOWNS

Yards	Player	Date	Орр	Result
90	Adam Jones	11/19/2006	@ Phi	W, 31-13
87	Billy Johnson	10/16/1977	Cle	L, 23-24
87	Marc Mariani	11/21/2010	Was	L, 16-19
83	Billy Johnson	11/16/1975	Mia	W, 20-19
82	Bobby Jancik	12/20/1964	Den	W, 34-15
81	Adam Jones	12/31/2006	NE	L, 23-40
81	Darius Reynaud	12/30/2012	Jax	W, 38-20
79	Marc Mariani	11/13/2011	@ Car	W, 30-3
78	Ernest Givins	12/11/1994	Sea	L, 14-16
72	Billy Johnson	12/11/1977	@ Cle	W, 19-15
69	Darius Reynaud	12/30/2012	Jax	W, 38-20
69	Ronnie Coleman	10/24/1976	Cin	L, 7-27
69	Derrick Mason	10/30/2000	@ Was	W, 27-21
65	Tommie Campbell	9/23/2012	Det	W, 44-41
65	Derrick Mason	11/28/1999	@ Cle	W, 33-21
63	Billy Johnson	10/5/1975	Cin	L, 19-21
58	Justin McCareins	11/23/2003	@ Atl	W, 38-31
53	Adam Jones	10/29/2006	Hou	W, 28-22
52	Billy Johnson	10/26/1975	Det	W, 24-8
52	Adam Jones	12/11/2005	Hou	W, 13-10
23	Don Floyd	12/13/1964	NYJ	W, 33-17

KICKOFF RETURN TOUCHDOWNS

Yards	Player	Date	Opp	Result	
105	Darius Reynaud	9/23/2012	Det	W, 44-41	
104	Ken Hall	10/23/1960	@ NYJ	W. 42-28	

Yards	Player	Date	Орр	Result
103	Bob Gresham	9/23/1973	@ Cin	L, 10-24
101	Derrick Mason	11/18/2001	@ Cin	W, 20-7
98	Marc Mariani	10/3/2010	Den	L, 20-26
97	Carl Roaches	9/18/1983	Pit	L, 28-40
96	Carl Roaches	10/4/1981	Cin	W, 17-10
95	Willie Tullis	9/6/1981	@ LAR	W, 27-20
94	Darius Jennings	9/9/2018	@ Mia	L, 20-27
93	Steve Brown	12/11/1983	Cle	W, 34-27
93	Ode Burrell	11/29/1964	NE	L, 17-34
92	Zeke Moore	10/22/1967	@ KC	W, 24-19
90	Lorenzo White	12/4/1988	Pit	L, 34-37
88	Billy Cannon	12/18/1960	NE	W, 37-21
84	Tommie Campbell	11/27/2011	TB	W, 23-17
81	Billy Johnson	10/12/1975	@ Cle	W, 40-10
80	Derrick Mason	1/23/2000	@ Jax *	W, 33-14
75	Billy Johnson	11/6/1977	Chi	W, 47-0
75	Kevin Dyson	1/8/2000	Buf *	W, 22-16
42	A.J. Brown	11/29/2020	@ Ind	W, 45-26

^{*} Postseason

BLOCKED PUNTS RETURNED FOR TOUCHDOWNS

Yards	Player	Date	Орр	Result
26	Donald Mitchell	10/7/2001	@ Bal	L, 7-26
20	Mike Akiu	10/27/1985	@ STL	W, 20-10
14	Larry Eaglin	10/7/1973	LAR	L, 26-31
10	Cris Dishman	10/2/1988	@ Phi	L, 23-32
7	Cris Dishman	9/24/1989	Buf	L, 41-47
0	Norm Evans	11/28/1965	@ KC	L, 21-52
0	Larry Onesti	12/18/1965	@ NE	L, 14-42
0	Ward Walsh	10/15/1972	@ Pit	L, 7-24
0	Eugene Seale	11/13/1989	Cin	W, 26-24
0	Bubba McDowell	10/6/1991	Den	W, 42-14
0	Keith Bulluck	9/14/2008	@ Cin	W, 24-7
0	Patrick Bailey	10/30/2011	Ind	W, 27-10

BLOCKED/MISSED FIELD GOALS RETURNED FOR TOUCHDOWNS

Yards	Player	Date	Орр	Result
71	Ken Houston	10/15/1967	@ NYJ	T, 28-28
69	Donald Mitchell	10/21/2001	@ Det	W, 27-24
63	Tye Smith	12/1/2019	@ Ind	W, 31-17
62	Mark Johnston	11/26/1961	Den	W, 45-14
58	Tony Banfield	12/9/1962	Oak	W, 32-17

TOP PERFORMANCES: 100-YARD RUSHING GAMES

Yards	Player	Date	Орр	Att	Avg	TD	Yards	Player	Date	Орр	Att	Avg	TD
250	Derrick Henry	01/03/21	Hou	34	7.4	2	194	Gary Brown	11/21/93	Cle	34	5.7	1
238	Derrick Henry	12/06/18	Jac	17	14.0	4	190	Chris Johnson	11/27/11	TB	23	8.3	0
228	Chris Johnson	11/01/09	Jac	24	9.5	2	188	Derrick Henry	11/10/19	KC	23	8.2	2
216	Billy Cannon	12/10/61	NYT	25	8.6	3	186	Earl Campbell	10/11/81	Sea	39	4.8	2
216	Eddie George	08/31/97	Oak	35	6.2	1	183	Hoyle Granger	12/04/66	SD	19	9.6	0
215	Derrick Henry	12/13/20	Jax	26	8.3	2	182	Earl Campbell	10/04/81	Cin	37	4.9	1
212	Derrick Henry	10/18/20	Hou	22	9.6	2	181	Earl Campbell	12/14/80	GB	36	5.0	2
211	Derrick Henry	12/29/19	Hou	32	6.6	3	181	Eddie George	10/08/00	Cin	36	5.0	1
206	Earl Campbell	11/16/80	Chi	31	6.6	0	179	Sid Blanks	12/13/64	NYJ	21	8.5	3
203	Earl Campbell	10/19/80	TB	33	6.2	0	178	Earl Campbell	10/12/80	KC	38	4.7	1
203	Earl Campbell	12/21/80	Min	29	7.0	1	178	Derrick Henry	11/29/20	Ind	27	6.6	3
202	Earl Campbell	10/26/80	Cin	27	7.5	2	178	Travis Henry	10/15/06	Was	32	5.6	1
199	Earl Campbell	11/20/78	Mia	28	7.1	4	176	Eddie George	12/17/00	Cle	34	5.2	3
199	Eddie George	12/09/99	Oak	28	7.1	2	175	Chris Brown	09/09/07	Jac	19	9.2	0
197	Chris Johnson	09/20/09	Hou	16	12.3	2	170	Derrick Henry	12/16/18	NYG	33	5.2	2
195	Earl Campbell	11/22/79	Dal	33	5.9	2	168	Chris Johnson	10/19/08	KC	18	9.3	1
195	Chris Johnson	10/21/12	Buf	18	10.8	2	167	Eddie George	10/16/00	Jac	29	5.8	1

TOP PERFORMANCES: 100-YARD RUSHING GAMES

Yards	Player	Date	Орр	Att	Avg	TD	Yards	Player	Date	Орр	Att	Avg	TD
166	Gary Brown	11/14/93	Cin	26	6.4	1	127	Chris Johnson	12/29/13	Hou	27	4.7	1
166	Earl Campbell	09/02/79	Was	32	5.2	2	126	Mike Rozier	12/11/88	Cin	22	5.7	3
160	Hoyle Granger	12/23/67	Mia	21	7.6	1	126	Chris Johnson	11/11/12	Mia	23	5.5	1
159	Derrick Henry	11/24/19	Jax	19	8.5	2	125	Chris Johnson	09/26/10	NYG	32	3.9	2
158	Earl Campbell	09/23/79	Cin	34	4.6	1	125	Eddie George	10/01/00	NYG	35	3.6	1
157	Earl Campbell	11/02/80	Den	36	4.4	2	125	Eddie George	10/19/97	Was	31	4.0	2
156	Lorenzo White	11/21/94	NYG	27	5.8	0	125	Chris Johnson	11/27/08	Det	16	7.8	2
155	Eddie George	10/17/99	NO	28	5.5	0	125	Lorenzo White	11/26/90	Buf	18	6.9	1
154	Chris Johnson	11/29/09	Ari	18	8.6	1	124	Hoyle Granger	11/26/67	BPA	22	5.6	1
153	Eddie George	11/01/98	Pit	34	4.5	1	123	Earl Campbell	09/04/83	GB	27	4.6	3
153	Chris Johnson	12/04/11	Buf	23	6.7	2	123	Ronnie Coleman	09/15/74	SD	21	5.9	0
152	Chris Brown	09/19/04	Ind	26	5.8	1	123	Eddie George	11/14/99	Cin	29	4.2	2
152	Eddie George	10/06/96	Cin	26	5.8	1	123	Travis Henry	10/08/06	Ind	19	6.5	0
151	Chris Johnson	11/23/09	Hou	29	5.2	0	123	DeMarco Murray	10/27/16	Jax	21	5.9	1
150	Chris Johnson	11/03/13	StL	23	6.5	2	123	DeMarco Murray	11/13/16	GB	17	7.2	1
150	Mike Rozier	09/20/87	Buf	29	5.2	1	122	Earl Campbell	09/06/81	LAN	27	4.5	0
149	Derrick Henry	12/01/19	Ind	26	5.7	1	122	Earl Campbell	11/26/78	Cin	27	4.5	0
149	Earl Campbell	10/14/79	Bal	22	6.8	3	122	Eddie George	11/09/97	NYG	32	3.8	1
149	Rob Carpenter	11/27/77	KC	14	10.6	0	122	Mike Rozier	11/29/87	Ind	26	4.7	0
149	LenDale White	10/19/08	KC	17	8.8	3	122	Chris Johnson	12/17/12	NYJ	21	5.8	1
149	Lorenzo White	10/11/92	Cin	25	6.0	0	121	Eddie George	10/11/98	Bal	30	4.0	0
148	Chris Brown	10/11/04	GB	27	5.5	2	121	Herman Hunter	10/11/87	Cle	28	4.3	0
147	Chris Brown	10/31/04	Cin	32	4.6	1	121	DeMarco Murray	10/09/16	Mia	27	4.5	0
147	Derrick Henry	12/20/20	Det	24	6.1	1	120	Earl Campbell	11/05/79	Mia	32	3.8	0
145	Billy Cannon	12/17/61	Oak	21	6.9	1	120	Rob Carpenter	11/13/77	Oak	19	6.3	0
144 144	Allen Pinkett Mike Rozier	09/01/91 10/25/87	LAA Atl	26 29	5.5 5.0	1 1	119 119	Derrick Henry Fred Willis	9/27/20 11/12/72	Min Phi	26 21	4.6 5.7	2 0
144	Joe Dawkins	11/22/70	Cle	29	6.5	2	118		11/12/72	Den	11	10.7	1
143	Eddie George	09/08/96	Jac	22 17	8.4	1	117	Billy Cannon Chris Johnson	11/03/01	Mia	17	6.9	1
143	Travis Henry	11/19/06	Phi	18	7.9	1	117	Chris Johnson	12/13/09	StL	28	4.2	2
142	Earl Campbell	09/19/82	Sea	30	4.7	1	117	Larry Moriarty	11/11/84	KC	29	4.0	0
142	Earl Campbell	09/25/83	Buf	30	4.7	1	116	Eddie George	10/05/97	Sea	26	4.5	0
142	Ronnie Coleman	09/23/03	TB	25	5.7	0	116	Derrick Henry	09/14/20	Den	31	3.7	0
142	Hoyle Granger	11/12/67	Den	22	6.5	0	116	Lorenzo White	12/09/90	Cle	18	6.4	4
142	Skip Hicks	12/16/01	GB	17	8.4	1	116	Lorenzo White	12/07/92	Chi	21	5.5	1
142	Chris Johnson	12/25/09	SD	21	6.8	1	115	Eddie George	11/23/03	Atl	26	4.4	1
142	Chris Johnson	09/12/10	Oak	27	5.3	2	115	DeMarco Murray	09/24/17	Sea	14	8.2	1
142	Charley Tolar	09/23/62	SD	18	7.9	1	115	Lorenzo White	12/03/89	Pit	23	5.0	1
141	Woody Campbell	12/03/67	Mia	18	7.8	1	114	Gary Brown	12/25/93	SF	19	6.0	0
141	Eddie George	12/01/96	NYJ	28	5.0	2	114	Rob Carpenter	09/21/80	Bal	24	4.8	1
141	Mike Rozier	10/09/88	KC	27	5.2	0	114	Ronnie Coleman	10/23/77	Pit	26	4.4	0
141	Chris Johnson	09/30/12	Hou	25	5.6	0	114	DeMarco Murray	09/25/16	Oak	16	7.1	1
141	Chris Johnson	11/04/12	Chi	16	8.8	1	114	Dave Smith	10/14/62	NYT	20	5.7	1
139	Hoyle Granger	12/14/69	BPA	25	5.6	0	113	Eddie George	11/28/99	Cle	26	4.3	2
138	Earl Campbell	12/04/83	Mia	28	4.9	1	113	Eddie George	10/13/02	Jac	31	3.6	1
138	Hoyle Granger	10/01/67	Den	20	6.9	0	113	Chris Johnson	12/06/09	Ind	27	4.2	0
138	Larry Moriarty	11/18/84	NYJ	23	6.0	1	113	LenDale White	12/09/07	SD	30	3.8	1
137	Earl Campbell	09/03/78	Atl	15	9.1	1	112	Ode Burrell	11/28/65	KC	14	8.0	2
137	Eddie George	10/25/98	Chi	21	6.5	0	112	Earl Campbell	11/18/79	Cin	19	5.9	2
136	Chris Johnson	12/07/08	Cle	19	7.2	1	112	Ronnie Coleman	09/28/75	SD	16	7.0	1
135	Travis Henry	12/24/06	Buf	25	5.4	0	112	Derrick Henry	11/01/20	Cin	18	6.2	1
135	Chris Johnson	11/08/09	SF	25	5.4	2	112	Mike Rozier	11/15/87	Pit	29	3.9	0
134	Earl Campbell	12/16/79	Phi	16	8.4	1	112	Marcus Mariota	12/6/15	Jax	9	12.4	1
134	Eddie George	11/19/00	Cle	36	3.7	3	111	Hoyle Granger	12/03/67	Mia	25	4.4	1
134	Eddie George	11/08/98	TB	27	5.0	1	111	Chris Johnson	10/18/10	Jax	26	4.3	1
134	Chris Johnson	01/03/10	Sea	36	3.7	2	111	Chris Johnson	12/09/10	Hou	22	5.0	1
133	Derrick Henry	11/22/20	Bal	28	4.8	1	110	Ronnie Coleman	10/12/75	Cle	14	7.9	0
133	LenDale White	10/28/07	Oak	25	5.3	0	110	Eddie George	11/27/97	Dal	34	3.2	0
132	Chris Johnson	11/15/09	Buf	26	5.1	2	110	Charley Tolar	11/04/62	DLT	24	4.6	0
131	Derrick Henry	10/16/17	Ind	19	6.9	1	109	Gary Brown	12/12/93	Cle	23	4.7	0
131	Chris Johnson	10/10/10	Dal	19	6.9	2	109	Earl Campbell	12/10/79	Pit	33	3.3	0
131	Earl Campbell	09/16/79	KC	32	4.1	1	109	Earl Campbell	11/30/80	Cle	27	4.0	1
130	Earl Campbell	11/10/80	NE	30	4.3	2	109	Eddie George	10/13/96	Atl	23	4.7	0
130	Earl Campbell	12/11/83	Cle	32	4.1	1	109	Derrick Henry	12/03/17	Hou	11	9.9	1
130	Earl Campbell	10/16/83	Min	29	4.5	1	109	Chris Johnson	09/14/08	Cin	19	5.7	0
130	Eddie George	12/30/01	Cle	26	5.0	2	109	Charley Tolar	09/09/62	Buf	17	6.4	1
130	Chris Johnson	11/13/11	Car	27	4.8	1	108	Earl Campbell	12/02/79	Cle	22	4.9	1
130	Chris Johnson	12/19/10	Hou	24	5.4	1	108	Rodney Thomas	11/05/95	Cle	17	6.4	0
130	Chris Johnson	11/21/10	Was	21	6.2	0	107	Earl Campbell	11/11/79	Oak	32	3.3	1
129	Eddie George	12/14/97	Bal	26 17	5.0	0	107	Earl Campbell	09/10/78	KC Dot	22	4.9	2
128 127	Chris Johnson Sid Blanks	10/18/09	NE Oak	17 6	7.5 21.2	0 0	107 107	Earl Campbell	11/13/83	Det Cin	28 25	3.8 4.3	0 0
121	OIU DIAIIKS	09/19/64	Oak	6	Z1.Z	U	107	Eddie George	10/18/98	Cin	20	4.3	U

TOP PERFORMANCES: 100-YARD RUSHING GAMES

Yards	Player	Date	Орр	Att	Avg	TD	Yards	Player	Date	Орр	Att	Avg	TD
107	Hoyle Granger	12/16/67	SD	27	4.0	1	103	LenDale White	12/23/07	NYJ	23	4.5	0
107	Don Hardeman	09/28/75	SD	27	4.0	1	102	Earl Campbell	10/29/78	Cin	18	5.7	0
107	Travis Henry	11/12/06	Bal	27	4.0	1	102	Eddie George	12/26/99	Jac	26	3.9	0
107	Roy Hopkins	10/26/69	Den	14	7.6	2	102	Eddie George	12/29/02	Hou	25	4.1	1
107	DeMarco Murray	10/23/16	Ind	25	4.3	1	102	Travis Henry	12/31/06	NE	21	4.9	0
107	Dave Smith	10/30/60	Buf	12	8.9	0	102	Larry Moriarty	12/09/84	LAN	24	4.3	1
107	Charley Tolar	12/15/62	NYT	29	3.7	1	101	Chris Brown	09/26/04	Jac	23	4.4	1
106	Earl Campbell	09/15/80	Cle	18	5.9	0	101	Gary Brown	09/03/95	Jac	29	3.5	0
106	Eddie George	10/27/02	Cin	21	5.0	0	101	Earl Campbell	10/09/83	Den	19	5.3	1
106	Eddie George	09/07/97	Mia	23	4.6	1	101	Woody Campbell	11/12/67	Den	16	6.3	1
106	Eddie George	10/12/97	Cin	30	3.5	0	101	Ronnie Coleman	11/27/77	KC	15	6.7	0
106	LenDale White	11/27/08	Det	23	4.6	2	101	Eddie George	12/03/00	Phi	32	3.2	0
105	Earl Campbell	10/15/78	Buf	19	5.5	0	101	Eddie George	12/16/02	NE	31	3.3	0
105	Billy Cannon	11/06/60	Den	16	6.6	0	101	Hoyle Granger	09/09/67	KC	13	7.8	1
105	Charley Tolar	11/11/62	Oak	28	3.8	1	101	Chris Johnson	10/02/11	Cle	23	4.4	0
104	Chris Brown	12/05/04	Ind	19	5.5	0	101	Allen Pinkett	09/08/91	Cin	21	4.8	1
104	Earl Campbell	10/08/78	Oak	25	4.2	0	101	Charley Tolar	09/09/61	Oak	18	5.6	1
104	Hoyle Granger	11/09/69	Cin	15	6.9	0	101	Butch Woolfolk	11/03/85	KC	14	7.2	1
104	Hoyle Granger	12/15/68	BPA	18	5.8	2	100	Chris Brown	09/11/04	Mia	16	6.3	0
104	Chris Johnson	12/20/09	Mia	29	3.6	0	100	Gary Brown	12/19/93	Pit	20	5.0	0
104	Dave Smith	09/11/60	Oak	19	5.5	1	100	Eddie George	09/21/03	NO	29	3.4	1
104	Rodney Thomas	11/26/95	Den	13	8.0	1	100	Eddie George	09/20/98	NE	23	4.3	0
104	LenDale White	10/21/07	Hou	27	3.9	1	100	Derrick Henry	09/29/19	Atl	27	3.7	0
103	Derrick Henry	11/12/20	Ind	19	5.4	0	100	Paul Robinson	12/16/73	Cin	20	5.0	1
103	Derrick Henry	12/08/19	Oak	18	5.7	2	100	Mike Rozier	09/04/88	Ind	25	4.0	1
103	Billy Cannon	12/15/62	NYT	9	11.4	1	100	LenDale White	11/04/07	Car	31	3.2	1
103	Mike Rozier	12/27/87	Cin	20	5.2	0	100	Lorenzo White	09/06/92	Pit	13	7.7	0

TOP PERFORMANCES: 300-YARD PASSING GAMES

Yard	s Player	Date	Орр	Att	Cmp	Pct	TD	Int	Rate	Yard	s Player	Date	Орр	Att	Cmp	Pct	TD	Int	Rate
527	Warren Moon	12/16/90	KC	45	27	60.0	3	0	123.1	345	Warren Moon	11/05/89	Det	38	30	78.9	2	1	111.1
492	Billy Volek	12/19/04	Oak	60	40	66.7	4	1	107.1	344	Marcus Mariota	09/30/18	Phi	43	30	69.8	2	1	99.4
464	George Blanda	10/29/61	Buf	32	18	56.3	4	4	101.0	343	Steve McNair	11/27/05	SF	41	23	56.1	3	1	97.9
457	Jacky Lee	10/13/61	BPA	41	27	65.9	2	2	99.3	343	Warren Moon	11/04/90	LAN	43	26	60.5	1	2	74.1
432	Warren Moon	11/10/91	Dal	56	41	73.2	0	0	95.2	342	George Blanda	12/22/63	Oak	32	20	62.5	5	2	112.2
426	Billy Volek	12/13/04	KC	43	29	67.4	4	0	130.6	342	Warren Moon	10/25/92	Cin	40	27	67.5	2	1	100.2
423	Warren Moon	10/13/91	NYJ	50	35	70.0	2	2	92.3	342	Warren Moon	12/05/93	Atl	42	24	57.1	1	0	91.6
421	Steve McNair	10/12/03	Hou	27	18	66.7	3	0	146.8	341	Steve McNair	09/12/99	Cin	32	21	65.6	3	1	119.4
418	George Blanda	11/19/61	NYT	32	20	62.5	7	1	132.8	340	Lynn Dickey	11/04/73	Bal	32	22	68.8	3	2	108.9
414	Warren Moon	12/23/89	Cle	51	32	62.7	2	1	93.1	339	Warren Moon	12/15/85	Cle	48	22	45.8	2	2	66.2
413	Pete Beathard	09/09/68	KC	48	23	47.9	2	3	65.7	338	Pete Beathard	11/16/69	Den	41	20	48.8	1	1	75.1
402	Ryan Fitzpatrick	12/15/13	Ari	58	36	62.1	4	2	91.3	338	Cody Carlson	11/16/69	Det	33	24	72.7	1	2	90.2
399	, ,		Cle	44	31			1	111.8	338	,		Buf	42	28	66.7	1		79.3
	Warren Moon	11/17/91				70.5	3	4			Warren Moon	09/24/89			23		2	2	
398	Steve McNair	09/29/02	Oak	46	32	69.6			74.4	334	Steve McNair	11/25/01	Pit	37		62.2			87.0
398	Warren Moon	10/05/86	Det	38	21	55.3	1	3	67.7	334	Steve McNair	12/01/02	NYG	43	30	69.8	3	0	115.8
397	Warren Moon	09/09/90	Atl	52	31	59.6	4	2	93.2	334	Warren Moon	10/06/91	Den	31	19	61.3	2	1	106.1
393	George Blanda	11/01/64	Buf	68	37	54.4	1	3	58.0	334	Billy Volek	11/14/04	Chi	44	27	61.4	2	1	90.5
391	Ryan Tannehill	12/08/19	Oak	27	21	77.8	3	1	140.4	331	Jacky Lee	11/25/60	BPA	38	21	55.3	1	0	93.2
389	Ryan Tannehill	12/06/20	Cle	45	29	64.4	3	1	104.8	331	Ryan Tannehill	11/03/19	Car	39	27	69.2	1	2	82.3
388	Ken Stabler	11/23/80	NYJ	51	33	64.7	4	4	81.2	330	Cody Carlson	12/13/92	GB	36	25	69.4	0	2	75.0
387	Vince Young	11/29/09	Ari	43	27	62.8	1	0	99.7	330	Warren Moon	12/08/85	NYG	47	26	55.3	2	2	73.9
386	George Blanda	09/16/62	BPA	36	20	55.6	3	4	81.3	330	Warren Moon	09/06/92	Pit	45	29	64.4	2	5	61.6
381	Warren Moon	10/28/90	NYJ	43	30	69.8	1	0	104.9	329	Dan Pastorini	10/17/76	SD	39	25	64.1	3	1	105.6
378	Jake Locker	09/23/12	Det	42	29	69.0	2	0	113.0	329	Don Trull	11/13/66	BPA	45	23	51.1	3	0	97.4
377	Gifford Nielsen	12/20/81	Pit	37	24	64.9	3	2	103.1	328	George Blanda	11/06/64	BPA	44	20	45.5	2	1	76.7
371	Marcus Mariota	11/08/15	NO	39	28	71.8	4	0	135.7	327	Warren Moon	11/29/87	Ind	44	24	54.5	3	2	82.3
369	Warren Moon	10/14/90	Cin	33	21	63.6	5	1	128.7	326	Jake Locker	10/20/13	SF	41	25	61.0	2	1	92.1
369	Warren Moon	11/07/93	Sea	55	36	65.5	2	2	81.6	324	Warren Moon	11/24/91	Pit	48	24	50.0	2	5	46.2
367	Marcus Mariota	09/27/15	Ind	44	27	61.4	2	2	84.2	322	Warren Moon	11/18/90	Cle	32	24	75.0	5	0	146.1
366	George Blanda	11/13/60	LAC	55	31	56.4	3	4	64.7	321	Warren Moon	10/18/92	Den	39	23	59.0	2	1	91.9
366	Ryan Tannehill	10/18/20	Hou	41	30	73.2	4	1	122.6	321	Ryan Tannehill	09/27/20	Min	37	23	62.2	0	1	78.8
365	Warren Moon	09/09/84	Ind	43	23	53.5	0	0	82.0	320	Ryan Fitzpatrick	11/24/13	Oak	42	30	71.4	2	0	109.2
364	Warren Moon	12/22/85	Ind	40	22	55.0	2	2	81.7	317	Warren Moon	10/15/89	Chi	26	16	61.5	2	2	97.8
361	Warren Moon	09/13/92	Ind	39	29	74.4	2	0	119.7	315	Warren Moon	09/08/91	Cin	37	22	59.5	1	1	84.9
360	Steve McNair	10/05/03	NE	45	23	51.1	0	1	68.8	315	Jerry Rhome	12/13/70	Cin	54	27	50.0	2	2	65.0
358	Matt Hasselbeck	09/18/11	Bal	42	30	71.4	1	1	95.1	314	Pete Beathard	10/20/69	NYJ	47	23	48.9	1	3	51.2
356	Warren Moon	10/21/84	SF	33	25	75.8	2	2	105.1	313	Marcus Mariota	11/06/16	SD	43	27	62.8	3	2	88.6
355	Warren Moon	09/30/90	SD	46	27	58.7	2	1	88.6	312	George Blanda	10/25/64	SD	37	22	59.5	1	2	73.3
355	Neil O'Donnell	10/03/99	SF	40	20	50.0	2	1	87.0	312	Ryan Tannehill	10/20/19	LAC	29	23	79.3	2	1	120.1
354	Dan Pastorini	10/03/33	StL	40	26	65.0	1	0	101.5	311	Matt Hasselbeck	09/25/11	Den	36	27	75.0	2	0	119.1
352	Chris Chandler	09/24/95	Cin	26	23	88.5	4	0	158.3	310	Steve McNair	12/18/05	Sea	38	23	60.5	2	0	104.1
				33	20		4	1						44	25		1	0	
351	George Blanda	12/03/61	SD			60.6		-	123.9	310	Warren Moon	11/09/86	Cin			56.8		-	86.4
350	George Blanda	12/17/61	Oak	31	18	58.1	4	2	110.2	310	Warren Moon	09/26/93	LAN	42	19	45.2	1	2	58.6
350	Matt Hasselbeck	12/24/11	Jac	40	24	60.0	1	2	76.0	310	Warren Moon	09/13/87	LAN	43	21	48.8	2	2	68.9
348	Archie Manning	09/04/83	GB	34	22	64.7	1	2	83.9	310	Neil O'Donnell	09/19/99	Cle	40	31	77.5	1	0	107.3
345	Zach Mettenberger	11/23/14	Phi	39	20	51.3	2	1	88.1	309	Jake Locker	12/02/12	Hou	45	21	46.7	1	3	49.2

TOP PERFORMANCES: 300-YARD PASSING GAMES

Yard	s Player	Date	Орр	Att	Cmp	Pct	TD	Int	Rate
308	George Blanda	09/22/63	NYJ	37	25	67.6	1	2	79.6
308	George Blanda	11/07/65	Oak	60	27	45.0	2	3	51.3
308	Steve McNair	12/08/96	Jac	37	24	64.9	1	1	88.6
308	Warren Moon	09/23/90	Ind	39	29	74.4	3	1	111.9
306	Marcus Mariota	11/16/17	Pit	33	22	66.7	1	4	8.66
306	Marcus Mariota	10/16/17	Ind	32	23	71.9	1	1	99.2
306	Warren Moon	12/16/84	Cle	31	19	61.3	0	0	94.3
305	Vince Young	11/19/07	Den	41	26	63.4	1	2	73.7
304	George Blanda	10/24/65	KC	33	19	57.6	5	0	128.0
304	Marcus Mariota	09/19/19	Jax	40	23	57.5	0	0	81.7
304	Warren Moon	10/26/86	LAA	46	18	39.1	0	4	26.0

Yard	s Player	Date	Opp	Att	Cmp	Pct	TD	Int	Rate
303	George Blanda	09/25/66	Buf	54	23	42.6	2	5	34.7
303	Marcus Mariota	11/26/18	Hou	23	22	95.7	2	0	147.7
303	Warren Moon	12/02/84	Pit	45	27	60.0	1	3	59.8
302	Steve McNair	12/09/01	Min	33	25	75.8	2	0	123.5
300	George Blanda	10/02/66	Den	37	15	40.5	5	2	86.7
300	Archie Manning	09/18/83	Pit	35	16	45.7	1	4	45.8
300	Warren Moon	11/26/90	Buf	22	16	72.7	2	0	145.1
300	Kerry Collins	01/02/11	Ind	39	28	71.8	2	0	111.1

TOP PERFORMANCES: 100-YARD RECEIVING GAMES

Yards	Player	Date	Орр	Rec	Avg	TD	Yards	Player	Date	Орр	Rec	Avg	TD
272	Charlie Hennigan	10/13/61	BPA	13	20.9	1	143	Charley Frazier	11/06/64	BPA	9	15.9	1
245	Haywood Jeffires	12/16/90	KC	9	27.2	1	143	Charlie Joiner	12/13/70	Cin	6	23.8	2
233	Drew Bennett	12/13/04	KC	12	19.4	3	143	Yancey Thigpen	10/03/99	SF	6	23.8	1
232	Charlie Hennigan	10/29/61	Buf	9	25.8	2	142	Delanie Walker	09/14/14	Dal	10	14.2	1
225	Kenny Britt	10/24/10	Phi	7	32.1	3	141	Drew Hill	12/23/89	Cle	10	14.1	2
214	Charlie Hennigan	12/03/61	SD	10	21.4	3	140	Bill Groman	10/16/60	DLT	10	14.0	1
210	Drew Hill	12/22/85	Ind	9	23.3	2	139	Dave Casper (TE)	12/20/81	Pit	6	23.2	3
202	Charlie Hennigan	09/16/62	BPA	8	25.3	2	139	Willard Dewveall (TE)	11/25/62	SD	3	46.3	2
197	Tim Smith	09/04/83	GB	8	24.6	1	139	Drew Hill	11/13/88	Sea	8	17.4	1
188	Charlie Hennigan	09/27/64	Den	11	17.1	0	139	Haywood Jeffires	11/28/93	Pit	7	19.9	1
186	Charlie Hennigan	09/22/63	NYJ	9	20.7	1	138	Charlie Hennigan	10/17/64	NYJ	8	17.3	1
186	Haywood Jeffires	10/13/91	NYJ	13	14.3	0	138	Drew Hill	10/26/86	LAA	7	19.7	0
186	Derrick Mason	01/06/02	Cin	9	20.7	2	138	Billy Johnson	12/18/77	Cin	6	23.0	1
185	Drew Hill	11/09/86	Cin	10	18.5	0	137	Willard Dewveall (TE)	12/22/63	Oak	7	19.6	2
182	Corey Davis	12/06/20	Cle	11	16.5	1	137	Derrick Mason \ /	12/14/03	Buf	9	15.2	0
182	Charley Frazier	09/19/65	BPA	6	30.3	2	136	Kenny Britt	09/11/11	Jax	5	27.2	2
182	Bill Groman	11/20/60	Den	3	60.7	2	136	Ken Burrough	10/17/76	SD	5	27.2	2
181	Charlie Hennigan	11/29/64	BPA	12	15.1	0	135	A.J. Brown	11/24/19	Jax	4	33.8	1
180	Ken Burrough	11/06/77	Chi	6	30.0	2	135	Kenny Britt	09/18/11	Bal	9	15.0	1
179	Mike Montgomery	10/20/74	StL	9	19.9	1	135	Webster Slaughter	11/07/93	Sea	9	15.0	1
177	Ken Burrough	11/02/75	KC	7	25.3	2	134	Bill Groman	11/05/61	Den	3	44.7	2
177	Derrick Mason	10/12/03	Hou	6	29.5	3	134	Drew Hill	11/29/87	Ind	7	19.1	2
171	Bill Groman	11/25/60	BPA	9	19.0	1	133	Curtis Duncan	10/18/92	Den	5	26.6	0
169	Jared Cook (TE)	12/24/11	Jac	8	21.1	1	133	Charlie Hennigan	09/14/63	Den	4	33.3	0
167	Tim Smith	12/16/84	Cle	7	23.9	0	133	Derrick Mason	12/01/03	NYJ	11	12.1	1
162	Kevin Dyson	09/12/99	Cin	9	18.0	2	132	Drew Hill	10/27/85	StL	6	22.0	1
161	Corey Davis	09/30/18	Phi	9	17.9	1	132	Alvin Reed (TE)	10/27/68	Buf	4	33.0	2
160	Drew Bennett	12/19/04	Oak	13	12.3	2	132	Kendall Wright	11/30/14	Hou	7	18.9	1
160	Charlie Hennigan	11/01/64	Buf	12	13.3	0	131	Sid Blanks (RB)	09/12/64	SD	13	10.3	0
159	Tim Smith	09/16/84	SD	5	31.8	1	131	Nate Washington	09/12/04	SD	8	16.4	0
158		11/13/66	BPA	6	26.3	2	130	Curtis Duncan	11/18/90	Cle	7	18.6	1
156	Charley Frazier		Pit	8	20.5 19.5	1	130			Den	7	18.6	0
155	Ernest Givins	11/16/86 11/23/14	Phi	5	31.0	0	130	Charlie Hennigan	10/17/65	Cin	9	14.4	1
155	Delanie Walker					0	130	Butch Woolfolk (RB)	12/01/85				1
	Ernest Givins	10/05/86	Det	5 7	31.0		129	Nate Washington	12/11/11	NO	6	21.7	
155	Bill Groman	11/06/60	Den		22.1	2	1	Ken Burrough	12/21/75	Cle	5	25.8	1
154	Charley Frazier	10/02/66	Den	5	30.8	3	129	Mac Haik	12/07/68	Buf	6	21.5	1
153	A.J. Brown	10/25/20	Pit	6	25.5	1	129	Drew Hill	12/01/85	Cin	7	18.4	0
153	A.J. Brown	12/08/19	Oak	5	30.6	2	129	Drew Hill	10/27/91	Cin	6	21.5	1
152	Bill Groman	11/19/61	NYT	5	30.4	3	128	Kenny Britt	12/19/10	Hou	6	21.3	0
151	A.J. Brown	01/03/21	Hou	10	15.1	1	128	Kenny Britt	11/29/09	Ari	7	18.3	1
151	Ernest Givins	10/06/91	Den	5	30.2	0	128	Corey Davis	11/01/20	Cin	8	16.0	1
150	Dave Casper (TE)	11/30/80	Cle	7	21.4	1	128	Charley Frazier	09/25/66	Buf	6	21.3	1
150	Bill Groman	12/18/60	BPA	7	21.4	0	128	Ernest Givins	10/08/89	NE	5	25.6	0
150	Jerry LeVias	11/16/69	Den	7	21.4	1	128	Drew Hill	10/15/89	Chi	5	25.6	1
150	Tim Smith	12/11/83	Cle	7	21.4	2	128	Mike Holston	12/20/81	Pit	5	25.6	0
150	Kendall Wright	12/15/13	Ari	12	12.5	0	127	Billy Parks	11/04/73	Bal	5	25.4	1
148	Drew Bennett	11/14/04	Chi	6	24.7	1	127	Chris Sanders	12/08/96	Jac	7	18.1	0
148	Drew Hill	10/30/88	Was	9	16.4	3	126	Ernest Givins	11/22/87	Cle	3	42.0	1
147	Justin Gage	11/16/08	Jac	4	36.8	2	125	Corey Davis	11/11/18	NE	7	17.9	1
147	Chris Sanders	11/26/95	Den	5	29.4	2	125	Tim Smith	12/15/85	Cle	7	17.9	1
147	Tim Smith	09/25/83	Buf	11	13.4	0	124	Drew Bennett	12/05/04	Ind	3	41.3	3
145	Ken Burrough	11/03/74	NYJ	7	20.7	0	124	A.J. Brown	12/29/19	Hou	4	31.0	1
145	Charlie Hennigan	09/09/62	Buf	10	14.5	2	124	Delanie Walker	11/13/16	GB	9	13.8	1
145	Charlie Hennigan	10/25/64	SD	8	18.1	2	124	Oliver Williams	10/18/87	NE	9	13.8	1
144	Drew Hill	11/17/91	Cle	11	13.1	2	124	Roydell Williams	10/21/07	Hou	5	24.8	0
143	Kenny Britt	12/09/12	Ind	8	17.9	0	124	Butch Woolfolk (RB)	10/06/85	Den	8	15.5	1

TOP PERFORMANCES: 100-YARD RECEIVING GAMES

	5 1		_	_				D 1	5.4	_	_		
Yards		Date	Opp	Rec 6	Avg 20.5	TD 0	<u>Yards</u> 109		Date 11/26/00	Opp	7 Rec	Avg 15.6	
123 123	Ken Burrough Bill Groman	11/18/79 10/22/61	Cin DLT	4	30.8	2	109	Eddie George (RB) Ernest Givins	09/09/90	Jac Atl	4	27.3	2
123	Charlie Hennigan	12/17/61	Oak	5	24.6	0	109	Bill Groman	10/13/61	BPA	5	21.8	1
123	Charlie Hennigan	11/19/61	NYT	8	15.4	1	109	Charlie Hennigan	09/24/61	SD	6	18.2	0
123	Charlie Hennigan	09/28/63	Buf	8	15.4	3	109	Charlie Hennigan	10/08/61	Buf	4	27.3	0
123	Drew Hill	09/23/90	Ind	10	12.3	0	109	Drew Hill	12/20/87	Pit	4	27.3	2
123	Webster Slaughter	12/24/94	NYJ	8	15.4	0	109	Drew Hill	12/27/87	Cin	6	18.2	0
122	Ken Burrough	12/19/71	SD	4	30.5	1	109	Justin Hunter	11/24/13	Oak	6	18.2	1
122	Billy Cannon (RB)	11/19/61	NYT	7	17.4	3	109	Derrick Mason	09/08/02	Phi	7	15.6	0
122	Charlie Hennigan	12/08/63	BPA	9	13.6	2	109	Delanie Walker	11/19/15	Jac	8	13.6	0
122	Haywood Jeffires	11/24/91	Pit	8	15.3	1	108	Willard Dewveall (TE)	12/17/61	Oak	3	36.0	2
122	Jerry LeVias	10/26/69	Den	4	30.5	1	108	Ernest Givins	09/11/88	LAA	9	12.0	1
122	Derrick Mason	12/02/01	Cle	3	40.7	2	108	Ernest Givins	12/14/86	Min	6	18.0	1
122	Rishard Matthews	11/20/16	Ind	9	13.6	0	108	Ronnie Harmon (RB)	11/10/96	NO	7	15.4	1
122	Alvin Reed (TE)	09/29/68	Oak	8 9	15.3 13.4	0 1	108	Charlie Hennigan	10/22/61	DLT Atl	4 8	27.0 13.5	1 1
121 120	Derrick Mason	12/19/04 12/21/80	Oak Min	9 7	17.1	1	108 108	Webster Slaughter Tim Smith	12/05/93 12/02/84	Pit	o 7	15.5	0
120	Dave Casper (TE) Tim Smith	12/21/80	NYG	7	17.1	1	108	Ken Burrough	10/10/76	Den	5	21.4	0
120	Butch Woolfolk (RB)	09/08/85	Mia	3	40.0	1	107	Billy Cannon (RB)	12/02/62	Den	5	21.4	2
119	Charley Frazier	11/20/66	Buf	4	29.8	1	107	Ernest Givins	09/26/93	LAN	3	35.7	1
119	Ernest Givins	12/18/88	Cle	6	19.8	0	107	Drew Hill	11/15/87	Pit	4	26.8	1
119	Dorial Green-Beckham	12/06/15	Jax	5	23.8	1	107	Derrick Mason	12/16/01	GB	8	13.4	1
119	Charlie Hennigan	09/19/64	Oak	7	17.0	1	107	Alvin Reed (TE)	09/09/68	KC	4	26.8	0
119	Alvin Reed (TE)	10/20/69	NYJ	7	17.0	0	107	Tim Smith `	11/11/84	KC	8	13.4	0
118	Ernest Givins	11/20/88	Pho	5	23.6	2	107	Damian Williams	11/13/11	Car	5	21.4	1
118	Derrick Mason	09/15/02	Dal	7	16.9	0	106	Drew Bennett	09/10/06	NYJ	8	13.3	0
118	Kalif Raymond	09/27/20	Min	3	39.3	0	106	Ken Burrough	12/03/72	Atl	4	26.5	0
117	Ken Burrough	11/04/73	Bal	7	16.7	0	106	Charley Frazier	10/20/63	Buf	3	35.3	1
117	Ernest Givins	09/13/87	LAN	6	19.5	1	106	Bill Groman	10/09/60	NYT	6	17.7	0
117	Bill Groman	11/12/61	BPA	6	19.5	1	106	Gary Wellman	01/02/94	NYJ	8	13.3	0
117	Haywood Jeffires	09/06/92	Pit	7	16.7	0	106	Lorenzo White (RB)	09/13/92	Ind	4	26.5	1
117 117	Nate Washington	12/22/13	Jac Was	6 5	19.5 23.4	1 0	105 105	Mike Barber (TE)	11/10/80	NE NO	3 8	35.0 13.1	1 1
117	Nate Washington Nate Washington	11/21/10 10/31/10	Was SD	4	29.3	1	105	Drew Bennett Kenny Britt	09/21/03 10/04/09	Jac	7	15.0	0
116	Derrick Mason	12/01/02	NYG	12	9.7	1	105	Chris Brown (RB)	11/27/05	SF	3	35.0	1
116	Ben Troupe (TE)	12/01/02	Sea	6	19.3	0	105	Rishard Matthews	12/18/16	KC	4	26.3	0
115	Drew Bennett	11/12/06	Bal	6	19.2	0	105	Carl Pickens	09/24/00	Pit	2	52.5	0
115	Bill Groman	09/11/60	Oak	6	19.2	1	105	Bo Scaife (TE)	09/07/08	Jac	6	17.5	0
115	Nate Washington	11/20/11	Atl	9	12.8	2	105	Nate Washington	09/29/13	NYJ	4	26.3	2
114	Jim Beirne	11/09/69	Cin	6	19.0	2	105	Lorenzo White (RB)	12/20/92	Cle	6	17.5	0
114	A.J. Brown	12/15/19	Hou	8	14.3	1	104	Kevin Dyson ` ´	09/10/00	KC	6	17.3	1
114	Billy Cannon (RB)	12/10/61	NYT	5	22.8	2	104	Justin Gage	12/30/07	Ind	7	14.9	0
114	Drew Hill	12/21/86	Buf	5	22.8	0	104	Justin Gage	12/21/08	Pit	5	20.8	1
114	Justin Hunter	12/08/13	Den	4	28.5	1	104	Ernest Givins	10/16/88	Pit	5	20.8	1
114	Derrick Mason	11/25/01	Pit	7	16.3	0	104	Leonard Harris	10/11/87	Cle	6	17.3	0
114	Rishard Matthews	01/01/17	Hou	9	12.7	1	104	Charlie Hennigan	11/15/64	Oak	6	17.3	0
114	Rishard Matthews	11/16/17	Pit	5	22.6	1	104	Billy Johnson	11/28/76	Atl	5	20.8	1
114	Bob McLeod (TE)	12/09/62	Oak	5	22.8	1	104	Derrick Mason	09/19/04	Ind	8	13.0	0
113 113	Drew Bennett Corey Davis	12/10/06 11/22/20	Hou Bal	6 5	18.8 22.6	0 0	104 104	Chris Sanders Taywan Taylor	09/24/95 12/02/18	Cin NYJ	2	52.0 34.7	2 0
113	Anthony Firkser (TE)	10/18/20	Hou	8	14.1	1	104	Jim Beirne	11/28/68	KC	4	25.8	1
113	Dorial Green-Beckham		NE	6	18.8	0	103	Drew Hill	12/08/85	NYG	6	17.2	0
113	Charlie Hennigan	09/09/61	Oak	4	28.3	1	103	Haywood Jeffires	09/11/94	Dal	6	17.2	0
113	Charlie Hennigan	11/25/60	BPA	7	16.1	0	103	Derrick Mason	10/01/00	NYG	6	17.2	1
113	Drew Hill	11/24/88	Dal	9	12.6	1	103	Jared Cook (TE)	12/18/11	Ind	9	11.4	0
112	A.J. Brown	12/13/20	Jax	7	16.0	1	103	Kendall Wright	11/24/13	Oak	6	17.2	1
112	Ken Burrough	12/14/75	Oak	4	28.0	2	102	Dave Casper (TE)	12/19/82	Phi	5	20.4	1
112	Pat Coleman	09/25/94	Cin	4	28.0	0	102	Willie Frazier (TE)	11/06/64	BPA	2	51.0	1
112	Kevin Dyson	11/25/01	Pit	4	28.0	1	102	Ernest Givins	11/23/86	Ind	7	14.6	0
112	John White (TE)	09/24/61	SD	6	18.7	1	102	Bill Groman	10/23/60	NYT	5	20.4	3
112	Nate Washington	09/23/12	Det	3	37.3	1	102	Drew Hill	11/26/90	Buf	6	17.0	0
111	Ken Burrough	10/26/75	Det	3	37.0	1	102	Drew Hill	12/13/87	NO	4	25.5	0
111	Charlie Hennigan	11/22/64	KC	8	13.9	2	102	Chris Sanders	12/01/96	NYJ	3	34.0	1
110	Corey Davis	12/20/20	Det	4	27.5	1	102	Tim Smith	09/09/84	Ind	6	17.0	0
110	Kevin Dyson	12/02/01	Cle	6	18.3	0	102	Yancey Thigpen	09/27/98	Jac NV I	6	17.0	2
110 110	Charlie Hennigan	11/13/60 12/06/69	LAC NYJ	8 9	13.8 12.2	0 1	102 101	Nate Washington A.J. Brown	12/14/14 11/08/20	NYJ Chi	6 4	17.0 25.3	0 1
110	Jerry LeVias Webster Slaughter	09/18/94	Buf	9 4	27.5	0	101	Corey Davis	09/14/20	Den	4 7	25.3 14.4	0
109	Drew Bennett	10/03/04	SD	9	12.1	0	101	Ernest Givins	10/14/90	Cin	6	16.8	1
109	Ken Burrough	11/11/79	Oak	3	36.3	2	101	Bill Groman	12/10/61	NYT	5	20.2	0
	· J ··		- ***	-						-	-		-

TOP PERFORMANCES: 100-YARD RECEIVING GAMES

Yards	Player	Date	Орр	Rec	Avg	TD
101	Bill Groman	12/11/60	Buf	3	33.7	1
101	Charlie Hennigan	10/01/61	DLT	3	33.7	1
101	Charlie Hennigan	09/07/63	Oak	7	14.4	1
101	Drew Hill	11/05/89	Det	9	11.2	1
101	Drew Hill	11/08/87	SF	4	25.3	0
101	Mike Holston	11/29/81	Atl	8	12.6	1
101	Roy Hopkins (RB)	11/08/70	KC	6	16.8	0
101	Brandon Jones	12/24/06	Buf	5	20.2	1
101	Jerry LeVias	11/29/70	Den	3	33.7	2
101	Jerry LeVias	11/23/69	Mia	4	25.3	1
101	Chris Sanders	10/18/98	Cin	3	33.7	0
101	Tajaé Sharpe	10/21/18	LAC	7	14.4	0
101	Tim Smith	10/21/84	SF	6	16.8	1
101	Kendall Wright	09/13/15	TB	4	25.3	1
100	Dave Casper (TE)	11/28/82	NE	6	16.7	1

Yards	Player	Date	Opp	Rec	Avg	TD
100	Curtis Duncan	12/13/92	GB	6	16.7	0
100	Charley Frazier	09/03/66	Den	6	16.7	3
100	A.J. Brown	09/08/19	Cle	3	33.3	0
100	Ernest Givins	10/25/92	Cin	8	12.5	1
100	Ernest Givins	11/26/92	Det	4	25.0	0
100	Bill Groman	10/29/61	Buf	2	50.0	2
100	Drew Hill	11/20/88	Pho	5	20.0	1
100	Chris Johnson (RB)	11/15/09	Buf	9	11.1	0
100	Charlie Joiner	10/25/70	SD	5	20.0	1
100	Chris Sanders	12/19/99	Atl	5	20.0	1
100	Chris Sanders	12/14/97	Bal	7	14.3	0
100	Chris Sanders	10/13/96	Atl	4	25.0	1
100	Frank Wycheck (TE)	10/21/01	Det	7	14.3	1

CAREER 100-YARD RECEIVING GAMES

	CAREER 100 TA	ND MEGELV
No.	Player	W-L-T
26	Charlie Hennigan	12-14-0
24	Drew Hill	15-9-0
18	Ernest Givins	7-11-0
14	Ken Burrough	12-2-0
13	Derrick Mason	7-6-0
10	Tim Smith	3-7-0
9	Drew Bennett	3-6-0
9	A.J. Brown	7-2-0
9	Nate Washington	4-5-0
8	Charles Frazier	3-5-0
8	Bill Groman	8-0-0
8	Chris Sanders	6-2-0
7	Kenny Britt	4-3-0
7	,	5-2-0
6	Corey Davis	3-3-0
5	Haywood Jeffires	3-3-0 3-1-1
-	Jerry LeVias	
5	Kendall Wright	3-2-0
4	Kevin Dyson	3-1-0
4	Rishard Matthews	2-2-0
4	Alvin Reed	1-3-0
4	Webster Slaughter	2-2-0
4	Delanie Walker	1-3-0
3	Curtis Duncan	1-2-0
3	Justin Gage	3-0-0
2	Mike Barber	2-0-0
2	Jim Bierne	0-1-1
2	Jared Cook	1-1-0
2	Willard Dewveall	1-1-0
2	Dorial Green-Beckham	1-1-0
2	Justin Hunter	1-1-0
2	Billy Johnson	2-0-0
2	Charlie Joiner	0-1-1
2	Yancey Thigpen	0-2-0
2	Lorenzo White	2-0-0
2	Butch Woolfolk	1-1-0
1	Sid Blanks	0-1-0
1	Chris Brown	1-0-0
1	Pat Coleman	1-0-0
1	Anthony Firkser	1-0-0
1	Willie Fraizer	1-0-0
1	Eddie George	0-1-0
1	Mac Haik	1-0-0
1	Ronnie Harmon	1-0-0
1	Leonard Harris	1-0-0
1	Mike Holston	0-1-0
1	Roy Hopkins	0-1-0
1	Chris Johnson	1-0-0
1	Brandon Jones	1-0-0
1	Mike Montgomery	0-1-0
1	Dave Parks	1-0-0
1	Carl Pickens	1-0-0

CAREER 100-YARD RECEIVING GAMES

No.	Player	W-L-T	
1	Kalif Raymond	1-0-0	
1	Bo Scaife	1-0-0	
1	Tajaé Sharpe	0-1-0	
1	Taywan Taylor	1-0-0	
1	Ben Troupe	0-1-0	
1	Gary Wellman	1-0-0	
1	John White	0-1-0	
1	Damian Williams	1-0-0	
1	Oliver Williams	0-1-0	
1	Roydell Williams	1-0-0	
1	Frank Wycheck	1-0-0	

CAREER 100-YARD RUSHING GAMES

	No.	Player	W-L-T
	39	Earl Campbell	28-11-0
	36	Eddie George	30-6-0
	35	Chris Johnson	26-9-0
	20	Derrick Henry	18-2-0
	11	Hoyle Granger	8-2-1
	8	Mike Rozier	6-2-0
	7	Chris Brown	4-3-0
	7	LenDale White	6-1-0
	7	Lorenzo White	4-3-0
	6	Gary Brown	6-0-0
	6	Ronnie Coleman	5-1-0
	6	DeMarco Murray	4-2-0
	6	Charlie Tolar	6-0-0
	6	Travis Henry	3-3-0
	5	Billy Cannon	5-0-0
	3 3 2 2 2 2	Rob Carpenter	2-1-0
	3	Larry Moriarty	2-1-0
	3	Dave Smith	3-0-0
	2	Sid Blanks	2-0-0
	2	Woody Campbell	2-0-0
	2	Allen Pinkett	2-0-0
	2	Rodney Thomas	2-0-0
	1	Ode Burrell	0-1-0
	1	Joe Dawkins	0-1-0
	1	Don Hardeman	1-0-0
	1	Skip Hicks	1-0-0
	1	Roy Hopkins	1-0-0
	1	Marcus Mariota	1-0-0
	1	Paul Robinson	0-1-0
	1	Fred Willis	0-1-0
	1	Butch Woolfolk	1-0-0
ı			

CAREER 300-YARD PASSING GAMES

No.	Player	W-L-T	No.	Player	W-L-T
38	Warren Moon	20-18-0	1	Pete Beathard	0-0-1
15	George Blanda	5-10-0	1	Chris Chandler	1-0-0
10	Steve McNair	4-6-0	1	Kerry Collins	0-1-0
8	Marcus Mariota	3-5-0	1	Lynn Dickey	1-0-0
6	Ryan Tannehill	5-1-0	1	Zach Mettenberger	0-1-0
3	Matt Hasselbeck	3-0-0	1	Gifford Nielsen	1-0-0
3	Jake Locker	1-2-0	1	Jerry Rhome	0-1-0
3	Billy Volek	0-3-0	1	Ken Stabler	0-1-0
3	Dan Pastorini	0-3-0	1	Don Trull	0-1-0
2	Cody Carlson	1-1-0			
2	Ryan Fitzpatrick	1-1-0			
2	Jacky Lee	1-0-1			
2	Archie Manning	0-2-0			
2	Neil O'Donnell	1-1-0			
2	Vince Young	1-1-0			

TOP PERFORMANCES BY TEAMMATES

GAMES WITH MORE THAN ONE 100-YARD RUSHER

Dec. 15, 1962	@ New York, Billy Cannon (9-103) and Charlie Tolar (29-107)
Nov. 12, 1967	@ Denver, Woody Campbell (16-101) and Hoyle Granger (22-142)
Dec. 3, 1967	vs. Miami, Woody Campbell (18-141) and Hoyle Granger (25-111)
Sep. 28, 1975	vs. San Diego, Ronnie Coleman (16-112) and Don Hardeman (27-107)
Nov. 27, 1977	vs. Kansas City, Rob Carpenter (14-149) and Ronnie Coleman (15-101)
Oct. 19, 2008	@ Kansas City, Chris Johnson (18-168) and LenDale White (17-149)
Nov. 27, 2008	@ Detroit, Chris Johnson (16-125) and LenDale White (23-106)

GAMES WITH MORE THAN ONE 100-YARD RECEIVER

Nov. 25, 1960	@ Boston, Bill Groman (9-171) and Charlie Hennigan (7-113)
Sep. 24, 1961	@ San Diego, Charlie Hennigan (6-109) and John White (6-112)
Oct. 13, 1961	@ Boston, Bill Groman (8-148) and Charlie Hennigan (13-272)
Oct. 22, 1961	vs. Dallas, Bill Groman (4-123) and Charlie Hennigan (4-108)
Sep. 12, 1964	@ San Diego, Sid Banks (12-131) and Charlie Hennigan (7-104)
Nov. 6, 1964	@ Boston, Charles Frazier (9-143) and Willie Frazier (2-102)
Nov. 4, 1973	@ Baltimore, Ken Burrough (7-117) and Dave Parks (5-127)
Nov. 20, 1978	vs. Miami, Mike Barber (4-112) and Ken Burrough (6-103)
Nov. 20, 1988	vs. Phoenix, Ernest Givens (5-118) and Drew Hill (5-100)
Nov. 25, 2001	vs. Pittsburgh, Kevin Dyson (4-112) and Derrick Mason (7-114)
Dec. 2, 2001	@ Cleveland, Kevin Dyson (6-110) and Derrick Mason (3-122)
Dec. 19, 2004	@ Oakland, Derrick Mason (9-121) and Drew Bennett (13-160)
Nov. 24, 2013	@ Oakland, Justin Hunter (6-109) and Kendall Wright (6-103)

GAMES WITH 300-YARD PASSER, TWO 100-YARD RECEIVERS

Nov. 25, 1960	at Boston, Jackie Lee (331 yards passing), Bill Groman (171 receiving), Charlie Hennigan (113 receiving)
Oct. 13, 1961	at Boston, Jacky Lee (457 yards passing), Charlie Hennigan (272 receiving), Bill Groman (148 receiving)
Nov. 6, 1964	at Boston, George Blanda (328 yards passing), Charles Frazier (143 receiving), Willie Frazier (102 receiving)
Nov. 4, 1973	at Baltimore, Lynn Dickey (340 yards passing), Dave Parks (127 receiving), Ken Burrough (117 receiving)
Nov. 25, 2001	vs. Pittsburgh, Steve McNair (334 yards passing), Derrick Mason (114 receiving), Kevin Dyson (112 receiving)
Dec. 19, 2004	at Oakland, Billy Volek (492 yards passing), Drew Bennett (160 receiving), Derrick Mason (121 receiving)
Nov. 24, 2013	at Oakland, Ryan Fitzpatrick (320 yards passing), Justin Hunter (109 receiving), Kendall Wright (103 receiving)

TOP PERFORMANCES BY TEAMMATES

GAMES WITH 100-YARD RUSHER, 100-YARD RECEIVER & 300-YARD PASSER

Dec. 17, 1961	at Oakland, George Blanda (350 yards passing), Billy Cannon (145 rushing), Charlie Hennigan (123 receiving), Willard Dewveall
	(108 receiving)
Sep. 4, 1983	vs. Green Bay, Archie Manning (348 yards passing), Earl Campbell (123 rushing), Tim Smith (197 receiving)
Nov. 29, 1987	at Indianapolis, Warren Moon (327 yards passing), Mike Rozier (122 rushing), Drew Hill (134 receiving)
Nov. 26, 1990	vs. Buffalo, Warren Moon (300 yards passing), Lorenzo White (125 rushing), Drew Hill (102 receiving)
Sep. 6, 1992	vs. Pittsburgh, Warren Moon (330 yards passing), Lorenzo White (100 rushing) and Haywood Jeffires (117 receiving)
Nov. 29, 2009	vs. Arizona, Vince Young (387 yards passing), Chris Johnson (154 rushing) and Kenny Britt (128 receiving)
Dec. 8, 2019	at Oakland, Ryan Tannehill (391 yards passing), Derrick Henry (103 rushing) and A.J. Brown (153 receiving)
Sept. 27, 2020	at Minnesota, Ryan Tannehill (321 yards passing), Derrick Henry (119 rushing) and Kalif Raymond (118 receiving)
Oct. 18, 2020	vs. Houston, Ryan Tannehill (366 yards passing), Derrick Henry (212 rushing) and Anthony Firkser (113 receiving)

LARGEST WIN/LOSS MARGINS LARGEST MARGIN OF DEFEAT LARGEST MARGIN OF VICTORY MARGIN **MARGIN SCORE** DATE **OPPONENT** DATE **OPPONENT SCORE** 55 points 55-0 9/9/61 OAKLAND 59 points 59-0 10/18/09 at New England 2. 47 points 47-0 11/6/77 **CHICAGO** 2. 54 points 61-7 12/17/89 at Cincinnati 3. 48 points 3. 44 points 58-14 12/9/90 **CLEVELAND** 55-7 12/23/12 at Green Bay 4. 42 points 55-13 11/5/61 at Denver 4. 44 points 44-0 11/1/70 at St. Louis 5. 40 points 12/13/09 ST. LOUIS 44 points CINCINNATI 47-7 61-17 12/17/72 39 points 56-17 10/14/62 N.Y. TITANS 6. 43 points 57-14 10/1/17 at Houston 6. 7. 38 points 45-7 9/3/66 **DENVER** 7. 42 points 45-3 11/1/63 at Boston 8. 37 points 47-10 11/27/08 42 points 52-10 12/20/70 at Detroit at Dallas 9. 36 points 49-13 11/19/61 N.Y. TITANS 42 points 45-3 9/18/88 at N.Y. Jets 10.35 points 41-6 12/11/88 **CINCINNATI** 10.41 points 55-14 11/6/83 **CINCINNATI** 35 points 41 points 38-3 11/14/93 51-10 10/13/74 at Minnesota at Cincinnati 12.34 points 37-3 11/11/12 at Miami 12.39 points 52-13 9/18/66 at N.Y. Jets 44-10 at N.Y. Titans 13.34 points 10/9/72 OAKLAND 34 points 12/15/62 34-0 13.32 points 12/10/00 CINCINNATI 34-0 at Kansas City 35-3 34 points 11/26/89 32 points 35-3 10/27/91 **CINCINNATI** 34 points 41-7 10/23/11 **HOUSTON** 39-7 10/1/89 16.33 points 11/22/87 CLEVELAND 32 points MIAMI 40-7 33 points 40-7 9/17/06 at San Diego



HISTORY

2020 SEASON (II-5 REGULAR SEASON, O-1 PLAYOFFS) • IST PLACE AFC SOUTH

DATE	OPPONENT	SCORE	W/L	ATT
Sept. 14	at Denver	16-14	W	
Sept. 20	Jacksonville	33-30	W	
Sept. 27	at Minnesota	31-30	W	
Oct. 13	Buffalo	42-16	W	8,403
Oct. 18	Houston	42-36	W (OT)	10,166
Oct. 25	Pittsburgh	24-27	L	10,355
Nov. 1	at Cincinnati	20-31	L	9,712
Nov. 8	Chicago	24-17	W	13,871
Nov. 12	Indianapolis	17-34	L	13,949
Nov. 22	at Baltimore	30-24	W (OT)	
Nov. 29	at Indianapolis	45-26	W	12,464
Dec. 6	Cleveland	35-41	L	13,986
Dec. 13	at Jacksonville	31-10	W	15,896
Dec. 20	Detroit	46-25	W	13,797
Dec. 27	at Green Bay	14-40	L	
Jan. 3	at Houston	41-38	W	12,504
Jan. 10	Baltimore	13-20	L	14,029

		TITA	NS		OPP
Total First Downs		;	381		391
Rushing			142		113
Passing		:	203		247
Penalty			36		31
3rd Down: Made/Att		84/	182		111/214
3rd Down Pct.		4	6.2		51.9
4th Down: Made/Att		10	/16		15/26
4th Down Pct.		6	2.5		57.7
Possession Avg.		28	:28		31:32
Total Net Yards		6	343		6372
Avg. Per Game		39	6.4		398.3
Total Plays		10	031		1076
Avg. Per Play			6.2		5.9
Net Yards Rushing		20	690		1933
Avg. Per Game		16	8.1		120.8
Total Rushes			521		427
Net Yards Passing		30	653		4439
Avg. Per Game		22	8.3		277.4
Sacked/Yards Lost		25/	173		19/154
Gross Yards		38	326		4593
Att./Completions		485/	316		630/423
Completion Pct.		6	5.2		67.1
Had Intercepted			7		15
Punts/Average		50/4	5.1		45/47.7
Net Punting Avg.		50/4	0.1		45/41.8
Penalties/Yards		86/	783		103/840
Fumbles/Ball Lost		1	5/5		21/8
Touchdowns			62		55
Rushing			26		18
Passing			33		36
Returns			3		1
BY PERIODS 1	2	3	4	ОТ	PTS

BY PERIODS Team Opponents		96 77	144 143	10			2	PTS 491 439
SCORING	TD	RU	PA	RT	PAT	FG	S	TP
Henry	17	17	0	0			0	104
Gostkowski	0	0	0	0	46/48	18/26	0	100
A. Brown	12	0	11	1			0	72
J. Smith	9	1	8	0			0	54
Sloman	0	0	0	0	5/5	2/2	0	11
Tannehill	7	7	0	0			0	46
C. Davis	5	0	5	0			0	30
Pruitt	3	0	2	1			0	18
Humphries	2	0	2	0			0	12
Batson	1	0	1	0			0	6
D. Evans	1	0	1	0			0	6
Firkser	1	0	1	0			0	6
Foreman	1	0	1	0			0	6
King	1	0	0	1			0	6
McNichols	1	1	0	0			0	6
Swaim	1	0	1	0			0	6
Westbrook-lkh	ine 0	0	0	0			0	2
Team	62	26	33	3	51/53	20/28	0	491
Opponents	55	18	36	1	42/47	21/23	1	439

2-Pt Conversions: Tannehill 2, Henry, Westbrook-Ikhine, TM 4-7,

FUM/Lost: Tannehill 6/1, Henry 3/2, A. Brown 2/1, Batson 1/0, Brinkley 1/0, C. Davis 1/1, Douglas 1/0

RUSHING	No	Yds	Avg	Lg	TD
Henry	378	2027	5.4	94t	17
Tannehill	43	266	6.2	45t	7
McNichols	47	204	4.3	20	1
Foreman	22	95	4.3	15	0
D. Evans	14	54	3.9	9	0
Batson	4	20	5.0	11	0
Woodside	7	10	1.4	18	0
Perry	2	9	4.5	6	0
Hooker	1	4	4.0	4	0
J. Smith	2	4	2.0	3	1
Humphries	0	0			0

Ľ	(III-3 KEUUL	HK DE	HOUN	ו, ט־ו	PLA	UITO	1. [2]
	Raymond		1	-3	-3.0	-3	0
	Team		521	2690	5.2	94t	26
	Opponents		427	1933	4.5	59	18
	RECEIVING		No	Yds	Avg	Lg	TD
	A. Brown		70	1075	15.4	73t	11
	C. Davis		65	984	15.1	75t	5
	J. Smith		41	448	10.9	63	8
	Firkser		39	387	9.9	45	1
	Humphries		23	228	9.9	23	2
	Henry		19	114	6.0	53	0
	Batson		12	100	8.3	18	1
	McNichols		12	55	4.6	9	0
	Raymond		9	187	20.8	61	0
	Swaim		9	83	9.2	16	1
	Pruitt		5	49	9.8	22t	2
	Blasingame		4	39	9.8	16	0
	Westbrook-Ikhine		3	33	11.0	19	0
	D. Evans		2	27	13.5	24	1
	Hollister		1	12	12.0	12	0
	Foreman		1	5	5.0	5t	1
	Tannehill		1	0	0.0	0	0
	Team		316	3826	12.1	75t	33
	Opponents		423	4593	10.9	75t	36
	INTERCEPTIONS		No	Yds	Avg	Lg	TD
	Butler		4	111	27.8	68	0
	Hooker		4	11	2.8	6	0
	Fulton		1	44	44.0	44	0
	Cruikshank		1	13	13.0	13	0
	Joseph		1	5	5.0	5	0
	Borders		1	0	0.0	0	0
	J. Brown		1	0	0.0	0	0
	Byard		1	0	0.0	0	0
	Landry		1	0	0.0	0	0
	T. Smith		0	5		5	0
	Team		15	189	12.6	68	0
	Opponents		7	81	11.6	25	0
	PUNTING No	Yds	Avg	Net	тв	In L	g B
	Kern 37	1695	45.8	41.5	3		66 0
	Allen 8	404	50.5	40.0	1		35 0
	Daniel 4	157	39.3	30.0	0		52 1
	Team 50	2256	45.1	40.1	4		6 1
	Opponents 45	2147	47.7	41.8	3		71 0
	Opponents 45	2171	71.1	41.0	3	13 /	
	PUNT RETURNS	No	FC	Yds	Avg	Lg	TD
	Raymond	23	11	208	9.0	40	0
	Batson	0	1	0			0
	Team	23	12	208	9.0	40	0
	Opponents	20	13	171	8.6	57	0

Batson	U	1	0			0
Team	23	12	208	9.0	40	0
Opponents	20	13	171	8.6	57	0
KICKOFF RETUR	INS	No	Yds	Avg	Lg	TD
Raymond		15	275	18.3	30	0
Batson		11	231	21.0	35	0
D. Evans		9	206	22.9	31	0
Blasingame		1	11	11.0	11	0
A. Brown		1	42	42.0	42t	1
Kalu		1	2	2.0	2	0
Team		38	767	20.2	42t	1
Opponents		37	823	22.2	49	0
FIELD GOALS		1-19	20-29	30-39	40-49	50+
Gostkowski		0/0	2/3	4/5	5/10	7/8
Sloman		0/0	0/0	1/1	1/1	0/0
Team		0/0	2/3	5/6	6/11	7/8
Opponents		0/0	7/7	6/6	5/6	3/4

Gostkowski: (47N,44B,42N,25G)(51G,49G)(39G,31G, 30G,51G,54G,55G)()(27B,37N)(51G,45N)(53N)(40G) (50G,44N) (40G,40G,22G)(49G)()(53G)(38G)()()

Sloman, Ten.: ()()()()()()()()()()()()()()()(47G,37G)

TM: (47N,44B,42N,25G)(51G,49G)(39G,31G,30G,51G, 54G,55G)() (27B,37N)(51G,45N)(53N)(40G)(50G,44N) (40G,40G,22G)(49G)() (53G)(38G)()(47G,37G)

OPP: ()(35G)(41G,49N)(43G)(38G)(38G,30G)(33G) (22G)(24G,43G) (30G,27G,29G)()(27G,43G)(53B,53G) (53G)()(24G,43G,28G,51G)

Landry 5.5, Simmons 3, Crawford 2, D. Jones 2, King 1, J. Brown 1, Fulton 1, Ray 1, Reed 1, Vaccaro 1, R. Evans 0.5

TM 19, OPP 25

TACKLES (Solo-Assists-Total)
Byard (111-79-32), Butler (100-86-14), R. Evans (96-59-37), Vaccaro (83-62-21), Brown (76-45-31), Landry III (69-46-23), Long Jr. (50-28-22), Jones (49-29-20), Simmons (49-24-25), Hooker (44-30-14), King II (31-21-10), Joseph (29-25-4), Crawford (28-20-8), Borders (27-22-5), C. Jackson (21-12-9), Clowney (19-14-5), Fulton (16-14-2), T. Smith (14-10-4), Compton (14-8-6), A. Jackson (12-9-3), Dickerson (10-4-6), (Natu (8-7-1), Roberson (6-4-2), Orr (5-5-0), Skipper (5-4-1), Tart (5-2-3), Murchison (5-1-4), Beasley Jr. (3-2-1), Reed (3-2-1), Correa (2-1-1), Mack (2-1-1), Dzubnar (1-1-0), Ray (1-1-0), Raymond (1-1-0)

PASSING	Att	Cmp	Pct	Yards	Yds/Att	TD	Int	Lg	Sk/Yds	Rating
Tannehill	481	315	65.5	3,819	7.94	33	7	75t	24/173	106.5
Woodside	3	1	33.3	7	2.33	0	0	7	0/0	42.4
Kern	1	0	0.0	0	0.0	0	0	0	0/0	39.6
Humphries	0	0		0		0	0		1/0	
Team	485	316	65.2	3,826	7.89	33	7	75t	25/173	105.9
Opponents	630	423	67.1	4,593	7.29	36	15	75t	19/154	97.5

USUAL STARTING LINEUP

OFFENSE WR Corey Davis (84)

TF Jonnu Smith (81)

Taylor Lewan (77)/Ty Sambrailo (70)/David Quessenberry (72)

Rodger Saffold III (76) Ben Jones (60)

C RG Nate Davis (64) Dennis Kelly (70) RT TF Geoff Swaim (87)

WR A.J. Brown (11) Ryan Tannehill (17) RB Derrick Henry (22)

DE Jack Crawford (94) NT DaQuan Jones (90) Jeffery Simmons (98) DT OLB Jadeveon Clowney (99)

ILB Rashaan Evans (54) Jayon Brown (55) ILB

OLB Harold Landry III (58) CB Malcolm Butler (21) Kenny Vaccaro (24) SS

Kevin Byard (31) Desmond King II (33)/Adoree' Jackson (25)

SPECIALISTS

AFC EAST

Stephen Gostkowski (3) Brett Kern (6) Kalif Raymond (14) Kalif Raymond (14)

Pro Bowl All-Pro

GM: Jon Robinson; **Head Coach:** Mike Vrabel **Asst. Coaches:** Arthur Smith (off. coordinator), Craig Aukerman (ST), Brian Bell (strength and conditioning assist.), Scott Booker (safeties), Shane Bowen (OLB), Keith Carter (OL), Ryan Crow (assist. ST), Tony Dews (RB), Todd Downing (TE), Matt Edwards (def. assist.), Mondray Gee (strength and conditioning assist.), Jim Haslett (ILB), Chandler Henley (quality control), Zak Kuhr (def. quality control), Anthony Midget (secondary), Rob Moore (WR), Pat O'Hara (QB), Frank Piraino (strength and conditioning), Luke Steckel (off. assist.), John Streicher (coordinator of football development), Mike Sullivan (assist. OL), Terrell Williams (DL)

AMERICAN FOOTBALL CONFERENCE STANDINGS

Pct

Buffalo	13	3	0	.813
Miami	10	6	0	.625
New England	7	9	0	.438
New York Jets	2	14	0	.125
AFC NORTH	W	L	Т	Pct
Pittsburgh	12	4	0	.750
* Baltimore	11	5	0	.688
* Cleveland	11	5	0	.688
Cincinnati	4	11	1	.281
AFC SOUTH	W	L	Т	Pct
Tennessee	11	5	0	.688
* Indianapolis	11	5	0	.688
Houston	4	12	0	.250
Jacksonville	1	15	0	.063
AFC WEST	W	L	Т	Pct
Kansas City	14	2	0	.875
Las Vegas	8	8	0	.500
Los Angeles Char	gers 7	9	0	.438
Donver	E	44	0	212

NATIONAL FOOTBALL CONFERENCE STANDINGS

NFC EAST	W	L	Т	Pct
Washington	7	9	0	.438
New York Giants	6	10	0	.375
Dallas	6	10	0	.375
Philadelphia	4	11	1	.281
NFC NORTH	W	L	Т	Pct
Green Bay	13	3	0	.813
* Chicago	8	8	0	.500
Minnesota	7	9	0	.438
Detroit	5	11	0	.313
NFC SOUTH	W	L	Т	Pct
New Orleans	12	4	0	.750
* Tampa Bay	11	5	0	.688
Carolina	5	11	0	.313
Atlanta	4	12	0	.250
NFC WEST	W	L	Т	Pct
Seattle	12	4	0	.750
* Los Angeles Rams	10	6	0	.625
Arizona	8	8	0	.500
San Francisco	6	10	0	.375

2019 SEASON (9-7 REGULAR SEASON, 2-1 PLAYOFFS) · 2ND PLACE AFC SOUTH

		43-13	W	67,431
Sep. 15	INDIANAPOLIS	17-19	L	62,849
Sep. 19	at Jacksonville	7-20	L	58,613
Sep. 29	at Atlanta	24-10	W	72,108
Oct. 6	BUFFALO	7-14	L	66,910
Oct. 13	at Denver	0-16	L	75,815
Oct. 20	L.A. CHARGERS	23-20	W	62,431
Oct. 27	TAMPA BAY	27-23	W	62,073
Nov. 3	at Carolina	20-30	L	72,540
Nov. 10	KANSAS CITY	35-32	W	68,864
Nov. 24	JACKSONVILLE	42-20	W	60,926
Dec. 1	at Indianapolis	31-17	W	60,361
Dec. 8	at Oakland	42-21	W	52,760
Dec. 15	HOUSTON	21-24	L	65,265
Dec. 22	NEW ORLEANS	28-38	L	66,756
Dec. 29	at Houston	35-14	W	71,794
Jan. 4	at New England	20-13	w	65,878
Jan. 11	at Baltimore	28-12	w	71,254
Jan. 19	at Kansas City	24-35	L	73,656
		TITANS	;	OPP
Total First	Downs	317	,	335
Rushir	ng	104		95
Passir	ig	177	,	213
Penalt	y	36	6	27
3rd Do	wn: Made/Att	70/185	5	74/204
3rd Do	wn Pct.	37.8	3	36.3
Old Do				
	wn: Made/Att	4/14	1	10/25
4th Do	wn: Made/Att wn Pct.	4/14 28.6		10/25 40.0
4th Do	wn Pct.		6	
4th Do 4th Do	wn Pct. n Avg.	28.6	i	40.0
4th Do 4th Do Possessio Total Net Y	wn Pct. n Avg.	28.6 28:31	; -	40.0 31:29
4th Do 4th Do Possessio Total Net Y	wn Pct. n Avg. ′ards er Game	28.6 28:31 5,80 5	; ; ;	40.0 31:29 5,752
4th Do 4th Do Possessio Total Net Y Avg. P Total F	wn Pct. n Avg. ′ards er Game	28.6 28:31 5,805 362.8	; ; ;	40.0 31:29 5,752 359.5
4th Do 4th Do Possessio Total Net Y Avg. P Total F	own Pct. n Avg. Yards der Game Plays der Play	28.6 28:31 5,805 362.8 949	5 5 8	40.0 31:29 5,752 359.5 1056
4th Do 4th Do Possessio Total Net Y Avg. P Total F Avg. P Net Yards	own Pct. n Avg. Yards der Game Plays der Play	28.6 28:31 5,805 362.8 949 6.1	5 5 8	40.0 31:29 5,752 359.5 1056 5.4
4th Do 4th Do Possessio Total Net Y Avg. P Total F Avg. P Net Yards Avg. P	wn Pct. n Avg. ards er Game Plays er Play Rushing	28.6 28:31 5,805 362.8 949 6.1 2,223	6 6 8 9	40.0 31:29 5,752 359.5 1056 5.4 1,672
4th Do 4th Do Possessio Total Net Y Avg. P Total F Avg. P Net Yards Avg. P	wn Pct. n Avg. 'ards er Game Plays er Play Rushing er Game Rushing ex Game Rushes	28.6 28:31 5,805 362.8 949 6.1 2,223	5 5 8 9	40.0 31:29 5,752 359.5 1056 5.4 1,672 104.5
4th Do 4th Do Possessio Total Net Y Avg. P Total F Avg. P Net Yards Avg. P Total F Net Yards	wn Pct. n Avg. 'ards er Game Plays er Play Rushing er Game Rushing ex Game Rushes	28.6 28:31 5,805 362.8 949 6.1 2,223 138.9		40.0 31:29 5,752 359.5 1056 5.4 1,672 104.5 415
4th Do 4th Do Possessio Total Net Y Avg. P Total F Avg. P Net Yards Avg. P Total F Net Yards Avg. P	wn Pct. n Avg. 'ards er Game lays er Play Rushing er Game Rushes Passing	28.6 28:31 5,805 362.8 949 6.1 2,223 138.9 445 3,582		40.0 31:29 5,752 359.5 1056 5.4 1,672 104.5 415 4,080
4th Do 4th Do Possessio Total Net Y Avg. P Total F Avg. P Net Yards Avg. P Total F Net Yards Avg. P	wn Pct. n Avg. ards er Game Plays Rushing er Game Rushing er Game Rushes Passing er Game d/Yards Lost	28.6 28:31 5,805 362.8 944 6.1 2,223 138.9 445 3,582 223.9	5 5 6 7 8 9 9 9	40.0 31:29 5,752 359.5 1056 5.4 1,672 104.5 415 4,080 255.0
4th Do 4th Do Possessio Total Net Y Avg. P Total F Avg. P Total F Net Yards Avg. P Total F Net Yards Avg. P Sacke Gross	wn Pct. n Avg. ards er Game Plays Rushing er Game Rushing er Game Rushes Passing er Game d/Yards Lost	28.6 28:31 5,805 362.8 94% 6.1 2,223 138.9 445 3,582 223.9	5 5 6 8 9 9 1 1 1 1 1 1 1 1 1 1 1 1 1 1 1 1 1	40.0 31:29 5,752 359.5 1056 5.4 1,672 104.5 415 4,080 255.0 43/276
4th Do 4th Do Possessio Total Ret Y Avg. P Total R Avg. P Total R Net Yards Avg. P Sacke Gross Att./Co	wn Pct. n Avg. 'ards er Game 'lays Rushing er Game Rushing er Game Rushes Passing er Game d/Yards Lost Yards	28.6 28:31 5,805 362.8 949 6.1 2,223 138.9 445 3,582 223.8 56/374		40.0 31:29 5,752 359.5 1056 5.4 1,672 104.5 415 4,080 255.0 43/276 4356
4th Do 4th Do Possessio Total Net Y Avg. P Total F Avg. P Total F Net Yards Avg. P Sacke Gross Att./Cc	wn Pct. n Avg. 'ards er Game 'lays er Play Rushing er Game kushes Passing er Game d/Yards Lost yards mpletions	28.6 28:31 5,805 362.8 945 6.1 2,223 138.9 445 3,582 223.9 56/374 3956 448/297		40.0 31:29 5,752 359.5 1056 5.4 1,672 104.5 415 4,080 255.0 43/276 4356 598/386
4th Do 4th Do Possessio Total Net Y Avg. P Total F Avg. P Total F Net Yards Avg. P Sacke Gross Att./Cc	wn Pct. n Avg. 'ards er Game 'lays er Play Rushing er Game Rushes Passing er Game d/Yards Lost Yards 'ards wnpletions etion Pct. tercepted	28.6 28:31 5,805 362.8 949 6.1 2,223 138.9 445 3,582 223.9 56/374 3956 448/297 66.3		40.0 31:29 5,752 359.5 1056 5.4 1,672 104.5 4,080 255.0 43/276 4356 598/386 64.5
4th Do 4th Do Possessio Total Net Y Avg. P Total F Avg. P Total F Net Yards Avg. P Sacke Gross Att./Cc Compl Had In	wn Pct. n Avg. 'ards er Game 'lays er Play Rushing er Game Rushes Passing er Game d/Yards Lost Yards 'ards wnpletions etion Pct. tercepted	28.6 28:31 5,806 362.6 946 6.1 2,223 138.9 443 3,582 223.9 56/374 448/297 66.3		40.0 31:29 5,752 359.5 1056 5.4 1,672 104.5 415 4,080 255.0 43/276 4356 598/386 64.5
4th Do 4th Do Possessio Total Net Y Avg. P Total F Avg. P Total F Net Yards Avg. P Sacke Gross Att./Cc Compl Had In	wn Pct. n Avg. ards er Game lays er Play Rushing er Game Rushing er Game Rushes Passing er Game d/Yards Lost Yards ompletions etion Pct. tercepted raage rating ards rating avg.	28.6 28:31 5,805 362.8 945 6.1 2,223 138.9 445 3,582 223.9 56/374 3956 448/297 66.3		40.0 31:29 5,752 359.5 1056 5.4 1,672 104.5 4,080 255.0 43/276 4356 598/386 64.5 14 71/46.5
4th Dc Possessio Total Net Y Avg. P Total I Avg. P Total F Avg. P Total F Sacke Gross Att./Cc Compl H Punts/Ave Net P Penalties/F	wn Pct. n Avg. 'ards er Game 'lays er Play Rushing er Game Rushes Passing er Game d/Yards Lost 'Yards ompletions etion Pct. tercepted rage unting Avg. 'ards all Lost	28.6 28:31 5,806 362.8 944 6.1 2,223 138.9 445; 3,582 223.9 56/374 3956 448/297 66.3 8 78/47.1 78/43.1		40.0 31:29 5,752 359.5 1056 5.4 1,672 104.5 4,080 255.0 43/276 4356 598/386 64.5 14 71/46.5 71/42.7 125/1025 16/9
4th Dc Possessio Total Net Y Avg. P Total F Avg. P Net Yards Avg. P Total F Net Yards Avg. P Sacke Gross Att./Cc Comple Had In Punts/Ave. Net Pc Penalties/N	wn Pct. n Avg. 'ards er Game 'lays er Play Rushing er Game Rushes Passing er Game d/Yards Lost 'Yards ompletions etion Pct. tercepted rage unting Avg. 'ards all Lost	28.6 28:31 5,805 362.8 944 6.1 2,223 138.8 445 3,582 223.9 56/374 3956 448/297 66:3 8 78/47.1 78/43.1 99/932 21/9		40.0 31:29 5,752 359.5 1056 5.4 1,672 104.5 415 4,080 255.0 43/276 4356 598/386 64.5 14 71/46.5 71/42.7 125/1025 16/9 39
4th Dc Possessio Total Net Y Avg. P Total I Avg. P Total F Avg. P Total F Sacke Gross Att./Cc Compl H Punts/Ave Net P Penalties/F	wn Pct. n Avg. ards er Game lays er Play Rushing er Game Rushing er Game Rushes Passing er Game d/Yards Lost Yards ompletions etion Pct. tercepted raage rating avg. fards sing avg. fards sing avg. fards sing avg.	28.6 28:31 5,800 362.6 946 6.1 2,223 138.9 448 3,582 223.9 66.3 78/47.1 78/43.1 99/932 21/9		40.0 31:29 5,752 359.5 1056 5,4 1,672 104.5 415 4,080 255.0 43/276 4356 598/386 64.5 14 71/46.5 71/42.7 125/1025 16/9 39
4th Dc Possessio Total Net Y Avg. P Total F Avg. P Net Yards Avg. P Total F Net Yards Avg. P Sacke Gross Att./Cc Compl Had In Punts/Ave Net Pc Penalties/ Teumbles/ Touchdow	wn Pct. n Avg. 'ards er Game lays er Play Rushing er Game Rushes Passing er Game dynds Lost Yards yards Lost Yards yards unpletions etion Pct. tercepted rage unting Avg. 'ards iall Lost ns ng	28.6 28:31 5,805 362.8 944 6.1 2,223 138.8 445 3,582 223.9 56/374 3956 448/297 66:3 8 78/47.1 78/43.1 99/932 21/9		40.0 31:29 5,752 359.5 1056 5.4 1,672 104.5 415 4,080 255.0 43/276 4356 598/386 64.5 14 71/46.5 71/42.7 125/1025 16/9 39

OPPONENT

at Cleveland

SCORE

43-13

67,431

W

DATE

Sep. 8

BY PERIODS

BT PERIODS		1				4 0		P15
Team		69	77	11	0 14	6	0	402
Opponents		74	99	8	7	1	0	331
SCORING	TD	RU	PA	RT	PAT	FG	S	TP
Henry	18	16	2	0			0	108
A. Brown	9	1	8	0			0	54
Succop	0	0	0	0	24/25	1/6	0	27
Tannehill	4	4	0	0			0	26
Santos	0	0	0	0	12/12	4/9	0	24
Sharpe	4	0	4	0			0	24
Jon. Smith	3	0	3	0			0	18
Parkey	0	0	0	0	5/6	3/3	0	14
C. Davis	2	0	2	0			0	12
Humphries	2	0	2	0			0	12
De. Walker	2	0	2	0			0	12
Joseph	0	0	0	0	9/9	0/0	0	9
J. Brown	1	0	0	1			0	6
Butler	1	0	0	1			0	6
Evans	1	0	0	1			0	6
Firkser	1	0	1	0			0	6
Kelly	1	0	1	0			0	6
D. Lewis	1	0	1	0			0	6
Pruitt	1	0	1	0			0	6
Quessenberry	1	0	1	0			0	6
Raymond	1	0	1	0			0	6
T. Smith	1	0	0	1			0	6
Wake	0	0	0	0			1	2
Team	54	21	29	4	50/52	8/18	1	402
Opponents	39	14	25	0	30/35	21/27	0	331

OT

PTS

2-Pt Conversions: Tannehill, TM 1-2, OPP 2-4

FUM/Lost: Tannehill 6/3, Henry 5/3, Mariota 3/0, A. Brown 1/0, C. Davis 1/0, Humphries 1/0, Jackson 1/1, D. Lewis 1/1, Raymond 1/1, De. Walker 1/0

RUSHING	No	Yds	Avg	Lg	TD
Henry	303	1,540	5.1	74t	16
D. Lewis	54	209	3.9	17	0
Tannehill	43	185	4.3	25	4
Mariota	24	129	5.4	15	0

PASSING	Att	Cmp	Pct	Yards	Yds/Att	TD	Int	Lg	Sk/Yds	Rating
Tannehill	286	201	2,742	70.3	9.59	22	6	91t	31/212	117.5
Mariota	160	95	1,203	59.4	7.52	7	2	75t	25/162	92.3
Kern	2	1	11	50.0	5.50	0	0	11	0/0	66.7
Team	448	297	3,956	66.3	8.83	29	8	91t	56/374	108.3
Opponents	598	386	4,356	64.5	7.28	25	14	63t	43/276	90.4

(9-7 REGL	LA	RSEA	SON.	, 2-1	PLAYO	IFFSI	· ZNI
Jon. Smith			4	78	19.5	57	0
A. Brown			3	60	20.0	49t	1
Dawkins			11	26	2.4	14	0
Humphries			1	1	1.0	1	0
Kern			1	0	0.0	0	0
Raymond			1	-5	-5.0	-5	0
Team				2,223	5.0	74t	21
Opponents				1,672	4.0	69	14
Opponents			713	1,072	4.0	03	14
RECEIVING			No	Yds	Avg	Lg	TD
A. Brown			52	1,051	20.2	91t	8
C. Davis			43	601	14.0	38	2
Humphries			37	374	10.1	30	2
Jon. Smith			35	439	12.5	57	3
Sharpe			25	329	13.2	47	4
D. Lewis			25	164	6.6	24	1
De. Walker			21	215	10.2	29	2
Henry			18	206	11.4	75t	2
Firkser			14	204	14.6	39	1
Raymond			9	170	18.9	52	1
Pruitt			6	90	15.0	42	1
Blasingame			4	54	13.5	24	0
Jennings			2	17	8.5	11	0
Hollister			2	13	6.5	11	0
R. Davis			1	16	16.0	16	0
Byard			1	11	11.0	11	0
Kelly			1	1	1.0	1t	1
Quessenberry			1	1	1.0	1t	1
Team			297	3,956	13.3	91t	29
Opponents			386	4,356	11.3	63t	25
INTERCEPTIO	NS		No	Yds	Avg	Lg	TD
Byard			5	79	15.8	28	0
Ryan			4	16	4.0	16	0
Butler			2	61	30.5	38t	1
Vaccaro			1	2	2.0	2	0
J. Brown			1	0	0.0	0	0
Landry			1	0	0.0	Ö	0
Team			14	158	11.3	38t	1
Opponents			8	204	25.5	86	0
PUNTING	No	Yds	Avg	Ne	t TB	In L	g B
Kern	78	3,672	47.1	43.1			70 0
Team	78	3,672	47.1	43.1			70 O
Opponents	71	3,300	46.5				64 0
Opponents	/ 1	3,300	40.5	42.1	3	32 (J4 U
PUNT RETURI	NS	No	FC	Yds	Avg	Lg	TD
Humphries		12	19	78	6.5	21	0
Raymond		4	7	45	11.3	14	0
Jackson		3	1	26	8.7	17	0
R. Davis		2	3	9	4.5	10	0
Sims		1	0	11	11.0	11	0
Team		22	30	169	7.7	21	0
Opponents		30	19	269	9.0	42	0

Team	22	30	169	7.7	21	0
Opponents	30	19	269	9.0	42	0
KICKOFF RETUR	NO.	N.	V-I-		1	TD
	INS EN	No	Yds	Avg	Lg	TD
Raymond		18	403	22.4	45	0
Jennings		9	196	21.8	26	0
Jackson		2	23	11.5	23	0
Jon. Smith		1	16	16.0	16	0
Team		30	638	21.3	45	0
Opponents		37	877	23.7	47	0
FIELD GOALS		1-19	20-29	30-39	40-49	50+
Santos		0/0	0/0	1/3	2/3	1/3
Succop		0/0	0/0	1/1	0/4	0/1
Parkey		0/0	0/0	0/0	2/2	1/1
Team		0/0	0/0	2/4	4/9	2/5

TEAM/Santos: (37G,53G) (49G,45N) () (45G) (50N,36N, 33B, 53N)

OPP: () () (40G,48G) (32N,42G) () (31G,53G,48G) (29G, 50G) (22G,48G,24G) (35G,49N) (30G,41G,43G,39G,52B) (49G,50G) (55N,53B,28G,46B) () (29G) (47G) ()

Opponents

Landry 9, Casey 5, Correa 5, Ryan 4.5, Roberson 3, Evans 2.5, Wake 2.5, Finch 2, Simmons 2, Mack 1.5, J. Brown 1, Gilbert 1, D. Jones 1, Vaccaro 1, Woodyard 1, (group) 1, Titans 43, Opponents 56

TACKLES (Solo-Assists-Total)

Evans (139-84-55), Ryan (120-76-44), Brown (117-89-28), Vaccaro (104-62-42), Byard (91-57-34), Landry III (81-56-25), Casey (61-41-20), Jones (50-34-16), Woodyard (46-32-14), Jackson (40-36-4), Simmons (40-25-15), Correa (37-23-14), Sims (31-23-8), Butler (30-23-7), Johnson (29-16-13), Smith (24-19-5), Gilbert (24-15-9), Long Jr. (15-8-7), Brock Sr. (13-10-3), Finch (13-10-3), Hooker (13-8-5), Mack (11-6-5), Orr (9-7-2), Wake (5-3-2), Roberson (4-4-0), Urban (4-2-2), Dickerson (2-2-0), Kalu (2-2-0), Bates (1-1-0), Ivie (1-0-1)

	USUAL STARTING LINEUP
OFFE	NSE
WR	Corey Davis (84)

ΤE Jonnu Smith (81) LT Taylor Lewan (77) Rodger Saffold III (76) LG Ben Jones (60) Nate Davis (64) Jack Conklin (78) RG RT MyCole Pruitt (85) ΤE WR A.J. Brown (11) Ryan Tannehill (17) QB RB Derrick Henry (22)

DEFENSE

DE Jeffery Simmons (98) DaQuan Jones (90) Jurrell Casey (99) NT DT Kamalei Correa (44)/Reggie Gilbert (93) OLB ILB Rashaan Evans (54) Jayon Brown (55) Harold Landry III (58) II B OLB

Malcolm Butler (21)/Adoree' Jackson (25) SS Kenny Vaccaro (24) FS Kevin Byard (31)

СВ Logan Ryan (26)

SPECIALISTS

Cairo Santos (7)/Cody Parkey (3)/Ryan Succop (4)/ Κ Greg Joseph (7)

Brett Kern (6)
Adam Humphries (10) KR Kalif Raymond (14)

Pro Bowl All-Pro

GM: Jon Robinson; **Head Coach:** Mike Vrabel **Asst. Coaches:** Dean Pees (def. coordinator), Arthur Smith (off. coordinator), Craig Aukerman (ST), Brian Bell (strength and conditioning assist.), Scott Booker (def. assist.), Shane Bowen (OLB), Keith Carter (OL), Kerry Coombs (secondary), Ryan Crow (def. assist.), Tony Dews (RB), Todd Downing (TE), Matt Edwards (assist. ST), Mondray Gee (strength and conditioning assist.), Chandler Henley (quality control), Tyrone McKenzie (ILB), Rob Moore (WR), Pat O'Hara (QB), Matt Pees (quality control), Frank Piraino (strength and conditioning), Luke Steckel (off. assist.), John Streicher (Assistant to Head Coach), Mike Sullivan (off. assist.), Terrell Williams (DL)

AMERICAN FOOTBALL CONFERENCE STANDINGS

AFC EAST	w	L	T	Pct
New England	12	4	0	.750
* Buffalo	10	6	0	.625
New York Jets	7	9	0	.438
Miami	5	11	0	.313
AFC NORTH	W	L	Т	Pct
Baltimore	14	2	0	.875
Pittsburgh	8	8	0	.500
Cleveland	6	10	0	.375
Cincinnati	2	14	0	.125
AFC SOUTH	W	L	Т	Pct
Houston	10	6	0	.625
* Tennessee	9	7	0	.563
Indianapolis	7	9	0	.438
Jacksonville	6	10	0	.375
AFC WEST	W	L	Т	Pct
Kansas City	12	4	0	.750
Denver	7	9	0	.438
Oakland	7	9	0	.438
Los Angeles Charg	ers 5	11	0	.313

NATIONAL FOOTBALL CONFERENCE STANDINGS

NFC EAST	W	L	Т	Pct
Philadelphia	9	7	0	.563
Dallas	8	8	0	.500
New York Giants	4	12	0	.250
Washington	3	13	0	.188
NFC NORTH	W	L	Т	Pct
Green Bay	13	3	0	.813
* Minnesota	10	6	0	.625
Chicago	8	8	0	.500
Detroit	3	12	1	.219
NFC SOUTH	W	L	Т	Pct
New Orleans	13	3	0	.813
Atlanta	7	9	0	.438
Tampa Bay	7	9	0	.438
Carolina	5	11	0	.313
NFC WEST	W	L	Т	Pct
San Francisco	13	3	0	.813
* Seattle	11	5	0	.688
Los Angeles Rams	9	7	0	.563
Arizona	5	10	1	.344
* Wild Card for Playof	fs			

2018 SEASON (9-7 REGULAR SEASON, O-O PLAYOFFS) · 3RD PLACE AFC SOUTH

16

4.0

16.0

16

0

Fluellen

Sharpe

DATE	OPPONENT	SCORE	W/L	ATT
Sep. 9	at Miami	20-27	L	65,184
Sep. 16	HOUSTON	20-17	W	62,372
Sep. 23	at Jacksonville	9-6	W	64,015
Sep. 30	PHILADELPHIA	26-23*	W	69,013
Oct. 7	at Buffalo	12-13	L	68,202
Oct. 14	BALTIMORE	0-21	L	64,441
Oct. 21	at L.A. Chargers	19-20	L	84,301
Nov. 5	at Dallas	28-14	W	90,466
Nov. 11	NEW ENGLAND	34-10	W	69,363
Nov. 18	at Indianapolis	10-38	L	57,401
Nov. 26	at Houston	17-34	L	71,826
Dec. 2	N.Y. JETS	26-22	W	60,904
Dec. 6	JACKSONVILLE	30-9	W	60,344
Dec. 16	at N.Y. Giants	17-0	W	74,538
Dec. 22	WASHINGTON	25-16	W	60,746
Dec. 30	INDIANAPOLIS	17-33	L	68,978

*	O١	/er	tin	ne

		TITAI	NC.		OPP
Total First Downs			89		298
Rushing		_	06		98
Passing		-	56		182
Penalty			27		18
3rd Down: Made/Att		82/2			75/205
3rd Down Pct.			0.0		36.6
4th Down: Made/Att			12		11/20
4th Down Pct.			3.3		55.0
Possession Avg.		29:			30:02
Total Net Yards		4.9			5.334
Avg. Per Game		31:			333.4
Total Plays			38		1001
Avg. Per Play			5.3		5.3
Net Yards Rushing		2,0			1,863
Avg. Per Game		120			116.4
Total Rushes			54		429
Net Yards Passing		2.9			3.471
Avg. Per Game		18			216.9
Sacked/Yards Lost		47/2			39/248
Gross Yards			55		3719
Att./Completions		437/2	93	Ę	33/337
Completion Pct.		6	7.0		63.2
Had Intercepted			12		11
Punts/Average		75/40	6.4		71/46.1
Net Punting Avg.		75/4	1.7		71/39.4
Penalties/Yards		82/7	27	1	20/984
Fumbles/Ball Lost		18	8/6		14/6
Touchdowns			34		32
Rushing			15		9
Passing			16		21
Returns			3		2
BY PERIODS 1	2	3	4	ОТ	PTS

				<u> </u>	4 0	1	FIJ
	76	58	6	9 10	1	6	310
	70	105	6	3 6	2	3	303
TD	RU	PA	RT	PAT	FG	S	TP
0	0	0	0	28/31	26/30	0	106
12	12	0	0			0	72
4	0	4	0			0	24
3	0	3	0			0	18
2	1	1	0			0	12
2	2	0	0			0	12
2	0	2	0			0	12
2	0	2	0			0	12
1	0	0	1			0	6
1	0	0	1			0	6
1	0	1	0			0	6
1	0	1	0			0	6
1	0	0	1			0	6
1	0	1	0			0	6
1	0	1	0			0	6
1	0	1	0			0	6
34	15	16	3	28/31	26/30	0	310
32	9	21	2	31/32	26/29	1	303
	0 12 4 3 2 2 2 2 2 1 1 1 1 1 1 1 1 1 1 1 1 1 1	70 TD RU 0 0 12 12 4 0 0 2 1 2 2 2 2 0 1 0 1 0 1 0 1 0 1 0 1 0 1 0 34 15	76 58 70 105 TD RU PA 0 0 0 0 12 12 0 4 3 0 3 3 2 1 1 1 2 2 0 2 2 0 2 2 1 0 0 1 1 0 0 1 1 1 0 0 1 1 1 0 0 1 1 1 0 0 1 1 1 0 1 1 1 0 1 1 1 0 1 1 1 0 1 1 1 0 1 1 1 0 1 1 1 0 1 1 1 0 1 1 1 0 1 1 1 0 1 1 1 1 0 1 1 1 1 0 1 1 1 1 0 1 1 1 1 0 1 1 1 1 0 1 1 1 1 0 1 1 1 1 0 1 1 1 1 1 0 1	76	76 58 69 10 70 105 63 6 TD RU PA RT PAT 0 0 0 0 0 28/31 12 12 0 0 0 4 0 0 3 0 0 2 1 1 0 0 2 2 0 0 0 2 0 2 0 0 2 0 2 0 0 1 0 0 0 1 1 0 0 1 1 0 3 28/31	76 58 69 101 70 105 63 62 TD RU PA RT PAT FG 0 0 0 0 0 28/31 26/30 12 12 0 0 0 4 0 0 4 0 3 0 3 0 0 2 1 1 0 0 2 2 0 0 0 2 0 2 0 0 2 0 2 0 0 1 0 0 0 1 1 0 0 1 1 0	76 58 69 101 6 70 105 63 62 3 TD RU PA RT PAT FG S 0 0 0 28/31 26/30 0 12 12 0 0 0 0 4 0 4 0 0 0 3 0 3 0 0 0 2 1 1 0 0 0 2 2 0 0 0 0 2 0 2 0 0 0 2 0 2 0 0 0 1 0 0 1 0 0 1 0 0 1 0 0 1 0 1 0 0 0 1 0 1 0 0 0 1 0

2-Pt Conversions: TM 0-1, OPP 0-0

FUM/Lost: Mariota 9/2, Jackson 3/1, Batson 1/0, C. Davis 1/0, Henry 1/1, D. Lewis 1/1, J. Smith 1/0, Taylor 1/1

RUSHING	No	Yds	Avg	Lg	TD
Henry	215	1,059	4.9	99t	12
D. Lewis	155	517	3.3	36	1
Mariota	64	357	5.6	27	2
Davis	6	55	9.2	39	0

Jennings			1	2	2.0	2		0
Batson			1	1	1.0	1		0
Gabbert			6	0	0.0	1		0
Stocker			1	0	0.0	C)	0
Team				2,023	4.5	991	t	15
Opponents			429	1,863	4.3	971	t	9
RECEIVING			No	Yds	Avg	Lo		TD
C. Davis			65	891	13.7	51		4
D. Lewis			59	400	6.8	37		1
Taylor			37	466	12.6	55	5	1
Sharpe			26	316	12.2	28	3	2
J. Smith			20	258	12.9	61	t	3
Firkser			19	225	11.8	28	3	1
Stocker			15	165	11.0	31		2
Henry			15	99	6.6	21		0
Jennings			11	101	9.2	36	6	0
Pruitt			9	102	11.3	27	,	1
Batson			8	82	10.3	26	6	0
Walker			4	52	13.0	16	6	0
Matthews			3	11	3.7	4	ļ	0
Cruikshank			1	66	66.0	66	t	1
Mariota			1	21	21.0	21		0
Team			293	3,255	11.1	661	t	16
Opponents			337	3,719	11.0	751	t	21
INTERCEPTI	ONS		No	Yds	Avg	Lg		TD
Byard			4	1	0.3	1		0
Butler			3	90	30.0	56	t	1
Jackson			2	7	3.5	7	7	0
Brown			1	22	22.0	22	t	1
Vaccaro			1	0	0.0	C)	0
Team			11	120	10.9	561	t	2
Opponents			12	219	18.3	54	ļ	1
PUNTING	No	Yds	Avg	Net	ТВ	In	Lg	В
Kern	74	3483	47.1	1 41.7	3	39	62	1
Team	75	3483	46.4	41.7	3	39	62	1
Opponents	71	3275	46.1	1 39.4	12	27	68	0
PUNT RETU	RNS	No	FC	Yds	Avg	Lg		TD
Jackson		16	9	148	9.3	26		0
Matthews		4	0	38	9.5	18		0
Williams		4	1	47	11.8	38		0
Batson		3	1	4	1.3	5		0
Team		27	11	237	8.8	38	3	0
Opponents		33	16	296	9.0	51	l	0

KICKOFF RETURNS	No	Yds	Avg	Lg	TD
Jennings	22	698	31.7	94t	1
Cruikshank	1	39	39.0	39	0
Team	23	737	32.0	94t	1
Opponents	25	696	27.8	102t	1
FIELD GOALS	1-19	20-29	30-39	40-49	50+
Succop	0/0	5/6	13/13	5/7	3/4
Team	0/0	5/6	13/13	5/7	3/4

TEAM/Succop: (47G,53G)(42G,31G)(39G,48N,36G,28G)(42G, 33G)(25G,54G,39G,50G)()(28G,33G,51N)(28N)(33G, 31G) (42G)(31G)(24G,33G)(33G)(48N,22G)(42G,33G) (38G) **OPP:** (27G,30G)(54N,34G)(46G,38G)(27G,30G,37G) (40G,46G)()(29G,28G)(38N)(52G,52N)(22G)(43G,47G) (54G,34G,43G,39G,39G)()()(50G,40G,46G)(53G,25G)

0/0

6/6 8/9 8/8

4/6

Opponents

Casey 7, Brown 6, Landry 4.5, Woodyard 4.5, Ryan 4, Correa 3.5, Byard 2, Vaccaro 2, Finch 1.5, Orakpo 1.5, Butler 1, Johnson 1, D. Morgan 0.5 Titans 39, Opponents 47

TACKLES (Solo-Assists-Total)
Woodyard (124-85-39), Brown (107-76-31), Byard (96-64-32), Ryan (85-54-31), Casey (72-46-26), Vaccaro (70-45-25), Jackson (69-62-7), Evans (63-42-21), Butler (56-49-7), Landry (46-26-20), Orakpo (40-24-16), Jones (39-19-20), Morgan (37-25-12), Lewis (28-19-9), Correa (27-17-10), Johnson (25-16-9), Finch (22-16-6), Sims (21-15-6), Logan (16-8-8), Compton (11-7-4), Bates (6-3-3), Kilgo (5-3-2), Dickerson (3-2-1), Cruikshank (2-2-0), Wallace (1-0-1)

PASSING	Att	Cmp	Pct	Yards	Yds/Att	TD	Int	Lg	Sk/Yds	Rating
Mariota	331	228	68.9	2,528	7.64	11	8	61t	42/243	92.3
Gabbert	101	61	60.4	626	6.20	4	4	35	5/37	74.9
Henry	3	2	66.7	14	4.67	0	0	8	0/0	77.1
Byard	1	1	100.0	66	66.00	1	0	66t	0/0	158.3
Jennings	1	1	100.0	21	21.00	0	0	21	0/0	118.8
Team	437	293	67.0	3,255	7.45	16	12	66t	47/280	89.8
Opponents	533	337	63.2	3,719	6.98	21	11	75t	39/248	88.4

USUAL STARTING LINEUP OFFENSE

WR	Corey Davis (84)
TE	Jonnu Smith (81)
LT	Taylor Lewan (77)
LG	Quinton Spain (67)
С	Ben Jones (60)
RG	Josh Kline (64)
RT	Jack Conklin (78)
TE	Luke Stocker (88)
WR	Tajaé Sharpe (19)
QB	Marcus Mariota (8)

Derrick Henry (22)

DEFENSE

RB

DaQuan Jones (90) Austin Johnson (94) Jurrell Casey (99) NT DT Derrick Morgan (91) OLB ILB ILB Wesley Woodyard (59)
Jayon Brown (55)/Rashaan Evans (54) OLB Brian Orakpo (98) CB Logan Ryan (26)/Adoree' Jackson (25) SS Kenny Vaccaro (24) FS Kevin Byard (31) СВ Malcolm Butler (21)

SPECIALISTS

Ryan Succop (4) Brett Kern (6) PR Adoree' Jackson (25) Darius Jennings (15)

Pro Bowl All-Pro

GM: Jon Robinson; Head Coach: Mike Vrabel Asst. Coaches: Matt LaFleur (off. coordinator), Dean Pees (def. coordinator), Craig Aukerman (ST), Brian Bell (strength det. cooldinator, Clarg Auternant (27), Brian bein (sterigui and conditioning assist.), Scott Booker (def. assist.), Shane Bowen (OLB), Keith Carter (OL), Kerry Coombs (secondary), Ryan Crow (def. assist.), Tony Dews (RB), Matt Edwards (assist. ST), Chandler Henley (quality control), Tom Kanavy (strength and conditioning), Tyrone McKenzie (ILB), Rob Moore (WR), Pat O'Hara (QB), Matt Pees (quality control), Toles (Carter of the activation of the control trol), Taylor Porter (strength and conditioning assist.), Arthur Smith (TE), Luke Steckel (off. assist.), Mike Sullivan (off. assist.), Terrell Williams (DL)

AMERICAN FOOTBALL CONFERENCE STANDINGS

AFC EAST	w	L	т	Pct
New England	11	5	0	.688
Miami	7	9	0	.438
Buffalo	6	10	0	.375
New York Jets	4	12	0	.250
AFC NORTH	W	L	Т	Pct
Baltimore	10	6	0	.625
Pittsburgh	9	6	1	.594
Cleveland	7	8	1	.469
Cincinnati	6	10	0	.375
AFC SOUTH	W	L	Т	Pct
Houston	11	5	0	.688
* Indianapolis	10	6	0	.625
Tennessee	9	7	0	.563
Jacksonville	5	11	0	.313
AFC WEST	W	L	Т	Pct
Kansas City	12	4	0	.750
* Los Angeles Charg	ers 12	4	0	.750
Denver	6	10	0	.375
Oakland	4	12	0	.250

NATIONAL FOOTBALL CONFERENCE STANDINGS

NFC EAST	w	L	Т	Pct
Dallas	10	6	0	.625
* Philadelphia	9	7	0	.563
Washington	7	9	0	.438
New York Giants	5	11	0	.313
NFC NORTH	W	L	Т	Pct
Chicago	12	4	0	.750
Minnesota	8	7	1	.531
Green Bay	6	9	1	.406
Detroit	6	10	0	.375
NFC SOUTH	W	L	Т	Pct
New Orleans	13	3	0	.813
Atlanta	7	9	0	.438
Carolina	7	9	0	.438
Tampa Bay	5	11	0	.313
NFC WEST	W	L	Т	Pct
Los Angeles Rams	13	3	0	.813
* Seattle	10	6	0	.625
San Francisco	4	12	0	.250
Arizona	3	13	0	.188
* Wild Card for Playof	fs			

2017 SEASON (9-7 REGULAR SEASON, 1-1 PLAYOFFS) · 2ND PLACE AFC SOUTH

DATE	OPPONENT	SCORE	W/L	ATT
Sep. 10	OAKLAND	16-26	L	69,089
Sep. 17	at Jacksonville	37-16	W	61,709
Sep. 24	SEATTLE	33-27	W	69,127
Oct. 1	at Houston	14-57	L	71,804
Oct. 8	at Miami	10-16	L	65,135
Oct. 16	INDIANAPOLIS	36-22	W	63,888
Oct. 22	at Cleveland	12-9*	W	59,061
Nov. 5	BALTIMORE	23-20	W	67,322
Nov. 12	CINCINNATI	24-20	W	67,432
Nov. 16	at Pittsburgh	17-40	L	60,703
Nov. 26	at Indianapolis	20-16	W	62,207
Dec. 3	HOUSTON	24-13	W	62,758
Dec. 10	at Arizona	7-12	L	64,153
Dec. 17	at San Francisco	23-25	L	70,133
Dec. 24	L.A. RAMS	23-27	L	60,097
Dec. 31	JACKSONVILLE	15-10	W	65,501
Jan. 6	at Kansas City	22-21	W	73,319
Jan. 13	at New England	14-35	L	65,878

* Overtime

BY PERIODS Team

Opponents

	TITANS	OPP
Total First Downs	290	323
Rushing	97	68
Passing	157	231
Penalty	36	24
3rd Down: Made/Att	71/202	78/214
3rd Down Pct.	35.1	36.4
4th Down: Made/Att	5/10	10/16
4th Down Pct.	50.0	62.5
Possession Avg.	29:51	30:09
Total Net Yards	5024	5248
Avg. Per Game	314.0	328.0
Total Plays	974	1046
Avg. Per Play	5.2	5.0
Net Yards Rushing	1833	1420
Avg. Per Game	114.6	88.8
Total Rushes	443	398
Net Yards Passing	3191	3828
Avg. Per Game	199.4	239.3
Sacked/Yards Lost	35/203	43/272
Gross Yards	3394	4100
Att./Completions	496/306	605/369
Completion Pct.	61.7	61.0
Had Intercepted	17	12
Punts/Average	75/49.7	75/48.2
Net Punting Avg.	75/44.6	75/42.8
Penalties/Yards	85/785	119/942
Fumbles/Ball Lost	10/8	23/9
Touchdowns	33	36
Rushing	18	5
Passing	14	27
Returns	1	4

Opponents		/1	98	4	9 13	8	U	356
SCORING	TD	RU	PA	RT	PAT	FG	s	TP
Succop	0	0	0	0	31/33	35/42	0	136
Murray	7	6	1	0			0	42
Henry	6	5	1	0			0	36
Mariota	5	5	0	0			0	30
Matthews	4	0	4	0			0	24
Walker	4	1	3	0			0	24
J. Smith	2	0	2	0			0	12
Decker	1	0	1	0			0	6
Fowler	1	1	0	0			0	6
Supernaw	1	0	1	0			0	6
Taylor	1	0	1	0			0	6
Woodyard	1	0	0	1			0	6
Toam	22	10	1/	- 1	21/22	35/42	0	224

103

36 2-Pt Conversions: TM 0-0, OPP 0-2

FUM/Lost: Cassel 2/2, Walker 2/2, Mariota 2/1, Davis 1/1, Jackson 1/1, Murray 1/1, Henry 1/0

27

29/34

37/41

0 356

RUSHING	No	Yds	Avg	Lg	TD
Henry	176	744	4.2	75t	5
Murray	184	659	3.6	75t	6
Mariota	60	312	5.2	34t	5
Jackson	5	55	11.0	20	0
Taylor	8	43	5.4	17	0

(2 / MEUC	JEHI	P) 4.	PUIL	, 1 1 1	LATE	ILE		ario
Fluellen			4	21	5.3	10		0
Fowler			2	4	2.0	3t		1
Weems			1	0	0.0	0		0
Walker			2	-2	-1.0	1t		1
Matthews			1	-3	-3.0	-3		0
Team			443	1833	4.1	75t		18
Opponents			398	1420	3.6	34		5
RECEIVING			No	Yds	Avg	Lg		TD
Walker			74	807	10.9	42		3
Decker			54	563	10.4	29		1
Matthews			53	795	15.0	75t		4
Murray			39	266	6.8	18		1
Davis			34	375	11.0	37		0
J. Smith			18	157	8.7	32t		2
Taylor			16	231	14.4	53t		1
Henry			11	136	12.4	66t		1
Supernaw			4	39	9.8	20		1
Stocker			1	12	12.0	12		0
Douglas			1	8	8.0	8		0
Weems			1	5	5.0	5		0
Team			306	3394	11.1	75t		14
Opponents			369	4100	11.1	80t		27
INTERCEPTION	ONS		No	Yds	Avg	La		TD
Byard			8	130	16.3	33		0
T. Smith			1	14	14.0	14		0
Searcy			1	8	8.0	8		0
Riley			1	2	2.0	2		0
Sims			1	0	0.0	0		0
Team			12	154	12.8	33		0
Opponents			17	262	15.4	41		2
PUNTING	No	Yds	Avg	Ne	t TB	In	Lg	В
Kern	75	3728	49.7				<u>∟y</u> 74	0
ICIII	13	0120	+3.1	44.0		20		

Team	75	3728	49.7	44.6	5	28	74	0
Opponents	75	3617	48.2	42.8	5	21	64	0
PUNT RETUR	NS	No	FC	Yds	Avg	Lg		TD
Jackson		34	9	290	8.5	46		0
Weems		2	0	15	7.5	13		0
Team		36	9	305	8.5	46		0
Opponents		41	9	286	7.0	23		0
KICKOFF RET	TUR	NS	No	Yds	Avg	Lg		TD
Jackson			25	578	23.1	57		0
Weems			2	18	9.0	18		0
Decker			1	22	22.0	22		0
Team			28	618	22.1	57		0
Opponents			32	750	23.4	60		0
FIELD GOALS	3	1	1-19	20-29	30-39	40-49		50+

Succop	0/0	10/10	7/7	16/20	2/5
Team	0/0	10/10	7/7	16/20	2/5
Opponents	0/0	9/10	7/8	14/16	7/7
TEAM/Succop: (23G,26 (24G,37G,47G,35G) () (4 (43G,23G,46G,53N,47G (40N,43G) (58N) (40G,3	15G)(48) (48G)	G,32Ġ,4 (48N,44	10G,48G G) (48B	,23Ġ) ,44G)(290	G,45G)

(25G,39G,38G)

OPP: (20G,52G,52G,43G) (43G) () (50G,40G,33G) (41G) (36G,25G,52G)(31G,47G,54G) (30G,49G) ()

(41G,28G,50G,26G) (26G,28G,42G)(23G,48N,27N,42G) (47G,23G,40N,32G,35G) (38G,48G,28G,50G,48G,45G) (36N)

SACKS

Morgan 7.5, Orakpo 7, Casey 6, Woodyard 5, Walden 4, D. Jones 3.5, Williamson 3, Brown 1.5, Klug 1.5, Cyprien 1, A. Johnson 1, King 1, (group) 1 Titans 43, Opponents 35

TACKLES (Solo-Assists-Total)
Woodyard (104-68-172), Williamson (70-55-125), Byard (64-23-87), Ryan (54-19-73), Casey (60-12-72), Jackson (58-9-67), Brown (42-25-67), Cyprien (46-19-65), Orakpo (39-21-60), Walden (29-15-44), Morgan (23-17-40), Jones (24-12-36), Sims (28-5-33), Johnson (20-12-32), Searcy (22-5-27), Williams (16-10-26), Klug (15-11-26), Riley (8-5-13), Smith (10-1-11), Dodd (7-4-11), McCain (7-4-11), King (3-1-4), Palmer (1-2-3)
Team Totals: 750-355-1.105

Team Totals: 750-355-1,105

PASSING	Att	Cmp	Pct	Yards	Yds/Att	TD	Int	Lg	Sk/Yds	Rating
Mariota	453	281	62.0	3232	7.13	13	15	75t	27/173	79.3
Cassel	42	25	59.5	162	3.86	1	2	17	8/30	55.9
Decker	1	0	0.0	0	0.00	0	0		0/0	39.6
Team	496	306	61.7	3394	6.84	14	17	75t	35/203	77.1
Opponents	605	369	61.0	4100	6.78	27	12	80t	43/272	87.8

USUAL STARTING LINEUP

OLLEN)L
WR	Rishard Matthews (18)
TE	Delanie Walker (82)
LT	Taylor Lewan (77)
LG	Quinton Spain (67)
С	Ben Jones (60)
RG	Josh Kline (64)
RT	Jack Conklin (78)
TE	Jonnu Smith (81)

WR Corey Davis (84)/Eric Decker (87) QB Marcus Mariota (8)

DeMarco Murray (29)

DEFENSE

DE DaQuan Jones (90) Sylvester Williams (96)

Jurrell Casey (99)

Derrick Morgan (91) NT DT OLB Wesley Woodyard (59) II B Avery Williamson (54) Brian Orakpo (98) OLB Logan Ryan (26) SS Johnathan Cyprien (37)/Da'Norris Searcy (21)

FS CB Kevin Byard (31) Adoree' Jackson (25)

SPECIALISTS

Ryan Succop (4) Brett Kern (6) KR/PR Adoree' Jackson (25) Brynden Trawick (41)

Pro Bowl All-Pro

GM: Jon Robinson; Head Coach: Mike Mularkey

Asst. Coaches: Dick LeBeau (asst. HC/def. coord.), Terry Robiskie (off. coord.), Craig Aukerman (asst. ST), Brandon Blaney (def. asst.), Sylvester Croom (RB), Nick Eason (DL), Russ Grimm (OL), Steve Hoffman (ST), Frisman Jackson (WR), Steve Jackson (asst. secondary), Tom Kanavy (asst. strength and cond.), Jason Michael (QB), Taylor Porter (LB), Luke Steckel (asst. WR), Mike Sullivan (asst. OL), Deshea Townsend (secondary), Steve Watterson (asst. HC/strength and cond.), Keith Willis (asst. DL)

AMERICAN FOOTBALL CONFERENCE STANDINGS

AFC EAST	w	L	Т	Pct
New England	13	3	0	.813
* Buffalo	9	7	0	.563
Miami	6	10	0	.375
New York Jets	5	11	0	.313
AFC NORTH	W	L	Т	Pct
Pittsburgh	13	3	0	.813
Baltimore	9	7	0	.563
Cincinnati	7	9	0	.438
Cleveland	0	16	0	.000
AFC SOUTH	W	L	Т	Pct
Jacksonville	10	6	0	.625
* Tennessee	9	7	0	.563
Indianapolis	4	12	0	.250
Houston	4	12	0	.250
AFC WEST	W	L	Т	Pct
Kansas City	10	6	0	.625
Los Angeles Chargers	9	7	0	.563
Oakland	6	10	0	.375
Denver	5	11	Λ	313

NATIONAL FOOTBALL CONFERENCE STANDINGS

NFC EAST	w	L	Т	Pct
Philadelphia	13	3	0	.813
Dallas	9	7	0	.563
Washington	7	9	0	.438
New York Giants	3	13	0	.188
NFC NORTH	W	L	Т	Pct
Minnesota	13	3	0	.813
Detroit	9	7	0	.563
Green Bay	7	9	0	.438
Chicago	5	11	0	.313
NFC SOUTH	W	L	Т	Pct
New Orleans	11	5	0	.688
* Carolina	11	5	0	.688
* Atlanta	10	6	0	.625
Tampa Bay	5	11	0	.313
NFC WEST	W	L	Т	Pct
Los Angeles Rams	11	5	0	.688
Seattle	9	7	0	.563
Arizona	8	8	0	.500
San Francisco	6	10	0	.375
* Wild Card for Playof	fs			

2016 SEASON (9-7 REGULAR SEASON, O-O PLAYOFFS) · 2ND PLACE AFC SOUTH

DATE	OPPONENT	SCORE	W/L	ATT
Sep. 11	MINNESOTA	16-25	L	63,816
Sep. 18	at Detroit	16-15	W	58,466
Sep. 25	OAKLAND	10-17	L	62,370
Oct. 2	at Houston	20-27	L	71,815
Oct. 9	at Miami	30-17	W	64,425
Oct. 16	CLEVELAND	28-26	W	60,897
Oct. 23	INDIANAPOLIS	26-34	L	65,470
Oct. 27	JACKSONVILLE	36-22	W	61,619
Nov. 6	at San Diego	35-43	L	52,281
Nov. 13	GREEN BAY	47-25	W	69,116
Nov. 20	at Indianapolis	17-24	L	65,048
Nov. 27	at Chicago	27-21	W	59,494
Dec. 11	DENVER	13-10	W	68,780
Dec. 18	at Kansas City	19-17	W	68,084
Dec. 24	at Jacksonville	17-38	L	59,621
Jan. 1	HOUSTON	24-17	W	65,205

		TITA	NC		OPP
Total First Downs			322		324
Rushing			115		70
Passing			175		227
Penalty			32		27
3rd Down: Made/Att		100/2	217		77/210
3rd Down Pct.		4	6.1		36.7
4th Down: Made/Att		4	/11		12/22
4th Down Pct.		3	6.4		54.5
Possession Avg.		30	:32		29:28
Total Net Yards		57	728		5720
Avg. Per Game		35	8.0		357.5
Total Plays		10	800		1031
Avg. Per Play			5.7		5.5
Net Yards Rushing		_	187		1413
Avg. Per Game			6.7		88.3
Total Rushes		4	176		356
Net Yards Passing			541		4307
Avg. Per Game			1.3		269.2
Sacked/Yards Lost		28/			40/278
Gross Yards		-	720		4585
Att./Completions		504/3		(635/388
Completion Pct.		6	0.9		61.1
Had Intercepted			11		12
Punts/Average		77/4			72/46.7
Net Punting Avg.		77/3			72/40.9
Penalties/Yards		110/10		1	37/1191
Fumbles/Ball Lost		1	7/7		12/6
Touchdowns			46		43
Rushing			16		10
Passing			29		25
Returns			1		8
BY PERIODS 1	2	3	4	ОТ	PTS

Team		77	149	5	9 9	6 ()	381
							-	
Opponents		97	95	- /	5 11	1 (כ	378
SCORING	TD	RU	PA	RT	PAT	FG	S	TP
Succop	0	0	0	0	39/41	22/24	0	105
Murray	12	9	3	0			0	72
Matthews	9	0	9	0			0	54
Walker	7	0	7	0			0	42
Henry	5	5	0	0			0	30
Wright	3	0	3	0			0	18
Fasano	2	0	2	0			0	12
An. Johnson	2	0	2	0			0	12
Mariota	2	2	0	0			0	12
Sharpe	2	0	2	0			0	12
D. Jones	1	0	0	1			0	6
Lewan	1	0	1	0			0	6
Team	46	16	29	1	39/41	22/24	0	381
Opponents	43	10	25	8	35/40	27/32	1	378

2-Pt Conversions: TM 0-5, OPP 1-3

FUM/Lost: Mariota 9/5, Murray 3/1, Mariani 2/0, Cassel 1/0, Matthews 1/1, Walker 1/0

RUSHING	No	Yds	Avg	Lg	TD
Murray	293	1287	4.4	75t	9
Henry	110	490	4.5	22	5
Mariota	60	349	5.8	41	2
Andrews	2	15	7.5	9	0
Mariani	1	15	15.0	15	0
Wright	1	15	15.0	15	0
Walker	2	11	5.5	8	0
Cassel	4	3	0.8	3	0
Fowler	1	3	3.0	3	0
Sharpe	1	1	1.0	1	0
Blake	1	-2	-2.0	-2	0
Team	476	2187	4.6	75t	16
Opponents	356	1413	4.0	68t	10

RECEIVING	No	Yds	Avg	Lg	TD
Matthews	65	945	14.5	60	9
Walker	65	800	12.3	47	7
Murray	53	377	7.1	35	3
Sharpe	41	522	12.7	34t	2
Wright	29	416	14.3	48t	3
Douglas	15	210	14.0	35	0
Henry	13	137	10.5	29	0
An. Johnson	9	85	9.4	20	2
Fasano	8	83	10.4	17	2
Supernaw	4	62	15.5	30	0
Amaro	3	59	19.7	26	0
Fowler	1	14	14.0	14	0
Lewan	1	10	10.0	10t	1_
Team	307	3720	12.1	60	29
Opponents	388	4585	11.8	58	25
INTERCEPTIONS	No	Yds	Avg	Lg	TD
Cox	3	3	1.0	3	0

INTERCEPTIONS	No	Yds	Avg	Lg	TD
Cox	3	3	1.0	3	0
McCain	2	33	16.5	33	0
McCourty	2	7	3.5	6	0
Woodyard	1	21	21.0	21	0
Stafford	1	4	4.0	4	0
Searcy	1	0	0.0	0	0
Sims	1	0	0.0	0	0
Williamson	1	0	0.0	0	0
Team	12	68	5.7	33	0
Opponents	11	203	18.5	77t	3

PUNTING	No	Yds	Avg	Net	TB	In	Lg	В
Kern	77	3402	44.2	38.6	4	32	71	0
Team	77	3402	44.2	38.6	4	32	71	0
Opponents	72	3360	46.7	40.9	9	22	72	0

PUNT RETURNS	S No	FC	Yds	Avg	Lg	TD
Mariani	29	22	235	8.1	18	0
Blake	1	0	1	1.0	1	0
Team	30	22	236	7.9	18	0
Opponents	36	27	347	9.6	74t	2
KICKOFF RETU	RNS	No	Yds	Avg	Lg	TD
Mariani		26	560	21.5	37	0
Andrews		4	37	9.3	17	0
Wright		3	32	10.7	15	0
Team		33	629	19.1	37	0
		21	462	22.0	61	0

FIELD GOALS	1-19	20-29	30-39	40-49	50+
Succop	1/1	4/4	6/6	8/8	3/5
Team	1/1	4/4	6/6	8/8	3/5
Opponents	0/0	7/7	9/10	6/9	5/6

TEAM/Succop: (28G) (51N,46G) (34G) (48G,26G) (40G) (58N) (48G,44G) (32G,22G,33G) () (51G,23G) (47G) (19G,31G) (53G,41G) (39G,53G) (42G) (35G)

OPP: (37N,56N,50G,33G,45G,30G) (42G,27G) (52G) (53G,48N,45G) (24G) (45G,37G) (28G,33G) () (32G,23G, 36G) (29G,38G) (42N,49G) () (34G) (34G) (29G,48G,56G,50G) (45N,26G)

SACKS

Orakpo 10.5, Morgan 9, Casey 5, Spence 3, Williamson 2, Woodyard 2, D. Jones 1.5, Klug 1.5, Byard 1, Dodd 1, Stafford 1, Wallace 1, (team) 1, Au. Johnson 0.5

Titans 40, Opponents 28

TACKLES (Solo-Assists-Total)Williamson (76-73-149), Woodyard (52-36-88), Spence (41-36-77), McCourty (56-8-64), Byard (42-21-63), Stafford (42-16-58), 77), MicCounty (32-60-9), Byant (422-1935), Staintof, 142-1935), Orakpo (40-15-55), Searcy (39-12-51), Casey (38-13-51), Morgan (29-21-50), R. Johnson (33-15-48), McCain (37-7-44), Blake (32-5-37), Cox (33-3-36), Jones (18-11-29), Klug (14-11-25), Sims (17-1-18), Woods (11-6-17), Bass (8-8-16), Au. Johnson (13-2-15), Wallace (9-6-15), Blackson (7-7-14), Dodd (6-3-9), Palmer (2-0-2), An. Woods (2-0-2), Abdesmad (1-0-1), Reed (1-0-1), 0-1), Team (1-0-1) Team Totals: 700-336-1.036

USUAL STARTING LINEUP OFFENSE

J <u>L</u>
Rishard Matthews (18)
Delanie Walker (82)
Taylor Lewan (77)
Quinton Spain (67)
Ben Jones (60)
Josh Kline (64)
Jack Conklin (78)
Anthony Fasano (80)
Tajaé Sharpe (19)
Marcus Mariota (8)
DeMarco Murray (29)

DaQuan Jones (90)

DEFENSE

DE

СВ

NT Al Woods (96) Jurrell Casey (99) DT Derrick Morgan (91)/David Bass (51) OLB Wesley Woodyard (59)/Sean Spence (55)

II B Avery Williamson (54) OLB Brian Orakpo (98) Jason McCourty (30) SS FS Da'Norris Searcy (21)

Rashad Johnson (25)/Kevin Byard (31)/Daimion Stafford (24) Brice McCain (23)/Perrish Cox (20)

SPECIALISTS

Ryan Succop (4) Brett Kern (6) KR/PR Marc Mariani (87)

Pro Bowl All-Pro

GM: Jon Robinson; Head Coach: Mike Mularkey

Asst. Coaches: Dick LeBeau (asst. HC/def. coord.), Terry Robiskie (off. coord.), Bobby April (ST coord.*), Brandon Blaney (def. asst.), Bob Bratkowski (WR), Sylvester Croom (RB), Nick Eason (DL), Russ Grimm (OL), Steve Hoffman (ST asst.*), Steve Jackson (asst. secondary), Jason Michael (QB), Arthur Smith (TE), Lou Spanos (LB), Luke Steckel (off. asst.), Mike Sullivan (asst. OL), Deshea Townsend (secondary), Jason Tucker (asst. WR), Steve Watterson (asst. HC/strength and cond.), Keith Willis (asst. DL)

* April - special teams coordinator first four games; Hoffman - special teams assistant first four games, special teams coordinator final 12 games

AMERICAN FOOTBALL CONFERENCE STANDINGS

F	AFC EAST	VV	L		PCI
	New England	14	2	0	.875
*	Miami	10	6	0	.625
	Buffalo	7	9	0	.438
	New York Jets	5	11	0	.313
A	AFC NORTH	W	L	Т	Pct
	Pittsburgh	11	5	0	.688
	Baltimore	8	8	0	.500
	Cincinnati	6	9	1	.406
	Cleveland	1	15	0	.063
A	AFC SOUTH	W	L	Т	Pct
	Houston	9	7	0	.563
	Tennessee	9	7	0	.563
	Indianapolis	8	8	0	.500
	Jacksonville	3	13	0	.188
A	AFC WEST	W	L	Т	Pct
	Kansas City	12	4	0	.750
*	Oakland	12	4	0	.750
	Denver	9	7	0	.563
	San Diego	5	11	0	.313

NATIONAL FOOTBALL CONFERENCE STANDINGS

* NI *	FC EAST Dallas New York Giants Washington Philadelphia FC NORTH Green Bay Detroit Minnesota Chicago FC SOUTH Atlanta Tampa Bay New Orleans Carolina FC WEST Seattle Arizona	W 13 11 8 7 W 10 9 8 3 W 11 9 7 6 W 10 7	L 3 5 7 9 L 6 7 8 13 L 5 7 9 10 L 5 8	T 0 0 1 0 1 0 0 0 0 0 0 0 T 1 1 1 1	Pct .813 .688 .531 .438 Pct .625 .563 .500 .188 Pct .688 .563 .438 .375 Pct .656 .469
	Arizona	7	8	1	.469
		4	12	0	250
	Los Angeles San Francisco	4 2	12 14	0	.250 .125

PASSING	Att	Cmp	Pct	Yards	Yds/Att	TD	Int	Lg	Sk/Yds	Rating
Mariota	451	276	3426	61.2	7.60	26	9	60	23/156	95.6
Cassel	51	30	284	58.8	5.57	2	2	50	5/23	71.0
Murray	2	1	10	50.0	5.00	1	0	10t	0/0	104.2
Team	504	307	3720	60.9	7.38	29	11	60	28/179	93.7
Opponents	635	388	4585	61.1	7.22	25	12	58	40/278	88.3

2015 SEASON (3 TH PLACE AFC SOUTH

DATE	OPPONENT	SCORE	W/L	ATT
Sep. 13	at Tampa Bay	W	42-14	63,945
Sep. 20	at Cleveland	L	14-28	67,431
Sep. 27	INDIANAPOLIS	L	33-35	65,920
Oct. 11	BUFFALO	L	13-14	65,670
Oct. 18	MIAMI	L	10-38	62,342
Oct. 25	ATLANTA	L	7-10	63,329
Nov. 1	at Houston	L	6-20	71,630
Nov. 8	at New Orleans	W	34-28*	73,075
Nov. 15	CAROLINA	L	10-27	63,591
Nov. 19	at Jacksonville	L	13-19	60,121
Nov. 29	OAKLAND	L	21-24	58,075
Dec. 6	JACKSONVILLE	W	42-39	57,355
Dec. 13	at New York Jets	L	8-30	78,160
Dec. 20	at New England	L	16-33	66,829
Dec. 27	HOUSTON	L	6-34	62,153
Jan. 3	at Indianapolis	L	24-30	65,733
* Overtime				
		TITA	NS	OPP
Total First D	Downs	2	98	317

	TITANS	OPP
Total First Downs	298	317
Rushing	66	101
Passing	195	192
Penalty	37	24
3rd Down: Made/Att	64/201	92/216
3rd Down Pct.	31.8	42.6
4th Down: Made/Att	7/15	4/12
4th Down Pct.	46.7	33.3
Possession Avg.	29:25	30:35
Total Net Yards	4988	5475
Avg. Per Game	311.8	342.2
Total Plays	976	1003
Avg. Per Play	5.1	5.5
Net Yards Rushing	1485	1797
Avg. Per Game	92.8	112.3
Total Rushes	371	462
Net Yards Passing	3503	3678
Avg. Per Game	218.9	229.9
Sacked/Yards Lost	54/390	39/271
Gross Yards	3893	3949
Att./Completions	551/342	502/319
Completion Pct.	62.1	63.5
Had Intercepted	17	11
Punts/Average	88/47.4	74/48.2
Net Punting Avg.	88/40.3	74/43.0
Penalties/Yards	93/779	112/982
Fumbles/Ball Lost	25/16	16/8
Touchdowns	37	51
Rushing	10	11
Passing	25	34
Returns	2	6
BY PERIODS 1 2	3 1	OT PTS

BY PERIODS		1	2		3	4 0	Т	PTS
Team		67	71	8	4 7	1	6	299
Opponents		96	127	7	5 12	5	0	423
SCORING	TD	RU	PA	RT	PAT	FG	S	TP
Succop	0	0	0	0	29/31	14/16	0	71
Walker	6	0	6	0			0	38
Green-Beckha	ım 4	0	4	0			0	26
Andrews	3	3	0	0			0	18
Mariota	3	2	1	0			0	18
Wright	3	0	3	0			0	18
McCluster	2	1	1	0			0	14
Douglas	2	0	2	0			0	12
Fasano	2	0	2	0			0	12
Fowler	2	1	1	0			0	12
Sankey	2	1	1	0			0	12
Stevens	2	0	2	0			0	12
Cobb	1	1	0	0			0	6
Hunter	1	0	1	0			0	6
McBride	1	0	1	0			0	6
Mettenberger	1	1	0	0			0	6
Sensabaugh	1	0	0	1a			0	6
Woodyard	1	0	0	1b			0	6
Team	37	10	25	2	29/31	14/16	0	299
Opponents	51	11	34	6	48/50	23/27	0	423

2-Pt Conversions: Green-Beckham, McCluster, Walker, TM

FUM/Lost: Mariota 10/6, Mettenberger 4/2, Douglas 2/1, McCluster 2/2, Sankey 2/1, West(TM) 2/2, Andrews 1/1, Gallik 1/0, Supernaw 1/1

RUSHING	No	Yds	Avg	Lg	TD
Andrews	143	520	3.6	38	3
Mariota	34	252	7.4	87t	2
McCluster	55	247	4.5	44	1
Sankey	47	193	4.1	16	1
Cobb	52	146	2.8	12	1

Cobb		52 146	2.8	12	1 Tean	n Totals: 692	2-382-1,074	
PASSING	Att	Cmp	Pct	Yards	Yds/Att	TD	Int	Lg
Mariota	370	230	62.2	2818	7.62	19	10	61t
Mettenberger	166	101	60.8	935	5.63	4	7	57t
Tanney	14	10	71.4	99	7.07	1	0	29
Andrews	1	1	100.0	41	41.00	1	0	41t
Team	551	342	62.1	3893	7.07	25	17	61t
Opponents	502	319	63.5	3949	7.87	34	11	69t

3-13 REGU	LAF	SEA	SON,	0-0	PLAY	(OFFS)	• 4T
West			16	51	3.2	12	0
Walker			1	36	36.0	36	0
Wright			5	17	3.4	13	Ō
Fowler			7	13	1.9	3	1
McBride			1	8	8.0	8	0
Mettenberger			9	8	0.9	5t	1
Douglas			1	-6	-6.0	-6	0
Team			371	1485	4.0	87t	10
Opponents			462	1797	3.9	32	11
RECEIVING			No	Yds	Avg	Lg	TD
Walker			94	1088	11.6	61t	6
Douglas			36	411	11.4	51	2
Wright			36	408	11.3	52t	3
Green-Beckha	am		32	549	17.2	47t	4
McCluster			31	260	8.4	35	1
Fasano			26	289	11.1	33	2
Hunter			22	264	12.0	29	1
Andrews			21	174	8.3	23	0
Sankey			14	139	9.9	30	1
Stevens			12	121	10.1	27	2
Fowler			5	44	8.8	19	1
Coffman			4	42	10.5	16	0
Supernaw			3	32	10.7	16	0
Turzilli			2	25	12.5	18	0
McBride			1	8	4.0	7	1
Mariota			1	41	41.0	41t	1
Cobb Team			342	-2 3893	-2.0	-2 61t	0 25
			319	3949	11.4 12.4	69t	34
Opponents			319	3343	12.4	031	34
INTERCEPTION	ONS		No	Yds	Avg	Lg	TD
Brown			2	45	22.5	45	0
Sensabaugh			2	42	21.0	26t	1
Griffin			1	29	29.0	29	0
Cox Bass			1 1	27 8	27.0	27 8	0
Mount			1	8	8.0 8.0	8	0
Searcy			1	o 5	5.0	o 5	0
Webb			1	0	0.0	0	0
Williamson			1	0	0.0	0	0
Team			11	164	14.9	45	1
Opponents			17	263	15.5	69t	3
							_
PUNTING Kern	No 88	Yds 4175	Avg 47.4		<u>TB</u>	In Lg 34 61	
Team	88	4175	47.4		1	34 61	0
Opponents	74	3568	48.2		4	24 65	
PUNT RETUR	PNS	No	FC	Yds	Avg	Lg	TD
McCluster	IIIO	24	15	217	9.0	37	0
Douglas		11	2	73	6.6	18	0
Cox		3	0	17	5.7	9	0
Team		38	17	307	8.1	37	<u>_</u>
Opponents		47	23	605	12.9	78t	1
KIOKOEE DE	T		NI.	V-I-		1	TD
KICKOFF RE	IURI	15	No	Yds	Avg	Lg	TD
McCluster McBrido			13	285	21.9	32 31	0
McBride			10 9	190 192	19.0	31 34	0
Sankey			9		21.3	34 13	0
Andrews Team			33	13 680	13.0 20.6	34	<u>0</u>
Opponents			22	599	27.2	34 75	0
Opponents				555	21.2	, 3	
FIELD GOALS	S			20-29	30-39	40-49	50+
Succop			0/0	3/3	3/3	7/7	1/3
Team			0/0	3/3	3/3	7/7	1/3

TEAM/Succop: () () (38G,21G) (21G,41G) (37G) () (35G,44G) (51G,29G,55N) (45G) (47G,49G,53N) () () () (49G) () (49G) **OPP:** () () () () (30G) (27G,47N) (38G,24G) (46B) (48G, 19G) (31G,32G,20G,36G) (24G) ()(53N,47G,27G,42G) (43G,48N,38G,42G,32G) (22G,36G) (49G,52G,35G)

1/1

6/6

9/9

38/258

54/390

39/271

13/98

3/34

0/0

91.5

66.7

114.9

158.3

85.5

101.3

6/9

1/2

SACKS

Opponents

Casey 7, Orakpo 7, Woodyard 5, Morgan 4.5, Klug 4, Williamson 3.5, Blackson 2.5, Bass 1.5, Griffin 1, Stafford 1, Tavai 1, Brown 0.5, Searcy 0.5 Titans 39, Opponents 54

TACKLES (Solo-Assists-Total)
Williamson (79-58-137), Woodyard (70-40-110), Griffin (67-34-Williamson (79-58-137), Woodyard (70-40-110), Griffin (67-34-101), Brown (65-33-98), Casey (48-38-86), Jones (45-22-67), Orakpo (44-20-64), Sensabaugh (42-16-58), Searcy (41-13-54), Bass (23-19-42), Morgan (20-14-34), Cox (26-5-31), Woods (14-17-31), Klug (13-13-26), Webb (20-2-22), Stafford (16-4-20), Blackson (10-9-19), Hill (7-12-19), Wreh-Wilson (16-1-17), McCourty (10-6-16), Riggs (6-0-6), Huff (5-1-6), Pitoitua (2-2-4), Tavai (2-1-3), Martin (1-2-3), Johnson (1-1-2), Mount (0-1-1)

USUAL STARTING LINEUP

OFFENSE Harry Douglas (83)

WR Delanie Walker (82) ΤE Taylor Lewan (77)
Byron Bell (76)/Quinton Spain (60)

LG Brian Schwenke (62)/Andy Gallik (69) RG

Chance Warmack (70)
Jeremiah Poutasi (73)/Byron Bell (76)

RT Craig Stevens (88)/Anthony Fasano (80) ΤE

WR Kendall Wright (13) Marcus Mariota (8) QB RB Antonio Andrews (26)

DEFENSE

DE DaQuan Jones (90)

Al Woods (96)/Sammie Hill (94)

Jurrell Casey (99)
Derrick Morgan (91)/David Bass (51) DT

OLB Wesley Woodyard (59) ILB Avery Williamson (54) Brian Orakpo (98) Perrish Cox (29) OLB

SS Da'Norris Searcy (21) Michael Griffin (33) FS Coty Sensabaugh (24)

SPECIALISTS

Ryan Succop (8) Brett Kern (6) KR/PR Dexter McCluster (22)

Pro Bowl All-Pro

GM: Ruston Webster: Head Coach: Ken Whisenhunt (first seven games), Mike Mularkey (final nine games)

Asst. Coaches: Dick LeBeau (asst. HC/def.), Ray Horton (def. coord.), Jason Michael (off. coord.), Steve Watterson (strength and cond.), Bob Bostad (OL), Steve Brown (asst. secondary), Louie Cioffi (secondary), Sylvester Croom (RB), Nick Eason (asst. DL), Steve Hoffman (ST asst.), Shawn Jefferson (WR), Nate Kaczor (ST), Cannon Matthews (qual. ctl. coord. - def.), John McNulty (QB), Mike Mularkey (TE*), Arthur Smith (asst. TE*), Giff Smith (DL), Lou Spanos (LB), Luke Steckel (off. asst.), Mike Sullivan (asst. OL), Jason Tucker (asst. WR)

* Mularkey - tight ends coach first seven games, head coach final nine games; Smith - assistant tight ends coach first seven games, tight ends coach final nine games

AMERICAN FOOTBALL CONFERENCE STANDINGS

AFC EAST	w	L	Т	Pct
New England	12	4	0	.750
New York Jets	10	6	0	.625
Buffalo	8	8	0	.500
Miami	6	10	0	.375
AFC NORTH	W	L	Т	Pct
Cincinnati	12	4	0	.750
* Pittsburgh	10	6	0	.625
Baltimore	5	11	0	.313
Cleveland	3	13	0	.188
AFC SOUTH	W	L	Т	Pct
Houston	9	7	0	.563
Indianapolis	8	8	0	.500
Jacksonville	5	11	0	.313
Tennessee	3	13	0	.188
AFC WEST	W	L	Т	Pct
Denver	12	4	0	.750
* Kansas City	11	5	0	.688
Oakland	7	9	0	.438
San Diego	4	12	0	.2508

NATIONAL FOOTBALL CONFERENCE STANDINGS

Pct

w

IN O EACT	• • • • • • • • • • • • • • • • • • • •	_		
Washington	9	7	0	.563
Philadelphia	7	9	0	.438
New York Giants	6	10	0	.375
Dallas	4	12	0	.250
NFC NORTH	W	L	Т	Pct
Minnesota	11	5	0	.688
* Green Bay	10	6	0	.625
Detroit	7	9	0	.438
Chicago	6	10	0	.375
NFC SOUTH	W	L	Т	Pct
Carolina	15	1	0	.938
Atlanta	8	8	0	.500
New Orleans	7	9	0	.438
Tampa Bay	6	10	0	.375
NFC WEST	W	L	Т	Pct
Arizona	13	3	0	.813
* Seattle	10	6	0	.625
St. Louis	7	9	0	.438
San Francisco	5	11	0	.3135
* \A(!) - O f D	**			

* Wild Card for Playoffs

NFC EAST

2014 SEASON (2-14 REGULAR SEASON, O-O PLAYOFFS) • 4TH PLACE AFC SOUTH

DATE	OPPONENT	SCORE	W/L	AII	
Sep. 7	at Kansas City	26-10	W	73,569	
Sep. 14	DALLAS	10-26	L	69,143	
Sep. 21	at Cincinnati	7-33	L	56,743	
Sep. 28	at Indianapolis	17-41	L	64,757	
Oct. 5	CLEVELAND	28-29	L	69,143	
Oct. 12	JACKSONVILLE	16-14	W	69,143	
Oct. 19	at Washington	17-19	L	75,227	
Oct. 26	HOUSTON	16-30	L	69,143	
Nov. 9	at Baltimore	7-21	L	70,914	
Nov. 17	PITTSBURGH	24-27	L	69,143	
Nov. 23	at Philadelphia	24-43	L	69,596	
Nov. 30	at Houston	21-45	L	71,714	
Dec. 7	NEW YORK GIANTS	7-36	L	69,143	
Dec. 14	NEW YORK JETS	11-16	L	69,143	
Dec. 18	at Jacksonville	13-21	L	61,202	
Dec. 28	INDIANAPOLIS	10-27	L	69,143	
		TITANS	3	OPP	
Total First	Downs	25	В	357	
Rushir	ng	7	5	119	
Passir	ıg	159	9	211	
Penalt	y	24	4	27	
3rd Do	wn: Made/Att	59/19	6	94/227	
3rd Do	wn Pct.	30.	41.4		
4th Do	wn: Made/Att	6/1		5/11	
4th Do	wn Pct.	35.3		45.5	
Possessio		27:3	1	32:29	
Total Net \		485		5968	
	er Game	303.	7	373.0	
Total F		919		1099	
	er Play	5.3		5.4	
Net Yards		144		2195	
	er Game	90.4		137.2	
	Rushes	350		515	
Net Yards		341		3773	
	er Game	213.		235.8	
	d/Yards Lost	50/32		39/222	
Gross		373		3995	
	mpletions	513/29		545/347	
	etion Pct.	58.		63.7	
	tercepted	10		12	
Punts/Ave		89/46.		73/46.0	
Net Puntir		89/40.8		73/41.2	
Penalties/		111/96		93/731	
Fumbles/E	Ball Lost	23/1	0	7/4	

DATE

OPPONENT

SCORE

BY PERIODS Team Opponents		40 105	94 110	-	3 '3 4)7 12		T 0 0	PTS 254 438
0000000		ъ.,		ВТ	DAT			
SCORING	TD	RU	PA	RT	PAT	FG	S	TP
Succop	0	0	0	0	27/27	19/22	0	84
Wright	6	0	6	0			0	36
Walker	4	0	4	0			0	24
Hunter	3	0	3	0			0	18
Greene	2	2	0	0			0	12
Sankey	2	2	0	0			0	12
L. Washington	2	0	2	0			0	12
N. Washington	2	0	2	0			0	12
Battle	1	1	0	0			0	6
Coffman	1	0	1	0			0	6
Hagan	1	0	1	0			0	6
Huff	1	0	0	1b			0	6
Locker	1	1	0	0			0	6
McCluster	1	0	1	0			0	6
McCourty	1	0	0	1a			0	6
Team Opponents	28 48	6 17	20 28	2	27/27 47/47	19/22 33/39	1	254 438
	. •			•			_	

2-Pt Conversions: TM 0-1, OPP 0-1

Touchdowns

Rushing

Passing

Returns

FUM/Lost: Mettenberger 4/2, Locker 3/1, L. Washington 3/1, Whitehurst 3/0, Sankey 2/2, Spencer 2/0, Walker 2/0, Greene 1/1, McCluster 1/1, Schwenke 1/1, Wright 1/1

RUSHING	No	Yds	Avg	Lg	TD
Sankey	152	569	3.7	22	2
Greene	94	392	4.2	52	2
Locker	22	142	6.5	29	1
McCluster	40	131	3.3	16	0
Whitehurst	20	90	4.5	23	0
L. Washington	13	57	4.4	16	0
Wright	4	54	13.5	38	0
Battle	5	9	1.8	5	1
Mettenberger	5	4	0.8	8	0

Metteriberger		0 1	0.0	Ü	o louin	101010. 100	. 411 1,112			
PASSING	Att	Cmp	Pct	Yards	Yds/Att	TD	Int	Lg	Sk/Yds	Rating
Whitehurst	185	105	56.8	1,236	7.17	7	2	75t	18/103	87.4
Mettenberger	179	107	59.8	1,412	7.89	8	7	80t	18/138	83.4
Locker	146	86	58.9	993	6.80	5	7	61t	14/85	70.9
Palmer	3	1	33.3	7	2.33	0	0	7	0/0	42.4
Team	513	299	58.3	3,738	7.29	20	16	80t	50/326	81.0
Opponents	545	347	63.7	3,995	7.33	28	12	80	39/222	93.6

Deleses			1	4	4.0	4	0
Palmer			356	-1 1447	-1.0	-1 52	<u> </u>
Team			515	2195	4.1 4.3	62t	17
Opponents			515	2195	4.3	621	17
RECEIVING			No	Yds	Avg	Lg	TD
Walker			63	890	14.1	68	4
Wright			57	715	12.5	48	6
N. Washington			40	647	16.2	80t	2
Hunter			28	498	17.8	75t	3
McCluster			26	197	7.6	25	1
L. Washington			22	159	7.2	25	2
Hagan			19	254	13.4	38t	1
Sankey			18	133	7.4	18	0
Coffman			6	64	10.7	18	1
Durham			6	54	9.0	14	0
Battle			5	28	5.6	12	0
Stevens			2	26	13.0	20	0
Thompson			2	24	12.0	13	0
Andrews			2	11	5.5	6	0
Greene			1	13	13.0	13	0
Klug			1	9	9.0	9	0
Schwenke			1	6	6.0	6	0
Whitehurst			0	10		10	0
Team			299	3738	12.5	80t	20
Opponents			347	3995	11.5	80	28
INTERCEPTIO	ONS		No	Yds	Avg	Lg	TD
McCourty			3	0	0.0	0	0
Woodyard				20 12	10.0	13 12	0
Griffin			2 1		6.0		0
Wreh-Wilson			1	34 33	34.0	34	0
Stafford			1		33.0	33	0
Huff			1	23	23.0	23t	1
Ghee			1	0	0.0	0 0	0
Wilson Team			12	122	10.2	34	1
Opponents			16	214	13.4	54 67	1
Opponents			10	214	13.4	67	'
PUNTING	No	Yds	Avg			In L	
Kern	88	4118	46.8			28 7	
Team	89	4118	46.3			28 7	
Opponents	73	3356	46.0	41.2	7	26 6	9 0
PUNT RETUR	NS	No	FC	Yds	Avg	Lg	TD
McCluster		22	14	155	7.0	48	0
L. Washington		7	4	47	6.7	10	0
Griffin		1	0	5	5.0	5	0
Team		30	18	207	6.9	48	0
Opponents		43	25	350	8.1	30	0
KICKOFF RET	rur	NS	No	Yds	Avg	Lg	TD
L. Washington			31	738	23.8	52	0
Sankey			7	198	28.3	42	0
Andrews			5	110	22.0	27	0
Battle			2	43	21.5	22	0
Klug			2	32	16.0	20	0
Martin			1	0	0.0	0	0
Team			48	1121	23.4	52	0
Opponents			31	855	27.6	107t	1
FIELD GOALS	,		1-19	20-29	30-39	40-49	50+
Succop	_		0/0	5/5	7/7	5/8	2/2
Team			0/0	5/5	7/7	5/8	2/2
			1/1	9/9	12/12	7/11	4/6
Opponents							

Titans/Succop: (36G,31G,46G,47G) (47G) (40N,44N) (36G) () (25G,21G,42G) (36G) (35G) () (20G) (20G) () (42N) (40G, 33G,51G) (50G,23G) (31G)

OPP: (35G,48N) (48G,44G,51G,48G) (29G) (31G,30G) (38G,42G) (55B)(31G,31G,27G,22G) (30G,29G,49G) () (49G,23G) (36G,26G,49N,35G,30G,50G) (37G,43B) (20G,19G,36G,52G,42G) (53N,51G) () (23G,46N,26G)

48

17

28

6

20

Morgan 6.5, Casey 5, Griffin 3, Hill 3, Williamson 3, Woodyard 2.5, Klug 2, Phillips TM 2, Pitoitua 2, Wimbley 2, Groves 1, Huff 1, D. Jones 1, Pollard 1, Sensabaugh 1, Stafford 1, Wilson 1, Woods 1

Titans 39, Opponents 50

TACKLES (Solo-Assists-Total)

TACKLES (Solo-Assists-Total)
Woodyard (66-68-134), Griffin (83-32-115), Williamson (55-52107), Casey (58-28-86), McCourty (77-8-85), Morgan (52-3082), Wilson (49-16-65), Wreh-Wilson (47-10-57), Hill (30-17-47), Pitoitua (21-24-45), Sensabaugh (37-7-44), Wimbley (18-23-41), Stafford (24-9-33), Klug (21-10-31), Woods (14-17-31), Phillips (14-14-28), Martin (10-18-28), Pollard (22-4-26), Gooden (15-9-24), Caseo (12-7-40), Hill (8-44), Isoco (7-6-43), Leric (9-14), Income (12-7-40), Income (12 24), Groves (12-7-19), Huff (8-6-14), Jones (7-6-13), Harris (8-1-9), Moch (3-1-4), Ghee (3-0-3), Brown (1-0-1) Team Totals: 755-417-1.172

USUAL STARTING LINEUP

OFFENS	SE .
WR	Nate Washington (85)
TE	Delanie Walker (82)
LT	Taylor Lewan (77)
LG	Andy Levitre (67)
С	Brian Schwenke (62)
RG	Chance Warmack (70)

RT Michael Oher (72) Craig Stevens (88)/Brett Brackett (87) Kendall Wright (13) TE

WR QB Zach Mettenberger (7) RB Bishop Sankey (20)

DEFENSE

Ropati Pitoitua (92) Sammie Hill (94) Jurrell Casey (99) NT DT OLB Derrick Morgan (91) ILB Wesley Woodyard (59) ILB Avery Williamson (54) Kamerion Wimbley (95) OLB СВ Blidi Wreh-Wilson (25) George Wilson (21) SS FS Michael Griffin (33) Jason McCourty (30) СВ

SPECIALISTS

Rvan Succop (8) Brett Kern (6) KR/PR Leon Washington (26)

Pro Bowl All-Pro

ACC CACT

NFC EAST

GM: Ruston Webster; Head Coach: Ken Whisenhunt Asst. Coaches: Ray Horton (def. coord.), Jason Michael (off. coord.), Bob Bostad (off. line), Steve Brown (asst. secondary), Louie Cioffi (secondary), Sylvester Croom (RB), Nick Eason (asst. DL), Steve Hoffman (ST asst.), Shawn Jefferson (WR), Nate Kaczor (ST), Cannon Matthews (qual. ctl. coord. - def.), John McNulty (QB), Mike Mularkey (TE), Kevin Patullo (asst. WR), Arthur Smith (asst. TE), Giff Smith (DL), Lou Spanos (LB), Luke Steckel (off. asst.), Mike Sullivan (asst. OL), Steve Watterson (strength and cond.)

AMERICAN FOOTBALL CONFERENCE STANDINGS

AFC EAST	VV	L	- 1	PCt
New England	12	4	0	.750
Buffalo	9	7	0	.563
Miami	8	8	0	.500
New York Jets	4	12	0	.250
AFC NORTH	W	L	Т	Pct
Pittsburgh	11	5	0	.688
* Cincinnati	10	5	1	.656
* Baltimore	10	6	0	.625
Cleveland	7	9	0	.438
AFC SOUTH	W	L	Т	Pct
Indianapolis	11	5	0	.688
Houston	9	7	0	.563
Jacksonville	3	13	0	.188
Tennessee	2	14	0	.125
AFC WEST	W	L	Т	Pct
Denver	12	4	0	.750
Kansas City	9	7	0	.563
San Diego	9	7	0	.563
Oakland	3	13	0	.188

NATIONAL FOOTBALL CONFERENCE STANDINGS

Pct

Dallas	12	4	0	.750
Philadelphia	10	6	0	.625
New York Giants	6	10	0	.375
Washington	4	12	Ō	.250
NFC NORTH	W	L	Т	Pct
Green Bay	12	4	0	.750
* Detroit	11	5	0	.688
Minnesota	7	9	0	.438
Chicago	5	11	0	.313
NFC SOUTH	W	L	Т	Pct
Carolina	7	8	1	.469
New Orleans	7	9	0	.438
Atlanta	6	10	0	.375
Tampa Bay	2	14	0	.125
NFC WEST	W	L	Т	Pct
Seattle	12	4	0	.750
* Arizona	11	5	0	.688
San Francisco	8	8	0	.500
St. Louis	6	10	0	.375

2013 SEASON (7-9 REGULAR SEASON, O-O PLAYOFFS) · 2ND PLACE AFC SOUTH

DATE	OPPONENT	SCORE	W/L	ATT
Sep. 8	at Pittsburgh	16-9	W	61,585
Sep. 15	at Houston	24-30*	L	71,718
Sep. 22	SAN DIEGO	20-17	W	69,143
Sep. 29	NEW YORK JETS	38-13	W	69,143
Oct. 6	KANSAS CITY	17-26	L	69,143
Oct. 13	at Seattle	13-20	L	68,127
Oct. 20	SAN FRANCISCO	17-31	L	69,143
Nov. 3	at St. Louis	28-21	W	54,617
Nov. 10	JACKSONVILLE	27-29	L	69,143
Nov. 14	INDIANAPOLIS	27-30	L	69,143
Nov. 24	at Oakland	23-19	W	46,001
Dec. 1	at Indianapolis	14-22	L	65,502
Dec. 8	at Denver	28-51	L	76,554
Dec. 15	ARIZONA	34-37*	L	69,143
Dec. 22	at Jacksonville	20-16	W	60,559
Dec. 29	HOUSTON	16-10	W	69,143
* Overtime				

	TITANS	OPP
Total First Downs	311	329
Rushing	103	108
Passing	172	191
Penalty	36	30
3rd Down: Made/Att	94/227	69/201
3rd Down Pct.	41.4	34.3
4th Down: Made/Att	11/17	7/11
4th Down Pct.	64.7	63.6
Possession Avg.	30:00	30:00
Total Net Yards	5390	5407
Avg. Per Game	336.9	337.9
Total Plays	1032	1027
Avg. Per Play	5.2	5.3
Net Yards Rushing	1894	1795
Avg. Per Game	118.4	112.2
Total Rushes	462	446
Net Yards Passing	3496	3612
Avg. Per Game	218.5	225.8
Sacked/Yards Lost	37/214	36/227
Gross Yards	3710	3839
Att./Completions	533/328	545/344
Completion Pct.	61.5	63.1
Had Intercepted	16	13
Punts/Average	79/42.9	76/45.0
Net Punting Avg.	79/39.7	76/40.0
Penalties/Yards	101/900	95/779
Fumbles/Ball Lost	27/9	24/12
Touchdowns	41	40
Rushing	16	21
Passing	22	15
Returns	3	4
BY DEDICING 1 2	2 /	OT DTS

BY PERIODS		1	2		3	4 U	1	PIS
Team		71	77	6	5 14	9	0	362
Opponents		76	83	8	8 12	5	9	381
SCORING	TD	RU	PA	RT	PAT	FG	S	TP
Bironas	0	0	0	0	41/41	25/29	0	116
C. Johnson	10	6	4	0			0	60
Walker	6	0	6	0			0	36
Greene	4	4	0	0			0	24
Hunter	4	0	4	0			0	24
Fitzpatrick	3	3	0	0			0	18
N. Washington	3	0	3	0			0	18
Locker	2	2	0	0			0	12
Preston	2	0	2	0			0	12
Wright	2	0	2	0			0	12
Battle	1	1	0	0			0	6
Klug	1	0	0	1b			0	6
McCourty	1	0	0	1c			0	6
Thompson	1	0	1	0			0	6
Verner	1	0	0	1a			0	6
Team	41	16	22	3	41/41	25/29	0	362
Opponents	40	21	15	4	37/38	32/39	3	381

2-Pt Conversions: TM 0-0, OPP 1-1

FUM/Lost: Fitzpatrick 9/2, C. Johnson 3/2, Locker 3/1, Kern 2/0, Williams 2/1, Wright 2/0, Wylie(TM) 2/1, Bailey 1/1, Reynaud(TM) 1/1, Walker 1/0, L. Washington(LG) 1/0, L. Washington(TM) 1/0

RUSHING	No	Yds	Avg	Lg	TD
C. Johnson	279	1077	3.9	30t	6
Greene	77	295	3.8	29	4
Fitzpatrick	43	225	5.2	26	3
Locker	24	155	6.5	39	2
Battle	36	142	3.9	37	1
Kern	2	0	0.0	0	0

PASSING	Att	Cmp	Pct	Yards	Yds/Att	TD	Int	Lg	Sk/Yds	Rating
Fitzpatrick	350	217	62.0	2454	7.01	14	12	77t	21/109	82.0
Locker	183	111	60.7	1256	6.86	8	4	66t	16/105	86.7
Team	533	328	61.5	3710	6.96	22	16	77t	37/214	83.6
Opponents	545	344	63.1	3839	7.04	15	13	55	36/227	83.3

7-9 REGU	LAR	SEA	SON,	0-0	PLAY	OFFS)	· ZN
Reynaud			1	0	0.0	0	0
Team			462	1894	4.1	39	16
Opponents			446	1795	4.0	60	21
RECEIVING	RECEIVING		No	Yds	Avg	Lg	TD
Wright			94	1079	11.5	45	2
Walker			60	571	9.5	33	6
N. Washington	n		58	919	15.8	77t	3
C. Johnson			42	345	8.2	66t	4
Hunter			18	354	19.7	57	4
Williams			15	178	11.9	32	0
Britt			11	96	8.7	15	0
Greene			6	39	6.5	28	0
Mooney			6	32	5.3	22	0
Preston			5	37	7.4	10t	2
Battle			4	36	9.0	24	0
Thompson			3	13	4.3	9t	1
Stevens			2	5	2.5	6	0
Shiancoe			2	2	1.0	3	0
Reynaud			1	4	4.0	4	0
Fitzpatrick			1	0	0.0	0	0
Team			328	3710	11.3	77t	22
Opponents			344	3839	11.2	55	15
INTERCEPTION	ONS		No	Yds	Avg	Lg	TD
Verner	ONS		5	68	13.6	34	1
Pollard			3	36	12.0	32	0
Ayers			1	5	5.0	5	0
Brown			1	3	3.0	3	0
McCarthy			1	1	1.0	1	0
Griffin			1	0	0.0	0	0
G. Wilson			1	0	0.0	0	0
Team			13	113	8.7	34	1
Opponents			16	132	8.3	35	i
PUNTING	No	Yds	Avg			In Lg	<u>B</u>
Kern Team	78 79	3386 3386	43.4 42.9		2	32 63 32 63	<u>1</u>
Opponents	76	3422	45.0			28 61	0
оррононю	. •	•					·
PUNT RETUR	RNS	No	FC	Yds	Avg	Lg	TD
Reynaud		18	8	135	7.5	35	0
L. Washingtor	1	6	9	78	13.0	33	0
Williams		4	3	12	3.0	8	0
Wylie		2	0	4	2.0	4	0
Verner		1	0	11	11.0	11	0
Team		31	20	240	7.7	35	0
Opponents		35	25	210	6.0	24	0
KICKOFF RE	TUR	NS	No	Yds	Avg	Lg	TD
L. Washingtor	n LG		17	500	29.4	95	0
L. Washingtor	n TM		16	481	30.1	95	0
Reynaud			15	355	23.7	40	0
Williams			5	123	24.6	37	0
Wylie			5	94	18.8	23	0
Bailey			1	0	0.0	0	0
Battle			1	26	26.0	26	0
Verner			1	17	17.0	17	0
Team			44	1096	24.9	95	0
Opponents			45	1099	24.4	46	0

FIELD GOALS 20-29 Bironas 0/0 10/10 8/9 Team 0/0 10/10 8/9 2/3 Opponents

Bironas/Titans: (26G,44G,27G) (48N,47G) (20G,43N,37G) (26G) (22G,32N) (38G,25G) (31G) () (39G,37G) (25G,38G) (33G,22G,23G) () () (45G,50N,24G) (45G,52G) (42G,55G,37G) OPP: () (50N,50N,46N) (44G,38B) (45G,47G) (29G,24G, 33G,48G) (31G,29G) (44G) (44N) (32G,44G) (48G,30G, 50G) (52G,48G,24G,32N,48N,42G) (47G,48G,45G,37G, 49G) (25G,64G,19G) (25G,47G,41G) (36G) (19G)

SACKS

Casey 10.5, Morgan 6, Brown 4, Pitoitua 4, A. Johnson 3, Wimbley 3, Klug 2, Ayers 1, Fokou 1, Mi. Martin 1, Pollard 0.5

Titans 36, Opponents 37

TACKLES (Solo-Assists-Total)

Pollard (93-49-142), Brown (80-37-117), Griffin (71-35-106), Fokou (67-31-98), Pitoitua (42-49-91), Casey (49-41-90), McCourty (68-9-77), Verner (61-12-73), Ayers (44-12-56), Morgan (31-23-54), McCarthy (35-16-51), Hill (26-14-40), Sensabaugh (29-8-37), A Johnson (19-16-35), Wilson (25-8-33), Klug (14-12-26), Wimbley (12-12-24), Martin (9-13-22), Edwards (6-4-10), Wreh-Wilson (6-3-9), Gooden (4-3-7), Campbell (3-1-4), Stafford (1-0-1) Team Totals: 795-408-1,203

USUAL STARTING LINEUP OFFENSE

OFFER	3E
WR	Nate Washington (85)
TE	Craig Stevens (88)
LT	Michael Roos (71)
LG	Andy Levitre (67)
С	Brian Schwenke (62)
RG	Chance Warmack (70)
RT	David Stewart (76)
TE	Delanie Walker (82)
WR	Kendall Wright (13)

Jake Locker (10)/Ryan Fitzpatrick (4) RB Chris Johnson (28)

DEFENSE

Derrick Morgan (91) Sammie Hill (94) Jurrell Casey (99) DT DT RE Ropati Pitoitua (92) SLB Akeem Ayers (56) MLB Moise Fokou (53) Zach Brown (55) WLB Jason McCourty (30) RCB Alterraun Verner (20) Bernard Pollard (31) SS Michael Griffin (33) FS

SPECIALISTS

Rob Bironas (2) Brett Kern (6) KR/PR Leon Washington (26)

Pro Bowl All-Pro

AFC FACT

GM: Ruston Webster; Head Coach: Mike Munchak Asst. Coaches: Jerry Gray (def. coord.), Dowell Loggains (off. coord.), Steve Watterson (asst. head coach/strength & cond.), Gregg Williams (senior asst./defense), Steve Brown (asst. secondary), Sylvester Croom (RB), Jonathan Gannon (def. asst./qual. ctl.), George Henshaw (TE), Steve Hoffman (ST asst.), Shawn Jefferson (WR), Nate Kaczor (ST), Bruce Matthews (OL), Brett Maxie (secondary), Keith Millard (def. asst./pass rush specialist), Chet Parlavecchio (LB), Dave Ragone (QB), Tracy Rocker (DL), Arthur Smith (OL/TE asst.)

AMERICAN FOOTBALL CONFERENCE STANDINGS

AFC EAST	w	L	T	Pct
New England	12	4	0	.750
New York Jets	8	8	0	.500
Miami	8	8	0	.500
Buffalo	6	10	0	.375
AFC NORTH	W	L	Т	Pct
Cincinnati	11	5	0	.688
Pittsburgh	8	8	0	.500
Baltimore	8	8	0	.500
Cleveland	4	12	0	.250
AFC SOUTH	W	L	Т	Pct
Indianapolis	11	5	0	.688
Tennessee	7	9	0	.438
Jacksonville	4	12	0	.250
Houston	2	14	0	.125
AFC WEST	W	L	Т	Pct
Denver	13	3	0	.813
* Kansas City	11	5	0	.688
* San Diego	9	7	0	.563
Oakland	4	12	0	.250

NATIONAL FOOTBALL CONFERENCE STANDINGS

NFC EAST	W	L	Т	Pct
Philadelphia	10	6	0	.625
Dallas	8	8	0	.500
New York Giants	7	9	0	.438
Washington	3	13	0	.188
NFC NORTH	W	L	Т	Pct
Green Bay	8	7	1	.531
Chicago	8	8	0	.500
Detroit	7	9	0	.438
Minnesota	5	10	1	.344
NFC SOUTH	w	L	Т	Pct
141 0 000111				
Carolina	12	4	0	.750
		4 5	0	
Carolina	12		-	.750
Carolina * New Orleans	12 11	5	0	.750 .688
Carolina * New Orleans Atlanta	12 11 4	5 12	0	.750 .688 .250
Carolina * New Orleans Atlanta Tampa Bay	12 11 4 4	5 12 12	0 0 0	.750 .688 .250 .250
Carolina * New Orleans Atlanta Tampa Bay NFC WEST	12 11 4 4 W	5 12 12 L	0 0 0 T	.750 .688 .250 .250 Pct
Carolina * New Orleans Atlanta Tampa Bay NFC WEST Seattle	12 11 4 4 W 13	5 12 12 L 3	0 0 0 T 0	.750 .688 .250 .250 Pct .813

2012 SEASON (6 RD PLACE AFC SOUTH

DATE	OPPONENT	SCORE	W/L	ATT
Sep. 9	NEW ENGLAND	13-34	L	69,143
Sep. 16	at San Diego	10-38	L	60,804
Sep. 23	DETROIT	44-41*	W	69,143
Sep. 30	at Houston	14-38	L	71,581
Oct. 7	at Minnesota	7-30	L	57,652
Oct. 11	PITTSBURGH	26-23	W	69,143
Oct. 21	at Buffalo	35-34	W	68,836
Oct. 28	INDIANAPOLIS	13-19*	L	69,143
Nov. 4	CHICAGO	20-51	L	69,143
Nov. 11	at Miami	37-3	W	60,165
Nov. 18	BYE			
Nov. 25	at Jacksonville	19-24	L	63,323
Dec. 2	HOUSTON	10-24	L	69,143
Dec. 9	at Indianapolis	23-27	L	64,688
Dec. 17	NEW YORK JETS	14-10	W	69,143
Dec. 23	at Green Bay	7-55	L	70,508
Dec. 30	JACKSONVILLE	38-20	W	69,143
* Overtime				

	TITANS	OPP
Total First Downs	260	358
Rushing	70	122
Passing	166	210
Penalty	24	26
3rd Down: Made/Att	83/217	85/214
3rd Down Pct.	38.2	39.7
4th Down: Made/Att	5/15	6/14
4th Down Pct.	33.3	42.9
Possession Avg.	27:18	32:42
Total Net Yards	5,010	5,999
Avg. Per Game	313.1	374.9
Total Plays	957	1,086
Avg. Per Play	5.2	5.5
Net Yards Rushing	1,687	2,035
Avg. Per Game	105.4	127.2
Total Rushes	378	483
Net Yards Passing	3,323	3,964
Avg. Per Game	207.7	247.8
Sacked/Yards Lost	39/254	39/241
Gross Yards	3,577	4,205
Att./Completions	540/318	564/374
Completion Pct.	58.9	66.3
Had Intercepted	16	19
Punts/Average	83/46.4	70/44.1
Net Punting Avg.	83/40.4	70/36.1
Penalties/Yards	106/847	86/717
Fumbles/Ball Lost	21/12	15/5
Touchdowns	36	55
Rushing	10	16
Passing	17	31
Returns	9	8

BY PERIODS		1	2			4 0		PTS
Team	72		94		6 9		3	330
Opponents		155	58	11	6 13	6	6	471
SCORING	TD	RU	PA	RT	PAT	FG	S	TP
Bironas	0	0	0	0	35/35	25/31	0	110
C. Johnson	6	6	0	0			0	36
Britt	4	0	4	0			0	26
Cook	4	0	4	0			0	24
Washington	4	0	4	0			0	24
Wright	4	0	4	0			0	24
Harper	3	3	0	0			0	18
Reynaud	3	0	0	3b			0	18
Brown	2	0	0	2f			0	12
Campbell	1	0	0	1a			0	6
Locker	1	1	0	0			0	6
McCarthy	1	0	0	1d			0	6
Stevens	1	0	1	0			0	6
Verner	1	0	0	1c			0	6
Witherspoon	1	0	0	1e			0	6
Team Defense	0	0	0	0			1	2
Team	36	10	17	9	35/35	25/31	1	330
Opponents	55	16	31	8	52/52	29/31	0	471

2-Pt Conversions: Britt. TM 1-1. OPP 1-2

FUM/Lost: C. Johnson 5/4, Locker 4/4, Hasselbeck 3/1, Britt 2/1, Stevens 2/0, Brown 1/0, Cook 1/1, Reynaud 1/0, Washington 1/0, Wright 1/1

RUSHING	No	Yds	Avg	Lg	TD
C. Johnson	276	1,243	4.5	94t	6
Locker	41	291	7.1	32	1
Hasselbeck	13	38	2.9	16	0
Reynaud	16	33	2.1	11	0
Harper	19	30	1.6	13	3
Mooney	5	19	3.8	8	0

•										
PASSING	Att	Cmp	Pct	Yards	Yds/Att	TD	Int	Lg	Sk/Yds	Rating
Locker	314	177	2,176	56.4	6.93	10	11	71t	25/151	74.0
Hasselbeck	221	138	1,367	62.4	6.19	7	5	37	14/103	81.0
Smith	5	3	34	60.0	6.80	0	0	17	0/0	80.4
Team	540	318	3,577	58.9	6.62	17	16	71t	39/254	76.9
Opponents	564	374	4.205	66.3	7.46	31	19	82t	39/241	92.7

5-10 REGULAR	SEASON	l, 0-0	PLAY	(OFFS)	• 3R
Ringer	2	14	7.0	9	0
Babineaux	1	10	10.0	10	0
Q. Johnson	4	5	1.3	3	0
Wright	1	4	4.0	4	0
Team	378	1,687	4.5	94t	10
Opponents	483	2,035	4.2	46	16
RECEIVING	No	Yds	Avg	Lg	TD
Wright	64	626	9.8	38	4
Washington	46	746	16.2	71t	4
Britt	45	589	13.1	46	4
Cook	44	523	11.9	61t	4
C. Johnson	36	232	6.4	22	0
Williams	30	324	10.8	27	0
Stevens	23	275	12.0	46	1
Thompson	6	46	7.7	12	0
Hawkins	5	62	12.4	42	0
Preston	5	59	11.8	21	0
Q. Johnson	5	40	8.0	17	0
Reynaud	5	35	7.0	9	0
Ringer	3	12	4.0	6	0
Harper Team	318	8	8.0 11.2	8 71t	<u>0</u>
Opponents	318 374	3,577 4,205	11.2	71t 82t	31
INTERCEPTIONS	No	Yds	Avg	Lg	TD
Griffin	4	59	14.8	33	0
McCourty	4	29	7.3	28	0
Brown	3	156	52.0	79t	2
Verner	2	11	5.5	11	0
McCarthy	1	49	49.0	49t	1
Witherspoon	1	40	40.0	40t	1
Babineaux	1	10	10.0	10	0
Ayers	1	2	2.0	2	0
R. Johnson	1	2	2.0	2	0
Afalava	1	0	0.0	0	0
Team	19	358	18.8	79t	4
•	4.0		400		

Babineaux			1	10	10.0	1	0	(
Ayers			1	2	2.0		2	(
R. Johnson			1	2	2.0		2	(
Afalava			1	0	0.0		0	(
Team			19	358	18.8	79)t	4
Opponents			16	260	16.3	63	Bt	4
PUNTING	No	Yds	Avg	Net	ТВ	In	Lg	В
Kern	81	3,855	47.6	40.4	5	30	71	2
Team	83	3,855	46.4	40.4	5	30	71	2
Opponents	70	3,084	44.1	36.1	4	29	67	1

PUNT RETURN	S No	FC	Yds	Avg	Lg	TD
Reynaud	31	17	410	13.2	81t	2
Campbell	0	0	65		65t	1
Team	31	17	475	15.3	81t	3
Opponents	39	15	405	10.4	58	0
KICKOFF RETURNS		No	Yds	Avg	Lg	TD
Reynaud		53	1,240	23.4	105t	1
Hawkins		7	205	29.3	71	0
McCourty		4	14	14.0	14	0

Sievens		10	10.0	10	U
Witherspoon	1	6	6.0	6	0
Williams	0	6		6	0
Team	63	1,489	23.6	105t	1
Opponents	33	860	26.1	89t	1
FIELD GOALS	1-19	20-29	30-39	40-49	50+
Bironas	0/0	6/6	13/13	5/10	1/2
Team	0/0	6/6	13/13	5/10	1/2
Opponents	0/0	11/11	5/6	9/9	4/5

Bironas/Titans: (28G,24G) (23G) (31G,38G,41N,48N,26G) () () (22G,38G,47G,40G) ()(39G,45N,30G) (39G) (37G,38G, 53G) (38G,42N,40G,39G,33G) (37G) (57N,40G,31G,25G) (46B) () (48G)

OPP: (25G,31G) (26G) (47G,53G,33G,26G) (33G) (42G, 36G,26G) (29G,28G,52G,54N) (31G,42G) (20G,37B,44G) (40G,25G,22G) (40G) (41G) (50G) (53G,40G) (22G) (26G,48G)

SACKS

Morgan 6.5, Ayers 6, Wimbley 6, Brown 5.5, Klug 3.5, Casey 3, Mi. Martin 3, Wynn 2, Marks 1.5, Griffin 1, Witherspoon 1

Titans 39, Opponents 39

TACKLES (Solo-Assists-Total)

Ayers (79-31-110), Griffin (72-31-103), McCourty (79-14-93), Brown (70-23-93), Babineaux (66-26-92), Casey (38-42-80), Verner (66-12-78), Morgan (35-31-66), Marks (31-32-63), Witherspoon (32-16-48), McCarthy (32-13-45), Mouton (33-9-42), Mike Martin (23-17-40), Shaw (30-8-38), Wimbley (18-20-38), Sensa-baugh (23-4-27), Afalava (13-10-23), Robert Johnson (10-3-13), Diles (8-5-13), Klug (8-4-12), Wynn (6-6-12), Solomon (3-6-9), Campbell (6-0-6), Dawson (3-2-5), DaJohn Harris (1-4-5), Egboh (2-0-2) Team Totals: 787-369-1,156

OFFE	NSE	
WR	Nate Washington (85)	
TE	Jared Cook (89)	
I T	Michael Roos (71)	

Michael Roos (71) Steve Hutchinson (73) LG Fernando Velasco (61) Leroy Harris (64)/Deuce Lutui (72) David Stewart (76) RG RT

ΤE Craig Stevens (88) Kenny Britt (18) Jake Locker (10) WR QB RB Chris Johnson (28)

DEFENSE

LE Derrick Morgan (91) DT Sen'Derrick Marks (94) DT Jurrell Casey (99) RE Kamerion Wimbley (95) HB

Akeem Ayers (56) Colin McCarthy (52)/Will Witherspoon (92) RLB

Zach Brown (55) Jason McCourty (30) LCB RCB Alterraun Verner (20) Jordan Babineaux (26) Michael Griffin (33) SS FS

SPECIALISTS

Rob Bironas (2) Brett Kern (6) KR/PR Darius Reynaud (25)

Pro Bowl All-Pro

GM: Ruston Webster; Head Coach: Mike Munchak Asst. Coaches: Jerry Gray (def. coord.), Chris Palmer/ Dowell Loggains* (off. coord.), Steve Watterson (asst. head coach/strength & cond.), Steve Brown (asst. secondary), Frank Bush (LB), Jonathan Gannon (def. asst./qual. ctl.), Nate Kaczor (asst. off. line), Alan Lowry (ST), Bruce Mat-thews (OL), Brett Maxie (secondary), Keith Millard (def. asst./pass rush specialist), Chet Parlavecchio (ST asst.), Dave Ragone (WR), Tracy Rocker (DL), Jim Skipper (RB), Arthur Smith (off. asst./qual. ctl.), John Zernhelt (TE)

* Palmer was offensive coordinator for first 11 games; Loggains was quarterbacks coach/passing game for first 11 games and offensive coordinator for final five games.

AMERICAN FOOTBALL CONFERENCE STANDINGS

AFC EAST New England 12 0 .750 Ö .438 Miami New York Jets 10 0 .375 Buffalo 10 0 **T** .375 AFC NORTH w Pct Baltimore 10 0 .625 Cincinnati 0 .625

10 8 6 8 Pittsburgh Ö .500 Cleveland 0 .313 AFC SOUTH w **T** Pct 12 .750 Houston Indianapolis 11 0 .688 Tennessee 6 10 0 .375 Jacksonville 0 .125 AFC WEST w Pct Denver 13 0 .813 San Diego .438 Oakland 4 12 0 250

NATIONAL FOOTBALL CONFERENCE STANDINGS

14

0

.125

NFC EAST	W	L	Т	Pct
Washington	10	6	0	.625
New York Giants	9	7	0	.563
Dallas	8	8	0	.500
Philadelphia	4	12	0	.250
NFC NORTH	W	L	Т	Pct
Green Bay	11	5	0	.688
* Minnesota	10	6	0	.625
Chicago	10	6	0	.625
Detroit	4	12	0	.250
NFC SOUTH	W	L	Т	Pct
Atlanta	13	3	0	.813
Carolina	7	9	0	.438
New Orleans	7	9	0	.438
Tampa Bay	7	9	0	.438
NFC WEST	W	L	Т	Pct
San Francisco	11	4	1	.719
* Seattle	11	5	0	.688
St. Louis	7	8	1	.469
Arizona	5	11	0	.313

* Wild Card for Playoffs

Kansas City

2011 SEASON (9-(D PLACE AFC SOUTH

DATE	OPPONENT	SCORE	W/L	ATT
Sep. 11	at Jacksonville	14-16	L	61,619
Sep. 18	BALTIMORE	26-13	W	69,143
Sep. 25	DENVER	17-14	W	69,143
Oct. 2	at Cleveland	31-13	W	66,240
Oct. 9	at Pittsburgh	17-38	L	63,875
Oct. 16	BYE			
Oct. 23	HOUSTON	7-41	L	69,143
Oct. 30	INDIANAPOLIS	27-10	W	69,143
Nov. 6	CINCINNATI	17-24	L	69,143
Nov. 13	at Carolina	30-3	W	72,409
Nov. 20	at Atlanta	17-23	L	68,164
Nov. 27	TAMPA BAY	23-17	W	69,143
Dec. 4	at Buffalo	23-17	W	56,463
Dec. 11	NEW ORLEANS	17-22	L	69,143
Dec. 18	at Indianapolis	13-27	L	64,271
Dec. 24	JACKSONVILLE	23-17	W	69,143
Jan. 1	at Houston	23-22	W	71,512
* Overtime				
		TITAN	S	OPP

	TITANS	OPP
Total First Downs	281	324
Rushing	71	111
Passing	185	187
Penalty	25	26
3rd Down: Made/Att	80/218	96/236
3rd Down Pct.	36.7	40.7
4th Down: Made/Att	10/14	8/20
4th Down Pct.	71.4	40.0
Possession Avg.	27:52	32:08
Total Net Yards	5361	5682
Avg. Per Game	335.1	355.1
Total Plays	984	1080
Avg. Per Play	5.4	5.3
Net Yards Rushing	1438	2053
Avg. Per Game	89.9	128.3
Total Rushes	376	461
Net Yards Passing	3923	3629
Avg. Per Game	245.2	226.8
Sacked/Yards Lost	24/190	28/180
Gross Yards	4113	3809
Att./Completions	584/353	591/369
Completion Pct.	60.4	62.4
Had Intercepted	14	11
Punts/Average	86/43.6	83/43.7
Net Punting Avg.	86/39.4	83/36.4
Penalties/Yards	104/960	99/812
Fumbles/Ball Lost	17/8	20/12
Touchdowns	34	34
Rushing	8	10
Passing	22	21
Returns	4	3

BY PERIODS		1	2			4 0	T	PTS
Team		57	110	6	7 9	1	0	325
Opponents		64	79	7	4 10	0	0	317
SCORING	TD	RU	PA	RT	PAT	FG	S	TP
Bironas	0	0	0	0	34/34	29/32	0	121
Washington	8	1	7	0			0	48
Williams	5	0	5	0			0	30
C. Johnson	4	4	0	0			0	24
Britt	3	0	3	0			0	18
Cook	3	0	3	0			0	18
Avery	1	0	1	0			0	6
Babineaux	1	0	0	1a			0	6
Campbell	1	0	0	1d			0	6
D. Graham	1	0	1	0			0	6
Harper	1	1	0	0			0	6
L. Hawkins	1	0	1	0			0	6
Locker	1	1	0	0			0	6
Mariani	1	0	0	1c			0	6
McCourty	1	0	0	1b			0	6
Ringer	1	1	0	0			0	6
Stevens	1	0	1	0			0	6
Team	34	8	22	4	34/34	29/32	0	325
Opponents	34	10	21	3	32/32	27/28	0	317

2-Pt Conversions: Titans 0-0, Opponents 0-2

518

66

584

591

PASSING

Locker

Hasselbeck

Opponents

FUM/Lost: Hasselbeck 4/1, C. Johnson 3/1, Cook 2/2, Amato 1/0, Britt 1/1, Campbell 1/0, Hall 1/1, Harper 1/1, L. Hawkins 1/0, Mariani 1/0, Ringer 1/1

RUSHING	No	Yds	Avg	Lg	TD
C. Johnson	262	1047	4.0	48t	4
Ringer	59	185	3.1	25	1
Locker	8	56	7.0	17	1
Hasselbeck	20	52	2.6	21	0
Harper	17	44	2.6	12	1

319

353

369

Yards 3571

4113

3809

61.6

51.5

60.4

62.4

Yd:

7.04

6.45

	litans	s 28, Oppor	ients 24						
	TACKLES (Solo-Assists-Total)								
	Babineaux (81-36-117), McCourty (85-22-107), Griffin (70-26-								
	Finnegan (71-24-95), Ayers (66-22-88), McCarthy (61-15-								
			Ruud (51-1						
			r (29-21-50)						
			24-44), Mark						
			s (14-15-29)						
			-2-11), A. Sr						
			0-0), Bailey	(0-0-0), C	Campbell (0-	0-0)			
	Team	Totals: 404	-811-1,215						
	l								
9	s/Att	TD	Int	Lg	Sk/Yds	Rating			
-	6.89	18	14	80t	19/153	82.4			
	8.21	4	0	54	5/37	99.4			
-									

14 11

-7 REGULAR	SEASON,	0-0	PLAY	OFFSI	· 2N
Hall	6	24	4.0	12	0
Kern	1	21	21.0	21	0
Washington	2	5	2.5	3t	1
Mariani	1	4	4.0	4	0
Team	376	1438	3.8	48t	8
Opponents	461	2053	4.5	80t	10
RECEIVING	No	Yds	Avg	Lg	TD
Washington	74	1023	13.8	57	7
C. Johnson	57	418	7.3	34	0
Cook	49	759	15.5	80t	3
L. Hawkins	47	470	10.0	32	1
Williams	45	592	13.2	54	5
Ringer	28	187	6.7	18	0
Britt	17	289	17.0	80t	3
Stevens	9	166	18.4	58	1
Hall	9	46	5.1	10	0
Mariani	5	24	4.8	6	0
Harper	4	32	8.0	21	0
Avery	3	45	15.0	23	1
Q. Johnson	3	30	10.0	13	0
D. Graham	2	25	12.5	21	1
Amano	1	7	7.0	7	0
Team	353	4113	11.7	80t	22
Opponents	369	3809	10.3	78t	21
INTERCEPTIONS	No	Yds	Avg	Lg	TD
McCourty	2	52	26.0	30	0
Griffin	2	0	0.0	0	0
Babineaux	1	97	97.0	97t	1
Finnegan	1	8	8.0	8	0
Hope	1	7	7.0	7	0
Witherspoon	1	7	7.0	7	0
Ruud	1	4	4.0	4	0
Verner	1	4	4.0	4	0
McCarthy	11	0	0.0	0	0

Opponents			14	107	11.9	30	ι	3
PUNTING	No	Yds	Avg	Net	ТВ	In	Lg	В
Kern	86	3747	43.6	39.4	7	31	64	0
Team	86	3747	43.6	39.4	7	31	64	0
Opponents	83	3628	43.7	36.4	6	22	65	2
PUNT RETU	RNS	No	FC	Yds	Avg	Lg	9	TD
Maniani.								
Mariani		46	18	490	10.7	79	ıt	1
Campbell		46 1	18 0	490 0	10.7 0.0	79 (1 0
)	
Campbell		1	0	0	0.0	(t	0

179

KICKOFF RETURNS	No	Yds	Avg	Lg	TD
Mariani	32	748	23.4	49	0
Campbell	0	84		84t	1
Team	32	832	26.0	100t	1
Opponents	30	680	22.7	77	0

FIELD GOALS	1-19	20-29	30-39	40-49	50+
Bironas	0/0	5/5	9/10	9/10	6/7
Team	0/0	5/5	9/10	9/10	6/7
Opponents	2/2	11/11	5/5	7/7	2/3

Bironas/Titans: (66N) (34N,25G,43G,39G,33G) (46G) (39G) (29G) () (51G,50Ġ) (43Ġ) (38G,36G,49G) (46G) (42N,31G, 52G, 38G) (48G,27G,44G) (43G) (53G,21G) (51G,51G,35G)

OPP: (48G,21G,45G) (41G,29G) () (48G,51G) (19G) (32G, 29G) (22G) (36G) (50N,29G) (19G,33G,24G) (43G) (27G) (25G,29G,22G) (47G,40G) (39G) (52G,37G,22G)

Team

Klug 7, Ball 4, Jones 3, Casey 2.5, Morgan 2.5, Ayers 2, Witherspoon 2, Hayes 1.5, Finnegan 1, McCourty 1, S. Smith 1, Marks 0.5

22 21

-26-96), -15-76), 62), Ball (23-24-33), Klug lath (11-3), Shaw

USUAL STARTING LINEUP

OFFENSE Nate Washington (85) WR Michael Roos (71) LT Leroy Harris (64) C RG Eugene Amano (54) Jake Scott (73) RT David Stewart (76) ΤE Craig Stevens (88) WR

Damian Williams (17) Ahmard Hall (45) FΒ QB Matt Hasselbeck (8) RB Chris Johnson (28)

DEFENSE

Derrick Morgan (90)/Dave Ball (98) Jurrell Casey (99) Sen'Derrick Marks (94) IT RT RE Jason Jones (91) LLB Akeem Ayers (56)

MLB Colin McCarthy (52)/Barrett Ruud (55) Will Witherspoon (92) RLB

LCB Jason McCourty (30) RCB Cortland Finnegan (31) SS Jordan Babineaux (26) Michael Griffin (33) FS

SPECIALISTS

Rob Bironas (2) Brett Kern (6) KR/PR Marc Mariani (83)

Pro Bowl

All-Pro

GM: Mike Reinfeldt; **Head Coach:** Mike Munchak **Asst. Coaches:** Jerry Gray (def. coord.), Chris Palmer (off. coord.), Steve Watterson (asst. head coach/strength (off. coord.), Steve Watterson (asst. nead coach/strength & cond.), Frank Bush (LB), Curtis Fuller (asst. secondary) Dowell Loggains (QB/passing game), Charles London (off. asst./qual. ctl.), Alan Lowry (ST), Bruce Matthews (OL), Dave McGinnis (senior asst.), Chet Parlavecchio (ST asst.), Dave Ragone (WR), Marcus Robertson (secondary), Tracy Rocker (DL), Jim Skipper (RB), Arthur Smith (def. asst./qual. ctl.), Art Valero (asst. OL), John Zernhelt (TE)

AMERICAN FOOTBALL CONFERENCE STANDINGS

AFC EAST	w	L	т	Pct
New England	13	3	0	.813
New York Jets	8	8	0	.500
Miami	6	10	0	.375
Buffalo	6	10	0	.375
AFC NORTH	W	L	Т	Pct
Baltimore	12	4	0	.750
* Pittsburgh	12	4	0	.750
* Cincinnati	9	7	0	.563
Cleveland	4	12	0	.250
AFC SOUTH	W	L	Т	Pct
Houston	10	6	0	.625
Tennessee	9	7	0	.563
Jacksonville	5	11	0	.313
Indianapolis	2	14	0	.125
AFC WEST	W	L	Т	Pct
Denver	8	8	0	.500
San Diego	8	8	0	.500
Oakland	8	8	0	.500
Kansas City	7	9	0	.438

NATIONAL FOOTBALL CONFERENCE STANDINGS

NFC EAST	W	L	Т	Pct
New York Giants	9	7	0	.563
Philadelphia	8	8	0	.500
Dallas	8	8	0	.500
Washington	5	11	0	.313
NFC NORTH	W	L	Т	Pct
Green Bay	15	1	0	.938
* Detroit	10	6	0	.625
Chicago	8	8	0	.500
Minnesota	3	13	0	.188
NFC SOUTH	W	L	Т	Pct
New Orleans	13	3	0	.813
* Atlanta	10	6	0	.625
Carolina	6	10	0	.375
Tampa Bay	4	12	0	.250
NFC WEST	W	L	Т	Pct
San Francisco	13	3	0	.813
Arizona	8	8	0	.500
Seattle	7	9	0	.438
St. Louis	2	14	0	.125

* Wild Card for Playoffs

80t

78t

24/190

28/180

84.4

85.1

2010 SEASON (6-10 REGULAR SEASON, 0-0 PLAYOFFS) · 4TH PLACE AFC SOUTH

DATE	OPPONENT	SCORE	W/L	ATT
Sep. 12	OAKLAND	38-13	W	69,143
Sep. 19	PITTSBURGH	11-19	L	69,143
Sep. 26	at New York Giants	29-10	W	79,386
Oct. 3	DENVER	20-26	L	69,143
Oct. 10	at Dallas	34-27	W	90,616
Oct. 18	at Jacksonville	30-3	W	63,625
Oct. 24	PHILADELPHIA	37-19	W	69,143
Oct. 31	at San Diego	25-33	L	59,260
Nov. 7	BYE			
Nov. 14	at Miami	17-29	L	65,585
Nov. 21	WASHINGTON	16-19*	L	69,143
Nov. 28	at Houston	0-20	L	70,855
Dec. 5	JACKSONVILLE	6-17	L	69,143
Dec. 9	INDIANAPOLIS	28-30	L	69,143
Dec. 19	HOUSTON	31-17	W	69,143
Dec. 26	at Kansas City	14-34	L	65,606
Jan. 2	at Indianapolis	20-23	L	67,188
* Overtime				
		TITANI		ODD

		TITA	NS		OPP
Total First Downs		:	252		356
Rushing			73		107
Passing			155		214
Penalty			24		35
3rd Down: Made/Att		71/2	204	1	04/242
3rd Down Pct.		3	4.8		43.0
4th Down: Made/Att		8	/14		9/22
4th Down Pct.		5	7.1		40.9
Possession Avg.		25	:54		34:06
Total Net Yards		4	834		5883
Avg. Per Game		30	2.1		367.7
Total Plays		9	907		1139
Avg. Per Play			5.3		5.2
Net Yards Rushing		1	727		1851
Avg. Per Game		10	7.9		115.7
Total Rushes		4	406		474
Net Yards Passing		3	107		4032
Avg. Per Game		19	4.2		252.0
Sacked/Yards Lost		27/	171		40/272
Gross Yards		32	278		4304
Att./Completions		474/2	273	6	25/410
Completion Pct.		5	7.6		65.6
Had Intercepted			15		17
Punts/Average		77/4	2.9	(31/42.9
Net Punting Avg.		77/3	9.1	(31/34.6
Penalties/Yards		128/1	040	11	4/1039
Fumbles/Ball Lost		22	/14		25/8
Touchdowns			40		32
Rushing			13		7
Passing			24		23
Returns			3		2
BY PERIODS 1	2	3	4	ОТ	PTS

DI I ERIODO					•	-		1 10
Team		79	92	8	3 10	2	0	356
Opponents		65	130	6	5 7	6	3	339
SCORING	TD	RU	PA	RT	PAT	FG	S	TP
Bironas	0	0	0	0	38/38	24/26	0	110
C. Johnson	12	11	1	0			0	72
Britt	9	0	9	0			0	56
Washington	6	0	6	0			0	36
Moss LG	5	0	5	0			0	30
Scaife	4	0	4	0			0	24
Mariani	2	0	0	2			0	12
Ringer	2	2	0	0			0	12
Stevens	2	0	2	0			0	12
Cook	1	0	1	0			0	6
Finnegan	1	0	0	1			0	6
Gage	1	0	1	0			0	6
Schommer	0	0	0	0			1	2
Team	40	13	24	3	38/38	24/26	2	356
Opponents	32	7	23	2	30/30	39/48	0	339

2-Pt Conversions: Britt, Titans 1-2, Opponents 0-2

FUM/Lost: Young 6/4, K. Collins 5/3, C. Johnson 3/2, Mariani 3/2, Scaife 2/1, Amano 1/0, Amato 1/1, Britt 1/1

RUSHING	No	Yds	Avg	Lg	TD
C. Johnson	316	1364	4.3	76t	11
Ringer	51	239	4.7	54	2
Young	25	125	5.0	20	0
Williams	1	5	5.0	5	0
K. Collins	10	1	0.1	4	0
Hall	1	1	1.0	1	0
Kern	1	0	0.0	0	0
Washington	1	-8	-8.0	-8	0
Team	406	1727	4.3	76t	13
Opponents	474	1851	3.9	37	7

DE0E8/840					
RECEIVING	No	Yds	Avg	Lg	TD
C. Johnson	44	245	5.6	25	1
Britt	42	775	18.5	80t	9
Washington	42	687	16.4	71t	6
Scaife	36	318	8.8	30	4
Cook	29	361	12.4	36	1
Moss LG	28	393	14.0	37t	5
Moss TM	6	80	13.3	26	0
Gage	20	266	13.3	30	1
Williams	16	219	13.7	39	0
Hall	15	100	6.7	19	0
Stevens	11	122	11.1	28	2
Ringer	7	44	6.3	9	0
L. Hawkins	5	61	12.2	24	0
Team	273	3278	12.0	80t	24
Opponents	410	4304	10.5	75t	23
INTERCEPTIONS	No	Yds	Avg	Lg	TD
Griffin	4	50	12.5	28	0
Verner	3	41	13.7	19	0
Einnegen	2	4.4	20 E	444	4

Opponents	410	4304	10.5	/5t	23
INTERCEPTIONS	No	Yds	Avg	Lg	TD
Griffin	4	50	12.5	28	0
Verner	3	41	13.7	19	0
Finnegan	2	41	20.5	41t	1
McCourty	2	11	5.5	11	0
Witherspoon	2	11	5.5	9	0
Hope	1	32	32.0	32	0
Tulloch	1	18	18.0	18	0
Fuller	1	0	0.0	0	0
Marks	1	-6	-6.0	-6	0
Team	17	198	11.6	41t	1
Opponents	15	120	8.0	54t	1

PUNTING	No	Yds	Avg	Net	TB	In	Lg	В
Kern	77	3302	42.9	39.1	4	24	68	0
Team	77	3302	42.9	39.1	4	24	68	0
Opponents	61	2618	42.9	34.6	9	15	68	1

Yds

Avg

FC

Mariani	27	17	329	12.2	8/t	1_
Team	27	17	329	12.2	87t	1
Opponents	35	16	214	6.1	29	0
KICKOFF RETU	JRNS	No	Yds	Avg	Lg	TD
Mariani		60	1530	25.5	98t	1
Hall		2	21	10.5	15	0
Cook		1	3	3.0	3	0
Gage		1	2	2.0	2	0
Team		64	1556	24.3	98t	1
Opponents		56	1389	24.8	97t	1

FIELD GOALS	1-19	20-29	30-39	40-49	50+
Bironas	0/0	6/6	8/9	8/8	2/3
Team	0/0	6/6	8/9	8/8	2/3
Opponents	1/1	10/10	15/15	11/17	2/5

Bironas/Titans: (43G) (21G) (48G,22G) (35N,55G,46G) (52G, 40G) (26G,33G,36G)(41G,38G,33G) (21G) (40G) (25G, 32G,40G) () (37G,30G) () (30G) () (26G,42G,61N) **OPP:** (34G,30G,53N) (36G,34G,25G,27G) (53N,50G,44N) (36G,36G,35G,36G)(51G,44N,26G) (33G) (25G,46G,46G,28G) (34G,36G) (23G,26G,42G)(19G,51N,40G,42G,47N,48G) (35G,33G) (26G,49B,48N) (21G,28G,47G) (37G) (35G,47N,42G) (48G,44G,43G)

Babin 12.5, Ball 7, T. Brown 3.5, Jones 3.5, Ford 3, Witherspoon 3, Hayes 1.5, McRath 1.5, Morgan 1.5, Finnegan 1, Hope 1, Tulloch 1

Titans 40, Opponents 27

PUNT RETURNS No

TACKLES (Solo-Assists-Total)
Tulloch (121-48-169), Griffin (99-54-153), Hope (85-48-133), Verner (76-27-103), Finnegan (76-24-100), Witherspoon (65-34-99), Babin (56-37-93), Ford (38-29-67), Jones (36-25-61), McRath (45-15-60), Ball (32-27-59), Haye (30-22-52), Marks (27-23-50), Hayes (27-22-49), McCourty (36-9-45), Brown (18-17-35), Fuller (22-10-32), Douglas (14-16-30), Shaw (7-4-11), Morgan (6-4-10), Sheppard (4-5-9), Winborn (4-4-8), Gordon (2-2-4), Mouton (3-0-3), Allred (2-1-3) Team Totals: 931-507-1,438

USUAL STARTING LINEUP

OFFENSE Nate Washington (85) WR Michael Roos (71) LT Leroy Harris (64) C RG Eugene Amano (54) Jake Scott (73)

RT David Stewart (76) ΤE Craig Stevens (88)/Bo Scaife (80) WR Justin Gage (12)/Kenny Britt (18) Ahmard Hall (45) FΒ QB Vince Young (10)/Kerry Collins (5)

RB Chris Johnson (28)

DEFENSE

Jason Babin (93) IT Jason Jones (91) Tony Brown (97) RT RE Dave Ball (98) LLB Gerald McRath (51) MLB Stephen Tulloch (55) Will Witherspoon (92) RLB Alterraun Verner (20) Cortland Finnegan (31) RCB Chris Hope (24) Michael Griffin (33) SS FS

SPECIALISTS

Rob Bironas (2) Brett Kern (6) KR/PR Marc Mariani (83)

Pro Bowl All-Pro

TD

Lg

GM: Mike Reinfeldt; Head Coach: Jeff Fisher
Asst. Coaches: Mike Heimerdinger (off. coord.), Chuck Cecil (def. coord.), Craig Johnson (asst. head coach/RB), Dave McGinnis (asst. head coach/LB), Steve Watterson (asst. head coach/strength & conditioning), Marty Galbraith (ST asst.), Fred Graves (WR), Tim Hauck (asst. secondary), Dowell Loggains (QB/passing game), Alan Lowry (ST), Mike Munchak (OL), Marcus Robertson (secondary), Rayna Stewart (def. asst./qual ctl.), Jim Washburn (DL), Richie Wessman (qual. control/off.), John Zernhelt (TE)

AMERICAN FOOTBALL CONFERENCE STANDINGS

AFC EAST	w	L	Т	Pct
New England	14	2	0	.875
 New York Jets 	11	5	0	.688
Miami	7	9	0	.438
Buffalo	4	12	0	.250
AFC NORTH	W	L	Т	Pct
Pittsburgh	12	4	0	.750
* Baltimore	12	4	0	.750
Cleveland	5	11	0	.313
Cincinnati	4	12	0	.250
AFC SOUTH	W	L	Т	Pct
Indianapolis	10	6	0	.625
Jacksonville	8	8	0	.500
Houston	6	10	0	.375
Tennessee	6	10	0	.375
AFC WEST	W	L	Т	Pct
Kansas City	10	6	0	.625
San Diego	9	7	0	.563
Oakland	8	8	0	.500
Denver	4	12	0	.250

NATIONAL FOOTBALL CONFERENCE STANDINGS

NFC EAST	W	L	Т	Pct
Philadelphia	10	6	0	.625
New York Giants	10	6	0	.625
Dallas	6	10	0	.375
Washington	6	10	0	.375
NFC NORTH	W	L	Т	Pct
Chicago	11	5	0	.688
* Green Bay	10	6	0	.625
Detroit	6	10	0	.375
Minnesota	6	10	0	.375
NFC SOUTH	W	L	Т	Pct
Atlanta	13	3	0	.813
 New Orleans 	11	5	0	.688
Tampa Bay	10	6	0	.625
Carolina	2	14	0	.125
NFC WEST	W	L	Т	Pct
Seattle	7	9	0	.438
St. Louis	7	9	0	.438
San Francisco	6	10	0	.375
Arizona	5	11	0	.313

PASSING	Att	Cmp	Pct	Yards	Yds/Att	TD	Int	Lg	Sk/Yds	Rating
K. Collins	278	160	57.6	1823	6.56	14	8	80t	13/91	82.2
Young	156	93	59.6	1255	8.04	10	3	71t	13/80	98.6
Smith	40	20	50.0	200	5.00	0	4	52	1/0	25.0
Team	474	273	57.6	3278	6.92	24	15	80t	27/171	82.6
Opponents	625	410	65.6	4304	6.89	23	17	75t	40/272	86.4

2009 SEASON RD PLACE AFC SOUTH

DATE	OPPONENT	SCORE	W/L	ATT
Sep. 10	at Pittsburgh	10-13*	L	65,110
Sep. 20	HOUSTON	31-34	L	69,143
Sep. 27	at NY Jets	17-24	L	75,863
Oct. 4	at Jacksonville	17-37	L	49,014
Oct. 11	INDIANAPOLIS	9-31	L	69,143
Oct. 18	at New England	0-59	L	68,756
Oct. 25	BYE			
Nov. 1	JACKSONVILLE	30-13	W	69,143
Nov. 8	at San Francisco	34-27	W	69,732
Nov. 15	BUFFALO	41-17	W	69,143
Nov. 23	at Houston	20-17	W	71,153
Nov. 29	ARIZONA	20-17	W	69,143
Dec. 6	at Indianapolis	17-27	L	66,321
Dec. 13	ST. LOUIS	47-7	W	69,143
Dec. 20	MIAMI	27-24*	W	69,143
Dec. 25	SAN DIEGO	17-42	L	69,143
Jan. 3	at Seattle	17-13	W	67,002
* Overtime				
		TITAN	S	OPP

	TITANS	OPP
Total First Downs	288	323
Rushing	115	89
Passing	154	210
Penalty	19	24
3rd Down: Made/Att	89/214	89/218
3rd Down Pct.	41.6	40.8
4th Down: Made/Att	12/22	12/17
4th Down Pct.	54.5	70.6
Possession Avg.	28:27	31:33
Total Net Yards	5623	5850
Avg. Per Game	351.4	365.6
Total Plays	990	1038
Avg. Per Play	5.7	5.6
Net Yards Rushing	2592	1711
Avg. Per Game	162.0	106.9
Total Rushes	499	402
Net Yards Passing	3031	4139
Avg. Per Game	189.4	258.7
Sacked/Yards Lost	15/73	32/224
Gross Yards	3104	4363
Att./Completions	476/271	604/404
Completion Pct.	56.9	66.9
Had Intercepted	15	20
Punts/Average	69/43.4	76/44.3
Net Punting Avg.	69/38.7	76/39.5
Penalties/Yards	98/821	94/724
Fumbles/Ball Lost	27/16	20/7
Touchdowns	39	48
Rushing	19	16
Passing	16	31
Returns	4	1

BY PERIODS		1	2		3	4 O	T	PTS
Titans		77	103	6	7 10	4	3	354
Opponents		82	169	7	7 7	1	3	402
SCORING	TD	RU	PA	RT	PAT	FG	S	TP
Bironas	0	0	0	0	37/37	27/32	0	118
Johnson	16	14	2	0			0	98
Washington	6	0	6	0			0	36
Britt	3	0	3	0			0	18
Gage	3	0	3	0			0	18
Fuller	2	0	0	2			0	12
White	2	2	0	0			0	12
Young	2	2	0	0			0	12
Collins	1	1	0	0			0	6
Crumpler	1	0	1	0			0	6
Finnegan	1	0	0	1			0	6
Hood	1	0	0	1			0	6
Scaife	1	0	1	0			0	6
Titans	39	19	16	4	37/37	27/32	0	354
Орр.	48	16	31	1	46/47	22/27	0	402

2-Pt Conversions: Johnson, Titans 1-2, Opponents 1-1

FUM/Lost: Young 8/2, Mouton 4/2, Collins 3/2, Johnson 3/3, Hall 2/2, Britt 1/1, Crumpler 1/1, Finnegan 1/0, Pearman 1/1, Scaife 1/1, Washington 1/0, White 1/1

RUSHING	No	Yds	Avg	Lg	TD
Johnson	358	2006	5.6	91t	14
Young	55	281	5.1	44	2
White	64	222	3.5	11	2
Ringer	8	48	6.0	32	0
Collins	11	15	1.4	10t	1
Washington	2	15	7.5	14	0
Hall	1	5	5.0	5	0
Team	499	2592	5.2	91t	19
Opponents	402	1711	4.3	80t	16

PASSING	Att	Cmp	Pct	Yards	Yds/Att	TD	Int	Lg	Sk/Yds	Rating
Young	259	152	58.7	1879	7.25	10	7	66t	9/36	82.8
Collins	216	119	55.1	1225	5.67	6	8	69t	6/37	65.5
Johnson	1	0	0.0	0	0.00	0	0		0/0	39.6
Team	476	271	56.9	3104	6.52	16	15	69t	15/73	74.8
Opponents	604	404	66.9	4363	7.22	31	20	72t	32/224	91.2

(8-8 REGU	ILAF	R SEA	SON	, 0-0	PLA	YOF	FS)	• 31
RECEIVING			No	Yds	Avg	Lg	9	TD
Johnson			50	503	10.1	69	t	2
Washington			47	569	12.1	3	5	6
Scaife			45	440	9.8	2	7	1
Britt			42	701	16.7	5	7	3
Gage			28	383	13.7	49	9	3
Crumpler			27	222	8.2	2	7	1
Hall			12	79	6.6	1	5	0
Cook			9	74	8.2	17	7	0
Hawkins			7	110	15.7	32	2	0
White			3	14	4.7	-	7	0
M. Jones			1	9	9.0		9	0
Team			271	3104	11.5	69	t	16
Opponents			404	4363	10.8	72	t	31
INTERCEPTI	ONS		No	Yds	Avg	Lg	3	TD
Finnegan			5	194	38.8	80)	1
Hood			3	91	30.3	43	3	1
Fuller			3	71	23.7	45	it	2
Bulluck			3	45	15.0	2	3	0
Hope			3	24	8.0	24	4	0
Harper			1	4	4.0	4	4	0
Griffin			1	3	3.0	;	3	0
McRath			1	1	1.0		1	0
Team			20	433	21.7	80	0	4
Opponents			15	121	8.1	20	6	0
PUNTING	No	Yds	Avg	Net	ТВ	In	Lg	В
Kern LG	64	2910	45.5	38.5	10	27	67	0
Kern TM	37	1665	45.0	41.4	4	18	67	0
Hodges TM	22	868	39.5	31.8	2	1	50	0
Hentrich	9	422	46.9	44.1	0	3	60	0
Bironas	1	40	40.0	40.0	0	0	40	0
Team	69	2995	43.4	38.7	6	22	67	0
Opponents	76	3364	44.3	39.5	7	32	64	0
PUNT RETUR	RNS	No	FC	Yds	Avg	Lg	3	TD
Pearman		11	8	112	10.2	18		0
Kaesviharn		9	8	34	3.8	10		0
Mouton		6	3	37	6.2	1	5	0
Finnegan		4	1	14	3.5	1		0
M. Jones		3	2	23	7.7	1		0
T		22	22	220	6.7	41	n _	_

M. Jones	3	2	23	7.7	15	0
Team	33	22	220	6.7	18	0
Opponents	29	17	208	7.2	37	0
KICKOFF RETU	IRNS	No	Yds	Avg	Lg	TD
Britt		24	523	21.8	56	0
M. Jones		13	264	20.3	27	0
Ringer		9	181	20.1	25	0
Pearman		8	174	21.8	27	0
Griffin		6	143	23.8	31	0
Crumpler		3	20	6.7	15	0
McCourty		3	72	24.0	27	0
Hall		1	12	12.0	12	0
Mouton		1	14	14.0	14	0
Stevens		1	14	14.0	14	0
Team		69	1417	20.5	56	0

Opponents	71	1714	24.1	99t	1
FIELD GOALS	1-19	20-29	30-39	40-49	50+
Bironas	0/0	8/8	4/6	10/12	5/6
Team Opponents	0/0 0/0	8/8 9/9	4/6 8/9	10/12 4/6	5/6 1/3
	0.0	0.0	0.0		

Bironas/Titans: (37N,31B,45G) (40G) (38G) (29G) (49G,43G, 46G) () (48G,25G,45G) (21G,28G) (38G,60N,51G) (50G, 49N,53G) (52G,24G) (20G) (27G,34G,36G,50G) (24G,46G) (46G) (47N,47G)

(23G) (39N,33G) () (40G,25G) (25G) (49N,26G,49N) (41G) (43G,52N,36G) () (23G,28G,45G) () (35G,20G)

Ford 5.5, T. Brown 5, Hayes 4, J. Jones 4, Vanden Bosch 3, Hope 2, Tulloch 2, Fuller 1, Griffin 1, Kearse 1, Marks 1, Thornton 1, (group) 1, Haye 0.5

Titans 32, Opponents 15

TACKLES (Solo-Assists-Total)

Tulloch (95-37-132), Bulluck (83-35-118), Griffin (62-46-108), Hope (70-25-95), Vanden Bosch (41-45-86), W. Hayes (51-31-82), Harper (69-8-77), Finnegan (57-19-76), Brown (36-25-61), Thornton (46-14-60), J. Haye (29-26-55), Vickerson (24-25-49), Ball (19-19-38), Ford (22-16-38), McRath (25-13-38), Fuller (25-8-33), McCourty (20-10-30), Marks (9-14-23), J. Jones (15-6-21), Hood (14-4-18), Mouton (9-8-17), Allred (6-9-15), Kaesviharn (10-3-13), Kearse (5-6-11), C. Williams (5-2-7), Amato (0-0-0), Keglar (0-0-0), Nickey (0-0-0)

Team Totals: 847-454-1,301

USUAL STARTING LINEUP

Bo Scaife (80)/Alge Crumpler (83)

OFFENSE Nate Washington (85) WR Michael Roos (71) LT

Eugene Amano (54) **C** RG Kevin Mawae (68) Jake Scott (73) RT David Stewart (76)

WR Justin Gage (12) Ahmard Hall (45) FB Vince Young (10) Chris Johnson (28)

DEFENSE

ΤE

RB

William Hayes (95) IT Jovan Haye (75) Tony Brown (97) RT RE Kyle Vanden Bosch (93) LLB David Thornton (50) MLB Stephen Tulloch (55) Keith Bulluck (53) RLB Nick Harper (20) LCB Cortland Finnegan (31) RCB Chris Hope (24) Michael Griffin (33) SS FS

SPECIALISTS

Rob Bironas (2) Brett Kern (6)

Pro Bowl All-Pro

GM: Mike Reinfeldt; Head Coach: Jeff Fisher

Asst. Coaches: Mike Heimerdinger (off. coord.), Chuck Cecil (def. coord.), Dave McGinnis (asst. head coach/LB), Steve Watterson (asst. head coach/strength & conditioning), Earnest Byner (RB), Marty Galbraith (ST asst.), Fred Graves (WR), Tim Hauck (asst. secondary), Craig Johnson (QB), Dowell Loggains (off. qual. ctl.), Alan Lowry (ST), Mike Munchak (OL), Marcus Robertson (secondary), Rayna Stewart (def. asst./qual ctl.), Jim Washburn (DL), Richie Wessman (off. asst.), John Zernhelt (TE)

AMERICAN FOOTBALL CONFERENCE STANDINGS

AFC EAST	w	L	т	Pct
New England	10	6	0	.625
* N.Y. Jets	9	7	0	.563
Miami	7	9	0	.438
Buffalo	6	10	0	.375
AFC NORTH	W	L	Т	Pct
Cincinnati	10	6	0	.625
* Baltimore	9	7	0	.563
Pittsburgh	9	7	0	.563
Cleveland	5	11	0	.313
AFC SOUTH	W	L	Т	Pct
Indianapolis	14	2	0	.875
Houston	9	7	0	.563
Tennessee	8	8	0	.500
Jacksonville	7	9	0	.438
AFC WEST	W	L	Т	Pct
San Diego	13	3	0	.813
Denver	8	8	0	.500
Oakland	5	11	0	.313
Kansas City	4	12	0	.250

NATIONAL FOOTBALL CONFERENCE STANDINGS

NFC EAST	W	L	Т	Pct
Dallas	11	5	0	.688
* Philadelphia	11	5	0	.688
N.Y. Giants	8	8	0	.500
Washington	4	12	0	.250
NFC NORTH	W	L	Т	Pct
Minnesota	12	4	0	.813
* Green Bay	11	5	0	.688
Chicago	7	9	0	.438
Detroit	2	14	0	.125
NFC SOUTH	W	L	Т	Pct
NFC SOUTH New Orleans	W 13	L 3	T 0	Pct .813
		L 3 7	-	
New Orleans	13		0	.813
New Orleans Atlanta	13 9	7	0	.813 .563
New Orleans Atlanta Carolina	13 9 8	7	0 0 0	.813 .563 .500
New Orleans Atlanta Carolina Tampa Bay	13 9 8 3	7 8 13	0 0 0 0	.813 .563 .500 .188
New Orleans Atlanta Carolina Tampa Bay NFC WEST	13 9 8 3 W	7 8 13 L	0 0 0 0 T	.813 .563 .500 .188 Pct
New Orleans Atlanta Carolina Tampa Bay NFC WEST Arizona	13 9 8 3 W	7 8 13 L 6	0 0 0 0 T	.813 .563 .500 .188 Pct .625

2008 SEASON ST PLACE AFC SOUTH

DATE	OPPONENT	SCORE	W/L	ATT
Sep. 7	JACKSONVILLE	17-10	W	69,143
Sep. 14	at Cincinnati	24-7	W	65,540
Sep. 21	HOUSTON	31-12	W	69,143
Sep. 28	MINNESOTA	30-17	W	69,143
Oct. 5	at Baltimore	13-10	W	71,131
Oct 12	BYE			
Oct. 19	at Kansas City	34-10	W	74,200
Oct. 27	INDIANAPOLIS	31-21	W	69,143
Nov. 2	GREEN BAY	19-16*	W	69,143
Nov. 9	at Chicago	21-14	W	62,124
Nov. 16	at Jacksonville	24-14	W	65,258
Nov. 23	NY JETS	13-34	L	69,143
Nov. 27	at Detroit	47-10	W	60,112
Dec. 7	CLEVELAND	28-9	W	69,143
Dec. 14	at Houston	12-13	L	70,831
Dec. 21	PITTSBURGH	31-14	W	69,143
Dec. 28	at Indianapolis	0-23	L	66,721
Jan. 10	BALTIMORE	10-13	L	69,143
* Overtime				

	TITANS	OPP
Total First Downs	268	276
Rushing	108	81
Passing	143	166
Penalty	17	29
3rd Down: Made/Att	78/216	79/226
3rd Down Pct.	36.1	35.0
4th Down: Made/Att	5/11	8/18
4th Down Pct.	45.5	44.4
Possession Avg.	29:09	30:51
Total Net Yards	5018	4698
Avg. Per Game	313.6	293.6
Total Plays	973	1022
Avg. Per Play	5.2	4.6
Net Yards Rushing	2199	1502
Avg. Per Game	137.4	93.9
Total Rushes	508	403
Avg. Per Play	4.3	3.7
Net Yards Passing	2819	3196
Avg. Per Game	176.2	199.8
Sacked/Yards Lost	12/83	44/262
Gross Yards	2902	3458
Att./Comp.	453/265	575/342
Completion Pct.	58.5	59.5
Had Intercepted	9	20
Punts/Average	87/42.8	87/42.3
Net Punting Avg.	36.5	36.2
Penalties/Yards	108/855	93/750
Fumbles/Ball Lost	18/8	28/11
Touchdowns	41	25
Rushing	24	12
Passing	13	12
Returns	4	1

BY PERIODS Titans Opponents		63 49	119 87	6	3 4 7 123 4 64	3	<u>Г</u> 3 0	9TS 375 234
SCORING	TD	RU	PA	RT	PAT	FG	s	TP
Bironas	0	0	0	0	40/40	29/33	0	127
White	15	15	0	0	0/0	0/0	0	90
Johnson	10	9	1	0	0/0	0/0	0	60
Gage	6	0	6	0	0/0	0/0	0	36
Hall	2	0	2	0	0/0	0/0	0	14
Scaife	2	0	2	0	0/0	0/0	0	12
Griffin	1	0	2	1	0/0	0/0	0	6
Ball	1	0	0	1	0/0	0/0	0	6
Jones	1	0	1	0	0/0	0/0	0	6
Finnegan	1	0	0	1	0/0	0/0	0	6
Bulluck	1	0	0	1	0/0	0/0	0	6
Crumpler	1	0	1	0	0/0	0/0	0	6
Titans Opponents	41 25	24 12	13 12	4 1	40/40 24/24	29/33 20/30	0	375 234

2-point conversions: Hall, Titans 1-1, Opponents 0-1

FUM/Lost: Collins 5/1, Carr 2/0, McCareins 2/2, Young 2/0, Crumpler 1/0, Hall 1/1, Hentrich 1/1, C. Johnson 1/1, Mawae 1/1, Scaife 1/0, White 1/1

RUSHING	No	Yds	Avg	Lg	TD
Johnson	251	1228	4.9	66t	9
White	200	773	3.9	80t	15
Ganther	9	61	6.8	22	0
Collins	25	49	2.0	17	0
Jones	2	35	17.5	28	0
Young	8	27	3.4	8	0
Hall	8	21	2.6	6	0
McCareins	2	8	4.0	4	0

	2 0	4.0	4	0					
Att	Cmp	Pct	Yards	Yds/Att	TD	Int	Lg	Sk/Yds	Rating
415	242	58.3	2676	6.4	12	7	56t	8/60	80.2
36	22	61.1	219	6.1	1	2	54	3/13	64.5
2	1	50.0	7	3.5	0	0	7	1/10	78.8
453 575	265 342	58.5 59.5	2902 3458	6.4 6.0	13 12	9 20	56t 65	12/83 44/262	78.8 69.2
	415 36 2 453	Att Cmp 415 242 36 22 2 1 453 265	Att Cmp Pct 415 242 58.3 36 22 61.1 2 1 50.0 453 265 58.5	Att Cmp Pct Yards 415 242 58.3 2676 36 22 61.1 27 2 1 50.0 7 453 265 58.5 2902	Att Cmp Pct Yards Yds/Att 415 242 58.3 2676 6.4 36 22 61.1 219 6.1 2 1 50.0 7 3.5 453 265 58.5 2902 6.4	Att Cmp Pct Yards Yds/Att TD 415 242 58.3 2676 6.4 12 36 22 61.1 219 6.1 1 2 1 50.0 7 3.5 0 453 265 58.5 2902 6.4 13	Att Cmp Pct Yards Yds/Att TD Int 415 242 58.3 2676 6.4 12 7 36 22 61.1 219 6.1 1 2 2 1 50.0 7 3.5 0 0 453 265 58.5 2902 6.4 13 9	Att Cmp Pct Yards Yds/Att TD Int Lg 415 242 58.3 2676 6.4 12 7 56t 36 22 61.1 219 6.1 1 2 54 2 1 50.0 7 3.5 0 0 7 453 265 58.5 2902 6.4 13 9 56t	Att Cmp Pct Yards Yds/Att TD Int Lg Sk/Yds 415 242 58.3 2676 6.4 12 7 56t 8/60 36 22 61.1 219 6.1 1 2 54 3/13 2 1 50.0 7 3.5 0 0 7 1/10 453 265 58.5 2902 6.4 13 9 56t 12/83

(13-3 REG	ULA	R SE	ASOI	N, O-1	PLA	YOFFS	S) • IS'
Henry			1	3	3.0	3	0
Hentrich			2	-6	-3.0	0	0
Titans			508	2199	4.3	80t	24
Opponents			403	1502	3.7	61t	12
Opponents			400	1302	5.7	0.10	12
RECEIVING			No	Yds	Avg	Lg	TD
Scaife			58	561	9.7	44	2
Johnson			43	260	6.0	25	1
Jones			41	449	11.0	40	1
Gage			34	651	19.1	56t	6
McCareins			30	412	13.7	37	0
Crumpler			24	257	10.7	28	1
Hall			13	138	10.6	54	2
Hawkins			7	68	9.7	19	0
Ganther			6	43	7.2	15	0
White			5	16	3.2	7	0
Davis			2	31	15.5	21	0
Stevens			1	9	9.0	9	0
Williams			1	7	7.0	7	Ō
Titans			265	2902	11.0	56t	13
Opponents			342	3458	10.1	65	12
INTERCEPTI	ONS		No	Yds	Avg	Lg	TD
Griffin			7	172	24.6	83t	1
Finnegan			5	100	20.0	99t	1
Hope			4	53	13.3	39	0
Harper			2	11	5.5	15.0	0
Ball			1	15	15.0	15t	1
Carr			1	0	0.0	0	0
Titans			20	351	17.6	99t	3
Opponents			9	88	9.8	33	0
PUNTING	No	Yds	Avg	Net	тв	In L	а В
Hentrich	87	3725	42.8			27 7	
Titans	87	3725	42.8			27 7	
Opponents	87	3676	42.3			28 6	
PUNT RETUR	RNS	No	FC	Yds	Avg	Lg	TD
Carr		32	20	323	10.1	44	0
Davis		2	1	6	3.0	9	0
Titans		34	21	329	9.7	44	0
Opponents		32	20	290	9.1	34	0
KICKOFF RE	TURN	ıs	No	Yds	Avg	Lg	TD
Carr	. J. (1		35	984	28.1	52	0
Hawkins			7	130	18.6	23	0
Davis			4	119	29.8	33	0
Griffin			2	32	16.0	28	0
Hall			2	21	10.5	13	0
Johnson			1	17	17.0	17	0
			1			16	0
Stevens			52	16 1319	16.0	52	
Titans			52 61	1524	25.4 25.0	52 59	0
Opponents			0.1	1524	25.0	อษ	U
FIELD GOAL	s	1	1-19	20-29	30-39	40-49	50+
Bironas			0-0	6-6	7-7	15-19	1-1
Titans			0-0	6-6	7-7	15-19	1-1
_							

Bironas/Titans: (47G) (34G) (44G) (20G, 32G, 49G) (35G, 26G) (49G, 46G) (34G, 44G, 43N, 48G) (31G, 25G, 22G, 47N, 41G) (49N) (32G) (43G, 49G) (49G, 41G, 45G, 43G) () (26G,

0-0 9-10 6-10

1-2

23G, 51G, 34G,) (42G) (48N) **Opponents:** (37N,27G) (37N) (44G, 24G) (42G, 48N) (38G, 45N) (39N, 50N, 26G) () (23G, 25G, 38G) (48B) () (20G, 30G) (53G) (47G, 41G, 44N, 39G) (32G, 26N, 24G) (33N) (28G, 21G,

SACKS

Opponents

Haynesworth 8.5, Ford 7, J. Jones 5, Ball 4.5, Vanden Bosch 4.5, Brown 4, Kearse 3.5, Vickerson 1.5, Finnegan 1, Griffin 1, Hayes 1, Hope 1, Tulloch 1, Bulluck 0.5

Titans 44, Opponents 12

TACKLES (Solo-Assists-Total)

Bulluck (83-37-120), Tulloch (62-36-98), Hope (71-22-93), Thornton (63-30-93), Griffin (49-32-81), Harper (70-10-80), Paren (44-60-75), Paren (4 Finnegan (61-18-79), Haynesworth (45-30-75), Brown (41-32-73), Ball (22-29-51), Jones (28-21-49), Kearse (35-13-48), Vanden Bosch (16-30-46), Ford (27-18-45), Fuller (35-8-43), Carr (24-9-33), Fowler (14-13-27), Vickerson (10-13-23), Hayes (13-8-21), King (9-1-10), Allred (7-1-8), Nickey (3-3-6), Keglar (3-2-5), Stamer (1-1-2), Amato (0-0-0), Gordon (0-0-0), Hill (0-0-0), Williams (0-0-0)

Team Totals: 792-417-1209

USUAL STARTING LINEUP OFFENSE Justin McCareins (19) Michael Roos (71)

LΤ Eugene Amano (54) C RG Kevin Mawae (68) Jake Scott (73) RT David Stewart (76) ΤE Alge Crumpler (83) WR Justin Gage (12) Ahmard Hall (45) FB QB Kerry Collins (5) RB Chris Johnson (28)

DEFENSE

WR

Jevon Kearse (90) IT Tony Brown (97) Albert Haynesworth (92) Kyle Vanden Bosch (93) RE LLB David Thornton (50) MLB Stephen Tulloch (55) Keith Bulluck (53) RLB Nick Harper (20) Cortland Finnegan (31) Chris Hope (24) Michael Griffin (33) SS FS

SPECIALISTS

Rob Bironas (2) Craig Hentrich (15)

Pro Bowl All-Pro

GM: Mike Reinfeldt; Head Coach: Jeff Fisher Asst. Coaches: Mike Heimerdinger (off. coord.), Jim Schwartz (def. coord.), Dave McGinnis (asst. head coach/ LB), Bart Andrus (off. asst.), Matt Burke (def. asst./qual. ctl.), Earnest Byner (RB), Chuck Cecil (DB), Marty Galbraith (ST asst.), Fred Graves (WR), Craig Johnson (QB), Dowell Loggains (off. qual. ctl.), Alan Lowry (ST), Mike Munchak (OL), Marcus Robertson (asst. secondary), Jim Washburn (DL), Steve Watterson (asst. head coach/strength & conditioning), John Zernhelt (TE)

AMERICAN FOOTBALL CONFERENCE STANDINGS

AFC EAST	w	L	Т	Pct
Miami	11	5	0	.688
New England	11	5	0	.688
N.Y. Jets	9	7	0	.563
Buffalo	7	9	0	.438
AFC NORTH	W	L	Т	Pct
Pittsburgh	12	4	0	.750
 * Baltimore 	11	5	0	.688
Cincinnati	4	11	0	.281
Cleveland	4	12	0	.250
AFC SOUTH	W	L	Т	Pct
		3	0	.813
Tennessee	13	3	U	.010
* Indianapolis	13 12	4	0	.750
			-	
* Indianapolis	12	4	0	.750
* Indianapolis Houston	12 8	4	0	.750 .500
* Indianapolis Houston Jacksonville	12 8 5	4	0 0 0	.750 .500 .313 Pct .500
* Indianapolis Houston Jacksonville AFC WEST	12 8 5 W	4 8 11 L	0 0 0 T	.750 .500 .313 Pct
* Indianapolis Houston Jacksonville AFC WEST San Diego	12 8 5 W 8	4 8 11 L 8	0 0 0 T 0	.750 .500 .313 Pct .500

NATIONAL FOOTBALL CONFERENCE STANDINGS

NFC EAST	W	L	Т	Pct
N.Y. Giants	12	4	0	.750
 * Philadelphia 	9	6	1	.594
Dallas	9	7	0	.563
Washington	8	8	0	.500
NFC NORTH	W	L	Т	Pct
Minnesota	10	6	0	.625
Chicago	9	7	0	.563
Green Bay	6	10	0	.375
Detroit	0	16	0	.000
NFC SOUTH	W	L	Т	Pct
Carolina	12	4	0	.750
* Atlanta	11	5	0	.688
Tampa Bay	9	7	0	.563
New Orleans	8	8	0	.500
NFC WEST	W	L	Т	Pct
Arizona	9	7	0	.563
San Francisco	7	9	0	.438
Seattle	4	12	0	.250
St. Louis	2	14	0	.125

2007 SEASON (10-6 REGULAR SEASON, 0-1 PLAYOFFS) • 3RD PLACE AFC SOUTH

DATE	OPPONENT	SCORE	W/L	ATT
Sep. 9	at Jacksonville	13-10	W	65,437
Sep. 16	INDIANAPOLIS	20-22	L	69,143
Sep. 24	at New Orleans	31-14	W	70,002
Sep. 30	BYE			
Oct. 7	ATLANTA	20-13	W	69,143
Oct. 14	at Tampa Bay	10-13	L	65,347
Oct. 21	at Houston	38-36	W	70,734
Oct. 28	OAKLAND	13-9	W	69,143
Nov. 4	CAROLINA	20-7	W	69,143
Nov. 11	JACKSONVILLE	13-28	L	69,143
Nov. 19	at Denver	20-34	L	76,590
Nov. 25	at Cincinnati	6-35	L	65,489
Dec. 2	HOUSTON	28-20	W	69,143
Dec. 9	SAN DIEGO	17-23*	L	69,143
Dec. 16	at Kansas City	26-17	W	74,976
Dec. 23	N.Y. JETS	10-6	W	69,143
Dec. 30	at Indianapolis	16-10	W	57,202
Jan. 6	at San Diego	6-17	L	65,640
* Overtime	_			

	TITANS	OPP
Total First Downs	306	268
Rushing	118	80
Passing	171	165
Penalty	17	23
3rd Down: Made/Att	89/217	97/230
3rd Down Pct.	41.0	42.2
4th Down: Made/Att	2/11	8/16
4th Down Pct.	18.2	50.0
Possession Avg.	31:38	28:22
Total Net Yards	4987	4665
Avg. Per Game	311.7	291.6
Total Plays	1037	978
Avg. Per Play	4.8	4.8
Net Yards Rushing	2109	1478
Avg. Per Game	131.8	92.4
Total Rushes	543	369
Avg. Per Play	3.9	4.0
Net Yards Passing	2878	3187
Avg. Per Game	179.9	199.2
Sacked/Yards Lost	30/199	40/241
Gross Yards	3077	3428
Att./Comp.	464/288	569/349
Completion Pct.	62.1	61.3
Had Intercepted	17	22
Punts/Average	73/41.9	81/44.6
Net Punting Avg.	36.5	37.6
Penalties/Yards	101/773	90/745
Fumbles/Ball Lost	32/17	26/12
Touchdowns	28	35
Rushing	17	11
Passing	9	21
Returns	2	3

BY PERIODS		_ 1	2		3 4	4 C	T	PTS
Titans		59	64	9	8 80)	0	301
Opponents		65	78	6	4 84	4	6	297
SCORING	TD	RU	PA	RT	PAT	FG	S	TP
Bironas	0	0	0	0	28/28	35/39	0	133
White	7	7	0	0	0/0	0/0	0	42
C.Brown	5	5	0	0	0/0	0/0	0	30
R.Williams	4	0	4	0	0/0	0/0	0	24
Young	3	3	0	0	0/0	0/0	0	18
Henry	2	2	0	0	0/0	0/0	0	12
Jones	2	0	2	0	0/0	0/0	0	12
Fuller	2	0	0	2	0/0	0/0	0	12
Gage	2	0	2	0	0/0	0/0	0	12
Scaife	1	0	1	0	0/0	0/0	0	6
Titans	28	17	9	2	28/28	35/39	0	301
Opponents	35	11	21	3	31/33	18/25	0	297

2-Pt Conversions: Titans 0-0, Opponents 1-1

464

569

Titans

Opponents

FUM/Lost: Young 10/3, Davis 6/3, White 5/5, Mawae 2/1, Scaife 2/2, Bell 1/1, C. Brown 1/1, Bulluck 1/0, Collins 1/1, Gage 1/0, Griffin 1/0, B. Jones 1/0, M. Williams (LG) 1/1

RUSHING	No	Yds	Avg	Lg	TD
White	303	1110	3.7	28	7
C.Brown	102	462	4.5	42	5
Young	93	395	4.2	21	3
Henry	31	119	3.8	24t	2
Jones	2	37	18.5	19	0
Davis	2	19	9.5	14	0
Hall	1	8	8.0	8	0
Barclay	1	3	3.0	3	0
Troupe	1	-1	-1.0	-1	0
Collins	3	-3	-1.0	-1	0

62.1

61.3

3077

ici ii y		01	110	0.0	271	_	HIDHIO	II (37- 4 3-1	TO), Variaci	I DOSCII (00-00-110),	Dulluck
ones		2	37	18.5	19	0	(75-34-1	109), Finne	egan (84-25	-109), T.E	3rown (46-37	7-83), Har
)avis		2	19	9.5	14	0	(75-5-80), Fowler	(42-31-73),	Haynesw	orth (41-28-	69), Hope
łall		1	8	8.0	8	0	(39-21-6	0), Lowry	(41-20-61),	Griffin (3	4-15-49), O	dom (24-
Barclay		1	3	3.0	3	0	20-44),	Starks (21	-18-39), Tul	loch (28-8	8-36), Fuller	(27-8-35)
roupe		1	-1	-1.0	-1	0	LaBoy (15-5-20), 1	Hill (13-1-14), Fisher	(5-4-9), Vea	l (4-4-8), l
Collins		3	-3	-1.0	-1	0	(5-2-7),	Conover (2-2-4), Herr	ndon (3-0-	-3), Vickerso	n (2-1-3),
ASSING	Att	С	mp	Pct	Yards	Yds/	Att	TD	Int	Lg	Sk/Yds	Rating
oung/	382	2	238	62.3	2546	(6.7	9	17	73	25/157	71.1
Collins	82		50	61.0	531	(6.5	0	0	46	5/42	79.9

10-6 REG	ULA	R SE	ASON	l, 0-l	PLA	YOFFS	• 3
Hentrich			1	-8	-8.0	-8	0
Bell			1	-o -15	-6.0 -15.0	-o -15	0
R.Williams			2	-13	-8.5	-13 -6	0
Titans				2109	3.9	42	17
Opponents				1478	4.0	62t	11
RECEIVING			No	Yds	Avg	Lg	TD
Gage			55	750	13.6	73	2
R.Williams			55	719	13.1	48	4
Scaife			46	421	9.2	26	1
Moulds			32	342	10.7	46	0
Jones			21	248	11.8	35t	2
White			20	114	5.7	15	0
C.Brown			19	128	6.7	16	0
Hartstock			12	138	11.5	27	0
Hall			9	60	6.7	11	0
Henry			6	53	8.8	18	0
Troupe			5	47	9.4	13	0
Davis			5	38	7.6	13	0
Barclay			2	13	6.5	7	0
Ealy			1	6	6.0	6	0
Titans				3077	10.7	73	9
Opponents			349	3428	9.8	69t	21
INTERCEPT	IONS		No	Yds	Avg	Lg	TD
Bulluck			5	63	12.6	35	0
Harper			3	62	20.7	32	0
Griffin			3	3	1.0	3	0
Fuller			2	137	68.5	76t	2
Hope			2	45	22.5	45	0
Lowry			2	18	9.0	17	0
Thornton			2	16	8.0	11	0
Finnegan			1	14	14.0	14	0
Hill			1 1	0	0.0	0 0	0
LaBoy Titans			22	358	16.3	76t	2
Opponents			17	116	6.8	23	0
PUNTING	No	Yds	Avg	Net	тв	In Lg	В
Hentrich	70	2939	42.0	36.5	6	24 66	
Miller	3	121	40.3	37.0	0	1 52	
Titans	73	3060	41.9	36.5	6	25 66	0
Opponents	81	3615	44.6	37.6	10	23 70	0
PUNT RETU	RNS	No	FC	Yds	Avg	Lg	TD
Davis		31	12	293	9.5	39	0
Jones		6	0	29	4.8	13	0
Barclay		3	1	34	11.3	19	0
Finnegan		2	3	11	5.5	9	0
Titans		42	16	367	8.7	39	0
Opponents		31	16	274	8.8	80t	1
KICKOFF RI	ETURI	NS	No	Yds	Avg	Lg	TD
Griffin			18	422	23.4	48	0

Titans	42	16	367	8.7	39	0
Opponents	31	16	274	8.8	80t	1
KICKOFF RETI	JRNS	No	Yds	Avg	Lg	TD
Griffin		18	422	23.4	48	0
Barclay		14	304	21.7	37	0
Henry		13	272	20.9	46	0
Davis		2	37	18.5	19	0
Troupe		2	21	10.5	12	0
Lowry		1	15	15.0	15	0
Hartsock		1	14	14.0	14	0
Cramer		1	13	13.0	13	0
Titans		52	1098	21.1	48	0
Opponents		58	1404	24.2	76	0
FIFI D GOALS		1-19	20-29	30-39	40-49	50+

7-8 Opponents 0-0 5-6 3-5 3-6 Bironas/Titans: (20G, 31G), (30G, 36G), (33G, 27N), (30G, 40G, 47N), (48G), (52G, 25G, 21G, 30G, 28G, 43G, 29G, 29G), (35G, 23G), (47G, 53G), (36G, 49G), (56G, 37G), (28G, 23G), (53N), (44G, 29N), (37G, 37G, 40G, 25G), (46G) (40G, 54G, 33G)

0-0 10-12

10-12

12-12

12-12

9-10

9-10

4-5

4-5

Opponents: (226), (22G, 396, 20G, 36N), (), (32G, 53N, 28G, 48N, 50N), (23G, 43G), (), (50G, 43G, 54G), (40N), (), (21G, 39G), (26N), (45G, 50G), (20G), (36G), (51N), (37G)

Bironas

Titans

Vanden Bosch 12.0, Odom 8.0, Haynesworth 6.0, LaBoy 6.0, T.Brown 4.0, Finnegan 1.0, Fuller 1.0, Nickey 1.0, Thornton 1.0 Titans 40.0, Opponents 30.0

TACKLES (Solo-Assists-Total)
Thornton (97-43-140), Vanden Bosch (65-50-115), Bulluck arper King 3),

Gardner (1-0-1), Nickey (1-0-1), Simon (0-1-1), Amato (0-0-0), Mahelona (0-0-0), Woods (0-0-0)

Team Totals: 790-383-1173

USUAL STARTING LINEUP

OFFENSE Roydell Williams (86) WR Michael Roos (71) LT LG Jacob Bell (60) Kevin Mawae (68) C RG Benji Olson (75) RT David Stewart (76) ΤE Bo Scaife (80) Justin Gage (12) Ben Hartsock (88) WR ΤE QB Vince Young (10)

LE Antwan Odom (98) Tony Brown (97)
Albert Haynesworth (92) IT RT Kyle Vanden Bosch (93) LLB David Thornton (50) Ryan Fowler (52) MLB RLB Keith Bulluck (53) Nick Harper (20) **RCB** Cortland Finnegan (31) SS Chris Hope (24) Michael Griffin (33)

LenDale White (25)

SPECIALISTS

Rob Bironas (2) Craig Hentrich (15)

Pro Bowl All-Pro

GM: Mike Reinfeldt; Head Coach: Jeff Fisher Asst. Coaches: Norm Chow (off. coord.), Jim Schwartz (def. coord.), Dave McGinnis (Asst. head coach/LB), Sherman Smith (Asst. head coach/RB), Matt Burke (def. asst.), Chuck Cecil (DB), Marty Galbraith (ST asst.), Fred Graves (WR), Craig Johnson (QB), Alan Lowry (ST), Mike Munchak (OL), Marcus Robertson (Asst. Secondary), Jim Washburn (DL), Steve Watterson (strength & rehab.), John Zernhelt (TE)

AMERICAN FOOTBALL CONFERENCE STANDINGS

AFC EAST	W	L	Т	Pct
New England	16	0	0	1.000
Buffalo	7	9	0	.438
N.Y. Jets	4	12	0	.259
Miami	1	15	0	.063
AFC NORTH	W	L	Т	Pct
Pittsburgh	10	6	0	.625
Cleveland	10	6	0	.625
Cincinnati	7	9	0	.438
Baltimore	5	11	0	.313
AFC SOUTH	W	L	Т	Pct
Indianapolis	13	3	0	.813
 * Jacksonville 	11	5	0	.688
* Tennessee	10	6	0	.625

Houston 0 **T** .500 AFC WEST W Pct San Diego 11 0 .688 Denver 0 .438 Kansas City 12 0 250 Oakland 0 .250

NATIONAL FOOTBALL CONFERENCE STANDINGS

NFC EAST	W	L	Т	Pct
Dallas	13	3	0	.667
* N.Y. Giants	10	6	0	.625
* Washington	9	7	0	.563
Philadelphia	8	8	0	.500
NFC NORTH	W	L	Т	Pct
Green Bay	13	3	0	.813
Minnesota	8	8	0	.500
Detroit	7	9	0	.438
Chicago	7	9	0	.438
NFC SOUTH	W	L	Т	Pct
NFC SOUTH Tampa Bay	W 9	L 7	T 0	Pct .563
		_		
Tampa Bay	9	7	0	.563
Tampa Bay Carolina	9	7 9	0	.563 .438
Tampa Bay Carolina New Orleans	9 7 7	7 9 9	0 0 0	.563 .438 .438
Tampa Bay Carolina New Orleans Atlanta	9 7 7 4	7 9 9 12	0 0 0 0	.563 .438 .438 .250
Tampa Bay Carolina New Orleans Atlanta NFC WEST	9 7 7 4 W	7 9 9 12 L	0 0 0 0 T	.563 .438 .438 .250 Pct
Tampa Bay Carolina New Orleans Atlanta NFC WEST Seattle	9 7 7 4 W 10	7 9 9 12 L 6	0 0 0 0 T	.563 .438 .438 .250 Pct .625

* Wild Card for Playoffs

73

69t

17

22

30/199

40/241

72.6

74.5

2006 SEASON (8-8 REGULAR SEASON, 0-0 PLAYOFFS) · 2ND PLACE AFC SOUTH

506

2214

2313

3.0

4.6

73

0 **15**

20

Givens

Nick<u>e</u>y

Titans

Opponents

DATE	OPPONENT	SCORE	W/L	ATT
Sep. 10	N.Y. JETS	16-23	L	69,143
Sep. 17	at San Diego	7-40	L	64,344
Sep. 24	at Miami	10-13	L	72,733
Oct. 1	DALLAS	14-45	L	69,143
Oct. 8	at Indianapolis	13-14	L	57,021
Oct. 15	at Washington	25-22	W	88,550
Oct. 22	BYE			
Oct. 29	HOUSTON	28-22	W	69,143
Nov. 5	at Jacksonville	7-37	L	66,524
Nov. 12	BALTIMORE	26-27	L	69,143
Nov. 19	at Philadelphia	31-13	W	69,232
Nov. 26	N.Y. GIANTS	24-21	W	69,143
Dec. 3	INDIANAPOLIS	20-17	W	69,143
Dec. 10	at Houston	26-20*	W	70,760
Dec. 17	JACKSONVILLE	24-17	W	69,143
Dec. 24	at Buffalo	30-29	W	54,765
Dec. 31	NEW ENGLAND	23-40	L	69,143
* Overtime				
		TITANI		ODD

		TITA	NS		OPP
Total First Downs			261		329
Rushing			105		121
Passing			133		181
Penalty			23		27
3rd Down: Made/Att		67/2	205		90/221
3rd Down Pct.		3	2.7		40.7
4th Down: Made/Att		7	/17		10/17
4th Down Pct.		4	1.2		58.8
Possession Avg.		27	:17		32:43
Total Net Yards		48	310		5915
Avg. Per Game		30	0.6		369.7
Total Plays		(945		1062
Avg. Per Play			5.1		5.6
Net Yards Rushing		22	214		2313
Avg. Per Game		13	8.4		144.6
Total Rushes		4	169		506
Avg. Per Play			4.7		4.6
Net Yards Passing		2	596		3602
Avg. Per Game		16	2.3		225.1
Sacked/Yards Lost		29/	152		26/148
Gross Yards		27	748		3750
Att./Comp.		447/2	226	5	30/335
Completion Pct.		5	0.6		63.2
Had Intercepted			19		17
Punts/Average		88/4	2.7	6	8/42.5
Net Punting Avg.		3	7.3		34.4
Penalties/Yards		94/8	303	1	02/906
Fumbles/Ball Lost		2	9/7		19/11
Touchdowns			36		46
Rushing			15		20
Passing			13		24
Returns			8		2
BY PERIODS 1	2	3	4	ОТ	PTS

Opponents		84	116	8		-	0	400
оррононю		٠.		•			•	
SCORING	TD	RU	PA	RT	PAT	FG	S	TP
Bironas	0	0	0	0	32/32	22/28	0	98
Henry	7	7	0	0	0/0	0/0	0	44
Young	7	7	0	0	0/0	0/0	0	44
A.Jones	4	0	0	4	0/0	0/0	0	24
B.Jones	4	0	4	0	0/0	0/0	0	24
Bennett	3	0	3	0	0/0	0/0	0	20
Scaife	3	1	2	0	0/0	0/0	0	18
Troupe	2	0	2	0	0/0	0/0	0	12
Wade	2	0	2	0	0/0	0/0	0	12
T.Brown	1	0	0	1	0/0	0/0	0	6
Bulluck	1	0	0	1	0/0	0/0	0	6
Hope	1	0	0	1	0/0	0/0	0	6
Finnegan	1	0	0	1	0/0	0/0	0	6
Titans	36	15	13	8	32/32	22/28	2	324
Opponents	46	20	24	2	41/44	27/33	0	400

2-Pt Conversions: Bennett, Henry, Young, Titans 3-3, Opponents 1-2

RUSHING	No	Yds	Avg	Lg	TD
Henry	270	1211	4.5	70t	7
Young	83	552	6.7	39t	7
White	61	244	4.0	26	0
C.Brown	41	156	3.8	21	0
Hall	7	21	3.0	11	0
Scaife	1	13	13.0	13t	1
A.Jones	2	8	4.0	7	0
Roby	1	3	3.0	3	0
B.Jones	1	3	3.0	3	0

• •							
RECEIVING			No	Yds	Avg	Lg	TD
Bennett			46	737	16.0	39	3
Wade			33	461	14.0	25	2
Scaife			29	370	12.8	34	2
B.Jones			27	384	14.2	53	4
Henry			18	78	4.3	12	0
Hall			15	138	9.2	28	0
White			14	60	4.3	13	0
Troupe			13	150	11.5	32	2
R.Williams			8	121	15.1	20	0
Givens			8	104	13.0	27	0
Hartsock			6	68	11.3	23	0
A.Jones			2	31	15.5	17	0
Roby			2	28	14.0	21	0
Cramer			2	8	4.0	6	0
C.Brown			2	4	2.0	4	0
Wallace			1	6	6.0	6	0
Titans			226	2748	12.2	53	13
Opponents			335	3750	11.2	68t	24
оррононко						•••	
INTERCEPTI	ONS		No	Yds	Avg	Lg	TD
Hope			5	105	21.0	61t	1
A.Jones			4	130	32.5	83t	1
Thompson			3	14	4.7	11	0
Hill			2	20	10.0	11	0
Sirmon			1	13	13.0	13	0
Bulluck			1	0	0.0	0	0
Tulloch			1	0	0.0	0	0
Titans			17	282	16.6	83t	2
Opponents			19	250	13.2	55t	2
PUNTING	No	Yds	Avg		TB	In L	
Hentrich	88	3760	42.7		10	32 7	
Titans	88	3760	42.7		10	32 7	
Opponents	68	2888	42.5	34.4	4	18 6	1 1
DUNT DETU	ane.	N.	FC	Vala	A	1	TD
A.Jones	KINO	No 34	3	Yds 440	Avg 12.9	<u>Lg</u> 90t	<u>TD</u>
Wade		3	3	27	9.0	18	0
Titans		37	6	467	12.6	90t	3
		33	24	278	8.4	39	0
Opponents		33	24	2/0	0.4	39	U
KICKOFF RE	TURN	ıs	No	Yds	Avg	Lg	TD
Wade			50	1194	23.9	48	0
A.Jones			20	521	26.1	70	0
Scaife			4	64	16.0	18	0
Cramer			3	37	12.3	21	0
0.411101				0,	12.0	- 1	-

Bironas/Titans: () () (51N, 22G) (33G, 39G) (22G, 47G) (32G, 26G, 30G) () () (21G, 41N, 43B) (36G) (48N, 49G) (25G, 60G) (41G, 33G) (44N, 27G) (42G, 20G, 30G) (25G, 23N, 27G, 27G) Opponents: (18G, 34N, 30N) (28G, 31G, 35G, 44G) (40G, 30N, 39G) (26N, 43G) () () (27G) (47G, 21G, 39G) (27G, 40G) (42G, 38G) () (53N,20G) (49G, 46G) (43G) (21G, 36G, 45G, 21G, 24G) (28G, 26G, 33N)

79 1835

58 1263

0-0 10-11

1-1 10-11

14 14.0

20-29 10-11 23.2

21.8

7-7

6-10 10-10

14

70

52

4-8

0

0

0

1-2

0-1

White

Titans

Titans

Opponents

Hartsock

Opponents

FIELD GOALS

SACKS
Vanden Bosch 6.5, LaBoy 3.5, Starks 3.0, Bulluck 2.5, Haynesworth 2.0, Finnegan 2.0, T.Brown 1.5, Mahelona 1.0, A.Jones 1.0, Bockwoldt 1.0, Odom 0.5, Smith 0.5, Sirmon 0.5, Tulloch 0.5

Titans 26.0, Opponents 29.0

TACKLES (Solo-Assists-Total)
Bulluck (107-54-161), Hope (99-29-128), Thornton (93-29-122),
Vanden Bosch (67-51-118), Sirmon (67-38-105), Thompson (58-19-77), Smith (43-33-76), P.Jones (54-13-67), Hill (41-18-59), Haynesworth (34-25-59), Finnegan (47-10-57), LaBoy (31-26-57), Starks (36-20-56), T. Brown (33-18-51), Tulloch (23-14-37), Conover (12-9-21), Mahelona (12-9-21), Fuller (11-4-15), Odom (9-6-15), Bockwoldt (4-3-7), Scott (2-3-5), Woolfolk (4-0-4), Savage (2-2-4), Amato (2-1-3), Reynolds (2-0-2), Lowry (0-1-1)
Team Totals: 893-435-1328

PASSING	Att	Cmp	Pct	Yards	Yds/Att	TD	Int	Lg	Sk/Yds	Rating
Young	357	184	51.5	2199	6.2	12	13	53	25/129	66.7
Collins	90	42	46.7	549	6.1	1	6	36	4/23	42.3
Titans	447	226	50.6	2748	6.1	13	19	53	29/152	61.8
Onnonente	530	335	63.2	3750	7 1	24	17	681	26/1/48	86.0

USUAL STARTING LINEUP

OFFERS)E
WR	Brandon Jones (81)
LT	Michael Roos (71)
LG	Jacob Bell (60)
С	Kevin Mawae (68)
RG	Benji Olson (75)
RT	David Stewart (76)
TE	Bo Scaife (80)
WR	Drew Bennett (83)

Ahmard Hall (45) FB QB Vince Young (10) RB Travis Henry (20)

DEFENSE

Kyle Vanden Bosch (93) IT Robaire Smith (98) Albert Havnesworth (92) RT RE Travis LaBoy (91) LLB David Thornton (50) MLB Peter Sirmon (59) Keith Bulluck (53) RLB Reynaldo Hill (21) RCB Pacman Jones (32) Chris Hope (24) Lamont Thompson (28) SS FS

SPECIALISTS

Rob Bironas (2) Craig Hentrich (15)

Pro Bowl All-Pro

GM: Floyd Reese; Head Coach: Jeff Fisher Asst. Coaches: Norm Chow (off. coord.), Jim Schwartz (def. coord.), Dave McGinnis (Asst. head coach/LB), Sherman Smith (Asst. head coach/RB), Matt Burke (def. asst.), Chuck Cecil (S/nickel), Marty Galbraith (ST asst.), Craig Johnson (QB), Alan Lowry (ST), Mike Munchak (OL), Ray Sherman (WR), Jim Washburn (DL), Steve Watterson (strength & rehab.), Everett Withers (DB), John Zernhelt

AMERICAN FOOTBALL CONFERENCE STANDINGS

AFC EAST	w		т	Pct
New England	12	4	0	.750
* N.Y. Jets	10	6	0	.625
Buffalo	7	9	0	.438
Miami	6	10	0	.375
AFC NORTH	w	ĭ	Ť	Pct
Baltimore	13	3	0	.812
Cincinnati	8	8	Ō	.500
Pittsburgh	8	8	0	.500
Cleveland	4	12	0	.250
AFC SOUTH	W	L	Т	Pct
Indianapolis	12	4	0	.750
Tennessee	8	8	0	.500
Jacksonville	8	8	0	.500
Houston	6	10	0	.375
AFC WEST	W	L	Т	Pct
San Diego	14	2	0	.875
 * Kansas City 	9	7	0	.562
Denver	9	7	0	.562
Oakland	2	14	0	.125

NATIONAL FOOTBALL CONFERENCE STANDINGS

Pct

Philadelphia * Dallas * N.Y. Giants Washington NFC NORTH Chicago	10 9 8 5 W 13	6 7 8 11 L 3	0 0 0 0 T	.625 .562 .500 .312 Pct
Green Bay	8	8	0	.500
Minnesota	6	10	0	.375
Detroit	3	13	0	.188
NFC SOUTH	W	L	Т	Pct
New Orleans	10	6	0	.625
Carolina	8	8	0	.500
Atlanta	7	9	0	.438
Tampa Bay	4	12	0	.250
NFC WEST	W	L	Т	Pct
Seattle	9	7	0	.562
St. Louis	8	8	0	.500
San Francisco	7	9	0	.438
Arizona	5	11	0	.312

* Wild Card for Playoffs

NFC EAST

2005 SEASON (4-12 REGULAR SEASON, 0-0 PLAYOFFS) · 3RD PLACE AFC SOUTH

DATE	OPPONENT	SCORE	W/L	ATT
Sep. 11	at Pittsburgh	7-34	L	62,931
Sep. 18	BALTIMORE	25-10	W	69,149
Sep. 25	at St. Louis	27-31	L	65,835
Oct. 2	INDIANAPOLIS	10-31	L	69,149
Oct. 9	at Houston	34-20	W	70,430
Oct. 16	CINCINNATI	23-31	L	69,149
Oct. 23	at Arizona	10-20	L	39,482
Oct. 30	OAKLAND	25-34	L	69,149
Nov. 6	at Cleveland	14-20	L	72,594
Nov. 13	BYE			
Nov. 20	JACKSONVILLE	28-31	L	69,149
Nov. 27	SAN FRANCISCO	33-22	W	69,149
Dec. 4	at Indianapolis	3-35	L	57,228
Dec. 11	HOUSTON	13-10	W	69,149
Dec. 18	SEATTLE	24-28	L	69,149
Dec. 24	at Miami	10-24	L	72,001
Jan. 1	at Jacksonville	13-40	L	65,485
* Overtime				
		TITAN	s	OPP

	TITANS	OPP
Total First Downs	279	294
Rushing	72	89
Passing	191	180
Penalty	16	25
3rd Down: Made/Att	75/218	71/200
3rd Down Pct.	34.4	35.5
4th Down: Made/Att	9/31	7/11
4th Down Pct.	29.0	63.6
Possession Avg.	31:13	28:47
Total Net Yards	5122	5110
Avg. Per Game	320.1	319.4
Total Plays	1022	960
Avg. Per Play	5.0	5.3
Net Yards Rushing	1525	1894
Avg. Per Game	95.3	118.4
Total Rushes	397	449
Avg. Per Play	3.8	4.2
Net Yards Passing	3597	3216
Avg. Per Game	224.8	201.0
Sacked/Yards Lost	31/200	41/246
Gross Yards	3797	3462
Att./Comp.	594/358	470/296
Completion Pct.	60.3	63.0
Had Intercepted	14	9
Punts/Average	78/43.2	85/44.1
Net Punting Avg.	78/37.8	85/37.5
Penalties/Yards	125/1002	95/718
Fumbles/Ball Lost	27/12	20/11
Touchdowns	33	51
Rushing	8	12
Passing	20	33
Returns	5	6

BY PERIODS		1	2		3	4 0	Т	PTS
Titans		50	88		3 7		0	299
Opponents		79	132	10	8 10	2	0	421
SCORING	TD	RU	PA	RT	PAT	FG	s	TP
Bironas	0	0	0	0	30/32	23/29	0	99
Brown	7	5	2	0			0	42
Bennett	4	0	4	0			0	24
Troupe	4	0	4	0			0	24
B. Jones	2	0	2	0			0	12
Kinney	2	0	2	0			0	12
Odom	2	0	0	2			0	12
Payton	2	2	0	0			0	12
Scaife	2	0	2	0			0	12
R. Williams	2	0	2	0			0	12
Fleming	1	0	1	0			0	6
Hill	1	0	0	1			0	6
P. Jones	1	0	0	1			0	6
Kassell	1	0	0	1			0	6
McNair	1	1	0	0			0	6
Roby	1	0	1	0			0	6
Wade LG	1	0	0	1			0	6
Reynolds	0	0	0	0			1	2
Titans	33	8	20	5	30/32	23/29	1	299
Opponents	51	12	33	6	48/49	21/27	0	421

2-Pt Conversions: Titans 0-1, Opponents 2-2

RUSHING	No	Yds	Avg	Lg	TD
Brown	224	851	3.8	38t	5
Henry	88	335	3.8	29	0
McNair	32	139	4.3	19	1
Payton	33	105	3.2	15	2
Mauck	7	39	5.6	12	0
Nash	6	32	5.3	8	0

PASSING	Att	Cmp	Pct	Yards	Yds/Att	TD	Int	Lg	Sk/Yds	Rating
McNair	476	292	61.3	3161	6.64	16	11	57	20/134	82.4
Volek	88	50	56.8	474	5.39	4	2	55t	9/45	77.6
Mauck	27	15	55.6	136	5.04	0	1	17	1/8	53.9
Hentrich	2	1	50.0	26	13.0	0	0	26	0/0	95.8
Bennett	1	0	0.0	0	0.0	0	0	0	0/0	39.6
P. Jones	0	0		0		0	0		1/13	
Titans	594	358	60.3	3797	6.39	20	14	57	31/200	80.3
Opponents	470	296	63.0	3462	7.37	33	9	63t	41/246	100.7

Roby	2	16	8.0	11	0
Bennett	1	3	3.0	3	Ō
Volek	1	3	3.0	3	0
B. Jones	1	1	1.0	1	0
Wade LG	i	i	1.0	i	Ö
Wade TM	1	1	1.0	1	0
Hentrich	1	'n	0.0	0	0
Titans	397	1525	3.8	38t	8
Opponents	449	1894	4.2	52	12
Opponents	443	1034	4.2	32	12
RECEIVING	No	Yds	Avg	Lg	TD
Bennett	58	738	12.7	55t	4
Kinney	55	543	9.9	27	2
Troupe	55	530	9.6	35	4
Scaife	37	273	7.4	19	
Brown	25	327	13.1	57	2 2 2
B. Jones	23	299	13.0	38t	2
Calico	22	191	8.7	18	0
R. Williams	21	299	14.2	50t	2
Roby	21	289	13.8	32	1
Wade LG	14	120	8.6	17	Ö
Wade TM	4	40	10.0	15	0
Henry	13	117	9.0	42	0
Fleming	10	69	6.9	18	1
Payton	6	30	5.0	9	0
Nash	3	14	4.7	7	0
Guenther	2	13	6.5	8	0
Nickey	1	26	26.0	26	0
Small	1	6	6.0	6	0
Roos	1	-7	-7.0	-7	0
Titans	358	3797	10.6	57	20
Opponents	296	3462	11.7	63t	33
Opponents	230	3402	11.7	031	33
INTERCEPTIONS	No	Yds	Avg	Lg	TD
Hill	3	88	29.3	52t	1
Bulluck	2	16	8.0	16	0
Kassell	1	21	21.0	21t	1
Woolfolk	1	3	3.0	3	0
T. Williams	1	1	1.0	1	0
Thompson	1	0	0.0	0	0_
Titans	9	129	14.3	52t	2
Opponents	14	293	20.9	85t	4

VVOOIIOIK			- 1	3	3.0		J	U
T. Williams			1	1	1.0		1	0
Thompson			1	0	0.0		0	0
Titans			9	129	14.3	52	2t	2
Opponents			14	293	20.9	85	5t	4
PUNTING	No	Yds	Avg	Net	тв	In	Lg	В
Hentrich	78	3371	43.2	37.8	14	21	59	0
Hennich	70	3311	43.2	31.0	14	Z I	00	- 0
Titans	78	3371	43.2	37.8	14	21	59	0

PUNT RETURNS	No	FC	Yds	Avg	Lg	TD
Wade LG	33	9	317	9.6	73t	1
P. Jones	29	8	272	9.4	52t	1
Thurman TM	9	5	31	3.4	11	0
B. Jones	5	0	75	15.0	32	0
Thompson	1	0	31	31.0	31	0
Ta. Williams	1	0	9	9.0	9	0
Titans	45	13	418	9.3	52t	1
Opponents	32	20	144	4.5	15	0
KICKOFF RETUR	NS	No	Yds	Avg	Lg	TD
KICKOFF RETUR P. Jones	NS	No 43	Yds 1127	Avg 26.2	Lg 85	TD 0
	NS					
P. Jones	INS	43	1127	26.2	85	0
P. Jones Roby	NS	43 22	1127 495	26.2 22.5	85 59	0
P. Jones Roby Payton	NS	43 22 2	1127 495 24	26.2 22.5 12.0	85 59 24	0 0 0
P. Jones Roby Payton Thurman TM	NS	43 22 2 2	1127 495 24 42	26.2 22.5 12.0 21.0	85 59 24 25	0 0 0 0

FIELD GOALS	1-19	20-29	30-39	40-49	50+
Bironas	0/0	10/10	6/7	5/7	2/5
Titans	0/0	10/10	6/7	5/7	2/5
Opponents	1/1	6/6	9/14	5/5	0/1

Bironas/Titans: (47N) (39G, 29G, 47G) (41G, 39G) (34G, 38N) (52G, 58N, 49G) (24G, 29G, 47G) (53G) (39G, 24G) (50N) () (35G, 41G, 21G, 22G) (51N, 24G) (46N, 23G, 21G) (38G)

(24G) () Opponents: (44G, 27G) (30G) (46G) (20G) (32G, 38G, 43G, 47G) (52N, 21G) (33G, 24G) (22G, 32G) (37G, 19G, 39N) (31G) (34N) () (30G, 37B, 31N) (36B) (25G) (46G, 38G)

Vanden Bosch 12.5, LaBoy 6.5, Bulluck 5, Long 3.5, Haynesworth 3, Starks 3, Sirmon 2.5, Odom 2, Schobel 1, Thompson 1, Clauss 0.5, Waddell 0.5 Titans 41, Opponents 31

TACKLES (Solo-Assists-Total)
Bulluck (106-44-150), Vanden Bosch (55-45-100), Sirmon (56-33-89), Kassell (56-33-89), Haynesworth (52-33-85), T. Williams

(65-18-83), Thompson (63-15-78), Starks (40-38-78), LaBoy
(36-28-64), P. Jones (43-10-53), Woolfolk (42-10-52), Odom
(28-22-50), Long (30-19-49), Hill (40-6-46), Clauss (13-17-30),
Boiman (13-15-28), Waddell (13-4-17), Reynolds (9-5-14),
Schobel (7-4-11), Beckham (9-1-10), Sandy (1-1-2), Spencer
(1-0-1), Nickey (1-0-1), Gardner (0-0-0), Fuller (0-0-0)

Team Totals: 779-401-1180

USUAL STARTING LINEUP

OFFENSE						
WR	Drew Bennett (83)					
LT	Brad Hopkins (72)					
LG	Zach Piller (69)					
С	Justin Hartwig (77)					
RG	Benji Olson (75)					

Michael Roos (71) Erron Kinney (88) RT TE WR Brandon Jones (81)

Troy Fleming (44)/Ben Troupe (84) Steve McNair (9) FB/TE QB

Chris Brown (29)

DEFENSE

Kyle Vanden Bosch (93)

LE LT Randy Starks (90) Albert Haynesworth (92) RT RE Antwan Odom (98) Peter Sirmon (59) Brad Kassell (55) LLB MLB RLB Keith Bulluck (53) LCB Reynaldo Hill (21) RCB Pacman Jones (32) SS Tank Williams (25) FS Lamont Thompson (28)

SPECIALISTS

Rob Bironas (2) Craig Hentrich (15)

Pro Bowl

All-Pro

GM: Floyd Reese; Head Coach: Jeff Fisher Asst. Coaches: Norm Chow (off. coord.), Jim Schwartz (def. coord.), George Henshaw (asst. head coach/ off.), Dave McGinnis (LB), Chuck Cecil (S/nickel), Marty Galbraith (ST asst.), Ned James (off. asst.), Craig Johnson (QB), Alan Lowry (ST), Mike Munchak (OL), Ray Sherman (WR), Sherman Smith (RB), Jim Washburn (DL), Steve Watterson (strength and conditioning), Everett Withers (DB)

AMERICAN FOO	TBALL C	ONFERE	NCE ST	ANDINGS			
AFC EAST	W	L	Т	Pct			
New England	10	6	0	.625			
Miami	9	7	0	.562			
Buffalo	5	11	0	.312			
N.Y. Jets	4	12	0	.250			
AFC NORTH	W	L	Т	Pct			
Cincinnati	11	5	0	.688			
* Pittsburgh	11	5	0	.688			
Baltimore	6	10	0	.375			
Cleveland	6	10	0	.375			
AFC SOUTH	W	Ĺ	Ť	Pct			
Indianapolis	14	2	0	.875			
* Jacksonville	12	4	0	.750			
Tennessee	4	12	0	.250			
Houston	2	14	0	.125			
AFC WEST	W	L	Ť	Pct			
Denver	13	3	0	.812			
Kansas City	10	6	0	.625			
San Diego	9	7	0	.562			
Oakland	4	12	0	.250			
NATIONAL FOOTBALL CONFERENCE STANDINGS							
NFC EAST	W	L	Т	Pct			
NFC EAST N.Y. Giants	W 11	L 5	T 0	Pct .688			
NFC EAST N.Y. Giants * Washington	W 11 10	L 5 6	T 0 0	Pct .688 .625			
NFC EAST N.Y. Giants * Washington Dallas	W 11 10 9	L 5 6 7	T 0 0 0	Pct .688 .625 .562			
NFC EAST N.Y. Giants * Washington Dallas Philadelphia	W 11 10 9 6	L 5 6 7 10	T 0 0 0	Pct .688 .625 .562 .375			
NFC EAST N.Y. Giants * Washington Dallas Philadelphia NFC NORTH	W 11 10 9 6 W	L 5 6 7 10 L	T 0 0 0 0 T	Pct .688 .625 .562 .375 Pct			
NFC EAST N.Y. Giants * Washington Dallas Philadelphia NFC NORTH Chicago	W 11 10 9 6 W 11	L 5 6 7 10 L 5	T 0 0 0 0 0 T 0	Pct .688 .625 .562 .375 Pct .688			
NFC EAST N.Y. Giants * Washington Dallas Philadelphia NFC NORTH Chicago Minnesota	W 11 10 9 6 W 11 9	L 5 6 7 10 L 5 7	T 0 0 0 0 T 0	Pct .688 .625 .562 .375 Pct .688			
NFC EAST N.Y. Giants * Washington Dallas Philadelphia NFC NORTH Chicago Minnesota Detroit	W 11 10 9 6 W 11 9	L 5 6 7 10 L 5 7	T 0 0 0 0 T 0 0	Pct .688 .625 .562 .375 Pct .688 .562			
NFC EAST N.Y. Giants * Washington Dallas Philiadelphia NFC NORTH Chicago Minnesota Detroit Green Bay	W 11 10 9 6 W 11 9 5	L 5 6 7 10 L 5 7 11	T 0 0 0 T 0 0 0 0 0 0 0 0 0 0 0 0 0 0 0	Pct .688 .625 .562 .375 Pct .688 .562 .312 .250			
NFC EAST N.Y. Glants * Washington Dallas Philadelphia NFC NORTH Chicago Minnesota Detroit Green Bay NFC SOUTH	W 11 10 9 6 W 11 9 5 4	L 5 6 7 10 L 5 7 11 12 L	T 0 0 0 T 0 0 T	Pct .688 .625 .562 .375 Pct .688 .562 .312 .250 Pct			
NFC EAST N.Y. Giants * Washington Dallas Philadelphia NFC NORTH Chicago Minnesota Detroit Green Bay NFC SOUTH Tampa Bay	W 11 10 9 6 W 11 9 5 4 W	L 5 6 7 10 L 5 7 11 12 L 5	T 0 0 0 T 0 T 0	Pct .688 .625 .562 .375 Pct .688 .562 .312 .250 Pct .688			
NFC EAST N.Y. Giants * Washington Dallas Philadelphia NFC NORTH Chicago Minnesota Detroit Green Bay NFC SOUTH Tampa Bay * Carolina	W 11 10 9 6 W 11 9 5 4 W 11 11	L 5 6 7 10 L 5 7 11 12 L 5 5	T 0 0 0 T 0 0 T 0 0 0 0	Pct .688 .625 .562 .375 Pct .688 .562 .312 .250 Pct .688 .688 .688			
NFC EAST N.Y. Giants * Washington Dallas Philadelphia NFC NORTH Chicago Minnesota Detroit Green Bay NFC SOUTH Tampa Bay * Carolina Atlanta	W 11 10 9 6 W 11 9 5 4 W 11 11 8	L 5 6 7 10 L 5 7 11 12 L 5 5 8	T 0 0 0 T 0 0 0 T 0 0 0 0 0 0 0 0 0 0 0	Pct .688 .625 .562 .375 Pct .688 .562 .312 .250 Pct .688 .688 .500			
NFC EAST N.Y. Glants * Washington Dallas Philadelphia NFC NORTH Chicago Minnesota Detroit Green Bay NFC SOUTH Tampa Bay * Carolina Atlanta New Orleans	W 11 10 9 6 W 11 9 5 4 W 11 11 8 3	L 5 6 7 10 L 5 7 11 12 L 5 5	T 0 0 0 0 T 0 0 0 0 0 0 0 0 0 0 0 0 0 0	Pct .688 .625 .562 .375 Pct .688 .562 .312 .250 Pct .688 .688 .688			
NFC EAST N.Y. Giants * Washington Dallas Philadelphia NFC NORTH Chicago Minnesota Detroit Green Bay NFC SOUTH Tampa Bay * Carolina Atlanta New Orleans NFC WEST	W 11 10 9 6 W 11 9 5 4 W 11 11 8 8 3 W	L 5 6 7 10 L 5 7 11 12 L 5 8 13 L	T 0 0 0 0 T 0 0 0 T 0 0 T T	Pct .688 .625 .562 .375 Pct .688 .562 .312 .250 Pct .688 .688 .608 .500 .188 Pct			
NFC EAST N.Y. Giants * Washington Dallas Philadelphia NFC NORTH Chicago Minnesota Detroit Green Bay NFC SOUTH Tampa Bay * Carolina Atlanta New Orleans NFC WEST Seattle	W 11 10 9 6 W 11 9 5 4 W 11 11 8 3 W 13	L 5 6 7 10 L 5 7 11 12 L 5 8 13 L 3	T 0 0 0 0 T 0 0 0 T 0 0 0 T 0 0 0 T 0 0 0 T 0 0 0 T 0 0 0 T 0 0 T	Pct .688 .625 .562 .375 Pct .688 .562 .312 .250 Pct .688 .500 .188 Pct			
NFC EAST N.Y. Giants * Washington Dallas Philadelphia NFC NORTH Chicago Minnesota Detroit Green Bay NFC SOUTH Tampa Bay * Carolina Atlanta New Orleans NFC WEST	W 11 10 9 6 W 11 9 5 4 W 11 11 8 3 W 13 6	L 5 6 7 10 L 5 7 11 12 L 5 8 13 L	T 0 0 0 0 T 0 0 0 0 T T 0 0 0 0 T T 0 0 0 0 0 T T 0 0 0 0 T T 0 0 0 0 T T 0 0 0 0 T T 0 0 0 0 T T 0 0 0 0 T T 0 0 0 0 T T 0 0 0 T T 0 0 0 T T 0 0 0 T T 0 0 0 T T 0 0 0 T T 0 0 0 T T 0 0 0 T T 0 0 0 T T 0 0 0 T T 0 0 0 T T 0 0 0 T T 0 0 0 T T 0 0 0 T T 0 0 T T 0 0 T T 0 0 T T 0 0 T T 0 0 T T 0 0 T T 0 0 T T 0 T	Pct .688 .625 .375 Pct .688 .562 .312 .250 Pct .688 .688 .688 .688 .688 .700 .188 Pct .812 .375			
NFC EAST N.Y. Giants * Washington Dallas Philadelphia NFC NORTH Chicago Minnesota Detroit Green Bay NFC SOUTH Tampa Bay * Carolina Atlanta New Orleans NFC WEST Seattle	W 11 10 9 6 W 11 9 5 4 W 11 11 8 3 W 13	L 5 6 7 10 L 5 7 11 12 L 5 8 13 L 3	T 0 0 0 0 T 0 0 0 T 0 0 0 T 0 0 0 T 0 0 0 T 0 0 0 T 0 0 0 T 0 0 T	Pct .688 .625 .562 .375 Pct .688 .562 .312 .250 Pct .688 .500 .188 Pct			

2004 SEASON (5-11 REGULAR SEASON, 0-0 PLAYOFFS) · 4TH PLACE AFC SOUTH

DATE	OPPONENT	SCORE	W/L	ATT
Sep. 11	at Miami	17-7	W	69,987
Sep.19	INDIANAPOLIS	17-31	L	68,932
Sep. 26	JACKSONVILLE	12-15	L	68,932
Oct. 3	at San Diego	17-38	L	54,006
Oct. 11	at Green Bay	48-27	W	70,420
Oct. 17	HOUSTON	10-20	L	68,932
Oct. 24	at Minnesota	3-20	L	64,108
Oct. 31	CINCINNATI	27-20	W	68,932
Nov. 7	BYE			
Nov. 14	CHICAGO	17-19*	L	68,932
Nov. 21	at Jacksonville	18-15	W	69,703
Nov. 28	at Houston	21-31	L	70,721
Dec. 5	at Indianapolis	24-51	L	57,278
Dec. 13	KANSAS CITY	38-49	L	68,932
Dec. 19	at Oakland	35-40	L	44,299
Dec. 25	DENVER	16-37	L	68,809
Jan. 2	DETROIT	24-19	W	68,809
* Overtime				

	TITANS	OPP
Total First Downs	308	318
Rushing	85	99
Passing	200	189
Penalty	23	30
3rd Down: Made/Att	74/217	62/186
3rd Down Pct.	34.1	33.3
4th Down: Made/Att	12/27	9/12
4th Down Pct.	44.4	75.0
Possession Avg.	31:40	28:20
Total Net Yards	5487	5724
Avg. Per Game	342.9	357.8
Total Plays	1053	977
Avg. Per Play	5.2	5.9
Net Yards Rushing	1871	1917
Avg. Per Game	116.9	119.8
Total Rushes	420	421
Avg. Per Play	4.5	4.6
Net Yards Passing	3616	3807
Avg. Per Game	226.0	237.9
Sacked/Yards Lost	44/317	32/220
Gross Yards	3933	4027
Att./Comp.	589/356	524/333
Completion Pct.	60.4	63.5
Had Intercepted	19	18
Punts/Average	79/42.9	74/43.6
Net Punting Avg.	79/38.2	74/38.8
Penalties/Yards	110/923	95/774
Fumbles/Ball Lost	33/12	22/12
Touchdowns	41	52
Rushing	12	18
Passing	27	29
Returns	2	5

BY PERIODS		1	2		3	4 01		PTS
Titans		106	111	4	9 7	8 ()	344
Opponents		76	117	9	9 14	5 2	2	439
SCORING	TD	RU	PA	RT	PAT	FG	S	TP
Anderson	0	0	0	0	37/37	17/22	0	88
Bennett	11	0	11	0			0	66
Mason	7	0	7	0			0	42
Brown	6	6	0	0			0	36
A. Smith	4	4	0	0			0	24
Kinney	3	0	3	0			0	18
Fleming	2	0	2	0			0	12
Meier	2	0	2	0			0	12
McNair	1	1	0	0			0	8
Berlin	1	0	1	0			0	6
Bulluck	1	0	0	1			0	6
Thompson	1	0	0	1			0	6
Troupe	1	0	1	0			0	6
Volek	1	1	0	0			0	6
Elling TM	0	0	0	0	2/2	1/2	0	5
Hentrich	0	0	0	0	0/0	1/3	0	3
Titans	41	12	27	2	39/39	19/27	0	344
Opponents	52	18	29	5	50/50	23/28	3	439

2-Pt Conversions: McNair, Titans 1-2, Opponents 1-2

RUSHING	No	Yds	Avg	Lg	TD
Brown	220	1067	4.9	52	6
A. Smith	137	509	3.7	43	4
McNair	23	128	5.6	23	1
Holcombe	17	62	3.6	20	0
Volek	11	50	4.5	14	1
Fleming	7	40	5.7	13	0
Bennett	1	12	12.0	12	0
Hentrich	1	8	8.0	8	0

(3-II KEUU	L	K DEA	ווטפו	, ט־ט	PLA	IULLƏI	4-1
Johnson			2	-2	-1.0	-1	0
Mason			1	-3	-3.0	-3	0
Titans			420	1871	4.5	52	12
Opponents			421	1917	4.6	55	18
Орронента			721	1317	4.0	55	10
RECEIVING			No	Yds	Avg	Lg	TD
Mason			96	1168	12.2	37t	7
Bennett			80	1247	15.6	48t	11
Troupe			33	329	10.0	33	1
Kinney			25	193	7.7	21	3
Meier			25	127	5.1	29	2
A. Smith			22	169	7.7	31	0
Berlin			20	278	13.9	31	1
Brown			20	147	7.4	21	0
Fleming			19	164	8.6	37	2
Holcombe			11	60	5.5	9	0
McAddley			2	38	19.0	36	0
Calico			2	13	6.5	9	0
Volek			1	0	0.0	0	Ö
Titans			356	3933	11.0	48t	27
Opponents			333	4027	12.1	62	29
Орроненто			000	4021		02	
INTERCEPTION	ONS		No	Yds	Avg	Lg	TD
Dyson			6	135	22.5	44	0
Thompson			4	77	19.3	37t	1
Bulluck			2	25	12.5	25	0
Woolfolk			1	25	25.0	25	0
Tank Williams			1	13	13.0	13	0
McGarrahan			1	11	11.0	11	0
Rolle			1	0	0.0	0	0
Waddell			1	0	0.0	0	0
Gardner			1	-1	-1.0	-1	0
Titans			18	285	15.8	44	1
Opponents			19	306	16.1	51t	2
PUNTING	No	Yds	Avg	Net	TB	In Lg	В
Hentrich	73	3117	42.7	38.0	8	20 64	0
Elling TM	6	272	45.3		1	1 58	0_
Titans	79	3389	42.9		9	21 64	0
Opponents	74	3223	43.6	38.8	9	24 66	0
PUNT RETUR	NS	No	FC	Yds	Avg	Lg	TD
Mason		24	12	93	3.9	13	0
Waddell		9	3	54	6.0	18	0
Berlin		7	1	26	3.7	13	0
Titans		40	16	173	4.3	20	0
Opponents		31	26	195	6.3	75t	1
KICKOFF RE	TURI	NS	No	Yds	Avg	Lg	TD
McAddley			38	849	22.3	45	0
Fleming			18	316	17.6	30	0
Waddell			17	342	20.1	33	0
Holcombe			3	26	8.7	14	0
Bennett			1	-8	-8.0	-8	0
Kinney			1	21	21.0	21	0
Schobel			1	12	12.0	12	0
Titane			70	1559	10.7	12	

Opponents	31	20	190	0.3	751	
KICKOFF RETU	JRNS	No	Yds	Avg	Lg	TD
McAddley		38	849	22.3	45	0
Fleming		18	316	17.6	30	0
Waddell		17	342	20.1	33	0
Holcombe		3	26	8.7	14	0
Bennett		1	-8	-8.0	-8	0
Kinney		1	21	21.0	21	0
Schobel		1	12	12.0	12	0
Titans		79	1558	19.7	45	0
Opponents		69	1389	20.1	35	0

FIELD GOALS	1-19	20-29	30-39	40-49	50+
Anderson	0/0	4/5	4/4	9/12	0/1
Hentrich	0/0	0/0	0/0	0/0	1/3
Elling TM	0/0	1/1	0/1	0/0	0/0
Titans	0/0	5/6	4/5	9/12	1/4
Opponents	0/0	12/12	5/7	3/6	3/3

Anderson: () (39G) (26G, 40G) (24G) (36G, 38G, 42B) (40G) (40G) (23G, 45G) (33G) (41G) () (45G, 43B) (50N, 27G) (41N) (44G, 43G) (40G, 27B)

(44G, 43G) (40G, 27B)

Hentrich: ()()()()()()()()(58N, 52B)()()()()()()(50G)()

Team: (33N, 22G) (39G) (26G, 40G) (24G) (36G, 38G, 42B) (40G) (40G) (23G, 45G) (58N, 33G, 52B) (41G)() (45G, 43B) (50N, 27G) (41N) (44G, 43G, 50G) (40G, 27B)

Opponents: (46N) (28G) () (31G) (39G, 53G) (21G, 50G) (29G, 29G) (28G, 50G) (39N, 29G) (35G, 48G, 44N) (29G, 41B) (47G, 20G, 37G) () (42G) (22G, 34N, 22G, 30G) (26G, 26G)

SACKS
Carter 6.0, Bulluck 5.0, Long 5.0, Starks 4.5, LaBoy 3.5, Hall 2.5, Odom 2.0, Haynesworth 1.0, Williams 1.0, Schulters 1.0,

Titans 32.0, Opponents 44.0

TACKLES (Solo-Assists-Total)
Bulluck (108-63-171), Kassell (83-45-128), Carter (40-42-82),
Hall (42-30-72), Thompson (56-7-63), Haynesworth (39-23-62), Starks (28-25-53), Williams (42-10-52), Long (31-17-48), Odom (21-22-43), Dyson (34-6-40), Woolfolk (35-5-40), LaBoy (18-16-34), Nickey (28-6-34), Waddell (29-2-31), McGarrahan

PASSING	Att	Cmp	Pct	Yards	Yds/Att	TD	Int	Lg	Sk/Yds	Rating
Volek	357	218	61.1	2486	6.96	18	10	48t	30/216	87.1
McNair	215	129	60.0	1343	6.25	8	9	37t	13/95	73.1
Johnson	12	6	50.0	68	5.67	0	0	33	1/6	67.4
Hentrich	4	2	50.0	10	2.50	0	0	6	0/0	56.3
Bennett	1	1	100.0	26	26.00	1	0	26t	0/0	158.3
Titans	589	356	60.4	3933	6.68	27	19	48t	44/317	82.1
Opponents	524	333	63.5	4027	7.69	29	18	62	32/220	91.2

(26-3-29), Rolle (24-2-26), Ena (15-10-25), Boiman (7-17-24), Clauss (9-8-17), Schobel (10-5-15), Calmus (11-4-15), Schulters (12-0-12), Gardner (9-1-10), Thomas (5-2-7), Reynolds (4-1-5), Beckham (5-0-5), Amato (3-1-4) Team Totals: 774-373-1,147

USUAL STARTING LINEUP

OFFER) <u>_</u>
WR	Derrick Mason (85)
LT	Brad Hopkins (72)
LG	Jacob Bell (60)
С	Justin Hartwig (77)
RG	Benji Olson (75)
RT	Fred Miller (71)
TE	Erron Kinney (88)
WR	Drew Bennett (83)
FB	Robert Holcombe (35)
QB	Steve McNair (9)/Billy Volek (7)
RB	Chris Brown (29)

DEFENSE

SPECIALISTS

Gary Anderson (1) Craig Hentrich (15)

Pro Bowl All-Pro

GM: Floyd Reese; Head Coach: Jeff Fisher Asst. Coaches: Mike Heimerdinger (off. coord.), Jim Schwartz (def. coord.), George Henshaw (asst. head coach/off.), Dave McGinnis (LB), Chuck Cecil (S/Nickel), Ned James (off. asst.), Craig Johnson (QB), Alan Lowry (ST), Mike Munchak (OL), Sherman Smith (RB), Steve Walters (WR), Jim Washburn (DL), Steve Watterson (strength & rehab.), Everett Withers (DB)

AMERICAN FOOT	BALL C	ONFERE	NCE ST	ANDINGS
AFC EAST	W	L	Т	Pct
New England	14	2	0	.875
* N.Y. Jets	10	6	0	.625
Buffalo	9	7	0	.562
Miami	4	12	0	.250
AFC NORTH	W	L	Т	Pct
Pittsburgh	15	1	0	.938
Baltimore	9	7	0	.562
Cincinnati	8	8	0	.500
Cleveland	4	12	0	.250
AFC SOUTH	W	L	Т	Pct
Indianapolis	12	4	0	.750
Jacksonville	9	7	0	.562
Houston	7	9	0	.438
Tennessee	5	11	0	.312
AFC WEST	W	L	T	Pct
San Diego	13	3	0	.812
* Denver	10	6	0	.625
Kansas City	7	9	0	.438
Oakland	5	11	0	.312
NATIONAL FOOT				
NATIONAL FOOT				
NFC EAST	W	L	Т	Pct
NFC EAST Philadelphia	W 13	L 3	T 0	Pct .812
NFC EAST Philadelphia N.Y. Giants	W 13 6	L 3 10	T 0 0	Pct .812 .375
NFC EAST Philadelphia N.Y. Giants Dallas	W 13 6 6	L 3 10 10	T 0 0 0	Pct .812 .375 .375
NFC EAST Philadelphia N.Y. Giants Dallas Washington	W 13 6	L 3 10	T 0 0	Pct .812 .375 .375 .375
NFC EAST Philadelphia N.Y. Giants Dallas Washington NFC NORTH	W 13 6 6	L 3 10 10	T 0 0 0	Pct .812 .375 .375 .375 Pct
NFC EAST Philadelphia N.Y. Giants Dallas Washington NFC NORTH Green Bay	W 13 6 6 6 W 10	L 3 10 10 10 L	T 0 0 0 0 T	Pct .812 .375 .375 .375 Pct .625
NFC EAST Philadelphia N.Y. Giants Dallas Washington NFC NORTH	W 13 6 6 6 W	L 3 10 10 10 L 6	T 0 0 0 0 T 0	Pct .812 .375 .375 .375 Pct
NFC EAST Philadelphia N.Y. Giants Dallas Washington NFC NORTH Green Bay * Minnesota Detroit	W 13 6 6 6 W 10 8	L 3 10 10 10 L 6 8	T 0 0 0 0 T 0	Pct .812 .375 .375 .375 Pct .625 .500
NFC EAST Philadelphia N.Y. Giants Dallas Washington NFC NORTH Green Bay * Minnesota Detroit Chicago	W 13 6 6 6 W 10 8 6	10 10 10 10 L 6 8	T 0 0 0 0 T 0 0	Pct .812 .375 .375 .375 Pct .625 .500 .375 .312
NFC EAST Philadelphia N.Y. Giants Dallas Washington NFC NORTH Green Bay * Minnesota Detroit	W 13 6 6 6 W 10 8 6 5	L 3 10 10 10 L 6 8 10	T 0 0 0 T 0 0 0 0 0 0 0 0 0 0 0 0 0 0 0	Pct .812 .375 .375 .375 Pct .625 .500 .375
NFC EAST Philadelphia N.Y. Giants Dallas Washington NFC NORTH Green Bay * Minnesota Detroit Chicago NFC SOUTH	W 13 6 6 6 8 10 8 6 5 W	L 3 10 10 10 L 6 8 10 11 L	T 0 0 0 T 0 0 T	Pct .812 .375 .375 .375 Pct .625 .500 .375 .312 Pct
NFC EAST Philadelphia N.Y. Giants Dallas Washington NFC NORTH Green Bay * Minnesota Detroit Chicago NFC SOUTH Atlanta	W 13 6 6 6 W 10 8 6 5 W	L 3 10 10 10 L 6 8 10 11 L 5	T 0 0 0 T 0 0 T 0	Pct .812 .375 .375 .375 Pct .625 .500 .375 .312 Pct .688 .500
NFC EAST Philadelphia N.Y. Giants Dallas Washington NFC NORTH Green Bay * Minnesota Detroit Chicago NFC SOUTH Atlanta New Orleans Carolina	W 13 6 6 W 10 8 6 5 W 11 8	L 3 10 10 10 L 6 8 10 11 L 5 8	T 0 0 0 T 0 0 T 0 0 0 0	Pct .812 .375 .375 .375 Pct .625 .500 .375 .312 Pct
NFC EAST Philadelphia N.Y. Giants Dallas Washington NFC NORTH Green Bay * Minnesota Detroit Chicago NFC SOUTH Atlanta New Orleans	W 13 6 6 6 W 10 8 6 5 W 11 8 7	L 3 10 10 10 L 6 8 10 11 L 5 8 9	T 0 0 0 0 T 0 0 0 T 0 0 0 0 0 0 0 0 0 0	Pct .812 .375 .375 .375 Pct .625 .500 .375 .312 Pct .688 .500 .438
NFC EAST Philadelphia N.Y. Giants Dallas Washington NFC NORTH Green Bay * Minnesota Detroit Chicago NFC SOUTH Atlanta New Orleans Carolina Tampa Bay	W 13 6 6 6 W 10 8 6 5 W 11 8 7 5	L 3 10 10 10 L 6 8 10 11 L 5 8 9 11	T 0 0 0 0 T 0 0 0 0 0 0 0 0 0 0 0 0 0 0	Pct .812 .375 .375 .375 .625 .500 .375 .312 Pct .688 .500 .438 .312
NFC EAST Philadelphia N.Y. Giants Dallas Washington NFC NORTH Green Bay * Minnesota Detroit Chicago NFC SOUTH Atlanta New Orleans Carolina Tampa Bay NFC WEST	W 13 6 6 6 W 10 8 6 5 W 11 8 7 5 W	L 3 10 10 10 L 6 8 10 L 5 8 9 11 L	T 0 0 0 0 T 0 0 0 0 T 0 0 T T	Pct .812 .375 .375 .375 Pct .625 .500 .375 .312 Pct .688 .500 .438 .312 Pct
NFC EAST Philadelphia N.Y. Giants Dallas Washington NFC NORTH Green Bay * Minnesota Detroit Chicago NFC SOUTH Atlanta New Orleans Carolina Tampa Bay NFC WEST Seattle	W 13 6 6 6 W 10 8 6 5 W 11 8 7 5 W 9	L 3 10 10 10 L 6 8 10 L 5 8 9 11 L 7	T 0 0 0 0 T 0 0 0 0 T 0 0 0 T 0 0 0 T 0 0 0 T 0 0 0 T 0 0 T 0 0 T	Pct .812 .375 .375 .375 .625 .500 .375 .312 Pct .688 .500 .438 .312 Pct
NFC EAST Philadelphia N.Y. Giants Dallas Washington NFC NORTH Green Bay * Minnesota Detroit Chicago NFC SOUTH Atlanta New Orleans Carolina Tampa Bay NFC WEST Seattle * St. Louis	W 13 6 6 6 W 10 8 6 5 W 11 8 7 5 W 9 8	L 3 10 10 10 L 6 8 10 11 L 5 8 9 11 L 7 8	T 0 0 0 0 T 0 0 0 T 0 0 0 T 0 0 0 0 T 0 0 0 0 T 0 0 0 0 T T 0 0 0 0 T T 0 0 0 0 T T 0 0 0 T T 0 0 0 T T 0 0 0 T T 0 0 0 T T 0 0 0 T T 0 0 0 T T 0 0 0 T T 0 0 0 T T 0 0 0 T T 0 0 0 T T 0 0 0 T T 0 0 T T 0 0 T T 0 0 T T 0 0 T T 0 0 T T 0 0 T T 0 0 T T 0 0 T T 0 0 T T 0 T	Pct .812 .375 .375 .375 .375 .500 .375 .500 .375 .500 .438 .500 .438 .312 Pct .562 .500

2003 SEASON (12-4 REGULAR SEASON, 1-1 PLAYOFFS) · 2ND PLACE AFC SOUTH

DATE	OPPONENT	SCORE	W/L	ATT
Sep. 7	OAKLAND	25-20	W	68,809
Sep.14	at Indianapolis	7-33	L	59,999
Sep. 21	NEW ORLEANS	27-12	W	68,809
Sep. 28	at Pittsburgh	30-13	W	63,244
Oct. 5	at New England	30-38	L	68,436
Oct. 12	HOUSTON	38-17	W	68,809
Oct. 19	at Carolina	37-17	W	72,851
Oct. 26	at Jacksonville	30-17	W	55,918
Nov. 2	BYE			
Nov. 9	MIAMI	31-7	W	68.809
Nov. 16	JACKSONVILLE	10-3	W	68,809
Nov. 23	at Atlanta	38-31	W	70,891
Dec.1	at NY Jets	17-24	L	77,710
Dec. 7	INDIANAPOLIS	27-29	L	68,809
Dec. 14	BUFFALO	28-26	W	68,809
Dec. 21	at Houston	27-24	W	70,758
Dec. 28	TAMPA BAY	33-13	W	68,809
Jan. 3	at Baltimore	20-17	W	69,452
Jan. 10	at New England	14-17	L	68,436
* Overtime	-			

	TITANS	OPP
Total First Downs	310	275
Rushing	84	79
Passing	211	167
Penalty	15	29
3rd Down: Made/Att	86/211	51/184
3rd Down Pct.	40.8	27.7
4th Down: Made/Att	6/14	11/18
4th Down Pct.	42.9	61.1
Possession Avg.	32:52	27:08
Total Net Yards	5501	4901
Avg. Per Game	343.8	306.3
Total Plays	1013	926
Avg. Per Play	5.4	5.3
Net Yards Rushing	1623	1295
Avg. Per Game	101.4	80.9
Total Rushes	486	342
Avg. Per Play	3.3	3.8
Net Yards Passing	3878	3606
Avg. Per Game	242.4	225.4
Sacked/Yards Lost	25/153	38/223
Gross Yards	4031	3829
Att./Comp.	502/315	546/332
Completion Pct.	62.7	60.8
Had Intercepted	9	21
Punts/Average	71/43.9	78/42.2
Net Punting Avg.	71/37.8	78/35.9
Penalties/Yards	110/887	96/793
Fumbles/Ball Lost	24/12	21/13
Touchdowns	48	35
Rushing	11	10
Passing	30	20
Returns	7	5

BY PERIODS Titans Opponents		1 103 52	120 75		3 2 13 5 12		r D D	PTS 435 324
SCORING	TD	RU	PA	RT	PAT	FG	s	TP
Anderson	0	0	0	0	42/42	27/31	0	123
Mason	8	0	8	0			0	48
McCareins	8	0	7	1			0	48
George	5	5	0	0			0	30
Calico	4	0	4	0			0	26
McNair	4	4	0	0			0	26
Bennett	4	0	4	0			0	24
Kinney	4	0	3	1			0	24
Holcombe	2	1	1	0			0	14
Hentrich	0	0	0	0	1/1	4/5	0	13
Dyson	2	0	0	2			0	12
Wycheck	2	0	2	0			0	12
Boiman	1	0	0	1			1	8
Berlin	1	0	1	0			0	6
Bulluck	1	0	0	1			0	6
Rolle	1	0	0	1			0	6
Volek	1	1	0	0			0	6
Nedney	0	0	0	0	0/1	1/1	0	3
Titans Opponents	48 35	11 10	30 20	7 5	43/44 34/34	32/37 26/30	1 0	435 324

2-Pt Conversions: Calico, McNa Titans 3-4, Opponents 0-1

RUSHING	No	Yds	Avg	Lg	TD
George	312	1031	3.3	27	5
Brown	56	221	3.9	28	0
Holcombe	63	201	3.2	21	1
McNair	38	138	3.6	23	4

				0	27	
0				0	14	
0	1.	/1	4/5	0	13	
2				0	12	
0				0	12	
1				1	8	
0				0	6	
1				0	6	
1				0	6	
0				0	6	
<u>0</u>	0.	/1	1/1	0	3	
					405	
7	43	/44	32/37	1	435	
7 5		/44 /34	32/37 26/30	0	324	
5		/34		-		
5 air, F	34	/34	26/30	0	324 TD	
5 air, F 10	34. Holcon	/34 mbe, Avg 3.3	26/30 L 3 2	0 g 7	324 TD 5	
5 air, F	34 . Holcon ds 31 21	/34 mbe, Avg 3.3 3.9	26/30 L 3 2 9 2	0	324 TD 5 0	
5 air, F 10 2 2	34. Holcor ds 31 21	/34 mbe, Avg 3.3	26/30 L 3 2 9 2 2 2	0 9 7 8 1	324 TD 5 0 1	
5 air, F 10 2 2	34 . Holcon ds 31 21	/34 mbe, Avg 3.3 3.9	26/30 L 3 2 9 2 2 2	0 9 7 8 1	324 TD 5 0	

McCareins			1	13	13.0	13	0
Mason			3	11	3.7	7	0
Calico			1	5	5.0	5	0
Volek			11	4	0.4	5	1
O'Donnell			1	-1	-1.0	-1	Ö
Titans			486	1623	3.3	28	11
Opponents				1295	3.8	42	10
RECEIVING			No	Yds	Avg	Lg	TD
Mason			95	1303	13.7	50t	8
McCareins			47	813	17.3	73	7
Kinney			41	381	9.3	28	3
Bennett			32	504	15.8	48	4
George			22	163	7.4	22	0
Holcombe			19	121	6.4	11	1
Calico			18	297	16.5	45	4
Wycheck			17	165	9.7	25	2
Meier			13	159	12.2	27	0
Brown			8	61	7.6	11	0
Berlin			1	50	50.0	50t	i i
McGarrahan			1	10	10.0	10	0
McNair			1	4	4.0	4	0
Titans			315	4031	12.8	73	30
Opponents			332	3829	11.5	86t	20
INTERCEPTION	ONS		No	Yds	Avg	Lg	TD
Rolle			6	141	23.5	52	0
Dyson			4	62	15.5	51t	2
Boiman			2	70	35.0	60t	1
Calmus			2	26	13.0	15	0
Bulluck			2	9	4.5	9	0
Tank Williams			2	Ō	0.0	Ō	Ō
Woolfolk			1	4	4.0	4	0
Beckham			1	0	0.0	0	0
Kearse			1	0	0.0	0	0
Titans			21	312	14.9	60t	3
Opponents			9	264	29.3	95t	3
PUNTING	No	Yds	Avg	Net	ТВ	In L	g B
Hentrich	71	3117	43.9	37.8	8	26 5	58 0
Titans	71	3117	43.9		8	26	58 0
Opponents	78	3290	42.2	35.9	3	24 (65 0
PUNT RETUR	NS	No	FC	Yds	Avg	Lg	TD
McCareins		29	17	330	11.4	58t	1
Mason		8	5	99	12.4	21	0
Titans		37	22	429	11.6	58t	1
Opponents		30	13	276	9.2	59t	1
KICKOFF RE	TURI	NS	No	Yds	Avg	Lg	TD
Schifino			35	703	20.1	39	0
McCareins			13	256	19.7	25	0
Massa			Ē	100	21.2	2.4	0

Mason	8	5	99	12.4	21	0
Titans	37	22	429	11.6	58t	1
Opponents	30	13	276	9.2	59t	1
KICKOFF RETU	JRNS	No	Yds	Avg	Lg	TD
Schifino		35	703	20.1	39	0
McCareins		13	256	19.7	25	0
Mason		5	106	21.2	34	0
Jackson		3	77	25.7	31	0
Berlin		4	73	18.3	25	0
Holcombe		4	38	9.5	20	0
Kinney		3	37	12.3	17	0
Meier		1	9	9.0	9	0
Titans		68	1299	19.1	39	0
Opponents		81	1521	18.8	71	0
FIELD GOALS		1-19	20-29	30-39	40-49	50+
Anderson		0/0	5/5	12/12	10/14	0/0
Hentrich		0/0	0/0	2/2	2/2	0/1

Hentrich	0/0	0/0	2/2	2/2	0/1
Nedney	0/0	0/0	0/0	0/0	1/1
Titans	0/0	5/5	14/14	12/16	1/2
Opponents	0/0	11/11	6/9	8/9	1/1
Anderson: () () (22G	43G)()	(136 16	32C N	37G /11G	:)

Anderson: () () (22G, 43G) () (43G, 46N, 33G, 37G, 41G) (33G) (40G, 32G, 34G) (43G, 43G, 33G) (35G) (33G, 48N) (44N, 22G) (35G) (40G, 40G) (29G, 39G, 41N) (41G, 26G)

(37G, 33G, 43G, 23G)

Hentrich: (49G, 34G, 33G) () () () ((48G) () () () () () ((52N) () () () ()

(40G) (27G) (21G, 35G, 36G, 23G, 26G) (27G, 32G) (49G) (27G, 33G)

Kearse 9.5, Carter 5.5, Smith 4.5, Thomas 4.0, Bulluck 3.0, Hall 3.0, Haynesworth 2.5, Boiman 1.5, Calmus 1.0, Long 1.0, McGarrahan 1.0, Schulters 1.0, Tank Williams 0.5, Titans 38.0, Opponents 25.0

TACKLES (Solo-Assists-Total)
Bulluck (110-61-171), Sirmon (76-65-141), Schulters (68-21-89),
Tank Williams (58-23-81), Carter (49-30-79), Smith (36-37-73), Kearse (40-27-67), Hall (42-24-66), Dyson (54-10-64), Calmus (34-27-61), Boiman (26-29-55), Haynesworth (25-24-49), Kassell

PASSING	Att	Cmp	Pct	Yards	Yds/Att	TD	Int	Lg	Sk/Yds	Rating
McNair	400	250	62.5	3215	8.04	24	7	73	19/108	100.4
Volek	69	44	63.8	545	7.90	4	1	50t	6/45	101.4
O'Donnell	27	18	66.7	232	8.59	2	1	34t	0/0	102.7
Hentrich	5	2	40.0	25	5.00	0	0	15	0/0	56.3
Bennett	1	1	100.0	14	14.00	0	0	14	0/0	118.8
Titans	502	315	62.7	4031	8.03	30	9	73	25/153	100.3
Opponents	546	332	60.8	3829	7.01	20	21	86t	38/223	78.2

(23-18-41), Rolle (23-6-29), McGarrahan (20-7-27), Thomas (16-11-27), Atkins (11-9-20), Woolfolk (15-4-19), Beckham (16-1-17), Thompson (5-2-7), Echols (3-1-4), Long (2-0-2), Wells (1-0-1),

Kramer (0-0-0), Nickey (0-0-0) Team Totals: 753-437-1,190

USUAL STARTING LINEUP

OFFENSE						
WR	Derrick Mason (85)					
TE	Erron Kinney (88)					
LT	Brad Hopkins (72)					
LG	Zach Piller (69)					
С	Justin Hartwig (77)					
RG	Benji Olson (75)					
RT	Fred Miller (71)					
TE	Frank Wycheck (89)					
WR	Drew Bennett (83)					
WR	Justin McCareins (86)					
QB	Steve McNair (9)					

DEFENSE

Kevin Carter (93) LE ΙT Robaire Smith (98) Albert Haynesworth (92) RT Jevon Kearse (90) LLB Peter Sirmon (59) Rocky Calmus (54) MLB RLB Keith Bulluck (53) Andre Dyson (22) Samari Rolle (21) LCB RCB SS Tank Williams (25) FS Lance Schulters (31)

Eddie George (27)

SPECIALISTS

Gary Anderson (1) Craig Hentrich (15)

NFL Co-MVP: Steve McNair Pro Bowl All-Pro

GM: Floyd Reese; Head Coach: Jeff Fisher Asst. Coaches: Mike Heimerdinger (off. coord.), Jim Schwartz (def. coord.), George Henshaw (asst. head coach/ off.), Gunther Cunningham (asst. head coach defense/LB), Chuck Cecil (def. asst.), Ned James (off. asst.), Craig Johnson (QB), Alan Lowry (ST), Mike Munchak (OL), Sherman Smith (RB), Steve Walters (WR), Jim Washburn (DL), Steve Watterson (strength & rehab.), Everett Withers (DB)

AMERICAN FOOT	BALL C	ONFERE	NCE ST	ANDINGS		
AFC EAST	W	L	Т	Pct		
New England	14	2	0	.875		
Miami	10	6	0	.625		
Buffalo	6	10	0	.375		
N.Y. Jets	6	10	0	.375		
AFC NORTH	w	Ĺ	Ť	Pct		
Baltimore	10	6	0	.625		
Cincinnati	8	8	0	.500		
Pittsburgh	6	10	0	.375		
Cleveland	5	11	0	.312		
AFC SOUTH	w	Ë	Ť	Pct		
Indianapolis	12	4	0	.750		
* Tennessee	12	4	0	.750		
Jacksonville	5	11	0	.312		
Houston	5	11	0	.312		
AFC WEST	w	i'	Ť	Pct		
	13	3	0	.812		
Kansas City	10	3 6	0	.625		
* Denver	4	12	0			
Oakland			•	.250		
San Diego	4	12	0	.250		
NATIONAL FOOTI	BALL C	ONFERE	NCE ST	ANDINGS		
NFC EAST	W	L	T	Pct		
Philadelphia	12	4	0	.750		
* Dallas	10	6	0	.625		
Washington	5	11	0	.312		
N.Y. Giants	4	12	0	.250		
NFC NORTH	w	L	Ť	Pct		
Green Bav	10	6	0	.625		
Minnesota	9	7	0	.562		
	7	-	-	.438		
Chicago	-	9	0			
Detroit	5	11	0	.312		
NFC SOUTH	W	Ĺ	T	Pct		
Carolina	11	5	0	.688		
New Orleans	8	8	0	.500		
Tampa Bay	7	9	0	.438		
Atlanta	5	11	0	.312		
NFC WEST	W	L	Т	Pct		
St. Louis	12	4	0	.750		
* Seattle	10	6	0	.625		
San Francisco	7	9	0	.438		
Arizona	4	12	0	.250		
* Wild Card for Playoffs						

2002 SEASON (II-5 REGULAR SEASON, I-I PLAYOFFS) · IST PLACE AFC SOUTH

DATE	OPPONENT	SCORE	W/L	ATT
Sep. 8	PHILADELPHIA	27-24	W	68,804
Sep. 15	at Dallas	13-21	L	62,527
Sep. 22	CLEVELAND	28-31*	L	68,804
Sep. 29	at Oakland	25-52	L	58,719
Oct. 6	WASHINGTON	14-31	L	68,804
Oct. 13	JACKSONVILLE	23-14	W	68,804
Oct. 20	BYE			
Oct. 27	at Cincinnati	30-24	W	52,822
Nov. 3	at Indianapolis	23-15	W	56,752
Nov. 10	HOUSTON	17-10	W	68,804
Nov. 17	PITTSBURGH	31-23	W	68,804
Nov. 24	at Baltimore	12-13	L	69,365
Dec. 1	at N.Y. Giants	32-29*	W	78,640
Dec. 8	INDIANAPOLIS	27-17	W	68,804
Dec. 16	NEW ENGLAND	24-7	W	68,809
Dec. 22	at Jacksonville	28-10	W	51,033
Dec. 29	at Houston	13-3	W	70,694
Jan. 11	PITTSBURGH	34-31*	W	68,809
Jan. 19	at Oakland	24-41	L	62,544
* Overtime				

	TITANS	OPP
Total First Downs	312	297
Rushing	112	75
Passing	182	197
Penalty	18	25
3rd Down: Made/Att	94/216	76/202
3rd Down Pct.	43.5	37.6
4th Down: Made/Att	9/16	9/18
4th Down Pct.	56.3	50.0
Possession Avg.	32:47	27:13
Total Net Yards	5272	4964
Avg. Per Game	329.5	310.3
Total Plays	1032	974
Avg. Per Play	5.1	5.1
Net Yards Rushing	1952	1424
Avg. Per Game	122.0	89.0
Total Rushes	511	372
Avg. Per Play	3.8	3.8
Net Yards Passing	3320	3540
Avg. Per Game	207.5	221.3
Sacked/Yards Lost	21/121	40/213
Gross Yards	3441	3753
Att./Comp.	500/306	562/339
Completion Pct.	61.2	60.3
Had Intercepted	15	18
Punts/Average	66/41.3	77/41.6
Net Punting Avg.	66/33.9	77/36.2
Penalties/Yards	112/891	99/853
Fumbles/Ball Lost	20/10	22/11
Touchdowns	42	40
Rushing	16	7
Passing	22	27
Returns	4	6

Titans		76	127	6	7 9	4	3	367
Opponents		72	71	6	8 11	0	3	324
SCORING	TD	RU	PA	RT	PAT	FG	s	TP
Nedney	0	0	0	0	36/36	25/31	0	111
George	14	12	2	0			0	86
Mason	5	0	5	0			0	30
K. Dyson	4	0	4	0			0	24
Simon	4	1	3	0			0	24
McNair	3	3	0	0			0	20
Bennett	2	0	2	0			0	12
McCareins	2	0	2	0			0	12
Wycheck	2	0	2	0			0	12
Bulluck	1	0	0	1			0	6
Coady	1	0	0	1			0	6
A. Dyson	1	0	0	1			0	6
Green	1	0	1	0			0	6
Meier	1	0	1	0			0	6
Sirmon	1	0	0	1			0	6
Titans	42	16	22	4	36/36	25/31	0	367
Opponents	40	7	27	6	36/36	14/21	0	324

1 2 3 4 OT PTS

BY PERIODS

2-Pt Conversions: George, McNair, Titans 2-6, Opponents 3-4

RUSHING	No	Yds	Avg	Lg	TD
George	343	1165	3.4	35	12
McNair	82	440	5.4	26	3
Holcombe	47	242	5.1	39	0
Green	21	71	3.4	12	0
McCareins	2	18	9.0	16	0
Simon	9	18	2.0	13	1
Hentrich	1	5	5.0	5	0

Henuich		1 3	5.0	J	0					
PASSING	Att	Cmp	Pct	Yards	Yds/Att	TD	Int	Lg	Sk/Yds	Rating
McNair	492	301	61.2	3387	6.88	22	15	55	21/121	84.0
O'Donnell	5	3	60.0	24	4.80	0	0	0	0/0	72.1
Wycheck	2	1	50.0	13	6.50	0	0	13	0/0	70.8
Hentrich	1	1	100.0	17	17.0	0	0	17	0/0	118.8
Titans	500	306	61.2	3441	6.88	22	15	55	21/121	83.9
Opponents	562	339	60.3	3753	6.68	27	18	75	40/213	82.8

				<u> </u>				
Comella			1	0	0.0	()	0
O'Donnell			3	-3	-1.0	-1		0
K. Dyson			2	-4	-2.0	5		0
Titans				1952	3.8	39		16
Opponents				1424	3.8	42		7
оррононко					0.0			•
RECEIVING			No	Yds	Avg	Lg	ı	TD
Mason			79	1012	12.8	40)	5
K. Dyson			41	460	11.2	40)	4
Wycheck			40	346	8.7	19)	2
George			36	255	7.1	14	t	2
Bennett			33	478	14.5	53	3	2
McCareins			19	301	15.8	55		2
Simon			16	167	10.4	42	t	3
Kinney			13	173	13.3	31		0
Holcombe			10	91	9.1	18	3	0
Comella			10	70	7.0	17	7	0
Green			7	57	8.1	21		1
Meier			1	17	17.0	17	t	1
Berlin			1	14	14.0	14	ļ	0
Titans			306	3441	11.2	55	;	22
Opponents		;	339	3753	11.1	75	5	27
INTERCEPTION	ONS		No	Yds	Avg	Lg		TD
Schulters			6	56	9.3	28		0
Sirmon			3	88	29.3	32	t	1
A. Dyson			3	27	9.0	16	t	1
Rolle			2	0	0.0)	0
Coady			1	24	24.0	24	t	1
Bulluck			1	5	5.0	5	5	0
Williams			1	0	0.0	C)	0
Mitchell			1	-2	-2.0	-2	2	0
Titans			18	198	11.0	321		3
Opponents			15	179	11.9	821	t	2
PUNTING	No	Yds	Avg	Net	тв	In	Lg	В
Hentrich	65	2725	41.9	33.9	5	28	<u>-9</u>	1
Titans	66	2725	41.3	33.9	5	28	56	1
Opponents	77	3202	41.6	36.2	10	22	61	i
Opponents	• • •	3202	71.0	30.2			٠.	•

IIIaiia	00	2120	71.0	00.0		20	50	
Opponents	77	3202	41.6	36.2	10	22	61	1
PUNT RETUR	RNS	No	FC	Yds	Avg	Lg		TD
Simon		13	6	113	8.7	30		0
Mason		9	12	60	6.7	21		0
McCareins		6	4	44	7.3	16		0
Titans		28	22	217	7.8	30		0
Opponents		28	19	390	13.9	83t		3
KICKOFF RE	TUR	NS	No	Yds	Avg	Lg		TD
Simon			20	371	18.6	29		0
Berlin			13	260	20.0	32		0
McCareins			13	300	23.1	48		0
Kinney			3	41	13.7	25		0
Green			1	10	10.0	10		0
Titans			50	982	19.6	48		0
0			74	4400	20.0	E 4		•

Opponents	74	1482	20.0	54	0
FIELD GOALS	1-19	20-29	30-39	40-49	50+
Nedney	0/0	9/9	10/12	5/8	1/2
Titans	0/0	9/9	10/12	5/8	1/2
Opponents	1/2	3/3	5/7	4/6	1/3

Nedney: (33G, 47G) (37G, 53G) () () () (40G, 26G, 33G, 32N) (33G, 28G, 46G) (28G, 34G, 39G) (49N, 24G) (39N, 43G) (32G, 37G, 40G, 21G) (54N, 38G) (35G, 29G) (45N, 28G) (46N) (28G,

Opponents: (3OG) () (52N, 33G) (28G) (31G) () (44G) (46N) (51G) (31N, 37N) (26G, 43G) (38G, 36G, 19G) (44G, 44N) () (24G) (50N, 19N, 42G)

SACKS

Carter 10.0, C. Hall 8.0, Ford 3.5, Smith 2.5, Kearse 2.0, Schulters 2.0, Sirmon 2.0, Thornton 2.0, Williams 2.0, Bulluck 1.0, A. Dyson 1.0, Godfrey 1.0, Haynesworth 1.0, J. Thomas 1.0

Titans 40.0, Opponents 21.0

TACKLES (Solo-Assists-Total)

Bulluck (116-64-180), Sirmon (83-47-130), Schulters (75-19-94), Smith (41-32-73), Carter (42-29-71), Hall (43-27-70), Williams (55-14-69), A. Dyson (54-7-61), Haynesworth (31-24-55), Mitchell (40-11-51), Ford (24-21-45), Rolle (37-7-44), Godfrey (27-17-44), Thornton (21-23-44), Chamberlin (14-13-27), Echols (13-6-19), Thomas (11-5-16), Calmus (9-4-13), Aldridge (8-5-13), Coady (10-2-12), Kearse (6-5-11), Morris (7-2-9), Boiman (1-5-6), Beckham (1-0-1), Kassell (0-1-1) Team Totals: 769-390-1159

USUAL STARTING LINEUP

OFFENSE

Derrick Mason (85) WR Erron Kinney (88)/Greg Comella (33) TE/FB

Brad Hopkins (72) Zach Piller (69) Gennaro DiNapoli (64) LG C RG Benji Olson (75)

RT Fred Miller (71) TE Frank Wycheck (89) WR Kevin Dyson (87) Steve McNair (9) RB Eddie George (27)

DEFENSE

Kevin Carter (93) IT John Thornton (78) Henry Ford (92) RT RE Carlos Hall (97) LLB Peter Sirmon (59) MLB Randall Godfrey (56) Keith Bulluck (53) RLB Andre Dyson (22) LCB RCB Samari Rolle (21)

Tank Williams (25)

Lance Schulters (31) FS **SPECIALISTS**

Joe Nedney (6) Craig Hentrich (15)

Pro Bowl All-Pro

SS

GM: Floyd Reese; Head Coach: Jeff Fisher Asst. Coaches: Mike Heimerdinger (off. coord.), Jim Schwartz (def. coord.), George Henshaw (asst. head coach/off.), Gunther Cunningham (asst. head coach defense/LB), Chuck Cecil (def. asst.), Ned James (off. asst.), Craig Johnson (QB), Alan Lowry (ST), Mike Munchak (OL), Sherman Smith (RB), Steve Walters (WR), Jim Washburn (DL), Steve Watterson (strength & rehab.), Everett Withers

AMERICAN FOOTBALL CONFERENCE STANDINGS

AFC EAST	w		т	Pct
N.Y. Jets	9	7	0	.562
New England	9	7	0	.562
Miami	9	7	0	.562
Buffalo	8	8	Ō	.500
AFC NORTH	W	Ĺ	Т	Pct
Pittsburgh	10	5	1	.656
* Cleveland	9	7	0	.562
Baltimore	7	9	0	.438
Cincinnati	2	14	0	.125
AFC SOUTH	W	L	Т	Pct
Tennessee	11	5	0	.688
* Indianapolis	10	6	0	.625
Jacksonville	6	10	0	.375
Houston	4	12	0	.250
AFC WEST	W	L	Т	Pct
Oakland	11	5	0	.688
Denver	9	7	0	.562
San Diego	8	8	0	.500
Kansas City	8	8	0	.500

NATIONAL FOOTBALL CONFERENCE STANDINGS

NFC EAST	w		т	Pct
Philadelphia	12	4	0	.750
* N.Y. Giants	10	6	0	.625
	7	-	-	
Washington		9	0	.438
Dallas	5	11	0	.312
NFC NORTH	W	L	Т	Pct
Green Bay	12	4	0	.750
Minnesota	6	10	0	.375
Chicago	4	12	0	.250
Detroit	3	13	0	.188
NFC SOUTH	W	L	Т	Pct
Tampa Bay	12	4	0	.750
* Atlanta	9	6	1	.594
New Orleans	9	7	0	.562
Carolina	7	9	0	.438
NFC WEST	W	L	Т	Pct
San Francisco	10	6	0	.625
St. Louis	7	9	0	.438
Seattle	7	9	0	.438
Arizona	5	11	0	.312

2001 SEASON (7-9 REGULAR SEASON, 0-0 PLAYOFFS) · 3RD PLACE AFC CENTRAL (TIED)

DATE	OPPONENT	SCORE	W/L	ATT
Sep. 9	MIAMI	23-31	L	68,798
Sep. 23	at Jacksonville	6-13	L	65,994
Sep. 30	BYE			
Oct. 7	at Baltimore	7-26	L	69,494
Oct. 14	TAMPA BAY	31-28*	W	68,798
Oct. 21	at Detroit	27-24	W	76,940
Oct. 29	at Pittsburgh	7-34	L	63,763
Nov. 4	JACKSONVILLE	28-24	W	68,798
Nov. 12	BALTIMORE	10-16	L	68,798
Nov. 18	at Cincinnati	20-7	W	63,865
Nov. 25	PITTSBURGH	24-34	L	68,801
Dec. 2	at Cleveland	31-15	W	72,818
Dec. 9	at Minnesota	24-42	L	64,271
Dec.16	GREEN BAY	26-20	W	68,804
Dec. 22	at Oakland	13-10	W	61,934
Dec. 30	CLEVELAND	38-41	L	68,798
Jan. 6	CINCINNATI	21-23	L	68,798
* Overtime				

	TITANS	OPP
Total First Downs	288	300
Rushing	87	79
Passing	179	192
Penalty	22	29
3rd Down: Made/Att	98/233	74/212
3rd Down Pct.	42.1	34.9
4th Down: Made/Att	2/15	7/14
4th Down Pct.	13.3	50.0
Possession Avg.	31:29	28:31
Total Net Yards	5352	5515
Avg. Per Game	334.5	344.7
Total Plays	1026	996
Avg. Per Play	5.2	5.5
Net Yards Rushing	1794	1431
Avg. Per Game	112.1	89.4
Total Rushes	468	405
Avg. Per Play	3.8	3.5
Net Yards Passing	3558	4084
Avg. Per Game	222.4	255.3
Sacked/Yards Lost	43/309	32/175
Gross Yards	3867	4259
Att./Comp.	515/307	559/328
Completion Pct.	59.6	58.7
Had Intercepted	17	13
Punts/Average	85/42.0	82/41.3
Net Punting Avg.	85/37.0	82/35.7
Penalties/Yards	119/1025	88/832
Fumbles/Ball Lost	18/11	21/11
Touchdowns	39	46
Rushing	12	17
Passing	23	27
Returns	4	2

Opponents		61	127	- /-	4 12	6 (J	388
SCORING	TD	RU	PA	RT	PAT	FG	s	TP
Nedney	0	0	0	0	34/35	20/28	0	94
Mason	10	0	9	1			0	62
K.Dyson	7	0	7	0			0	44
George	5	5	0	0			0	30
McNair	5	5	0	0			0	30
Wycheck	4	0	4	0			0	24
Green	2	1	1	0			0	12
Mitchell	2	0	0	2			0	12
Bennett	1	0	1	0			0	8
Hicks	1	1	0	0			0	6
Kinney	1	0	1	0			0	6
Myers	1	0	0	1			0	6
Fisk	0	0	0	0			1	2
Titans	38	12	23	4	34/35	20/28	1	336
Opponents	46	17	27	2	44/44	22/29	0	388

2-Pt Conversions: Mason, K. Dyson, Bennett, Titans 3-4, Opponents 1-2

84

73

90

86

336

BY PERIODS Titans

RUSHING	No	Yds	Avg	Lg	TD
George	315	939	3.0	27	5
McNair	75	414	5.5	24	5
Hicks	56	341	6.1	51	1
Green	15	71	4.7	21	1
O'Donnell	6	28	4.7	15	0
Wycheck	1	1	1.0	1	0
Titans	468	1794	3.8	51	12
Opponents	405	1431	3.5	48t	17

RECEIVING			No	Yds	Avg	L	g	TD
Mason			73	1128	15.5	71	t	9
Wycheck			60	672	11.2	3	0	4
K.Dyson			54	825	15.3	68	3t	7
George			37	279	7.5	2	5	0
Kinney			25	263	10.5	2	4	1
Bennett			24	329	13.7	5	0	1
Green			12	64	5.3	1	0	1
Sanders			5	74	14.8	2	2	0
Hicks			5	22	4.4		9	0
McCareins			3	88	29.3	3	6	0
Meier			3	31	10.3	1	8	0
Natkin			2	42	21.0	2	7	0
Berlin				28	14.0	1	9	0
Coleman			1	19	19.0	1	9	0
Ours			1	3	3.0		3	0
Titans			307	3867	12.6	71	t	23
Opponents			328	4259	13.0	7	8	27
INTERCEPTI	ONS		No	Yds	Avg	L	q	TD
A. Dyson			3	36	12.0	3	6	0
Rolle			3	3	1.0		3	0
Bulluck			2	21	10.5	2	1	0
Robinson			2	13	6.5	1	3	0
Godfrey			1	5	5.0		5	0
Booker			1	0	0.0		0	0
Favors			1	0	0.0		0	0
Titans			13	78	6.0	3	6	0
Opponents			17	163	9.6	45	it	2
PUNTING	No	Yds	Avg	Net	тв	In	Lg	В
Hentrich	85	3567	42.0	37.0	8	28	70	0
Titans	85	3567	42.0	37.0	8	28	70	0
Opponents	82	3388	41.3	35.7	9	25	58	1

PUNT RETURNS	No	FC	Yds	Avg	Lg	טו
Mason	20	19	128	6.4	20	0
J.Walker	14	4	125	8.9	36	0
McCareins	2	0	29	14.5	18	0
Titans	36	23	282	7.8	36	0
Opponents	36	20	264	7.3	31	0
KICKOFF RETUR	NS	No	Yds	Avg	Lg	TD
Mason		34	748	22.0	101t	1
Berlin		13	253	19.5	32	0
Coleman		11	251	22.8	34	0
McCareins		4	70	17.5	21	0
J. Walker		3	33	11.0	19	0
Green		2	20	10.0	12	0
Bennett		1	11	11.0	11	0
Kinney		1	13	13.0	13	0
Long		1	10	10.0	10	0
Rolle		1	3	3.0	3	0
Titans		71	1413	19.9	101t	1
Opponents		57	1418	24.9	81	0

Nedney: (51G) (47N, 22G,43G) (46N) (44G, 45G, 47N,49G)
(38G, 4G, 30G, 46G) (48N) (51N, 46G) (48N, 27G) (41G, 37G)
(49G) (29G) (37G) (44N, 24G) (22G, 21G) (31G) ()
Opponents: (37G) (35G,37N,39G) (26G,25G) () (40B, 23G)
(48N,42G, 27G) (38G) (31G,33G30G) () (39G),47N37G) () ()
(33G,54G) (40N,35G,33N,42N) (30G,44G) (30G,33G, 34G)

0/0

6/6

8/15

8/15

5/5

1/2

1/2

1/1

SACKS

FIELD GOALS

Nedney Titans

Opponents

Kearse 10.0, Evans 5.5, Fisk 2.5, Carter 2.0, Rolle 2.0, Smith 2.0, Favors 1.5, Morris 1.5, Bulluck 1..0, Chamberlin 1.0, Ford 1.0, Godfrey 1.0, Robinson 1.0

Titans 32.0, Opponents 43.0

DUNT DETUDNE No

TACKLES (Solo-Assists-Total)
Godfrey (79-32-111), Robinson (58-43-101) Phenix (63-24-87), Evans (53-24-77), Fisk (38-30-68), Kearse (39-25-64), Bulluck (35-29-64), Carter (39-22-61), Favors (34-27-61), A. Dyson (52-6-58), Rolle (52-4-56), Morris (34-12-46), Ford (24-20-44), Jenkins (12-3-15), Porter (26-5-31), Bishop (22-5-27), Mitchell (22-3-25), Salave'a (6-12-18), J. Walker (8-9-17), Smith (8-8-16). Chamberlin (12-3-15), Booker (6-2-8), Myers (2-2-4), Thomas (2-1-3), Green (1-0-1)

Team Totals: 751-352-1103

PASSING	Att	Cmp	Pct	Yards	Yds/Att	TD	Int	Lg	Sk/Yds	Rating
McNair	431	264	61.3	3350	7.77	21	12	71t	37/251	90.2
O'Donnell	76	42	55.3	496	6.53	2	2	35t	6/58	73.1
Volek	3	0	0.0	0	0.00	0	0	0	0/0	39.6
Green	2	0	0.0	0	0.00	0	2	0	0/0	0.0
Hentrich	2	0	0.0	0	0.00	0	1	0	0/0	0
Wycheck	1	1	100.0	21	21.00	0	0	21	0/0	118.8
Titans	515	307	59.6	3867	7.51	23	17	71t	43/309	84.2
Opponents	559	328	58.7	4259	7.62	27	13	78	32/175	89.1

USUAL STARTING LINEUP

OFFENSE

Derrick Mason (85) WR Erron Kinney (88) TE/FB Brad Hopkins (72) Zach Piller (69)
Bruce Matthews (74) LG С RG Benji Olson (75) RT Fred Miller (71) TE Frank Wycheck (89) WR Kevin Dyson (87) Steve McNair (9) RB Eddie George (27)

DEFENSE

Kevin Carter (93) Josh Evans (91) Jason Fisk (97) IT RT RE Jevon Kearse (90) LLB Greg Favors (51) MLB Randall Godfrey (56) Eddie Robinson (55) RLB Andre Dyson (22) RCB Samari Rolle (21) SS Aric Morris (28) Perry Phenix (35) FS

SPECIALISTS

Joe Nedney (6) Craig Hentrich (15)

Pro Bowl All-Pro

GM: Floyd Reese; Head Coach: Jeff Fisher Asst. Coaches: Mike Heimerdinger (off. coord.), Jim Schwartz (def. coord.), George Henshaw (asst. head coach/off.), Gunther Cunningham (asst. head coach defense/LB), Chuck Cecil (def. asst.), Craig Johnson (off. asst.), Alan Lowry (ST), Mike Munchak (OL), Sherman Smith (RB), Steve Walters (WR), Jim Washburn (DL), Steve Watterson (strength & rehab.), Everett Withers (DB)

AMERICAN FOOTBALL CONFERENCE STANDINGS

AFC EAST	w	L	Т	Pct
New England	11	5	0	.688
* Miami	11	5	0	.688
* N.Y. Jets	10	6	0	.625
Indianapolis	6	10	0	.375
Buffalo	3	13	0	.188
AFC CENTRAL	W	L	Т	Pct
Pittsburgh	13	3	0	.812
* Baltimore	10	6	0	.625
Cleveland	7	9	0	.438
Tennessee	7	9	0	.438
Jacksonville	6	10	0	.375
Cincinnati	6	10	0	.375
AFC WEST	W	L	Т	Pct
Oakland	10	6	0	.625
Seattle	9	7	0	.562
Denver	8	8	0	.500
Kansas City	6	10	0	.375
San Diego	5	11	0	.312

NATIONAL FOOTBALL CONFERENCE STANDINGS

NFC EAST	W	L	Т	Pct
Philadelphia	11	5	0	.688
Washington	8	8	0	.500
N.Y. Giants	7	9	0	.438
Arizona	7	9	0	.438
Dallas	5	11	0	.312
NFC CENTRAL	W	L	Т	Pct
Chicago	13	3	0	.812
* Green Bay	12	4	0	.750
* Tampa Bay	9	7	0	.562
Minnesota	5	11	0	.312
Detroit	2	14	0	.125
NFC WEST	W	L	Т	Pct
St. Louis	14	2	0	.875
 * San Francisco 	12	4	0	.750
New Orleans	7	9	0	.438
Atlanta	7	9	0	.438

15

0

.062

* Wild Card for Playoffs

Carolina

2000 SEASON (13-3 REGULAR SEASON, O-1 PLAYOFFS) · IST PLACE AFC CENTRAL

DATE	OPPONENT	SCORE	W/L	ATT
Sep. 3	at Buffalo	13-16	L	77,492
Sep. 10	KANSAS CITY	17-14*	W	68,203
Sep. 17	BYE			
Sep. 24	at Pittsburgh	23-20	W	51,769
Oct. 1	NY GIANTS	28-14	W	68,341
Oct. 8	at Cincinnati	23-14	W	63,406
Oct. 16	JACKSONVILLE	27-13	W	68,498
Oct. 22	at Baltimore	14-6	W	69,200
Oct. 30	at Washington	27-21	W	83,472
Nov. 5	PITTSBURGH	9-7	W	68,498
Nov. 12	BALTIMORE	23-24	L	68,490
Nov. 19	CLEVELAND	24-10	W	68,498
Nov. 26	at Jacksonville	13-16	L	65,454
Dec. 3	at Philadelphia	15-13	W	65,639
Dec. 10	CINCINNATI	35-3	W	68,498
Dec. 17	at Cleveland	24-0	W	72,318
Dec. 25	DALLAS	31-0	W	68,498
Jan. 7	BALTIMORE	10-24	L	68,527
* Overtime				

	TITANS	OPP
Total First Downs	299	215
Rushing	107	62
Passing	167	134
Penalty	25	19
3rd Down: Made/Att	97/228	68/221
3rd Down Pct.	42.5	30.8
4th Down: Made/Att	4/11	1/12
4th Down Pct.	36.4	8.3
Possession Avg.	33:48	26:12
Total Net Yards	5350	3814
Avg. Per Game	334.4	238.4
Total Plays	1036	908
Avg. Per Play	5.2	4.2
Net Yards Rushing	2085	1390
Avg. Per Game	130.3	86.9
Total Rushes	546	387
Net Yards Passing	3265	2424
Avg. Per Game	204.1	151.5
Sacked/Yards Lost	28/165	55/337
Gross Yards	3430	2761
Att./Comp.	462/286	466/242
Completion Pct.	61.9	51.9
Had Intercepted	16	17
Punts/Average	76/40.8	105/42.7
Net Punting Avg.	76/36.3	105/35.0
Penalties/Yards	107/870	97/778
Fumbles/Ball Lost	24/14	39/13
Touchdowns	38	20
Rushing	14	7
Passing	18	10
Returns	6	3

Opponents		36	50	3	0 7	5	0	191
SCORING	TD	RU	PA	RT	PAT	FG	s	TP
Del Greco	0	0	0	0	37/38	27/33	0	118
George	16	14	2	0			0	96
Mason	6	0	5	1			0	36
Wycheck	4	0	4	0			0	24
Neal	2	0	2	0			0	12
Thigpen	2	0	2	0			0	12
Bulluck	1	0	0	1			0	6
K.Dyson	1	0	1	0			0	6
Ford	1	0	0	1			0	6
Godfrey	1	0	0	1			0	6
Kinney	1	0	1	0			0	6
Phenix	1	0	0	1			0	6
Rolle	1	0	0	1			0	6
Thomas	1	0	1	0			0	6
Hentrich	0	0	0	0	0/0	0/1	0	0
Titans	38	14	18	6	37/38	27/34	0	346
Opponents	20	7	10	3	20/20	17/22	0	191

111

2-Pt Conversions: Titans 0-0, Opponents 0-0

BY PERIODS

Titans

RUSHING	No	Yds	Avg	Lg	TD
George	403	1509	3.7	35t	14
McNair	71	404	5.7	25	0
Thomas	61	175	2.9	20	0
Mason	1	1	1.0	1	0
Neal	1	-2	-2.0	-2	0
O'Donnell	9	-2	2	4	0
Titans	546	2085	3.8	35t	14
Opponents	387	1390	3.6	80t	7

RECEIVING	No	Yds	Avg	Lg	TD
Wycheck	70	636	9.1	26	4
Mason	63	895	14.2	34	5
George	50	453	9.1	24	2
Sanders	33	536	16.2	54	0
Kinney	19	197	10.4	19	1
Thigpen	15	289	19.3	56t	2
Pickens	10	242	24.2	67	0
Neal	9	31	3.4	8	2
Thomas	8	35	4.4	9t	1
Dyson	6	104	17.3	30t	1
Roan	3	12	4.0	6	0
Titans	286	3430	12.0	67	18
Opponents	242	2761	11.4	48	10
INTERCEPTIONS	No	Yds	Avg	Lg	TD
Rolle	7	140	20.0	81t	1
Sidney	3	19	6.3	19	0
Godfrey	2	25	12.5	24t	1
D. Walker	2	4	2.0	4	0

INTERCEPTIONS	No	Yds	Avg	Lg	TD
Rolle	7	140	20.0	81t	1
Sidney	3	19	6.3	19	0
Godfrey	2	25	12.5	24t	1
D. Walker	2	4	2.0	4	0
Phenix	1	87	87.0	87t	1
Bulluck	1	8	8.0	8t	1
Booker	1	2	2.0	2	0
Titans	17	285	16.8	87t	4
Opponents	16	236	14.8	42t	3

PUNTING	No	Yds	Avg	Net	тв	In	Lg	В
Hentrich	76	3101	40.8	36.3	9	33	67	0
Titans	76	3101	40.8	36.3	9	33	67	0
Opponents	105	4484	42.7	35.0	7	30	64	0

PUNT RETURNS	No	FC	Yds	Avg	Lg	TD
Mason	51	17	662	13.0	69t	1
Thigpen	1	1	9	9.0	9	0
D.Walker	1	0	0	0.0	0	0
Titans	53	18	671	12.7	69t	1
Opponents	28	21	160	5.7	20	0
KICKOFF RETUR	NS	No	Yds	Avg	Lg	TD

KICKOFF RETURNS	No	Yas	Avg	Lg	טו
Mason	42	1132	27.0	66	0
Coleman	2	54	27.0	27	0
Leach	1	10	10.0	10	0
Neal	1	15	15.0	15	0
Thornton	1	16	16.0	16	0
Titans	47	1227	26.1	66	0
Opponents	76	1587	20.9	38	0

FIELD GOALS	1-19	20-29	30-39	40-49	50+
Del Greco	0/0	13/15	7/8	6/9	1/1
Hentrich	0/0	0/0	0/0	0/0	0/1
Titans	0/0	13/15	7/8	6/9	1/2
Opponents	0/0	5/5	6/8	6/7	0/2

Del Greco:(38G, 27G) (36G) (24G, 40G, 40G) (46N) (22G, 41G, 33N, 34G) (26G, 44N, 28G) () (46G, 21G) (21G, 24N, 31G, 29G) (23G, 43N) (22G) (30G, 38G, 28N) (26G, 42G, 22G, 44G, 50G) () (33G) (21G)

38G) (23G, 40G) (45G) () ()

ОТ

92

PTS

346

SACKS
Kearse 11.5, Holmes 8.0, Favors 5.5, Robinson 4.0, Salave'a 4.0, Thornton 4.0, Embray 3.5, Godfrey 3.0, Bishop 2.5, Smith 2.5, Fisk 2.0, Ford 2.0, Rolle 1.5, Killens 1.0 Titans 55.0, Opponents 28.0

TACKLES (Solo-Assists-Total)
Godfrey (97-72-169), Bishop (76-29-105), Robertson (62-30-Godirey (97-72-169), Bisnop (76-29-105), Robertson (62-30-92), Robinson (59-32-91), Kearse (53-31-84), Fisk (41-35-76), Holmes (44-29-73), Favors (37-24-61), Thornton (27-28-55), Ford (28-19-47), Salave'a (22-21-43), Walker (40-3-43), Rolle (27-15-42), Phenix (20-5-25), Sidney (15-6-21), Bulluck (13-8-21), Booker (11-9-20), Embray (7-9-16), Myers (8-3-11), McCullough (6-2-8), Smith (4-2-6), Chamberlin (0-2-2), Killens (2-0-2), Maris (9-1-1) (2-0-2), Morris (0-1-1) Team Totals: 693-416-1109

USUAL STARTING LINEUP

OFFEN	SE
WR	Derrick Mason (85)
LT	Brad Hopkins (72)
LG	Bruce Matthews (74)
С	Kevin Long (60)
RG	Benji Olson (75)
RT	Fred Miller (71)
TE	Frank Wycheck (89)
WR	Chris Sanders (81)
QB	Steve McNair (9)
RB	Eddie George (27)

Lorenzo Neal (41)

DEFENSE

LE	Jevon Kearse (90)
LT	John Thornton (78)
RT	Jason Fisk (97)
RE	Kenny Holmes (99)
LLB	Greg Favors (51)
MLB	Randall Godfrey (56)
RLB	Eddie Robinson (55)
LCB	Denard Walker (25)
RCB	Samari Rolle (21)
SS	Blaine Bishop (23)
FS	Marcus Robertson (31)

SPECIALISTS

Al Del Greco (3) Craig Hentrich (15)

Pro Bowl All-Pro

GM: Floyd Reese; Head Coach: Jeff Fisher Asst. Coaches: Mike Heimerdinger (off. coord.), Gregg Williams (def. coord.), George Henshaw (asst. head coach/ off.), Jerry Gray (DB), Craig Johnson (off. asst.), Alan Lowry (ST), Mike Munchak (OL), Jim Schwartz (LB), Sherman Smith (RB), Ronnie Vinklarek (def. asst.), Steve Walters (WR), Jim Washburn (DL), Steve Watterson (strength & rehab.)

AMERICAN FOOTBALL CONFERENCE STANDINGS

AI C LASI	44			FUL
Miami	11	5	0	.688
 * Indianapolis 	10	6	0	.625
N.Y. Jets	9	7	0	.563
Buffalo	8	8	0	.500
New England	5	11	0	.313
AFC CENTRAL	W	L	Т	Pct
Tennessee	13	3	0	.813
* Baltimore	12	4	0	.750
Pittsburgh	9	7	0	.563
Jacksonville	7	9	0	.438
Cincinnati	4	12	0	.250
Cleveland	3	13	0	.188
AFC WEST	W	L	Т	Pct
Oakland	12	4	0	.750
* Denver	11	5	0	.688
Kansas City	7	9	0	.438
Seattle	6	10	0	.375
San Diego	1	15	0	.063

NATIONAL FOOTBALL CONFERENCE STANDINGS

NFC EAST	w	L	Т	Pct
N.Y. Giants	12	4	0	.750
 * Philadelphia 	11	5	0	.688
Washington	8	8	0	.500
Dallas	5	11	0	.313
Arizona	3	13	0	.188
NFC CENTRAL	W	L	Т	Pct
Minnesota	11	5	0	.688
* Tampa Bay	10	6	0	.625
Green Bay	9	7	0	.563
Detroit	9	7	0	.563
Chicago	5	11	0	.313
NFC WEST	W	L	Т	Pct
New Orleans	10	6	0	.625
* St. Louis	10	6	0	.625
Carolina	7	9	0	.438
San Francisco	6	10	0	.375
Atlanta	1	12	Λ	250

PASSING	Att	Cmp	Pct	Yards	Yds/Att	TD	Int	Lg	Sk/Yds	Rating
McNair	396	248	62.6	2847	7.19	15	13	56t	24/141	83.2
O'Donnell	64	36	56.3	530	8.28	2	3	67	3/23	74.3
Wycheck	2	2	100.0	53	26.50	1	0	30t	0/0	158.3
Titans	462	286	61.9	3430	7.42	18	16	67	28/165	83.2
Opponents	466	242	51.9	2761	5.92	10	17	48	55/337	62.0

1999 SEASON (13-3 REGULAR SEASON, 3-1 PLAYOFFS) · 2ND PLACE AFC CENTRAL

DATE	OPPONENT	SCORE	W/L	ATT
Sep. 12	CINCINNATI	36-35	W	65,272
Sep. 19	CLEVELAND	26-9	W	65,904
Sep. 26	at Jacksonville	20-19	W	61,502
Oct. 3	at San Francisco	22-24	L	67,447
Oct. 10	BALTIMORE	14-11	W	65,486
Oct. 17	at New Orleans	24-21	W	51,875
Oct. 24	BYE			
Oct. 31	ST. LOUIS	24-21	W	66,415
Nov. 7	at Miami	0-17	L	74,109
Nov. 14	at Cincinnati	24-14	W	46,017
Nov. 21	PITTSBURGH	16-10	W	66,619
Nov. 28	at Cleveland	33-21	W	72,008
Dec. 5	at Baltimore	14-41	L	67,854
Dec. 9	OAKLAND	21-14	W	66,357
Dec. 19	ATLANTA	30-17	W	66,196
Dec. 26	JACKSONVILLE	41-14	W	66,641
Jan. 2	at Pittsburgh	47-36	W	48,025
Jan. 8	BUFFALO	22-16	W	66,782
Jan. 16	at Indianapolis	19-16	W	57,097
Jan. 23	at Jacksonville	33-14	W	75,206
Jan. 30	ST. LOUIS	16-23	L	72,625
* Overtime				

	TITANS	OPP
Total First Downs	294	300
Rushing	109	81
Passing	167	193
Penalty	18	26
3rd Down: Made/Att	83/217	70/200
3rd Down Pct.	38.2	35.0
4th Down: Made/Att	7/12	4/14
4th Down Pct.	58.3	28.6
Possession Avg.	31:30	28:30
Total Net Yards	5296	5245
Avg. Per Game	331.0	327.8
Total Plays	1011	994
Avg. Per Play	5.2	5.3
Net Yards Rushing	1811	1550
Avg. Per Game	113.2	96.9
Total Rushes	459	383
Net Yards Passing	3485	3695
Avg. Per Game	217.8	230.9
Sacked/Yards Lost	25/137	54/305
Gross Yards	3622	4000
Att./Comp.	527/304	557/312
Completion Pct.	57.7	56.0
Had Intercepted	13	16
Punts/Average	90/42.5	80/42.9
Net Punting Avg.	90/38.1	80/37.2
Penalties/Yards	114/1069	128/1010
Fumbles/Ball Lost	17/9	39/24
Touchdowns	46	39
Rushing	19	8
Passing	23	26
Returns	4	5

BY PERIODS		1	2			4 0		PTS
Titans		113	97		5 9	7	0	392
Opponents		44	93	10	3 8	4	0	324
SCORING	TD	RU	PA	RT	PAT	FG	S	TP
Del Greco	0	0	0	0	43/43	21/25	0	106
E. George	13	9	4	0			0	78
McNair	8	8	0	0			0	48
Dyson	4	0	4	0			0	24
Thigpen	4	0	4	0			0	24
Neal	3	1	2	0			0	18
Roan	3	0	3	0			0	18
Byrd	2	0	2	0			0	12
Wycheck	2	0	2	0			0	12
Harris	1	0	1	0			0	8
Kearse	1	0	0	1			0	6
Mason	1	0	Ō	1			0	6
Mitchell	1	0	Ō	1			0	6
Sanders	1	0	1	0			0	6
Thomas	1	1	0	0			0	6
Walker	1	0	0	1			0	6
Thornton	0	0	0	0			1	2
Titans	46	19	23	4	43/43	21/25	4	392
Onnonents	39	8	26	5	33/33	15/22	2	324

2-Pt Conversions: Harris, Titans 1-3, Opponents 4-6

RUSHING	No	Yds	Avg	Lg	TD
E. George	320	1304	4.1	40	9
McNair	72	337	4.7	38	8
Thomas	43	164	3.8	22	1
Dyson	1	3	3.0	3	0
Hentrich	2	1	0.5	1	0

PASSING	Att	Cmp	Pct	Yards	Yds/Att	TD	Int	Lg	Sk/Yds	Rating
McNair	331	187	56.5	2179	6.58	12	8	65t	16/74	78.6
O'Donnell	195	116	59.5	1382	7.09	10	5	54t	9/63	87.6
Wycheck	1	1	100.0	61	61.00	1	0	61t	0/0	158.3
Titans	527	304	57.7	3622	6.87	23	13	65t	25/137	83.1
Opponents	557	312	56.0	4000	7.18	26	16	78t	54/305	82.3

Neal	2	1	0.5	1t	1
O'Donnell	19	1	0.1	4	0
Titans	459	1811	3.9	40	19
Opponents	383	1550	4.0	72	8
RECEIVING	No	Yds	Avg	Lg	TD
Wycheck	69	641	9.3	35	2
Dyson	54	658	12.2	47t	4
E. George	47	458	9.7	54t	4
Thigpen	38	648	17.1	35	4
Harris	26	297	11.4	62t	1
Sanders	20	336	16.8	48t	1
Byrd	14	261	18.6	65t	2
Roan	9	93	10.3	24t	3
Thomas	9	72	8.0	26	0
Mason	8	89	11.1	31	0
Neal	7	27	3.9	8	2
Kent	3	42	14.0	25	0
Titans	304	3622	11.9	65t	23
Opponents	312	4000	12.8	78t	26
INTERCEPTIONS	No	Yds	Avg	Lg	TD
Rolle	4	65	16.3	30	0
Sidney	3	12	4.0	7	0
Holmes	2	17	8.5	19	0
Dorsett	1	43	43.0	43	0

INTERCEPTIONS	No	Yds	Avg	Lg	TD
Rolle	4	65	16.3	30	0
Sidney	3	12	4.0	7	0
Holmes	2	17	8.5	19	0
Dorsett	1	43	43.0	43	0
Mitchell	1	42	42.0	42t	1
Bowden	1	29	29.0	29	0
Walker	1	27	27.0	27	0
Fisk	1	17	17.0	17	0
Robertson	1	3	3.0	3	0
Jackson	1	2	2.0	2	0
Titans	16	257	16.1	43	1
Opponents	13	227	17.5	47t	2

PUNTING	No	Yds	Avg	Net	TB	In	Lg	В
Hentrich	90	3824	42.5	38.1	3	35	78	0
Titans	90	3824	42.5	38.1	3	35	78	0
Opponents	80	3435	42.9	37.2	5	25	72	2

PUNT RETURNS	No	FC	Yds	Avg	Lg	TD
Mason	26	15	225	8.7	65t	1
Preston TM	8	2	59	7.4	12	0
Byrd	2	0	8	4.0	8	0
S. George	1	0	18	18.0	18	0
Rolle	1	0	23	23.0	23	0
Sidney	1	0	4	4.0	4	0
Thigpen	1	0	21	21.0	21	0
Titans	40	17	358	9.0	65t	1
Opponents	45	22	335	7.4	32	0

KICKOFF RETURNS	No	Yds	Avg	Lg	TD
Mason	41	805	19.6	41	0
Preston TM	5	119	23.8	29	0
S. George	4	63	15.8	22	0
Byrd	2	16	8.0	9	0
Kent	2	24	12.0	13	0
Neal	2	15	7.5	14	0
Titans	56	1042	18.6	41	0
Opponents	76	1596	21.0	99t	2

FIELD GOALS	1-19	20-29	30-39	40-49	50+
Del Greco	1/1	8/8	7/9	4/6	1/1
Titans	1/1	8/8	7/9	4/6	1/1
Opponents	0/0	4/4	4/7	6/9	1/2

Del Greco: (50G, 33G) (35G,44N) (44G, 48G) (21G, 22G,28G) () (42N,19G) (27G) (33N) (26G) () (27G,31G, 37N) (39G,33G) () (38G,27G,43N) (30G,20G) (42G)

Opponents: (33G,38G) (41G) (42G) (39G) (44G,46G,50G) (24G,42G) (54N,38N) (43N,46G) (32N) (44N,24G) () (21G,27G) (32N,45N) (32G) () ()

Kearse 14.5, Robinson 6.0, Ford 5.5, Thornton 4.5, Fisk 4.0, Holmes 4.0, Bowden 3.5, Evans 3.5. Rolle 3.0, Bishop 2.5, Jones 1.0, Frederick 0.5, Jackson 0.5, Robertson 0.5, Wortham

<u>0.5</u> Titans 54.0, Opponents 25.0

TACKLES (Solo-Assists-Total)

Bishop (80-33-113), Robinson (84-49-113), Robertson (64-28-92), Kearse (59-26-85), Bowden (54-27-81), Wortham (50-31-81), Fisk (41-39-80), Rolle (57-13-70), Walker (47-9-56), Evans (26-28-54), Ford (26-15-41), Phenix (32-7-39), Sidney (34-5-39), Holmes (20-18-38), Thornton (23-10-33), Killens (13-12-25), Jackson (18-4-22), Colman (12-9-21), Jones (12-7-19), Dorsett (10-1-11), Frederick (2-8-10), Salave'a (4-6-10), Mitchell (6-1-7), McCullough (3-0-3)
Team Totals: 760-383-1143

USUAL STARTING LINEUP

OFFENSE

Kevin Dyson (87) Brad Hopkins (72) Bruce Matthews (74) C RG Kevin Long (60) Benii Olson (75) RT Jon Runyan (69) ΤE Frank Wycheck (89) WR Yancey Thigpen (82) Steve McNair (9) QB Eddie George (27)

DEFENSE

WR

Jevon Kearse (90) Josh Evans (91) Jason Fisk (97) RT RE Kenny Holmes (99) LLB Eddie Robinson (55) MLB Barron Wortham (52) Joe Bowden (58) RLB Denard Walker (25) RCB Samari Rolle (21) Blaine Bishop (23) Marcus Robertson (31) SS FS

Lorenzo Neal (41)

SPECIALISTS

Al Del Greco (3) Craig Hentrich (15)

Pro Bowl All-Pro

GM: Floyd Reese; Head Coach: Jeff Fisher Asst. Coaches: George Henshaw (asst. head coach/ run game), Les Steckel (off. coord.), Gregg Williams (def. coord.), Bart Andrus (QB), O'Neill Gilbert (LB), Jerry Gray (DB), Alan Lowry (ST), Mike Munchak (OL), Jim Schwartz (def. asst.), Sherman Smith (RB), Steve Walters (WR), Jim Washburn (DL), Steve Watterson (strength & rehab.)

AMERICAN FOOTBALL CONFERENCE STANDINGS

AFC EAST	VV	L	- 1	PCt
Indianapolis	13	3	0	.813
* Buffalo	11	5	0	.688
* Miami	9	7	0	.563
N.Y. Jets	8	8	0	.500
New England	8	8	0	.500
AFC CENTRAL	W	L	Т	Pct
Jacksonville	14	2	0	.875
* Tennessee	13	3	0	.813
Baltimore	8	8	0	.500
Pittsburgh	6	10	0	.375
Cincinnati	4	12	0	.250
Cleveland	2	14	0	.125
AFC WEST	W	L	Т	Pct
Seattle	9	7	0	.563
Kansas City	9	7	0	.563
Oakland	8	8	0	.500
San Diego	8	8	0	.500
Denver	6	10	0	.375

NATIONAL FOOTBALL CONFERENCE STANDINGS

NFC EAST	w	L	Т	Pct
Washington	10	6	0	.625
* Dallas	8	8	0	.500
N.Y. Giants	7	9	0	.438
Arizona	6	10	0	.375
Philadelphia	5	11	0	.313
NFC CENTRAL	W	L	Т	Pct
Tampa Bay	11	5	0	.688
* Minnesota	10	6	0	.625
* Detroit	8	8	0	.500
Green Bay	8	8	0	.500
Chicago	6	10	0	.375
NFC WEST	W	L	Т	Pct
St. Louis	13	3	0	.813
Carolina	8	8	0	.500
Atlanta	5	11	0	.313
San Francisco	4	12	0	.250
New Orleans	3	13	0	.188

1998 SEASON (8-8 REGULAR SEASON, O-O PLAYOFFS) · 2ND PLACE AFC CENTRAL

DATE	OPPONENT	SCORE	W/L	ATT
Sep. 6	at Cincinnati	23-14	W	55,848
Sep.13	SAN DIEGO	7-13	L	41,089
Sep. 20	at New England	16-27	L	59,973
Sep. 27	JACKSONVILLE	22-27	L	34,656
Oct. 4	BYE			
Oct. 11	at Baltimore	12-8	W	68,561
Oct. 18	CINCINANATI	44-14	W	33,288
Oct. 25	CHICAGO	20-23	L	40,089
Nov. 1	at Pittsburgh	41-31	W	58,222
Nov. 8	at Tampa Bay	31-22	W	65,054
Nov. 15	PITTSBURGH	23-14	W	41,104
Nov. 22	NY JETS	3-24	L	37,084
Nov. 29	at Seattle	18-20	L	59,048
Dec. 6	BALTIMORE	16-14	W	31,124
Dec. 13	at Jacksonville	16-13	W	65,657
Dec. 20	at Green Bay	22-30	L	59,888
Dec. 26	MINNESOTA	16-26	L	41,121
* Overtime				
		TITAN	_	000

	TITANS	OPP
Total First Downs	308	279
Rushing	118	81
Passing	171	170
Penalty	19	28
3rd Down: Made/Att	84/210	76/201
3rd Down Pct.	40.0	37.8
4th Down: Made/Att	4/11	3/16
4th Down Pct.	36.4	18.8
Possession Avg.	31:41	28:20
Total Net Yards	5261	5121
Avg. Per Game	328.8	320.1
Total Plays	1016	955
Avg. Per Play	5.2	5.4
Net Yards Rushing	1970	1610
Avg. Per Game	123.1	100.6
Total Rushes	462	414
Net Yards Passing	3291	3511
Avg. Per Game	205.7	219.4
Sacked/Yards Lost	35/191	30/172
Gross Yards	3482	3683
Att./Comp.	519/305	511/319
Completion Pct.	58.8	62.4
Had Intercepted	10	12
Punts/Average	69/47.2	74/43.1
Net Punting Avg.	69/39.2	74/37.2
Penalties/Yards	126/1135	93/704
Fumbles/Ball Lost	25/9	11/7
Touchdowns	32	34
Rushing	12	9
Passing	16	24
Returns	4	1

BY PERIODS		1	2		3	4 0	T	PTS
Oilers		54	112	7	1 9	3	0	380
Opponents		58	69	8	7 10	6	0	320
SCORING	TD	RU	PA	RT	PAT	FG	S	TP
Del Greco	0	0	0	0	28/28	36/39	0	136
E. George	6	5	1	0			0	38
McNair	4	4	0	0			0	24
Davis	3	0	3	0			0	18
Mason	3	0	3	0			0	18
Thigpen	3	0	3	0			0	18
Bowden	2	0	0	2			0	12
Dyson	2	0	2	0			0	12
Harris	2	0	2	0			0	12
Thomas	2	2	0	0			0	12
Wycheck	2	0	2	0			0	12
Archie	1	1	0	0			0	6
Marts	1	0	0	1			0	6
Roan	1	0	0	1			0	6
Hentrich	0	0	0	0	0/0	0/1	0	0
Oilers	32	12	16	4	28/28	36/40	0	330
Opponents	34	9	24	1	29/29	25/30	2	320

2-Pt Conversions: E. George, Oilers 1-4, Opponents 4-5

RUSHING	No	Yds	Avg	Lg	TD
E. George	348	1294	3.7	37t	5
McNair	77	559	7.3	71t	4
Thomas	24	100	4.2	21	2
Archie	6	24	4.0	20	1
Dyson	1	4	4.0	4	0
Stepnoski	1	0	0.0	0	0
Hentrich	1	-1	-1.0	-1	0
Krieg	3	-1	3	0	0

PASSING	Att	Cmp	Pct	Yards	Yds/Att	TD	Int	Lg	Sk/Yds	Rating
McNair	492	289	58.7	3228	6.56	15	10	47	33/176	80.1
Krieg	21	12	57.1	199	9.48	0	0	55	2/15	89.2
S. Matthews	3	2	66.7	24	8.00	0	0	13	0/0	91.0
Archie	2	1	50.0	18	9.00	1	0	18t	0/0	120.8
Hentrich	1	1	100.0	13	13.00	0	0	13	0/0	118.8
Oilers	519	305	58.8	3482	6.71	16	10	55	35/191	81.3
Opponents	511	319	62.4	3683	7.21	24	12	76t	30/172	90.0

O MEGGE		7-1-1	<u> </u>			7447	-111
Candana			4	0	0.0	0	0
Sanders			1	-9	-9.0	-9 71t	0
Oilers			462	1970	4.3		12
Opponents			414	1610	3.9	66	9
DECEIVING			No	Yds	Ava	La	TD
RECEIVING			70	768	Avg 11.0	Lg 38	2
Wycheck			43	412		30 32	2
Harris			43 38		9.6	32 55	3
Thigpen			36 37	493 310	13.0	29	3 1
E. George			32		8.4 14.4		3
Davis				461		38	
Mason			25	333	13.3	47	3
Dyson			21	263	12.5	45t	2
Roan			13	93	7.2	16	0
Byrd			6	71	11.8	18	0
Thomas			6	55	9.2	20	0
Sanders			5	136	27.2	46	0
Archie			5	25	5.0	7	0
Kent			4	62	15.5	23	0
Oilers			305	3482	11.4	55	16
Opponents			319	3683	11.5	76t	24
INTERCEPTI	ONS		No	Yds	Avg	Lg	<u>TD</u>
Lewis			4	40	10.0	33	0
D. Walker			2	6	3.0	6	0
Marts			1	27	27.0	27t	1
Bishop			1	13	13.0	13	0
Robinson			1	11	11.0	11	0
Bowden			1	1	1.0	1t	1
Jackson			1	0	0.0	0	0
Robertson			1	0	0.0	0	0
Oilers			12	98	8.2	33	2
Opponents			10	88	8.8	34	1
PUNTING	No	Yds	Avg			In Lg	
Hentrich	69	3258	47.2			18 71	
Oilers	69	3258	47.2			18 71	-
Opponents	74	3190	43.1	37.2	8	25 67	1
PUNT RETU	RNS	No	FC	Yds	Avg	Lg	TD
Mason		31	11	228	7.4	25	0
Archie		7	6	52	7.4	22	0
Oilers		38	17	280	7.4	25	0
Opponents		34	16	332	9.8	43	0
KICKOFF RE	THE	Ne	No	Yds	Ava	La	TD
	IUK	NO	42	913	Avg	Lg 50	<u>TD</u>
Mason					21.7		0
Archie			8	154	19.3	26	0
Thomas			3	64	21.3	39	0
Harris			1	3	3.0	3	0
Roan			1	4	4.0	11	0
Wycheck			1	10	10.0	10	0
Oilers			56	1148	20.5	50	0
Opponents			55	1114	20.3	47	0
EIELD COAL			1.10	20.20	20.20	40-49	E0 :
FIELD GOAL	3		1-19 : 1/1	20-29	30-39 15/15	12/15	50+
Del Greco				8/8			0/0
Hentrich Oilers			0/0 1/1	0/0 8/8	0/0 15/15	0/1 12/16	0/0
			1/1	8/8 7/7	7/10	9/9	1/3
Opponents			1/ 1	111	//10	3/3	1/3

Del Greco: (38G, 31G, 48G, 47G) () (34G, 26G, 45G) (34G, 32G, 32G) (26G, 42N, 29G) (35G, 38G, 42G) (29G, 19G) (43N, 32G) (45G, 41N) (46G, 24G, 22G) (34G) (26G, 30G, 43G, 42G) (48G, 48G, 34G) (28G, 30G, 41G) () (36G, 33G, 45G) Hentrich: () () () () () (49B) () () () () () () () ()

Opponents: () (48G, 23G, 51N) (43G, 41G) (18G, 36G) (21G, 45G) () (39G, 26G, 34N, 33G) (52N) (46G, 30G, 24G) (36B) (39N, 43G) (50G, 48G) () (21G, 29G) (38G, 40G, 40G) (39G, 23G, 39G)

Marts 4.0, Evans 3.5, Robinson 3.5, Bishop 3.0, Holmes 2.5, Cook 2.0, Lyons 2.0, Rolle 2.0, Bowden 1.5, Ford 1.5, Jackson 1.5, Lewis 1.0, Salave'a 1.0, G. Walker 1.0

Oilers 30.0, Opponents 35.0

TACKLES (Solo-Assists-Total)
Bowden (88-57-145), Robinson (80-58-139), Bishop (74-42-116),
D. Walker (71-20-91), Marts (52-33-85), Lewis (62-19-81), G. Walker (47-31-78), Robertson (46-29-75), Jackson (48-24-72), Evans (31-23-54), Lyons (25-22-47), Holmes (21-25-46), Ford (22-17-39), Rolle (22-8-30), Phenix (17-11-28), Cook (16-10-26), Roberson (10-15-25), Sidney (17-2-19), Salave'a (11-3-14), Wortham (5-4-9), Dorsett (4-4-8), Killens (4-5-9), Jones (1-1-2), McCullough (1-0-1), Stallings (0-1-1), Sutton (1-0-1) Team Totals: 776-465-1241

USUAL STARTING LINEUP

OFFENSE Willie Davis (84) WR Brad Hopkins (72)

Bruce Matthews (74) Mark Stepnoski (53) RG Jason Layman (66) RT Jon Runyan (75) ΤE Jackie Harris (88) WR Yancey Thigpen (82) Steve McNair (9) QB Eddie George (27) ΤE Frank Wycheck (89)

DEFENSE

LT

Pratt Lyons (98) IT Gary Walker (96) Henry Ford (92) RT RE James Roberson (90) LLB Lonnie Marts (51) MLB Joe Bowden (58) Eddie Robinson (55) RLB Denard Walker (25) LCB RCB Darryll Lewis (29) SS Blaine Bishop (23) FS Marcus Robertson (31)

SPECIALISTS

Al Del Greco (3) Craig Hentrich (15)

Pro Bowl All-Pro

GM: Floyd Reese; Head Coach: Jeff Fisher Asst. Coaches: Les Steckel (off. coord.), Gregg Williams (def. coord.), Bart Andrus (off. asst./QB), Greg Brown (DB), O'Neill Gilbert (LB), Jerry Gray (def. asst./nickel), George Henshaw (off. line/TE), Alan Lowry (WR), Mike Munchak (OL), Rex Norris (DL), Russ Purnell (ST), Sherman Smith (RB), Steve Watterson (strength & rehab.)

AMERICAN FOOTBALL CONFERENCE STANDINGS

AFC EAST	w	L	Т	Pct
N.Y. Jets	12	4	0	.625
* Miami	10	6	0	.625
* Buffalo	10	6	0	.625
 New England 	9	7	0	.563
Indianapolis	3	13	0	.188
AFC CENTRAL	W	L	Т	Pct
Jacksonville	11	5	0	.688
Tennessee	8	8	0	.500
Pittsburgh	7	9	0	.438
Baltimore	6	10	0	.375
Cincinnati	3	13	0	.188
AFC WEST	W	L	Т	Pct
Denver	14	2	0	.875
Oakland	8	8	0	.500
Seattle	8	8	0	.500
Kansas City	7	9	0	.438
San Diego	5	11	0	313

NATIONAL FOOTBALL CONFERENCE STANDINGS

NFC EAST	W	L	Т	Pct
Dallas	10	6	0	.625
* Arizona	9	7	0	.563
N.Y. Giants	8	8	0	.500
Washington	6	10	0	.375
Philadelphia	3	13	0	.188
NFC CENTRAL	W	L	Т	Pct
Minnesota	15	1	0	.938
* Green Bay	11	5	0	.688
Tampa Bay	8	8	0	.500
Detroit	5	11	0	.313
Chicago	4	12	0	.250
NFC WEST	W	L	Т	Pct
Atlanta	14	2	0	.875
 * San Francisco 	12	4	0	.750
New Orleans	6	10	0	.375
Carolina	4	12	0	.250
St. Louis	4	12	0	.250

1997 SEASON (8-8 REGULAR SEASON, O-O PLAYOFFS) · 3RD PLACE AFC CENTRAL

DATE	OPPONENT	SCORE	W/L	ATT
Aug. 31	OAKLAND	24-21*	W	30,171
Sep. 7	at Miami	13-16*	L	64,439
Sep. 14	BYE			
Sep. 21	BALTIMORE	10-36	L	17,737
Sep. 28	at Pittsburgh	24-37	L	57,507
Oct. 5	at Seattle	13-16	L	49,897
Oct. 12	CINCINNATI	30-7	W	17,071
Oct. 19	WASHINGTON	28-14	W	31,042
Oct. 26	at Arizona	41-14	W	44,030
Nov. 2	JACKSONVILLE	24-30	L	27, 208
Nov. 9	NY GIANTS	10-6	W	26,744
Nov. 16	at Jacksonville	9-17	L	70,070
Nov. 23	BUFFALO	31-14	W	23,571
Nov. 27	at Dallas	27-14	W	63,421
Dec.4	at Cincinnati	14-41	L	49,086
Dec. 14	at Baltimore	19-21	L	60,558
Dec. 21	PITTSBURGH	16-6	W	50,677
* Overtime				
		TITAN	S	OPP

	TITANS	OPP
Total First Downs	288	292
Rushing	130	79
Passing	136	193
Penalty	22	20
3rd Down: Made/Att	92/219	80/205
3rd Down Pct.	42.0	39.0
4th Down: Made/Att	9/14	9/20
4th Down Pct.	64.3	45.0
Possession Avg.	31:27	28:33
Total Net Yards	4919	5231
Avg. Per Game	307.4	326.9
Total Plays	993	992
Avg. Per Play	5.0	5.3
Net Yards Rushing	2414	1573
Avg. Per Game	150.9	98.3
Total Rushes	541	414
Net Yards Passing	2505	3658
Avg. Per Game	156.6	228.6
Sacked/Yards Lost	32/199	35/240
Gross Yards	2704	3898
Att./Comp.	420/220	543/321
Completion Pct.	52.4	59.1
Had Intercepted	13	14
Punts/Average	74/41.6	69/43.6
Net Punting Avg.	74/35.3	69/38.0
Penalties/Yards	103/814	94/830
Fumbles/Ball Lost	31/13	32/18
Touchdowns	36	35
Rushing	17	12
Passing	15	21
Returns	4	2
DV DEDIODS 1 2	2 4	OT DTG

BY PERIODS		1	2		3	4 0	T	PTS
Oilers		74	107	5	5 9	4	3	333
Opponents		54	93	7	7 8	3	3	310
SCORING	TD	RU	PA	RT	PAT	FG	S	TP
Del Greco	0	0	0	0	32/32	27/35	0	113
McNair	8	8	0	0			0	48
E. George	7	6	1	0			0	44
Wycheck	4	0	4	0			0	25
Davis	4	0	4	0			0	24
Sanders	3	0	3	0			0	18
Thomas	3	3	0	0			0	18
Robertson	2	0	0	2			0	12
Kent	1	0	1	0			0	6
D. Lewis	1	0	0	1			0	6
Norgard	1	0	1	0			0	6
Russell	1	0	1	0			0	6
D. Walker	1	0	0	1			0	6
Oilers	36	17	15	7	32/32	27/35	0	333
Opponents	35	12	21	2	34/34	22/30	0	310

2-Pt Conversions: E. George, Wycheck, Oilers 2-4, Opponents 0-1

RUSHING	No	Yds	Avg	Lg	TD
E. George	357	1399	3.9	30	6
McNair	101	674	6.7	47	8
Thomas	67	310	4.6	25t	3
Harmon	8	30	3.8	14	0
Roby	1	12	12.0	12	0
Ritchey	1	6	6.0	6	0
Krieg	4	-2	5	0	0
Mason	1	-7	-7.0	-7	0
Sanders	1	-8	-8.0	-8	-
Oilers	541	2414	4.5	47	17
Opponents	414	1573	3.8	77t	12

RECEIVING	No	Yds	Avg	Lg	TD
Wycheck	63	748	11.9	42	4
Davis	43	564	13.1	46	4
Sanders	31	498	16.1	55t	3
Harmon	16	189	11.8	27	0
Mason	14	186	13.3	38	0
Thomas	14	111	7.9	22	0
Roan	12	159	13.3	26	0
Russell	12	141	11.8	23	1
E. George	7	44	6.3	15	1
Kent	6	55	9.2	19	1
R. Lewis	1	7	7.0	7	0
Norgard	1	2	2.0	2t	1
Oilers	220	2704	12.3	55t	15
Opponents	321	3898	12.1	59t	21
INTERCEPTIONS	No	Yds	Avg	Lg	TD
Robertson	5	127	25.4	48	0

INTERCEPTIONS		No	Yds	Avg	Lg	TD
Robertson		5	127	25.4	48	0
D. Lewis		5	115	23.0	47t	1
D. Walker		2	53	26.5	39t	1
R. Jones		1	24	24.0	24	0
Bowden		1	9	9.0	9	0
Bishop		0	0	0.0	0	0
Oilers		14	328	23.4	48	2
Opponents		13	48	3.7	24	0
DUNTING No.	Vala	A	Nat	TD	la La	В

PUNTING	No	Yds	Avg	Net	TB	In	Lg	В
Roby	73	3049	41.8	35.6	1	25	59	0
Del Greco	1	32	32.0	12.0	1	0	32	0
Oilers	74	3081	41.6	35.3	2	25	59	0
Opponents	69	3007	43.6	38.0	7	22	64	0

PUNT RETURNS	NO	FC	Yas	Avg	Lg	עו
Gray	17	10	144	8.5	30	0
Mason	13	3	95	7.3	29	0
Archie	1	0	5	5.0	5	0
Robertson	1	0	0	0.0	0	0
Oilers	32	13	244	7.6	30	0
Opponents	36	23	430	11.9	52	0
KICKOFF RETUR	NS	No	Yds	Ava	Lα	TD

Opponents	71	1528	21.5	51	0
Oilers	58	1150	19.8	54	0
Wycheck	1	3	3.0	3	0
Layman	1	5	5.0	5	0
Harmon	1	16	16.0	16	0
Roan	2	20	10.0	12	0
Archie	2	24	12.0	15	0
Gray	8	185	23.1	33	0
Thomas	17	346	20.4	33	0
Mason	26	551	21.2	54	0

Opponents	/ 1	1320	21.5	31	U
FIELD GOALS	1-19	20-29	30-39	40-49	50+
Del Greco	2/2	6/6	10/11	7/14	2/2
Oilers	2/2	6/6	10/11	7/14	2/2
Opponents	0/0	7/9	8/9	7/11	0/1

Del Greco: (30G, 37G, 33G) (24G, 37G, 43N) (45G, 41N) (43N, 37G, 47G, 26G) (37G, 43G) (40N, 47G, 45G, 19G) () (52G, 42G) (33N, 36G, 41N) (31G, 44N) (41N, 35G) (51G) (29G, 19G) () (25G, 40G) (34G, 29G, 26G)

Opponents: (46N) (25N, 23G, 22G, 29G) (38G, 46N, 42G, 49G, 34G, 36G) (48N, 48G, 25G, 44G) (38G) () (43N) () (30G, 30G, 37G) (42G, 40G) (23G) (36B) () (26G, 40G) (50B, 27B) (23G, 36G)

SACKS

Holmes 7.0, G. Walker 7.0, Ford 5.0, Bowden 2.5, Lyons 2.5, Evans 2.0, Hall 2.0, Roberson 2.0, Bishop 1.5, S. Jackson 1.0, L. Jones 1.0, Marts 1.0, Stewart 0.5

Oilers 35.0, Opponents 32.0

TACKLES (Solo-Assists-Total)

Wortham (61-36-97), Bowden (53-31-84), Bishop 68-14-82), D. Walker (56-12-68), Robertson (44-18-62), Lewis (48-11-59), Ford (38-12-50), Marts 39-11-50), G. Walker 31-13-44), Jackson (34-7-41), Cook (25-8-33), Holmes (28-5-33), Stewart (26-6-32), Evans (23-3-26), L. Jones (21-5-26), Roberson (16-9-25), Lyons (12-8-20), Barnes (9-2-11), Dorsett (5-3-8), Hall (6-2-8), Robinson (7-1-8), McCullough (40-04), Halapin (3-0-3), R. Jones (2-0-2), Killens (1-0-1), Thomas (1-0-1)

Team Totals: 661-217-878

	USUAL STARTING	LINEUP
OFFENSE		

WR Chris Sanders (81) LT Brad Hopkins (72) LG Bruce Matthews (74) C Mark Stepnoski (53) RG Kevin Donnalley (77) RT Jon Runyan (75) TE Frank Wycheck (88) WR Willie Davis (84) QB Steve McNair (9)

Eddie George (27) Michael Roan (80)

DEFENSE

LE	Anthony Cook (78)
LT	Gary Walker (96)
RT	Henry Ford (92)
RE	James Roberson (90)
LLB	Joe Bowden (58)
MLB	Barron Wortham (52)
RLB	Lonnie Marts (56)
LCB	Denard Walker (25)
RCB	Darryll Lewis (29)
SS	Blaine Bishop (23)
FS	Marcus Robertson (31)

SPECIALISTS

Al Del Greco (3) Reggie Roby (7)

Pro Bowl All-Pro

GM: Floyd Reese; Head Coach: Jeff Fisher
Asst. Coaches: Les Steckel (off. coord/QB), Gregg
Williams (def. coord.), Bart Andrus (off. asst./qual. control),
Greg Brown (DB), O'Neill Gilbert (LB), Jerry Gray (def.
asst./qual. control), George Henshaw (off. line/TE), Alan
Lowry (WR), Mike Munchak (OL), Rex Norris (DL), Russ
Purnell (ST), Sherman Smith (RB), Steve Watterson
(strength & rehab.)

AMERICAN FOOTBALL CONFERENCE STANDINGS

AFC EAST	w		т	Pct
New England	10	6	0	.625
		-	0	
* Miami	9	7	0	.563
N.Y. Jets	9	7	0	.563
Buffalo	6	10	0	.375
Indianapolis	3	13	0	.188
AFC CENTRAL	W	L	Т	Pct
Pittsburgh	11	5	0	.688
* Jacksonville	11	5	0	.688
Tennessee	8	8	0	.500
Cincinnati	7	9	0	.438
Baltimore	6	9	1	.406
AFC WEST	W	L	Т	Pct
Kansas City	13	3	0	.813
* Denver	12	4	0	.750
Seattle	8	8	0	.500
Oakland	4	12	0	.250
San Diego	4	12	0	.250

NATIONAL FOOTBALL CONFERENCE STANDINGS

NFC EAST	VV	L		PCI
N.Y. Giants	10	5	1	.656
Washington	8	7	1	.531
Philadelphia	6	9	1	.406
Dallas	6	10	0	.375
Arizona	4	12	0	.250
NFC CENTRAL	W	L	Т	Pct
Green Bay	13	3	0	.813
 * Tampa Bay 	10	6	0	.625
* Detroit	9	7	0	.563
* Minnesota	9	7	0	.563
Chicago	4	12	0	.250
NFC WEST	W	L	Т	Pct
San Francisco	13	3	0	.813
Carolina	7	9	0	.438
Atlanta	7	9	0	.438
New Orleans	6	10	0	.375
St. Louis	5	11	0	.313

* Wild Card for Playoffs

NEC EAST

PASSING	Att	Cmp	Pct	Yards	Yds/Att	TD	Int	Lg	Sk/Yds	Rating
McNair	415	216	52.0	2665	6.42	14	13	85t	31/190	70.4
Krieg	2	1	50.0	2	1.0	0	0	2	0/0	56.3
Ritchey	2	2	100.0	15	7.5	0	0	11	1/9	97.9
Davis	1	1	100.0	22	22.0	1	0	22t	0/0	158.3
Oilers	420	220	52.4	2704	6.44	15	13	55t	32/199	71.6
Opponents	543	321	59.1	3898	7.18	21	14	59t	35/240	83.4

1996 SEASON (8-8 R ACE AFC CENTRAL (TIED)

DATE	OPPONENT	SCORE	W/L	ATT
Sep. 1	KANSAS CITY	19-20	L	27,725
Sep. 8	at Jacksonville	34-27	W	66,468
Sep. 15	BALTIMORE	29-13	W	20,082
Sep. 22	BYE			
Sep. 29	at Pittsburgh	16-30	L	58,608
Oct. 6	at Cincinnati	30-27*	W	44,680
Oct. 13	at Atlanta	23-13	W	35,401
Oct. 20	PITTSBURGH	23-13	W	50,337
Oct. 27	SAN FRANCISCO	9-10	L	53,664
Nov. 3	at Seattle	16-23	L	36,320
Nov. 10	at New Orleans	31-14	W	34,121
Nov. 17	MIAMI	20-23	L	47,358
Nov. 24	CAROLINA	6-31	L	20,107
Dec. 1	at NY Jets	35-10	W	21,731
Dec. 8	JACKSONVILLE	17-23	L	20,196
Dec. 15	CINCINNATI	13-21	L	15,131
Dec. 22	at Baltimore	24-21	W	52,704
* Overtime				
		TITAN	S	OPP
Total First I	Downs	28	7	271

	TITANS	OPP
Total First Downs	287	271
Rushing	110	78
Passing	157	169
Penalty	20	24
3rd Down: Made/Att	79/206	70/199
3rd Down Pct.	38.3	35.2
4th Down: Made/Att	7/11	4/12
4th Down Pct.	63.6	33.3
Possession Avg.	32:02	27:58
Total Net Yards	5048	4610
Avg. Per Game	315.5	288.1
Total Plays	972	956
Avg. Per Play	5.2	4.8
Net Yards Rushing	1950	1385
Avg. Per Game	121.9	86.6
Total Rushes	475	397
Net Yards Passing	3098	3225
Avg. Per Game	193.6	201.6
Sacked/Yards Lost	34/198	35/242
Gross Yards	3296	3467
Att./Comp.	463/272	524/312
Completion Pct.	58.7	59.5
Had Intercepted	15	12
Punts/Average	68/43.7	75/41.0
Net Punting Avg.	68/38.0	75/35.1
Penalties/Yards	91/812	88/672
Fumbles/Ball Lost	26/15	29/14
Touchdowns	35	35
Rushing	12	5
Passing	22	24
Returns	1	6

BY PERIODS		- 1	2		3	40	T	PTS
Oilers		105	79	6	7 9	1	3	345
Opponents		64	78	4	8 12	9	0	319
SCORING	TD	RU	PA	RT	PAT	FG	S	TP
Del Greco	0	0	0	0	35/35	32/38	0	131
George	8	8	0	0			0	48
Davis	6	0	6	0			0	36
Wycheck	6	0	6	0			0	36
Sanders	4	0	4	0			0	24
Harmon	3	1	2	0			0	18
McNair	2	2	0	0			0	12
Russell	2	0	2	0			0	12
Floyd	1	0	1	0			0	6
D. Lewis	1	0	0	1			0	6
Norgard	1	0	1	0			0	6
Thomas	1	1	0	0			0	6
Jackson	0	0	0	0			1	2
Team	0	0	0	0			1	2
Oilers	35	12	22	1	35/35	32/38	2	345
Opponents	35	5	24	6	32/32	25/33	0	319

2-Pt Conversions: Oilers 0-0, Opponents 1-3

RUSHING	No	Yds	Avg	Lg	TD
George	335	1368	4.1	76	8
McNair	31	169	5.5	24t	2
Thomas	49	151	3.1	24t	1
Harmon	29	131	4.5	25	1
Chandler	28	113	4.0	16	0
Davis	1	15	15.0	15	0
Wycheck	2	3	1.5	3	0
Oilers	475	1950	4.1	76	12
Opponents	397	1385	3.5	26	5

Opponents	•	337 1303	5.5	20	3					
PASSING	Att	Cmp	Pct	Yards	Yds/Att	TD	Int	Lg	Sk/Yds	Rating
Chandler	320	184	57.5	2099	6.56	16	11	63t	25/153	79.7
McNair	143	88	61.5	1197	8.37	6	4	83t	9/45	90.6
Oilers	463	272	58.7	3296	7.12	22	15	83t	34/198	83.0
Opponents	524	312	59.5	3467	6.62	24	12	86t	35/242	85.0

EGULAR	SEA	SON,	0-0	PLAY	OFFS) • 3RI	D PL
RECEIVING			No	Yds	Avg	Lg	TD
Wycheck			53	511	9.6	29	6
Sanders			48	882	18.4	83t	4
Harmon			42	488	11.6	43	2
Davis			39	464	11.9	49	6
Russell			34	421	12.4	29	2
George			23	182	7.9	17	0
Thomas			13	128	9.8	33	0
Floyd			10	145	14.5	63t	1
R. Lewis			7	50	7.1	18	0
Wilson			2	24	12.0	14	0
Norgard			1	1	1.0	1t	1_
Oilers			272	3296	12.1	83t	22
Opponents			312	3467	11.1	86t	24
INTERCEPT	IONS		No	Yds	Avg	Lg	TD
D.Lewis			5	103	20.6	53	1
Robertson			4	44	11.0	27	0
Dishman			1	7	7.0	7	0
Bishop			1	6	6.0	6	0
Robinson			11	2	2.0	2	0_
Oilers			12	162	13.5	53	1
Opponents			15	222	14.8	42t	3
PUNTING	No	Yds	Avg	Net	ТВ	In Lg	В
Roby	67	2973	44.4		7	25 68	1
Oilers	68	2973	43.7		7	25 68	1
Opponents	75	3073	41.0	35.1	8	16 62	0
PUNT RETU	RNS	No	FC	Yds	Avg	Lg	TD
Gray		22	15	205	9.3	40	0
Floyd		7	3	74	10.6	32	0
Oilers		29	18	279	9.6	40	0
Opponents		31	14	251	8.1	46	0
KICKOFF RE	TUR	NS	No	Yds	Avg	Lg	TD
Gray			50	1224	24.5	88	0
Thomas			5	80	16.0	35	0
Harmon			4	69	17.3	20	0
Archie			2	24	12.0	13	0
McKeehan			2	6	3.0	6	0
Wycheck			2	5	2.5	5	0
,							

Opponents 78 1675 47 0 FIELD GOALS Del Greco 14/16 10/12 Oilers 0/0 7/7 14/16 10/12 1/3 Opponents 0/0 6/7 13/16 0/1

66 1421 13.0

21.5

13

88

0

0

Del Greco: (34G, 44G, 33G, 22G, 55N) (32G, 29G) (41G, 44G) (47N) (40G, 32G, 49G) (51N, 27G, 35G, 33G) (22G, 32G, 48G) (38G, 56G, 39G) (35G, 36G, 45G, 37B) (25G) (30G, 33G) (24G, 45G) () (44N, 27G) (46G, 34N, 42G) (37G)

Opponents: (35G, 43G) (38G, 37G, 31N) () (33G, 36G, 36G) (42G, 31G, 40G) () (26G, 38N, 29G) (27G) (25G, 35G, 47N, 44G, 23N) (29G, 49G) (39N, 34G, 44G, 29G) (49G) (30G) (51N, 34G, 38G, 31G) (47N) ()

SACKS

Roan Oilers

Cook 7.5, Barrow 6.0, Walker 5.5, Young 4.0, Bowden 3.0, Roberson 3.0, Jackson 2.0, Wortham 2.0, Ford 1.0, Mix 1.0 Oilers 35.0, Opponents 34.0

TACKLES (Solo-Assists-Total)
Bishop (73-36-109), Barrow (67-39-106), Robertson (57-25-82),
Wortham (49-29-78), Bowden (46-27-73), D. Lewis (56-13-69),
Dishman (42-15-57), Jackson (36-9-45), Walker (30-15-45), Cook (25-19-44), Ford (24-15-39), Robinson (22-9-31), Young (15-11-26), Roberson (14-12-26), L. Jones (12-2-14), Evans (4-7-11), Mix (6-2-8), Mills (3-5) Stewart (5-0-5), Cole (4-0-4), Barnes (3-1-4), Halapin (2-0-2), Burton (1-0-1), A. Smith (0-1-1)

Team Totals: 596-289-885

USUAL STARTING LINEUP OFFENSE

OLLENS)L
WR	Chris Sanders (81)
LT	Brad Hopkins (72)
LG	Bruce Matthews (74)
С	Mark Stepnoski (53)
RG	Kevin Donnalley (77)
RT	Irv Eatman (75)
TE	Roderick Lewis (88)
WR	Willie Davis (86)
QB	Chris Chandler (12)
	Steve McNair (9)

Eddie George (27)

Frank Wycheck (89)

DEFENSE

RB

FΒ

LE	Anthony Cook (78)
LT	Gary Walker (96)
RT	Henry Ford (92)
RE	Robert Young (99)
LLB	Joe Bowden (58)
MLB	Barron Wortham (52)
RLB	Micheal Barrow (56)
LCB	Cris Dishman (28)
RCB	Darryll Lewis (29)
SS	Blaine Bishop (23)
FS	Marcus Robertson (31)

SPECIALISTS

Al Del Greco (3) Reggie Roby (7)

ADDITIONAL PRO BOWL (SPECIAL TEAMS) John Henry Mills

Pro Bowl All-Pro

GM: Floyd Reese; Head Coach: Jeff Fisher Asst. Coaches: Jerry Rhome (off. coord.), Steve Sidwell (def. coord.), Dick Coury (off. asst./passing game), Alan Lowry (def. asst./qual. control), Mike Munchak (off. asst./ qual. control), Rex Norris (DL), Rod Perry (DB), Russ Pur-nell (ST), Warren "Rennie" Simmons (OL), Sherman Smith (RB), Les Steckel (WR/TE), Steve Watterson (strength & rehab.), Gregg Williams (LB)

AMERICAN FOOTBALL CONFERENCE STANDINGS

AFC EAST	w	L	Т	Pct
New England	11	5	0	.688
* Buffalo	10	6	0	.625
* Indianapolis	9	7	0	.563
Miami	8	8	0	.500
N.Y. Jets	1	15	0	.063
AFC CENTRAL	W	L	Т	Pct
Pittsburgh	10	6	0	.625
 * Jacksonville 	9	7	0	.563
Cincinnati	8	8	0	.500
Houston	8	8	0	.500
Baltimore	4	12	0	.250
AFC WEST	W	L	Т	Pct
Denver	13	3	0	.813
Kansas City	9	7	0	.563
San Diego	8	8	0	.500
Oakland	7	9	0	.438
Seattle	7	9	0	438

NATIONAL FOOTBALL CONFERENCE STANDINGS

NFC EAST	W	L	Т	Pct
Dallas	10	6	0	.625
 * Philadelphia 	10	6	0	.625
Washington	9	7	0	.563
Arizona	7	9	0	.438
N.Y. Giants	6	10	0	.375
NFC CENTRAL	W	L	Т	Pct
Green Bay	13	3	0	.813
 Minnesota 	9	7	0	.563
Chicago	7	9	0	.438
Tampa Bay	6	10	0	.375
Detroit	5	11	0	.313
NFC WEST	W	L	Т	Pct
Carolina	12	4	0	.750
 * San Francisco 	12	4	0	.750
St. Louis	6	10	0	.375
Atlanta	3	13	0	.188
New Orleans	3	13	0	.188

1995 SEASON (7-9 REGULAR SEASON, 0-0 PLAYOFFS) · 2ND PLACE AFC CENTRAL (TIED)

1664

1526

3.5

3.8

74t

12

11

478

400

Sanders Oilers

Opponents

DATE	OPPONENT	SCORE	W/L	ATT
Sep. 3	at Jacksonville	10-3	W	72,363
Sep. 10	PITTSBURGH	17-34	L	44,122
Sep. 17	CLEVELAND	7-14	L	36,077
Sep. 24	at Cincinnati	38-28	W	46,332
Oct. 1	JACKSONVILLE	16-17	L	36,346
Oct. 8	at Minnesota	17-23*	L	56,430
Oct. 15	BYE			
Oct. 22	at Chicago	32-35	L	63,545
Oct. 29	TAMPA BAY	19-7	W	31,489
Nov. 5	at Cleveland	37-10	W	57,881
Nov. 12	CINCINNATI	25-32	L	32,998
Nov. 19	at Kansas City	13-20	L	77,576
Nov. 26	DENVER	42-33	W	36,113
Dec. 3	at Pittsburgh	7-21	L	56,013
Dec. 10	DETROIT	17-24	L	35,842
Dec. 17	NY JETS	23-6	W	35,873
Dec. 24	at Buffalo	28-17	W	45,253
* Overtime				
		TITAN	S	OPP

	TITANS	OPP
Total First Downs	295	267
Rushing	109	85
Passing	157	157
Penalty	29	25
3rd Down: Made/Att	99/228	71/212
3rd Down Pct.	43.4	33.5
4th Down: Made/Att	7/12	5/15
4th Down Pct.	58.3	33.3
Possession Avg.	32:12	27:48
Total Net Yards	4905	4651
Avg. Per Game	306.6	290.7
Total Plays	1046	983
Avg. Per Play	4.7	4.7
Net Yards Rushing	1664	1526
Avg. Per Game	104.0	95.4
Total Rushes	478	400
Net Yards Passing	3241	3125
Avg. Per Game	202.6	195.3
Sacked/Yards Lost	32/271	30/200
Gross Yards	3512	3325
Att./Comp.	536/314	553/289
Completion Pct.	58.6	52.3
Had Intercepted	18	21
Punts/Average	79/40.3	86/42.4
Net Punting Avg.	79/34.6	86/36.1
Penalties/Yards	98/791	118/962
Fumbles/Ball Lost	36/20	28/17
Touchdowns	38	38
Rushing	12	11
Passing	22	24
Returns	4	3
	·	

BY PERIODS		1	2		3	4 C	T	PTS
Oilers		70	103	8	5 9	0	0	348
Opponents		83	98	3	6 10	1	6	324
SCORING	TD	RU	PA	RT	PAT	FG	S	TP
Del Greco	0	0	0	0	33/33	27/31	0	114
Sanders	9	0	9	0			0	54
Jeffires	8	0	8	0			0	48
R. Thomas	7	5	2	0			0	44
Butts	4	4	0	0			0	24
Chandler	2	2	0	0			0	14
Wycheck	2	1	1	0			0	12
Bishop	1	0	0	1			0	6
Cecil	1	0	0	1			0	6
D. Lewis	1	0	0	1			0	6
T. McNair	1	0	1	0			0	6
Robinson	1	0	0	1			0	6
Seabron	1	0	1	0			0	6
Cook	0	0	0	0			1	2
Oilers	38	12	22	4	33/33	27/31	1	348
Opponents	38	11	24	3	35/35	19/24	2	324

2-Pt Conversions: Chandler, R. Thomas, Oilers 2-5, Opponents 0-2

RUSHING	No	Yds	Avg	Lg	TD
R. Thomas	251	947	3.8	74t	5
Brown	86	293	3.4	21	0
Butts	71	185	2.6	9	4
T. McNair	19	136	7.2	22	0
Chandler	28	58	2.1	9	2
S. McNair	11	38	3.5	13	0
Furrer	8	20	2.5	11	0
Hannah	1	5	5.0	5	0
Wycheck	1	1	1.0	1t	1

RECEIVING			No	Yds	Avg	L	g	TD
Jeffires			61	684	11.2	35	it	8
T. McNair			60	501	8.4	2	5	1
Wycheck			40	471	11.8	36	it	1
R. Thomas			39	204	5.2	19	9	2
Sanders			35	823	23.5	76	it	9
Russell			24	321	13.4	5	7	0
R. Lewis			16	116	7.3	1	6	0
Seabron			12	167	13.9	3	4	1
Hannah			10	142	14.2	4:	2	0
Roan			8	46	5.8	1	1	0
Brown			6	16	2.7		7	0
Butts			2	10	5.0	1		0
Lundy			1	11	11.0	1		0
Oilers			314	3512	11.2	76		22
Opponents			289	3325	11.5	76		24
оррононо							•	
INTERCEPTION	ONS		No	Yds	Avg	Lg	a	TD
D. Lewis			6	145	24.2	98		1
Cecil			3	35	11.7	20		1
Dishman			3	17	5.7	1		0
Barnes			2	6	3.0		6	0
Harris			2	0	0.0		0	0
Jackson			2	0	0.0		0	0
Bishop			1	62	62.0	62		1
Robinson			i	49	49.0	49		i
Davidson			1	3	3.0		3	0
Oilers			21	317	15.1	98		4
Opponents			18	265	14.7	32		1
Opponents					1-7.7	-		•
PUNTING	No	Yds	Avg	Net	ТВ	In	Lg	В
Camarillo	77	3165	41.1		8	26	60	1
Del Greco	1	15	15.0	15.0	0	0	15	0
Oilers	79	3180	40.3	34.6	8	26	60	1
Opponents	86	3645	42.4		10	29	58	0
PUNT RETUR	RNS	No	FC	Yds	Avg	L	g	TD
Gray		30	20	303	10.1	2		0
Hannah		5	1	36	7.2	1		0
Oilers		35	21	339	9.7	2	0	0
Opponents		35	17	288	8.2	72	t	1
KICKOFF RE	TUR	NS	No	Yds	Avg	L	g	TD
Gray			53	1183	22.3	5		0
R. Thomas			3	48	16.0	2		0
Butts			2	14	7.0	1-		0
Lundy			2	28	14.0	1		0
Barnes			1	-4	-4.0		4	0
Bowden			1	6	6.0		6	0

Bowden	1	6	6.0	6	0
R. Lewis	1	5	5.0	5	0
Wortham	1	3	-3.0	-3	0
Oilers	64	1277	20.0	54	0
Opponents	78	1467	18.8	47	0
FIELD GOALS	1-19	20-29	30-39	40-49	50+
Del Greco	3/3	3/3	8/8	10/12	3/5
Oilers	3/3	3/3	8/8	10/12	3/5

Del Greco: (19G) (43G) (41N) (29G, 53G, 32G, 52N) (19G, 50G, 44G) (46N, 39G) (19G, 45G, 41G, 50N, 39G) (44G, 45G, 37G) (40G, 34G, 34G, 23G) () () () (47G) (49G, 53G, 24G) (39G,

7/7

5/7

6/8

0/0

Opponents: (36N, 26G) (42G, 40G) () () (22G) (38G) (28G, 22G, 47G, 35G) (38N) (50N, 20G) (33G, 49G, 27G) (47G, 21G) (56G, 48N, 35G) () (36G, 49N) () (44G)

Opponents

SACKS
Cook 4.5, Ford 4.5, Robinson 3.5, Barrow 3.0, Walker 2.5, Davidson 2.0, Montgomery 2.0, Bishop 1.5, McGhee 1.5, Bowden 1.0, Childress 1.0, Jackson 1.0, D. Lewis 1.0. Wortham 1.0 Oilers 30.0, Opponents 32.0

TACKLES (Solo-Assists-Total)
Bishop (75-22-97), Barrow (54-32-86), Robinson (48-24-72), Cecil (44-16-60), D. Lewis (50-8-58), Dishman (48-10-58), Bowden (38-13-51), Montgomery (26-20-46), Ford (27-16-43), Wortham (23-15-38), Walker (22-10-32), Davidson (16-16-32), Barnes (21-2-23), Cook (13-9-22), Jackson (17-4-21), O. Harris (10-9-19), Veasey (14-3-17), Childress (8-7-15), A. Smith (5-2-7), McGhee (4-3-7), T. Hunter (6-0-6), Evans (2-1-3), Robertson (2-0-2), Hall(1-1-2), Logan (1-0-1) Team Totals: 575-243-818

PASSING	Att	Cmp	Pct	Yards	Yds/Att	TD	Int	Lg	Sk/Yds	Rating
Chandler	356	225	63.2	2460	6.91	17	10	76t	21/173	87.8
Furrer	99	48	48.5	483	4.88	2	7	48	5/35	40.1
McNair	80	41	51.3	569	7.11	3	1	53	6/63	81.7
Camarillo	1	0	0.0	0	0.00	0	0	0	0/0	39.6
Oilers	536	314	58.6	3512	6.55	22	18	76t	32/271	77.9
Opponents	553	289	52.3	3325	6.01	24	21	76t	30/200	69.3

USUAL STARTING LINEUP OFFENSE

O L.	<i>_</i>
WR	Haywood Jeffires (84)
LT	Brad Hopkins (72)
LG	Bruce Matthews (74)
С	Mark Stepnoski (53)
RG	Kevin Donnalley (77)
RT	David Williams (73)
	Irv Eatman (75)
TF	Frank Wycheck (89)

WR Chris Sanders (81) Chris Chandler (12) RB Rodney Thomas (20) FΒ Todd McNair (48)

Kenny Davidson (90) Anthony Cook (78) LE LT Gary Walker (86) Ray Childress (79) RT Glenn Montgomery (94) Henry Ford (92) RE Eddie Robinson (50) LLB MLB Micheal Barrow (56) Joe Bowden (58) Cris Dishman (28) RI B LCB RCB Darryll Lewis (29) SS Blaine Bishop (23)

Chuck Cecil (26)

SPECIALISTS

Al Del Greco (3) Rich Camarillo (16)

Pro Bowl All-Pro

FS

GM: Floyd Reese; Head Coach: Jeff Fisher

Asst. Coaches: Jerry Rhome (off. coord.), Steve Sidwell (def. coord.), Larry Beightol (OL), Dick Coury (off. asst./ passing game), Mike Munchak (off. asst./qual. control), Rex Norris (DL), Clancy Pendergast (def. asst./qual. control), Rod Perry (DB), Russ Purnell (ST), Sherman Smith (RB), Les Steckel (WR/TE), Trooper Taylor (minority intern), Steve Watterson (strength & rehab.), Gregg Williams (LB)

AMERICAN FOOTBALL CONFERENCE STANDINGS AFC EAST w 1 Pct

Buffalo	10	6	0	.625
* Indianapolis	9	7	0	.563
* Miami	9	7	0	.563
New England	6	10	0	.375
N.Y. Jets	3	13	0	.188
AFC CENTRAL	W	L	Т	Pct
Pittsburgh	11	5	0	.688
Cincinnati	7	9	0	.438
Houston	7	9	0	.438
Cleveland	5	11	0	.313
Jacksonville	4	12	0	.250
AFC WEST	W	L	Т	Pct
Kansas City	13	3	0	.813
* San Diego	9	7	0	.563
Seattle	8	8	0	.500
Denver	8	8	0	.500
Oakland	8	8	0	.500

NATIONAL FOOTBALL CONFERENCE STANDINGS

NFC EAST	W	L	Т	Pct
Dallas	12	4	0	.750
* Philadelphia	10	6	0	.625
Washington	6	10	0	.375
N.Y. Giants	5	11	0	.313
Arizona	4	12	0	.250
AFC CENTRAL	W	L	Т	Pct
Green Bay	11	5	0	.688
* Detroit	10	6	0	.625
Chicago	9	7	0	.563
Minnesota	8	8	0	.500
Tampa Bay	7	9	0	.438
AFC WEST	W	L	Т	Pct
San Francisco	11	5	0	.688
* Atlanta	9	7	0	.563
St. Louis	7	9	0	.438
Carolina	7	9	0	.438
New Orleans	7	9	0	.438

1994 SEASON (2-14 REGULAR SEASON, 0-0 PLAYOFFS) · 4TH PLACE AFC CENTRAL

DATE	OPPONENT	SCORE	W/L	ATT
Sep. 4	at Indianapolis	21-45	L	47,372
Sep. 11	at Dallas	17-20	L	64,402
Sep. 18	BUFFALO	7-15	L	55,424
Sep. 25	CINCINNATI	20-13	W	44,253
Oct. 3	at Pittsburgh	14-30	L	57,274
Oct. 9	BYE			
Oct. 13	CLEVELAND	8-11	L	50-364
Oct. 24	at Philadelphia	6-21	L	65,233
Oct. 30	at L.A. Raiders	14-17	L	40,473
Nov. 6	PITTSBURGH	9-12*	L	47,822
Nov. 13	at Cincinnati	31-34	L	54,908
Nov. 21	NY GIANTS	10-13	L	53,201
Nov. 27	at Cleveland	10-34	L	65,088
Dec. 4	ARIZONA	12-30	L	39,821
Dec. 11	SEATTLE	14-16	L	31,453
Dec. 18	at Kansas City	9-31	L	79,319
Dec. 24	NY JETS	24-10	W	31,176
* Overtime				
		TITANS	3	OPP

	TITANS	OPP
Total First Downs	278	275
Rushing	97	112
Passing	158	132
Penalty	23	31
3rd Down: Made/Att	78/224	80/219
3rd Down Pct.	34.8	36.5
4th Down: Made/Att	9/18	3/10
4th Down Pct.	50.0	30.0
Possession Avg.	29:06	30:54
Total Net Yards	4481	4915
Avg. Per Game	280.1	307.2
Total Plays	1036	971
Avg. Per Play	4.3	5.1
Net Yards Rushing	1682	2120
Avg. Per Game	105.1	132.5
Total Rushes	417	540
Net Yards Passing	2799	2795
Avg. Per Game	174.9	174.7
Sacked/Yards Lost	65/417	31/168
Gross Yards	3216	2963
Att./Comp.	554/274	400/221
Completion Pct.	49.5	55.3
Had Intercepted	17	14
Punts/Average	96/42.9	82/42.0
Net Punting Avg.	96/36.4	82/36.9
Penalties/Yards	115/959	102/807
Fumbles/Ball Lost	42/25	20/12
Touchdowns	25	37
Rushing	10	17
Passing	13	18
Returns	2	2

BY PERIODS		1	2		3 4	4 0	T	PTS
Oilers		45	56	2	5 10	0	0	226
Opponents		57	122	6	0 11	0	3	352
SCORING	TD	RU	PA	RT	PAT	FG	S	TP
Del Greco	0	0	0	0	18/18	16/20	0	66
Jeffires	6	0	6	0			0	42
G. Brown	5	4	1	0			0	30
White	4	3	1	0			0	24
Givins	2	0	1	1			0	12
Slaughter	2	0	2	0			0	12
Tolliver	2	2	0	0			0	12
Carter	1	0	1	0			0	6
Coleman	1	0	1	0			0	6
Dishman	1	0	0	1			0	6
Richardson	1	1	0	0			0	6
R. Brown	0	0	0	0			0	2
Lathon	0	0	0	0			1	2
Oilers	25	10	13	2	18/18	16/20	1	226
Opponents	37	17	18	2	34/35	30/31	1	352

2-Pt Conversions: Jeffires 3, R. Brown, Oilers 4-7, Opponents 2-2

RUSHING	No	Yds	Avg	Lg	TD
White	191	757	4.0	33	3
G. Brown	169	648	3.8	18	4
Richardson	30	217	7.2	18	1
Tolliver	12	37	3.1	10	2
Carlson	10	17	1.7	6	0
Tillman	2	12	6.0	9	0
Coleman	1	2	2.0	2	0
Wellman	1	-3	-3.0	-3	0
Givins	1	-5	-5.0	-5	0
Oilers	417	1682	4.0	33	10
Opponents	540	2120	3.9	52	17

RECEIVING	No	Yds	Avg	Lg	TD
Slaughter	68	846	12.4	57	2
Jeffires	68	783	11.5	50	6
Givins	36	521	14.5	76t	1
White	21	188	9.0	41	1
Coleman	20	298	14.9	81	1
G. Brown	18	194	10.8	24	1
Carter	11	74	6.7	19	1
Wellman	10	112	11.2	25	0
McNair	8	78	9.8	21	0
R. Lewis	4	48	12.0	19	0
R. Brown	4	34	8.5	11	0
Hannah	3	24	8.0	11	0
Maston	2	12	6.0	10	0
Mills	1	4	4.0	4	0
Oilers	274	3216	11.7	81	13
Opponents	221	2963	13.4	55	18
INTERCEPTIONS	No	Yds	Avg	Lg	TD
D. Lewis	5	57	11.4	20	0
Dishman	4	74	18.5	38	1
Robertson	3	90	30.0	41	0
Bishop	1	21	21.0	21	0
St. Jackson	1	0	0.0	0	0
Oilers	14	242	17.3	41	1
Opponents	17	188	11.1	41	0

Оррононо			••			4		٠	
PUNTING	No	Yds	Avg	Net	ТВ	In	Lg	В	
Camarillo	96	4115	42.9	36.4	9	35	58	0	
Oilers	96	4115	42.9	36.4	9	35	58	0	
Opponents	82	3443	42.0	36.9	7	31	56	0	

PUNT RETURNS	No	FC	Yds	Avg	Lg	TD
Givins	37	9	210	5.7	78t	1
Hannah	9	0	58	6.4	13	0
Coleman	2	2	13	6.5	10	0
Dishman	1	0	0	0.0	0	0
Robertson	1	1	0	0.0	0	0
Oilers	50	12	281	5.6	78t	1
Opponents	50	16	438	8.8	82t	1
KICKOFF RETUR	NS	No	Yds	Avg	Lg	TD

KICKOFF RETURNS	No	Yds	Avg	Lg	TD
McNair	23	481	20.9	44	0
Mills	15	282	18.8	34	0
St. Jackson	14	285	20.4	40	0
White	8	167	20.9	28	0
Hannah	5	116	23.2	39	0
Tillman	4	51	12.8	19	0
Bishop	2	18	9.0	11	0
Teeter	2	9	4.5	9	0
Givins	1	27	27.0	27	0
Oilers	74	1436	19.4	44	0
Opponents	48	832	17.3	35	0

FIELD GOALS	1-19	20-29	30-39	40-49	50+
Del Greco	0/0	4/5	4/4	7/8	1/3
Oilers	0/0	4/5	4/4	7/8	1/3
Opponents	0/0	10/10	7/7	11/11	2/3

Del Greco: (55N) (41G) () (45G, 24G) (48N) (29N) (21G, 24G) (52N) (32G, 49G, 38G) (34G) (43G) (42G) (38G) () (48G) (28G, 50G, 42G)

Opponents: (42G) (45G, 29G) (37G, 42G, 48G, 29G, 48G) (21G, 49G) (42G, 25G, 22G) (50N, 35G) () (35G) (50G, 39G, 37G, 40G) (50G, 40G) (26G, 37G) (37G, 23G) (25G, 23G) (40G) (21G) (49G)

SACKS

Lathon 8.5, Childress 6.0, Davidson 6.0, Montgomery 3.0, Barrow 2.5, A. Smith 2.5, Bishop 1.5, St. Jackson 1.0 Oilers 31.0, Opponents 65.0

TACKLES (Solo-Assists-Total)
A. Smith (97-45-142), Bishop (75-37-112), Robertson (80-31-111), Barrow (57-37-94), Childress (49-19-68), Davidson (47-21-68), Dishman (53-13-66), Robinson (41-25-66), Montgomery (45-19-64), D. Lewis (43-12-55), Lathon (36-16-52), McDowell (18-6-24), Wortham (15-7-22), Roberts (15-4-19), Bowden (7-6-13), St. Jackson (10-2-12), Ford (10-1-11), Teeter (7-0-7), Orlando (5-1-6), McCants (3-2-5), Davis (2-0-2), Faryniarz (1-0-1) Team Totals: 716-304-1020

PASSING	Att	Cmp	Pct	Yards	Yds/Att	TD	Int	Lg	Sk/Yds	Rating
Tolliver	240	121	50.4	1287	5.36	6	7	44	27/166	62.6
Richardson	181	94	51.9	1202	6.64	6	6	76t	23/136	70.3
Carlson	132	59	44.7	727	5.51	1	4	81	15/115	52.2
Camarillo	1	0	0.00	0	0.00	0	0	0	0/0	39.6
Oilers	554	274	49.5	3216	5.81	13	17	81	65/417	62.5
Opponents	400	221	55.3	2963	7.41	18	14	55	31/168	79.4

USUAL STARTING LINEUP

Haywood Jeffires (80)
Webster Slaughter (84)
Brad Hopkins (72)
John Flannery (55)
Bruce Matthews (74)
Kevin Donnalley (77)
David Williams (75)
Pat Carter (85)
Ernest Givins (81)
Billy Joe Tolliver(11)
Cody Carlson (14)
Bucky Richardson (7)
Lorenzo White (44)

DEFENSE

OFFENSE

Kenny Davidson (90) LE Ray Childress (79) Glenn Montgomery (94) Lamar Lathon (57) RT RE Eddie Robinson (50) MLB Al Smith (54) Micheal Barrow (56) RI B Cris Dishman (28) LCB RCB Darryll Lewis (29) Blaine Bishop (23) Marcus Robertson (31) SS FS

Gary Brown (33)

SPECIALISTS

Al Del Greco (3) Rich Camarillo (16)

Pro Bowl

All-Pro

GM: Floyd Reese; Head Coach: Jack Pardee (10 games), Jeff Fisher (six games)

Asst. Coaches: Kevin Gilbride (asst. head coach/off.), Dick Coury (off. coord.), Jeff Fisher (def. coord.*), Charlie Baggett (WR), Tom Bettis (DB), Frank Bush (qual. control), Frank Novak (ST/RB), Jim Stanley (DL), Steve Watterson (strength & rehab.), Gregg Williams (LB), Bob Young (OL)

AMERICAN FOOTBALL CONFERENCE STANDINGS AFC EAST Pct

Miami	10	6	0	.625
* New England	10	6	0	.625
Indianapolis	8	8	0	.500
Buffalo	7	9	0	.438
N.Y. Jets	6	10	0	.375
AFC CENTRAL	W	L	Т	Pct
Pittsburgh	12	4	0	.750
* Cleveland	11	5	0	.688
Cincinnati	3	13	0	.188
Houston	2	14	0	.125
AFC WEST	W	L	Т	Pct
San Diego	11	5	0	.688
 * Kansas City 	9	7	0	.563
L.A. Raiders	9	7	0	.563
Denver	7	9	0	.438
Seattle	6	10	Ω	375

NATIONAL FOOTBALL CONFERENCE STANDINGS

NFC EAST	W	L	Т	Pct
Dallas	12	4	0	.750
N.Y. Giants	9	7	0	.563
Arizona	8	8	0	.500
Philadelphia	7	9	0	.438
Washington	3	13	0	.188
NFC CENTRAL	W	L	Т	Pct
Minnesota	10	6	0	.625
 * Green Bay 	9	7	0	.563
* Detroit	9	7	0	.563
* Chicago	9	7	0	.563
Tampa Bay	6	10	0	.375
NFC WEST	W	L	Т	Pct
San Francisco	13	3	0	.813
New Orleans	7	9	0	.438
Atlanta	7	9	0	.438
L.A. Rams	4	12	0	.250

^{*} Wild Card for Playoffs

^{*} Coord. for first 10 games; head coach last six games

1993 SEASON (12-4 REGULAR SEASON, O-1 PLAYOFFS) · IST PLACE AFC CENTRAL

DATE	OPPONENT	OPPONENT SCORE V		ATT
Sep. 5	at New Orleans	21-33	L	69,029
Sep.12	KANSAS CITY	30-0	W	59,780
Sep. 19	at San Diego	17-18	L	58,519
Sep. 26	L.A. RAMS	13-28	L	53,072
Oct. 3	BYE			
Oct. 11	at Buffalo	7-35	L	79,613
Oct. 17	at New England	28-14	W	51,037
Oct. 24	CINCINNATI	28-12	W	50,039
Oct. 31	BYE			
Nov. 7	SEATTLE	24-14	W	50,447
Nov. 14	at Cincinnati	38-3	W	42,347
Nov. 21	at Cleveland	27-20	W	71,668
Nov. 28	PITTSBURGH	23-3	W	61,238
Dec. 5	ATLANTA	33-17	W	58,186
Dec. 12	CLEVELAND	19-17	W	58,720
Dec. 19	at Pittsburgh	26-17	W	57,592
Dec. 25	at San Francisco	10-7	W	61,744
Jan. 2	NY JETS	24-0	W	61,040
Jan. 16	KANSAS CITY	20-28	L	64,011
* Overtime				

		TITANS	OPP
Total First Downs		330	289
Rushing		101	73
Passing		208	184
Penalty		21	32
3rd Down: Made/Att		94/211	64/208
3rd Down Pct.		44.5	30.8
4th Down: Made/Att		3/12	12/24
4th Down Pct.		25.0	50.0
Possession Avg.		31:48	28:12
Total Net Yards		5658	4874
Avg. Per Game		353.6	304.6
Total Plays		1066	1003
Avg. Per Play		5.3	4.9
Net Yards Rushing		1792	1273
Avg. Per Game		112.0	79.6
Total Rushes		409	369
Net Yards Passing		3866	3601
Avg. Per Game		241.6	225.1
Sacked/Yards Lost		43./279	52/313
Gross Yards		4145	3914
Att./Comp.		614/357	582/302
Completion Pct.		58.1	51.9
Had Intercepted		25	296
Punts/Average		56/45.3	79/43.7
Net Punting Avg.		56/38.7	79/36.9
Penalties/Yards		132/1005	103/791
Fumbles/Ball Lost		37/20	32/17
Touchdowns		40	26
Rushing		11	9
Passing		23	16
Returns		6	1
BY PERIODS 1	2	3 4	OT PTS

Oilers		68	131	7	5 9	4	0	368
Opponents		40	73	5	0 7	5	0	238
SCORING	TD	RU	PA	RT	PAT	FG	s	TP
Del Greco	0	0	0	0	39/40	29/34	0	126
G. Brown	8	6	2	0			0	48
Jeffires	6	0	6	0			0	36
Slaughter	5	0	5	0			0	30
Givins	4	0	4	0			0	24
Duncan	3	0	3	0			0	18
Carlson	2	2	0	0			0	12
White	2	2	0	0			0	12
Childress	1	0	0	1			0	6
Dishman	1	0	0	1			0	6
Harris	1	0	1	0			0	6
Jackson	1	0	0	1			0	6
Lewis	1	0	0	1			0	6
Moon	1	1	0	1			0	6
Orlando	1	0	0	1			0	6
Robertson	1	0	0	1			0	6
Tillman	1	0	1	0			0	6
Wellman	1	0	1	0			0	6
Oilers	40	11	26	6	39/40	29/34	1	368
Opponents	26	9	16	1	25/26	19/28	0	238
BUISHING			No	Vd	e Av	a I		TD

RUSHING	No	Yds	Avg	Lg	TD
G. Brown	195	1002	5.1	26	6
White	131	465	3.5	14	2
Moon	48	145	3.0	35	1
Tillman	9	94	10.4	34	C

PASSING	Att	Cmp	Pct	Yards	Yds/Att	TD	Int	Lg	Sk/Yds	Rating
Moon	520	303	58.3	3485	6.70	21	21	80t	34/218	75.2
Carlson	90	51	56.7	605	6.72	2	4	47	8/53	66.2
Richardson	4	3	75.0	55	13.75	0	0	34	1/8	116.7
Oilers	614	357	58.1	4145	6.75	23	25	80t	43/279	74.2
Opponents	582	302	51.9	3914	6.73	16	26	53t	52/313	63.9

C 7 KLUULAK 3L	,ווטכאי	UI	FLAI	וכווט	- 191
Carlson	14	41	2.9	10t	2
Givins	6	19	3.2	16	0
Maston	1	10	10.0	10	0
Richardson	2	9	4.5	11	0
Wellman	2	6	3.0	4	0
Coleman	1	1	1.0	1	0
Oilers	409	1792	4.4	35	11
	369	1273	3.4	29	9
Opponents	309	12/3	3.4	29	9
RECEIVING	No	Yds	Avg	Lg	TD
Slaughter	77	904	11.7	41	5
Givins	68	887	13.0	80t	4
Jeffires	66	753	11.4	66t	6
Duncan	41	456	11.1	47	3
White	34	229	6.7	20	0
Wellman	31	430	13.9	44	1
G. Brown	21	240	11.4	38t	2
Coleman	9	129	14.3	25	0
Harris	4	53	13.3	17t	1
R. Brown	2	30	15.0	26	0
Maston	1	14	14.0	14	0
Norgard	1	13	13.0	13	0
Tillman	1	4	4.0	4t	1
Drewrey	1	3	3.0	3	0
Oilers	357	4145	11.6	80t	23
Opponents	302	3914	13.0	53t	16
INTERCEPTIONS	No	Yds	Avg	Lg	TD
Robertson	7	137	19.6	69	0
Dishman	6	74	12.3	30	0
Jackson	5	54	10.8	22t	1
Orlando	3	68	22.7	38+	1

Robertson			/	137	19.6	ь	9	U
Dishman			6	74	12.3	3	0	0
Jackson			5	54	10.8	22	2t	1
Orlando			3	68	22.7	38	3t	1
McDowell			3	31	10.3	1	3	0
Lewis			1	47	47.0	47	7t	1
Bishop			1	1	1.0		1	0
Oilers			26	412	15.8	6	9	3
Opponents			25	309	12.4	4	2	0
								_
PUNTING	No	Yds	Avg	Net	TB	ln	Lg	<u>B</u>
Montgomery	54	2462	45.6	39.1	5	13	77	0
Sullivan (TM)	2	73	36.5	26.5	1	1	37	0

PUNT RETURNS	No	FC	Yds	Avg	Lg	TD
Drewrey	41	19	275	6.7	18	0
Oilers	41	19	275	6.7	18	0
Opponents	28	5	249	8.9	30	0
KICKOFF RETUR	NS	No	Yds	Ava	La	TD

45.3

43.7

38.7

36.9 13

2535

3454

KICKOTT KETOKING	140	i us	Avy	-y	10
Drewrey	15	293	19.5	34	0
Mills	11	230	20.9	37	0
Coleman	3	37	12.3	16	0
G. Brown	2	29	14.5	16	0
Oilers	31	589	19.0	37	0
Opponents	60	1062	17.7	36	0

FIELD GOALS	1-19	20-29	30-39	40-49	50+
Del Greco	0/0	13/13	8/9	4/5	4/7
Oilers	0/0	13/13	8/9	4/5	4/7
Opponents	1/1	6/7	5/6	4/9	3/5

Del Greco: (50N) (25G, 22G, 50G) (27G) (52G, 25G) () () () () (33G, 51G, 39G) (39G) (34N, 28G, 30G) (43G, 21G, 28G) (52G, 43G, 56N, 52N, 21G, 36G) (27G, 48G, 49G, 25G) (41N, 34G, 22G, 33G, 21G) (24G) (38G)

Opponents: (28G, 37G, 18G, 47G) (46N) (34G, 34G, 27G, 27G, 36G, 27G) (47N) (54N) (42B) (53G,50G) () (46G) (21G, 44G) (42G) (30G) (53G, 46N, 56N) (26G) (47N, 24B) (36N)

SACKS

Oilers

Opponents

Jones 13.0, Fuller 10.0, Childress 9.0, Gl. Montgomery 6.0, L. Williams 3.0, Lathon 2.0, Marshall 2.0, Barrow 1.0, Bishop 1.0, McDowell 1.0, Robinson 1.0, Teeter 1.0, Bowden 1.0

Oilers 52.0, Opponents 43.0

onero ez.e, opponento 40.0

TACKLES (Solo-Assists-Total)
Smith (67-28-95), Robertson (62-20-82), Dishman (68-10-78),
McDowell (56-19-75), Childress (45-13-58), Robinson (42-1557), Jackson (45-10-55), S. Jones (42-12-54), Gl. Montgomery
(35-10-45), Lathon (29-10-39), Fuller (29-8-37), Marshall (28-937), Bowden (19-9-28), Bishop (24-3-27), Barrow (21-5-26), Orlando (16-2-18), L. Williams (8-8-16), Lewis (13-1-14), T. Brown
(4-0-4), McCants (4-0-4), Teeter (3-2-5), Hoage (3-0-3)

Team Totals: 663-194-857

USUAL STARTING LINEUP

OFFENSE

Haywood Jeffires (84) WR Webster Slaughter (89) WR Brad Hopkins (72) Mike Munchak (63) Bruce Matthews (74) LG С RG Doug Dawson (66) RT David Williams (73) WR Ernest Givins (81)
Curtis Duncan (80) WR Warren Moon (1) RB Gary Brown (33)

Lorenzo White (44)

DEEENSE

William Fuller (95) Ray Childress (79) LE LT RT Glenn Montgomery (94) RE Sean Jones (96) LLB Eddie Robinson (50) MLB Al Smith (54) RLB Wilber Marshall (58) LCB Cris Dishman (28) Steve Jackson (24) Bubba McDowell (25) **RCB** SS Marcus Robertson (31)

SPECIALISTS

K Al Del Greco (3)
P Greg Montgomery (9)

Pro Bowl All-Pro

AFC EAST

0

GM: Mike Holovak; Head Coach: Jack Pardee Asst. Coaches: Kevin Gilbride (off. coord.), Buddy Ryan (def. coord.), Charlie Baggett (WR), Tom Bettis (DB), Frank Bush (qual. control), Ronnie Jones (LB), Frank Novak (RB), Jim Stanley (DL), Steve Watterson (strength & rehab.), Gregg Williams (ST), Bob Young (OL)

AMERICAN FOOTBALL CONFERENCE STANDINGS

Pct

w

Buffalo	12	4	0	.750
Miami	9	7	0	.563
N.Y. Jets	8	8	0	.500
New England	5	11	0	.313
Indianapolis	4	12	0	.250
AFC CENTRAL	W	L	Т	Pct
Houston	12	4	0	.750
* Pittsburgh	9	7	0	.563
Cleveland	7	9	0	.438
Cincinnati	3	13	0	.188
AFC WEST	W	L	Т	Pct
Kansas City	11	5	0	.688
 L.A. Raiders 	10	6	0	.625
* Denver	9	7	0	.563
San Diego	8	8	0	.500
Seattle	6	10	Ω	375

NATIONAL FOOTBALL CONFERENCE STANDINGS

NFC EAST	w	L	Т	Pct
Dallas	12	4	0	.750
* N.Y. Giants	11	5	0	.688
Philadelphia	8	8	0	.500
Phoenix	7	9	0	.438
Washington	4	12	0	.250
NFC CENTRAL	W	L	Т	Pct
Detroit	10	6	0	.625
* Minnesota	9	7	0	.563
 * Green Bay 	9	7	0	.563
Chicago	7	9	0	.438
Tampa Bay	5	11	0	.313
NFC WEST	W	L	Т	Pct
San Francisco	10	6	0	.625
New Orleans	8	8	0	.500
Atlanta	6	10	0	.375
L.A. Rams	5	11	0	.313

1992 SEASON (10-6 REGULAR SEASON, 0-1 PLAYOFFS) · 2ND PLACE AFC CENTRAL

DATE	OPPONENT	SCORE	W/L	ATT
Sep. 6	PITTSBURGH	24-29	L	63,713
Sep. 13	at Indianapolis	20-10	W	44,851
Sep. 20	KANSAS CITY	23-20*	W	60,955
Sep. 27	SAN DIEGO	27-0	W	57,491
Oct. 4	BYE			
Oct. 11	at Cincinnati	38-24	W	54,254
Oct. 18	at Denver	21-27	L	74,827
Oct. 25	CINCINNATI	26-10	W	58,701
Nov. 1	at Pittsburgh	20-21	L	58,074
Nov. 8	CLEVELAND	14-24	L	57,348
Nov. 15	at Minnesota	17-13	W	56,726
Nov. 22	at Miami	16-19	L	63,597
Nov. 26	at Detroit	24-21	W	73,711
Dec. 7	CHICAGO	24-7	W	62,193
Dec. 13	GREEN BAY	14-16	L	57,285
Dec. 20	at Cleveland	17-14	W	59,898
Dec. 27	BUFFALO	27-3	W	61,742
Jan. 3 * Overtime	at Buffalo	38-41*	L	75,141

	TITANS	OPP
Total First Downs	339	254
Rushing	101	93
Passing	217	139
Penalty	21	22
3rd Down: Made/Att	72/170	68/194
3rd Down Pct.	42.4	35.1
4th Down: Made/Att	3/9	7/14
4th Down Pct.	33.3	50.0
Possession Avg.	31:09	28:51
Total Net Yards	5655	4211
Avg. Per Game	353.4	263.2
Total Plays	958	907
Avg. Per Play	5.9	4.6
Net Yards Rushing	1626	1634
Avg. Per Game	101.6	102.1
Total Rushes	353	412
Net Yards Passing	4029	2577
Avg. Per Game	251.8	161.1
Sacked/Yards Lost	32/202	50/321
Gross Yards	4231	2898
Att./Comp.	573/373	445/248
Completion Pct.	65.1	55.7
Had Intercepted	23	20
Punts/Average	55/45.2	68/43.2
Net Punting Avg.	55/37.3	68/38.6
Penalties/Yards	111/824	114/886
Fumbles/Ball Lost	28/12	24/11
Touchdowns	41	28
Rushing	10	6
Passing	27	20
Returns	4	2

Opponents		23	96	5	0 8	9	0	258
SCORING	TD	RU	PA	RT	PAT	FG	s	TP
Del Greco	0	0	0	0	41/41	21/27	0	104
Givins	10	0	10	0			0	60
Jeffires	9	0	9	0			0	54
White	8	7	1	0			0	48
Slaughter	4	0	4	0			0	24
L. Harris	2	0	2	0			0	12
G. Brown	1	1	0	0			0	6
Carlson	1	1	0	0			0	6
Childress	1	0	0	1			0	6
Duncan	1	0	1	0			0	6
Fuller	1	0	0	1			0	6
McDowell	1	0	0	1			0	6
Meads	1	0	0	1			0	6
Moon	1	1	0	0			0	6
Oilers	41	10	27	4	41/41	21/27	1	352
Opponents	28	6	20	2	27/28	21/26	0	258

BY PERIODS

81

Oilers

RUSHING	No	Yds	Avg	Lg	TD
White	265	1226	4.6	44	7
Moon	27	147	5.4	23	1
G. Brown	19	87	4.6	26	1
Carlson	27	77	2.9	13	1
Givins	7	75	10.7	44	0
Slaughter	3	20	6.7	10	0
L. Harris	1	8	8.0	8	0
Tillman	1	1	1.0	1	0
Richardson	1	-1	-1.0	-1	0
Gr. Montgomery	2	-14	-7.0	0	0
Oilers	353	1626	4.6	44	10
Opponents	412	1634	4.0	67t	6

DEOEM/NO			M-	V-1-	A	1	
RECEIVING			No	Yds	Avg	Lg	<u>TD</u>
Jeffires			90	913	10.1	47	9
Duncan			82	954	11.6	72	1
Givins			67	787	11.7	41	10
White			57	641	11.2	69t	1
Slaughter			39	486	12.5	36t	4
L. Harris			35	435	12.4	47	2
Coleman			2	10	5.0	6	0
G. Brown			1	5	5.0	5	0
Oilers		:	373	4231	11.3	72	27
Opponents		:	248	2898	11.7	77t	20
INTERCEPTION	ONS		No	Yds	Avg	Lg	TD
Gray			6	24	4.0	22	0
McDowell			3	52	17.3	26t	1
Dishman			3	34	11.3	17	0
Jackson			3	18	6.0	18	0
Robertson			1	27	27.0	27	0
A. Smith			1	26	26.0	26	0
Dumas			1	0	0.0	0	0
Graf			1	0	0.0	0	0
Jones			1	0	0.0	0	0
Oilers			20	181	9.1	27	1
Opponents			23	367	16.0	57	0
- - - - - - - - - - - - - -							
PUNTING	No	Yds	Avg	Net	ТВ	In Lg	В

PUNTING	No	Yds	Avg	l Ne	t IB	ın	Lg	В	
Montgomery	53	2487	46.9	37.3	3 9	14	66	2	
Oilers	55	2487	45.2	37.3	3 9	14	66	2	
Opponents	68	2939	43.2	38.6	6	23	65	1	
PUNT RETUR	RNS	No	FC	Yds	Avg	Lg		TD	
Slaughter		20	8	142	7.1	20		0	
Coleman		7	4	35	5.0	19)	0	
C. Harris		6	0	17	2.8	13	3	0	
Oilers		33	12	194	5.9	20)	0	
Opponents		31	2	255	8.2	2	5	0	
KICKOFF RE	TUR	NS	No	Yds	Avg	Lg	1	TD	
Coleman			14	290	20.7	28	3	0	
C. Harris			10	206	20.6	42	2	0	
Tillman			10	157	15.7	33	3	0	
Lewis			8	171	21.4	26	ò	0	
Slaughter			1	21	21.0	2	1	0	
G. Brown			1	15	15.0	15	5	0	
Gl. Montgome	ry		1	13	13.0	13	3	0	
Flannery	•		1	12	12.0	12	2	0	
Oilers			46	885	19.2	42	2	0	
Opponents			63	989	15.7	3	5	0	
FIELD GOALS	S		1-19	20-29	30-39	40-49)	50+	

Del Greco	3/3	8/9	5/6	4/8	1/1
Oilers	3/3	8/9	5/6	4/8	1/1
Opponents	0/0	6/7	7/8	5/7	3/4
Del Greco: (36G) (27G,	29N, 200	3) (21G,	54G, 39	G) (49G	, 46N)
		_ `		/- · - ·	′

(39G) (43N) (27G, 47N) (29G, 19G, 39N) (1) (30G) (24G, 41G, 23G, 41N) (46N, 30G) (19G) () (47G) (28G, 18G) () (popenents: (30G, 25G, 37G) (37G) (31G, 52G, 20N) () (29G, 43N) (45G, 28G) (24G) () (44G, 52N) (42G, 51G) (38G, 40G, 29G, 52G) () () () (39G, 36G, 20G) (42N) (40G, 33N)

ОТ

113

80

PTS

352

SACKS
Childress 13.0, L. Williams 11.0, Jones 8.5, Fuller 8, Lathon 1.5, McDowell 1.5, Alm 1.0, Graf 1.0, Jackson 1.0, Lewis 1.0, Robinson 1.0, A. Smith 1.0, Gl. Montgomery 0.5

Oilers 50.0, Opponents 32.0

TACKLES (Solo-Assists-Total)

A. Smith (68-52-120), Childress (64-26-90), J. Gray (56-15-71), McDowell (56-15-71), Robertson (39-32-71), Lathon (40-14-54), Robinson (33-21-54), Jones (34-19-53), Fuller (42-10-52), Dishman (27-13-40), Alm (24-11-35), L. Williams (24-11-35), Jackson (22-11-33), Lewis (21-6-27), Graf (13-9-22), Dumas (13-6-19), D. Smith (11-4-15), Peguee (2-6-8), Meads (2-5-7), Gl. Montgomery (5-1-6), Seale (5-0-5), T. Brown (4-1-5), Orlando (2-3-5), R. Johnson (2-3-5), Roberts (1-0-1), Veasey (1-0-1)

Oilers: (611-294-905)

USUAL STARTING LINEUP OFFENSE

O L.	·0L
WR	Haywood Jeffires (84)
WR	Webster Slaughter (89)
	Leonard Harris (83)
LT	Don Maggs (78)
LG	Mike Munchak (63)
С	Bruce Matthews (74)
RG	Doug Dawson (66)
RT	David Williams (73)
WR	Ernest Givins (81)
WR	Curtis Duncan (80)
QB	Warren Moon (1)

Cody Carlson (6)

Lorenzo White (44)

Milliam Fuller (OF)

DEFENSE

RB

LE	William Fuller (95)
LT	Ray Childress (79)
RT	Jeff Alm (76)
	Doug Smith (99)
RE	Sean Jones (96)
LLB	Lamar Lathon (57)
MLB	Al Smith (54)
MLB RLB	Al Smith (54) Eddie Robinson (50)
RLB	Eddie Robinson (50)
RLB LCB	Eddie Robinson (50) Cris Dishman (28)

SPECIALISTS

Al Del Greco (3) Greg Montgomery (9)

Pro Bowl All-Pro

GM: Mike Holovak; Head Coach: Jack Pardee Asst. Coaches: Kevin Gilbride (off. coord.), Jim Eddy (def. coord.), Frank Bush (LB), Frank Novak (RB), Chris Palmer (WR), Richard Smith (ST/asst. OL), Jim Stanley (DL), Steve Watterson (strength & rehab.), Gregg Williams (qual. control coord.), Bob Young (OL)

AMERICAN FOOTBALL CONFERENCE STANDINGS

AFC EAST	W	L	Т	Pct
Miami	11	5	0	.688
* Buffalo	11	5	0	.688
Indianapolis	9	7	0	.563
N.Y. Jets	4	12	0	.250
New England	2	14	0	.125
AFC CENTRAL	W	L	Т	Pct
Pittsburgh	11	5	0	.688
* Houston	10	6	0	.625
Cleveland	7	9	0	.438
Cincinnati	5	11	0	.313
AFC WEST	W	L	Т	Pct
San Diego	11	5	0	.688
 * Kansas City 	10	6	0	.625
Denver	8	8	0	.500
L.A. Raiders	7	9	0	.438
Seattle	2	14	0	.125

NATIONAL FOOTBALL CONFERENCE STANDINGS

NFC EAST	VV	L	- 1	PCt
Dallas	13	3	0	.813
* Philadelphia	11	5	0	.688
* Washington	9	7	0	.563
N.Y. Giants	6	10	0	.375
Phoenix	4	12	0	.250
NFC CENTRAL	W	L	Т	Pct
Minnesota	11	5	0	.688
Green Bay	9	7	0	.563
Tampa Bay	5	11	0	.313
Chicago	5	11	0	.313
Detroit	5	11	0	.313
NFC WEST	W	L	Т	Pct
San Francisco	14	2	0	.875
* New Orleans	12	4	0	.750
Atlanta	6	10	0	.375
I A Rame	6	10	Λ	375

* Wild Card for Playoffs

NEC EAST

PASSING	Att	Cmp	Pct	Yards	Yds/Att	TD	Int	Lg	Sk/Yds	Rating
Moon	346	224	64.7	2521	7.29	18	12	72	16/105	89.3
Carlson	227	149	65.6	1710	7.53	9	11	65	15/90	81.2
Richardson	0	0	0.0	0	0.0	0	0	0	1/7	0
Oilers	573	373	65.1	4231	7.38	27	23	72	32/202	86.1
Opponents	445	248	55.7	2898	6.51	20	20	77t	50/321	71.9

1991 SEASON (11 PLACE AFC CENTRAL

DATE	OPPONENT	SCORE	W/L	ATT
Sep. 1	L.A. RAIDERS	47-17	W	61,367
Sep. 8	at Cincinnati	30-7	W	56,463
Sep. 16	KANSAS CITY	17-7	W	61,058
Sep. 22	at New England	20-24	L	30,702
Sep. 29	BYE			
Oct. 6	DENVER	42-14	W	59,145
Oct. 13	at NY Jets	23-20	W	70,758
Oct. 20	at Miami	17-13	W	60,705
Oct. 27	CINCINNATI	25-3	W	58,634
Nov. 3	at Washington	13-16*	L	55,096
Nov. 10	DALLAS	26-23*	W	63,001
Nov. 17	CLEVELAND	28-24	W	58,155
Nov. 24	at Pittsburgh	14-26	L	45,795
Dec. 2	PHILADELHIA	6-13	L	62,141
Dec. 8	PITTSBURGH	31-6	W	59,225
Dec. 15	at Cleveland	17-14	W	55,680
Dec. 21	at NY Giants	20-24	L	63,421
Dec. 29	NY JETS	17-10	W	61,485
Jan. 4	at Denver	24-26	L	75,301
* Overtime				

	TITANS	OPP
Total First Downs	353	280
Rushing	99	94
Passing	236	163
Penalty	18	23
3rd Down: Made/Att	97/195	88/219
3rd Down Pct.	49.7	40.2
4th Down: Made/Att	3/9	9/19
4th Down Pct.	33.3	47.4
Possession Avg.	30:28	29:32
Total Net Yards	5987	4757
Avg. Per Game	374.2	297.3
Total Plays	1022	984
Avg. Per Play	5.9	4.8
Net Yards Rushing	1366	1540
Avg. Per Game	85.4	96.3
Total Rushes	331	407
Net Yards Passing	4621	3217
Avg. Per Game	288.8	201.1
Sacked/Yards Lost	24/183	45/305
Gross Yards	4804	3522
Att./Comp.	667/411	532/310
Completion Pct.	61.6	58.3
Had Intercepted	21	20
Punts/Average	53/41.7	74/42.1
Net Punting Avg.	53/36.6	74/36.6
Penalties/Yards	99/784	109/797
Fumbles/Ball Lost	33/19	27/18
Touchdowns	46	26
Rushing	16	8
Passing	24	17
Returns	6	1

Oilers		43	129	6	4 14	7 :	3	386
Opponents		53	81	5	9 5	5 3	3	251
SCORING	TD	RU	PA	RT	PAT	FG	s	TP
Howfield	0	0	0	0	25/29	13/18	0	64
Pinkett	10	9	1	0	20120	13/10	0	60
Del Greco	0	0	0	0	16/16	10/13	0	46
Jeffires	7	0	7	0	10/10	10/13	0	42
				-				
Givins	5	0	5	0			0	30
Duncan	4	0	4	0			0	24
Hill	4	0	4	0			0	24
White	4	4	0	0			0	24
T. Jones	2	0	2	0			0	12
Moon	2	2	0	0			0	12
Brown	1	1	0	0			0	6
Coleman	1	0	1	0			0	6
Dishman	1	0	0	1			0	6
Dumas	1	0	0	1			0	6
Lathon	1	0	0	1			0	6
Lewis	1	0	0	1			0	6
McDowell	1	0	0	1			0	6
A. Smith	1	0	0	1			0	6
Oilers	46	16	24	6	41/46	23/31	0	386
Opponents	26	8	17	1	26/26	23/29	0	251

RUSHING	No	Yds	Avg	Lg	TD
Pinkett	171	720	4.2	32	9
White	110	465	4.2	20	4
Brown	8	85	10.6	39t	1
Moon	33	68	2.1	12	2
Givins	4	30	7.5	23	0

PASSING	Att	Cmp	Pct	Yards	Yds/Att	TD	Int	Lg	Sk/Yds	Rating
Moon	655	404	61.7	4690	7.16	23	21	61t	23/174	81.7
Carlson	12	7	58.3	114	9.50	1	0	68t	1/9	118.1
Oilers	667	411	61.6	4804	7.20	24	21	68t	24/183	82.3
Opponents	532	310	58.3	3522	6.62	17	20	80t	45/305	73.2

I-S REGUI	-AK	2FH2	UN,	I-I PI	.AYU	FFS) •	IST I
Hill			1	1	1.0	1	0
Carlson			4	-3	-0.8	0	0
Oilers			331	1366	4.1	39t	16
Opponents			407	1540	3.8	24	8
RECEIVING			No	Yds	Avg	Lg	TD
Jeffires			100	1181	11.8	44	7
Hill			90	1109	12.3	61t	4
Givins			70	996	14.2	49	5
Duncan			55	588	10.7	42	4
Pinkett			29	228	7.9	36t	1
White			27	211	7.8	20	0
T. Jones			19	251	13.2	68t	2
Coleman			11	138	12.5	26	1
Harris			8	101	12.6	29	0
Brown			2	11	0.5	4	0
Oilers			411	4804	11.7	68t	24
Opponents			310	3522	11.4	80t	17
INTERCEPTION	ONS		No	Yds	Avg	Lg	TD
Dishman			6	61	10.2	43	0
McDowell			4	31	7.8	23	0
Orlando			4	18	4.5	18	0
Lathon			3	77	25.7	52t	1
Lewis			1	33	33.0	33t	1
Dumas			1	19	19.0	19	0
A. Smith			1	16	16.0	16	0
Oilers			20 21	255 296	12.8 14.1	52t 47	2
Opponents			21	296	14.1	47	U
PUNTING	No	Yds	Avg		TB	In Lg	
Montgomery	48	2105	43.9	36.8	4	13 60) 2
Montgomery Sullivan	48 3	2105 106	43.9 35.3	36.8 32.3	4 0	13 60 1 37	0 2
Montgomery Sullivan Oilers	48 3 53	2105 106 2211	43.9 35.3 41.7	36.8 32.3 36.6	4 0 4	13 60 1 37 14 60	0 2 2 2 2 2
Montgomery Sullivan	48 3	2105 106	43.9 35.3	36.8 32.3 36.6	4 0	13 60 1 37	0 2 2 2 2 2
Montgomery Sullivan Oilers Opponents PUNT RETUR	48 3 53 74	2105 106 2211 3115	43.9 35.3 41.7 42.1 FC	36.8 32.3 36.6 36.6 Yds	4 0 4 8	13 60 1 37 14 60 22 64) 2 7 0 0 2 1 1
Montgomery Sullivan Oilers Opponents PUNT RETUR Coleman	48 3 53 74	2105 106 2211 3115 No 22	43.9 35.3 41.7 42.1 FC 8	36.8 32.3 36.6 36.6 Yds	4 0 4 8 Avg 6.3	13 60 1 37 14 60 22 64	0 2 7 0 0 2 1 1
Montgomery Sullivan Oilers Opponents PUNT RETUR Coleman Givins	48 3 53 74	2105 106 2211 3115 No 22 11	43.9 35.3 41.7 42.1 FC 8 0	36.8 32.3 36.6 36.6 Yds 138 107	4 0 4 8 Avg 6.3 9.7	13 60 1 37 14 60 22 64 Lg 24 29	0 2 7 0 0 2 1 1 TD 0 0
Montgomery Sullivan Oilers Opponents PUNT RETUR Coleman Givins Duncan	48 3 53 74	2105 106 2211 3115 No 22 11	43.9 35.3 41.7 42.1 FC 8 0 3	36.8 32.3 36.6 36.6 Yds 138 107 -1	4 0 4 8 Avg 6.3 9.7 -1.0	13 60 1 37 14 60 22 64 Lg 24 29 -1	0 2 7 0 0 2 1 1 TD 0 0
Montgomery Sullivan Oilers Opponents PUNT RETUR Coleman Givins Duncan Jackson	48 3 53 74	2105 106 2211 3115 No 22 11 1	43.9 35.3 41.7 42.1 FC 8 0 3 0	36.8 32.3 36.6 36.6 Yds 138 107 -1 0	4 0 4 8 Avg 6.3 9.7 -1.0 0.0	13 60 1 37 14 60 22 64 24 29 -1 0	0 2 7 0 0 2 4 1 TD 0 0 0 0
Montgomery Sullivan Oilers Opponents PUNT RETUR Coleman Givins Duncan Jackson Robertson	48 3 53 74	2105 106 2211 3115 No 22 11 1 1	43.9 35.3 41.7 42.1 FC 8 0 3 0 0	36.8 32.3 36.6 36.6 Yds 138 107 -1 0	4 0 4 8 8 Avg 6.3 9.7 -1.0 0.0	13 60 1 37 14 60 22 64 29 -1 0 0	0 2 7 0 0 2 4 1 TD 0 0 0 0
Montgomery Sullivan Oilers Opponents PUNT RETUR Coleman Givins Duncan Jackson	48 3 53 74	2105 106 2211 3115 No 22 11 1	43.9 35.3 41.7 42.1 FC 8 0 3 0	36.8 32.3 36.6 36.6 Yds 138 107 -1 0	4 0 4 8 Avg 6.3 9.7 -1.0 0.0	13 60 1 37 14 60 22 64 24 29 -1 0	0 2 7 0 0 2 4 1 TD 0 0 0 0
Montgomery Sullivan Oilers Opponents PUNT RETUR Coleman Givins Duncan Jackson Robertson Oilers Opponents	48 3 53 74 RNS	2105 106 2211 3115 No 22 11 1 1 1 36 29	43.9 35.3 41.7 42.1 FC 8 0 3 0 0	36.8 32.3 36.6 36.6 7ds 138 107 -1 0 0	4 0 4 8 8 6.3 9.7 -1.0 0.0 0.0 6.8 6.6	13 60 1 37 14 66 22 64 29 -1 0 0 29 17	7 0 0 2 1 1 TD 0 0 0 0 0
Montgomery Sullivan Oilers Opponents PUNT RETUF Coleman Givins Duncan Jackson Robertson Oilers Opponents KICKOFF RE	48 3 53 74 RNS	2105 106 2211 3115 No 22 11 1 1 1 36 29	43.9 35.3 41.7 42.1 FC 8 0 3 0 0	36.8 32.3 36.6 36.6 7ds 138 107 -1 0 0 0 244 192 Yds	4 0 4 8 6.3 9.7 -1.0 0.0 0.0 6.8 6.6	13 60 1 37 14 66 22 64 29 -1 0 0 29 17	7 0 0 2 1 1 TD 0 0 0 0 0 0
Montgomery Sullivan Oilers Opponents PUNT RETUR Coleman Givins Duncan Jackson Robertson Oilers Opponents KICKOFF RE Pinkett	48 3 53 74 RNS	2105 106 2211 3115 No 22 11 1 1 1 36 29	43.9 35.3 41.7 42.1 FC 8 0 3 0 0 11 5 No 26	36.8 32.3 36.6 36.6 7ds 138 107 -1 0 0 244 192 7ds 508	4 0 4 8 6.3 9.7 -1.0 0.0 0.0 6.8 6.6 Avg 19.5	13 60 1 37 14 60 22 64 29 -1 0 0 29 17 Lg	0 2 7 0 0 2 1 1 TD 0 0 0 0 0 0 0 0 0 TD 0 0
Montgomery Sullivan Oilers Opponents PUNT RETUF Coleman Givins Duncan Jackson Robertson Oilers Opponents KICKOFF RE Pinkett Coleman	48 3 53 74 RNS	2105 106 2211 3115 No 22 11 1 1 1 36 29	43.9 35.3 41.7 42.1 FC 8 0 3 0 0 11 5 No 26 13	36.8 32.3 36.6 36.6 Yds 138 107 -1 0 0 244 192 Yds 508 256	4 0 4 8 6.3 9.7 -1.0 0.0 0.0 6.8 6.6 Avg 19.5 19.7	13 60 1 37 14 60 22 64 29 -1 0 0 0 29 17 Lg 41 31	0 2 7 0 0 2 1 1 TD 0 0 0 0 0 0 0 0 0 0 0 0 0 0 0 0 0 0
Montgomery Sullivan Oilers Opponents PUNT RETUF Coleman Givins Duncan Jackson Robertson Oilers Opponents KICKOFF RE Pinkett Coleman Brown	48 3 53 74 RNS	2105 106 2211 3115 No 22 11 1 1 1 36 29	43.9 35.3 41.7 42.1 FC 8 0 3 0 0 11 5 No 26 13 3	36.8 32.3 36.6 36.6 7ds 138 107 -1 0 0 244 192 7ds 508 256 30	4 0 4 8 6.3 9.7 -1.0 0.0 0.0 6.8 6.6 Avg 19.5 19.7	13 60 1 37 14 60 22 64 29 -1 0 0 29 17 Lg 41 31 16	0 2 7 0 0 2 1 1 TD 0 0 0 0 0 TD 0 0 0 0 0 0 0 0 0 0 0 0
Montgomery Sullivan Oilers Opponents PUNT RETUR Coleman Givins Duncan Jackson Robertson Oilers Opponents KICKOFF RE Pinkett Coleman Brown Harris	48 3 53 74 RNS	2105 106 2211 3115 No 22 11 1 1 1 36 29	43.9 35.3 41.7 42.1 FC 8 0 3 0 0 11 5 No 26 13 3 2	36.8 32.3 36.6 36.6 7ds 138 107 -1 0 0 244 192 7ds 508 256 30 34	4 0 4 8 6.3 9.7 -1.0 0.0 0.0 6.8 6.6 4vg 19.5 19.7 10.0 17.0	13 66 1 37 14 66 22 64 29 -1 0 0 29 17 Lg 41 31 16	0 2 7 0 0 2 1 1 TD 0 0 0 0 0 TD 0 0 0 0 0 0 0 0 0 0 0 0
Montgomery Sullivan Oilers Opponents PUNT RETUR Coleman Givins Duncan Jackson Robertson Oilers Opponents KICKOFF RE Pinkett Coleman Brown Harriis V. Jones	48 3 53 74 RNS	2105 106 2211 3115 No 22 11 1 1 1 36 29	43.9 35.3 41.7 42.1 FC 8 0 3 0 0 11 5 No 26 13 3 2 1	36.8 32.3 36.6 36.6 Yds 138 107 -1 0 0 244 192 Yds 508 256 30 34 7	4 0 4 8 6.3 9.7 -1.0 0.0 6.8 6.6 Mvg 19.5 19.7 10.0 17.0	13 66 1 37 14 66 22 64 29 -1 0 0 29 17 Lg 41 31 16 19 7	0 2 7 0 0 2 1 1 1 TD 0 0 0 0 0 TD 0 0 0 0 0 0 0 0 0 0 0 0
Montgomery Sullivan Oilers Opponents PUNT RETUF Coleman Givins Duncan Jackson Robertson Oilers Opponents KICKOFF RE Pinkett Coleman Brown Harris V. Jones Flannery	48 3 53 74 RNS	2105 106 2211 3115 No 22 11 1 1 1 36 29	43.9 35.3 41.7 42.1 FC 8 0 3 0 0 11 5 No 26 13 3 2 1	36.8 32.3 36.6 36.6 Yds 138 107 -1 0 0 244 192 Yds 508 256 30 34 7	4 0 4 8 6.3 9.7 -1.0 0.0 0.0 6.8 6.6 19.5 19.7 10.0 17.0 7.0	13 66 1 37 14 66 22 66 24 29 -1 0 0 29 17 Lg 41 31 16 19 7 0	0 2 7 0 0 2 1 1 TD 0 0 0 0 0 0 0 0 0 0 0 0 0 0 0 0 0 0
Montgomery Sullivan Oilers Opponents PUNT RETUR Coleman Givins Duncan Jackson Robertson Oilers Opponents KICKOFF RE Pinkett Coleman Brown Harriis V. Jones	48 3 53 74 RNS	2105 106 2211 3115 No 22 11 1 1 1 36 29	43.9 35.3 41.7 42.1 FC 8 0 3 0 0 11 5 No 26 13 3 2 1	36.8 32.3 36.6 36.6 Yds 138 107 -1 0 0 244 192 Yds 508 256 30 34 7	4 0 4 8 6.3 9.7 -1.0 0.0 6.8 6.6 19.5 19.7 10.0 17.0	13 66 1 37 14 66 22 64 29 -1 0 0 29 17 Lg 41 31 16 19 7	0 2 7 0 0 2 1 1 1 TD 0 0 0 0 0 TD 0 0 0 0 0 0 0 0 0 0 0 0
Montgomery Sullivan Oilers Opponents PUNT RETUF Coleman Givins Duncan Jackson Robertson Oilers Opponents KICKOFF RE Pinkett Coleman Brown Harris V. Jones Flannery Oilers Opponents	48 3 53 74 RNS	2105 106 2211 3115 No 22 11 1 1 1 36 29	43.9 35.3 41.7 42.1 8 0 0 0 11 5 No 26 13 3 2 1 1 1 46 63	36.8 32.3 36.6 36.6 7ds 138 107 -1 0 0 244 192 508 256 30 34 7 0 835 1071	4 0 4 8 8 Avg 6.3 9.7 -1.0 0.0 0.0 6.8 6.6 Avg 19.5 19.7 7.0 0.0 17.0 7.0 0.0 18.2 17.0	13 66 1 37 14 66 22 64 29 -1 0 0 29 17 Lg 41 31 16 19 7 0 41 42	7 0 2 0 2 0 0 0 0 0 0 0 0 0 0 0 0 0 0 0
Montgomery Sullivan Oilers Opponents PUNT RETUF Coleman Givins Duncan Jackson Robertson Oilers Opponents KICKOFF RE Pinkett Coleman Brown Harris V. Jones Filannery Oilers Opponents	48 3 53 74 RNS	2105 106 2211 3115 No 22 11 1 1 1 36 29	43.9 35.3 41.7 42.1 FC 8 0 3 0 0 0 11 5 No 26 13 3 2 1 1 1 46 63	36.8 32.3 36.6 36.6 7ds 138 107 -1 0 0 244 192 7ds 508 256 30 34 7 0 835 1071	4 0 4 8 8 Avg 6.3 9.7 -1.0 0.0 0.0 17.0 17.0 17.0 17.0 18.2 17.0 30-39	13 66 1 37 14 66 22 64 29 -1 0 0 29 17 Lg 41 31 16 19 7 0 41 42	2 2 7 0 0 2 1 1 1 TD 0 0 0 0 0 0 0 0 0 0 0 0 0 0 0 0 0 0
Montgomery Sullivan Oilers Opponents PUNT RETUR Coleman Givins Duncan Jackson Robertson Oilers Opponents KICKOFF RE Pinkett Coleman Brown Harriis V. Jones Flannery Oilers Opponents Flannery Oilers Opponents Flannery Harriis Harrii	48 3 53 74 RNS	2105 106 2211 3115 No 22 11 1 1 1 36 29	43.9 35.3 41.7 42.1 FC 8 0 3 0 0 0 11 5 No 26 13 3 2 2 1 1 1 46 63	36.8 32.3 36.6 36.6 138 107 -1 0 0 244 192 Yds 256 30 34 7 0 0 835 1071	4 0 4 8 8 8 9.7 -1.0 0.0 0.0 6.8 6.6 6.6 6.6 6.7 10.0 17.0 0.0 17.0 17.0 17.0 18.2 17.0 18.2 17.0 4/6	13 66 1 37 14 66 22 64 29 -1 0 0 0 29 -1 7 Lg 41 31 16 19 7 0 41 42 40-49 1/2	7
Montgomery Sullivan Oilers Opponents PUNT RETUF Coleman Givins Duncan Jackson Robertson Oilers Opponents KICKOFF RE Pinkett Coleman Brown Harris V. Jones Flannery Oilers Opponents Field Goal Howfield Del Greco	48 3 53 74 RNS	2105 106 2211 3115 No 22 11 1 1 1 36 29	43.9 35.3 41.7 42.1 8 0 0 0 11 5 No 26 13 3 2 1 1 1 46 63	36.8 32.3 36.6 36.6 7ds 138 107 -1 0 0 244 192 508 256 30 34 7 7 0 835 1071 20-29 7/7 4/5	4 0 4 8 8 Avg 6.3 9.7 -1.0 0.0 0.0 6.8 6.6 Avg 19.5 7 0.0 0.0 17.0 17.0 17.0 18.2 17.0 18.2 4/6 2/3	13 66 1 37 14 66 22 64 29 -1 0 0 29 17 Lg 41 31 16 19 7 0 41 42 40-49 1/2 2/3	7 2 2 7 0 0 2 2 1 1 1 TD 0 0 0 0 0 0 0 0 0 0 0 0 0 0 0 0 0 0
Montgomery Sullivan Oilers Opponents PUNT RETUR Coleman Givins Duncan Jackson Robertson Oilers Opponents KICKOFF RE Pinkett Coleman Brown Harriis V. Jones Flannery Oilers Opponents Flannery Oilers Opponents Flannery Harriis Harrii	48 3 53 74 RNS	2105 106 2211 3115 No 22 11 1 1 1 36 29	43.9 35.3 41.7 42.1 8 0 0 0 11 5 No 26 13 3 2 1 1 1 46 63	36.8 32.3 36.6 36.6 138 107 -1 0 0 244 192 Yds 256 30 34 7 0 0 835 1071	4 0 4 8 8 8 9.7 -1.0 0.0 0.0 6.8 6.6 6.6 6.6 6.6 17.0 0.0 17.0 0.0 17.0 17.0 17.0 18.2 17.0 18.2 17.0 4/6	13 66 1 37 14 66 22 64 29 -1 0 0 0 29 -1 7 Lg 41 31 16 19 7 0 41 42 40-49 1/2	7

Howfield: (33G, 46G) (19G, 21G, 37G) (53N,23G) (28G, 38G) (32N) (23G) (56N, 26G) (33G, 45N) (24G, 23G, 33N) () () () ()

Del Greco: () () () () () () () () (52G, 19G, 22G, 41N, 23G) (25N) () (42G, 47G) (24G, 35N) (27G) (37G, 34G) **Opponents:** (39G) (33B) () (33G) (31B) (21G, 52N, 31G) (34G, 46G) (50N, 20G) (21G, 20G, 41G) (35G, 37G, 45G) (55G) (20G, 28G, 33G, 24G) (23G, 29G) (54G, 36G) (19N) (54G, 40B)

SACKS
Fuller 15.0, S. Jones 10.0, Childress 7.0, L. Williams 3.0, Lathon 2.0, McDowell 2.0, Alm 1.0, Jackson 1.0, Lewis 1.0, Robertson 1.0, A. Smith 1.0, Kozak 0.5, D. Smith 0.5

Oilers 45.0, Opponents 24.0

TACKLES (Solo-Assists-Total)
A. Smith (99-44-143), Lathon (85-30-115), McDowell (65-26-91), Childress (55-20-75), R. Johnson (52-15-67), Dishman (52-13-65), S. Jones (43-17-60), Orlando (35-21-56), Fuller (40-14-54), 63), 3. 301es (45-17-50), Orialita (33-21-50), Fuller (40-14-34), D. Smith (33-19-52), Meads (28-24-52), Robertson (25-5-30), Lewis (17-9-26), Jackson (19-5-24), L. Williams (11-6-17), Alm (6-3-9), Dumas (2-5-7), Fairs (3-3-6), Graf (3-2-5), Seale (3-1-4), Gl. Montgomery (1-1-2), Kozak (1-1-2) Feam Totals: 678-284-962 **USUAL STARTING LINEUP**

OFFEN	SE
WR	Haywood Jeffires (84)
WR	Drew Hill (85)
LT	Don Maggs (78)
LG	Mike Munchak (63)
С	Bruce Matthews (74)
RG	Doug Dawson (66)
	John Flannery (55)
RT	David Williams (73)
TE	Ernest Givins (81)
WR	Curtis Duncan (80)
QB	Warren Moon (1)
RB	Allen Pinkett (20)

DEFENSE

LE	William Fuller (95)
LT	Ray Childress (79)
RT	Doug Smith (99)
RE	Sean Jones (96)
LLB	Lamar Lathon (57)
MLB	Al Smith (54)
RLB	Johnny Meads (91)
LCB	Cris Dishman (28)
RCB	Richard Johnson (23)
SS	Bubba McDowell (25)
FS	Bo Orlando (26)

SPECIALISTS

Al Del Greco (3) lan Howfield (6) Greg Montgomery (9)

Pro Bowl

GM: Mike Holovak; Head Coach: Jack Pardee Asst. Coaches: Kevin Gilbride (off. coord.), Jim Eddy (def. coord.), Frank Novak (RB), Chris Palmer (WR), Richard Smith (ST/LB), Jim Stanley (DL), Pat Thomas (DB), Steve Watterson (strength & rehab.), Gregg Williams (qual. control coord.), Bob Young (OL)

AMERICAN F	FOOTBALL	CONFERE	NCE ST	ANDINGS	ì
AEC EAST	w		т.	Dot	

Buffalo	13	3	0	.813
* N.Y. Jets	8	8	0	.500
Miami	8	8	0	.500
New England	6	10	0	.375
Indianapolis	1	15	0	.063
AFC CENTRAL	W	L	Т	Pct
Houston	11	5	0	.688
Pittsburgh	7	9	0	.438
Cleveland	6	10	0	.375
Cincinnati	3	13	0	.188
AFC WEST	W	L	Т	Pct
Denver	12	4	0	.750
 * Kansas City 	10	6	0	.625
 * L.A. Raiders 	10	6	0	.625
Seattle	9	7	0	.563
San Diego	4	12	0	250

NATIONAL FOOTBALL CONFERENCE STANDINGS

NFC EAST	W	L	Т	Pct
Washington	14	2	0	.875
* Dallas	11	5	0	.688
Philadelphia	10	6	0	.625
N.Y. Giants	8	8	0	.500
Phoenix	4	12	0	.250
NFC CENTRAL	W	L	Т	Pct
Detroit	12	4	0	.750
* Chicago	11	5	0	.688
Minnesota	8	8	0	.500
Green Bay	4	12	0	.250
Tampa Bay	3	13	0	.188
NFC WEST	W	L	Т	Pct
New Orleans	11	5	0	.688
* Atlanta	10	6	0	.625
San Francisco	10	6	0	.625
L.A. Rams	3	13	0	.188

1990 SEASON (9-7 REGULAR SEASON, O-1 PLAYOFFS) · IST PLACE AFC CENTRAL (TIED)

DATE	OPPONENT	SCORE	W/L	ATT
Sep. 9	at Atlanta	27-47	L	56,222
Sep. 16	at Pittsburgh	9-20	L	54,814
Sep. 23	INDIANAPOLIS	24-10	W	50,093
Sep. 30	at San Diego	17-7	W	48,762
Oct. 7	SAN FRANCISCO	21-24	L	59,931
Oct. 14	CINCINNATI	48-17	W	53,501
Oct. 21	NEW ORLEANS	23-10	W	57,908
Oct. 28	NY JETS	12-17	L	56,337
Nov. 4	at L.A. Rams	13-17	L	52,628
Nov. 11	BYE			
Nov. 18	at Cleveland	35-23	W	76,726
Nov. 26	BUFFALO	27-24	W	60,130
Dec. 2	at Seattle	10-13*	L	57,592
Dec. 9	CLEVELAND	58-14	W	54,469
Dec. 16	at Kansas City	27-10	W	61,756
Dec. 23	at Cincinnati	20-40	L	60,044
Dec. 30	PITTSBURGH	34-14	W	56,906
Jan. 6	at Cincinnati	14-41	L	60,012
* Overtime				
		TITAN	S	OPP
Total First [Downs	37	279	
Rushing	n	9	7	88

	TITANS	OPP
Total First Downs	376	279
Rushing	97	88
Passing	251	160
Penalty	28	31
3rd Down: Made/Att	94/180	69/177
3rd Down Pct.	52.2	39.0
4th Down: Made/Att	3/12	6/13
4th Down Pct.	25.0	46.2
Possession Avg.	31:35	28:25
Total Net Yards	6222	4635
Avg. Per Game	388.9	289.7
Total Plays	1006	890
Avg. Per Play	6.2	5.2
Net Yards Rushing	1417	1575
Avg. Per Game	88.6	98.4
Total Rushes	328	392
Net Yards Passing	4805	3060
Avg. Per Game	300.3	191.3
Sacked/Yards Lost	39/267	38/272
Gross Yards	5072	3332
Att./Comp.	639/399	460/267
Completion Pct.	62.4	58.0
Had Intercepted	15	21
Punts/Average	34/45.0	62/38.7
Net Punting Avg.	34/36.6	62/35.0
Penalties/Yards	135/1009	134/1015
Fumbles/Ball Lost	34/21	22/12
Touchdowns	49	37
Rushing	10	12
Passing	37	18
Returns	2	7

Opponents		54	95	7	1 8	4	3	307
SCORING	TD	RU	PA	RT	PAT	FG	s	TP
White	12	8	4	0			0	72
Garcia	0	0	0	0	26/28	14/20	0	68
Givins	9	0	9	0			0	54
Jeffires	8	0	8	0			0	48
Zendejas	0	0	0	0	20/21	7/12	0	41
T. Jones	6	0	6	0			0	36
Hill	5	0	5	0			0	30
Harris	3	0	3	0			0	18
Moon	2	2	0	0			0	12
Duncan	1	0	1	0			0	6
Ford	1	0	1	0			0	6
R. Johnson	1	0	0	1			0	6
Kinard	1	0	0	1			0	6
Childress	0	0	0	Ω			1	2

152

70

100

46/49

34/37

21/32

17/21

0 405

BY PERIODS

83

10

37 12 18

Oilers

Oilers

Opponents

••					
RUSHING	No	Yds	Avg	Lg	TD
White	168	702	4.2	22	8
Pinkett	66	268	4.1	19	0
Moon	55	215	3.9	17	2
V. Jones	14	75	5.4	14	0
Givins	3	65	21.7	31	0
Carlson	11	52	4.7	16	0
Rozier	10	42	4.2	11	0
T. Jones	1	-2	-2.0	-2	0
Oilers	328	1417	4.3	31	10
Opponents	392	1575	4.0	56t	12

PASSING	Att	Cmp	Pct	Yards	Yds/Att	TD	Int	Lg	Sk/Yds	Rating
Moon	584	362	62.0	4689	8.03	33	13	87t	36/252	96.8
Carlson	55	37	67.3	383	6.96	4	2	53t	3/15	96.3
Oilers	639	399	62.4	5072	7.94	37	15	87t	39/267	96.7
Opponents	460	267	58.0	3332	7.24	18	21	78t	38/272	74.7

405

307

0

RECEIVING	No	Yds	Avg	Lg	TD
Jeffires	74	1048	14.2	87t	8
Hill	74	1019	13.8	57	5
Givins	72	979	13.6	80t	9
Duncan	66	785	11.9	37t	1
White	39	368	9.4	29	4
T. Jones	30	409	13.6	47	6
Harris	13	172	13.2	42t	3
Pinkett	11	85	7.7	38	0
Ford	10	98	9.8	24	1
McNeil	5	63	12.6	16	0
Rozier	5	46	9.2	24	0
Oilers	399	5072	12.7	87t	37
Opponents	267	3332	12.5	78t	18
INTERCEPTIONS	No	Yds	Avg	Lg	TD
R. Johnson	8	100	12.5	35	1
Kinard	4	75	18.8	47	0

INTERCEPTIONS	No	Yds	Avg	La	TD
				<u>Lg</u>	
R. Johnson	8	100	12.5	35	1
Kinard	4	75	18.8	47	0
Dishman	4	50	12.5	42	0
McDowell	2	11	5.5	11	0
Meads	1	32	32.0	32	0
Allen	1	27	27.0	27	0
Knight	1	0	0	0	0
Oilers	21	295	14.0	47	1
Opponents	15	237	15.8	82t	2

PUNTING	No	Yds	Ava	Net	тв	In	La	В
Montgomery	34	1530	45.0	36.6	5	7	60	0
Oilers	34	1530	45.0	36.6	5	7	60	0
Opponents	62	2402	38.7	35.0	3	20	55	1

PUNT RETURNS	No	FC	Yds	Avg	Lg	TD
McNeil	30	20	172	5.7	26	0
Duncan	0	1	0		0	0
Oilers	30	21	172	5.7	26	0
Opponents	23	0	186	7.1	52t	1
KICKOFF RETUR	NS	No	Yds	Avg	Lg	TD
McNoil		27	551	20.4	64	

Opponents	71	1329	18.7	101t	1
Oilers	47	861	18.3	64	0
Norgard	2	0	0.0	0	0
Pinkett	4	91	22.8	28	0
Ford	14	219	15.6	23	0
McNeil	27	551	20.4	64	0

FIELD GOALS	1-19	20-29	30-39	40-49	50+
Garcia	0/0	5/5	4/5	5/7	0/3
Zendejas	0/0	2/3	3/5	2/4	0/0
Oilers	0/0	7/8	7/10	7/11	0/3
Opponents	1/1	5/6	8/8	2/4	1/2

Garcia: () () () () () () (42G, 40N, 49G, 52N) (22G, 31G) (51N) (25G, 36G) (29G) (45G) (32G, 39N, 26G) (29G, 36G, 42N) (50N, 47G, 45G)

Zendejas: () (49N, 42N) (36N, 30G) (36N, 27N, 34G) () (22G,

(23G) (29G) (20G, 40B) (32G) (19G) (22G) (43G) (39G, 42G) () (35G, () (52N)

SACKS

S. Jones 12.5, Childress 8.0, Fuller 8.0, E. Johnson 2.5, Meads 2.5, D. Smith 2.0, A. Smith 1.0, Alm 0.5, McDowell 0.5, Gl. Montgomery 0.5

Oilers 38.0, Opponents 39.0

TACKLES (Solo-Assists-Total)
A. Smith (75-26-101), Meads (65-30-95), Childress (65-20-85), McDowell (55-26-81), Kinard (52-22-74), R. Johnson (54-16-70), Grimsley (35-29-64), Dishman (42-16-58), S. Jones (34-22-56), Fuller (31-19-50), Knight (22-12-34), D. Smith (18-14-32), E. Johnson (16-16-32), Brown (23-6-29), Allen (15-2-17), Lathon (8-2-10), Alm (6-3-9), Gl. Montgomery (6-1-7), Fairs (5-2-7), Orlando (1-2-3), Thomas (2-0-2), Lyles (2-0-2) Team Totals: 632-286-918

USUAL STARTING LINEUP

OFFENSE

Haywood Jeffires (84) WR Drew Hill (85) WR Don Maggs (78) LG Mike Munchak (63) Jav Pennison (52) RG Bruce Matthews (74) David Williams (73) Dean Steinkuhler (70) WR Ernest Givins (81) Curtis Duncan (80) QB Warren Moon (1)

Lorenzo White (44)

RB

William Fuller (95) Ray Childress (79) LE LT RT Doug Smith (99) RE Sean Jones (96) LLB John Grimsley (59) Al Smith (54) MLB Johnny Meads (91) LCB Cris Dishman (28) Richard Johnson (23) Bubba McDowell (25) **RCB** SS Terry Kinard (27)

SPECIALISTS

Teddy Garcia (8) Tony Zendejas (7) Greg Montgomery (9)

Pro Bowl

GM: Mike Holovak; Head Coach: Jack Pardee Asst. Coaches: Kevin Gilbride (off. coord.), Jim Eddy (def. coord.), Frank Novak (RB), Chris Palmer (WR), Richard Smith (ST/LB), Jim Stanley (DL), Pat Thomas (DB), Steve Watterson (strength & rehab.), Bob Young (OL)

AMERICAN FOOTBALL CONFERENCE STANDINGS

AFC EAST	W	L	Т	Pct
Buffalo	13	3	0	.813
* Miami	12	4	0	.750
Indianapolis	7	9	0	.438
N.Y. Jets	6	10	0	.375
New England	1	15	0	.063
AFC CENTRAL	W	L	Т	Pct
Cincinnati	9	7	0	.563
* Houston	9	7	0	.563
Pittsburgh	9	7	0	.563
Cleveland	3	13	0	.188
AFC WEST	W	L	Т	Pct
L.A. Raiders	12	4	0	.750
 * Kansas City 	11	5	0	.688
Seattle	9	7	0	.563
San Diego	6	10	0	.375
Denver	5	11	0	.313

NATIONAL FOOTBALL CONFERENCE STANDINGS

NI C LASI	44			FUL	
N.Y. Giants	13	3	0	.813	
 * Philadelphia 	10	6	0	.625	
* Washington	10	6	0	.625	
Dallas	7	9	0	.438	
Phoenix	5	11	0	.313	
NFC CENTRAL	W	L	Т	Pct	
Chicago	11	5	0	.688	
Tampa Bay	6	10	0	.375	
Detroit	6	10	0	.375	
Green Bay	6	10	0	.375	
Minnesota	6	10	0	.375	
NFC WEST	W	L	Т	Pct	
San Francisco	14	2	0	.875	
 New Orleans 	8	8	0	.500	
L.A. Rams	5	11	0	.313	
Atlanta	5	11	Ω	313	

* Wild Card for Playoffs

NEC EAST

1989 SEASON (9-7 REGULAR SEASON, O-1 PLAYOFFS) · 2ND PLACE AFC CENTRAL (TIED)

DATE Sep. 10			-1-1-1	7.1-7	T (2-1	REGULAR SEASO	л, о	FLA	UIT) ' 2N	
Can 10	OPPONENT		SCORE	W/L	ATT						
	at Minnesota		7-38	L	54,015	RECEIVING	No	Yds	Avg	Lg	TD
Sep. 17	at San Diego)	34-27	W	42,013	Hill	66	938	14.2	50	8
ер. 24	BUFFALO		41-47*	L	57,278	Givins	55	794	14.4	48	3
ct. 1	MIAMI		39-7	W	53,326	Jeffires	47	619	13.2	45t	2
ct. 8	at New Engla	and	13-23	L	59,828	Duncan	43	613	14.3	55	5
ct. 15	at Chicago		33-28	W	64,383	Pinkett	31	239	7.7	23	1
ct. 22	PITTSBURG		27-0	W	59,091	Highsmith	18	201	11.2	32	2
ct. 29	at Cleveland		17-28	L	78,765	Harris	13	202	15.5	36	2
ov. 5	DETROIT		35-31	W	48,056	White	6	37	6.2	11	0
ov. 13	CINCINNATI		26-24	W	60,694	Verhulst	4	48	12.0	21	0
ov. 19	L.A. RAIDEF	RS	23-7	W	59,198	Jackson	4	31	7.8	18	0
ov. 26	at Kansas Ci	ity	0-34	L	51,342	Rozier	4	28	7.0	8	0
ec. 3	at Pittsburgh		23-16	W	40,541	Mrosko	3	28	9.3	14	0
ec. 10	TAMPA BAY		20-17	W	54,532	T. Johnson	1	8	8.0	8	0
ec. 17	at Cincinnati		7-61	L	47,510	Oilers	295	3786	12.8	55	23
ec. 23	CLEVELAND)	20-24	L	58,852	Opponents	269	3819	14.2	80t	28
ec. 31	PITTSBURG	H	23-26*	L	58,306						
Overtime						INTERCEPTIONS	No	Yds	Avg	Lg	TD
						Brown	5	54	10.8	41	0
			TITANS	3	OPP	Lyles	4	66	16.5	48	0
otal First	Downs		327	7	314	McDowell	4	65	16.3	21	0
Rushin	ng		112	2	119	Dishman	4	31	7.8	31	0
Passin	g		185	5	165	Eaton	3	33	11.0	20	0
Penalt	ý		30)	30	R. Johnson	1	0	0.0	0	0
3rd Do	wn: Made/Att		83/203	3	87/191	Donaldson	0	14		14	0
3rd Do	wn Pct.		40.9	9	45.5	Oilers	21	263	12.5	48	0
	wn: Made/Att		10/14		10/13	Opponents	16	171	10.7	43	0
	wn Pct.		71.4		76.9						,
ossessio			31:59		28:01	PUNTING No Y	'ds Av	a Ne	t TB	In L	а В
otal Net Y			5427		5211		122 43			15 6	
	er Game		339.2		325.7		122 43 122 41			15 6	
Total P			1028		325.7 940		107 37			10 5	
	er Play		5.3		5.5	Opponents 30 Zi	J. 3/	.5 34.0	. 4	5	
et Yards			1928		1669	PUNT RETURNS No	FC	Yds	Avg	Lg	TD
			120.5	-	104.3	K. Johnson 19	21	122	6.4	19	0
	er Game					Oilers 19	21	122	6.4	19	0
Total R			495 349 9		437 3542	Opponents 24	21 7	122 191	6.4 8.0	19 28	0
et Yards						Opponents 24	1	191	8.0	28	U
	er Game		218.7		221.4	KIOKOEE DETUDNO	NI-	V-I-	A	1	TD
	d/Yards Lost		37/287		36/277	KICKOFF RETURNS	No	Yds	Avg	Lg	TD
Gross			3786		3819	K. Johnson	21	372	17.7	39	0
Att./Co			496/295		467/269	White	17	303	17.8	29	0
	etion Pct.		59.5		57.6	Harris	14	331	23.6	63	0
	tercepted		16		21	T. Johnson	13	224	17.2	27	0
unts/Ave			58/41.8		56/37.6	Mrosko	3	46	15.3	19	0
let Puntin			58/36.1		56/34.0	Williams	2	8	4.0	8	0
enalties/			149/1153		109/903	Fairs	1	1	1.0	1	0
umbles/B			39/17		25/16	Lyles	1	0	0.0	0	0
ouchdow			41		52	Gl. Montgomery	1	0	0.0	0	0
Rushin	ng		16	3	20	Verhulst	1	0	0.0	0	0
Passin	g		23		28	Oilers	74	1285	17.4	63	0
Return	IS		2	2	4	Opponents	59	1024	17.4	97t	1
		2		4 01		FIELD GOALS	1-19 1/1	20-29 8/9	30-39 9/14	40-49	50+
		400	85 10	2 (8/9	9/14		
ilers	50	128 106	97 10	8 6	412	Zendejas Oilers	1/1	8/9	9/14	5/11 5/11	
ilers pponents	50 s 95	106									2/2
oilers Opponents CORING	50 95 TD RU	106 PA R1	T PAT	FG	S TP	Oilers Opponents	1/1 2/2	8/9 3/3	9/14 9/10	5/11 3/5	2/2 0/1
Dilers Opponents CORING endejas	50 95 TD RU 0 0	106 PA R1	T PAT 0 40/40		S TP 0 115	Oilers Opponents Zendejas: () (24G, 47N	1/1 2/2 I, 32G, 4	8/9 3/3 1N, 24N)	9/14 9/10 (26G, 4	5/11 3/5 7B, 52G,	2/2 0/1 37N)
oilers Opponents CORING endejas	50 95 TD RU 0 0 8 0	106 PA R1 0 0 8 0	T PAT 0 40/40	FG	S TP 0 115 0 48	Oilers Opponents Zendejas: () (24G, 47N (32G, 40G, 32G) (46G,	1/1 2/2 I, 32G, 44 22G),(27	8/9 3/3 4N, 24N) 'G, 19G,	9/14 9/10 (26G, 4 42N) (4	5/11 3/5 7B, 52G, 1G, 31N,	2/2 0/1 37N) 51G,
CORING endejas lill lighsmith	50 95 TD RU 0 0 8 0 6 4	106 PA R1 0 0 8 0 2 0	T PAT 0 40/40 0	FG	S TP 0 115 0 48 0 36	Oilers Opponents Zendejas: () (24G, 47N (32G, 40G, 32G) (46G, 41N) (23G) () (32G, 420	1/1 2/2 1, 32G, 44 22G),(27 G, 37G, 2	8/9 3/3 4N, 24N) 'G, 19G, '8G) (200	9/14 9/10 (26G, 4 42N) (4 G, 20G,	5/11 3/5 7B, 52G, 1G, 31N,	2/2 0/1 37N) 51G,
CORING endejas ill ighsmith uncan	50 95 TD RU 0 0 8 0 6 4 5 0	106 PA R1 0 0 8 0 2 0 5 0	T PAT 0 40/40 0 0	FG	S TP 0 115 0 48 0 36 0 30	Oilers Opponents Zendejas: () (24G, 47N (32G, 40G, 32G) (46G, 41N) (23G) () (32G, 42((37N) (30G, 37G) (32N	1/1 2/2 I, 32G, 44 22G),(27 G, 37G, 2) (30G, 4	8/9 3/3 4N, 24N) 'G, 19G, '8G) (200 8G, 37G	9/14 9/10 (26G, 4 42N) (4 G, 20G,	5/11 3/5 7B, 52G, 1G, 31N, 46G) (39	2/2 0/1 37N) 51G, N)
CORING endejas ill ighsmith uncan /hite	50 95 TD RU 0 0 8 0 6 4 5 0 5 5	106 PA R7 0 0 8 0 2 0 5 0 0 0	T PAT 0 40/40 0 0 0 0	FG	S TP 0 115 0 48 0 36 0 30 0 30	Oilers Opponents Zendejas: () (24G, 47N (32G, 40G, 32G) (46G, 41N) (23G) () (32G, 42((37N) (30G, 37G) (32N) Opponents: (35G, 51N	1/1 2/2 I, 32G, 44 22G),(27 G, 37G, 2) (30G, 4 I) () (43G	8/9 3/3 4N, 24N) (G, 19G, (8G) (200 8G, 37G, , 26G) ()	9/14 9/10 (26G, 4 42N) (4 G, 20G,) (30G, 4	5/11 3/5 7B, 52G, 1G, 31N, 46G) (39 5N, 34G,	2/2 0/1 37N) 51G, N) 43G)
CORING endejas ill ighsmith uncan /hite	50 95 TD RU 0 0 8 0 6 4 5 0 5 5 4 4	106 PA R7 0 0 0 8 0 2 0 5 0 0 0 0	T PAT 0 40/40 0 0 0 0 0 0 0	FG	S TP 0 115 0 48 0 36 0 30 0 30 0 24	Oilers Opponents Zendejas: () (24G, 47N (32G, 40G, 32G) (46G, 41N) (23G) () (32G, 42((37N)) (30G, 37G) (32N) Opponents: (35G, 51N () () () (47G) (38G) () (3	1/1 2/2 I, 32G, 44 22G),(27 G, 37G, 2) (30G, 4 I) () (43G 1G, 39B,	8/9 3/3 4N, 24N) (G, 19G, (8G) (200 8G, 37G, , 26G) ()	9/14 9/10 (26G, 4 42N) (4 G, 20G,) (30G, 4	5/11 3/5 7B, 52G, 1G, 31N, 46G) (39l 5N, 34G,	2/2 0/1 37N) 51G, N) 43G)
CORING endejas ill ighsmith uncan /hite loon sivins	50 95 TD RU 0 0 0 8 0 6 4 5 0 5 5 4 4 3 0	106 PA R7 0 0 0 8 0 0 5 0 0 0 0 0 3 0	T PAT 0 40/40 0 0 0 0 0 0 0 0 0 0 0 0	FG	S TP 0 115 0 48 0 36 0 30 0 30 0 24 0 18	Oilers Opponents Zendejas: () (24G, 47N (32G, 40G, 32G) (46G, 41N) (23G) () (32G, 42((37N) (30G, 37G) (32N) Opponents: (35G, 51N	1/1 2/2 I, 32G, 44 22G),(27 G, 37G, 2) (30G, 4 I) () (43G 1G, 39B,	8/9 3/3 4N, 24N) (G, 19G, (8G) (200 8G, 37G, , 26G) ()	9/14 9/10 (26G, 4 42N) (4 G, 20G,) (30G, 4	5/11 3/5 7B, 52G, 1G, 31N, 46G) (39l 5N, 34G,	2/2 0/1 37N) 51G, N) 43G)
CORING endejas ill ighsmith uncan /hite loon ivins arris	50 95 TD RU 0 0 8 0 6 4 5 0 5 5 4 4 4 3 3 0 2 0	106 PA R1 0 0 8 0 2 0 5 0 0 0 0 0 3 0 2 0	T PAT 0 40/40 0 0 0 0 0 0 0 0 0 0 0 0 0 0 0 0	FG	S TP 0 115 0 48 0 36 0 30 0 30 0 24 0 18 0 12	Oilers Opponents Zendejas: () (24G, 47N (32G, 40G, 32G) (46G, 41N) (23G) () (32G, 42G (37N) (30G, 37G) (32N Opponents: (35G, 51N () () () (47G) (38G) () (3 48N) (27G, 30G) (32G)	1/1 2/2 I, 32G, 44 22G),(27 G, 37G, 2) (30G, 4 I) () (43G 1G, 39B,	8/9 3/3 4N, 24N) (G, 19G, (8G) (200 8G, 37G, , 26G) ()	9/14 9/10 (26G, 4 42N) (4 G, 20G,) (30G, 4	5/11 3/5 7B, 52G, 1G, 31N, 46G) (39l 5N, 34G,	2/2 0/1 37N) 51G, N) 43G)
CORING endejas ill ighsmith uncan /hite loon sivins larris	50 95 TD RU 0 0 8 0 6 4 5 0 5 5 4 4 3 0 2 0 2 0	106 PA R1 0 0 8 0 2 0 5 0 0 0 0 3 0 2 0 2 0 2 0	T PAT 0 40/40 0 0 0 0 0 0 0 0 0 0 0 0 0 0 0 0 0	FG	S TP 0 115 0 48 0 36 0 30 0 30 0 30 0 24 0 18 0 12 0 12	Oilers Opponents Zendejas: () (24G, 47N (32G, 40G, 32G) (46G, 41N) (23G) () (32G, 42(37N) (30G, 37G) (32N) Opponents: (35G, 51N () () () (47G) (38G) () (34N) (27G, 30G) (32G) SACKS	1/1 2/2 I, 32G, 44 22G),(27 G, 37G, 2) (30G, 4 I) () (43G 1G, 39B,	8/9 3/3 4N, 24N) (G, 19G, (8G) (200 8G, 37G , 26G) () 34G) (1	9/14 9/10 (26G, 4 42N) (4 G, 20G,) (30G, 4 8G, 37G	5/11 3/5 7B, 52G, 1G, 31N, 46G) (39 5N, 34G, , 18G) (2	2/2 0/1 37N) 51G, N) 43G) 1G,
illers pponents CORING endejas ill ighsmith uncan /hite loon ivins arris effires inkett	50 95 TD RU 0 0 8 0 6 4 5 0 5 5 4 4 3 0 2 0 2 0 2 2	106 PA RT 0 0 0 8 0 5 0 0 0 0 3 0 2 0 2 0 0 0 0 0	T PAT 0 40/40 0 0 0 0 0 0 0 0 0 0 0 0 0 0 0 0 0 0 0	FG	S TP 0 115 0 48 0 36 0 30 0 30 0 24 0 18 0 12 0 12 0 12	Oilers Opponents Zendejas: () (24G, 47N (32G, 40G, 32G) (46G, 41N) (23G) () (32G, 42(37N) (30G, 37G) (32N) () (20G, 42G) () (34N) (27G, 30G) (32G) SACKS Childress 8.5, Fuller 6.5	1/1 2/2 I, 32G, 44 22G),(27 G, 37G, 2) (30G, 4 I) () (43G 1G, 39B,	8/9 3/3 4N, 24N) (G, 19G, 18G) (200 8G, 37G , 26G) () 34G) (1	9/14 9/10 (26G, 4 42N) (4 G, 20G, 1) (30G, 4 8G, 37G	5/11 3/5 7B, 52G, 1G, 31N, 46G) (39l 5N, 34G, , 18G) (2	2/2 0/1 37N) 51G, N) 43G) 1G,
cornects CORING endejas iil ighsmith uncan /hite loon civins arris effires inkett oozier	50 95 TD RU 0 0 8 0 6 4 5 0 5 5 5 4 4 3 0 0 2 0 2 0 2 2 2 2 2 2	106 PA R1 0 0 0 0 0 0 0 0 0 0 0 0 0 0 0 0 0 0	T PAT 0 40/40 0 0 0 0 0 0 0 0 0 0 0 0 0 0 0 0	FG	S TP 0 115 0 48 0 36 0 30 0 30 0 24 0 18 0 12 0 12 0 12 0 12	Oilers Opponents Zendejas: () (24G, 47N (32G, 40G, 32G) (46G, 41N) (23G) () (32G, 42G) (37N) (30G, 37G) (32N) Opponents: (35G, 51N () () () (47G) (38G) () (348N) (27G, 30G) (32G) SACKS Childress 8.5, Fuller 6.5 (2.5, Lyles 2.0, Gl. Monty	1/1 2/2 I, 32G, 44 22G),(27 G, 37G, 2) (30G, 4 I) () (43G 1G, 39B,	8/9 3/3 4N, 24N) (G, 19G, 18G) (200 8G, 37G , 26G) () 34G) (1	9/14 9/10 (26G, 4 42N) (4 G, 20G, 1) (30G, 4 8G, 37G	5/11 3/5 7B, 52G, 1G, 31N, 46G) (39l 5N, 34G, , 18G) (2	2/2 0/1 37N) 51G, N) 43G) 1G,
illers pponents CORING endejas ill ighsmith uncan /hite loon ivins arris effires inkett ozier	50 95 TD RU 0 0 0 8 0 6 4 5 0 5 5 4 4 4 3 0 2 0 2 0 2 2 2 1 0	106 PA R1 0 (8 8 (9 10 10 10 10 10 10 10 10 10 10 10 10 10	T PAT 0 40/40 0 0 0 0 0 0 0 0 0 0 0 0 0 0 0 0 0 0 0	FG	S TP 0 115 0 48 0 36 0 30 0 30 0 24 0 18 0 12 0 12 0 12 0 6	Oilers Opponents Zendejas: () (24G, 47N (32G, 40G, 32G) (46G, 41N) (23G) () (32G, 42(37N) (30G, 37G) (32N) () (20G, 42G) () (34N) (27G, 30G) (32G) SACKS Childress 8.5, Fuller 6.5	1/1 2/2 I, 32G, 44 22G),(27 G, 37G, 2) (30G, 4 I) () (43G 1G, 39B,	8/9 3/3 4N, 24N) (G, 19G, 18G) (200 8G, 37G , 26G) () 34G) (1	9/14 9/10 (26G, 4 42N) (4 G, 20G, 1) (30G, 4 8G, 37G	5/11 3/5 7B, 52G, 1G, 31N, 46G) (39l 5N, 34G, , 18G) (2	2/2 0/1 37N) 51G, N) 43G) 1G,
illers pponents CORING endejas ill ighsmith uncan //hite loon ivins arris effires inkett ozier ishman	50 95 TD RU 0 0 8 0 6 4 5 0 5 5 5 4 4 3 0 0 2 0 2 0 2 2 2 2 2 2	106 PA R1 0 (8 8 (9 10 10 10 10 10 10 10 10 10 10 10 10 10	T PAT 0 40/40 0 0 0 0 0 0 0 0 0 0 0 0 0 0 0 0	FG	S TP 0 115 0 48 0 36 0 30 0 30 0 24 0 18 0 12 0 12 0 12 0 12	Oilers Opponents Zendejas: () (24G, 47N (32G, 40G, 32G) (46G, 41N) (23G) () (32G, 42G) (37N) (30G, 37G) (32N) Opponents: (35G, 51N () () () (47G) (38G) () (348N) (27G, 30G) (32G) SACKS Childress 8.5, Fuller 6.5 (2.5, Lyles 2.0, Gl. Monty	1/1 2/2 I, 32G, 44 22G),(27 G, 37G, 2) (30G, 4 I) () (43G 1G, 39B,	8/9 3/3 4N, 24N) (G, 19G, 18G) (200 8G, 37G , 26G) () 34G) (1	9/14 9/10 (26G, 4 42N) (4 G, 20G, 1) (30G, 4 8G, 37G	5/11 3/5 7B, 52G, 1G, 31N, 46G) (39l 5N, 34G, , 18G) (2	2/2 0/1 37N) 51G, N) 43G) 1G,
illers pponents CORING endejas ill ighsmith uncan //hite //hite //oon ivins arris effires infires ishman eale	50 95 TD RU 0 0 0 8 0 6 4 5 0 5 5 4 4 4 3 0 2 0 2 0 2 2 2 1 0	106 PA R1 0 (0 8 0 0 0 0 0 0 0 0 0 0 0 0 0 0 0 0	T PAT 0 40/40 0 0 0 0 0 0 0 0 0 0 0 0 0 0 0 0 0 0 0	FG	S TP 0 115 0 48 0 36 0 30 0 30 0 24 0 18 0 12 0 12 0 12 0 12 0 6 0 6	Oilers Opponents Zendejas: () (24G, 47N (32G, 40G, 32G) (46G, 41N) (23G) () (32G, 42G) (37N) (30G, 37G) (32N) Opponents: (35G, 51N () () () (47G) (38G) () (348N) (27G, 30G) (32G) SACKS Childress 8.5, Fuller 6.5 (2.5, Lyles 2.0, Gl. Monty	1/1 2/2 1, 32G, 44 22G),(27 6, 37G, 2) (30G, 4 1) () (43G 1G, 39B, 5, Jones 6 gomery 1 s 37.0	8/9 3/3 4N, 24N) (G, 19G, 18G) (206 8G, 37G 7, 26G) () 34G) (1:	9/14 9/10 (26G, 4 42N) (4 G, 20G, 1) (30G, 4 8G, 37G	5/11 3/5 7B, 52G, 1G, 31N, 46G) (39l 5N, 34G, , 18G) (2	2/2 0/1 37N) 51G, N) 43G) 1G,
corning control of the corning corning control of the corning	50 95 TD RU 0 0 8 0 6 4 5 0 5 5 4 4 3 0 2 0 2 0 2 2 2 2 2 1 1 0	106 PA R1 0 0 8 0 2 0 0 0 0 0 2 0 0 0 0 0 0 0 0 0 0 0 0	T PAT 0 40/40 0 0 0 0 0 0 0 0 0 0 0 0 0 1 1	FG	S TP 0 115 0 48 0 36 0 30 0 30 0 24 0 18 0 12 0 12 0 12 0 12 0 6 0 6	Oilers Opponents Zendejas: () (24G, 47N (32G, 40G, 32G) (46G, 41N) (23G) () (32G, 42(37N) (30G, 37G) (32N) Opponents: (35G, 51N () () () (47G) (38G) () (34N) (27G, 30G) (32G) SACKS Childress 8.5, Fuller 6.5 (2.5, Lyles 2.0, Gl. Monty Oilers 36.0, Opponent	1/1 2/2 I, 32G, 4- 22G),(27 G, 37G, 2) (30G, 4 I) () (43G 1G, 39B, 5, Jones 6 gomery 1 is 37.0	8/9 3/3 4N, 24N) (G, 19G, (8G) (200 8G, 37G , 26G) () 34G) (1:	9/14 9/10 (26G, 4 42N) (4 G, 20G, 0) (30G, 4 8G, 37G	5/11 3/5 7B, 52G, 1G, 31N, 46G) (39l 5N, 34G, , 18G) (2	2/2 0/1 37N) 51G, N) 43G) 1G,
CORING endejas lill lighsmith luncan white doon doon doon doon doon doon doon doo	50 95 TD RU 0 0 8 0 6 4 5 0 5 5 4 3 0 2 0 2 0 2 0 2 2 2 2 1 0 1 0 4 1 16	106 PA R1 0 (6 8 (7 0 (7 0 (7 0 (7 0 (7 0 (7 0 (7 0 (7 0	T PAT 40/40 0 40/40 0 0 0 0 0 0 0 0 0 0 0 0 0	FG 25/37	S TP 0 115 0 48 0 36 0 30 0 30 0 24 0 18 0 12 0 12 0 12 0 6 0 6 1 2	Oilers Opponents Zendejas: () (24G, 47N (32G, 40G, 32G) (46G, 41N) (23G) () (32G, 42G) (37N) (30G, 37G) (32N) Opponents: (35G, 51N () () () (47G) (38G) () (34N) (27G, 30G) (32G) SACKS Childress 8.5, Fuller 6.5 (2.5, Lyles 2.0, Gl. Monto Oilers 36.0, Opponent TACKLES (Solo-Assis	1/1 2/2 I, 32G, 44 22G),(27 G, 37G, 2 I) (30G, 4 I) () (43G 1G, 39B, 5, Jones 6 gomery 1 s 37.0 sts-Total)	8/9 3/3 4N, 24N) 'G, 19G, (8G) (20 8G, 37G , 26G) () 34G) (1:	9/14 9/10 (26G, 4 42N) (4 G, 20G, 1) (30G, 4 8G, 37G ds 4.0, E bwell 1.0	5/11 3/5 7B, 52G, 1G, 31N, 46G) (39I 5N, 34G, , 18G) (2	2/2 0/1 37N) 51G, N) 43G) 1G,
CORING endejas lill lighsmith luncan white doon doon doon doon doon doon doon doo	50 95 TD RU 0 0 8 0 6 4 5 0 5 5 4 3 0 2 0 2 0 2 0 2 2 2 2 1 0 1 0 4 1 16	106 PA R1 0 (6 8 (7 0 (7 0 (7 0 (7 0 (7 0 (7 0 (7 0 (7 0	T PAT 40/40 0 40/40 0 0 0 0 0 0 0 0 0 0 0 0 0	FG 25/37	S TP 0 115 0 48 0 36 0 30 0 30 0 24 0 18 0 12 0 12 0 12 0 6 0 6 0 6 1 2 2 365	Oilers Opponents Zendejas: () (24G, 47N (32G, 40G, 32G) (46G, 41N) (23G) () (32G, 42G) (46G, 37N) (30G, 37G) (32N) Opponents: (35G, 51N () () () (47G) (38G) () (348N) (27G, 30G) (32G) SACKS Childress 8.5, Fuller 6.5 Childress 8.5, Fuller 6.5 Childress 8.5, Fuller 6.5 Childress 8.5, Fuller 6.5 Grimsley (72-30-102), Nontolium (30G)	1/1 2/2 I, 32G, 4 22G),(27 G, 37G, 2) (30G, 4 I) () (43G IG, 39B, 5, Jones 6 gomery 1 s 37.0 sts-Total)	8/9 3/3 4N, 24N) G, 19G, (8G) (200 8G, 37G, , 26G) () 34G) (1: 3.0, Mea. .5, McDa	9/14 9/10 (26G, 4 42N) (4 G, 20G, 1) (30G, 4 8G, 37G ds 4.0, E bwell 1.0	5/11 3/5 7B, 52G, 1G, 31N, 46G) (39l 5N, 34G, , 18G) (2 Brown 3.0 , D. Smith	2/2 0/1 37N) 51G, N) 43G) 1G, Fairs h 1.0
illers ipponents CORING endejas iii jighsmith uncan /hite loon iivins arris effires inkett ozier ishman eale lcDowell iilers ipponents	50 95 TD RU 0 0 8 0 6 4 5 0 5 5 4 3 0 2 0 2 0 2 0 2 2 2 2 1 0 1 0 4 1 16	106 PA R1 0 (0 8 6 7 7 7 7 7 7 7 7 7 7 7 7 7 7 7 7 7 7	T PAT 0 40/40 0 0 0 0 0 0 0 0 0 0 0 0 0 0 0 0	FG 25/37 25/37 17/21	S TP 0 115 0 48 0 36 0 30 0 24 0 18 0 12 0 12 0 12 0 12 0 12 0 12 0 12 0 12	Oilers Opponents Zendejas: () (24G, 47N (32G, 40G, 32G) (46G, 41N) (23G) () (32G, 42((37N) (30G, 37G) (32N Opponents: (35G, 51N () () () (47G) (38G) () (34N) (27G, 30G) (32G) SACKS Childress 8.5, Fuller 6.5 (2.5, Lyles 2.0, Gl. Monto Oilers 36.0, Opponent TACKLES (Solo-Assis Grimsley (7Z-30-102), N 72), Lyles (43-22-65), B Meads (35-26-61), Chill	1/1 2/2 1, 32G, 44 22G),(27 G, 37G, 2) (30G, 4 I) () (43G 5, Jones 6 gomery 1 s 37.0 its-Total) McDowell śrown (49 dress (38	8/9 3/3 4N, 24N) G, 19G, (8G) (200 8G, 37G, , 26G) () 34G) (1: 6.0, Mear. .5, McDo	9/14 9/10 (26G, 4 42N) (4 G, 20G, 1) (30G, 4 8G, 37G ds 4.0, E bwell 1.0	5/11 3/5 7B, 52G, 1G, 31N, 46G) (39I 5N, 34G, , 18G) (2 Brown 3.0 , D. Smith	2/2 0/1 37N) 51G, N) 43G) 1G, , Fairs h 1.0
CORING endejas iii iii iii iii iii iii iioon iivins iiiris effires iinkett ozier iishman eale lcDowell iiiers ipponents	50 95 TD RU 0 0 8 0 6 4 5 0 5 5 4 3 0 2 0 2 0 2 0 2 2 2 2 1 0 1 0 4 1 16	106 PA R1 0 (8 (8 (9 (9 (9 (9 (9 (9 (9 (9 (9 (9 (9 (9 (9	T PAT 0 40/40 0 0 0 0 0 0 0 0 0 0 0 0 0 0 1 1 1 0 2 40/40 4 49/50 Yds Av	FG 25/37 25/37 17/21 g Lc	S TP 0 115 0 48 0 36 0 30 0 30 0 24 0 12 0 12 0 12 0 12 0 12 0 6 0 6 1 2 2 365 0 412	Oilers Opponents Zendejas: () (24G, 47N (32G, 40G, 32G) (46G, 41N) (23G) () (32G, 42G, 47N) (30G, 37G) (32N) Opponents: (35G, 51N () () () (47G) (38G) () (34N) (27G, 30G) (32G) SACKS Childress 8.5, Fuller 6.5 Childress 8.5, Fuller 6.5 Childress 8.5, Fuller 6.5 Grimsley (72-30-102), N (32G) TACKLES (Solo-Assis Grimsley (72-30-102), N (72), Lyles (43-22-65), E Meads (35-26-61), Chill (26-18-444), Fuller (31-1	1/1 2/2 1, 32G, 44 22G),(27 G, 37G, 2) (30G, 4) (1) () (43G 1G, 39B, 5, Jones 6 gomery 1 s 37.0 sts-Total) McDrown (49 dress (38 1-42), Jo	8/9 3/3 4N, 24N) G, 19G, 86G) (20 86G, 37G, , 26G) () 34G) (1: 6.0, Mea: .5, McDo (63-25-4; -14-63), i-19-57), nes (21-	9/14 9/10 (26G, 4 42N) (4 G, 20G, ·)) (30G, 4 8G, 37G ds 4.0, E bwell 1.0	5/11 3/5 7B, 52G, 1G, 31N, 46G) (39I 5N, 34G, , 18G) (2 Brown 3.0 , D. Smitt mith (47- con (35-2) 7-6-53), E.	2/2 0/1 37N) 51G, N) 43G) 1G, Fairs h 1.0
CORING endejas ill ighsmith uncan //hite loon iivins enfires inkett ozishman eale lcDowell iillers upponents ushing ushing ushing upponents upponent	50 95 TD RU 0 0 8 0 6 4 5 0 5 5 4 3 0 2 0 2 0 2 0 2 2 2 2 1 0 1 0 4 1 16	106 PA R1 0 0 0 0 0 0 0 0 0 0 0 0 0 0 0 0 0 0 0	T PAT 0 40/40 0 0 0 0 0 0 0 0 0 0 0 0 0 0 0 0 1 1 1 0 0 0 2 40/40 4 49/50 Yds Av 531 4.	25/37 25/37 17/21 9 Lc 1 28	S TP 0 115 0 48 0 36 0 30 0 24 0 18 0 12 0 12 0 12 0 12 0 6 0 6 1 2 2 365 0 412	Oilers Opponents Zendejas: () (24G, 47N (32G, 40G, 32G) (46G, 41N) (23G) () (32G, 42G) (46G, 41N) (23G) () (30G, 37G) (32N) Opponents: (35G, 51N () () () (47G) (38G) () (348N) (27G, 30G) (32G) SACKS Childress 8.5, Fuller 6.5. 2.5, Lyles 2.0, Gl. Monto Oilers 36.0, Opponent TACKLES (Solo-Assis Grimsley (72-30-102), N 72), Lyles (43-22-65), B Meads (35-26-61), Child (26-18-44), Fuller (31-13), Dishman (27-3-30)	1/1 2/2 1, 32G, 44 22G),(27 G, 37G, 2) () (30G, 4 I) () (43G 1G, 39B, 5, Jones 6 gomery 1 s 37.0 sts-Total) dress (38 dress (3	8/9 3/3 4N, 24N) (G, 19G, 8G) (20 8G, 37G, , 26G) () 34G) (1: 5.0, Mea. .5, McDe (63-25-4; -14-63), :-19-57), nes (21- 0-10-30),	9/14 9/10 (26G, 4 42N) (4 G, 20G, 1) (30G, 4 8G, 37G ds 4.0, E bowell 1.0 388), A. S Donalds Allen (4' 14-35), F,	5/11 3/5 7B, 52G, 1G, 31N, 46G) (39l 5N, 34G, , 18G) (2 Brown 3.0 , D. Smith with (47- son (35-2) 7-6-53), E Fairs (22- h (17-6-2)	2/2 0/1 37N) 51G, N) 43G) 1G, Fairs h 1.0
illers ipponents CORING endejas iii ighsmith uncan /hite loon iivins arris effires inkett ozier iishman eale lcDowell iilers ippponents USHING iighsmith inkett	50 95 TD RU 0 0 8 0 6 4 5 0 5 5 4 3 0 2 0 2 0 2 0 2 2 2 2 1 0 1 0 4 1 16	106 PA R1 0 0 0 8 0 2 0 0 0 0 2 0 0 0 0 0 0 2 2 0 128 No 128 94	T PAT 0 40/40 0 40/40 0 0 0 0 0 0 0 0 0 0 0 0 0 0 0 0 0 0 0	25/37 25/37 17/21 25/37 17/21 25/37 17/21 28 68	S TP 0 115 0 48 0 36 0 30 0 24 0 18 0 12 0 12 0 12 0 12 0 12 0 6 1 2 2 365 0 415	Oilers Opponents Zendejas: () (24G, 47N (32G, 40G, 32G) (46G, 41N) (23G) () (32G, 42(37N) (30G, 37G) (32N) Opponents: (35G, 51N () () () (47G) (38G) () (34N) (27G, 30G) (32G) SACKS Childress 8.5, Fuller 6.5 (2.5, Lyles 2.0, Gl. Monto Oilers 36.0, Opponent TACKLES (Solo-Assis Grimsley (72-30-102), N (272, 142) (72), Lyles (43-22-65), E Meads (35-26-61), Chili (26-18-44), Fuller (31-133), Dishman (27-3-30) Johnson (17-5-22), Koz	1/1 2/2 I, 32G, 44 22G),(27 3, 37G, 2) (30G, 4 I) () (43G 1G, 39B, 5, Jones 6 gomery 1 s 37.0 sts-Total) McDowell strown (43 dress (38 1-42), Jo , Byrd (2) tak (9-1-1	8/9 3/3 4N, 24N) (G, 19G, 8G) (20 8G, 37G, , 26G) () 34G) (1: 5.0, Mea. .5, McDe (63-25-4; -14-63), :-19-57), nes (21- 0-10-30),	9/14 9/10 (26G, 4 42N) (4 G, 20G, 1) (30G, 4 8G, 37G ds 4.0, E bowell 1.0 388), A. S Donalds Allen (4' 14-35), F,	5/11 3/5 7B, 52G, 1G, 31N, 46G) (39l 5N, 34G, , 18G) (2 Brown 3.0 , D. Smith with (47- son (35-2) 7-6-53), E Fairs (22- h (17-6-2)	2/2 0/1 37N) 51G, N) 43G) 1G, Fairs h 1.0
ilers pponents CORING endejas iil ighsmith uncan /hite loon ivins arris effires inkett ozier ishman eale lcDowell ilers ipponents USHING ighsmith inkett /hite	50 95 TD RU 0 0 8 0 6 4 5 0 5 5 4 3 0 2 0 2 0 2 0 2 2 2 2 1 0 1 0 4 1 16	106 PA R1 0 0 0 8 0 5 0 0 0 0 2 0 0 0 0 0 2 2 0 0 0 0 2 2 8 2 8 2 No 128 94 104	T PAT 0 40/40 0 0 0 0 0 0 0 0 0 0 0 0 0 0 0 0 1 1 1 0 2 40/40 49/50 Yds Av 531 4.49 4.3449 4.3449 4.3449 3.449	25/37 25/37 17/21 1 25 8 66 4 33	S TP 0 115 0 48 0 36 0 30 0 30 0 24 0 12 0 12 0 12 0 12 0 12 0 12 0 12 0 40 1 2 2 365 0 412	Oilers Opponents Zendejas: () (24G, 47N (32G, 40G, 32G) (46G, 41N) (23G) () (32G, 42G) (46G, 41N) (23G) () (30G, 37G) (32N) Opponents: (35G, 51N () () () (47G) (38G) () (348N) (27G, 30G) (32G) SACKS Childress 8.5, Fuller 6.5. 2.5, Lyles 2.0, Gl. Monto Oilers 36.0, Opponent TACKLES (Solo-Assis Grimsley (72-30-102), N 72), Lyles (43-22-65), B Meads (35-26-61), Child (26-18-44), Fuller (31-13), Dishman (27-3-30)	1/1 2/2 I, 32G, 44 22G),(27 3, 37G, 2) (30G, 4 I) () (43G 1G, 39B, 5, Jones 6 gomery 1 s 37.0 sts-Total) McDowell strown (43 dress (38 1-42), Jo , Byrd (2) tak (9-1-1	8/9 3/3 4N, 24N) (G, 19G, 8G) (20 8G, 37G, , 26G) () 34G) (1: 5.0, Mea. .5, McDe (63-25-4; -14-63), :-19-57), nes (21- 0-10-30),	9/14 9/10 (26G, 4 42N) (4 G, 20G, 1) (30G, 4 8G, 37G ds 4.0, E bowell 1.0 388), A. S Donalds Allen (4' 14-35), F,	5/11 3/5 7B, 52G, 1G, 31N, 46G) (39l 5N, 34G, , 18G) (2 Brown 3.0 , D. Smith with (47- son (35-2) 7-6-53), E Fairs (22- h (17-6-2)	2/2 0/1 37N) 51G, N) 43G) 1G, Fairs h 1.0
illers ipponents CORING endejas iil ighsmith uncan //hite loon iivins arris effires inkett oozier ishman eale lcDowell iilers ipponents USHING ighsmith inkett //hite oozier	50 95 TD RU 0 0 8 0 6 4 5 0 5 5 4 3 0 2 0 2 0 2 0 2 2 2 2 1 0 1 0 4 1 16	106 PA R1 0 0 0 0 0 0 0 0 0 0 0 0 0 0 0 0 0 0 0	T PAT 0 40/40 0 0 0 0 0 0 0 0 0 0 0 0 0 0 0 0 0 0 0	25/37 25/37 17/21 g Lc 1 25 8 6 4 33 4 17	S TP 0 115 0 48 0 36 0 30 0 24 0 18 0 12 0 12 0 12 0 6 0 6 1 2 2 365 0 412	Oilers Opponents Zendejas: () (24G, 47N (32G, 40G, 32G) (46G, 41N) (23G) () (32G, 42(37N) (30G, 37G) (32N) Opponents: (35G, 51N () () () (47G) (38G) () (34N) (27G, 30G) (32G) SACKS Childress 8.5, Fuller 6.5 (2.5, Lyles 2.0, Gl. Monto Oilers 36.0, Opponent TACKLES (Solo-Assis Grimsley (72-30-102), N (272, 142) (72), Lyles (43-22-65), E Meads (35-26-61), Chili (26-18-44), Fuller (31-133), Dishman (27-3-30) Johnson (17-5-22), Koz	1/1 2/2 I, 32G, 44 22G),(27 3, 37G, 2) (30G, 4 I) () (43G 1G, 39B, 5, Jones 6 gomery 1 s 37.0 sts-Total) McDowell strown (43 dress (38 1-42), Jo , Byrd (2) tak (9-1-1	8/9 3/3 4N, 24N) (G, 19G, 8G) (20 8G, 37G, , 26G) () 34G) (1: 5.0, Mea. .5, McDe (63-25-4; -14-63), :-19-57), nes (21- 0-10-30),	9/14 9/10 (26G, 4 42N) (4 G, 20G, 1) (30G, 4 8G, 37G ds 4.0, E bowell 1.0 388), A. S Donalds Allen (4' 14-35), F,	5/11 3/5 7B, 52G, 1G, 31N, 46G) (39l 5N, 34G, , 18G) (2 Brown 3.0 , D. Smith with (47- son (35-2) 7-6-53), E Fairs (22- h (17-6-2)	2/2 0/1 37N) 51G, N) 43G) 1G, Fairs h 1.0
illers ipponents CORING endejas iil iil iighsmith uncan //hite loon sivins arris effires inkett ozier iishman eale tcDowell viilers ipponents uSHING ighsmith inkett //hite ozier iozier iozier ioozier ioozier ioozier ioon	50 95 TD RU 0 0 8 8 0 6 4 5 0 5 5 4 4 3 0 2 0 2 2 2 2 2 2 2 2 2 2 2 1 0 0 1 0 0 1 1 0 0 0 1 0 1 0 1	106 PA R1 0 0 0 0 0 0 0 0 0 0 0 0 0 0 0 0 0 0 0	T PAT 0 40/40 0 0 0 0 0 0 0 0 0 0 0 0 0 0 0 0 0 0 1 1 1 0 0 0 2 40/40 4 49/50 Yds Av 5531 4.44 449 4.349 3.349 3.3268 3.301 3.268	25/37 25/37 17/21 g L ₂ 1 25/8 8 60/4 4 33/4 11/8	S TP 0 115 0 48 0 36 0 30 0 24 0 18 0 12 0 12 0 12 0 12 2 365 0 412	Oilers Opponents Zendejas: () (24G, 47N (32G, 40G, 32G) (46G, 41N) (23G) () (32G, 42(37N) (30G, 37G) (32N) Opponents: (35G, 51N () () () (47G) (38G) () (34N) (27G, 30G) (32G) SACKS Childress 8.5, Fuller 6.5 (2.5, Lyles 2.0, Gl. Monto Oilers 36.0, Opponent TACKLES (Solo-Assis Grimsley (72-30-102), N (272, 142) (72), Lyles (43-22-65), E Meads (35-26-61), Chili (26-18-44), Fuller (31-133), Dishman (27-3-30) Johnson (17-5-22), Koz	1/1 2/2 I, 32G, 44 22G),(27 3, 37G, 2) (30G, 4 I) () (43G 1G, 39B, 5, Jones 6 gomery 1 s 37.0 sts-Total) McDowell strown (43 dress (38 1-42), Jo , Byrd (2) tak (9-1-1	8/9 3/3 4N, 24N) (G, 19G, 8G) (20 8G, 37G, , 26G) () 34G) (1: 5.0, Mea. .5, McDe (63-25-4; -14-63), :-19-57), nes (21- 0-10-30),	9/14 9/10 (26G, 4 42N) (4 G, 20G, 1) (30G, 4 8G, 37G ds 4.0, E bowell 1.0 388), A. S Donalds Allen (4' 14-35), F,	5/11 3/5 7B, 52G, 1G, 31N, 46G) (39l 5N, 34G, , 18G) (2 Brown 3.0 , D. Smith with (47- son (35-2) 7-6-53), E Fairs (22- h (17-62-	2/2 0/1 37N) 51G, N) 43G) 1G, Fairs h 1.0
illers ipponents CORING endejas iii ighsmith uncan /hite loon iivins arris erffires inkett ozier ishman eale lcDowell iilers ipponents USHING iighsmith inkett /hite ozier loon loonloontgomer lontgomer	50 95 TD RU 0 0 8 0 6 4 5 0 5 5 4 4 3 0 2 0 2 2 2 2 2 2 1 0 0 0 41 16 5 2 20	106 PA R1 0 0 0 0 0 0 0 0 0 0 0 0 0 0 0 0 0 0 0	T PAT 0 40/40 0 0 0 0 0 0 0 0 0 0 0 0 0 0 0 0 0 0 0	25/37 25/37 17/21 1 25 8 66 4 33 4 17 8 15 7 11	S TP 0 115 0 48 0 36 0 30 0 30 0 24 0 12 0 12 0 12 0 12 0 12 0 12 0 48 0 412 TD 5 4 0 11 0 1 0 1 0 1 0 1 0 1 0 1 0 1 0 1 0	Oilers Opponents Zendejas: () (24G, 47N (32G, 40G, 32G) (46G, 41N) (23G) () (32G, 42(37N) (30G, 37G) (32N) Opponents: (35G, 51N () () () (47G) (38G) () (34N) (27G, 30G) (32G) SACKS Childress 8.5, Fuller 6.5 (2.5, Lyles 2.0, Gl. Monto Oilers 36.0, Opponent TACKLES (Solo-Assis Grimsley (72-30-102), N (272, 142) (72), Lyles (43-22-65), E Meads (35-26-61), Chili (26-18-44), Fuller (31-133), Dishman (27-3-30) Johnson (17-5-22), Koz	1/1 2/2 I, 32G, 44 22G),(27 3, 37G, 2) (30G, 4 I) () (43G 1G, 39B, 5, Jones 6 gomery 1 s 37.0 sts-Total) McDowell strown (43 dress (38 1-42), Jo , Byrd (2) tak (9-1-1	8/9 3/3 4N, 24N) (G, 19G, 8G) (20 8G, 37G, , 26G) () 34G) (1: 5.0, Mea. .5, McDe (63-25-4; -14-63), :-19-57), nes (21- 0-10-30),	9/14 9/10 (26G, 4 42N) (4 G, 20G, 1) (30G, 4 8G, 37G ds 4.0, E bowell 1.0 388), A. S Donalds Allen (4' 14-35), F,	5/11 3/5 7B, 52G, 1G, 31N, 46G) (39l 5N, 34G, , 18G) (2 Brown 3.0 , D. Smith with (47- son (35-2) 7-6-53), E Fairs (22- h (17-62-	2/2 0/1 37N) 51G, N) 43G) 1G, Fairs h 1.0
ilers pponents CORING endejas iil ighsmith uncan /hite loon ivins arris effires inkett ozier ishman eale lcDowell ilers pponents USHING ighsmith inkett /hite loon loon jong ighsmith inkett /hite ozier loon loontgomer Johnson	50 95 TD RU 0 0 8 0 6 4 5 0 5 5 4 4 3 0 2 0 2 2 2 2 2 2 1 0 0 0 41 16 5 2 20	106 PA R1 0 (8 (8 (9 (9 (9 (9 (9 (9 (9 (9 (9 (9 (9 (9 (9	T PAT 0 40/40 0 0 0 0 0 0 0 0 0 0 0 0 0 0 0 0 0 0 0	25/37 25/37 17/21 25/37 17/21 1 25/8 8 60/4 4 33/4 17/7 11/0 0 8/8	S TP 0 115 0 48 0 36 0 30 0 24 0 18 0 12 0 12 0 12 0 12 0 12 0 41 0 14 0 5 1 7 2 365 0 412	Oilers Opponents Zendejas: () (24G, 47N (32G, 40G, 32G) (46G, 41N) (23G) () (32G, 42(37N) (30G, 37G) (32N) Opponents: (35G, 51N () () () (47G) (38G) () (34N) (27G, 30G) (32G) SACKS Childress 8.5, Fuller 6.5 (2.5, Lyles 2.0, Gl. Monto Oilers 36.0, Opponent TACKLES (Solo-Assis Grimsley (72-30-102), M (26-18-44), Fuller (31-133), Dishman (27-3-30) Johnson (17-5-22), Koz	1/1 2/2 I, 32G, 44 22G),(27 3, 37G, 2) (30G, 4 I) () (43G 1G, 39B, 5, Jones 6 gomery 1 s 37.0 sts-Total) McDowell strown (43 dress (38 1-42), Jo , Byrd (2) tak (9-1-1	8/9 3/3 4N, 24N) (G, 19G, 8G) (20 8G, 37G, , 26G) () 34G) (1: 5.0, Mea. .5, McDe (63-25-4; -14-63), :-19-57), nes (21- 0-10-30),	9/14 9/10 (26G, 4 42N) (4 G, 20G, 1) (30G, 4 8G, 37G ds 4.0, E bowell 1.0 388), A. S Donalds Allen (4' 14-35), F,	5/11 3/5 7B, 52G, 1G, 31N, 46G) (39l 5N, 34G, , 18G) (2 Brown 3.0 , D. Smith with (47- son (35-2) 7-6-53), E Fairs (22- h (17-62-	2/2 0/1 37N) 51G, N) 43G) 1G, Fairs h 1.0
corning to the control of the contro	50 95 TD RU 0 0 8 0 6 4 5 0 5 5 4 4 3 0 2 0 2 2 2 2 2 2 1 0 0 0 41 16 5 2 20	106 PA R1 0 0 0 0 0 0 0 0 0 0 0 0 0 0 0 0 0 0 0	T PAT 0 40/40 0 0 0 0 0 0 0 0 0 0 0 0 0 0 0 0 0 0 0	25/37 25/37 17/21 g Lc 1 25/8 8 66/4 4 13/8 4 13/7 7 11/8 0 8	S TP 0 115 0 48 0 36 0 30 0 24 0 18 0 12 0 12 0 12 0 12 0 6 0 6 1 22 2 365 0 412 I TD 5 4 0 1 0 5 7 2 0 4 0 1 0 0 6	Oilers Opponents Zendejas: () (24G, 47N (32G, 40G, 32G) (46G, 41N) (23G) () (32G, 42(37N) (30G, 37G) (32N) Opponents: (35G, 51N () () () (47G) (38G) () (34N) (27G, 30G) (32G) SACKS Childress 8.5, Fuller 6.5 (2.5, Lyles 2.0, Gl. Monto Oilers 36.0, Opponent TACKLES (Solo-Assis Grimsley (72-30-102), M (26-18-44), Fuller (31-133), Dishman (27-3-30) Johnson (17-5-22), Koz	1/1 2/2 I, 32G, 44 22G),(27 3, 37G, 2) (30G, 4 I) () (43G 1G, 39B, 5, Jones 6 gomery 1 s 37.0 sts-Total) McDowell strown (43 dress (38 1-42), Jo , Byrd (2) tak (9-1-1	8/9 3/3 4N, 24N) (G, 19G, 8G) (20 8G, 37G, , 26G) () 34G) (1: 5.0, Mea. .5, McDe (63-25-4; -14-63), :-19-57), nes (21- 0-10-30),	9/14 9/10 (26G, 4 42N) (4 G, 20G, 1) (30G, 4 8G, 37G ds 4.0, E bowell 1.0 388), A. S Donalds Allen (4' 14-35), F,	5/11 3/5 7B, 52G, 1G, 31N, 46G) (39l 5N, 34G, , 18G) (2 Brown 3.0 , D. Smith with (47- son (35-2) 7-6-53), E Fairs (22- h (17-62-	2/2 0/1 37N) 51G, N) 43G) 1G, Fairs h 1.0
ilers pponents CORING endejas ill ighsmith uncan //hite loon ivins arris inkett ozier ishman eale tcDowell ilers pponents USHING ighsmith inkett //hite loon lontgomer Johnson uncan	50 95 TD RU 0 0 8 0 6 4 5 0 5 5 4 4 3 0 2 0 2 2 2 2 2 2 1 0 0 0 41 16 5 2 20	106 PA R1 0 (8 (8 (9 (9 (9 (9 (9 (9 (9 (9 (9 (9 (9 (9 (9	T PAT 0 40/40 0 0 0 0 0 0 0 0 0 0 0 0 0 0 0 0 0 0 0	25/37 25/37 17/21 g Lc 1 25/8 8 66/4 4 13/8 4 13/7 7 11/8 0 8	S TP 0 115 0 48 0 36 0 30 0 24 0 18 0 12 0 12 0 12 0 12 0 6 0 6 1 22 2 365 0 412 I TD 5 4 0 1 0 5 7 2 0 4 0 1 0 0 6	Oilers Opponents Zendejas: () (24G, 47N (32G, 40G, 32G) (46G, 41N) (23G) () (32G, 42(37N) (30G, 37G) (32N) Opponents: (35G, 51N () () () (47G) (38G) () (34N) (27G, 30G) (32G) SACKS Childress 8.5, Fuller 6.5 (2.5, Lyles 2.0, Gl. Monto Oilers 36.0, Opponent TACKLES (Solo-Assis Grimsley (72-30-102), M (26-18-44), Fuller (31-133), Dishman (27-3-30) Johnson (17-5-22), Koz	1/1 2/2 I, 32G, 44 22G),(27 3, 37G, 2) (30G, 4 I) () (43G 1G, 39B, 5, Jones 6 gomery 1 s 37.0 sts-Total) McDowell strown (43 dress (38 1-42), Jo , Byrd (2) tak (9-1-1	8/9 3/3 4N, 24N) (G, 19G, 8G) (20 8G, 37G, , 26G) () 34G) (1: 5.0, Mea. .5, McDe (63-25-4; -14-63), :-19-57), nes (21- 0-10-30),	9/14 9/10 (26G, 4 42N) (4 G, 20G, 1) (30G, 4 8G, 37G ds 4.0, E bowell 1.0 388), A. S Donalds Allen (4' 14-35), F,	5/11 3/5 7B, 52G, 1G, 31N, 46G) (39l 5N, 34G, , 18G) (2 Brown 3.0 , D. Smith with (47- son (35-2) 7-6-53), E Fairs (22- h (17-62-	2/2 0/1 37N) 51G, N) 43G) 1G, Fairs h 1.0
ilers pponents CORING endejas iil iighsmith uncan thite oon ivins arris siffires iinkett ozier ishman eale cDowell ilers pponents USHING ighsmith inkett thite ozier oon ontgomer Johnson uncan artson ilers	50 95 TD RU 0 0 8 0 6 4 5 0 5 5 4 4 3 0 2 0 2 2 2 2 2 2 1 0 0 0 41 16 5 52 20	106 PA R1 0 0 0 0 0 0 0 0 0 0 0 0 0 0 0 0 0 0 0	T PAT 0 40/40 0 0 0 0 0 0 0 0 0 0 0 0 0 0 0 0 0 0 0	25/37 17/21 2 Lg 1 25/37 17/21 1 25/8 8 60/4 4 17/8 8 15/7 11/0 0 (0) 0 (0) 0 (0)	S TP 0 115 0 48 0 36 0 30 0 30 0 24 0 12 0 12 0 12 0 12 0 12 0 41 0 18 1 2 2 365 0 412 1 TD 5 4 1 5 7 2 4 4 1 8 8 0 0 0 0 0 0 16	Oilers Opponents Zendejas: () (24G, 47N (32G, 40G, 32G) (46G, 41N) (23G) () (32G, 42(37N) (30G, 37G) (32N) Opponents: (35G, 51N () () () (47G) (38G) () (34N) (27G, 30G) (32G) SACKS Childress 8.5, Fuller 6.5 (2.5, Lyles 2.0, Gl. Monto Oilers 36.0, Opponent TACKLES (Solo-Assis Grimsley (72-30-102), M (26-18-44), Fuller (31-133), Dishman (27-3-30) Johnson (17-5-22), Koz	1/1 2/2 I, 32G, 44 22G),(27 3, 37G, 2) (30G, 4 I) () (43G 1G, 39B, 5, Jones 6 gomery 1 s 37.0 sts-Total) McDowell strown (43 dress (38 1-42), Jo , Byrd (2) tak (9-1-1	8/9 3/3 4N, 24N) (G, 19G, 8G) (20 8G, 37G, , 26G) () 34G) (1: 5.0, Mea. .5, McDe (63-25-4; -14-63), :-19-57), nes (21- 0-10-30),	9/14 9/10 (26G, 4 42N) (4 G, 20G, 1) (30G, 4 8G, 37G ds 4.0, E bowell 1.0 388), A. S Donalds Allen (4' 14-35), F,	5/11 3/5 7B, 52G, 1G, 31N, 46G) (39l 5N, 34G, , 18G) (2 Brown 3.0 , D. Smith with (47- son (35-2) 7-6-53), E Fairs (22- h (17-62-	2/2 0/1 37N) 51G, N) 43G) 1G, Fairs h 1.0
CORING endejas iii) iii) iii) iii) iii) iii) iii) ii	50 95 TD RU 0 0 8 0 6 4 5 0 5 5 4 4 3 0 2 0 2 2 2 2 2 2 1 0 0 0 41 16 5 52 20	106 PA R1 0 0 0 0 0 0 0 0 0 0 0 0 0 0 0 0 0 0 0	T PAT 0 40/40 0 0 0 0 0 0 0 0 0 0 0 0 0 0 0 0 0 0 0	25/37 17/21 2 Lg 1 25/37 17/21 1 25/8 8 60/4 4 17/8 8 15/7 11/0 0 (0) 0 (0) 0 (0)	S TP 0 115 0 48 0 36 0 30 0 30 0 24 0 12 0 12 0 12 0 12 0 12 2 365 0 412 TD 5 4 1 5 7 2 4 4 1 8 8 0 0 0 0 0 0 16	Oilers Opponents Zendejas: () (24G, 47N (32G, 40G, 32G) (46G, 41N) (23G) () (32G, 42(37N) (30G, 37G) (32N) Opponents: (35G, 51N () () () (47G) (38G) () (34N) (27G, 30G) (32G) SACKS Childress 8.5, Fuller 6.5 (2.5, Lyles 2.0, Gl. Monto Oilers 36.0, Opponent TACKLES (Solo-Assis Grimsley (72-30-102), M (26-18-44), Fuller (31-133), Dishman (27-3-30) Johnson (17-5-22), Koz	1/1 2/2 I, 32G, 44 22G),(27 3, 37G, 2) (30G, 4 I) () (43G 1G, 39B, 5, Jones 6 gomery 1 s 37.0 sts-Total) McDowell strown (43 dress (38 1-42), Jo , Byrd (2) tak (9-1-1	8/9 3/3 4N, 24N) (G, 19G, 8G) (20 8G, 37G, , 26G) () 34G) (1: 5.0, Mea. .5, McDe (63-25-4; -14-63), :-19-57), nes (21- 0-10-30),	9/14 9/10 (26G, 4 42N) (4 G, 20G, 1) (30G, 4 8G, 37G ds 4.0, E bowell 1.0 388), A. S Donalds Allen (4' 14-35), F,	5/11 3/5 7B, 52G, 1G, 31N, 46G) (39l 5N, 34G, , 18G) (2 Brown 3.0 , D. Smith with (47- son (35-2) 7-6-53), E Fairs (22- h (17-62-	2/2 0/1 37N) 51G, N) 43G) 1G, Fairs h 1.0
illers ipponents CORING endejas ill ighsmith uncan //hite loon iivins arris effires inkett ozier ishman eale lcDowell iillers ipponents USHING ighsmith inkett /hite ozier loon lontgomer _Johnson uncan arlson iillers ipponents	50 95 TD RU 0 0 8 0 6 4 5 0 5 5 4 4 3 0 2 0 2 2 2 2 2 2 1 0 0 0 41 16 5 52 20	106 PA R1 0 0 0 0 0 0 0 0 0 0 0 0 0 0 0 0 0 0 0	T PAT 0 40/40 0 40/40 0 0 0 0 0 0 0 0 0 0 0 0 0 0 0 0 1 1 1 0 2 40/40 4 49/50 Yds Av 531 4. 449 4. 3.301 3. 301 3. 301 3. 17 5. 16 4. 0 03 -1. 928 3. 669 3.	25/37 17/21 9 Lc 1 25/37 17/21 8 6(4) 4 17/8 8 15/7 1 10 0 (0) 0 (0) 9 6(8) 8 58	S TP 0 115 0 48 0 36 0 30 0 24 0 18 0 12 0 12 0 12 0 6 0 6 1 22 365 0 412 I TD 5 4 0 1 0 1 0 1 0 1 0 1 0 1 0 1 0 1 0 1 0 1	Oilers Opponents Zendejas: () (24G, 47N (32G, 44G, 32G) (46G, 41N) (23G) (10 (32G, 42G) (37N) (30G, 37G) (32N) Opponents: (35G, 51N () () () (47G) (38G) () (3 48N) (27G, 30G) (32G) SACKS Childress 8.5, Fuller 6.5 (2.5, Lyles 2.0, Gl. Monto Oilers 36.0, Opponent TACKLES (Solo-Assis Grimsley (72-30-102), N 72), Lyles (43-22-65), E Meads (35-26-61), Child (26-18-444), Fuller (31-1 33), Dishman (27-3-30) Johnson (17-5-22), Koz Team Totals: 651-293-	1/1 2/2 I, 32G, 44 22G),(27 3, 37G, 2) (30G, 4 I) () (43G 1G, 39B, 5, Jones 6 gomery 1 s 37.0 sts-Total) McDowell strown (43 dress (38 1-42), Jo , Byrd (2) tak (9-1-1	8/9 3/3 4N, 24N) (G, 19G, 8G) (20 8G, 37G, , 26G) () 34G) (1: 5.0, Mea. .5, McDe (63-25-4; -14-63), :-19-57), nes (21- 0-10-30),	9/14 9/10 (26G, 4 42N) (4 G, 20G, 1) (30G, 4 8G, 37G ds 4.0, E bowell 1.0 388), A. S Donalds Allen (4' 14-35), F,	5/11 3/5 7B, 52G, 1G, 31N, 46G) (39l 5N, 34G, , 18G) (2 Brown 3.0 , D. Smith with (47- son (35-2) 7-6-53), E Fairs (22- h (17-62-	2/2 0/1 37N) 51G, N) 43G) 1G, -, Fairss h 1.0 25- 7-62), Eath 11- 13), R. 2-1-3)
CORING endejas iiil iiil iiil iiil iiil iiil iiil ii	50 95 TD RU 0 0 0 8 0 6 4 5 0 5 5 4 4 3 0 2 0 2 2 2 2 2 2 2 2 2 1 0 1 0 0 0 4 1 16 5 52 20	106 PA R1 0 0 8 0 0 0 0 0 0 0 0 0 0 0 0 0 0 0 0 0	T PAT 0 40/40 0 40/40 0 0 0 0 0 0 0 0 0 0 0 0 0 0 1 1 1 0 0 0 2 40/40 4 49/50 Yds Av 5531 4.4 449 4.3 349 3.3 301 3. 268 3. 17 5. 16 4. 0 03 -1. 928 3. 669 3.	25/37 17/21 9 Lc 1 25/37 17/21 8 60 4 33 4 17 8 19 7 11 0 (0 0 (0 9 66 8 58	S TP 0 115 0 48 0 36 0 30 0 24 0 18 0 12 0 12 0 12 0 12 0 6 0 6 1 2 2 365 0 412 TD 5 4 1 0 3 3 0 0 12 6 1 1 6 20 0 16 0 6 0 6 1 2 2 0 16 0 6 0 6 1 2 2 0 16 0 6 0 6 1 2 2 0 6 0 6 0 6 0 6 0 6 0 6 0 1 2 0 6 0 6 0 6 0 6 0 6 0 6 0 6 0 6 0 6 0 6	Oilers Opponents Zendejas: () (24G, 47N (32G, 40G, 32G) (46G, 41N) (23G) () (32G, 42G, 47N) (30G, 37G) (32N) Opponents: (35G, 51N () () () (47G) (38G) () (34RN) (27G, 30G) (32G) SACKS Childress 8.5, Fuller 6.5 (2.5, Lyles 2.0, Gl. Monto Oilers 36.0, Opponent TACKLES (Solo-Assis Grimsley (7Z-30-102), N 72), Lyles (43-22-65), B Meads (35-26-61), Chill (26-18-44), Fuller (31-1 33), Dishman (27-3-30) Johnson (17-5-22), Koz Team Totals: 651-293-	1/1 2/2 1, 32G, 44 22G),(27 G, 37G, 2) () (30G, 4 I) () (43G 1G, 39B, 5, Jones 6 gomery 1 s 37.0 sts-Total) McDowell frown (49 frown (49 frown (49 1-42), Jo Byrd (2) (24 (9-1-1	8/9 3/3 4N, 24N) (G, 19G, (200 8BG, 37G , 26G) () 34G) (1: 63-25-(-14-63), -19-57), nes (21- 0-10-30), 0), Bell (9/14 9/10 (26G, 4 42N) (4 G, 20G, 1) (30G, 4 8G, 37G ds 4.0, E bowell 1.0	5/11 3/5 7B, 52G, 1G, 31N, 46G) (39l 5N, 34G, , 18G) (2 3rown 3.0), D. Smit mith (47 ion (35-2) 7-6-53), E airs (22- h (17-6-2 Brantley (2/2 0/1 37N) 51G, N) 43G) 1G, -, Fairs h 1.0 25- 7-62), 6ath 11- 13), R. 2-1-3)
CORING endejas iiii jiighsmith uncan vhite looon sivins larris larris larris larris popponents USHING lighsmith linkett vhite loozier lighsmith inkett vhite loozier loon lontgomer Johnson lontgomer larlson lighsmith linkett vhite loozier loon lontgomer Johnson lontgomer larlson lilers lopponents ASSING loon	50 95 TD RU 0 0 8 0 6 4 5 0 5 5 4 4 3 0 2 0 2 2 2 2 2 2 2 2 1 0 0 0 41 16 5 52 20	106 PA R1 0 0 0 0 0 0 0 0 0 0 0 0 0 0 0 0 0 0 0	T PAT 0 40/40 0 40/40 0 0 0 0 0 0 0 0 0 0 0 0 0 0 1 1 1 0 0 0 2 40/40 4 49/50 Yds Av 5531 4.449 4.349 3.301 3.268 3.17 5.6 6.9 1.6 0.0 0.3 -1.928 3.669 3.	25/37 17/21 1 25/37 17/21 1 25/36 4 17/36 4 17/36 8 15/37 17/37 18/36 19/36 60/38 60	S TP 0 115 0 48 0 36 0 30 0 30 0 24 0 12 0 12 0 12 0 12 0 12 2 365 0 412	Oilers Opponents Zendejas: () (24G, 47N (32G, 40G, 32G) (46G, 41N) (23G) () (32G, 42G, 47N) (30G, 37G) (32N) Opponents: (35G, 51N () () () (47G) (38G) () (34RN) (27G, 30G) (32G) SACKS Childress 8.5, Fuller 6.5 (2.5, Lyles 2.0, Gl. Monto Oilers 36.0, Opponent TACKLES (Solo-Assis Grimsley (7Z-30-102), N 72), Lyles (43-22-65), B Meads (35-26-61), Chill (26-18-44), Fuller (31-1 33), Dishman (27-3-30) Johnson (17-5-22), Koz Team Totals: 651-293-	1/1 2/2 I, 32G, 44 22G), (27 3, 37G, 2) (30G, 4 I) () (43G 1G, 39B, 5, Jones 6 gomery 1 s 37.0 cts-Total) McDowell Strown (49 drows (49 drows (49 1-42), Jo 1-42), Jo 1-42), Jo 1-42, Jo 1-42, Jo 1-42, Jo 1-42, Jo 1-44, Jo	8/9 3/3 4N, 24N) G, 19G, (8G) (200 8G, 37G , 26G) () 34G) (1: 5.0, Mea .5, McDo (63-25-4 -14-63), -19-57), nes (21- 0-10-30), 0), Bell (9/14 9/10 (26G, 4 42N) (4 42N) (4 42N) (30G, 4 8G, 37G ds 4.0, E bowell 1.0 388), A. S Donalds 14-35), F D. Smit 3-0-3), E	5/11 3/5 7B, 52G, 1G, 31N, 46G) (39I 5N, 34G, , 18G) (2 8rown 3.0 , D. Smit mith (47- ion (35-2) 7-6-53), E Fairs (22- h (17-6-2 Brantley (2/2 0/1 37N) 51G, N) 43G) 1G, Fairs 7-62), Eaton 11- (3), R. 2-1-3)
illers ipponents CORING endejas iiil lighsmith luncan White loon siwins larris effires inkett loozier lebowell bilers pponents USHING lighsmith inkett loozier loon lontgomer Johnson luncan larison bilers loonel larison lighsmith light lighsmith lighsmith lighsmith lighsmith lighsmith lighsmith light lighsmith light lighsmith light lighsmith light lighsmith light	50 95 TD RU 0 0 8 8 0 6 4 5 0 5 5 4 4 3 0 2 0 2 2 2 2 2 2 1 0 0 0 41 16 5 52 20	106 PA R1 0 (8 (8 (9 (9 (9 (9 (9 (9 (9 (9 (9 (9 (9 (9 (9	T PAT 0 40/40 0 40/40 0 0 0 0 0 0 0 0 0 0 0 0 0 0 0 0 0 0 1 1 1 0 2 40/40 4 49/50 Yds Av 531 4. 449 4. 3.3 301 3. 301 3. 301 3. 301 3. 17 5. 16 4. 0 0 03 -1. 9 28 3. p P P. 0 60 6 80	25/37 17/21 1 25/37 17/21 1 25/36 4 17/36 4 17/36 8 15/37 17/37 18/36 19/36 60/38 60	S TP 0 115 0 48 0 36 0 30 0 24 0 18 0 12 0 12 0 12 0 12 0 6 0 6 1 2 2 365 0 412 I TD 5 4 0 1 0 1 0 1 0 1 0 1 0 1 0 1 0 1 0 1 0 1	Oilers Opponents Zendejas: () (24G, 47N (32G, 40G, 32G) (46G, 41N) (23G) () (32G, 42G, 47N) (30G, 37G) (32N, 47N) (30G, 37G) (32N) Opponents: (35G, 51N () () () (47G) (38G) () (34N) (27G, 30G) (32G) SACKS Childress 8.5, Fuller 6.5 (2.5, Lyles 2.0, Gl. Monto Oilers 36.0, Opponent TACKLES (Solo-Assis Grimsley (72-30-102), N 72), Lyles (43-22-65), B Meads (35-26-61), Child (26-18-44), Fuller (31-1 33), Dishman (27-3-30) Johnson (17-5-22), Koz Team Totals: 651-293-	1/1 2/2 1, 32G, 44 22G), (27 6, 37G, 2) (30G, 4 I) () (43G 1G, 39B, 5, Jones 6 gomery 1 s 37.0 kts-Total) McDowell irrown (49 dress (38 1-42), Jo 8, Byrd (2; cak (9-1-1	8/9 3/3 4N, 24N) (G, 19G, (200 88G, 37G , 26G) () 34G) (1: 3.0, Mea .5, McDo (63-25-4 -14-63), :1-19-57), nes (21-)-10-30), 0), Bell (9/14 9/10 (26G, 4 42N) (4 G, 20G, .) (30G, 4 8G, 37G ds 4.0, E bowell 1.0 388), A. S Dollalds 14-35), F, D. Smit (3-0-3), E	5/11 3/5 7B, 52G, 1G, 31N, 46G) (39I 5N, 34G, , 18G) (2 Brown 3.0 , D. Smitt mith (47- ion (35-2) 7-6-53), E Fairs (22- h (17-6-2 Brantley (2/2 0/1 37N) 51G, N) 43G) 1G, Fairs h 1.0 25-7-62), Eath 1-3), R. 2-1-3) 9.8
SY PERIOD Dilers Diponents CORING Cendejas dilidighsmith Duncan Vhite Rozier Dishman Seale Rodowell Dilers Diponents Rozier Dishman Rozier Dishman Rozier Dishman Rozier Dishman Rozier Dishman Dilers Diponents RUSHING Rozier Johnson Duncan Duncan Dilers Dipponents RASSING Roon Cendejas Dillers Dillers Diponents ROZIER RODOWELL Dilers RODOWELL D	50 95 TD RU 0 0 0 8 0 6 4 5 0 5 5 4 4 3 0 2 0 2 2 2 2 2 2 1 0 1 0 0 0 4 1 16 5 52 20	106 PA R1 0 (8 (8 (9 (9 (9 (9 (9 (9 (9 (9 (9 (9 (9 (9 (9	T PAT 0 40/40 0 40/40 0 0 0 0 0 0 0 0 0 0 0 0 0 0 0 0 1 1 1 0 2 40/40 4 49/50 Yds Av 5531 44 49/50 Yds Av 5531 449 4. 349 3. 301 3. 301 3. 17 5. 16 4. 0 0. 0 03 -1. 928 3. 669 3.	25/37 17/21 g Lc 1 25/8 8 66/4 4 17/8 7 11/8 0 () 9 60/8 8 58 ct Yi 3.3 (.4	S TP 0 115 0 48 0 36 0 30 0 24 0 18 0 12 0 12 0 12 0 6 0 6 1 22 2 365 0 412 1 TD 5 4 0 1 0 1 0 1 0 1 0 1 0 1 0 1 0 1 0 1 0 1	Oilers Opponents Zendejas: () (24G, 47N (32G, 40G, 32G) (46G, 41N) (23G) () (32G, 42((37N) (30G, 37G) (32N) Opponents: (35G, 51N () () () (47G) (38G) () (34N) (27G, 30G) (32G) SACKS Childress 8.5, Fuller 6.5 (2.5, Lyles 2.0, Gl. Monto Oilers 36.0, Opponent TACKLES (Solo-Assis Grimsley (72-30-102), N (26-18-44), Fuller (31-133), Dishman (27-3-30) Johnson (17-5-22), Koz Team Totals: 651-293-	1/1 2/2 1, 32G, 44 22G),(27 G, 37 G, 2) (30G, 44 I) () (43G 1G, 39B, 41 II) () (43G 1G,	8/9 3/3 4N, 24N) (G, 19G, (8G) (200 88G, 37G , 26G) () 34G) (1: (63-25-(-14-63), -19-57), nes (21- (-10-10-30), 0), Bell (9/14 9/10 (26G, 4 42N) (4 G, 20G, .) (30G, 4 8G, 37G ds 4.0, E bowell 1.0 388), A. S Donalds Allen (4' 14-35), E D. Smit (3-0-3), E	5/11 3/5 7B, 52G, 1G, 31N, 46G) (39l 5N, 34G, , 18G) (2 3rown 3.0), D. Smit mith (47-3 ion (35-2 7-6-53), E airs (22- h (17-6-2 Brantley (37N) 37N) 37N) 37N) 43G) 1G, 43G) 1G,

USUAL STARTING LINEUP OFFENSE Drew Hill (85) WR Bruce Davis (77) Mike Munchak (63) LT C **RG** Jay Pennison (52) Bruce Matthews (74) Dean Steinkuhler (70) RT ΤE Bob Mrosko (87) WR QB Ernest Givins (81) Warren Moon (1) Mike Rozier (30) Alonzo Highsmith (32) FΒ DEFENSE Ray Childress (79) Doug Smith (99) Richard Byrd (71) NT RE Sean Jones (96) OLB Robert Lyles (93) John Grimsley (59) Al Smith (54) Johnny Meads (91) ILB ILB OLB Steve Brown (24) Patrick Allen (29) Bubba McDowell (25) LCB RCB SS Jeff Donaldson (31) **SPECIALISTS** Tony Zendejas (7) Greg Montgomery (9) Pro Bowl All-Pro GM: Mike Holovak; Head Coach: Jerry Glanville Asst. Coaches: Kevin Gilbride (QB), Kim Helton (OL), Frank Novak (RB), Floyd Reese (LB), Nick Saban (DB), Ray Sherman (WR), Doug Shively (DL), Richard Smith (ST/TE), Steve Watterson (strength & rehab.)

AMERICAN FOOT	BALL C	ONFERE	NCE ST	ANDINGS
AFC EAST	w	L	Т	Pct
Buffalo	9	7	0	.563
Indianapolis	8	8	0	.500
Miami	8	8	0	.500
New England	5	11	0	.313
N.Y. Jets	4	12	0	.250
AFC CENTRAL	W	L	Т	Pct
Cleveland	9	6	1	.594
* Houston	9	7	0	.563
 Pittsburgh 	9	7	0	.563
Cincinnati	8	8	0	.500
AFC WEST	W	L	Т	Pct
Denver	11	5	0	.688
Kansas City	8	7	1	.531
L.A. Raiders	8	8	0	.500
Seattle	7	9	0	.438
San Diego	6	10	0	.375
NATIONAL FOOT	BALL C	ONFERE	NCE ST	ANDINGS
	BALL C	ONFERE	NCE ST	ANDINGS Pct
NFC EAST	w	L	т	Pct
NFC EAST N.Y. Giants	W 12	L 4	T 0	Pct .750
NFC EAST N.Y. Giants * Philadelphia	W 12 11	L 4 5	T 0 0	Pct .750 .688
NFC EAST N.Y. Giants * Philadelphia Washington	W 12 11 10	L 4 5	T 0 0 0	Pct .750 .688 .625
NFC EAST N.Y. Giants * Philadelphia Washington Phoenix Dallas	W 12 11 10 5	L 4 5 6	T 0 0 0 0	Pct .750 .688 .625 .313
NFC EAST N.Y. Giants * Philadelphia Washington Phoenix Dallas	W 12 11 10 5	L 4 5 6 11	T 0 0 0 0	Pct .750 .688 .625 .313 .063
NFC EAST N.Y. Giants * Philadelphia Washington Phoenix Dallas NFC CENTRAL	W 12 11 10 5 1	L 4 5 6 11 15 L	T 0 0 0 0 0 0	Pct .750 .688 .625 .313 .063 Pct
NFC EAST N.Y. Giants * Philadelphia Washington Phoenix Dallas NFC CENTRAL Minnesota	W 12 11 10 5 1 W 10	L 4 5 6 11 15 L 6	T 0 0 0 0 0 0 T	Pct .750 .688 .625 .313 .063 Pct .625
NFC EAST N.Y. Giants * Philadelphia Washington Phoenix Dallas NFC CENTRAL Minnesota Green Bay	W 12 11 10 5 1 W 10 10	L 4 5 6 11 15 L 6 6	T 0 0 0 0 T 0 0	Pct .750 .688 .625 .313 .063 Pct .625 .625
NFC EAST N.Y. Giants * Philadelphia Washington Phoenix Dallas NFC CENTRAL Minnesota Green Bay Detroit	W 12 11 10 5 1 W 10 10 7	L 4 5 6 11 15 L 6 9	T 0 0 0 0 T 0 0 0	Pct .750 .688 .625 .313 .063 Pct .625 .625
NFC EAST N.Y. Giants * Philadelphia Washington Phoenix Dallas NFC CENTRAL Minnesota Green Bay Detroit Chicago Tampa Bay	W 12 11 10 5 1 W 10 10 7 6	L 4 5 6 11 15 L 6 9 10	T 0 0 0 0 T 0 0 0 0 0 0	Pct .750 .688 .625 .313 .063 Pct .625 .625 .438
NFC EAST N.Y. Giants * Philadelphia Washington Phoenix Dallas NFC CENTRAL Minnesota Green Bay Detroit Chicago Tampa Bay	W 12 11 10 5 1 W 10 7 6 5	L 4 5 6 11 15 L 6 9 10 11	T 0 0 0 0 0 T 0 0 0 0 0 0 0 0 0 0 0 0 0	Pct .750 .688 .625 .313 .063 Pct .625 .625 .438 .375 .313
NFC EAST N.Y. Giants * Philadelphia Washington Phoenix Dallas NFC CENTRAL Minnesota Green Bay Detroit Chicago Tampa Bay NFC WEST	W 12 11 10 5 1 W 10 10 7 6 5 W	L 4 5 6 11 15 L 6 6 9 10 11 L	T 0 0 0 0 0 T 0 0 0 T	Pct .750 .688 .625 .313 .063 Pct .625 .625 .438 .375 .313 Pct
NFC EAST N.Y. Giants * Philadelphia Washington Phoenix Dallas NFC CENTRAL Minnesota Green Bay Detroit Chicago Tampa Bay NFC WEST San Francisco	W 12 11 10 5 1 W 10 10 7 6 5 W 14	L 4 5 6 11 15 L 6 6 9 10 11 L 2	T 0 0 0 0 0 T 0 0 0 T 0 0 0 T 0 0 0 T 0 0 0 T 0 0 0 T 0 0 0 T 0 0 T 0 0 T	Pct .750 .688 .625 .313 .063 Pct .625 .438 .375 .313 Pct .875

History Tennessee Titans 2021 Media Guide

) P **CENTRAL (TIED)**

		I	988 SE	ASO	N a	0-6 1	REGULAF	R SE <i>l</i>	SON	, 1-1	PLAY	OFF:	S) • 2N	D PL
DATE	OPPONENT		SCORE	W/L	AT		Pease			8	-2	-0.3	4t	1
Sep. 4	at Indianapolis		17-14*	W	57,25		Oilers			558	2249	4.0	42	26
Sep. 11	L.A. RAIDERS		38-35	W	46,05		Opponents			431	1592	3.7	44t	20
Sep. 18	at NY Jets		3-45	L	64,68									
Sep. 25 Oct. 2	NEW ENGLAL at Philadelphia		31-6 23-32	W L	38,64 64,69		RECEIVING Hill			No 72	Yds 1141	Avg 15.8	Lg 57t	10
Oct. 2	KANSAS CIT		7-6	W	39,13		Givins			60	976	16.3	46	5
Oct. 16	at Pittsburgh		34-14	W	52,22		Duncan			22	302	13.7	36	1
Oct. 23	at Cincinnati		21-44	L	54,65		Highsmith			12	131	10.9	28	0
Oct. 30	WASHINGTO	N	41-17	W	48,78		Pinkett			12	114	9.5	51t	2
Nov. 7 Nov. 13	CLEVELAND at Seattle		24-17 24-27	W L	51,46 60,44		Drewrey Rozier			11 11	172 99	15.6 9.0	55 18	1 1
Nov. 20	PHOENIX		38-20	w	43,84		Harris			10	136	13.6	42	Ó
Nov. 24	at Dallas		25-17	W	50,84		Williams			6	46	7.7	10	0
Dec. 4	PITTSBURGH	H	34-37	L	47,79		Jeffires			2	49	24.5	42	1
Dec. 11	CINCINNATI		41-6	W	50,26		Oilers			218	3166	14.5	57t	21
Dec. 18 Dec. 24	at Cleveland at Cleveland		23-28 24-23	W	74,61 74,97		Opponents			281	3619	12.9	80t	22
Jan. 1	at Buffalo		10-17	L	79,53		INTERCEPTI	IONS		No	Yds	Avg	Lg	TD
* Overtime				_	,		Donaldson			4	29	7.3	23	0
							Bryant			3	56	18.7	36t	1
			TITANS		OP		R. Johnson			3	0	0.0	0	0
Total First I			308 141		30		Brown			2	48 3	24.0 1.5	44t 3	1 0
Rushing Passing			14		17		Lyles K. Johnson			1	ა 51	51.0	ა 51	0
Penalty			19				Seale			1	46	46.0	46	0
,	wn: Made/Att		84/202		82/20		Allen			1	23	23.0	21	0
3rd Dov			41.6		39.		D. Smith			1	20	20.0	20	0
	vn: Made/Att		7/13		8/1		Fuller			1	9	90.	9	0
4th Dov			53.8 31:1 1		57. 28:4		Grimsley Bostic			1 1	9 7	9.0 7.0	9 7	0
Possessior Total Net Ya			5205	-	485	-	Byrd			1	1	1.0	1	0
	er Game		325.3		303.		Oilers			22	302	13.7	51	
Total PI			1010		98		Opponents			18	289	16.1	73	1
Avg. Pe			5.2			.9								
Net Yards F	Rushing er Game		2249 140.6		159 99.		PUNTING Montgomery	No 65	2523	Avg 38.8		TB 5	12 6°	
Total R			558		43		Oilers	65	2523	38.8		<u>5</u>	12 6	
Net Yards F			2956		326		Opponents	80	2973	37.2		10	14 60	
	er Game		184.8	3	204.									
	/Yards Lost		24/210		42/35		PUNT RETUI		No	FC	Yds	Avg	Lg	TD
Gross \			3166		361		K. Johnson		30	6	170	5.7	16	0
Att./Cor	mp. etion Pct.		428/218 50.9		512/28 54.		Duncan Drewrey		4 2	2	47 8	11.8 4.0	26 8	0
	ercepted		18				Oilers		36	10	225	6.3	26	
Punts/Aver			65/38.8	3	80/37.	.2 (Opponents		35	9	206	5.9	18	0
Net Punting			65/34.1		80/31.									
Penalties/Y			125/1150		118/94		KICKOFF RE	ETURN	S	No	Yds	Avg	Lg	TD
Fumbles/Ba Touchdown			33/17 51		33/2		Harris White			34 8	678 196	19.9 24.5	56 90t	0 1
Rushing			26				Pinkett			7	137	19.6	29	0
Passin			2	1	2	22 I	K. Johnson			6	157	26.2	56	0
Returns	3		2	1			Donaldson			1	5	5.0	5	0
DV DEDICE			•				Drewrey			1	10	10.0	10	0
BY PERIOD Oilers		2 137	3 100 10	4 OT 0 3			Duncan R. Johnson			1 1	34 2	34.0 2.0	34 2	0
Opponents		112		7 0			Tillman			1	13	13.0	13	0
- - -							Oilers			60	1232	20.5	90t	1
SCORING		PA	RT PAT	FG			Opponents			69	1362	19.7	92t	1
Zendejas	0 0	0	0 48/50	22/34	0 11									
Rozier Hill	11 10 10 0	1 10	0 0				FIELD GOAL Zendejas	.8	1	1- 19 : 1/1	20-29 3/5	30-39 7/8	40-49 9/16	50+ 2/4
Pinkett	9 7	2	0				Oilers			1/1	3/5	7/8	9/16	2/4
Givins	5 0	5	0				Opponents			0/0	4/4	1/2	8/10	1/2
Moon	5 5	0	0			30								
Highsmith	2 2	0	0				Zendejas: (4							
Brown	1 0 1 0	0	1 1				49G) () (37N, (52G) (46N, 3							
Bryant Carlson	1 1	0	0				(32G) (46N, 3 48G) (39G, 4			G, 47 C	s, 22G) (300, 4	10, 4111)	(436,
Dishman	1 0	0	1				Opponents:			47G) ()	(22G, 3	9G, 41	G) (28G,	51G)
Drewrey	1 0	1	0		0		() () (46G) (40							
Duncan	1 0	1	0				27G) ()							
Jeffires Pease	1 0 1 1	1 0	0			6	SACKS							
White	1 0	0	1				Childress 8.5	Fuller	8.5 M	eads 8	0 S .lc	nes 7 !	5 D Smit	h 3 0
Fairs	0 0	0	0				Bostic 2.0, Ly							11 0.0,
Seale	0 0	0	0				Oilers 42.0, 0							
Oilers		21	4 48/50	22/34	2 42	24								
Opponents	46 20	22	4 43/46	14/18	2 36		TACKLES (S				7 20 00	1.4	/E0 24 22	1)
RUSHING		No	Yds Av	g Lg			Grimsley (66- Donaldson (5							
Rozier	:	251	1002 4.				Brown (46-17							
Pinkett		122	513 4.	2 27	,	7 .	Johnson (31-	13-44),	Allen ((33-6-3	9), S. Jo	ones (2	2-15-37),	Byrd
Highsmith		94	466 5.	.0 42		2 ((25-11-36), D	. Smith	(22-13	3-35), S	Seale (14	4-5-19) _.	, Bryant (7	'-8-
White		31	115 3.				15), Dishman							
Moon Carlson		33 12	88 2. 36 3.				(4-0-4), W. Jo Caston (0-1-1		(2-1-3)	, Mikol	as (1-0-	1), Lov	eaii (1-0-1),
Givins		4	36 3. 26 6.				Caston (0-1-1		19-963					
Tillman		3	5 1.			0		•						

Cmp

52

218

294

112

22 **428**

PASSING Moon

Opponents

Carlson

Pease Oilers

46.4

27.3 **50.9**

775

3166

64

7.91 6.92

TD

4

0

) PLAC	E AFC
1	
26 20 TD 10 5 1 0 2	OFFEN WR LT LG C RG RT TE WR
1 0 0 1 21 22	QB RB FB DEFEN LE NT
TD 0 1 0 1 0 0 0 0 0 0 0 0 0 0 0 0 0 0 0	RE OLB ILB ILB OLB LCB RCB SS FS
0 0 0 2	SPECIA K P
1 B	Pro Bo All-Pro
0 0 5	GM: La Asst. C Jones (Sherma
0 0 0	Steve V
0	AME
TD 0 1 0 0 0 0 0 0 0 0 0 0 1 1	AFC EA Buf Ind Nev N.Y Mia AFC CI Cin * Cle * Hot Pitt AFC W
2/4 2/4 1/2	Del L.A Sai Kai
16N, 3) 43G,	NAT
1G)	NFC EA Phi N.Y Wa Pho Dal
3.0,	NFC CI Chi * Mir Tar De Gre
r, R.	NFC W Sai

USUAL STARTING LINEUP NSE Drew Hill (85) Bruce Davis (77) Mike Munchak (63) Jay Pennison (52) Bruce Matthews (74) Dean Steinkuhler (70) Jamie Wiliams (87) Ernest Givins (81) Warren Moon (1) Mike Rozier (30) Alonzo Highsmith (32) NSE Ray Childress (79) Doug Smith (99) Richard Byrd (71) William Fuller (95) Robert Lyles (93) John Grimsley (59) Al Smith (54) Johnny Meads (91) Steve Brown (24) Patrick Allen (29) Keith Bostic (25) Jeff Donaldson (31) ALISTS Tony Zendejas (7) Greg Montgomery (9) lwc add Herzeg; **Head Coach:** Jerry Glanville **Coaches:** Kim Helton (OL), Milt Jackson (WR), June (QB), Floyd Reese (LB), Nick Saban (DB), Ray nan (RB), Doug Shively (DL), Richard Smith (ST/TE), Watterson (strength & rehab.)

AMERICAN FOO	TBALL C	ONFERE	NCE ST	ANDINGS
AFC EAST	w	L	т	Pct
Buffalo	12	4	0	.750
Indianapolis	9	7	0	.563
New England	9	7	0	.563
N.Y. Jets	8	7	1	.531
Miami	6	10	0	.375
AFC CENTRAL	w	Ĺ	Ť	Pct
Cincinnati	12	4	0	.750
* Cleveland	10	6	0	.625
* Houston	10	6	0	.625
Pittsburgh	5	11	0	.313
AFC WEST	w	i i	Ť	Pct
Seattle	9	7	0	.563
Denver	8	8	0	.500
L.A. Raiders	7	9	0	.438
San Diego	6	10	0	.375
Kansas City	4	11	1	.281
I Karisas City	4	- 11	'	.201
NATIONAL FOOT	TBALL C	ONFERE	NCE ST	ANDINGS
NFC EAST	w	L	Т	Pct
Philadelphia	10	6	0	.625
N.Y. Giants	10	6	0	.625
Washington	7	9	0	.438
Phoenix	7	9	0	.438
Dallas	3	13	0	.188
NFC CENTRAL	W	L	Т	Pct
Chicago	12	4	0	.750
* Minnesota	11	5	0	.688
	_			

NFC CENTRAL	W	L	Т	
Chicago	12	4	0	
* Minnesota	11	5	0	
Tampa Bay	5	11	0	
Detroit	4	12	0	
Green Bay	4	12	0	
NFC WEST	W	L	Т	
San Francisco	10	6	0	
* L.A. Rams	10	6	0	
New Orleans	10	6	0	
Atlanta	5	11	0	
* Wild Card for Playo	ffs			

.313 .250 .250 Pct .625

.625 .625

6

Lg 57t

51t

12/120

10/72

Rating 88.4

59.2

1987 SEASON (9 **PLACE AFC CENTRAL**

DATE	OPPONENT	SCORE	W/L	ATT
Sep. 13	L.A. RAMS	20-16	W	33,186
Sep. 20	at Buffalo	30-34	L	56,534
Sep. 27	L.A. RAIDERS	Canceled di	ue to play	ers' strike
+Oct. 4	at Denver	40-10	W	38,494
+Oct. 11	at Cleveland	15-10	W	38,927
+Oct. 18	NEW ENGLAND	7-21	L	26,294
Oct. 25	ATLANTA	37-33	W	29,062
Nov. 1	at Cincinnati	31-29	W	52,700
Nov. 8	at San Francisco	20-27	L	59,740
Nov. 15	at Pittsburgh	23-3	W	56,177
Nov. 22	CLEVELAND	7-40	L	51,161
Nov. 29	at Indianapolis	27-51	L	54,999
Dec. 6	SAN DIEGO	33-18	W	31,714
Dec. 13	at New Orleans	10-24	L	68,257
Dec. 20	PITTSBURGH	24-16	W	38,683
Dec. 27	CINCINNATI	21-17	W	49,775
Jan. 3	SEATTLE	23-20*	W	49,622
Jan. 10	at Denver	10-34	L	75,968
+ Replaceme	ent games	* Overtime		

	TITANS	OPP
Total First Downs	294	287
Rushing	118	98
Passing	150	153
Penalty	26	36
3rd Down: Made/Att	73/208	65/201
3rd Down Pct.	35.1	32.3
4th Down: Made/Att	9/16	5/11
4th Down Pct.	56.3	45.5
Possession Avg.	30:17	29:43
Total Net Yards	5223	4993
Avg. Per Game	348.2	332.9
Total Plays	998	976
Avg. Per Play	5.2	5.1
Net Yards Rushing	1923	1848
Avg. Per Game	128.2	123.2
Total Rushes	486	446
Net Yards Passing	3300	3145
Avg. Per Game	220.0	209.7
Sacked/Yards Lost	30/234	35/271
Gross Yards	3534	3416
Att./Comp.	482/240	495/266
Completion Pct.	49.8	53.7
Had Intercepted	23	23
Punts/Average	75/39.1	77/39.4
Net Punting Avg.	75/31.4	77/34.6
Penalties/Yards	114/1029	101/874
Fumbles/Ball Lost	32/14	37/14
Touchdowns	38	37
Rushing	12	10
Passing	24	25
Returns	2	2

Oilers		47	97	8	9 11	2	0	345
Opponents		75	117	7	1 8	6	0	349
SCORING	TD	RU	PA	RT	PAT	FG	S	TP
Zendejas	0	0	0	0	32/33	20/26	0	92
Givins	6	0	6	0			0	36
D. Hill	6	0	6	0			0	36
Duncan	5	0	5	0			0	30
Diettrich	0	0	0	0	5/5	6/6	0	23
Moon	3	3	0	0			0	18
Rozier	3	3	0	0			0	18
J. Williams	3	0	3	0			0	18
Highsmith	2	1	1	0			0	12
Pinkett	2	2	0	0			0	12
Gehring	1	0	1	0			0	6
Jackson	1	1	0	0			0	6
Lyles	1	0	0	1			0	6
McDonald	1	0	1	0			0	6
Pease	1	1	0	0			0	6
Seale	1	0	0	1			0	6
Tillman	1	1	0	0			0	6
O. Williams	1	0	1	0			0	6
Baker	0	0	0	0			1	2
Oilers	38	12	24	2	37/38	26/32	1	345
Opponents	37	10	25	2	35/36	30/36	1	349
RUSHING			No	Vd	s Av	n I	a	TD

ОТ

BY PERIODS

RUSHING	No	Yds	Avg	Lg	TD
Rozier	229	957	4.2	41	3
Jackson	60	232	3.9	16t	1
Pinkett	31	149	4.8	22	2
Hunter	34	144	4.2	21	0
Moon	34	112	3.3	20	3
Highsmith	29	106	3.7	25	1
Wallace	19	102	5.4	19	0
Pease	15	33	2.2	8	1

PASSING	Att	Cmp	Pct	Yards	Yds/Att	TD	Int	Lg	Sk/Yds	Rating
Moon	368	184	50.0	2806	7.63	21	18	83t	25/198	74.2
Pease	113	56	49.6	728	6.44	3	5	51	5/36	60.6
D. Hill	1	0	0.0	0	0.00	0	0	0	0/0	39.6
Oilers	482	240	49.8	3534	7.33	24	23	83t	30/234	70.8
Opponents	495	266	3416	53.7	6.90	25	23	72t	35/271	73.1

9-6 REGUI	AR	SEAS	ON,	1-1 P	LAYO	FFSI	· 2ND
Tillman			12	29	2.4	13	1
Cobble			9	23	2.6	12	0
Moore			7	22	3.1	11	0
Harris			1	17	17.0	17	0
Valentine			5	10	2.0	4	0
Givins			1	-13	-13.0	-13	0
Oilers			486	1923	4.0	41	12
Opponents			446	1848	4.1	57	10
RECEIVING			No	Yds	Avg	Lg	TD
Givins			53	933	17.6	83t	6
D. Hill			49	989	20.2	52t	6
Rozier			27	192	7.1	27	0
Duncan			13	237	18.2	48	5
J. Williams			13	158	12.2	25	3
O. Williams			11	165	15.0	36t	1
Drewrey			11	148	13.5	35	0
Harris			10	164	16.4	39	0
Jackson			10	44	4.4	16	0
Jeffires			7	89	12.7	23	0
Wallace			7	34	4.9	7	0
Walters			5	99	19.8	51	0
Gehring			5	64	12.8	31t	1
McDonald			4 4	56	14.0	24	1
Highsmith				55	13.8	33t	1
Moore Hunter			3	21 17	7.0	10 11	0
Valentine			2	10	5.7 5.0	71	0
Darrington			1	38	38.0	38	0
James			1	14	14.0	14	0
Pinkett			1	7	7.0	7	0
Oilers			240	3534	14.7	83t	24
Opponents			266	3416	12.8	72t	25
INTERCEPTI	ONS		No	Yds	Avg	Lg	TD
Bostic			6	-14	-2.3	7	0
Bryant			4	75	18.8	29	0
Donaldson			4	16	4.0	9	0
St. Brown			2	45	22.5	35	0
Lyles			2	42	21.0	27	0
Seale			1	73	73.0	73t	1
P. Allen			1	37	37.0	24	0
Small			1	3	3.0	3	0
R. Johnson			1	0	0.0	0	0
Newsom			1	-3	-3.0	-3	0
Oilers			23	274	11.9	73t	1
Opponents			23	225	9.8	37	1
PUNTING	No	Yds	Avg				Lg B
Gossett LG	44	1777	40.4	31.6	6	4	55 1

PUNTING	No	Yds	Avg	Net	TB	In	Lg	В
Gossett LG	44	1777	40.4	31.6	6	4	55	1
Gossett TM	25	1008	40.3	30.1	2	0	53	1
L.Johnson TM	41	1652	40.3	32.9	3	5	59	0
Superick	8	269	33.6	28.0	1	2	45	0
Oilers	75	2929	39.1	31.4	6	7	59	1
Opponents	77	3033	39.4	34.6	6	22	62	0

PUNT RETURNS	No	FC	Yds	Avg	Lg	TD
K. Johnson	24	5	196	8.2	26	0
Duncan	8	2	23	2.9	9	0
Drewrey	3	1	11	3.7	5	0
Walters	2	6	19	9.5	12	0
Oilers	37	14	249	6.7	26	0
Opponents	43	10	454	10.6	45	0
KICKOFF RETUR	NS	No	Yds	Avg	Lg	TD

Duncan	28	546	19.5	62	0
Pinkettt	17	322	18.9	30	0
Drewrey	8	136	17.0	27	0
Hunter	4	79	19.8	28	0
Harris	3	87	29.0	43	0
K. Johnson	2	24	12.0	18	0
J. Davis	1	0	0.0	0	0
Fuller	1	0	0.0	0	0
Tillman	1	0	0.0	0	0
Valentine	1	13	13.0	13	0
Walters	1	18	18.0	18	0
Wallace*	0	0		0	0
Oilers	67	1225	18.3	62	0
Opponents	57	1177	20.6	74	0
*one fair catch					

FIELD GOALS	1-19	20-29	30-39	40-49	50+
Zendejas	2/2	5/5	4/6	8/12	1/1
Diettrich	0/0	2/2	1/1	3/3	0/0
Oilers	2/2	7/7	5/7	11/15	1/1
Opponents	1/1	11/11	11/12	7/11	0/1

Zendejas: (44G, 19G) (52G, 27G, 30G) () () (48N, 34N) (31G, 43G, 24G) (47G) (20G, 48G) (34G, 20G, 40G) (48N) (37B, 18G, 48N, 44G) (48G, 47G) (21G) (34G), (42N)

Diettrich: () () (43G, 39G, 44G, 27G) (45G, 23G) () () () () () ()

(39G, 37G, 45G, 18G) (32G, 33G, 26G, 43N, 39G, 32G) (44N, 28G, 38G) (22G) (21G, 32G, 31N) (36G, 45G, 49G) (27G) (48N, 46N, 28G) (25G, 35G, 20G) (43G)

SACKS
Childress 6.0, Martin (Hou) 3.0, Meads 4.0, D. Smith 3.5, Bostic 3.0, Baker 2.5, Cooks 2.0, Fuller 2.0, B. Johnson 2.0, Lyles 2.0, Byrd 1.0, Donaldson 1.0, Fox 1.0, Newsome 1.0, Seale 1.0 Oilers 35.0, Opponents 30.0

TACKLES (Solo-Assists-Total)

A. Smith (44-56-100), Grimsley (56-41-97), Donaldson (50-43-93), Lyles (55-25-80), Childress (44-25-69), Bostic (46-21-67), Meads (40-24-64), St. Brown (32-15-47), D. Smith (28-19-47), P. Allen (34-9-43), Byrd (22-14-36), Bryant (24-11-35), Martin (21-14-35), K. Johnson (25-5-30), Seale (18-10-28), R. Johnson (19-7-26), Fuller (13-9-22), McMillian (13-7-20), Cooks (7-5-12), Baker (8-3-11), Fairs (5-4-9), Caston (1-7-8), Birdsong (4-1-5), W. Johnson (4-0-4), Lyday (2-0-2) Team Totals: 615-375-990

USUAL STARTING LINEUP

DEFENSE

OFFENSE								
WR	Drew Hill (85)							
LT	Bruce Davis (77)							
LG	Mike Munchak (63)							
С	Jay Pennison (52)							
RG	Bruce Matthews (74)							
RT	Dean Steinkuhler (70)							
TE	Jamie Wiliams (87)							
WR	Ernest Givins (81)							
QB	Warren Moon (1)							
RB	Mike Rozier (30)							
FB	Ray Wallace (35)							

LE	Ray Childress (79)
NT	Doug Smith (99)
RE	Richard Byrd (71)
OLB	Robert Lyles (93)
ILB	John Grimsley (59)
ILB	Al Smith (54)
OLB	Johnny Meads (91)
LCB	Steve Brown (24)
RCB	Patrick Allen (29)
SS	Keith Bostic (25)
FS	Jeff Donaldson (31)

SPECIALISTS

Tony Zendejas (7) Jeff Gossett (8)

Pro Bowl All-Pro

GM: Ladd Herzeg; **Head Coach:** Jerry Glanville **Asst. Coaches:** Tom Bettis (DB), Kim Helton (OL), Milt Jackson (WR), Dick Jamieson (RB), June Jones (QB), Miller McCalmon (ST/TE), Floyd Reese (LB), Doug Shively (DL), Steve Watterson (strength & rehab.)

AMERICAN FOOTBALL CONFERENCE STANDINGS

AFCEASI	VV	L		PCt
Indianapolis	9	6	0	.600
New England	8	7	0	.533
Miami	8	7	0	.533
Buffalo	7	8	0	.467
N.Y. Jets	6	9	0	.400
AFC CENTRAL	W	L	Т	Pct
Cleveland	10	5	0	.667
* Houston	9	6	0	.600
Pittsburgh	8	7	0	.533
Cincinnati	4	11	0	.267
AFC WEST	W	L	Т	Pct
Denver	10	4	1	.700
* Seattle	9	6	0	.600
San Diego	8	7	0	.533
L.A. Raiders	5	10	0	.333
Kansas City	4	11	0	.267

NATIONAL FOOTBALL CONFERENCE STANDINGS

NFC EAST	W	L	Т	Pct
Washington	11	4	0	.733
Dallas	7	8	0	.467
St. Louis	7	8	0	.467
Philadelphia	7	8	0	.467
N.Y. Giants	6	9	0	.400
NFC CENTRAL	W	L	Т	Pct
Chicago	11	4	0	.733
* Minnesota	8	7	0	.533
Green Bay	5	9	1	.367
Tampa Bay	4	11	0	.267
Detroit	4	11	0	.267
NFC WEST	W	L	Т	Pct
San Francisco	13	2	0	.867
* New Orleans	12	3	0	.800
L.A. Rams	6	9	0	.400
Atlanta	3	12	0	.200

(5-11 REGULAR SEASON, O-O PLAYOFFS) • 4TH PLACE AFC CENTRAL

		1986	SEA	SON
DATE	OPPONENT	SCORE	W/L	ATT
Sep. 7	at Green Bay	31-3	W	54,065
Sep. 14	CLEVELAND	20-23	L	46,049
Sep. 21	at Kansas City	13-27	L	43,699
Sep. 29	PITTSBURGH	16-22*	L	42,001
Oct. 5	at Detroit	13-24	L	41,960
Oct. 12	CHICAGO	7-20	L	46,026
Oct. 19	at Cincinnati	28-31	L	53,844
Oct. 26	L.A.RAIDERS	17-28	L	41,641
Nov. 2	at Miami	7-28	L	43,804
Nov. 9	CINCINNATI	32-28	W	32,130
Nov. 16	at Pittsburgh	10-21	L	49,724
Nov. 23	INDIANAPOLIS	31-17	W	31,792
Nov. 30	at Cleveland	10-13*	L	62,309
Dec. 7	at San Diego	0-27	L	40,103
Dec. 14	MINNESOTA	23-10	W	32,738
Dec. 21	BUFFALO	16-7	W	31,409
* Overtime				
		TITANS	3	OPP
Total First	Downs	299	9	285
Rushin	g	101		102
Passin	g	179	9	137
Penalty		19	-	46
	wn: Made/Att	88/233		79/223
3rd Do	wn Pct.	37.8		35.4
	wn: Made/Att	4/13		6/12
	wn Pct.	30.8		50.0
Possessio	n Avg.	30:33	29:27	

	1117110	011
Total First Downs	299	285
Rushing	101	102
Passing	179	137
Penalty	19	46
3rd Down: Made/Att	88/233	79/223
3rd Down Pct.	37.8	35.4
4th Down: Made/Att	4/13	6/12
4th Down Pct.	30.8	50.0
Possession Avg.	30:33	29:27
Total Net Yards	5149	5034
Avg. Per Game	321.8	314.6
Total Plays	1089	1054
Avg. Per Play	4.7	4.8
Net Yards Rushing	1700	2035
Avg. Per Game	106.3	127.2
Total Rushes	490	532
Net Yards Passing	3449	2999
Avg. Per Game	215.6	187.4
Sacked/Yards Lost	48/394	32/201
Gross Yards	3843	3200
Att./Comp.	551/288	490/228
Completion Pct.	52.3	46.5
Had Intercepted	31	16
Punts/Average	89/41.1	94/39.5
Net Punting Avg.	89/35.7	94/33.3
Penalties/Yards	121/1018	85/674
Fumbles/Ball Lost	28/12	31/16
Touchdowns	30	39
Rushing	13	13
Passing	14	25
Returns	3	1
BY PERIODS 1 2	3 4	OT PTS

DITERIODO					,	,		1 10
Oilers		57	70	7′	1 7	6 ()	274
Opponents		37	131	7'	1 8	1 9	9	329
SCORING	TD	RU	PA	RT	PAT	FG	S	TP
Zendejas	0	0	0	0	28/29	22/27	0	94
D. Hill	5	0	5	0			0	30
Wallace	5	3	2	0			0	30
Givins	4	1	3	0			0	24
Rozier	4	4	0	0			0	24
Pinkett	3	2	1	0			0	18
Moon	2	2	0	0			0	12
Woolfolk	2	0	2	0			0	12
Donaldson	1	0	0	1			0	6
Lyles	1	0	0	1			0	6
Mariarty	1	1	0	0			0	6
Munchak	1	0	0	1			0	6
J. Williams	1	0	1	0			0	6
Oilers	30	13	14	3	28/29	22/27	0	274
Opponents	39	13	25	1	38/38	19/29	0	329
RUSHING			No	Vde	s Av	n Ir	4	TD

KUSHING	NO	i us	Avy	Ly	יוו
Rozier	199	662	3.3	19t	4
Pinkett	77	225	2.9	14	2
Wallace	52	218	4.2	19	3
Moon	42	157	3.7	19	2
Givins	9	148	16.4	43t	1
Moriarty	55	137	2.5	9	1
Banks	29	80	2.8	9	0
Woolfolk	23	57	2.5	15	0
Luck	2	12	6.0	8	0
Edwards	1	3	3.0	3	0
Oliver LG	1	1	1.0	1	0
Oliver TM	1	1	1.0	1	0
Oilers	490	1700	3.5	43t	13
Opponents	532	2035	3.8	45	13

PASSING	Att	Cmp	Pct	Yards	Yds/Att	TD	Int	Lg	Sk/Yds	Rating
Moon	488	256	52.5	3489	7.15	13	26	81t	41/332	62.3
Luck	60	31	51.7	341	5.68	1	5	27	7/62	39.7
Givins	2	0	0.0	0	0.00	0	0	0	0/0	39.6
Rozier	1	1	100.0	13	13.00	0	0	13	0/0	118.8
Oilers	551	288	52.3	3843	6.97	14	31	81t	48/394	59.7
Opponents	490	228	46.5	3200	6.53	25	16	85t	32/201	71.5

RECEIVING	No	Yds	Avg	Lg	TD
D. Hill	65	1112	17.1	81t	5
Givins	61	1062	17.4	60	3
Pinkett	35	248	7.1	20	1
Woolfolk	28	314	11.2	30	2
Rozier	24	180	7.5	23	0
J. Williams	22	227	10.3	33	1
Drewrey	18	299	16.6	31	0
Wallace	17	177	10.4	35t	2
Banks	7	71	10.1	17	0
T. Smith	4	72	18.0	25	0
Akiu	4	67	16.8	27	0
Moriarty	2	16	8.0	17	0
Oliver LG	1	-2	-2.0	-2	0
Oliver TM	1	-2	-2.0	-2	0
Oilers	288	3843	13.3	81t	14
Opponents	228	3200	14.0	85t	25
INTERCEPTIONS	No	Yds	Avg	Lg	TD
Lyday	3	24	8.0	24	0
Allen	3	20	6.7	18	0

INTERCEPTIONS	No	Yds	Avg	Lg	TD
Lyday	3	24	8.0	24	0
Allen	3	20	6.7	18	0
Brown	2	34	17.0	38	0
Eason	2	16	8.0	11	0
R. Johnson	2	6	3.0	6	0
Lyles	2	0	0.0	0	0
Bostic	1	0	0.0	0	0
Donaldson	1	0	0.0	0	0
Oilers	16	100	6.3	38	0
Opponents	31	325	10.5	36	1

PUNTING	No	Yds	Avg	Net	TB	ln	Lg	В
L. Johnson	88	3623	41.2	35.7	9	26	66	0
Zendejas	1	36	36.0	36.0	0	1	36	0
Oilers	89	3659	41.1	35.7	9	27	66	0
Opponents	94	3713	39.5	33.3	12	16	61	1

PUNT RETURNS	No	FC	Yds	Avg	Lg	TD
Drewrey	34	13	262	7.7	25	0
Givins	8	0	80	10.0	17	0
Pinkett	1	2	-1	-1.0	-1	0
Oilers	43	15	341	7.9	25	0
Opponents	40	21	303	7.6	41	0
KICKOFF RETUR	NS	No	Yds	Avg	Lg	TD
Drewrey		25	500	20.0	32	0
Dinkett		26	E10	20.0	40	0

Oilers Opponents	59 32	1139 695	19.3 21.7	48 44	0
Madsen	1	0	0.0	0	0
Woolfolk	2	38	19.0	21	0
Riley	2	17	8.5	10	0
Tasker	3	65	21.7	24	0
Pinkett	26	519	20.0	48	0
Drewrey	25	500	20.0	32	0

FIELD GOALS	1-19	20-29	30-39	40-49	50+
Zendejas	1/1	7/7	7/9	6/7	1/3
Oilers	1/1	7/7	7/9	6/7	1/3
Opponents	0/0	7/7	4/5	7/15	1/2

Zendejas: (20G) (35G, 37G) () (45G, 29G, 23G) (25G, 45N, 19G) (54N) () (48G) () (42G, 25G, 30G, 46G) (44G, 39N) (34G, 32N) (53N, 47G) () (31G, 33G, 36G) (26G, 51G, 22G) Opponents: (26G, 40N) (34G, 29G, 45G) (47G, 45G) (36N, 42G, 45G, 28G) (48G) (31G, 27G) (49B, 51G, 41N) (47N) (47N) (49N, 47N) () (37G) (23G, 29G) (20G, 35G) (40G) (53N, 42B)

SACKS
Childress 5.0, Meads 3.5, Byrd 3.0, Lyles 3.0, Abraham 2.0,
Baker (Hou) 2.0, Bostic 2.0, D. Smith 2.0, Donaldson 1.5, Brown 1.0, Bush 1.0, Fuller 1.0. Golic 1.0, Grimsley 1.0, R. Johnson 1.0, Madsen 1.0, Taylor 1.0

Oilers 32.0, Opponents 48.0.

TACKLES (Solo-Assists-Total)

Grimsley (112-87-199), Childress (67-105-172), Abraham (77-59-136), Lyles (78-57-135), Byrd (44-80-124), Meads (59-52-111), Donaldson (58-52-110), Bostic (55-24-79), Brown (64-13-77), Golic (24-42-66), Eason (37-25-62), D. Smith (22-29-51), Allen (36-9-45), R. Johnson (17-6-23), Riley (12-11-23), Fuller (9-13-22), Bush (13-7-20), Fairs (11-4-15), McMillian (8-3-11), Baker (3-6-9), Matthews (6-2-8), Dodge (6-1-7), Banks (5-1-6), Madsen (3-3-6), Parks (3-2-5), Pinkett (4-0-4), Akiu (3-0-3), Oliver (2-0-2), D. Williams (1-0-1), Dressel (1-0-1), L. Johnson (1-0-1), Morgan (1-0-1), Griffin (1-0-1), Tasker (0-1-1) Drewrey (0-1-1), Taylor (0-1-1) Team Totals: 866-714-1580

USUAL STARTING LINEUP OFFENSE

•	,,,,,,,,,,,,,,,,,,,,,,,,,,,,,,,,,,,,,,,	J_
٧	٧R	Drew Hill (85)
L	Τ.	Bruce Matthews (74)
L	.G	Mike Munchak (63)
(Jim Romano (55)
		Jay Pennison (52)
F	RG	Kent Hill (72)
F	RT	Dean Steinkuhler (70)
٦	E	Jamie Wiliams (87)
٧	٧R	Ernest Givins (81)
(QΒ	Warren Moon (1)

Mike Rozier (30)

Larry Moriarty (30) Butch Woolfolk (40) **DEFENSE**

RB

FΒ

LE	Ray Childress (79)
NT	Doug Smith (99)
	Mike Golic (68)
RE	Richard Byrd (71)
OLB	Robert Lyles (93)
ILB	Avon Riley (53)
	John Grimsley (59)
ILB	Robert Abraham (56
OLB	Johnny Meads (91)
LCB	Steve Brown (24)
RCB	Patrick Allen (29)

Keith Bostic (25) SS FS Bo Eason (21) Jeff Donaldson (31)

SPECIALISTS

Tony Zendejas (7) Lee Johnson (11)

Pro Bowl

AFC EAST

NEC FAST

GM: Ladd Herzeg; **Head Coach:** Jerry Glanville **Asst. Coaches:** Dick Jamieson (off. coord./RB), Tom Bettis (DB), Gary Huff (QB), Milt Jackson (WR), Miller McCalmon (ST), Floyd Reese (LB), Doug Shively (DL), Bill Walsh (OL), Steve Watterson (strength & cond.)

AMERICAN FOOTBALL CONFERENCE STANDINGS

Pct

AI O LAOI	• • •	_		
New England	11	5	0	.688
* N.Y. Jets	10	6	0	.625
Miami	8	8	0	.500
Buffalo	4	12	0	.250
Indianapolis	3	13	0	.188
AFC CENTRAL	W	L	Т	Pct
Cleveland	12	4	0	.750
Cincinnati	10	6	0	.625
Pittsburgh	6	10	0	.375
Houston	5	11	0	.313
AFC WEST	W	L	Т	Pct
Denver	11	5	0	.688
 * Kansas City 	10	6	0	.625
Seattle	10	6	0	.625
L.A. Raiders	8	8	0	.500
San Diego	4	12	0	.250

NATIONAL FOOTBALL CONFERENCE STANDINGS

NFC EAST	VV			FUL
N.Y. Giants	14	2	0	.875
* Washington	12	4	0	.750
Dallas	7	9	0	.438
Philadelphia	5	10	1	.344
St. Louis	4	11	1	.281
NFC CENTRAL	W	L	Т	Pct
Chicago	14	2	0	.875
Minnesota	9	7	0	.563
Detroit	5	11	0	.313
Green Bay	4	12	0	.250
Tampa Bay	2	14	0	.125
NFC WEST	W	L	Т	Pct
San Francisco	10	5	1	.656
* L.A. Rams	10	6	0	.625
Atlanta	7	8	1	.469
New Orleans	7	9	0	.438

1985 SEASON (5-11 REGULAR SEASON, O-O PLAYOFFS) · 4TH PLACE AFC CENTRAL

DATE	OPPONENT	SCORE	W/L	ATT
Sep. 8	MIAMI	26-23	W	47,656
Sep. 15	at Washington	13-16	L	53,553
Sep. 22	at Pittsburgh	0-20	L	58,572
Sep. 29	DALLAS	10-17	L	49,686
Oct. 6	at Denver	20-31	L	74,699
Oct. 13	CLEVELAND	6-21	L	38,386
Oct. 20	CINCINNATI	44-27	W	35,590
Oct. 27	at St. Louis	20-10	W	43,190
Nov. 3	KANSAS CITY	23-20	W	41,238
Nov. 10	at Buffalo	0-20	L	21,881
Nov. 17	PITTSBURGH	7-30	L	45,977
Nov. 24	SAN DIEGO	37-35	W	34,336
Dec. 1	at Cincinnati	27-45	L	46,140
Dec. 8	NY GIANTS	14-35	L	36,576
Dec. 15	at Cleveland	21-28	L	50,793
Dec. 22	at Indianapolis	16-34	L	55,818
* Overtime				
		TITAN	s	OPP

	TITANS	OPP
Total First Downs	270	356
Rushing	96	150
Passing	149	158
Penalty	25	48
3rd Down: Made/Att	74/218	84/213
3rd Down Pct.	33.9	39.4
4th Down: Made/Att	8/20	10/15
4th Down Pct.	40.0	66.7
Possession Avg.	28:07	31:53
Total Net Yards	4652	6155
Avg. Per Game	290.8	384.7
Total Plays	998	1091
Avg. Per Play	4.7	5.6
Net Yards Rushing	1570	2814
Avg. Per Game	98.1	175.9
Total Rushes	428	588
Net Yards Passing	3028	3341
Avg. Per Game	192.6	208.8
Sacked/Yards Lost	58/441	41/313
Gross Yards	3523	3654
Att./Comp.	512/277	462/260
Completion Pct.	54.1	56.3
Had Intercepted	22	15
Punts/Average	84/41.5	68/39.4
Net Punting Avg.	84/35.5	68/33.3
Penalties/Yards	127/1150	121/908
Fumbles/Ball Lost	41/15	35/20
Touchdowns	32	51
Rushing	13	21
Passing	18	29
Returns	1	1

Oilers		24	90	6	3 10	7	0	284
Opponents		126	94	11	2 8	0	0	412
SCORING	TD	RU	PA	RT	PAT	FG	s	TP
Zendejas	0	0	0	0	29/31	21/27	0	92
Hill	9	0	9	0			0	54
Rozier	8	8	0	0			0	48
Woolfolk	5	1	4	0			0	30
Moriarty	3	3	0	0			0	18
T. Smith	2	0	2	0			0	12
Akiu	1	0	0	1			0	6
Dressel	1	0	1	0			0	6
Edwards	1	1	0	0			0	6
McCloskey	1	0	1	0			0	6
Williams	1	0	1	0			0	6
Oilers	31	13	18	1	29/31	21/27	0	284
Opponents	50	21	29	1	48/50	19/34	0	412
BIISHING			No	Vd	e Av	a I		TD

3

4 OT PTS

BY PERIODS

RUSHING	No	Yds	Avg	Lg	TD
Rozier	133	462	3.5	30	8
Woolfolk	103	392	3.8	43	1
Moriarty	106	381	3.6	18	3
Moon	39	130	3.3	17	0
Edwards	25	96	3.8	19	1
Luck	15	95	6.3	17	0
Tasker	2	16	8.0	13	0
Moroski	2	2	1.0	2	0
L. Johnson	1	0	0.0	0	0
Drewrey	2	-4	-2.0	5	0
Oilers	428	1570	3.7	43	13
Opponents	588	2814	4.8	67	21

PASSING	Att	Cmp	Pct	Yards	Yds/Att	TD	Int	Lg	Sk/Yds	Rating
Moon	377	200	53.1	2709	7.19	15	19	80t	46/366	68.5
Luck	100	56	56.0	572	5.72	2	2	46t	8/50	70.9
Moroski	34	20	58.8	249	7.32	1	1	46	4/25	79.2
Zendejas	1	1	100.0	-7	100.0	0	0	0	0/0	79.2
Oilers	512	277	54.1	3523	6.88	18	22	80t	58/441	69.7
Opponents	462	260	56.3	3654	7.91	29	15	68t	41/313	89.3

RECEIVING	No	Yds	Avg	Lg	TD
Woolfolk	80	814	10.2	80t	4
Hill	64	1169	18.3	57t	9
T. Smith	46	660	14.3	33	2
Williams	39	444	11.4	29	1
Moriarty	17	112	6.6	16	0
Rozier	9	96	10.7	52	0
Edwards	7	71	10.1	31	0
McCloskey	4	29	7.3	24t	1
Dressel	3	17	5.7	12	1
Akiu	2	32	16.0	24	0
Drewrey	2	28	14.0	19	0
Tasker	2	19	9.5	14	0
Holston	1	25	25.0	25	0
Walls	1	7	7.0	7	0
Oilers	277	3523	12.7	80t	18
Opponents	260	3654	14.1	68t	29
INTERCEPTIONS	No	Yds	Avg	Lg	TD
D	_		0.0		_

INTERCEPTIONS	No	Yds	Avg	Lg	TD
Brown	5	41	8.2	22	0
Eason	3	55	18.3	55	0
Bostic	3	28	9.3	26	0
Kush	2	6	3.0	6	0
Riley	1	14	14.0	14	0
Stensrud	1	0	0.0	0	0
Oilers	15	144	9.6	55	0
Opponents	22	267	12.1	61t	1

PUNTING	No	Yds	Avg	Net	TB	In	Lg	В
L. Johnson	83	3464	41.7	35.7	8	22	65	0
T. Smith	1	26	26.0	26.0	0	1	26	0
Oilers	84	3490	41.5	35.5	8	23	65	0
Opponents	68	2677	39.4	33.3	8	19	56	4

PUNT RETURNS	No	FC	Yds	Avg	Lg	TD
Drewrey	24	10	215	9.0	23	0
Donaldson	6	1	35	5.8	13	0
Oilers	30	11	250	8.3	23	0
Opponents	45	7	345	7.7	31	0
KICKOFF RETUR	NS	No	Yds	Ava	Ιa	TD

MICKOTT KLTOKNO	110	i us	Avy	Ly	עו
Drewrey	26	642	24.7	50	0
Tasker	17	447	26.3	52	0
Walls	12	234	19.5	42	0
Donaldson	5	93	18.6	22	0
Brown	2	45	22.5	28	0
Williams	2	21	10.5	12	0
Breihl	1	5	5.0	5	0
Hill	1	22	22.0	22	0
Lyday	1	6	6.0	6	0
Oilers	67	1515	22.6	52	0
Opponents	39	970	24.9	81	0

FIELD GOALS	1-19	20-29	30-39	40-49	50+
Zendejas	0/0	6/7	8/11	4/6	3/3
Oilers	0/0	6/7	8/11	4/6	3/3
Opponents	0/0	5/7	12/17	1/7	1/3

Zendejas: (35G, 46G) (44G, 35G, 42N, 33N) () (33G, 37N) (27G, 25G) (50G, 27G) (40N, 34G, 28G, 32G) (39G, 38G) (39N, 38G) () () () (46G, 52G, 51G) (25G, 26G) () (24N) (45G) Opponents: (33G, 36G, 23G) (34G) (37G, 38G, 40N) (47N, 33N, 36N, 35G, 36N) (37G, 51N, 51N) () (47G, 22G) (30G, 28N, 42N, 33N) (32N, 35G, 39G) (24G, 23G) (52G, 31G, 34G) (47N) (28N, 29G, 48N) () (41B) ()

SACKS
Baker 5.5, Kush 5.0, Bostic 5.0, Stensrud 5.0, Childress 3.5, Bush 3.0, Eason 2.5, Riley 2.0, D. Smith 2.0, Sochia 2.0, Meads 1.5, Abraham 1.0, Brown 1.0, Byrd 1.0, Donaldson 1.0

Oilers 41.0, Opponents 58.0

TACKLES (Solo-Assists-Total)

Riley (80-67-147), Childress (71-64-135), Eason (87-44-131), Lyles (60-70-130), Abraham (51-59-110), Bostic (75-34-109), Lyles (00-70-130), Abraham (51-59-110), Bosito (75-34-109), Bush (52-47-99), Grimsley (46-41-87), Brown (63-23-86), Baker (43-39-82), Stensrud (35-30-65), Allen (46-9-57), Byrd (18-33-51), Meads (28-12-40), Donaldson (26-4-30), Smith (15-14-29), Sochia (15-10-25), Kush (21-6-27), Lyday (18-9-27), Johson (15-1-16), Briehl (6-9-15), McCillian (1-0-1)

Team Totals: 872-625-1499

USUAL STARTING LINEUP

OFFENSE Tim Smith (83) WR Harvey Salem (73)

Mike Munchak (63) C RG Jim Romano (55) John Schuhmacher (62) RT Bruce Matthews (74) ΤE Jamie Wiliams (87) WR Drew Hill (85) Warren Moon (1) QB

Butch Woolfolk (40)

Larry Moriarty (30)

DEFENSE

FΒ

Ray Childress (79) Mike Stensrud (67) Jesse Baker (75) NT RE OLB Robert Lyles (93) ILB Avon Riley (53) ILB Robert Abraham (56) Frank Bush (94) OLB LCB Steve Brown (24) RCB Patrick Allen (29) SS Keith Bostic (25)

Bo Eason (21)

SPECIALISTS

Tony Zendejas (7) Lee Johnson (11)

Pro Bowl All-Pro

FS

GM: Ladd Herzeg; Head Coach: Hugh Campbell (14 games), Jerry Glanville (two games) **Asst. Coaches:** Joe Faragalli (off. coord.), Jerry Glanville

(def. coord.*), Bill Allerheiligen (strength & cond.), John Devlin (inside LB), Gene Gaines (ST/outside LB), Ken Houston (DB), Bruce Lemmerman (WR), Bob Padilla (DL), Al Roberts (off. backs), Bill Walsh (OL)

* Coord. for first 14 games; head coach last two games

AMERICAN FOOTBALL CONFERENCE STANDINGS

AFC EAST	W	L	Т	Pct
Miami	12	4	0	.750
* N.Y. Jets	11	5	0	.688
* New England	11	5	0	.688
Indianapolis	5	11	0	.313
Buffalo	2	14	0	.125
AFC CENTRAL	W	L	Т	Pct
Cleveland	8	8	0	.500
Cincinnati	7	9	0	.438
Pittsburgh	7	9	0	.438
Houston	5	11	0	.313
AFC WEST	W	L	Т	Pct
L.A. Raiders	12	4	0	.750
Denver	11	5	0	.688
Seattle	8	8	0	.500
San Diego	8	8	0	.500
Kansas City	6	10	0	.375

NATIONAL FOOTBALL CONFERENCE STANDINGS

Dot

NFC EAST	VV			PUL
Dallas	10	6	0	.625
* N.Y. Giants	10	6	0	.625
Washington	10	6	0	.625
Philadelphia	7	9	0	.438
St. Louis	5	11	0	.313
NFC CENTRAL	W	L	Т	Pct
Chicago	15	1	0	.938
Green Bay	8	8	0	.500
Minnesota	7	9	0	.438
Detroit	7	9	0	.438
Tampa Bay	2	14	0	.125
NFC WEST	W	L	Т	Pct
L.A. Rams	11	5	0	.688
 * San Francisco 	10	6	0	.625
New Orleans	5	11	0	.313
Atlanta	4	12	0	.250

* Wild Card for Playoffs

NEC EAST

1984 SEASON (3-13 REGULAR SEASON, O-O PLAYOFFS) · 4TH PLACE AFC CENTRAL

DATE	OPPONENT	SCORE	W/L	ATT
Sep. 2	L.A. RAIDERS	14-24	L	49,092
Sep. 9	INDIANAPOLIS	21-35	L	43,820
Sep. 16	at San Diego	14-31	L	52,266
Sep. 23	at Atlanta	10-42	L	45,248
Sep. 30	NEW ORLEANS	10-27	L	43,108
Oct. 7	at Cincinnati	3-13	L	43,637
Oct. 14	at Miami	10-28	L	54,080
Oct. 21	SAN FRANCISCO	21-34	L	39,900
Oct. 28	CINCINNATI	13-31	L	34,010
Nov. 4	at Pittsburgh	7-35	L	48,892
Nov. 11	at Kansas City	17-16	W	44,464
Nov. 18	NY JETS	31-20	W	40,141
Nov. 25	at Cleveland	10-27	L	46,077
Dec. 2	PITTSBURGH	23-20*	W	39,786
Dec. 9	at L.A. Rams	16-27	L	49,092
Dec. 16	CLEVELAND	20-27	L	33,676
* Overtime				
		TITAN	8	OPP

	TITANS	OPP
Total First Downs	284	345
Rushing	95	158
Passing	164	168
Penalty	25	19
3rd Down: Made/Att	64/193	104/218
3rd Down Pct.	33.2	47.7
4th Down: Made/Att	5/16	8/11
4th Down Pct.	31.3	72.7
Possession Avg.	28:02	31:58
Total Net Yards	4884	5968
Avg. Per Game	305.3	373.0
Total Plays	969	1075
Avg. Per Play	5.0	5.6
Net Yards Rushing	1656	2789
Avg. Per Game	103.5	174.3
Total Rushes	433	596
Net Yards Passing	3228	3179
Avg. Per Game	201.8	198.7
Sacked/Yards Lost	49/382	32/267
Gross Yards	3610	3446
Att./Comp.	487/282	447/271
Completion Pct.	57.9	60.6
Had Intercepted	15	13
Punts/Average	88/39.6	64/42.2
Net Punting Avg.	88/31.4	64/37.7
Penalties/Yards	99/813	105/876
Fumbles/Ball Lost	36/16	24/11
Touchdowns	28	53
Rushing	13	27
Passing	14	23
Returns	1	3

Oilers		27	82	50			3	240
Opponents		113	111	92	2 12	1 ()	437
SCORING	TD	RU	PA	RT	PAT	FG	s	TP
Cooper	0	0	0	0	13/13	11/13	0	46
Moriarty	7	6	1	0			0	42
Kempf	0	0	0	0	14/14	4/6	0	26
Campbell	4	4	0	0			0	24
Smith	4	0	4	0			0	24
J. Williams	3	0	3	0			0	18
Dressel	2	0	2	0			0	12
Bostic	1	0	0	1			0	6
Edwards	1	0	1	0			0	6
Holston	1	0	1	0			0	6
Luck	1	1	0	0			0	6
McCloskey	1	0	1	0			0	6
Moon	1	1	0	0			0	6
Mullins	1	0	1	0			0	6
Walls	1	0	1_	0			0	6
Oilers	28	13	14	1	27/27	15/19	0	240
Opponents	53	27	23	3	51/52	22/30	1	437
RUSHING			No	Yds				TD
Moriarty			189	785				6
Comphall			06	270	2 2 1	2	2	4

BY PERIODS

RUSHING	No	Yds	Avg	Lg	TD
Moriarty	189	785	4.2	51t	6
Campbell	96	278	2.9	22	4
Edwards	60	267	4.5	20	1
Moon	58	211	3.6	31	1
Luck	10	75	7.5	18	1
Joyner	14	22	1.6	9	0
Walls	4	20	5.0	20	0
Mullins	1	0	0.0	0	0
Cooper	1	-2	-2.0	-2	0
Oilers	433	1656	3.8	51t	13
Opponents	596	2789	4.7	54	27

PASSING	Att	Cmp	Pct	Yards	Yds/Att	TD	Int	Lg	Sk/Yds	Rating
Moon	450	259	57.6	3338	7.42	12	14	76	47/371	76.9
Luck	36	22	61.1	256	7.11	2	1	37	2/11	89.6
Moriarty	1	1	100.0	16	16.00	0	0	16	0/0	118.8
Oilers	487	282	57.9	3610	7.41	14	15	76	49/382	78.0
Opponents	447	271	60.6	3446	7.71	23	13	80t	32/267	89.8

RECEIVING	No	Yds	Avg	Lg	TD
Smith	69	1141	16.5	75t	4
J. Williams	41	545	13.3	32	3
Dressel	40	378	9.5	42	2
Moriarty	31	206	6.6	24	1
Holston	22	287	13.0	28	1
Edwards	20	151	7.6	20	0
Bryant	19	278	14.6	28	0
Walls	18	291	16.2	76	1
McCloskey	9	152	16.9	51	1
Mullins	6	85	14.2	25	1
Roaches	4	69	17.3	24	0
Campbell	3	27	9.0	15	0
Oilers	282	3610	12.8	76	14
Opponents	271	3446	12.7	80t	23
INTERGERTIONS	NI-	V-I-		1	TD
INTERCEPTIONS	No	Yds	Avg	Lg	TD
Tullis	4	48	12.0	22	0
Hortwin	2	22	77	10	0

INTERCEPTIONS		No	Yds	Avg	Lg	TD
Tullis		4	48	12.0	22	0
Hartwig		3	23	7.7	19	0
Brown		1	26	26.0	26	0
Eason		1	20	20.0	20	0
Lyday		1	12	12.0	12	0
Allen		1	2	2.0	2	0
Brazile		1	2	2.0	2	0
Abraham		1	1	1.0	1	0
Thompson		0	5		5	0
Oilers		13	139	10.7	26	0
Opponents		15	214	14.3	47	2
PLINTING No.	Vde	Δνα	Not	TB	In I a	В

PUNTING	No	Yds	Avg	Net	ТВ	In	Lg	В
James	88	3482	39.6	31.4	5	20	55	0
Oilers	88	3482	39.6	31.4	5	20	55	0
Opponents	64	2702	42.2	37.7	7	18	69	0

Yds

Avg

FC

PUNT RETURNS No

Roaches	26	8	152	5.8	18	0
Oilers	26	8	152	5.8	18	0
Opponents	60	9	618	10.3	55	0
KICKOFF RETU	JRNS	No	Yds	Avg	Lg	TD
Roaches		30	679	22.6	49	0
Walls		15	289	19.3	29	0
Allen		11	210	19.1	23	0
R. Williams		5	84	16.8	21	0
Brown		3	17	5.7	17	0

Opponents	51	986	19.3	39	0
Oilers	69	1352	19.6	49	0
J. Williams	1	0	0.0	0	0
Thompson	1	16	16.0	16	0
Joyner	3	57	19.0	24	0
Brown	3	17	5.7	17	0
IX. WIIIIGITIS	5	0-	10.0	21	U

FIELD GOALS	1-19	20-29	30-39	40-49	50+
Cooper	2/2	2/2	4/4	3/5	0/0
Kempf	0/0	3/3	0/1	1/2	0/0
Oilers	2/2	5/5	4/5	4/7	0/0
Opponents	3/3	12/12	7/7	0/4	0/4

Cooper: () () () () () () () () () (43N) (44G) (39G) (19G, 38G, 30G) (21G, 42G, 18G) (42N, 33G, 26G) **Kempf:** () () () (22G, 43N) (25G) (24G) (49G) (33N) () () () () ()

000

Opponents: (40N, 28G) () (23G) () (40B, 23G, 27G) (51N, 33G, 22G) (58N, 54N, 53N) (26G, 22G) (33G) () (31G, 38G, 33G) (19G, 27G, 43N) (18G, 29G) (32G, 24G) (35G, 19G, 41N) (29G, 29G)

OT PTS

Baker 11.0, Stensrud 4.5, Sochia 3.5, Riley 2.5, Bingham 2.0, Bostic 2.0, Brazile 2.0, Hamm 2.0, Eason 1.0, Foster 1.0, Johnson 0.5

Oilers 32.0, Opponents 49.0

TACKLES (Solo-Assists-Total)

Abraham (106-92-198), Bingham (89-80-169), Bostic (101-51-152), Baker (61-41-102), Riley (48-33-81), Brazile (44-35-79), Hartwig (41-38-79), Stensrud (41-35-76), Grimsley (51-22-73), Tullis (52-18-70), Brown (47-18-65), Hamm (36-18-54), Donaldson (23-19-42), Sochia (16-25-41), Eason (18-17-35), Foster (15-10-25), Thompson (19-5-24), Johnson (11-9-20), Meads (7-13-20), Kennedy (14-3-17), Allen (11-6-17), Lyday (9-8-17), Joiner (7-10-17), Meadows (4-3-7), Studaway (4-0-4), Lyles

(2-0-2), Hunt (1-0-1) Team Totals: 878-609-1487

USUAL STARTING LINEUP OFFENSE

WK	Tim Smith (83)
LT	Harvey Salem (73)
LG	Mike Munchak (63)
С	Bruce Matthews (74)
	Jim Romano (55)
RG	Pat Howell (66)
	John Schuhmacher (62)
RT	Dean Steinkuhler (70)
	Bruce Matthews (74)
TE	Jamie Wiliams (87)
HB	Chris Dressel (88)
WR	Herkie Walls (82)
QB	Warren Moon (1)

Earl Campbell (34) Larry Moriarty (30)

DEFENSE

RB

LE Bob Hamm (90) NT Mike Stensrud (67) Jesse Baker (75) RE OLB Avon Riley (53) Gregg Bingham (54) ILB II B Robert Abraham (56) OLB Robert Brazile (52) LCB Steve Brown (24) **RCB** Willie Tullis (20) Keith Bostic (25) SS FS Carter Hartwig (36)

SPECIAL ISTS

Florian Kempf (4) John James (6)

Pro Bowl

TD

GM: Ladd Herzeg; Head Coach: Hugh Campbell Asst. Coaches: O. Kay Dalton (off. coord.), Jerry Glanville (def. coord.), Bill Allerheiligen (strength & cond.), John Devlin (LB), Gene Gaines (ST), Ken Houston (DB), Bruce Lemmerman (WR), Bob Padilla (DL), Al Roberts (off. backs), Bill Walsh (OL)

AMERICAN FOOTBALL CONFERENCE STANDINGS

w	L	T	Pct
14	2	0	.875
9	7	0	.563
7	9	0	.438
4	12	0	.250
2	14	0	.125
W	L	Т	Pct
9	7	0	.563
8	8	0	.500
5	11	0	.313
3	13	0	.188
W	L	Т	Pct
13	3	0	.813
12	4	0	.750
11	5	0	.688
8	8	0	.500
7	9	0	.438
	14 9 7 4 2 W 9 8 5 3 W 13 12	14	14

NATIONAL FOOTBALL CONFERENCE STANDINGS

NFC EAST	w	L	Т	Pct
Washington	11	5	0	.688
* N.Y. Giants	9	7	0	.563
St. Louis	9	7	0	.563
Dallas	9	7	0	.563
Philadelphia	6	9	1	.406
NFC CENTRAL	W	L	Т	Pct
Chicago	10	6	0	.625
Green Bay	8	8	0	.500
Tampa Bay	6	10	0	.375
Detroit	4	11	1	.281
Minnesota	3	13	0	.188
NFC WEST	W	L	Т	Pct
San Francisco	15	1	0	.938
* L.A. Rams	10	6	0	.625
New Orleans	7	9	0	.438

4

12

0

250

* Wild Card for Playoffs

Atlanta

(2-14 REGULAR SEASON, O-O PLAYOFFS) • 4TH PLACE AFC CENTRAL

		1983	SEA	SUN
DATE	OPPONENT	SCORE	W/L	ATT
Sep. 4	GREEN BAY	38-41*	L	44,073
Sep. 11	at L.A. Raiders	6-20	L	37,526
Sep. 18	PITTSBURGH	28-40	L	44,150
Sep. 25	at Buffalo	13-30	L	60,070
Oct. 2	at Pittsburgh	10-17	L	56,901
Oct. 9	DENVER	14-26	L	44,209
Oct. 16	at Minnesota	14-34	L	58,910
Oct. 23	KANSAS CITY	10-13*	L	39,462
Oct. 30	at Cleveland	19-25*	L	68,851
Nov. 6	CINCINNATI	14-55	L	39,706
Nov. 13	DETROIT	27-17	W	40,660
Nov. 20	at Cincinnati	10-38	L	46,375
Nov. 27	at Tampa Bay	24-33	L	38,625
Dec. 4	MIAMI	17-24	L	39,434
Dec. 11	CLEVELAND	34-27	W	29,746
Dec. 18	at Baltimore	10-20	L	20,418
* Overtime	:			
		TITANS	3	OPP
Total First	Downs	29	5	332
Rushi	ng	120)	161
Passing		155		150
Penalty		20		21
3rd Down: Made/Att		87/223		85/205
3rd Do	own Pct.	39.0		41.5
4th Do	own: Made/Att	9/16		8/9
4th Do	own Pct	56.3	88 9	

		1117	ANS		OPP
Total First Downs			295		332
Rushing			120		161
Passing			155		150
Penalty			20		21
3rd Down: Made/Att		87	/223		85/205
3rd Down Pct.			39.0		41.5
4th Down: Made/Att			9/16		8/9
4th Down Pct.			56.3		88.9
Possession Avg.		2	9:40		30:20
Total Net Yards		4	1900		5632
Avg. Per Game		3	06.3		352.0
Total Plays		1	1033		1031
Avg. Per Play			4.7		5.5
Net Yards Rushing		1	1998		2787
Avg. Per Game		1	24.9		174.2
Total Rushes			502		576
Net Yards Passing		2	2902		2845
Avg. Per Game		1	81.4		177.8
Sacked/Yards Lost		49	/384		31/250
Gross Yards		3	3286		3095
Att./Comp.		482	/260	4	24/252
Completion Pct.			53.9		59.4
Had Intercepted			29		14
Punts/Average			39.2	-	5/39.5
Net Punting Avg.		80/	32.8	e	5/33.0
Penalties/Yards		84	/784	1	04/825
Fumbles/Ball Lost		2	6/18		34/15
Touchdowns			34		54
Rushing			16		23
Passing			16		26
Returns			2		5
BY PERIODS 1	2	3	4	ОТ	PTS
				<u> </u>	

BY PERIODS		_1_			3	4 01		PIS
Oilers		67	57	6	7 9	7 ()	288
Opponents		100	157	8	1 11	0 12	2	460
SCORING	TD	RU	PA	RT	PAT	FG	S	TP
Kempf	0	0	0	0	33/34	17/21	0	84
Campbell	12	12	0	0			0	72
Smith	6	0	6	0			0	36
Dressel	4	0	4	0			0	24
Crutchfield LG	3	3	0	0			0	18
Moriarty	3	3	0	0			0	18
Renfro	2	0	2	0			0	12
Arnold	1	0	1	0			0	6
C. Brown	1	1	0	0			0	6
S. Brown	1	0	0	1			0	6
Edwards	1	0	1	0			0	6
McCloskey	1	0	1	0			0	6
Roaches	1	0	0	1			0	6
Walls	1	0	1	0			0	6
Oilers	34	16	16	2	33/34	17/21	0	288
Opponents	54	23	26	5	49/51	29/36	0	460

RUSHING	No	Yds	Avg	Lg	TD
Campbell	322	1301	4.0	42	12
Crutchfield LG	140	578	4.1	17	3
Crutchfield TM	3	7	2.3	5	0
Moriarty	65	321	4.9	80	3
Craft	55	147	2.7	8	0
Luck	17	55	3.2	17	0
Walls	5	44	8.8	14	0
Nielsen	8	43	5.4	20	0
Edwards	16	40	2.5	9	0
Smith	2	16	8.0	9	0
Manning	2	13	6.5	11	0
Allen	1	5	5.0	5	0
Dressel	1	3	3.0	3	0

PASSING	Att	Cmp	Pct	Yards	Yds/Att	TD	Int	Lg	Sk/Yds	Rating
Luck	217	124	57.1	1375	6.34	8	13	66	16/138	63.4
Nielsen	175	90	51.4	1125	6.41	5	8	48	22/163	62.2
Manning	88	44	50.0	755	8.58	2	8	47t	11/83	49.2
Bryant	1	1	100.0	24	24.0	1	0	24t	0/0	158.3
James	1	1	100.0	7	7.0	0	0	7	0/0	95.8
Oilers Opponents	482 424	260 252	53.9 59.4	3286 3095	6.82 7.30	16 26	29 14	66 74t	49/384 31/250	61.4 88.7

·14 REGULAR SE	ASUN,	ט-ט	PLAYU	JEE21	• 411
Renfro	1	3	3.0	3	0
C. Brown	3	0	0.0	1t	1
James	1	0	0.0	0	0
Oilers	502	1998	4.0	80	16
Opponents	576	2787	4.8	52	23
оррононко	0.0				
RECEIVING	No	Yds	Avg	Lg	TD
Smith	83	1176	14.2	47t	6
Dressel	32	316	9.9	35t	4
Renfro	23	316	13.7	38t	2
Campbell	19	216	11.4	66	0
Crutchfield LG	19	133	7.0	15	0
Bryant	16	211	13.2	26	0
McCloskey	16	137	8.6	20	1
Holston	14	205	14.6	43	0
Walls	12	276	23.0	48	1
Arnold	12	137	11.4	37	1
Craft	12	99	8.3	14	0
Edwards	9	79	8.8	20	1
Casper TM	7	79	11.3	17	0
Moriarty	4	32	8.0	12	0
Kempf	1	7	7.0	7	0
Oilers	260	3286	12.6	66	16
Opponents	252	3095	12.3	74t	26
INTERCEPTIONS	No	Yds	Avg	Lg	TD
Tullis	5	65	13.0	44	0
Hatchett LG	4	36	9.0	25	0
Kay	2	31	15.5	27	0
Bostic	2	0	0.0	0	0
Reinfeldt	1	19	19.0	19	0
S. Brown	1	16	16.0	16	0
Bingham	1	4	4.0	4	0
Abraham	1	0	0.0	0	0
Riley	1	0	0.0	0	0
Oilers	14	135	9.6	44	0
		000	40.5	744	•

Opponents		29	392	13.5		lt	2	
PUNTING	No	Yds	Avg	Net	ТВ	In	Lg	В
James	79	3136	39.7	32.8	8	12	53	1
Oilers Opponents	80 65	3136 2567	39.2 39.5	32.8 33.0	8 13	12 19	53 60	1

PUNT RETURNS	S No	FC	Yds	Avg	Lg	TD
Roaches	20	9	159	8.0	23	0
Oilers	20	9	159	8.0	23	0
Opponents	47	15	354	7.5	43	0
KICKOFF RETU	RNS	No	Yds	Avg	Lg	TD
KICKOFF RETU S. Brown	RNS	No 31	Yds 795	Avg 25.6	Lg 93t	TD
	RNS					TD 1 1

Opponents	61	1280	21.0	55	0
Oilers	83	1676	20.2	97t	2
Riley	0	26		26	0
Tullis	1	16	16.0	16	0
McCloskey	1	11	11.0	11	0
Hunt	1	12	12.0	12	0
Moriarty	2	25	12.5	16	0
Dressel	4	40	10.0	13	0
Walls	9	110	12.2	25	0
Roaches	34	641	18.9	97t	1
O. DIOWII	01	100	20.0	001	

FIELD GOALS	1-19	20-29	30-39	40-49	50+
Kempf	1/1	4/4	7/8	4/6	1/2
Oilers	1/1	4/4	7/8	4/6	1/2
Opponents	2/2	6/7	9/11	12/15	0/1

 $\begin{array}{l} \textbf{Kempf:} \ (49G, 59N) \ (40G, 34B, 38G) \ () \ (31G, 25G) \ (34G) \ () \ () \ (32G, 42N) \ (19G, 24G) \ () \ (47G, 21G) \ (34G) \ (51G) \ (23G) \ (41G, 21G) \ (34G) \ (51G) \ (23G) \ (41G, 21G) \ (34G) \ (51G) \ (23G) \ (41G, 21G) \ (34G) \ (51G) \ (23G) \ (41G, 21G) \ (34G) \ (51G) \ (23G) \ (41G, 21G) \ (34G) \ (3$ 45N, 39G) (34G)

Opponents: (46G, 42G) (36N, 41B, 26N) (49G, 35G, 20G, 22G) (48G) (18G) (45G, 39G, 30N, 49G, 35G) (44G, 28G, 48N) (31G, 52N, 41G) (37G, 37G, 29G, 30G) (44G, 29G) (35G) (26G) (41N) (19G) (44G, 45G) (48G, 37G)

SACKS

Baker 5.5, Taylor 4.5, Foster 3.5, Bostic 3.0, Hamm 3.0, Brazile 2.5, Sochia 2.5, Stensrud 2.0, Abraham 1.0, Hartwig 1.0. Hunt

1.0,Thompson 1.0, Riley 0.5 Oilers 31.0, Opponents 49.0

TACKLES (Solo-Assists-Total)

Bingham (87-48-135), Abraham (83-34-117), Bostic (70-21-91), Brazile (55-35-90), Hartwig (59-17-76), Riley (56-19-75), Baker (49-17-66), Brown (48-12-60), Tullis (50-9-59), Sochia (45-10-55), Hamm (41-12-53), Hunt (30-7-37), Thompson (29-5-34), Kay (27-4-31), Stensrud (18-8-26), Reinfeldt (15-7-22), Wilson (16-1-17), Foster (8-4-12), Joiner (4-1-5), Meadows (2-0-2) Oilers (792-271-1063)

USUAL STARTING LINEUP

Mike Renfro (83) WR Steve Bryant (81) Doug France (77) Mike Munchak (63) David Carter (58) LG C RG Bruce Matthews (74) RT Harvey Salem (73) TE Chris Dressel (88) Tim Smith (83) WR QB Gifford Nielsen (7) Oliver Luck (10) RB Earl Campbell (34)

Larry Moriarty (30)

Mike McCloskey (89)

or TE **DEFENSE**

FB

OFFENSE

Bob Hamm (90) LE NT Brian Sochia (72 Mike Stensrud (67) Jesse Baker (75) RE Avon Riley (53) OLB Gregg Bingham (54) ILB Robert Abraham (56) II B Robert Brazile (52) OLB Steve Brown (24) Bill Kay (22) **RCB** Willie Tullis (20) Keith Bostic (25) SS FS Carter Hartwig (36)

SPECIALISTS

Florian Kempf (4) John James (6)

Pro Bowl

GM: Ladd Herzeg; Head Coach: Ed Biles (six games),

Chuck Studley (10 games) **Asst. Coaches:** O. Kay Dalton (off. coord.), Chuck Studley (def. coord.*), Bill Allerheiligen (strength & cond.), Andy Bourgeois (WR), Ken Houston (DB), Elijah Pitts (off. backs), Vic Rapp (TE/ST), Dick Selcer (LB), Ralph Staub (DL), Bill Walsh (OL)

* Coord. for first six games; head coach last 10 games

AMERICAN FOOTBALL CONFERENCE STANDINGS

w	L	Т	Pct
12	4	0	.750
8	8	0	.500
8	8	0	.500
7	9	0	.438
7	9	0	.438
W	L	Т	Pct
10	6	0	.625
9	7	0	.563
7	9	0	.438
2	14	0	.125
W	L	Т	Pct
12	4	0	.750
9	7	0	.563
9	7	0	.563
6	10	0	.375
6	10	0	.375
	12 8 8 7 7 W 10 9 7 2 W 12 9	12 4 8 8 8 8 7 9 7 9 W L 10 6 9 7 7 9 2 14 W L 12 4 9 7 9 7 6 10	12 4 0 8 8 8 0 7 9 0 7 9 0 W L T 10 6 0 9 7 0 7 9 0 2 14 0 W L T 12 4 0 9 7 0 9 7 0 6 10 0

NATIONAL FOOTBALL CONFERENCE STANDINGS

			_	_
NFC EAST	W	L	Т	Pct
Washington	14	2	0	.875
* Dallas	12	4	0	.750
St. Louis	8	7	1	.438
Philadelphia	5	11	0	.313
N.Y. Giants	3	12	1	.219
NFC CENTRAL	W	L	Т	Pct
Detroit	9	7	0	.563
Green Bay	8	8	0	.500
Chicago	8	8	0	.500
Minnesota	8	8	0	.500
Tampa Bay	2	14	0	.125
NFC WEST	W	L	Т	Pct
San Francisco	10	6	0	.625
* L.A. Rams	9	7	0	.563
New Orleans	8	8	0	.500
Atlanta	7	۵	0	138

1982 SEASON (1-8 REGULAR SEASON, O-O PLAYOFFS) · 13TH PLACE AFC

DATE	OPPONENT	SCORE	W/L	ATT
Sep. 12	at Cincinnati	6-27	L	52,268
Sep. 19	SEATTLE	23-21	W	43,117
Nov. 21	PITTSBURGH	10-24	L	42,338
Nov. 28	at New England	21-29	L	33,602
Dec. 5	at NY Giants	14-17	L	71,184
Dec. 13	DALLAS	7-37	L	51,808
Dec. 19	at Philadelphia	14-35	L	44,119
Dec. 26	CLEVELAND	14-20	L	36,559
Jan. 2	CINCINNATI	27-35	L	26,522
Note: strike-	shortened season			

	TITANS	OPP
Total First Downs	138	187
Rushing	52	67
Passing	81	106
Penalty	5	14
3rd Down: Made/Att	43/123	60/130
3rd Down Pct.	35.0	46.2
4th Down: Made/Att	8/12	2/6
4th Down Pct.	66.7	33.3
Possession Avg.	27:40	32:20
Total Net Yards	2373	3438
Avg. Per Game	263.7	382.0
Total Plays	551	613
Avg. Per Play	4.3	5.6
Net Yards Rushing	799	1225
Avg. Per Game	88.8	136.1
Total Rushes	225	298
Net Yards Passing	1574	2213
Avg. Per Game	174.9	245.9
Sacked/Yards Lost	39/308	31/240
Gross Yards	1882	2453
Att./Comp.	287/153	284/179
Completion Pct.	53.3	63.0
Had Intercepted	15	3
Punts/Average	55/39.7	38/43.0
Net Punting Avg.	55/33.0	38/36.1
Penalties/Yards	52/424	59/454
Fumbles/Ball Lost	14/11	20/13
Touchdowns	18	30
Rushing	5	10
Passing	12	18
Returns	1	2

Oilers		24	27	3	1 5	4	0	136	
Opponents		48	71	4	5 8	1	0	245	
SCORING	TD	RU	PA	RT	PAT	FG	s	TP	
Casper	6	0	6	0			0	36	
Kempf	0	0	0	0	16/18	4/6	0	28	
Craft	4	3	1	0			0	24	
Renfro	3	0	3	0			0	18	
Campbell	2	2	0	0			0	12	
Allen	1	0	1	0			0	6	
Holston	1	0	1	0			0	6	
Reinfeldt*	1	0	0	1			0	6	
Oilers	18	5	12	1	16/18	4/6	0	136	
Opponents	30	10	18	2	30/30	11/18	1	245	
*recovered fumble in end zone									

2

3

BY PERIODS

4 OT

PTS

RUSHING	No	Yds	Avg	Lg	TD
Campbell	157	538	3.4	22	2
Manning	13	85	6.5	24	0
Edwards	15	58	3.9	8	0
Craft	18	42	2.3	10	3
Nielsen	9	37	4.1	9	0
Armstrong	8	15	1.9	5	0
Bailey	1	13	13.0	13	0
Casper	2	9	4.5	8	0
Allen	2	2	1.0	9	0
Oilers	225	799	3.6	24	5
Opponents	298	1225	4.1	90t	10

PASSING	Att	Cmp	Pct	Yards	Yds/Att	TD	Int	Lg	Sk/Yds	Rating
Nielsen	161	87	54.0	1005	6.24	6	8	46	12/92	64.8
Manning LG	132	67	50.8	880	6.67	6	8	54t	29/234	62.1
Manning TM	125	66	52.8	877	7.02	6	6	54t	27/216	71.3
Campbell	1	0	0.0	0	0.0	0	1	0	0/0	0.0
Oilers	287	153	53.3	1882	6.56	12	15	54t	39/308	66.0
Opponents	284	179	63.0	2453	8.64	18	3	62t	31/240	107.3

RECEIVING	No	Yds	Avg	Lg	TD
Casper	36	573	15.9	38	6
Bailey	26	367	14.1	27	0
Craft	23	230	10.0	49	1
Renfro	21	295	14.0	54t	3
Campbell	18	130	7.2	46	0
Armstrong	12	75	6.3	14	0
Edwards	9	53	5.9	21	0
Holston	5	116	23.2	38t	1
Allen	2	35	17.5	23t	1
Thomaselli	1	8	8.0	8	0
Oilers	153	1882	12.3	54t	12
Opponents	179	2453	13.7	62t	18

INTERCEPTION	SNC		No	Yds	Avg	Lg	TD
Brazile			1	31	31.0	31	0
Bingham			1	8	8.0	8	0
Perry			1	8	8.0	8	0
Oilers			3	47	15.7	31	0
Opponents			15	47	3.1	22	1
DUNTING	No	Vdo	Ava	Not	TD	lo La	ь

PUNTING	No	Yds	Avg	Net	TB	In	Lg	В
James LG	43	1741	40.5	34.1	4	7	56	0
JamesTM	31	1260	40.6	34.3	2	4	56	0
Parsley	24	926	38.6	31.3	2	3	51	0
Oilers	55	2186	39.7	33.0	4	7	56	0
Opponents	38	1634	43.0	36.1	8	11	73	0

PUNI KETUKNS	NO	FC	rus	Avg	Lg	שו
Roaches	19	4	104	5.5	25	0
Oilers	19	4	104	5.5	25	0
Opponents	35	11	293	8.4	24	0
KICKOFF RETUR	NS	No	Yds	Avg	Lg	TD
Riley		1	27	27.0	27	0
Roaches		21	441	21.0	45	0
T. Wilson		2	40	20.0	26	0
Allen		15	292	19.5	38	0
Tullis		5	91	18.2	28	0
Thomaselli		1	7	7.0	7	0
Smith*		0	7		7	0
Oilers		45	905	20.1	45	0

*handoff from Roaches					
FIELD GOALS	1-19	20-29	30-39	40-49	50+
Kempf	0/0	1/1	3/3	0/1	0/0
Oilers	0/0	1/1	3/3	0/1	0/0

564

6/6

21.7

1/3

55

2/6

0

Kempf: () (24G) (31G) (52N) () () () (42N) (35G, 37G) Opponents: (47N, 43G, 43N, 25G) () (48G) (23G, 25G) (37N, 26G, 42N) (22G, 36G, 53G) () (45B, 18G, 55N, 24G) (51N)

1/1

Opponents

Opponents

Baker 7.5, Brazile 6.5, Bingham 3.0, Kennard 3.0, Skaugstad 3.0, Riley 1.5, Stensrud 1.5, Bethea 1.0, Corker 1.0, Hunt 1.0, Washington 1.0

Oilers 31.0, Opponents 39.0

TACKLES (Solo-Assists-Total)
Hunt (61-24-85), Bingham (63-21-84), Brazile (46-20-66), Perry (37-12-49), Reinfeldt (32-10-42), Riley (27-15-42), Stensrud (21-12-33), Baker (22-10-32), Kennard (20-9-29), Tullis (19-6-25), J. C. Wilson (21-4-25), Hartwig (22-2-24), Skaugstad (13-8-21), Stemrick (17-3-20), Thompson (13-3-16), Taylor (12-3-15), Bethea (10-4-14), Washington (9-5-14), Kay (9-2-11), Abraham

(2-1-3) Oilers (476-174-650)

USUAL STARTING LINEUP

OFFENSE Harold Bailey (80) WR

John Schuhmacher (62) LT Ralph Williams (68) Mike Munchak (63) David Carter (58) С RG Ed Fisher (60) RT Morris Towns (76) TF Dave Casper (87) Mike Renfro (82)

WR Mike Holston (84) QB Archie Manning (8) Gifford Nielsen (14)

RB Earl Campbell (34) Stan Edwards (35)

DEFENSE

Ken Kennard (71) LE NT Mike Stensrud (67) RE Jesse Baker (75) Avon Riley (53) OLB ILB Gregg Bingham (54) ILB Daryl Hunt (50) Robert Brazile (52) OLB. J. C. Wilson (33) LCB RCB Greg Stemrick (27) SS Carter Hartwig (36) Vernon Perry (32) Mike Reinfeldt (37) FS

SPECIAL ISTS

Florian Kempf (4) John James (6) Cliff Parsley (18)

Pro Bowl

GM: Ladd Herzeg; Head Coach: Ed Biles Asst. Coaches: Jim Shofner (off. coord.), Bill Allerheiligen (strength & cond.), Andy Bourgeois (WR), Ray Callahan (OL), Bob Gambold (DB), Ken Houston (def. asst.), Elijah Pitts (off. backs), Dick Selcer (LB), Ralph Staub (DL)

AMERICAN FOOTBALL CONFERENCE STANDINGS

AFC	W	L	Т	Pct	
* L.A. Raiders	s 8	1	0	.889	
* Miami	7	2	0	.778	
 Cincinnati 	7	2	0	.778	
* Pittsburgh	6	3	0	.667	
 * San Diego 	6	3	0	.667	
* N.Y. Jets	6	3	0	.667	
* New Englar	nd 5	4	0	.556	
* Cleveland	4	5	0	.444	
Buffalo	4	5	0	.444	
Seattle	4	5	0	.444	
Kansas City	3	6	0	.333	
Denver	2	7	0	.222	
Houston	1	8	0	.111	
Baltimore	Λ	8	1	056	

NATIONAL FOOTBALL CONFERENCE STANDINGS

NFC	W	L	Т	Pct
* Washington	8	1	0	.889
* Dallas	6	3	0	.667
 * Green Bay 	5	3	1	.611
* Minnesota	5	4	0	.556
* Atlanta	5	4	0	.556
* St. Louis	5	4	0	.556
 * Tampa Bay 	5	4	0	.556
* Detroit	4	5	0	.444
New Orleans	4	5	0	.444
N.Y. Giants	4	5	0	.444
San Francisco	3	6	0	.333
Chicago	3	6	0	.333
Philadelphia	3	6	0	.333
L.A. Rams	2	7	0	.222

^{*} Playoff Participant

1981 SEASON (7-9 REGULAR SEASON, O-O PLAYOFFS) · 3RD PLACE AFC CENTRAL

				_				
DATE		Dam			ORE	W/L W	-	<u>ATT</u>
Sep. 6 Sep. 13		. Ram			27-20 9-3	W		3,198 9,483
Sep. 20	MIAM		4		10-16	Ľ		7,379
Sep. 27	at NY				17-33	Ĺ		0,309
Oct. 4		INNAT	1		17-10	W		4,350
Oct. 11	SEAT	TLE		:	35-17	W	4	2,671
Oct. 18	at Ne	w Engl	and		10-38	L	6	0,474
Oct. 26		sburgh			13-26	L	5	2,732
Nov. 1		cinnat	i		21-34	L		4,736
Nov. 8	OAKL				17-16	W		5,519
Nov. 15		nsas C			10-23	L		3,984
Nov. 22 Nov. 29	ATLA	ORLE	ANS		24-27 27-31	L		9,581
Dec. 3		ELAN	n		17-13	W		0,201 4,502
Dec. 13		n Fran			6-28	L		5,707
Dec. 10		BURG			21-20	w		1,056
200. 20		,,,,,,,,,,,,,,,,,,,,,,,,,,,,,,,,,,,,,,,						.,000
Total First D	owns				TITAN 24			325
Rushing					10			138
Passing					12			162
Penalty						4		25
3rd Dov	vn: Mad	de/Att			69/21	2	10	2/235
3rd Dov	vn Pct.				32	.5		43.4
4th Dow	n: Mac	le/Att						
4th Dow								
Possession					27:5			32:04
Total Net Ya					451			5726
Avg. Pe		9			281			357.9
Total Pla					94			1084
Avg. Pe Net Yards R					173	.8		5.3 2411
Avg. Pe	,	•			108			150.7
Total Ru		•			46			549
Net Yards P					277			3315
Avg. Pe					173			207.2
Sacked					40/34			3/239
Gross Y					311			3554
Att./Con					441/25		50	2/295
Comple		t.			58	.5		58.8
Had Inte					2	23		18
Punts/Avera	age				79/39	.7	70	/41.9
Net Punting	Avg.				79/34	.4	70	/33.9
Penalties/Ya					93/82			2/838
Fumbles/Ba					33/2			20/13
Touchdown						34		39
Rushing						11		16
Passing Returns						21		22 1
DV DEDICE	•				•		O.T.	DTO
BY PERIOD Oilers	S	1 47	66	5	3 55 1	4 13	<u>OT</u> 0	PTS 281
Opponents		73	93	10	15	84	0	355
SCORING	TD	RU	PA	RT	PAT	FG	s	TP
Fritsch	0	0	0	0	32/34			77
Campbell	10	10	0	0			0	60
Casper	8	0	8	0			0	48
Burrough	7	0	7	0			0	42
Holston	2	0	2	0			0	12
Armstrong	1	0	1	0			0	6
Barber	1	0	1	0			0	6
Carpenter	1	0	1	0			0	6
Coleman	1	1	0	0			0	6
Renfro	1	0	1	0			0	6
Roaches	1	0	0	1			0	6
Tullis Oilers	1 34	0	0	1 2	32/34	15/2	0	<u>6</u>
Opponents	39	11 16	21 22	1	38/39			281 355
RUSHING Campbell			No 361	137		vg 3.8	Lg 43	10
Armstrong			31	14		1.7	18	0
Coleman			21			1.3	30	1
Carpenter			18			1.1	20	0
T. Wilson			13			2.7	7	0
Reaves			6			2.2	13	0
Nielsen			6			0.3	4	0
Stabler			10			0.3	4	0
Oilers			466	173	34 3	3.7	43	11
Opponents			549	241	11 4	1.4	56	16
PASSING		Att	(Стр		ct	Yards	
Stabler		285		165		7.9	1988	

DECENTAL C			No	Yds	A	1	TD
RECEIVING			40	668	Avg 16.7	<u>Lg</u> 71t	
Burrough							7
Renfro			39	451	11.6	43	1
Campbell			36	156	4.3	17	0
Casper			33	572	17.3	52t	8
Armstrong			29	278	9.6	48	1
Holston			27	427	15.8	50t	2
Coleman			19	211	11.1	24	0
Barber			13	190	14.6	35	1
Carpenter			13	80	6.2	33t	1
T. Wilson			5	33	6.6	11	0
Smith			2	37	18.5	25	0
Brooks LG			3	37	12.3	21	0
Brooks TM			2	16	8.0	16	0
Smith			2	37	18.5	25	0
Oilers			258	3119	12.1	71t	21
Opponents			295	3554	12.0	67t	22
оррононие						•	
INTERCEPTIO	NS		No	Yds	Avg	Lg	TD
Stemrick	,,,,		3	94	31.3	38	0
Hartwig			3	78	26.0	36	0
Kay			2	47	23.5	30	0
				46			
Perry			2		23.0	34	0
Bingham			2	20	10.0	17	0
Reinfeldt			2	18	9.0	16	0
Brazile			2	7	3.5	7	0
Washington			1	19	19.0	19	0
J.C. Wilson			11	11	1.0	11	0
Oilers			18	330	18.3	38	0
Opponents			23	289	12.6	49	0
PUNTING	No	Yds	Avg	Net	тв	In Lg	В
	No 79	Yds 3137	Avg 39.7	Net 34.4	TB 3	In Lg 17 62	B
PUNTING				34.4			0
PUNTING Parsley	79	3137	39.7	34.4 34.4	3	17 62	0
Punting Parsley Oilers	79 79	3137 3137	39.7 39.7 41.9	34.4 34.4	3 3	17 62 17 62	0
Punting Parsley Oilers	79 79 70	3137 3137	39.7 39.7	34.4 34.4	3 3	17 62 17 62	0
PUNTING Parsley Oilers Opponents	79 79 70	3137 3137 2935	39.7 39.7 41.9	34.4 34.4 33.9	3 3 12	17 62 17 62 17 65	0 0 1
PUNTING Parsley Oilers Opponents PUNT RETUR	79 79 70	3137 3137 2935 No	39.7 39.7 41.9	34.4 34.4 33.9 Yds	3 3 12 Avg	17 62 17 62 17 65 Lg	0 0 1
PUNTING Parsley Oilers Opponents PUNT RETUR Roaches	79 79 70	3137 3137 2935 No 39	39.7 39.7 41.9 FC	34.4 34.4 33.9 Yds 296	3 3 12 Avg 7.6	17 62 17 62 17 65 Lg 40	0 0 1 TD 0
PUNTING Parsley Oilers Opponents PUNT RETUR Roaches Tullis Oilers	79 79 70	3137 3137 2935 No 39 2	39.7 39.7 41.9 FC 4 0	34.4 34.4 33.9 Yds 296 29	3 12 Avg 7.6 14.5	17 62 17 62 17 65 Lg 40 16	0 0 1 TD 0 0
PUNTING Parsley Oilers Opponents PUNT RETUR Roaches Tullis	79 79 70	3137 3137 2935 No 39 2 41	39.7 39.7 41.9 FC 4 0	34.4 34.4 33.9 Yds 296 29 325	3 12 Avg 7.6 14.5 7.9	17 62 17 62 17 65 Lg 40 16 40	0 0 1 TD 0 0
PUNTING Parsley Oilers Opponents PUNT RETUR Roaches Tullis Oilers Opponents	79 79 70 NS	3137 3137 2935 No 39 2 41 47	39.7 39.7 41.9 FC 4 0 4	34.4 34.4 33.9 Yds 296 29 325 360	3 12 Avg 7.6 14.5 7.9	17 62 17 62 17 65 17 65 40 16 40 26	0 0 1 TD 0 0
PUNTING Parsley Oilers Opponents PUNT RETUR Roaches Tullis Oilers Opponents KICKOFF RET	79 79 70 NS	3137 3137 2935 No 39 2 41 47	39.7 39.7 41.9 FC 4 0 4 19	34.4 34.4 33.9 Yds 296 29 325 360 Yds	3 12 Avg 7.6 14.5 7.9 7.7	17 62 17 62 17 65 18 40 16 40 26 Lg	0 0 1 TD 0 0 0
PUNTING Parsley Oilers Opponents PUNT RETUR Roaches Tullis Oilers Opponents KICKOFF RET Roaches	79 79 70 NS	3137 3137 2935 No 39 2 41 47	39.7 39.7 41.9 FC 4 0 4 19 No 28	34.4 34.4 33.9 Yds 296 29 325 360 Yds 769	3 12 Avg 7.6 14.5 7.9 7.7 Avg 27.5	17 62 17 62 17 65 17 65 Lg 40 16 40 26 Lg 96t	0 0 1 TD 0 0 0 0
PUNTING Parsley Oilers Opponents PUNT RETUR Roaches Tullis Oilers Opponents KICKOFF RET Roaches Tullis	79 79 70 NS	3137 3137 2935 No 39 2 41 47	39.7 39.7 41.9 FC 4 0 4 19 No 28 32	34.4 34.4 33.9 Yds 296 29 325 360 Yds 769 779	3 3 12 7.6 14.5 7.9 7.7 Avg 27.5 24.3	17 62 17 62 17 65 17 65 40 16 40 26 Lg 96t 95t	0 0 1 TD 0 0 0 0 TD
PUNTING Parsley Oilers Opponents PUNT RETUR Roaches Tullis Oilers Opponents KICKOFF RET Roaches Tullis T. Wilson	79 79 70 NS	3137 3137 2935 No 39 2 41 47	39.7 39.7 41.9 FC 4 0 4 19 No 28 32 3	34.4 34.4 33.9 Yds 296 29 325 360 Yds 769 779 41	3 3 12 7.6 14.5 7.9 7.7 Avg 27.5 24.3 13.7	17 62 17 62 17 65 18 40 16 40 26 Lg 96t 95t 23	0 0 1 TD 0 0 0 0 TD 1 1
PUNTING Parsley Oilers Opponents PUNT RETUR Roaches Tullis Oilers Opponents KICKOFF RET Roaches Tullis Tullis Tullis Roaches Tullis Tullis Roaches Tullis	79 79 70 NS	3137 3137 2935 No 39 2 41 47	39.7 39.7 41.9 FC 4 0 4 19 No 28 32 3 3	34.4 34.4 33.9 Yds 296 29 325 360 Yds 769 779 41 36	3 3 12 7.6 14.5 7.9 7.7 Avg 27.5 24.3 13.7 12.0	17 62 17 62 17 65 40 16 40 26 Lg 96t 95t 23 18	0 0 1 TD 0 0 0 0 TD 1 1 0 0
PUNTING Parsley Ollers Opponents PUNT RETUR Roaches Tullis Ollers Opponents KICKOFF RET Roaches Tullis T. Wilson Armstrong Hunt	79 79 70 NS	3137 3137 2935 No 39 2 41 47	39.7 39.7 41.9 FC 4 0 4 19 No 28 32 3 3 3	34.4 34.4 33.9 Yds 296 29 325 360 Yds 769 779 41 36 19	3 12 7.6 14.5 7.9 7.7 Avg 27.5 24.3 13.7 12.0 6.3	17 62 17 62 17 65 Lg 40 16 40 26 Lg 96t 95t 23 18 11	0 0 1 TD 0 0 0 TD 1 1 0 0
PUNTING Parsley Oilers Opponents PUNT RETUR Roaches Tullis Oilers Opponents KICKOFF RET Roaches Tullis T. Wilson Armstrong Hunt J.C. Wilson	79 79 70 NS	3137 3137 2935 No 39 2 41 47	39.7 39.7 41.9 FC 4 0 4 19 No 28 32 3 3 3 2	34.4 34.4 33.9 Yds 296 29 325 360 Yds 769 779 41 36 19 27	3 3 12 Avg 7.6 14.5 7.9 7.7 Avg 27.5 24.3 13.7 12.0 6.3 13.5	17 62 17 62 17 65 Lg 40 16 40 26 Lg 96t 95t 23 18 11	0 0 1 1 0 0 0 0 0 TD 1 1 0 0 0
PUNTING Parsley Oilers Opponents PUNT RETUR Roaches Tullis Oilers Opponents KICKOFF RET Roaches Tullis T. Wilson Armstrong Hunt J.C. Wilson Riley	79 79 70 NS	3137 3137 2935 No 39 2 41 47	39.7 39.7 41.9 FC 4 0 4 19 No 28 32 3 3 3 2 1	34.4 34.4 33.9 Yds 296 29 325 360 Yds 769 779 41 36 19 27 51	3 3 12 Avg 7.6 14.5 7.7 Avg 27.5 24.3 13.7 12.0 6.3 13.5 51.0	17 62 17 65 17 65 Lg 40 16 40 26 Lg 96t 95t 23 18 11 14 51	0 0 1 0 0 0 0 0 0 1 1 1 0 0 0 0
PUNTING Parsley Oilers Opponents PUNT RETUR Roaches Tullis Oilers Opponents KICKOFF RET Roaches Tullis T. Wilson Armstrong Hunt J.C. Wilson Riley Oilers	79 79 70 NS	3137 3137 2935 No 39 2 41 47	39.7 39.7 41.9 FC 4 19 No 28 32 3 3 3 2 1	34.4 34.4 33.9 Yds 296 29 325 360 Yds 769 779 41 36 19 27 51	3 3 12 Avg 7.6 14.5 7.7 Avg 27.5 24.3 13.7 12.0 6.3 13.5 51.0 23.9	17 62 17 65 17 65 Lg 40 26 40 26 96t 95t 23 18 11 14 51	0 0 1 TD 0 0 0 0 TD 1 1 0 0 0 0 0 0
PUNTING Parsley Oilers Opponents PUNT RETUR Roaches Tullis Oilers Opponents KICKOFF RET Roaches Tullis T. Wilson Armstrong Hunt J.C. Wilson Riley	79 79 70 NS	3137 3137 2935 No 39 2 41 47	39.7 39.7 41.9 FC 4 0 4 19 No 28 32 3 3 3 2 1	34.4 34.4 33.9 Yds 296 29 325 360 Yds 769 779 41 36 19 27 51	3 3 12 Avg 7.6 14.5 7.7 Avg 27.5 24.3 13.7 12.0 6.3 13.5 51.0	17 62 17 65 17 65 Lg 40 16 40 26 Lg 96t 95t 23 18 11 14 51	0 0 1 0 0 0 0 0 0 1 1 1 0 0 0 0
PUNTING Parsley Oilers Opponents PUNT RETUR Roaches Tullis Oilers Opponents KICKOFF RET Roaches Tullis T. Wilson Armstrong Hunt J.C. Wilson Riley Oilers Opponents	79 79 70 NS	3137 3137 2935 No 39 2 41 47 NS	39.7 39.7 41.9 FC 4 0 4 19 No 28 32 3 3 3 2 1 72 59	34.4 34.4 33.9 Yds 296 29 325 360 Yds 769 779 41 36 19 27 51 1722 1201	3 3 12 7.6 14.5 7.9 7.7 Avg 27.5 24.3 13.7 12.0 6.3 13.5 51.0 23.9	17 62 17 65 17 65 Lg 40 26 Lg 96t 95t 23 18 11 14 51 96t 34	0 0 1 TD 0 0 0 0 TD 1 1 1 0 0 0 0 0 0 0 0 0 0 0 0 0 0 0 0
PUNTING Parsley Oilers Opponents PUNT RETUR Roaches Tullis Oilers Opponents KICKOFF RET Roaches Tullis T. Wilson Armstrong Hunt J.C. Wilson Riley Oilers Opponents	79 79 70 NS	3137 3137 2935 No 39 2 41 47 NS	39.7 39.7 41.9 FC 4 0 4 19 No 28 32 3 3 2 1 72 59	34.4 34.4 33.9 Yds 296 29 325 360 Yds 769 779 41 36 19 27 51 1722 1201 20-29	3 3 12 7.6 14.5 7.9 7.7 Avg 27.5 24.3 13.7 12.0 6.3 13.5 51.0 23.9 20.4	17 62 17 65 17 65 16 40 26 26 96t 95t 23 18 11 14 51 96t 34	0 0 1 TD 0 0 0 0 TD 1 1 1 0 0 0 0 2 0 0 0 0 0 0 0 0 0 0 0 0
PUNTING Parsley Oilers Opponents PUNT RETUR Roaches Tullis Oilers Opponents KICKOFF RET Roaches Tullis T. Wilson Armstrong Hunt J.C. Wilson Riley Oilers Opponents FIELD GOALS Fritsch	79 79 70 NS	3137 3137 2935 No 39 2 41 47 NS	39.7 39.7 41.9 FC 4 0 4 19 No 28 32 3 3 3 2 1 72 59	34.4 34.4 33.9 Yds 296 29 325 360 Yds 769 779 41 36 19 27 51 1722 1201 20-29 3/4	3 3 12 7.6 14.5 7.9 7.7 27.5 24.3 13.7 12.0 3.3 51.0 23.9 20.4	17 62 17 65 17 65 10 40 16 40 26 Lg 96t 95t 23 18 11 14 51 96t 34 40-49 7/13	0 0 1 1 0 0 0 0 0 1 1 1 0 0 0 0 0 0 0 0
PUNTING Parsley Oilers Opponents PUNT RETUR Roaches Tullis Oilers Opponents KICKOFF RET Roaches Tullis T. Wilson Armstrong Hunt J.C. Wilson Riley Oilers Opponents FIELD GOALS Fritsch Oilers	79 79 70 NS	3137 3137 2935 No 39 2 41 47 NS	39.7 39.7 41.9 4 0 4 19 No 28 3 3 3 2 1 72 59	34.4 34.4 33.9 Yds 296 29 325 360 Yds 769 779 41 36 19 27 51 1722 1201 20-29 3/4 3/4	3 3 12 7.6 14.5 7.9 7.7 27.5 24.3 13.5 12.0 6.3 13.5 51.0 23.9 20.4	17 62 17 62 17 65 Lg 40 26 Lg 96t 95t 23 18 11 45 51 96t 34 40-49 7/13 7/13	0 0 1 1 0 0 0 0 0 1 1 1 0 0 0 0 0 0 0 0
PUNTING Parsley Oilers Opponents PUNT RETUR Roaches Tullis Oilers Opponents KICKOFF RET Roaches Tullis T. Wilson Armstrong Hunt J.C. Wilson Riley Oilers Opponents FIELD GOALS Fritsch	79 79 70 NS	3137 3137 2935 No 39 2 41 47 NS	39.7 39.7 41.9 FC 4 0 4 19 No 28 32 3 3 3 2 1 72 59	34.4 34.4 33.9 Yds 296 29 325 360 Yds 769 779 41 36 19 27 51 1722 1201 20-29 3/4	3 3 12 7.6 14.5 7.9 7.7 27.5 24.3 13.7 12.0 3.3 51.0 23.9 20.4	17 62 17 65 17 65 10 40 16 40 26 Lg 96t 95t 23 18 11 14 51 96t 34 40-49 7/13	0 0 1 1 0 0 0 0 0 1 1 1 0 0 0 0 0 0 0 0

Fritsch: (50G, 41G, 44B) (42G, 27G, 36G) (40G) (38G) (49N, 48G) () (42G) (34G, 42N, 44G) (44N) (23G, 22N) (21G) (49G) () (32G, 41N) () (47N)

Opponents: (35G, 29N, 36G) (36B, 50B, 29G, 41N) (42G, 37G, 47N, 27G) (41G) (45G, 48N, 36N) (41G, 47N) (32N, 21G) (19G, 19G) (51G, 30G) (51N, 29G, 42G, 43G, 47N) (37G, 42G, 38G) (41B, 46G, 42G) (36G, 54N, 46N) (18G, 19G, 47N) () (40G, 37G)

Baker 10.0, Dorris 5.0, Stensrud 4.0, Kennard 3.5, Bethea 2.0, Brazile 6.0, Washington 2.0, Hunt 1.5, Bingham 1.0, Reinfeldt 1.0, Stringer 1.0, Skaugstad 0.5, Thompson 0.5 Oilers 33.0, Opponents 40.0

TACKLES (Solo-Assists-Total)
Bingham (112-60-172), Hunt (81-46-127), Brazile (72-40-112),
Perry (74-27-101), Kennard (62-29-91), Reinfeldt (49-34-83), Washington (53-21-74), J.C. Wilson (43-19-62), Baker (42-18-60), Dorris (33-27-60), Bethea (29-30-59), Stensrud (28-20-48), Stemrick (34-11-45), Skaugstad (20-18-38), Stringer (15-6-21), Thompson (13-5-18), Hartwig (10-7-17), Kay (13-4-17), Riley (6-8-14), Corker (3-2-5)

Oilers (792-432-1224)

PASSING	Att	Cmp	Pct	Yards	Yds/Att	TD	Int	Lg	Sk/Yds	Rating
Stabler	285	165	57.9	1988	6.98	14	18	71t	29/254	69.5
Nielsen	93	60	64.5	709	7.62	5	3	44	8/61	92.1
J. Reaves	61	31	50.8	379	6.21	2	2	51t	3/27	67.6
Parsley	2	2	100.0	43	21.50	0	0	31	0/0	118.8
Oilers	441	258	58.5	3119	7.07	21	23	71t	40/342	74.4
Opponents	502	295	58.8	3554	7.08	22	18	67t	33/239	80.2

USUAL STARTING LINEUP

OFFENSE

WR Ken Burrough (00) Leon Gray (74) LT John Schuhmacher (68) C RG David Carter (58) Ed Fisher (60)

RT Morris Towns (76) ΤE Mike Barber (86) Dave Casper (87) Mike Renfro (82) WR Mike Holston (84)

QB Ken Stabler (12) RB Earl Campbell (34) Tim Wilson (45) FΒ

DEFENSE

Andy Dorris (69) LE Ken Kennard (71) NT Elvin Bethea (65) OLB ILB Ted Washington (59) Gregg Bingham (54) Daryl Hunt (50) OLB Robert Brazile (52) J.C. Wilson (33) Greg Stemrick (27) LCB RCB Vernon Perry (32)

Mike Reinfeldt (37)

SPECIALISTS

FS

Toni Fritsch (16) Cliff Parsley (18)

ADDITIONAL PRO BOWL

Carl Roaches

Pro Bowl

GM: Ladd Herzeg; Head Coach: Ed Biles Asst. Coaches: Jim Shofner (off. coord.), Dick Nolan (def. coord.), Andy Bourgeois (WR), Ray Callahan (OL), Joe Galat (DL), Bob Gambold (DB), Elijah Pitts (off. backs), Dick Selcer (LB)

AMERICAN FOOTBALL CONFERENCE STANDINGS

w	L	Т	Pct
11	4	1	.719
10	5	1	.656
10	6	0	.625
2	14	0	.125
2	14	0	.125
W	L	Т	Pct
12	4	0	.750
8	8	0	.500
7	9	0	.438
5	11	0	.313
W	L	Т	Pct
10	6	0	.625
10	6	0	.625
9	7	0	.563
7	9	0	.438
6	10	0	.375
	11 10 10 2 2 W 12 8 7 5 W 10 10 9	111	111

NATIONAL FOOTBALL CONFERENCE STANDINGS

NFC EAST	VV	L	- 1	PCt
Dallas	12	4	0	.750
 * Philadelphia 	10	6	0	.625
* N.Y. Giants	9	7	0	.563
Washington	8	8	0	.500
St. Louis	7	9	0	.438
NFC CENTRAL	W	L	Т	Pct
Tampa Bay	9	7	0	.563
Detroit	8	8	0	.500
Green Bay	8	8	0	.500
Minnesota	7	9	0	.438
Chicago	6	10	0	.375
NFC WEST	W	L	Т	Pct
San Francisco	10	6	0	.625
Atlanta	7	9	0	.438
Los Angeles	6	10	0	.375
New Orleans	4	12	Ω	250

^{*} Wild Card for Playoffs

1980 SEASON (II-5 REGULAR SEASON, O-1 PLAYOFFS) - IST PLACE AFC CENTRAL (TIED)

DATE	OPPONENT	r	SCOR	F 1	N/L	ATT	RECEIVING		No	Yds	Avg	Lg	TD
Sep. 7	at Pittsburgh		17-3		L	54,386	Barber		59	712	12.1	79t	5
					W								
Sep. 15	at Cleveland		16-			80,243	Carpenter		43	346	8.0	25	0
Sep. 21	BALTIMORE		21-1		W	47,878	Renfro		35	459	13.1	42	1
Sep. 28	at Cincinnat	1	13-1		W	50,413	Casper LG		56	796	14.2	43	4
Oct. 5	SEATTLE		7-2		L	46,860	Casper TM		34	526	15.5	43	3
Oct. 12	at Kansas C		20-2		L	75,048	Johnson		31	343	11.1	57t	2
Oct. 19	TAMPA BAY		20-1		W	48,167	T. Wilson		30	170	5.7	13	1
Oct. 26	CINCINNAT	1	23-		W	49,189	Caster		27	341	12.6	68t	3
Nov. 2	at Denver		20-1		W	74,717	Coleman		16	168	10.5	27	0
Nov. 10	NEW ENGL	AND	38-3		W	51,524	Campbell		11	47	4.3	10	0
Nov. 16	at Chicago		10-		W	59,390	Burrough		4	91	22.8	54	0
Nov. 23	at NY Jets		28-3		L	52,358	Groth		4	47	11.8	18	0
Nov. 30	CLEVELAN		14-1		L	61,514	Smith		2	21	10.5	13	0
Dec. 4	PITTSBURG		6-		W	53,960	Oilers			3271	11.1	79t	15
Dec. 14	at Green Ba		22-		W	53,201	Opponents	2	46	3053	12.4	50t	16
Dec. 21	MINNESOT	Α	20-1		W	51,064							
Dec. 28	at Oakland		7-2	7	L	52,762	INTERCEPTIONS		No	Yds	Avg	Lg	TD
* Overtime							Tatum		7	100	14.3	35	0
			TIT	ANS		OPP	Perry		5	85	17.0	42	0
Total First				329		259	Reinfeldt		4	36	9.0	23	0
Rushin				155		94	Stemrick		4	25	6.3	15	0
Passing				152		147	Brazile		2	38	19.0	33	0
Penalty				22		18	J. Wilson		2	26	13.0	26	0
	wn: Made/Att		92	2/211		76/211	Henderson LG		1	3	3.0	3	0
3rd Dov				43.6		36.0	Henderson TM		1	3	3.0	3	0
	wn: Made/Att						Hartwig		1	0	0.0	0	0
4th Dov			_			20:44	Oilers		26	313	12.0	42	0
Possession				3:16		26:44	Opponents	:	28	424	15.1	82t	2
Total Net Y				5642		4612	DUNTING	V-1	A			te a	
	er Game			352.6		288.3	PUNTING No	Yds	Avg	Net	TB	<u>In L</u>	
Total Pl				1063		932	Parsley 67	2727	40.7	32.4	8	19 5	
Avg. Pe				5.3		4.9	Marcol LG 1	33	33.0	13.0	1	0 3	
Net Yards F				2635		1811	Oilers 67	2727	40.7	32.4	8	19 5	
	er Game		1	164.7		113.2	Opponents 78	3193	40.9	34.2	7	15 5	7 0
Total R				573		444 2801	PUNT RETURNS	No.		Vd-	Acces	1.0	TO
Net Yards F				3007 187.9		175.1	Roaches	No F 47	6 6	Yds 384	8.2	<u>Lg</u> 68	<u>TD</u>
	er Game I/Yards Lost			7/264		34/252	Groth	1	0	0	0.0	0	0
Gross \				3271		3053	Bingham	0	2		0.0	0	0
Att./Coi				3/296		454/246	Oilers	48	8	384	8.0	68	0
	etion Pct.			63.9		54.2	Opponents	40	9	394	9.9	50	0
	ercepted			28		26	Opponents	40	9	394	9.9	50	U
Punts/Aver			67	/40.7		78/40.9	KICKOFF RETURN	us n	No	Yds	Avg	Lg	TD
Net Punting				/32.4		78/34.2	Roaches		37	746	20.2	46	0
Penalties/Y				1/838		101/758	Groth		12	216	18.0	27	0
Fumbles/B				33/19		22/13	Barber		1	12	12.0	12	0
Touchdown				34		27	Carpenter		1	7	7.0	7	0
Rushin				18		8	Bingham		1	0	0.0	0	0
Passing				15		16	Smith		1	0	0.0	0	0
Returns				1		3	Oilers		53	981	18.5	46	0
rtotarri	,					0						63	Ö
									hX '		18.b		
BY PERIOD	OS 1	2	3	4	ОТ	PTS	Opponents	'	68	1265	18.6	00	U
BY PERIOD Oilers		2 83	3 83	4 105	OT 0	PTS 295							
Oilers	25	83 85	83 34	105 66	<u>ОТ</u> 0 3	295	FIELD GOALS Fritsch	1-			30-39 7/8	40-49 4/6	50+ 0/0
	25	83	83	105	0	295	FIELD GOALS Fritsch	1 -	<mark>19 2</mark> /1	7/9	30-39 7/8	40-49 4/6	50+ 0/0
Oilers Opponents	25 63	83 85	83 34	105 66	0 3	295 251	FIELD GOALS Fritsch Marcol LG	1- 1	19 2	7/9 1/1	30-39 7/8 0/1	40-49 4/6 2/2	50+ 0/0 0/0
Oilers	25	83	83 34 RT P/	105 66 AT	0	295	FIELD GOALS Fritsch	1- 1 0	19 2 /1)/0	7/9	30-39 7/8	40-49 4/6	50+ 0/0
Oilers Opponents SCORING Fritsch	25 63 TD RU	83 85 PA	83 34 RT P/	105 66 AT	0 3 FG	295 251 S TP	FIELD GOALS Fritsch Marcol LG Marcol TM Oilers	1- 1 0 0	19 2 /1)/0)/0 //1	7/9 1/1 1/1	7/8 0/1 0/0	40-49 4/6 2/2 0/0	50+ 0/0 0/0 0/0
Oilers Opponents SCORING	25 63 TD RU 0 0	83 85 PA 0	83 34 RT P/ 0 26	105 66 AT	0 3 FG	295 251 S TP 0 83	FIELD GOALS Fritsch Marcol LG Marcol TM	1- 1 0 0	19 2 /1)/0)/0 //1	7/9 1/1 1/1 8/10	30-39 7/8 0/1 0/0 7/8	40-49 4/6 2/2 0/0 4/6	50+ 0/0 0/0 0/0 0/0
Oilers Opponents SCORING Fritsch Campbell Barber	25 63 TD RU 0 0 13 13	83 85 PA 0 0	83 34 RT P/ 0 26 0	105 66 AT	0 3 FG	295 251 S TP 0 83 0 78	FIELD GOALS Fritsch Marcol LG Marcol TM Oilers Opponents	1- 1 0 0	19 2 /1 //0 //0 //0 //1 //0 1	7/9 1/1 1/1 8/10 2/12	7/8 0/1 0/0 7/8 5/7	40-49 4/6 2/2 0/0 4/6 3/7	50+ 0/0 0/0 0/0 0/0 0/0 1/3
Oilers Opponents SCORING Fritsch Campbell	25 63 TD RU 0 0 13 13 5 0	83 85 PA 0 0 5	83 34 RT P/ 0 26 0 0	105 66 AT	0 3 FG	295 251 S TP 0 83 0 78 0 30	FIELD GOALS Fritsch Marcol LG Marcol TM Oilers Opponents Fritsch: (31G) (25	1- 1 0 0 1 0 G, 29G, 1	19 2 //1 //0 //0 //0 //1 //0 1	7/9 1/1 1/1 8/10 2/12) (27G,	7/8 0/1 0/0 7/8 5/7	40-49 4/6 2/2 0/0 4/6 3/7) (41G, 46	50+ 0/0 0/0 0/0 0/0 0/0 1/3
Oilers Opponents SCORING Fritsch Campbell Barber Casper LG	25 63 TD RU 0 0 13 13 5 0 4 0	83 85 PA 0 0 5 4	83 34 RT P/ 0 26 0 0 0 0	105 66 AT	0 3 FG	295 251 S TP 0 83 0 78 0 30 0 24	FIELD GOALS Fritsch Marcol LG Marcol TM Oilers Opponents	1- 1 0 1 0 G, 29G, 1 3G, 46G,	19 2 /1 //0 //0 //1 //0 1 //1 //0 1 7G) (()	7/9 1/1 1/1 8/10 2/12) (27G, () (45G	7/8 0/1 0/0 7/8 5/7	40-49 4/6 2/2 0/0 4/6 3/7) (41G, 46	50+ 0/0 0/0 0/0 0/0 0/0 1/3
Oilers Opponents SCORING Fritsch Campbell Barber Casper LG Caster TM	25 63 TD RU 0 0 13 13 5 0 4 0 3 0	83 85 PA 0 0 5 4 3	83 34 RT P/ 0 26 0 0 0 0 1 18	105 66 AT //27	0 3 FG 19/24	295 251 S TP 0 83 0 78 0 30 0 24 0 18	FIELD GOALS Fritsch Marcol LG Marcol TM Oilers Opponents Fritsch: (31G) (25 (21G, 33G, 49N) (3	1- 1 0 0 1 0 G, 29G, 1 3G, 46G,) (23G, 31	19 2 //1 //0 //0 //0 //1 //0 1 (7G) () (30G)	7/9 1/1 1/1 8/10 2/12) (27G, () (45G	30-39 7/8 0/1 0/0 7/8 5/7 29G) (40-49 4/6 2/2 0/0 4/6 3/7) (41G, 46	50+ 0/0 0/0 0/0 0/0 0/0 1/3
Oilers Opponents SCORING Fritsch Campbell Barber Casper LG Caster TM Marcol LG	25 63 TD RU 0 0 13 13 5 0 4 0 3 0 1 0	83 85 PA 0 0 5 4 3 0	83 34 RT P/ 0 26 0 0 0 0 1 18	105 66 AT //27	0 3 FG 19/24	295 251 S TP 0 83 0 78 0 30 0 24 0 18 0 23	FIELD GOALS Fritsch Marcol LG Marcol TM Oilers Opponents Fritsch: (31G) (25 (21G, 33G, 49N) (3 (38N) (37G, 33G) ()	1- 1 0 0 1 0 G, 29G, 1 3G, 46G,) (23G, 31	19 2 /1 //0 //0 //0 //0 //0 //0 //0	7/9 1/1 1/1 8/10 2/12) (27G, () (45G) () () () (2	30-39 7/8 0/1 0/0 7/8 5/7 29G) (29G) (29N	40-49 4/6 2/2 0/0 4/6 3/7) (41G, 46 , 29G) (29	50+ 0/0 0/0 0/0 0/0 1/3 6G)
Oilers Opponents SCORING Fritsch Campbell Barber Casper LG Caster TM Marcol LG Marcol TM	25 63 TD RU 0 0 13 13 5 0 4 0 3 0 1 0 0 0 3 3 3 0 3 3 3 3	83 85 PA 0 0 5 4 3 0 0 0 3	83 34 RT P/ 0 26 0 0 0 0 1 18 0 1	105 66 AT //27	0 3 FG 19/24	295 251 S TP 0 83 0 78 0 30 0 24 0 18 0 23 0 4	FIELD GOALS Fritsch Marcol LG Marcol TM Oilers Opponents Fritsch: (31G) (25 (21G, 33G, 49N) (3 (38N) (37G, 33G) () Marcol: () () () () ()	G, 29G, 1 3G, 46G,) (23G, 31 () () () () 27G) () (3	19 2 //1 //0 //0 //0 //1 //0 //0 //1 //0 //0	7/9 1/1 1/1 8/10 2/12) (27G, () (45G/B) () () (2:23G, 29	7/8 0/1 0/0 7/8 5/7 29G) (0) (29N	40-49 4/6 2/2 0/0 4/6 3/7) (41G, 46 , 29G) (29 G) (32G, 3	50+ 0/0 0/0 0/0 0/0 1/3 6G) 0N)
Oilers Opponents SCORING Fritsch Campbell Barber Casper LG Caster TM Marcol LG Marcol TM Carpenter Caster Johnson	25 63 TD RU 0 0 13 13 5 0 4 0 3 0 1 0 0 0 3 3 3 3 3 0 2 0	83 85 PA 0 0 5 4 3 0 0 0 0 3 2	83 34 RT P/ 0 26 0 0 0 0 1 18 0 1. 0	105 66 AT //27	0 3 FG 19/24	295 251 S TP 0 83 0 78 0 30 0 24 0 18 0 0 23 0 4 0 18 0 18 0 18	FIELD GOALS Fritsch Marcol LG Marcol TM Oilers Opponents Fritsch: (31G) (25 (21G, 33G, 49N) (3 (38N) (37G, 33G) (Marcol: () () () () () () () () () () () () ()	1- 10 0 0 10 13 13 13 14 16 10 10 10 10 10 10 10 10 10 10 10 10 10	19 2 //1 //0 //0 //0 //1 //0 1 //0 1 //0 1 //0 1 //0 1 //0 1 //0 1 //0 1 //0 1 //0 1 //0 1 //0 1 1 //0 1 //0 1 //0 1 //0 1 //0 //0	7/9 1/1 1/1 8/10 2/12) (27G, () (45G B) () () (2:23G, 29N) (45G G, 20G	30-39 7/8 0/1 0/0 7/8 5/7 29G) ((29N 7G) () G) (26G, , 20G, , 28G)	40-49 4/6 2/2 0/0 4/6 3/7) (41G, 46 , 29G) (29 G) (32G, 3 28G) (26G, 440	50+ 0/0 0/0 0/0 0/0 1/3 6G) 9N)
Oilers Opponents SCORING Fritsch Campbell Barber Casper LG Caster TM Marcol LG Marcol TM Carpenter Caster Johnson T. Wilson	25 63 TD RU 0 0 13 13 5 0 4 0 3 0 1 0 0 0 3 3 3 0 2 0 2 1	83 85 PA 0 0 5 4 3 0 0 0 3 2 1	83 34 RT P/ 0 26 0 0 0 1 18 0 1. 0 0 0	105 66 AT //27	0 3 FG 19/24	295 251 S TP 0 83 0 78 0 30 0 24 0 18 0 23 0 4 0 18 0 18 0 18 0 12	FIELD GOALS Fritsch Marcol LG Marcol TM Oilers Opponents Fritsch: (31G) (25 (216, 336, 49N) (3 (38N) (37G, 33G) () Marcol: () () () () () Opponents: (49N, 50G, 44G, 40N) (53	1- 10 0 0 10 13 13 13 14 16 10 10 10 10 10 10 10 10 10 10 10 10 10	19 2 //1 //0 //0 //0 //1 //0 1 //0 1 //0 1 //0 1 //0 1 //0 1 //0 1 //0 1 //0 1 //0 1 //0 1 //0 1 1 //0 1 //0 1 //0 1 //0 1 //0 //0	7/9 1/1 1/1 8/10 2/12) (27G, () (45G B) () () (2:23G, 29N) (45G G, 20G	30-39 7/8 0/1 0/0 7/8 5/7 29G) ((29N 7G) () G) (26G, , 20G, , 28G)	40-49 4/6 2/2 0/0 4/6 3/7) (41G, 46 , 29G) (29 G) (32G, 3 28G) (26G, 440	50+ 0/0 0/0 0/0 0/0 1/3 6G) 9N)
Oilers Opponents SCORING Fritsch Campbell Barber Casper LG Caster TM Marcol LG Marcol TM Carpenter Caster Johnson T. Wilson Coleman	25 63 TD RU 0 0 13 13 5 0 4 0 3 0 1 0 0 0 3 3 3 0 2 0 2 1 1 1	83 85 PA 0 0 5 4 3 0 0 0 3 2 1 0	83 34 RT P, 0 26 0 0 0 1 18 0 1. 0 0 0	105 66 AT //27	0 3 FG 19/24	295 251 S TP 0 83 0 78 0 24 0 18 0 23 0 4 0 18 0 18 0 12 0 12 0 6	FIELD GOALS Fritsch Marcol LG Marcol TM Oilers Opponents Fritsch: (31G) (25 (21G, 33G, 49N) (3 (38N) (37G, 33G) () Marcol: () () () () () Opponents: (49N, 50G, 44G, 40N) (53N) () 32B) (27G, 22G) (3	1- 10 0 0 10 13 13 13 14 16 10 10 10 10 10 10 10 10 10 10 10 10 10	19 2 //1 //0 //0 //0 //1 //0 1 //0 1 //0 1 //0 1 //0 1 //0 1 //0 1 //0 1 //0 1 //0 1 //0 1 //0 1 1 //0 1 //0 1 //0 1 //0 1 //0 //0	7/9 1/1 1/1 8/10 2/12) (27G, () (45G B) () () (2:23G, 29N) (45G G, 20G	30-39 7/8 0/1 0/0 7/8 5/7 29G) ((29N 7G) () G) (26G, , 20G, , 28G)	40-49 4/6 2/2 0/0 4/6 3/7) (41G, 46 , 29G) (29 G) (32G, 3 28G) (26G, 440	50+ 0/0 0/0 0/0 0/0 1/3 6G) 9N)
Oilers Opponents SCORING Fritsch Campbell Barber Casper LG Caster TM Marcol LG Marcol TM Carpenter Caster Johnson T. Wilson Coleman Corker	25 63 TD RU 0 0 13 13 5 0 4 0 3 0 1 0 0 0 3 3 0 2 0 2 1 1 1 1 0	83 85 PA 0 0 5 4 3 0 0 0 3 2 1 0 0	83 34 RT P. 0 26 0 0 0 1 18 0 1. 0 0 0 0	105 66 AT //27	0 3 FG 19/24	295 251 S TP 0 83 0 78 0 30 0 24 0 18 0 23 0 4 0 18 0 18 0 12 0 12 0 6	FIELD GOALS Fritsch Marcol LG Marcol TM Oilers Opponents Fritsch: (31G) (25 (21G, 33G, 49N) (3 (38N) (37G, 33G) (Marcol: () () () () () () Opponents: (49N, 50G, 44G, 40N) (53 44G, 40N) (53N) () 32B) (27G, 22G) (3	1- () () () () () () () () () ()	19 2 //1 //0 //0 //1 //0 //1 //0 //1 //0 //1 //0 //1 //0 //1 //0 //1 //0 //0	7/9 1/1 1/1 8/10 2/12) (27G, () (45G B) () () (273G, 290G, 290G, 25G) (30-39 7/8 0/1 0/0 7/8 5/7 29G) ((29N 7G) () G) (26G , 20G, , 28G) 42N) (2	40-49 4/6 2/2 0/0 4/6 3/7) (41G, 46, 29G) (29G)	50+ 0/0 0/0 0/0 0/0 0/0 1/3 6G) 0N) 33G, 33G, 33, 33G,
Oilers Opponents SCORING Fritsch Campbell Barber Casper LG Caster TM Marcol LG Marcol TM Carpenter Caster Johnson T. Wilson Coleman Corker Renfro	25 63 TD RU 0 0 0 13 13 13 5 0 4 0 0 3 3 0 0 1 0 0 0 0 3 3 3 3 3 0 0 2 0 0 2 1 1 1 1 0 0 1 0 0 1 0 0 1 0 0	83 85 PA 0 0 5 4 3 0 0 0 3 2 1 0 0	83 34 RT PA 0 26 0 0 0 1 18 0 1. 0 0 0 0 0 1 1 18. 0 1.	105 66 AT //27 //10 //3	0 3 FG 19/24	295 251 S TP 0 83 0 78 0 30 0 24 0 18 0 18 0 18 0 12 0 12 0 6 0 6	FIELD GOALS Fritsch Marcol LG Marcol TM Oilers Opponents Fritsch: (31G) (25 (21G, 33G, 49N) (3 (38N) (37G, 33G) () Marcol: () () () () () () Opponents: (49N, 50G, 44G, 40N) (53N) () 32B) (27G, 22G) (3 SACKS Stensrud 7.0, Bake	1- 1 0 1 1 0 G, 29G, 1 3G, 46G,) (23G, 31 () () () () 27G) () (3 3N) () (23 (23G, 43l 6N, 38G) r 6.5, Bra	19 2 /1 //0 //0 //1 //0 1 /7G) ((30G) IG, 48 (() () () () 80G, 2 G, 43h N) (45 (50N,	7/9 1/1 1/1 8/10 2/12) (27G, () (45G; B) () () (27; 33G, 29; V) (45G; G, 20G; 25G) (30-39 7/8 0/1 0/0 7/8 5/7 29G) (() (29N 7G) () G) (26G , 20G , 20G , 28G) 42N) (2	40-49 4/6 2/2 0/0 4/6 3/7) (41G, 46, 29G) (29G)	50+ 0/0 0/0 0/0 0/0 0/0 1/3 6G) 0N) 33G, 33G, 33, 33G,
Oilers Opponents SCORING Fritsch Campbell Barber Casper LG Caster TM Marcol LG Marcol TM Carpenter Caster Johnson T. Wilson Coleman Corker Renfro Thompson	25 63 TD RU 0 0 13 13 5 0 4 0 3 0 1 0 0 0 3 3 3 0 2 1 1 1 1 1 1 1 0 0 0	83 85 PA 0 0 5 4 3 0 0 0 3 2 1 0 0 1 0	83 34 RT P ₁ 0 26 0 0 0 1 18 0 1 0 0 0 0 0 0 4	105 66 AT //27 //10 //3	0 3 FG 19/24 3/4 1/1	295 251 S TP 0 83 0 78 0 30 0 24 0 18 0 23 0 4 0 18 0 12 0 12 0 6 0 6 0 6	FIELD GOALS Fritsch Marcol LG Marcol TM Oilers Opponents Fritsch: (31G) (25 (21G, 33G, 49N) (3 (38N) (37G, 33G) () Marcol: () () () () () Opponents: (49N, 50G, 44G, 40N) (53N) () 32B) (27G, 22G) (3 SACKS Stensrud 7.0, Bake 2.0, Bingham 1.0, F	1- 1 0 0 1 1 0 1	19 2 /1 /1 // /0 // /1 /1 // // // // // // // // // //	7/9 1/1 1/1 8/10 2/12) (27G, () (45G; B) () () (27; 33G, 29; V) (45G; G, 20G; 25G) (30-39 7/8 0/1 0/0 7/8 5/7 29G) (() (29N 7G) () G) (26G , 20G , 20G , 28G) 42N) (2	40-49 4/6 2/2 0/0 4/6 3/7) (41G, 46, 29G) (29G)	50+ 0/0 0/0 0/0 0/0 0/0 1/3 6G) 0N) 33G, 33G, 33, 33G,
Oilers Opponents SCORING Fritsch Campbell Barber Casper LG Caster TM Marcol LG Marcol TM Carpenter Caster Johnson T. Wilson Coleman Corker Renfro Thompson Oilers	25 63 TD RU 0 0 13 13 5 0 4 0 3 0 1 0 0 0 3 3 0 2 0 2 1 1 1 1 0 1 0 0 0 3 3 3 3 3 3 3 3 3 3 3 3 3 3 3 3 3	83 85 PA 0 0 5 4 3 0 0 0 3 2 1 0 0 1 0 1 1	83 34 RT P/ 0 26 0 0 0 1 18 0 1. 0 0 0 0 0 0 1 0 0 0 0 0 0 0 0 1 18 0 0 0 0 0 0 0 0 0 0 0 0 0	105 66 AT /27 /10 /3	0 3 FG 19/24 3/4 1/1	295 251 S TP 0 83 0 78 0 30 0 24 0 18 0 18 0 18 0 12 0 6 0 6 0 6 0 6 0 9 0 9	FIELD GOALS Fritsch Marcol LG Marcol TM Oilers Opponents Fritsch: (31G) (25 (21G, 33G, 49N) (3 (38N) (37G, 33G) () Marcol: () () () () () () Opponents: (49N, 50G, 44G, 40N) (53N) () 32B) (27G, 22G) (3 SACKS Stensrud 7.0, Bake	1- 1 0 0 1 1 0 1	19 2 /1 /1 // /0 // /1 /1 // // // // // // // // // //	7/9 1/1 1/1 8/10 2/12) (27G, () (45G; B) () () (27; 33G, 29; V) (45G; G, 20G; 25G) (30-39 7/8 0/1 0/0 7/8 5/7 29G) (() (29N 7G) () G) (26G , 20G , 20G , 28G) 42N) (2	40-49 4/6 2/2 0/0 4/6 3/7) (41G, 46, 29G) (29G)	50+ 0/0 0/0 0/0 0/0 1/3 6G) 0N) 33G, 33, 33, 33,
Oilers Opponents SCORING Fritsch Campbell Barber Casper LG Caster TM Marcol LG Marcol TM Carpenter Caster Johnson T. Wilson Coleman Corker Renfro Thompson	25 63 TD RU 0 0 13 13 5 0 4 0 3 0 1 0 0 0 3 3 0 2 0 2 1 1 1 1 0 1 0 0 0 3 3 3 3 3 3 3 3 3 3 3 3 3 3 3 3 3	83 85 PA 0 0 5 4 3 0 0 0 3 2 1 0 0 1 0	83 34 RT P/ 0 26 0 0 0 1 18 0 1. 0 0 0 0 0 0 1 0 0 0 0 0 0 0 0 1 18 0 0 0 0 0 0 0 0 0 0 0 0 0	105 66 AT /27 /10 /3	0 3 FG 19/24 3/4 1/1	295 251 S TP 0 83 0 78 0 30 0 24 0 18 0 23 0 4 0 18 0 12 0 12 0 6 0 6 0 6	FIELD GOALS Fritsch Marcol LG Marcol TM Oilers Opponents Fritsch: (31G) (25 (21G, 33G, 49N) (3 (38N) (37G, 33G) (Marcol: () () () () () () () () () () () () ()	1- () () () () () () () () () ()	19 2 /1 //0 //0 //0 //1 //0 17 //0 13 13 13 13 13 13 14 15 15 16 16 17 18 19 19 19 19 19 19 19 19 19 19	7/9 1/1 1/1 8/10 2/12) (27G, () (45G; B) () () (27; 33G, 29; V) (45G; G, 20G; 25G) (30-39 7/8 0/1 0/0 7/8 5/7 29G) (() (29N 7G) () G) (26G , 20G , 20G , 28G) 42N) (2	40-49 4/6 2/2 0/0 4/6 3/7) (41G, 46, 29G) (29G)	50+ 0/0 0/0 0/0 0/0 1/3 6G) 0N) 33G, 33, 33, 33,
Oilers Opponents SCORING Fritsch Campbell Barber Casper LG Caster TM Marcol LG Marcol TM Carpenter Caster Johnson T. Wilson Coleman Corker Renfro Thompson Oilers Opponents	25 63 TD RU 0 0 13 13 5 0 4 0 3 0 1 0 0 0 3 3 0 2 0 2 1 1 1 1 0 1 0 0 0 3 3 3 3 3 3 3 3 3 3 3 3 3 3 3 3 3	83 85 PA 0 0 0 5 4 3 0 0 0 0 3 2 1 1 0 0 1 1 1 1 1 1 1 1 1 1 1 1 1 1 1	83 34 RT P/ 0 26 0 0 0 1 18 0 1 0 0 0 0 0 1 18 1 18	105 66 AT //27 //10 //3 //3 //4 //34 //27	0 3 FG 19/24 3/4 1/1 0/0 20/25 21/29	295 251 S TP 0 83 0 78 0 30 0 24 0 18 0 12 0 12 0 12 0 6 0 6 0 6 0 4 0 295 0 251	FIELD GOALS Fritsch Marcol LG Marcol TM Oilers Opponents Fritsch: (31G) (25 (21G, 33G, 49N) (3 (38N) (37G, 33G) () Marcol: () () () () () () Opponents: (49N, 50G, 44G, 40N) (53N) () 32B) (27G, 22G) (3 SACKS Stensrud 7.0, Bake 2.0, Bingham 1.0, F Oilers 34.0, Oppor	1- (C) (G) (G) (G) (G) (G) (G) (G) (G	19 2 /1 /1 /1 /1 /1 /1 /1 /1 /1 /1 /1 /1 /1	7/9 1/1 1/1 8/10 2/12) (27G, () (45G B) () () () (27 33G, 299 N) (45G G, 20G C, 20G C, 25G) (30-39 7/8 0/1 0/0 7/8 5/7 29G) () (29N (3) (26G, , 20G, , 28G) (42N) (2	40-49 4/6 2/2 0/0 4/6 3/7) (41G, 4€, 29G) (25G) (32G, 32G) (26G, 44(28G) (38G)	50+ 0/0 0/0 0/0 0/0 1/3 6G) 0N)
Oilers Opponents SCORING Fritsch Campbell Barber Casper LG Caster TM Marcol LG Marcol TM Carpenter Caster Johnson T. Wilson Coleman Corker Renfro Thompson Oilers Opponents RUSHING	25 63 TD RU 0 0 13 13 5 0 4 0 3 0 1 0 0 0 3 3 0 2 0 2 1 1 1 1 0 1 0 0 0 3 3 3 3 3 3 3 3 3 3 3 3 3 3 3 3 3	83 85 PA 0 0 5 4 3 0 0 0 0 3 3 2 1 1 0 0 1 1 1 1 1 1 1 1 1 1 1 1 1 1 1	83 34 RT P/ 0 26 0 0 0 1 18 0 1. 0 0 0 0 0 0 0 0 0 1 31. 3 26 Yds	105 66 AT //27 //10 //3 //3 Avg	0 3 FG 19/24 3/4 1/1 0/0 20/25 21/29 Lg	295 251 S TP 0 83 0 78 0 24 0 18 0 12 0 18 0 12 0 12 0 6 0 6 0 6 0 6 0 6 0 2 5 5 7 7 8	FIELD GOALS Fritsch Marcol LG Marcol TM Oilers Opponents Fritsch: (31G) (25 (21G, 33G, 49N) (3 (38N) (37G, 33G) () (Marcol: () () () () () () Opponents: (49N, 50G, 44G, 40N) (53N) () 32B) (27G, 22G) (3 SACKS Stensrud 7.0, Bake 2.0, Bingham 1.0, P Oilers 34.0, Oppon TACKLES (Solo-A Bingham (112-100-B	1- (C) (G) (G) (G) (G) (G) (G) (G) (G	19 2 /1 //0 //0 //0 //0 //1 //0 //0	7/9 7/9 1/1 1/1 8/10 2/12 0 (27G, 0) (45G B) 0 (0) (0) (22 33G, 299 0) (45G C, 20G 25G) (6 5, Wasi Kennar	30-39 7/8 0/1 0/0 7/8 5/7 29G) () (29N 7/G) () (29N 7/G) () (24N 7/G) () (24N 7/G) () (25N 7/G)	40-49 4/6 2/2 0/0 4/6 3/7) (41G, 46, 29G) (25 G) (32G, 3 28G) (26G, 444 28G) (38G	50+ 0/0 0/0 0/0 0/0 0/0 1/3 6G) NN) 33G, G, G, G, S)
Oilers Opponents SCORING Fritsch Campbell Barber Casper LG Caster TM Marcol LG Marcol TM Carpenter Caster Johnson T. Wilson Coleman Corker Renfro Thompson Oilers Opponents RUSHING Campbell	25 63 TD RU 0 0 13 13 5 0 4 0 3 0 1 0 0 0 3 3 0 2 0 2 1 1 1 1 0 1 0 0 0 3 3 3 3 3 3 3 3 3 3 3 3 3 3 3 3 3	83 85 PA 0 0 5 4 4 3 0 0 0 0 3 2 2 1 0 0 1 0 0 1 0 0 1 0 0 0 0 1 1 0	83 34 RT P/ 0 26 0 0 0 1 18 0 1. 0 0 0 0 0 0 0 0 0 0 0 0 1 1 0 0 0 0 0 0 0 0 0 0 0 0 0	105 66 AT //27 //10 //3 //3 Avg 5.2	0 3 FG 19/24 3/4 1/1 0/0 20/25 21/29 Lg 55t	295 251 S TP 0 83 0 78 0 30 0 24 0 18 0 12 0 12 0 6 0 6 0 6 0 6 0 9 0 25 12 13	FIELD GOALS Fritsch Marcol LG Marcol TM Oilers Opponents Fritsch: (31G) (25 (21G, 33G, 49N) (3 (38N) (37G, 33G) () Marcol: () () () () () Opponents: (49N, 50G, 44G, 40N) (53N) () 32B) (27G, 22G) (3 SACKS Stensrud 7.0, Bake 2.0, Bingham 1.0, I- Oilers 34.0, Oppor TACKLES (Solo-A Bingham (112-100- Reinfeldt (61-48-10	1- () () () () () () () ()	19 2 /1 //0 //0 //0 //0 //1 //0 //0	7/9 7/9 1/1 1/1 1/1 8/10 2/12 0 (27G, 0) (45G B) 0) (0) (0) (1 0) (0) (1 0) (0) (3 0) (3 0	30-39 7/8 0/1 0/0 7/8 5/7 29G) (() (29N 7G) () G) (26G, , 28G) 442N) (2 11), Pe 98), W	40-49 4/6 2/2 0/0 4/6 3/7) (41G, 46, 29G) (29G) (40G)	50+ 0/0 0/0 0/0 0/0 1/3 6G) 9N) 33G, G, G, G, 33G,
Oilers Opponents SCORING Fritsch Campbell Barber Casper LG Caster TM Marcol LG Marcol TM Carpenter Caster Johnson T. Wilson Coleman Corker Renfro Thompson Oilers Opponents RUSHING Carpenter Carpenter Caster Copponents	25 63 TD RU 0 0 13 13 5 0 4 0 3 0 1 0 0 0 3 3 0 2 0 2 1 1 1 1 0 1 0 0 0 3 3 3 3 3 3 3 3 3 3 3 3 3 3 3 3 3	83 85 PA 0 0 0 5 4 4 3 0 0 0 0 1 1 0 0 1 1 1 1 1 1 1 1 1 1 1	83 34 RT P/ 0 26 0 0 0 1 18 0 1. 0 0 0 0 0 0 1 18 0 1. 0 0 0 0 0 0 0 0 0 0 0 0 0	105 66 AT //27 //10 //3 //3 Avg 5.2 3.7	0/0 3/4 19/24 3/4 1/1 0/0 20/25 21/29 Lg 55t	295 251 S TP 0 83 0 78 0 30 0 24 0 18 0 12 0 12 0 6 0 6 0 6 0 4 0 295 0 251	FIELD GOALS Fritsch Marcol LG Marcol TM Oilers Opponents Fritsch: (31G) (25 (21G, 33G, 49N) (3 (38N) (37G, 33G) () (Marcol: () () () () () () () Opponents: (49N, 50G, 44G, 40N) (53 (44G, 40N) (54 (44G, 40N) (54 (44G, 44 (44G, 44 (44 (44 (44 (44 (44 (44 (44 (44 (44	1- (C) (G) (G) (G) (G) (G) (G) (G) (G	19 2 /1 //0 //0 //0 //1 //0 //1 //0 //1 //0 //1 //0 //1 //0 //0	10-29 7/9 1/1 1/1 18/10 2/12 0 (27G, 0) (27G, 8) 0) (0) (0) (2:33G, 29 0) (45G 8) 0) (0) (2:33G, 29 0) (45G 8) 0) (25G) (6 10) (30-39 7/8 0/1 0/0 7/8 5/7 29G) () (29N 7G) () (6) (26G, 20G, 28G) 42N) (2	40-49 4/6 2/2 0/0 4/6 3/7) (41G, 4€, 29G) (25 G) (32G, 32G) (26G, 444 28G) (38G) 1 4.0, Beth	50+ 0/0 0/0 0/0 0/0 0/0 0/0 1/3 33G, 33, 33, 33, 33, 33,
Oilers Opponents SCORING Fritsch Campbell Barber Casper LG Caster TM Marcol LG Marcol TM Carpenter Caster Johnson T. Wilson Coleman Corker Renfro Thompson Oilers Opponents RUSHING Campbell Carpenter T. Wilson	25 63 TD RU 0 0 13 13 5 0 4 0 3 0 1 0 0 0 3 3 0 2 0 2 1 1 1 1 0 1 0 0 0 3 3 3 3 3 3 3 3 3 3 3 3 3 3 3 3 3	83 85 PA 0 0 0 5 4 3 0 0 0 0 1 0 0 1 1 0 0 1 1 1 1 1 1 1 1	83 34 RT P/ 0 26 0 0 0 1 18 0 1 0 0 0 0 0 0 0 0 1 0 0 0 0 0 0 0 0 0 0 0 0 0	105 66 AT //27 //10 //3 //3 Avg 5.2 3.7 3.9	0 3 3 FG 19/24 3/4 1/1 0/0 20/25 21/29 Lg 55t 466 15	295 251 S TP 0 83 0 78 0 30 0 24 0 18 0 12 0 12 0 6 0 6 0 6 0 6 0 295 0 251 TD	FIELD GOALS Fritsch Marcol LG Marcol TM Oilers Opponents Fritsch: (31G) (25 (21G, 33G, 49N) (3 (38N) (37G, 33G) () Marcol: () () () () () Opponents: (49N, 50G, 44G, 40N) (53N) () 32B) (27G, 22G) (3 SACKS Stensrud 7.0, Bake 2.0, Bingham 1.0, FOilers 34.0, Oppon TACKLES (Solo-ABingham (112-100-Reinfeldt (61-48-10 94), Bethea (40-37 Kennard (26-40-66)	1- (C) (G) (G) (G) (G) (G) (G) (G) (G	19 2 /1 //0 //0 //0 //1 //0 //1 //0 //1 //0 //1 //0 //1 //0 //1 //0 //0	0-29 7/9 1/1 1/1 1/1 8/10 (2/12 () (27G, () (45GB) () () () (2 (3G, 29 25G) (5, Wasi Kennar	30-39 7/8 0/1 0/0 7/8 5/7 29G) () (29N 7G) () (3) (26G) 7, 28G) 7, 28G	40-49 4/6 2/2 0/0 4/6 3/7) (41G, 4€, 29G) (28G, 44(28G) (38G) 1 4.0, Beth	50+ 0/0 0/0 0/0 0/0 0/0 0/0 1/3 33G, 33, 3, 3, 39-)
Oilers Opponents SCORING Fritsch Campbell Barber Casper LG Caster TM Marcol LG Marcol TM Carpenter Caster Johnson T. Wilson Coleman Corker Renfro Thompson Oilers Opponents RUSHING Campbell Carpenter T. Wilson Coleman	25 63 TD RU 0 0 13 13 5 0 4 0 3 0 1 0 0 0 3 3 0 2 0 2 1 1 1 1 0 1 0 0 0 3 3 3 3 3 3 3 3 3 3 3 3 3 3 3 3 3	83 85 PA 0 0 0 5 4 3 0 0 0 0 3 2 2 1 1 0 0 15 16 No 373 97 66 6 14	83 34 RT P/ 0 26 0 0 0 1 18 0 1. 0 0 0 0 0 0 1 31 3 26 Yds 1934 359 257 82	105 66 AT //27 //10 //3 //34 //27 Avg 5.2 3.7 3.7 5.9	0 3 3 19/24 19/24 3/4 1/1 0/0 20/25 46 15 27	295 251 S TP 0 83 0 78 0 30 0 24 0 18 0 12 0 12 0 6 0 6 0 6 0 6 0 9 251 TD 13 3 1	FIELD GOALS Fritsch Marcol LG Marcol TM Oilers Opponents Fritsch: (31G) (25 (216, 33G, 49N) (3 (38N) (37G, 33G) (Marcol: () () () () () () (3 (38N) (37G, 34G) (Marcol: () () () () () (3 (38N) (37G, 34G) (37G, 34G) (37G, 34G) (37G, 37G) (37G,	1- (C) (G, 29G, 1 (3G, 46G,) (23G, 31 (1) () () () () (23G, 43) (23G, 43) (6N, 38G) r 6.5, Bra Henderson rents 27. ssists-To 212), Bra (213, Hunt), Stringer (1), Stringer (1), Stringer (1), Stringer	19 2 19 2 10 0/0 10 0/0 10 1 11 0/0 10 1 10 1	10-29 1/19 1/1 1/1 1/1 8/10 9 (27G, 0) (45G B) 9 (1) (2(2) 8, 9 (3) (45G G, 20G C, 20G C, 20G C, 20G C, 20G C, 33G, 29 S, 20G C,	30-39 7/8 0/1 0/0 7/8 5/7 29G) () (29N (G) (26G, 20G, 20G, 20G, 20G, 42N) (3 11), Pe 98), W (10 Oorris	40-49 4/6 2/2 0/0 4/6 3/7) (41G, 46, 29G) (28G) (28G, 44(28G) (38G) 1 4.0, Beth	50+ 0/0 0/0 0/0 0/0 0/0 0/0 1/3 33G, 33, 3, 3, 39-)
Oilers Opponents SCORING Fritsch Campbell Barber Casper LG Caster TM Marcol LG Marcol TM Carpenter Caster Johnson T. Wilson Coleman Corker Renfro Thompson Oilers Opponents RUSHING Campbell Carpenter T. Wilson Coleman Renfro	25 63 TD RU 0 0 13 13 5 0 4 0 3 0 1 0 0 0 3 3 0 2 0 2 1 1 1 1 0 1 0 0 0 3 3 3 3 3 3 3 3 3 3 3 3 3 3 3 3 3	83 85 PA 0 0 5 4 4 3 0 0 0 0 3 3 2 1 1 0 0 0 1 5 1 6 1 6 1 6 1 6 1 6 1 6 1 6 1 6 1 6	83 34 RT P/ 0 26 0 0 0 0 0 1 1 18 0 1. 0 0 0 0 0 1 0 0 0 4 1 31 3 26 Yds 1934 359 257 82 12	105 66 AT //27 //10 //3 AVg 5.2 3.7 3.9 12.0	0 3 19/24 3/4 1/1 0/0 20/25 551 46 15 27 12	295 251 S TP 0 83 0 78 0 30 0 24 0 18 0 12 0 6 0 6 0 6 0 6 0 251 TD TD	FIELD GOALS Fritsch Marcol LG Marcol TM Oilers Opponents Fritsch: (31G) (25 (21G, 33G, 49N) (3 (38N) (37G, 33G) (Marcol: () () () () () Opponents: (49N, 50G, 44G, 40N) (53N) () 32B) (27G, 22G) (3 (36) (36) (36) (36) (36) (36) (36)	1- (C) (G) (G) (G) (G) (G) (G) (G) (G	19 2 19 2 10 0/0 10 0/0 10 1 11 0/0 10 1 10 1	10-29 1/19 1/1 1/1 1/1 8/10 9 (27G, 0) (45G B) 9 (1) (2(2) 8, 9 (3) (45G G, 20G C, 20G C, 20G C, 20G C, 20G C, 33G, 29 S, 20G C,	30-39 7/8 0/1 0/0 7/8 5/7 29G) () (29N (G) (26G, 20G, 20G, 20G, 42N) (3 11), Pe 98), W (3 11), Pe 98), W (3 11), Pe 10, N (3 11	40-49 4/6 2/2 0/0 4/6 3/7) (41G, 46, 29G) (28G) (28G, 44(28G) (38G) 1 4.0, Beth	50+ 0/0 0/0 0/0 0/0 0/0 0/0 1/3 33G, 33, 3, 3, 39-)
Oilers Opponents SCORING Fritsch Campbell Barber Casper LG Caster TM Marcol LG Marcol TM Carpenter Caster Johnson T. Wilson Coleman Corker Renfro Thompson Oilers Opponents RUSHING Campbell Carpenter T. Wilson Coleman Corker Renfro Casper LG	25 63 TD RU 0 0 13 13 5 0 4 0 3 0 1 0 0 0 3 3 0 2 0 2 1 1 1 1 0 1 0 0 0 3 3 3 3 3 3 3 3 3 3 3 3 3 3 3 3 3	83 85 PA 0 0 0 5 4 3 0 0 0 0 3 2 2 1 0 0 1 15 16 No 373 97 666 144 1 2	83 34 RT P/ 0 26 0 0 0 0 0 1 1 18 0 0 0 0 0 0 0 1 1 31 3 26 Yds 1934 359 257 82 12 8	105 66 AT //27 //10 //3 //3 //3 //3 //3 //3 //3 //3 //3 //	0 3 19/24 3/4 1/1 0/0 220/25 551t 46 15 27 12 6	295 251 S TP 0 83 0 78 0 30 0 24 0 18 0 12 0 6 0 6 0 4 0 295 0 251 TD 13 3 1 1 0 0 0	FIELD GOALS Fritsch Marcol LG Marcol TM Oilers Opponents Fritsch: (31G) (25 (216, 33G, 49N) (3 (38N) (37G, 33G) (Marcol: () () () () () () (3 (38N) (37G, 34G) (Marcol: () () () () () (3 (38N) (37G, 34G) (37G, 34G) (37G, 34G) (37G, 37G) (37G,	1- (C) (G) (G) (G) (G) (G) (G) (G) (G	19 2 19 2 10 0/0 10 0/0 10 1 11 0/0 10 1 10 1	10-29 1/19 1/1 1/1 1/1 8/10 9 (27G, 0) (45G B) 9 (1) (2(2) 8, 9 (3) (45G G, 20G C, 20G C, 20G C, 20G C, 20G C, 33G, 29 S, 20G C,	30-39 7/8 0/1 0/0 7/8 5/7 29G) () (29N (G) (26G, 20G, 20G, 20G, 42N) (3 11), Pe 98), W (3 11), Pe 98), W (3 11), Pe 10, N (3 11	40-49 4/6 2/2 0/0 4/6 3/7) (41G, 46, 29G) (28G) (28G, 44(28G) (38G) 1 4.0, Beth	50+ 0/0 0/0 0/0 0/0 0/0 0/0 1/3 33G, 33, 3, 3, 39-)
Oilers Opponents SCORING Fritsch Campbell Barber Casper LG Caster TM Marcol LG Marcol TM Carpenter Caster Johnson T. Wilson Coleman Corker Renfro Thompson Oilers Opponents RUSHING Campbell Carpenter T. Wilson Coleman Renfro Casper LG Casper LG Casper TM	25 63 TD RU 0 0 13 13 5 0 4 0 3 0 1 0 0 0 3 3 0 2 0 2 1 1 1 1 0 1 0 0 0 3 3 3 3 3 3 3 3 3 3 3 3 3 3 3 3 3	83 85 PA 0 0 0 5 4 4 3 0 0 0 0 1 1 0 0 1 1 0 0 1 1 1 0 0 1	83 34 RT P/ 0 26 0 0 0 1 18 0 1. 0 0 0 0 0 1 0 0 0 0 0 1 18 0 1 18 0 1 18 0 1 18 0 0 0 0 0 0 0 0 0 0 0 0 0	105 66 AT //27 //10 //3 //3 //3 //3 //3 //3 //3 //3 //3 //	0 3 3 19/24 19/24 3/4 1/1 0/0 20/25 46 15 27 12 6 6 6 6	295 251 S TP 0 83 0 78 0 30 0 24 0 18 0 12 0 12 0 6 0 6 0 6 0 6 0 9 251 TD 13 3 1 1 0 0 0 0 0 0 0 0 0 0 0 0 0	FIELD GOALS Fritsch Marcol LG Marcol TM Oilers Opponents Fritsch: (31G) (25 (21G, 33G, 49N) (3 (38N) (37G, 33G) (Marcol: () () () () () Opponents: (49N, 50G, 44G, 40N) (53N) () 32B) (27G, 22G) (3 (36) (36) (36) (36) (36) (36) (36)	1- (C) (G) (G) (G) (G) (G) (G) (G) (G	19 2 19 2 10 0/0 10 0/0 10 1 11 0/0 10 1 10 1	10-29 1/19 1/1 1/1 1/1 8/10 9 (27G, 0) (45G B) 9 (1) (2(2) 8, 9 (2) (45G G, 20G C, 20G	30-39 7/8 0/1 0/0 7/8 5/7 29G) () (29N (G) (26G, 20G, 20G, 20G, 42N) (3 11), Pe 98), W (3 11), Pe 98), W (3 11), Pe 10, N (3 11	40-49 4/6 2/2 0/0 4/6 3/7) (41G, 46, 29G) (28G) (28G, 44(28G) (38G) 1 4.0, Beth	50+ 0/0 0/0 0/0 0/0 0/0 0/0 1/3 33G, 33, 3, 3, 39-)
Oilers Opponents SCORING Fritsch Campbell Barber Casper LG Caster TM Marcol LG Marcol TM Carpenter Caster Johnson T. Wilson Coleman Corker Renfro Thompson Oilers Opponents RUSHING Campbell Carpenter T. Wilson Coleman Renfro Casper LG Casper LG Casper TM Clark	25 63 TD RU 0 0 13 13 5 0 4 0 3 0 1 0 0 0 3 3 0 2 0 2 1 1 1 1 0 1 0 0 0 3 3 3 3 3 3 3 3 3 3 3 3 3 3 3 3 3	83 85 PA 0 0 5 4 3 3 0 0 0 1 0 0 1 1 0 1 1 1 1 1 1 1 1 1	83 34 RT P/ 0 26 0 0 0 0 0 1 1 18 0 1. 0 0 0 0 0 0 0 1 1 0 0 4 1 31 3 26 Yds 1934 359 257 82 12 88 83 3	105 66 AT //27 //10 //3 AVg 4/4 //34 //27 Avg 12.0 4.0 4.0 3.0 3.0	0 3 19/24 3/4 1/1 0/0 20/25 21/29 Lg 15 27 12 6 6 6 6 3 3	295 251 S TP 0 83 0 78 0 30 0 24 0 18 0 12 0 12 0 6 0 6 0 6 0 4 0 25 1 1 1 1 1 0 0 0 0 0 0 0 0 0 0 0 0 0	FIELD GOALS Fritsch Marcol LG Marcol TM Oilers Opponents Fritsch: (31G) (25 (21G, 33G, 49N) (3 (38N) (37G, 33G) (Marcol: () () () () () Opponents: (49N, 50G, 44G, 40N) (53N) () 32B) (27G, 22G) (3 (36) (36) (36) (36) (36) (36) (36)	1- (C) (G) (G) (G) (G) (G) (G) (G) (G	19 2 19 2 10 0/0 10 0/0 10 1 11 0/0 10 1 10 1	10-29 1/19 1/1 1/1 1/1 8/10 9 (27G, 0) (45G B) 9 (1) (2(2) 8, 9 (2) (45G G, 20G C, 20G	30-39 7/8 0/1 0/0 7/8 5/7 29G) () (29N (G) (26G, 20G, 20G, 20G, 42N) (3 11), Pe 98), W (3 11), Pe 98), W (3 11), Pe 10, N (3 11	40-49 4/6 2/2 0/0 4/6 3/7) (41G, 46, 29G) (29G)	50+ 0/0 0/0 0/0 0/0 0/0 0/0 1/3 33G, 33, 3, 3, 39-)
Oilers Opponents SCORING Fritsch Campbell Barber Casper LG Caster TM Marcol LG Marcol TM Carpenter Caster Johnson T. Wilson Coleman Corker Renfro Thompson Oilers Opponents RUSHING Campbell Carpenter T. Wilson Coleman Renfro Casper LG Casper TM Clark Barber	25 63 TD RU 0 0 13 13 5 0 4 0 3 0 1 0 0 0 3 3 0 2 0 2 1 1 1 1 0 1 0 0 0 3 3 3 3 3 3 3 3 3 3 3 3 3 3 3 3 3	83 85 PA 0 0 0 5 4 4 3 0 0 0 0 1 1 0 0 1 5 1 6 1 6 1 4 1 1 2 2 2 1 1 1 1 1 1 1 1 1 1 1 1 1	83 34 RT P/ 0 26 0 0 0 0 0 1 1 18 0 1. 0 0 0 0 0 4 1 31. 3 26 Yds 1934 359 257 82 12 8 8 8 3 1	105 66 AT //27 //10 //3 Avg 5.2, 3.7 3.9 5.9 12.0 4.0 3.0 0.1 0.1	0 3 19/24 3/4 1/1 0/0 20/25 221/29 Lg 55t 46 15 27 12 6 6 6 3 3 1	295 251 S TP 0 83 0 78 0 30 0 24 0 18 0 12 0 12 0 6 0 6 0 6 0 4 0 295 0 251 TD 13 3 1 1 0 0 0 0 0 0 0 0 0 0 0 0 0	FIELD GOALS Fritsch Marcol LG Marcol TM Oilers Opponents Fritsch: (31G) (25 (21G, 33G, 49N) (3 (38N) (37G, 33G) (Marcol: () () () () () Opponents: (49N, 50G, 44G, 40N) (53N) () 32B) (27G, 22G) (3 (36) (36) (36) (36) (36) (36) (36)	1- (C) (G) (G) (G) (G) (G) (G) (G) (G	19 2 19 2 10 0/0 10 0/0 10 1 11 0/0 10 1 10 1	10-29 1/19 1/1 1/1 1/1 8/10 9 (27G, 0) (45G B) 9 (1) (2(2) 8, 9 (2) (45G G, 20G C, 20G	30-39 7/8 0/1 0/0 7/8 5/7 29G) () (29N (G) (26G, 20G, 20G, 20G, 42N) (3 11), Pe 98), W (3 11), Pe 98), W (3 11), Pe 10, N (3 11	40-49 4/6 2/2 0/0 4/6 3/7) (41G, 46, 29G) (29G)	50+ 0/0 0/0 0/0 0/0 0/0 0/0 1/3 33G, 33, 3, 3, 39-)
Oilers Opponents SCORING Fritsch Campbell Barber Casper LG Caster TM Marcol LG Marcol TM Carpenter Caster Johnson T. Wilson Coleman Corker Renfro Thompson Oilers Opponents RUSHING Campbell Carpenter T. Wilson Coleman Renfro Casper LG Casper TM Clark Barber Johnson	25 63 TD RU 0 0 13 13 5 0 4 0 3 0 1 0 0 0 3 3 0 2 0 2 1 1 1 1 0 1 0 0 0 3 3 3 3 3 3 3 3 3 3 3 3 3 3 3 3 3	83 85 PA 0 0 0 0 5 4 4 3 0 0 0 0 3 2 2 1 0 0 0 15 16 No 0 15 16 14 1 2 2 1 1 1 1 2 2 1 1 2	83 34 RT P/ 0 26 0 0 0 0 1 18 0 1. 0 0 0 0 1 0 0 0 1. 0 0 4. 1 31. 3 26 Yds 1934 359 257 82 12 8 8 3 1 1	105 66 AT //27 //10 //3 Avg 5.2 3.7 3.9 5.9 12.0 4.0 3.0 1.0 0.5	0 3 3 14 1/1 0/0 20/25 21/29 Lg 55t 46 6 6 6 3 3 1 4 4 4	295 251 8 TP 0 83 0 78 0 30 0 24 0 18 0 12 0 12 0 6 0 6 0 6 0 6 0 6 0 295 0 251 TD 13 3 1 1 0 0 0 0 0 0 0 0 0 0 0 0 0 0 0	FIELD GOALS Fritsch Marcol LG Marcol TM Oilers Opponents Fritsch: (31G) (25 (21G, 33G, 49N) (3 (38N) (37G, 33G) (Marcol: () () () () () Opponents: (49N, 50G, 44G, 40N) (53N) () 32B) (27G, 22G) (3 (36) (36) (36) (36) (36) (36) (36)	1- (C) (G) (G) (G) (G) (G) (G) (G) (G	19 2 19 2 10 0/0 10 0/0 10 1 11 0/0 10 1 10 1	10-29 1/19 1/1 1/1 1/1 8/10 9 (27G, 0) (45G B) 9 (1) (2(2) 8, 9 (2) (45G G, 20G C, 20G	30-39 7/8 0/1 0/0 7/8 5/7 29G) () (29N (G) (26G, 20G, 20G, 20G, 42N) (3 11), Pe 98), W (3 11), Pe 98), W (3 11), Pe 10, N (3 11	40-49 4/6 2/2 0/0 4/6 3/7) (41G, 46, 29G) (29G)	50+ 0/0 0/0 0/0 0/0 0/0 0/0 1/3 33G, 33, 3, 3, 39-)
Oilers Opponents SCORING Fritsch Campbell Barber Casper LG Caster TM Marcol LG Marcol TM Carpenter Caster Johnson T. Wilson Coleman Corker Renfro Thompson Oilers Opponents RUSHING Campbell Carpenter T. Wilson Coleman Renfro Casper LG Casper LG Casper TM Clark Barber Johnson Nielsen	25 63 TD RU 0 0 13 13 5 0 4 0 3 0 1 0 0 0 3 3 0 2 0 2 1 1 1 1 0 1 0 0 0 3 3 3 3 3 3 3 3 3 3 3 3 3 3 3 3 3	83 85 PA 0 0 0 0 5 4 4 3 0 0 0 0 3 2 2 1 1 0 0 0 15 16 No 0 15 16 14 1 2 2 2 1 1 1 2 2 1 1	83 34 RT P/ 0 26 0 0 0 0 0 1 1 18 0 1. 0 0 0 0 0 0 0 1 1 0 0 4. 1 31 3 26 Yds 1934 359 257 82 12 8 8 8 3 1 1 0	105 66 AT //27 //10 //3 AVg 4.0 4.0 4.0 0.5 0.0 0.5	0 3 3 14 1/1 0/0 20/25 46 6 6 3 3 1 1 4 0 0 0 0	295 251 S TP 0 83 0 78 0 30 0 24 0 18 0 12 0 12 0 6 0 6 0 6 0 6 0 6 0 23 0 23 3 3 1 1 1 0 0 0 0 0 0 0 0 0 0 0 0 0 0 0 0 0	FIELD GOALS Fritsch Marcol LG Marcol TM Oilers Opponents Fritsch: (31G) (25 (21G, 33G, 49N) (3 (38N) (37G, 33G) (Marcol: () () () () () Opponents: (49N, 50G, 44G, 40N) (53N) () 32B) (27G, 22G) (3 (36) (36) (36) (36) (36) (36) (36)	1- (C) (G) (G) (G) (G) (G) (G) (G) (G	19 2 19 2 10 0/0 10 0/0 10 1 11 0/0 10 1 10 1	10-29 1/19 1/1 1/1 1/1 8/10 9 (27G, 0) (45G B) 9 (1) (2(2) 8, 9 (2) (45G G, 20G C, 20G	30-39 7/8 0/1 0/0 7/8 5/7 29G) () (29N (G) (26G, 20G, 20G, 20G, 42N) (3 11), Pe 98), W (3 11), Pe 98), W (3 11), Pe 10, N (3 11	40-49 4/6 2/2 0/0 4/6 3/7) (41G, 46, 29G) (29G)	50+ 0/0 0/0 0/0 0/0 0/0 0/0 1/3 33G, 33, 3, 3, 39-)
Oilers Opponents SCORING Fritsch Campbell Barber Casper LG Caster TM Marcol LG Marcol TM Carpenter Caster Johnson T. Wilson Coleman Corker Renfro Thompson Oilers Opponents RUSHING Campbell Carpenter T. Wilson Coleman Renfro Casper LG Casper TM Clark Barber Johnson Nielsen Stabler	25 63 TD RU 0 0 13 13 5 0 4 0 3 0 1 0 0 0 3 3 0 2 0 2 1 1 1 1 0 1 0 0 0 3 3 3 3 3 3 3 3 3 3 3 3 3 3 3 3 3	83 85 PA 0 0 0 5 4 4 3 0 0 0 0 3 2 2 1 1 0 0 15 16 16 17 16 17 16 17 17 16 17 17 17 17 17 17 17 17 17 17 17 17 17	83 34 RT P/ 0 26 0 0 0 0 0 1 1 18 0 1. 0 0 0 0 0 4. 1 316 Yds 1934 359 257 82 12 8 8 8 3 1 1 0 0 0 0 0 0 0 0 0 0 0 0 0	105 66 AT //27 //10 //3 Avg 5.27 4.0 4.0 0.5 0.0 -1.5	0 3 3 1 1 4 0 0 0 0 0 0 0 0 0 0 0 0 0 0 0 0 0	295 251 S TP 0 83 0 78 0 30 0 24 0 18 0 12 0 6 0 6 0 6 0 4 5 0 251 TD TD 0 0 0 0 0 0 0 0 0 0 0 0 0 0 0 0 0 0 0	FIELD GOALS Fritsch Marcol LG Marcol TM Oilers Opponents Fritsch: (31G) (25 (21G, 33G, 49N) (3 (38N) (37G, 33G) (Marcol: () () () () () Opponents: (49N, 50G, 44G, 40N) (53N) () 32B) (27G, 22G) (3 (36) (36) (36) (36) (36) (36) (36)	1- (C) (G) (G) (G) (G) (G) (G) (G) (G	19 2 19 2 10 0/0 10 0/0 10 1 11 0/0 10 1 10 1	10-29 1/19 1/1 1/1 1/1 8/10 9 (27G, 0) (45G B) 9 (1) (2(2) 8, 9 (2) (45G G, 20G C, 20G	30-39 7/8 0/1 0/0 7/8 5/7 29G) () (29N (G) (26G, 20G, 20G, 20G, 42N) (3 11), Pe 98), W (3 11), Pe 98), W (3 11), Pe 10, N (3 11	40-49 4/6 2/2 0/0 4/6 3/7) (41G, 46, 29G) (29G)	50+ 0/0 0/0 0/0 0/0 0/0 0/0 1/3 33G, 33, 3, 3, 39-)
Oilers Opponents SCORING Fritsch Campbell Barber Casper LG Caster TM Marcol LG Marcol TM Carpenter Caster Johnson T. Wilson Coleman Corker Renfro Thompson Oilers Opponents RUSHING Campbell Carpenter T. Wilson Coleman Renfro Casper LG Casper TM Clark Barber Johnson Nielsen Stabler Oilers	25 63 TD RU 0 0 13 13 5 0 4 0 3 0 1 0 0 0 3 3 0 2 0 2 1 1 1 1 1 0 0 0 0 0 3 3 3 8 2 7 8	83 85 PA 0 0 0 0 5 4 4 3 0 0 0 0 3 2 2 1 1 0 0 0 15 16 No 0 15 16 14 1 2 2 1 1 1 1 5 573	83 34 RT P/ 0 26 0 0 0 0 0 1 1 18 0 1. 0 0 0 0 0 1 1 0 0 0 4 1 31 3 26 Yds 1934 359 257 82 112 8 8 3 1 1 0 0 2 257 1 2 2 2 2 2 2 2 2 2 2 2 2 2 2 2 2 2 2 2	105 66 AT //27 //10 //3 Avg 5.2 3.7 5.9 12.0 4.0 3.0 1.0 5.0 0.5 4.6 4.6	0 3 3 FG 19/24 3/4 1/1 3/4 1/1 0/0 20/25 21/29 Lg 55t 46 6 6 6 6 3 3 1 4 4 0 0 0 55t 4 6 6 6 6 6 6 6 6 6 6 6 6 6 6 6 6 6 6	295 251 8 TP 0 83 0 78 0 24 0 18 0 12 0 12 0 12 0 6 0 6 0 6 0 4 0 295 0 251 TD 13 3 1 1 0 0 0 0 0 0 0 0 0 0 0 18 0 0 18 0 0 0 0 18 0 0 0 0 0 0 0 0 0 0 0 0 0 0 0 0 0 0 0	FIELD GOALS Fritsch Marcol LG Marcol TM Oilers Opponents Fritsch: (31G) (25 (21G, 33G, 49N) (3 (38N) (37G, 33G) (Marcol: () () () () () Opponents: (49N, 50G, 44G, 40N) (53N) () 32B) (27G, 22G) (3 (36) (36) (36) (36) (36) (36) (36)	1- (C) (G) (G) (G) (G) (G) (G) (G) (G	19 2 19 2 10 0/0 10 0/0 10 1 11 0/0 10 1 10 1	10-29 1/19 1/1 1/1 1/1 8/10 9 (27G, 0) (45G B) 9 (1) (2(2) 8, 9 (2) (45G G, 20G C, 20G	30-39 7/8 0/1 0/0 7/8 5/7 29G) () (29N (G) (26G, 20G, 20G, 20G, 42N) (3 11), Pe 98), W (3 11), Pe 98), W (3 11), Pe 10, N (3 11	40-49 4/6 2/2 0/0 4/6 3/7) (41G, 46, 29G) (29G)	50+ 0/0 0/0 0/0 0/0 0/0 0/0 1/3 33G, 33, 3, 3, 39-)
Oilers Opponents SCORING Fritsch Campbell Barber Casper LG Caster TM Marcol LG Marcol TM Carpenter Caster Johnson T. Wilson Coleman Corker Renfro Thompson Oilers Opponents RUSHING Campbell Carpenter T. Wilson Coleman Renfro Casper LG Casper TM Clark Barber Johnson Nielsen Stabler	25 63 TD RU 0 0 13 13 5 0 4 0 3 0 1 0 0 0 3 3 0 2 0 2 1 1 1 1 1 0 0 0 0 0 3 3 3 8 2 7 8	83 85 PA 0 0 0 5 4 4 3 0 0 0 0 3 2 2 1 1 0 0 15 16 16 17 16 17 16 17 17 16 17 17 17 17 17 17 17 17 17 17 17 17 17	83 34 RT P/ 0 26 0 0 0 0 0 1 1 18 0 1. 0 0 0 0 0 4. 1 316 Yds 1934 359 257 82 12 8 8 8 3 1 1 0 0 0 0 0 0 0 0 0 0 0 0 0	105 66 AT //27 //10 //3 Avg 5.27 4.0 4.0 0.5 0.0 -1.5	0 3 3 1 1 4 0 0 0 0 0 0 0 0 0 0 0 0 0 0 0 0 0	295 251 8 TP 0 83 0 78 0 24 0 18 0 12 0 12 0 12 0 6 0 6 0 6 0 4 0 295 0 251 TD 13 3 1 1 0 0 0 0 0 0 0 0 0 0 0 18 0 0 18 0 0 0 0 18 0 0 0 0 0 0 0 0 0 0 0 0 0 0 0 0 0 0 0	FIELD GOALS Fritsch Marcol LG Marcol TM Oilers Opponents Fritsch: (31G) (25 (21G, 33G, 49N) (3 (38N) (37G, 33G) (Marcol: () () () () () Opponents: (49N, 50G, 44G, 40N) (53N) () 32B) (27G, 22G) (3 (36) (36) (36) (36) (36) (36) (36)	1- (C) (G) (G) (G) (G) (G) (G) (G) (G	19 2 19 2 10 0/0 10 0/0 10 1 11 0/0 10 1 10 1	10-29 1/19 1/1 1/1 1/1 8/10 9 (27G, 0) (45G B) 9 (1) (2(2) 8, 9 (2) (45G G, 20G C, 20G	30-39 7/8 0/1 0/0 7/8 5/7 29G) () (29N (G) (26G, 20G, 20G, 20G, 42N) (3 11), Pe 98), W (3 11), Pe 98), W (3 11), Pe 10, N (3 11	40-49 4/6 2/2 0/0 4/6 3/7) (41G, 46, 29G) (29G)	50+ 0/0 0/0 0/0 0/0 0/0 0/0 1/3 33G, 33, 3, 3, 39-)
Oilers Opponents SCORING Fritsch Campbell Barber Casper LG Caster TM Marcol LG Marcol TM Carpenter Caster Johnson T. Wilson Coleman Corker Renfro Thompson Oilers Opponents RUSHING Campbell Carpenter T. Wilson Coleman Renfro Casper LG Casper TM Clark Barber Johnson Nielsen Stabler Oilers Opponents	25 63 TD RU 0 0 13 13 5 0 4 0 3 0 1 0 0 0 3 3 3 3 0 2 0 2 1 1 1 0 0 0 3 3 4 1 8 27 8	83 85 PA 0 0 0 5 4 4 3 0 0 0 0 3 2 2 1 1 0 0 15 16 No 15 16 1 2 2 2 1 1 1 2 2 1 1 1 1 5 573 444	83 34 RT P/ 0 26 0 0 0 0 0 1 1 18 0 1. 0 0 0 0 0 4 1 31 3 26 Yds 1934 359 257 82 12 8 8 8 8 3 1 1 0 0 0 0 0 0 0 0 0 0 0 0 0	105 66 AT //27 //10 //3 Avg 127 Avg 127 4.0 4.0 0.5 0.5 0.5 4.6 4.1	0 3 19/24 3/4 1/1 0/0 20/25 21/29 55t 46 6 6 6 6 3 3 1 1 4 0 0 0 0 5 5 5 5 8	295 251 S TP 0 83 0 78 0 30 0 24 0 18 0 12 0 12 0 6 0 6 0 6 0 4 0 295 0 251 TD TD 13 3 1 1 0 0 0 0 0 0 0 18 8	FIELD GOALS Fritsch Marcol LG Marcol TM Oilers Opponents Fritsch: (31G) (25 (21G, 33G, 49N) (3 (38N) (37G, 33G) () Marcol: () () () () () Opponents: (49N, 50G, 44G, 40N) (53N) () 32B) (27G, 22G) (3 SACKS Stensrud 7.0, Bake 2.0, Bingham 1.0, Hoilers 34.0, Oppon TACKLES (Solo-ABingham (112-100-Reinfeldt (61-48-10 94), Bethea (40-37-Kennard (26-40-66) Stemrick (33-15-48 son (6-13-19), Henn Oilers (702-620-13	1-1 (C	19 2 //1 //0 //0 //0 //0 //0 //0 //0 //0 //0	7/9 7/9 1/1 1/1 1/1 1/1 1/1 1/1 1/1 1/1 1/1 1	30-39 7/8 0/1 0/0 7/8 5/7 29G) () (29N 7/3 () (29N 7/3 () (20G, 20G, 28G) 42N) (7 42N) (7 5 5 5 6 6 7 7 7 7 7 7 7 7 7 7 7 7 7 7	40-49 4/6 2/2 0/0 4/6 3/7) (41G, 4€, 29G) (25G) (32G, 32G) (26G, 44(28G) (38G) 14.0, Beth erry (55-56) (34-34-68 aud (32-23-5-9-24), T 2-6)	50+ 0/0 0/0 0/0 0/0 0/0 1/3 33G, 3, 3, 3, 3, 3, 3, 3, 3, 3, 3
Oilers Opponents SCORING Fritsch Campbell Barber Casper LG Caster TM Marcol LG Marcol TM Carpenter Caster Johnson T. Wilson Coleman Corker Renfro Thompson Oilers Opponents RUSHING Campbell Carpenter T. Wilson Coleman Renfro Casper LG Casper TM Clark Barber Johnson Nielsen Stabler Oilers Opponents	25 63 TD RU 0 0 0 13 13 5 0 4 0 3 0 1 0 0 0 0 3 3 0 2 0 2 1 1 1 1 0 1 0 0 0 3 3 3 8 2 7 8	83 85 PA 0 0 0 5 4 4 3 0 0 0 0 3 2 2 1 1 0 0 15 16 No 15 16 1 2 2 2 1 1 1 2 2 1 1 1 1 5 573 444	83 34 RT P/ 0 26 0 0 0 0 1 18 0 1. 0 0 0 0 0 0 1 31. 3 26 Yds 1934 359 257 82 112 8 8 8 3 1 1 0 2 2 2 2 2 2 2 2 2 2 2 2 2	105 66 AT //27 //10 //3 Avg 5.2 3.7 3.9 3.9 12.0 4.0 3.0 0.5 0.0 5.4.6 4.1 Pct	0 3 3 FG 19/24 3/4 1/1 3/4 1/1 0/0 20/25 21/29 Lg 55t 46 6 6 6 6 3 3 1 4 4 0 0 0 55t 58 Ya	295 251 S TP 0 83 0 78 0 30 0 24 0 18 0 18 0 12 0 12 0 6 0 6 0 6 0 4 0 295 0 251 TD 13 3 1 1 0 0 0 0 0 0 18 8	FIELD GOALS Fritsch Marcol LG Marcol TM Oilers Opponents Fritsch: (31G) (25 (21G, 33G, 49N) (3 (38N) (37G, 33G) () Marcol: () () () () () Opponents: (49N, 50G, 44G, 40N) (53N) () 32B) (27G, 22G) (3 SACKS Stensrud 7.0, Bake 2.0, Bingham 1.0, FOilers 34.0, Oppon TACKLES (Solo-ABingham (112-100-Reinfeldt (61-48-10 94), Bethea (40-37-Kennard (26-40-66) Stemrick (33-15-48 son (6-13-19), Hencollers (702-620-13	1-1 (C)	19 2 //1 //1 //0 //0 //0 //0 //0 //0 //0 //0	20-29 7/9 1/1 1/1 1/1 2/12 0 (27G, () (45G) B) 0 (0) (20 3/3 (29 3/3 (7/8 (30-39 7/8 0/1 0/00 7/8 5/7 7/8 5/7 (29G) () (29N 7/6) (29G) (, 20G, , 28G) (42N) (. 11), Pe 9-98), W (42N) (. 11), Pe 9-98), W (42N)	40-49 4/6 2/2 0/0 4/6 3/7) (41G, 46, 29G) (28G, 44(28G) (38G) 1 4.0, Beth	50+ 0/0 0/0 0/0 0/0 0/0 0/0 1/3 33G, 3,3,3,3,3) 1000 1000 1000 1000 1000 1000 1000 10
Oilers Opponents SCORING Fritsch Campbell Barber Casper LG Caster TM Marcol LG Marcol TM Carpenter Caster Johnson T. Wilson Coleman Corker Renfro Thompson Oilers Opponents RUSHING Campbell Carpenter T. Wilson Coleman Renfro Casper LG Casper LG Casper LG Casper LG Casper LG Casper TM Clark Barber Johnson Nielsen Stabler Oilers Opponents	25 63 TD RU 0 0 0 13 13 5 0 4 0 3 0 0 0 0 0 3 3 0 2 0 2 1 1 1 1 0 0 0 1 0 0 3 3 8 2 7 8	83 85 PA 0 0 0 5 4 4 3 0 0 0 0 3 2 2 1 1 0 0 15 16 No 15 16 1 2 2 2 1 1 1 2 2 1 1 1 1 5 573 444	83 34 RT P/ 0 26 0 0 0 0 0 0 0 0 0 0 0 0 0 0 0 0 0	105 66 AT //27 //10 //3 AVg 5.2 3.7 3.9 12.0 4.0 4.0 4.0 1.0 0.0 1.5 4.6 4.1 Pct 64.1	0 3 3 19/24 11/1 11/1 11/1 11/1 11/1 11/1 11/1 1	295 251 S TP 0 83 0 78 0 30 0 24 0 18 0 12 0 12 0 6 0 6 0 6 0 4 0 295 0 251 TD 13 3 1 1 0 0 0 0 0 0 0 18 8	FIELD GOALS Fritsch Marcol LG Marcol TM Oilers Opponents Fritsch: (31G) (25 (21G, 33G, 49N) (3 (38N) (37G, 33G) () (Marcol: () () () () () Opponents: (49N, 50G, 44G, 40N) (53N) () 32B) (27G, 22G) (3 SACKS Stensrud 7.0, Bake 2.0, Bingham 1.0, P. Oilers 34.0, Oppon TACKLES (Solo-A Bingham (112-100-Reinfeldt (61-48-10 94), Bethea (40-37-Kennard (26-40-66) Stemrick (33-15-48 son (6-13-19), Hen-Oilers (702-620-13)	1- 10 10 11 11 12 13 13 13 13 13 14 14 15 16 17 17 18 18 18 18 18 18 18 18 18 18 18 18 18	19 2 //1 //1 //1 //1 //1 //1 //1 //1 //1 /	0-29 7/9 1/1 1/1 1/1 8/10 0 (27G, 0) (45G B) () () (2 3/3G, 29 0) (45G G, 20G C, 20G C	30-39 7/8 0/1 0/0 7/8 5/7 29G) () () (29N 7G) () () (29N 7G) () () (26G) ()	40-49 4/6 2/2 0/0 4/6 3/7) (41G, 46, 29G) (25G) (25G, 44(28G) (38G) 1 4.0, Beth arry (55-56 Vilson (55-334-34-68 vilson (32-33-5-9-24), T 2-6) Ratii 4 68	50+ 0/0 0/0 0/0 0/0 0/0 0/0 1/3 333G, 3, 3, 3, 3, 3, 3, 3, 3, 3, 3, 3, 3, 3,
Oilers Opponents SCORING Fritsch Campbell Barber Casper LG Caster TM Marcol LG Marcol TM Carpenter Caster Johnson T. Wilson Coleman Corker Renfro Thompson Oilers Opponents RUSHING Campbell Carpenter T. Wilson Coleman Renfro Casper LG Casper LG Casper TM Clark Barber Johnson Nielsen Stabler Oilers Opponents PASSING Stabler Campbell	25 63 TD RU 0 0 0 13 13 5 0 4 0 3 0 1 0 0 0 3 3 3 3 0 2 0 2 1 1 1 0 0 0 3 4 8 2 7 8	83 85 PA 0 0 0 5 4 4 3 0 0 0 0 3 2 2 1 1 0 0 15 16 No 15 16 1 2 2 2 1 1 1 2 2 1 1 1 1 5 573 444	83 34 RT P/ 0 26 0 0 0 0 0 1 1 18 0 1. 0 0 0 0 0 1 0 0 0 4 1 31, 3 26 Yds 1934 1934 1934 1935 10 0 -22 2635 1811 10 0 -22 293 1	105 66 AT //27 //10 //3 AVg 4/4 //34 //27 Avg 12.0 4.0 4.0 4.0 0.5 4.6 4.1 64.1 65.0	0 3 3 11 4 1/1 2 6 6 6 3 3 1 1 4 0 0 0 55ts 58	295 251 S TP 0 83 0 78 0 30 0 24 0 18 0 12 0 12 0 6 0 6 0 6 0 4 0 295 0 251 TD 13 3 1 1 1 0 0 0 0 0 0 0 0 18 8 8 rds Y0 202 57	FIELD GOALS Fritsch Marcol LG Marcol TM Oilers Opponents Fritsch: (31G) (25 (21G, 33G, 49N) (3 (38N) (37G, 33G) () Marcol: () () () () () Opponents: (49N, 50G, 44G, 40N) (53 44G, 40N) (53 44G, 40N) (53 ACKS Stensrud 7.0, Bake 2.0, Bingham 1.0, FOilers 34.0, Oppor TACKLES (Solo-ABingham (112-100-Reinfeldt (61-48-10 94), Bethea (40-37-Kennard (26-40-66) Stemrick (33-15-48 son (6-13-19), Henn Oilers (702-620-13	1-1 (C)	19 2 //1 //1 //1 //1 //1 //1 //1 //1 //1 /	7/9 7/9 1/1 1/1 1/1 1/1 1/1 1/1 1/1 1/1 1/1 1	30-39 7/8 0/1 0/0 7/8 5/7 29G) (() (29N 7/G) () (29N 7/G) () (29N 7/G) () (20G, 20G, 28G) 42N) (; 100	40-49 4/6 2/2 0/0 4/6 3/7) (41G, 46, 29G) (25 G) (32G, 32G) (26G, 44(28G) (38G) 1 4.0, Beth arry (55-56) (34-34-68 aud (32-23-59-24), T 2-6)	50+ 50+ 0/0 0/0 0/0 0/0 0/0 0/0 1/3 33G, 3, 3, 3, 3, 3, 3, 3, 3, 3, 3, 3, 3, 3,
Oilers Opponents SCORING Fritsch Campbell Barber Casper LG Caster TM Marcol LG Marcol TM Carpenter Caster Johnson T. Wilson Coleman Corker Renfro Thompson Oilers Opponents RUSHING Campbell Carpenter T. Wilson Coleman Renfro Casper LG Casper TM Clark Barber Johnson Nielsen Stabler Oilers Opponents PASSING Stabler Campbell Nielsen	25 63 TD RU 0 0 0 13 13 5 0 4 0 3 0 1 0 0 0 0 3 3 3 0 2 0 2 1 1 1 1 1 0 1 0 0 0 0 0 3 3 8 8 8 8 8 8 8 8 8 8 8 8 8 8 8 8 8 8	83 85 PA 0 0 0 5 4 4 3 0 0 0 0 3 2 2 1 1 0 0 15 16 No 15 16 1 2 2 2 1 1 1 2 2 1 1 1 1 5 573 444	83 34 RT P/ 0 26 0 0 0 0 1 18 0 1. 0 0 0 0 1 31. 3 26 Yds 1934 359 257 82 12 28 8 3 1 1 0 -22 2635 1811 Cmp 293 1 2	105 66 AT //27 //10 //3 Avg 5.2 3.7 3.9 5.9 12.0 4.0 3.0 1.0 5.0 0.5 -4.6 4.1 Pct 64.1 5.0 5.0 5.0 5.0 5.0 6.0 5.0 5.0 6.0 5.0 6.0 5.0 6.0 5.0 5.0 5.0 5.0 5.0 5.0 5.0 5.0 5.0 5	0 3 3 FG 19/24 3/4 1/1 3/4 1/1 0/0 20/25 21/29 Lg 55t 46 6 6 6 3 3 1 4 4 0 0 0 55t 58 73 3	295 251 S TP 0 83 0 78 0 30 0 24 0 18 0 12 0 12 0 6 0 6 0 6 0 4 0 295 0 251 TD 13 3 1 1 0 0 0 0 0 0 0 18 8 8 rds Yc 2022 57 12	FIELD GOALS Fritsch Marcol LG Marcol TM Oilers Opponents Fritsch: (31G) (25 (21G, 33G, 49N) (3 (38N) (37G, 33G) () Marcol: () () () () () Opponents: (49N, 50G, 44G, 40N) (53N) () 32B) (27G, 22G) (3 SACKS Stensrud 7.0, Bake 2.0, Bingham 1.0, FOIlers 34.0, Oppon TACKLES (Solo-ABingham 1.0, FOIlers 34.0, Opponents (49N, 50G, 44G, 40N) (53N) () Gibrological Color (19N) (1-1 () () () () () () () () () (19 2 //1 //1 //0 //0 //0 //0 //0 //0 //0 //0	20-29 7/9 1/1 1/1 8/10 8/10 8/10 0 (27G, 0) (45G B) 0 (0) (45G G, 20G 25G) (60-38 Kennar 3-68-14 (60-38 3), Harth	30-39 7/8 0/1 0/0 7/8 5/7 29G) () (29N 7/G) (29G), , 28G) 42N) (: 11), Pe 9-98), W 141), Pe 151, Pe 161, Pe 163, Pe 176, Pe 17	40-49 4/6 2/2 0/0 4/6 3/7) (41G, 46, 29G) (28G, 44(28G) (38G) 1 4.0, Beth 5.0, 29G) (32G, 32G) 6.0, 44(32-23-59-24), T 6.0, 68G	50+ 0/0 0/0 0/0 0/0 0/0 0/0 1/3 33G, 3,3,3,3) heea111), 39- 106 1.7 1.7 1.4 1.8
Oilers Opponents SCORING Fritsch Campbell Barber Casper LG Caster TM Marcol LG Marcol TM Carpenter Caster Johnson T. Wilson Coleman Corker Renfro Thompson Oilers Opponents RUSHING Campbell Carpenter T. Wilson Coleman Renfro Casper LG Casper LG Casper TM Clark Barber Johnson Nielsen Stabler Oilers Opponents PASSING Stabler Campbell	25 63 TD RU 0 0 0 13 13 5 0 4 0 3 0 0 0 0 0 3 3 0 2 0 2 1 1 1 0 0 1 0 0 1 0 0 3 3 8 2 7 8	83 85 PA 0 0 0 5 4 4 3 0 0 0 0 3 2 2 1 1 0 0 15 16 No 15 16 1 2 2 2 1 1 1 2 2 1 1 1 1 5 573 444	83 34 RT P/ 0 26 0 0 0 0 0 1 1 18 0 1. 0 0 0 0 0 1 0 0 0 4 1 31, 3 26 Yds 1934 1934 1934 1935 10 0 -22 2635 1811 10 0 -22 293 1	105 66 AT //27 //10 //3 AVg 4/4 //34 //27 Avg 12.0 4.0 4.0 4.0 0.5 4.6 4.1 64.1 65.0	0 3 3 14 1/1 0/0 20/25 21/29 Lg 55t 46 155 27 12 6 6 6 3 3 1 4 4 0 0 0 55 58 Ya 3 3 3 3 3 3 3 3 5 5 5 5 6 6 6 6 6 6 6 6	295 251 S TP 0 83 0 78 0 30 0 24 0 18 0 12 0 12 0 6 0 6 0 6 0 4 0 295 0 251 TD 13 3 1 1 1 0 0 0 0 0 0 0 0 18 8 8 rds Y0 202 57	FIELD GOALS Fritsch Marcol LG Marcol TM Oilers Opponents Fritsch: (31G) (25 (21G, 33G, 49N) (3 (38N) (37G, 33G) () Marcol: () () () () () Opponents: (49N, 50G, 44G, 40N) (53 44G, 40N) (53 44G, 40N) (53 ACKS Stensrud 7.0, Bake 2.0, Bingham 1.0, FOilers 34.0, Oppor TACKLES (Solo-ABingham (112-100-Reinfeldt (61-48-10 94), Bethea (40-37-Kennard (26-40-66) Stemrick (33-15-48 son (6-13-19), Henn Oilers (702-620-13	1-1 (C)	19 2 //1 /1 /1 /1 /1 /1 /1 /1 /1 /1 /1 /1 /1	20-29 7/9 1/1 1/1 1/1 1/1 2/12 0 (27G, 0) (45G B) 0 (0/45G G, 20G G, 20G G, 25G) (60-38 3-68-14 (60-38 3-77), 1,9-55), 44), Tarby Harthy	30-39 7/8 0/1 0/0 7/8 5/7 29G) (() (29N 7/G) () (29N 7/G) () (29N 7/G) () (20G, 20G, 28G) 42N) (; 100	40-49 4/6 2/2 0/0 4/6 3/7) (41G, 46, 29G) (29G) (26G, 444 28G) (38G) (34-34-68 (32-23-5-9-24), T 2-6) 6 Ratiu 6 68 0 135 0 95	50+ 50+ 0/0 0/0 0/0 0/0 0/0 0/0 1/3 33G, 3, 3, 3, 3, 3, 3, 3, 3, 3, 3, 3, 3, 3,

	USUAL STARTING LINEUP
OFFEN	ISE
WR	Billy Johnson (84)
or TE	Dave Casper (87)
LT	Leon Gray (74)
LG	Bob Young
С	Carl Mauck
RG	Ed Fisher (60)
RT	Morris Towns (76)
TE	Mike Barber (86)
WR	Mike Renfro (82)
QB	Ken Stabler (12)
RB	Earl Campbell (34)
FB	Tim Wilson (45)
	(- /
DEFEN	ISE
LE	Andy Dorris (69)
NT	Ken Kennard (71)
RE	Elvin Bethea (65)
OLB	Ted Washington (59)
ILB	Art Stringer (56)
	Daryl Hunt (50)
ILB	Gregg Bingham (54)
OLB	Robert Brazile (52)
LCB	J.C. Wilson (33)
RCB	Greg Stemrick (27)
SS	Vernon Perry (32)
FS	Mike Reinfeldt (37)
	, ,
SPECI	ALISTS
K	Toni Fritsch (16)
Р	Cliff Parsley (18)
	, ,
Pro Bo	owl .
All-Pro	
GM/He	ad Coach: Bum Phillips
Asst. 0	Coaches: Ed Biles (def. coord.), Andy Bourgeois
(off. ba	cks), Joe Bugel (off. line), King Hill (WR/QB), Wade
Phillips	(DL), Bob Gambold (DB), John Paul Young (ST/LB)
•	

AMERICAN FOOT	TBALL C	ONFERE	NCE ST	ANDINGS
AFC EAST	w	L	Т	Pct
Buffalo	11	5	0	.688
New England	10	6	0	.625
Miami	8	8	0	.500
Baltimore	7	9	0	.438
N.Y. Jets	4	12	0	.250
AFC CENTRAL	W	L	Т	Pct
Cleveland	11	5	0	.688
* Houston	11	5	0	.688
Pittsburgh	9	7	0	.563
Cincinnati	6	10	0	.375
AFC WEST	W	L	Т	Pct
San Diego	11	5	0	.688
* Oakland	11	5	0	.688
Kansas City	8	8	0	.500
Denver	8	8	0	.500
Seattle	4	12	0	.250
NATIONAL FOOT	BALL C	ONFERE	NCE ST	ANDINGS
NFC EAST	w	L	Т	Pct
Philadelphia	12	4	0	.750
* Dallas	12	4	0	.750
Washington	6	10	0	.375
St. Louis	5	11	0	.313
N.Y. Giants	4	12	0	.250
NFC CENTRAL	W	L	Т	Pct
Minnesota	9	7	0	.563
Detroit	10	6	0	.625
Chicago	7	9	0	.438
Tampa Bay	5	10	1	.344
Green Bay	5	10	1	.344
NFC WEST	W	L	Т	Pct
Atlanta	12	4	0	.750
 Los Angeles 	11	5	0	.688
San Francisco	6	10	0	.375
New Orleans	1	15	0	.063

^{*} Wild Card for Playoffs

1979 SEASON (11-5 REGULAR SEASON, 2-1 PLAYOFFS) · 2ND PLACE AFC CENTRAL

DATE	OPPONENT	SCORE	W/L	ATT
Sep. 2	at Washington	29-27	W	54,582
Sep. 9	at Pittsburgh	7-38	L	49,792
Sep. 16	KANSAS CITY	20-6	W	45,684
Sep. 23	at Cincinnati	30-27*	W	45,615
Sep. 30	CLEVELAND	31-10	W	48,915
Oct. 7	ST. LOUIS	17-24	L	53,043
Oct. 14	at Baltimore	28-16	W	45,021
Oct. 21	at Seattle	14-34	L	60,705
Oct. 28	NY JETS	27-24*	W	45,825
Nov. 5	at Miami	9-6	W	70,273
Nov. 11	OAKLAND	31-17	W	48,614
Nov. 18	CINCINNATI	42-21	W	49,829
Nov. 22	at Dallas	30-24	W	63,897
Dec. 2	at Cleveland	7-14	L	69,112
Dec. 10	PITTSBURGH	20-17	W	55,293
Dec. 16	PHILADELPHIA	20-26	L	49,407
Dec. 23	DENVER	13-7	W	48,776
Dec. 29	at San Diego	17-14	W	51,192
Jan. 6	at Pittsburgh	13-27	L	50,475
* Overtime				

			TIT	ANS		OPP
Total First Down	ıs			268		304
Rushing				149		125
Passing				100		158
Penalty				19		21
3rd Down: M	ade/Att		107	7/253		97/226
3rd Down Po				42.3		42.9
4th Down: M	ade/Att					
4th Down Po	t.					
Possession Ava			3	0:42		29:18
Total Net Yards				4827		4990
Avg. Per Gar	me		3	301.7		311.9
Total Plays				1034		1038
Avg. Per Pla	V			4.7		4.8
Net Yards Rushi				2571		2225
Avg. Per Gar	me		1	60.7		139.1
Total Rushes	6			616		522
Net Yards Passi	ng			2256		2765
Avg. Per Gar	me		1	41.0		172.8
Sacked/Yard	s Lost		32	2/238		51/421
Gross Yards				2494		3186
Att./Comp.			386	6/195	4	65/242
Completion I	⊃ct.			50.5		52.0
Had Intercep	ted			21		34
Punts/Average			93	/40.6	7	3/41.0
Net Punting Avg	١.			/31.7	-	3/35.8
Penalties/Yards				/942	10	03/920
Fumbles/Ball Lo	st		3	31/11		29/16
Touchdowns				43		40
Rushing				24		19
Passing				17		18
Returns				2		3
BY PERIODS	1	2	3	4	ОТ	PTS
Oilers	58	144	81	73	6	362

DITERIODO					<u> </u>	,		1 10
Oilers		58	144	8	1 7	3 (6	362
Opponents		81	87	5	0 11	3 ()	331
SCORING	TD	RU	PA	RT	PAT	FG	S	TP
Campbell	19	19	0	0			0	114
Fritsch	0	0	0	0	41/43	21/25	0	104
Burrough	6	0	6	0			0	36
Carpenter	4	3	1	0			0	24
Barber	3	0	3	0			0	18
T. Wilson	3	2	1	0			0	18
Renfro	2	0	2	0			0	12
Baker	1	0	0	1			0	6
Caster	1	0	1	0			0	6
Coleman	1	0	1	0			0	6
Johnson	1	0	1	0			0	6
Merkens	1	0	1	0			0	6
J.C. Wilson	1	0	0	1			0	6
Oilers	43	24	17	2	41/43	21/25	0	362
Opponents	40	19	18	3	37/40	18/28	0	331

оррононио	 	•	•		
RUSHING	No	Yds	Avg	Lg	TD
Campbell	368	1697	4.6	61t	19
Carpenter	92	355	3.9	13	3
T. Wilson	84	319	3.8	19	2
Coleman	21	81	3.9	10	0
Clark	22	51	2.3	7	0
Caster	4	25	6.3	10	0
Pastorini	15	23	1.5	14	0
King	3	9	3.0	4	0
Nielsen	5	7	1.4	7	0
Barber	2	4	2.0	6	0
Oilers	616	2571	4.2	61t	24
Opponents	522	2225	4.3	40	19

RECEIVING	No	Yds	Avg	Lg	TD
Burrough	40	752	18.8	55t	6
T. Wilson	29	208	7.2	24t	1
Barber	27	377	14.0	37t	3
Caster	18	239	13.3	36	1
Renfro	16	323	20.2	49	2
Carpenter	16	116	7.3	22	1
Campbell	16	94	5.9	46	0
Coleman	12	114	9.5	17	1
Johnson	6	108	18.0	29	1
Clark	6	58	9.7	38	0
Rucker	4	40	10.0	16	0
Merkens	3	44	14.7	20	1
Ellender	1	15	15.0	15	0
Groth	1	6	6.0	6	0
Oilers	195	2494	12.8	55t	17
Opponents	242	3186	13.2	56t	18
INTERCEPTIONS	No	Yds	Avg	Lg	TD
Reinfeldt	12	205	17.1	39	0

Opponents	272	3100	10.2	301	10
INTERCEPTIONS	No	Yds	Avg	Lg	TD
Reinfeldt	12	205	17.1	39	0
J.C.Wilson	6	135	22.5	66	1
Bingham	3	78	26.0	54	0
Perry	3	33	11.0	24	0
Stemrick	2	50	25.0	50	0
Brazile	2	45	22.5	26	0
Alexander	2	27	13.5	19	0
Hartwig	2	24	12.0	24	0
Stringer	2	21	10.5	21	0
Oilers	34	618	18.2	66	1
Opponents	21	290	13.8	68	1

I OITTING	110	i uə	Avy	1401	- 10		-9	
Parsley	93	3777	40.6	31.7	5	14	59	0
Oilers	93	3777	40.6	31.7	5	14	59	0
Opponents	73	2992	41.0	35.8	8	19	57	0
PUNT RETUR	RNS	No	FC	Yds	Ava	1.0	a	TD

Ellender	31	2	203	6.5	36	0
Johnson	4	0	17	4.3	16	0
Merkes	2	5	6	3.0	6	0
Coleman	1	0	-5	-5.0	-5	0
Thompson	0	1	0	0.0	0	0
Oilers	38	8	221	5.8	36	0
Opponents	64	9	726	11.3	55t	1
KIOKOFF BETUB	110	NI.	V-I-	A	1.00	TD

KICKOFF RETURNS	No	Yds	Avg	Lg	TD
Ellender	24	514	21.4	35	0
Coleman	16	321	20.1	27	0
Hartwig	13	238	18.3	37	0
Johnson	4	37	9.3	12	0
Carpenter	2	34	17.0	17	0
T. Wilson	2	30	15.0	15	0
Merkens	2	22	11.0	13	0
Groth	1	21	21.0	21	0
King	1	17	17.0	17	0
Caster	1	0	0.0	0	0
Stemrick	1	0	0.0	0	0
Oilers	67	1234	18.4	37	0
Opponents	69	1310	19.0	58	0

FIELD GOALS	1-19	20-29	30-39	40-49	50+
Fritsch	0/0	7/7	5/6	7/10	2/2
Oilers	0/0	7/7	5/6	7/10	2/2
Opponents	0/0	2/3	8/12	5/9	3/4

Fritsch: (41G, 46G, 26G) () (28G, 23G) (33G, 47G, 29G) (28G) (51G) () () (31N, 47G, 35G) (46G, 48N, 48G, 39G) (51G) () (27G) (43B) (44N, 24G, 34G) (44G, 37G)

Opponents: (37G, 39G, 70N) (45G, 42N) (27N) (52G, 48N, 55G, 32N) (44G, 32) (24G) (35N, 34G) (48G, 30G) (31G) (32G, 51G) (32G) () (44G) (36N, 41N) (37G, 41N) (22G,41G)

SACKS

PUNTING

Baker 15.5, Dorris 9.5, Washington 8.0, Brazile 5.0, Kennard 4.5, Culp 3.0, Stensrud 2.0, Bingham 1.0

Oilers 51.0, Opponents 32.0

TACKLES (Solo-Assists-Total)
Bingham (100-103-203), Brazile (86-58-144), Perry (55-56-111),
Dorris (44-48-92), Stringer (59-32-91), Wilson (57-43,100), Reinfeld (50-38-88), Washington (66-21-87), Culp (54-24-78), Bethea (34-31-65), Hunt (26-36-62), Stemrick (40-16-56), Baker (32-22-54), Thompson (22-13-35), Kennard (19-15-34), Hartwig (8-3-11), Stensrud ((5-3-8), Currier (5-1-6) Oilers (762-560-1322)

PASSING	Att	Cmp	Pct	Yards	Yds/Att	TD	Int	Lg	Sk/Yds	Rating
Pastorini	324	163	50.3	2090	6.45	14	18	55t	29/212	62.1
G. Nielsen	61	32	52.5	404	6.62	3	3	41	3/26	69.3
Burrough	1	0	0.0	0	0.00	0	0	0	0/0	39.6
Oilers	386	195	50.5	2494	6.46	17	21	55t	32/238	63.1
Opponents	465	242	52.0	3186	6.85	18	34	56t	51/421	56.4

	USUAL STARTING LINEUP
OFFENSE	

Ken Burrough (00)
Leon Gray (74)
Conway Hayman (70)
Carl Mauck (55)
Ed Fisher (60)
Morris Towns (76)
Mike Barber (86)
Rich Caster (88)
Dan Pastorini (7)
Earl Campbell (34)
Tim Wilson (45)

DEFENSE

LE	Andy Dorris (69)
NT	Curley Culp (78)
RE	Elvin Bethea (65)
OLB	Ted Washington (59)
ILB	Gregg Bingham (54)
ILB	Art Stringer (56)
	Daryl Hunt (50)
OLB	Robert Brazile (52)
LCB	J.C. Wilson (33)
RCB	Greg Stemrick (27)
SS	Vernon Perry (32)

SPECIALISTS

Toni Fritsch (16) Cliff Parsley (18)

NFL MOST VALUABLE PLAYER

Mike Reinfeldt (37)

Earl Campbell

Pro Bowl All-Pro

AFC FACT

GM/Head Coach: Bum Phillips Asst. Coaches: Ed Biles (def. coord./LB), Andy Bourgeois (off. backs), Joe Bugel (off. line), King Hill (WR), Wade Phillips (DL), Bob Gambold (DB), John Paul Young (ST)

AMERICAN FOOTBALL CONFERENCE STANDINGS

10 9	6	0	.625
9			
	7	0	.563
8	8	0	.500
7	9	0	.438
5	11	0	.313
W	L	Т	Pct
12	4	0	.750
11	5	0	.688
9	7	0	.563
4	12	0	.250
W	L	T	Pct
12	4	0	.750
10	6	0	.625
9	7	0	.563
9	7	0	.563
7	9	0	.438
	8 7 5 W 112 11 9 4 W 112 110 9	8 8 7 9 5 11 L 12 4 11 5 9 7 4 12 W L 112 4 110 6 9 7	8 8 0 7 9 0 5 5 11 0 0 W L T 112 4 0 114 5 0 9 7 0 0 W L T 112 4 0 0 10 6 0 0 9 7 0 0 10 6 0 0 9 7 0 0 0 10 6 0 0 9 7 0 0

NATIONAL FOOTBALL CONFERENCE STANDINGS

NFC EAST	W	L	Т	Pct
Dallas	11	5	0	.688
* Philadelphia	11	5	0	.688
Washington	10	6	0	.625
N.Y. Giants	6	10	0	.375
St. Louis	5	11	0	.313
AFC CENTRAL	W	L	Т	Pct
Tampa Bay	10	6	0	.625
* Chicago	10	6	0	.625
Minnesota	7	9	0	.438
Green Bay	5	11	0	.313
Detroit	2	14	0	.125
AFC WEST	W	L	Т	Pct
Los Angeles	9	7	0	.563
New Orleans	8	8	0	.500
Atlanta	6	10	0	.375
San Francisco	2	14	0	.125

History Tennessee Titans 2021 Media Guide

1978 SEASON (10-6 REGULAR SEASON, 2-1 PLAYOFFS) · 2ND PLACE AFC CENTRAL

DATE	OPPONENT	SCORE	W/L	ATT
Sep. 3	at Atlanta	14-20	L	57,328
Sep. 10	at Kansas City	20-17	W	40,213
Sep. 17	SAN FRANCISCO	20-19	W	46,161
Sep. 24	LOS ANGELES	6-10	L	45,749
Oct. 1	at Cleveland	16-13	W	72,776
Oct. 8	at Oakland	17-21	L	52,550
Oct. 15	BUFFALO	17-10	W	47,727
Oct. 23	at Pittsburgh	24-17	W	48,021
Oct. 29	at Cinncinnati	13-28	L	50,532
Nov. 5	CLEVELAND	14-10	W	45,827
Nov. 12	at New England	26-23	W	60,356
Nov. 20	MIAMI	35-30	W	50,290
Nov. 26	CINCINNATI	17-10	W	43,245
Dec. 3	PITTSBURGH	3-13	L	54,261
Dec. 10	at New Orleans	17-12	W	63,169
Dec. 17	SAN DIEGO	24-45	L	49,554
Dec. 24	at Miami	17-9	W	70,036
Dec. 31	at New England	31-14	W	61,297
Jan. 7	at Pittsburgh	5-34	L	49,417
* Overtime				

			_		
T-4-I First Davis		TITAN			OPP
Total First Downs		27	-		292 120
Rushing		13	-		
Passing		11	-		144
Penalty		_	2		28
3rd Down: Made/Att		100/23	_		90/225
3rd Down Pct.		43.	1		40.0
4th Down: Made/Att					
4th Down Pct.					
Possession Avg.		29:4	-		30:16
Total Net Yards		481	-		4914
Avg. Per Game		300	-		307.1
Total Plays		99	-		1021
Avg. Per Play		4.	-		4.8
Net Yards Rushing		247	-		2072
Avg. Per Game		154	-		129.5
Total Rushes		60	-		556
Net Yards Passing		233	-		2842
Avg. Per Game		146.			177.6
Sacked/Yards Lost		17/13	-		37/283
Gross Yards		247	-		3125
Att./Comp.		373/20		4	28/240
Completion Pct.		53.	9		56.1
Had Intercepted		1	7		17
Punts/Average		92/38	-	8	31/42.7
Net Punting Avg.		92/31.	-	8	31/35.1
Penalties/Yards		102/83	3		99/940
Fumbles/Ball Lost		35/2	1		28/16
Touchdowns		3	5		34
Rushing		1	9		14
Passing		1	6		17
Returns			0		3
BY PERIODS 1	2	3	4	ОТ	PTS

BY PERIODS		_1_	2	- 2				PIS
Oilers		38	80	65	100) ()	283
Opponents		43	119	67	69) ()	298
SCORING	TD	RU	PA	RT	PAT	FG	S	TP
Campbell	13	13	0	0			0	78
Fritsch	0	0	0	0	31/32	14/18	0	73
Carpenter	5	5	0	0			0	30
Caster	5	0	5	0			0	30
Barber	3	0	3	0			0	18
Burrough	2	0	2	0			0	12
Coleman	2	1	1	0			0	12
Renfro	2	0	2	0			0	12
Woods	2	0	2	0			0	12
T. Wilson	1	0	1	0			0	6
Oilers	35	19	16	0	31/32	14/18	0	283
Opponents	34	14	17	3	33/34	19/32	2	298
RUSHING			No	Yds				TD
Campbell			302	1450				13
T. Wilson			126	431				0
Carpenter			82	348				5
Coleman			61	188				1
Caster			5	32				0
Barber			2	14	7.0) 13	3	0
Pastorini			18	11		3 11		0
Renfro			1	9				0
Woods			2	4				0
Duncan			1	(0
Burrough			3	-11				0
Oilers			603	2476	4.1	811	t	19

Opponents

RECEIVING	No	Yds	Avg	Lg	TD
Burrough	47	642	13.3	44	2
Barber	32	513	16.0	72t	3
Renfro	26	339	13.0	58t	2
Caster	20	316	15.8	47t	5
Coleman	19	246	12.9	33	1
Carpeter	17	150	8.8	37	0
T. Wilson	15	91	6.1	14	1
Campbell	12	48	4.0	20	0
Woods	6	96	16.0	80t	2
Rucker	2	38	19.0	22	0
Duncan	2	0	0.0	0	0
B. Johnson	1	10	10.0	10	0
Merkens	1	6	6.0	6	0
Sampson	1	-4	-4.0	-4	0
Oilers	201	2473	12.3	80t	16
Opponents	240	3125	13.0	58t	17
INTERCEPTIONS	No	Yds	Avg	Lg	TD
Alexandes	E	E4	40.0	20	0

INTERCEPTIONS		No	Yds	Avg	Lg	TD
Alexander		5	51	10.2	29	0
Stemrick		3	65	21.7	38	0
J.C.Wilson		2	10	5.0	10	0
Brazile		1	30	30.0	30	0
Stringer		1	20	20.0	20	0
Currier		1	8	8.0	8	0
Knoff		1	6	6.0	6	0
Whittington		1	6	6.0	6	0
Kiner		1	3	3.0	3	0
Reinfeldt		1	0	0.0	0	0
Oilers		17	199	11.7	38	0
Opponents		17	174	10.2	33	0
DUNTING No.	Vdo	Ava	Not	TD	In In	ь

PUNTING	No	Yds	Avg	Net	ТВ	In	Lg	В
Parsley	91	3539	38.9	31.5	6	20	59	1
Oilers	92	3539	38.5	31.5	6	20	59	1
Opponents	81	3462	42.7	35.1	10	19	65	0
PUNT RETUR	RNS	No	FC	Yds	Ava	L	a	TD

PUNT RETURNS	No	FC	Yds	Avg	Lg	TD
Coleman	16	1	142	8.9	32	0
Merkens	13	1	132	10.2	42	0
Woods	9	0	82	9.1	14	0
B. Johnson	8	0	60	7.5	20	0
Southard LG	2	0	-2	-1.0	0	0
Thompson	0	2	0		0	0
Oilers	46	4	416	9.0	42	0
Opponents	53	20	517	9.8	82t	1
KICKOFF RETUR	NS	No	Yds	Avg	Lg	TD

KICKOFF RETURNS	No	Yds	Avg	Lg	TD
Dirden	32	780	24.4	60	0
Poole	4	107	26.8	31	0
Davis	4	98	24.5	31	0
B. Johnson	4	73	18.3	22	0
Turner	4	69	17.3	23	0
Woods	3	59	19.7	24	0
Coleman	2	40	20.0	23	0
Duncan	2	38	19.0	21	0
Southard LG	2	47	23.5	26	0
T. Wilson	2	29	14.5	16	0
Carpenter	1	11	11.0	11	0
Oilers	58	1304	22.5	60	0
Opponents	61	1360	22.3	47	0

FIELD GOALS	1-19	20-29	30-39	40-49	50+
Fritsch	2/2	2/3	7/9	3/4	0/0
Oilers	2/2	2/3	7/9	3/4	0/0
Opponents	2/2	4/8	7/10	6/10	0/2

Fritsch: () (33G, 49G) (38G, 39N, 19G) (32G, 20G) (19G) (35G) (23N, 43G) (39G) () (30N) () () (38G) (37G, 43N) (22G) (43G) Opponents: (43N, 30G, 48G) (50N, 41G) (26G, 19G, 46N) (25G, 29B) (41G, 40G) () (33G) (31N, 30G) (45N) (52N, 40G) (32G, 34G, 37G, 38N, 25N) () (34G, 38N) (41G, 43N, 23G, 24N) (32N, 34G) (49C) (23N, 21G) (19G)

SACKS

records not available

Oilers 37.0, Opponents 17.0

TACKLES (Solo-Assists-Total)

records not available

PASSING	Att	Cmp	Pct	Yards	Yds/Att	TD	Int	Lg	Sk/Yds	Rating
Pastorini	368	199	54.1	2473	6.72	16	17	80t	15/123	70.4
G. Neilsen	4	2	50.0	0	0.00	0	0	0	2/12	56.3
Burrough	1	0	0.0	0	0.00	0	0	0	0/0	39.6
Oilers	373	201	53.9	2473	6.63	16	17	80t	17/135	69.9
Opponents	428	240	56.1	3125	7.30	17	17	58t	37/283	75.9

14

USUAL STARTING LINEUP

	OUGAL OTAIL
OFFEN	SE
WR	Ken Burrough (00)
LT	Greg Sampson (73)
LG	George Reihner (64)
	Conway Hayman (70)
С	Carl Mauck (55)
RG	Ed Fisher (60)
RT	Conway Hayman (70)
	Morris Towns (76)
TE	Mike Barber (86)
WR	Mike Renfro (82)
	Rich Caster (88)
QB	Dan Pastorini (7)
RB	Earl Campbell (34)
FB	Tim Wilson (45)

DEFENSE

LE	James Young (77)
NT	Curley Culp (78)
RE	Elvin Bethea (65)
OLB	Ted Washington (59)
ILB	Steve Kiner (57)
ILB	Gregg Bingham (54)
OLB	Robert Brazile (52)
OLB	Robert Brazile (52)
OLB LCB	Robert Brazile (52) Willie Alexander (19)
OLB LCB RCB	Robert Brazile (52) Willie Alexander (19) Greg Stemrick (27)

SPECIALISTS

Toni Fritsch (16) Cliff Parsley (18)

Pro Bowl All-Pro

GM/Head Coach: Bum Phillips

Asst. Coaches: Ken Shipp (off. coord.), Ed Biles (def. coord.), Andy Bourgeois (off. backs), Joe Bugel (off. line), King Hill (WR), Wade Phillips (DL), Bob Gambold (DB), John Paul Young (ST)

AMERICAN FOOTBALL CONFERENCE STANDINGS

AFC EAST	w	L	T	Pct
New England	11	5	0	.688
* Miami	11	5	0	.688
N.Y. Jets	8	8	0	.500
Buffalo	5	11	0	.313
Baltimore	5	11	0	.313
AFC CENTRAL	W	L	Т	Pct
Pittsburgh	14	2	0	.875
* Houston	10	6	0	.625
Cleveland	8	8	0	.500
Cincinnati	4	12	0	.250
AFC WEST	W	L	Т	Pct
Denver	10	6	0	.625
Oakland	9	7	0	.563
Seattle	9	7	0	.563
San Diego	9	7	0	.563
Kansas City	4	12	0	.250

NATIONAL FOOTBALL CONFERENCE STANDINGS

NFC EAST	W	L	Т	Pct
Dallas	12	4	0	.750
* Philadelphia	9	7	0	.563
Washington	8	8	0	.500
St. Louis	6	10	0	.375
N.Y. Giants	6	10	0	.375
NFC CENTRAL	W	L	Т	Pct
Minnesota	8	7	1	.531
Green Bay	8	7	1	.531
Detroit	7	9	0	.438
Chicago	7	9	0	.438
Tampa Bay	5	11	0	.313
NFC WEST	W	L	Т	Pct
Los Angeles	12	4	0	.750
* Atlanta	9	7	0	.563
New Orleans	7	9	0	.438

14

.125

San Francisco * Wild Card for Playoffs

1977 SEASON (8-6 REGULAR SEASON, O-O PLAYOFFS) · 2ND PLACE AFC CENTRAL

DATE Sep. 18	OPP NY J	ONEN	г		ORE 20-0	W/L W	20	ATT 9,488	Voigh Hadl	t		7 3	20 11	2.9 3.7	6 6t	0 1
Sep. 16 Sep. 25		een Ba	ıy		6-10	W		5,400	Burro	ugh		4	10	2.5	28	0
Oct. 2	at Mi		,		7-27	L		9,619	Giles			1	-10	-10.0	-10	0
Oct. 9		SBURG			7-10	W		9,226	Oiler			509	1989	3.9	77	15
Oct. 16 Oct. 23		/ELAN tsburgl			3-24 0-27	L L		7,888 3.517	Oppo	nents		522	1815	3.5	40	11
Oct. 30		ncinnat			0-27	Ĺ		3,194	RECI	EIVING		No	Yds	Avg	Lg	TD
Nov. 6	CHIC	AGO			47-0	W		7,226	Burro			43	816	19.0	85t	8
Nov. 13		kland			9-34	L		3,667	Carpe			23	156	6.8	27	0
Nov. 20 Nov. 27	at Se	attle SAS CI	TV		2-10 4-20	W		1,519 2,934	Coler	nan hnson		22 20	115 412	5.2 20.6	21 71t	1 3
Dec. 4	DEN'		IY		4-20 4-24	L		2,934 3,875	Wilso			20	107	5.4	7 II 17	0
Dec. 11		eveland	t		9-15	w		0,898	Giles			17	147	8.6	17	0
Dec. 18	CINC	INNAT	1	2	1-16	W	46	5,212	Foste	r		15	208	13.9	56	0
* Overtime									Harde			11	47	4.3	9	1
					TITANS			OPP	Barbe Garris			9 1	94 5	10.4 5.0	23 5	1 0
Total First D)owns				228			247	Oiler			181	2107	11.6	85t	14
Rushing					112			103		nents		192	2431	12.7	49t	12
Passing					91			124								
Penalty					25			20		RCEPTIO	NS	No	Yds	Avg	Lg	TD
3rd Dow 3rd Dow		de/Att			70/209 33.5		72	2/202 35.6	Reinf Alexa			5 3	78 111	15.6 37.0	30 95t	0 1
4th Dow		de/Att			33.5			33.0	Moor			3	56	18.7	34	0
4th Dow		40// 111							Brazi			3	40	13.3	16	0
Possession					29:41		3	30:19		ington		3	26	8.7	19	0
Total Net Ya					3864			3957	Bingh	iam		2	36	18.0	30	0
Avg. Per		е			276.0		2	282.6	Currie	er		2	0	0.0	0	0
Total Pla	•				879			933	Culp	ıor		1	25	25.0	25	0
Avg. Per Net Yards R		n			4.4 1989			4.2 1815	String Stem			1 1	20 18	20.0 18.0	20 18	0
Avg. Per					1989			1 815 129.6	Kiner			1	17	17.0	18	0
Total Ru		-			509			522	Kirk			1	2	2.0	2	0
Net Yards Pa	assin				1875			2142	Oiler	s		26	429	16.5	95t	1
Avg. Per					133.9			153.0	Oppo	nents		21	253	12.0	57	1
Sacked/		Lost			23/232			2/289	BUNG	TINO	N- V			TD		
Gross Ya Att./Com					2107 347/181			2431 9/192	Pun' Parsi		No Y 77 30	ds Av 30 39.			12 5	g B 5 2
Complet		:t			52.2		313	50.7	Oiler		79 30					5 2
Had Inte					21			26			77 31					0 1
Punts/Avera					79/38.4		77	/40.8								
Net Punting					79/31.8			/32.3		RETUR		FC	Yds	Avg	Lg	TD
Penalties/Ya					106/837			7/791		hnson	35	8	539	15.4	87t	2
Fumbles/Ba		t			30/17		3	39/28	Stem		1	0	0	0.0	0	0
Touchdown: Rushing					36 15			26 11	Oiler		36 46	8 7	539 340	15.0 7.4	87t 31	2
Passing					14			12	Oppo	nents	40	,	340	7.4	31	U
Returns					7			3	кіск	OFF RET	URNS	No	Yds	Avg	Lg	TD
										hnson		25	630	25.2	76t	1
BY PERIOD:	S	1	2		3 4			PTS	Ande			8	182	22.8	38	0
Oilers		37	111	6′)	299	Voigh			8	156	19.5	34	0
Opponents		58	70	28	8 71		3	230	Wilso			2 1	33 31	16.5 31.0	18 31	0
SCORING	TD	RU	PA	RT	PAT	FG	s	TP	String			1	15	15.0	15	0
Fritsch	0	0	0	0	19/20	12/16	0	55	,	ipson		1	9	9.0	9	0
Burrough	8	0	8	0	0		0	48	Oiler			46	1056	23.0	76t	1
B. Johnson	7	1	3	3			0	42	Oppo	nents		63	1331	21.1	43	0
Coleman	6	5	1	0	0/44	410	0	36				4 40	00.00	00.00	40.10	50 .
Dempsey Hardeman	0	0 2	0 1	0	8/11	4/6	0	20 18		O GOALS	1	1-19 1/1	20-29 5/6	30-39 5/6	40-49 1/2	50+ 0/1
Hardeman Wilson	3	3	1 0	0			0	18 18	Fritso Demp			1/1 0/0	3/3	5/6 1/2	1/2 0/1	0/1
Pastorini	2	2	0	0	0/1	0/0	0	12	Butle			0/0	0/1	0/0	0/1	0/0
Alexander	1	0	0	1	•	•	0	6	Oiler			1/1	8/10	6/8	1/5	0/1
Barber	1	0	1	0			0	6	Oppo	nents		0/0	9/9	3/5	3/6	1/2
Bingham	1	0	0	1			0	6								
Carpenter	1	1	0	0			0	6		ch: () (42N						
Hadl Moore	1 1	1 0	0	0 1			0	6 6		46G) (27						
Stemrick	1	0	0	1			0	6		osey: () () 26G)	0000	0000	10, 400,	210,3	, G) () () (()
Young	0	0	0	0			2	4		r: (27N, 4	1N, 41N	0000	0000	()()()	() ()	
Butler	0	0	0	0	2/3	0/3	0	2	Oppo	nents: ()	(34G) (5	2N, 41B	(27G) (3	80G) ()	23G, 39I	N,
Kennard	0	0	0	0			1	2	22G)	(44N) (42	G, 25G)	(51G) (3				
Oilers	36	15	14	7	29/36	16/25	3	299		40G) (28						
Opponents	26	11	12	3	24/26	16/22	1	230	040	/ e						
			No	Yds	s Avg	ı Lg	1	TD	SACI	ds not ava	ailable					
RUSHING			140	660				5		s 32.0, Op		23.0				
RUSHING Coleman			185					1	201	, ,	, p 2enite					
RUSHING Coleman Carpenter			185 144	652	2 4.5					(LES (Sol	In-Assist					
Coleman			144 99				כ	3				ts-Total)				
Coleman Carpenter Wilson Hardeman			144 99 42	652 343 162	3 3.5 2 3.9	5 16 9 18	3	2	recor	ds not ava		ts-Total)				
Coleman Carpenter Wilson Hardeman B. Johnson			144 99 42 6	652 343 162 102	3 3.5 2 3.9 2 17.0	5 16 0 18 0 61	3 t	2 1	recor			ts-Total)				
Coleman Carpenter Wilson Hardeman			144 99 42	652 343 162	3 3.5 2 3.9 2 17.0	5 16 0 18 0 61	3 t	2	recor			ts-Total)				
Coleman Carpenter Wilson Hardeman B. Johnson			144 99 42 6	652 343 162 102	3 3.5 2 3.9 2 17.0	5 16 0 18 0 61	3 t	2 1	recor			ts-Total)				
Coleman Carpenter Wilson Hardeman B. Johnson		Att	144 99 42 6 18	652 343 162 102	3 3.5 2 3.9 2 17.0	5 16 9 18 9 61 2 18	3 t	2 1 2	recond		ailable	ts-Total) nt	Lg !	Sk/Yds		ng
Coleman Carpenter Wilson Hardeman B. Johnson Pastorini		Att 319	144 99 42 6 18	652 343 162 102 39	3 3.5 2 3.9 2 17.0 9 2.2	5 16 9 18 9 61 ! 1!	3 t 5	2 1 2		ds not ava	ailable Ir		Lg !	Sk/Yds 20/198		ng 2.3
Coleman Carpenter Wilson Hardeman B. Johnson Pastorini PASSING Pastorini Hadl		319 24	144 99 42 6 18	652 343 162 102 39 Cmp 169 11	3 3.5 2 3.9 2 17.0 9 2.2 Pc 53.0 45.8	6 16 0 18 0 61 2 18 t Y	3 t 5 ards 1987 76	2 1 2 Yo	6.23 3.17	TD 13	ailable Ir 1	nt 8	Lg 9	20/198 2/26	62 13	2.3 3.9
Coleman Carpenter Wilson Hardeman B. Johnson Pastorini PASSING Pastorini Hadl Coleman		319 24 3	144 99 42 6 18	652 343 162 102 38 Cmp 169 11	3 3.5 2 3.9 2 17.0 9 2.2 Pc 53.0 45.8 33.3	5 16 0 18 0 61 2 18 t Y	3 t 5 ards 1987 76 44	2 1 2 Yo	6.23 3.17 14.67	TD 13 0 1	ailable Ir 1	nt 8 3 0	Lg 85t 18 0	20/198 2/26 0/0	62 13 12	2.3 3.9 1.5
Coleman Carpenter Wilson Hardeman B. Johnson Pastorini PASSING Pastorini Hadl Coleman Burrough		319 24 3 1	144 99 42 6 18	652 343 162 102 39 Cmp 169 11 1	3 3.5 2 3.9 2 17.0 9 2.2 Pc 53.0 45.8	5 16 0 18 0 61 2 18 t Y	ards 1987 76 44	2 1 2 Yo	6.23 3.17	TD 13 0 1 0	ailable Ir 1	8 3 0	Lg 85t 18 0	20/198 2/26 0/0 0/0	62 13 12 39	2.3 3.9
Coleman Carpenter Wilson Hardeman B. Johnson Pastorini PASSING Pastorini Hadl Coleman Burrough B. Johnson		319 24 3 1 0	144 99 42 6 18	652 343 162 102 38 Cmp 169 11 1 0 0	3 3.5 2 3.9 2 17.0 9 2.2 Pc 53.0 45.8 33.3	6 16 18 18 18 18 18 18 18 18 18 18 18 18 18	ards 1987 76 44 0	2 1 2 Yc	6.23 3.17 14.67 0.00	TD 13 0 1 0	ailable Ir 1	at 8 3 0 0	Lg 985t 18 0 0	20/198 2/26 0/0 0/0 1/8	62 13 121 39	2.3 3.9 1.5 9.6
Coleman Carpenter Wilson Hardeman B. Johnson Pastorini PASSING Pastorini Hadl Coleman Burrough		319 24 3 1	144 99 42 6 18	652 343 162 102 39 Cmp 169 11 1	3 3.5 2 3.9 2 17.0 9 2.2 Pc 53.0 45.8 33.3	6 16 18 18 18 18 18 18 18 18 18 18 18 18 18	ards 1987 76 44	2 1 2 Yc	6.23 3.17 14.67	TD 13 0 1 0	ailable Ir 1	8 3 0	Lg 85t 18 0	20/198 2/26 0/0 0/0	62 13 121 39 59	2.3 3.9 1.5

		USUAL STARTING LINEUP
ı	OFFEN	
ı	WR	Ken Burrough (00)
ı	LT	Greg Sampson (73)
ı	LG	George Reihner (64)
ı	С	Carl Mauck (55)
ı	RG	Elbert Drungo (75)
ı	RT	Kevin Hunt (72)
ı	TE	Mike Barber (86)
ı		Jimmie Giles (88)
ı	WR	Eddie Foster (89)
ı	QB	Dan Pastorini (7)
ı	RB	Ronnie Coleman (47)
ı	FB	Tim Wilson (45)
ı		Rob Carpenter (26)
l	DEFEN	NSE
ı	LE	James Young (77)
ı		Ken Kennard (71)
ı	NT	Curley Culp (78)
ı	RE	Elvin Bethea (65)
ı	OLB	Ted Washington (59)
ı	ILB	Steve Kiner (57)
ı	ILB	Gregg Bingham (54)
ı	OLB	Robert Brazile (52)
ı	LCB	Willie Alexander (19)
ı	RCB	Zeke Moore (22)
ı	SS	Bill Currier (20)
ı	FS	Mike Reinfeldt (37)
	SPECI	ALISTS
ı	K	Toni Fritsch (16)
ı	P	Cliff Parsley (18)
	ADDIT KR	IONAL PRO BOWL / ALL-PRO Billy Johnson (84)
J		
	Pro Bo All-Pro	
	Asst. (coord.)	ad Coach: Bum Phillips Coaches: Ken Shipp (off. coord.), Ed Biles (def. , Andy Bourgeois (off. backs), Joe Bugel (off. line), ill (WR), Richie Petitbon (DB), Wade Phillips (DL)

AMERICAN FOOT	BALL C	ONFERE	NCE ST	ANDINGS
AFC EAST	w	L	т	Pct
Baltimore	10	4	0	.714
Miami	10	4	0	.714
New England	9	5	0	.643
N.Y. Jets	3	11	0	.214
Buffalo	3	11	0	.214
AFC CENTRAL	w	Ë	Ť	Pct
Pittsburgh	9	5	0	.643
Houston	8	6	Ŏ	.571
Cincinnati	8	6	0	.571
Cleveland	6	8	0	.429
AFC WEST	w	Ĺ	Ť	Pct
Denver	12	2	0	.857
* Oakland	11	3	0	.786
San Diego	7	7	0	.500
Seattle	5	9	0	.357
Kansas City	2	12	0	.143
NFC EAST	w	L	т	Pct
Dallas	12	2	0	.857
Washington	9	5	0	.643
St. Louis	7	7	0	.500
Philadelphia	5	9	0	.357
N.Y. Giants	5	9	0	.357
NFC CENTRAL	w	ĭ	Ť	Pct
Minnesota	9	5	0	.643
* Chicago	9	5	0	.643
Detroit	6	8	0	.429
Green Bay	4	10	0	.286
Tampa Bay	2	12	0	.143
NFC WEST	w	Ĺ	Ť	Pct
Los Angeles	10	4	0	.714
Atlanta	7	7	0	.500
San Francisco	5	9	0	.357
New Orleans	3	11	0	.214
21104110	,	• •		
* Wild Card for Playo	offs			

1976 SEASON (5-9 REGULAR SEASON, O-O PLAYOFFS) - 4TH PLACE AFC CENTRAL

DATE	OPF	PONE	NT		scoi	RF	W/L		ATT	7	RECEIVING			No	Yds	Avg	Lo		TD
Sep. 12		1PA B				0-0	W	42	2,228		Burrough			51	932	18.3	69		7
Sep. 19		uffalo				3-3	W		,364		B. Johnson			47	495	10.5	40		4
Sep. 26 Oct. 3		KLANI lew Oi			13- 31-		L W		2,338 1,973		Coleman Willis			40 32	247 255	6.2 8.0	19 42		3 1
Oct. 3		VER	ilealis			7-3	W		7,928		Alston			19	174	9.2	29		1
Oct. 17		an Die	ego		27-		Ľ		,565		Sawyer			18	208	11.6	53		1
Oct. 24		CINN				27	L		,499		Hardeman			7	25	3.6	11		0
Nov. 1		altimo VELA			14-	·38 ·21	L L),020),828		Thomas Baker			4 3	15 32	3.8 10.7	14 14		0
Nov. 7 Nov. 14		incinn			7- 27-		L		3,020 3,243		Dawkins			3	32 21	7.0	14		0
Nov. 21		ittsbu			16-		Ĺ		,947		Taylor			2	15	7.5	8		0
Nov. 28		ANTA			20-		W		,838		Stemrick			1	10	10.0	10		0
Dec. 5		levela TSBU			10-		L L		3,025		Oilers			227 173	2429 2259	10.7 13.1	691		17 17
Dec. 11	PII	1 300	RGH		0-	21	L	44	1,743		Opponents			1/3	2259	13.1	811		17
Total Firet	Davis				Т	ITANS			OPP		INTERCEPTI	IONS		No	Yds	Avg	Lg		TD
Total First Rushir		S				199 71			226 117		Whittington Bingham			5 2	103 18	20.6 9.0	50 15		0
Passin						110			90		Moore			1	28	28.0	28		0
Penalt						18			19		Reinfeldt			1	19	19.0	19		0
3rd Do			tt		(65/210		77	7/220		Brazile			1	8	8.0	8		0
3rd Do 4th Do			++			31.0			35.0 2/2		Stemrick Oilers			1 11	0 176	0.0 16.0	50		0
4th Do								1	00.0		Opponents			19	197	10.4	39		0
Possessio						25:43			0:00										
Total Net Y						3570			3987		PUNTING	No	Yds	Avg			<u>In</u>	Lg	В
Avg. P Total P		ne				255.0 878		2	284.8 935		Pastorini Hoopes LG	70 49	2571 1849	36.7 37.7		4 7	12 8	74 57	0 2
Avg. P		,				4.1			4.3		Hoopes TM	7	221	31.6		0	0	38	1
Net Yards						1498			2072		Butler	11	370	33.6		0	0	39	0
Avg. P						107.0		1	48.0		Clark	10	335	33.5		0	0	47	0
Total F						416 2072			540 1915		Sawyer Oilers	1 100	32 3529	32.0 35.3		0 4	1 13	32 74	<u>0</u>
Net Yards Avg. P						148.0			36.8		Opponents	96	3717	38.7		8	13	78	1
Sacke					:	39/357)/344		оррононие	•	• • • • • • • • • • • • • • • • • • • •	••••	00	•			•
Gross						2429			2259		PUNT RETU	RNS	No	FC	Yds	Avg	Lg		TD
Att./Co) at			42	23/227		345	5/173		B. Johnson Coleman		38	9 2	403	10.6	46		0
Compl Had In						53.7 19			50.1 11		Whittington		7 3	0	91 10	13.0 3.3	69 ¹		1 0
Punts/Ave					10	0/35.3		96	/38.7		Moore		0	1	0	0.0			0
Net Puntin						0/27.9			/31.8		Oilers		48	12	504	10.5	691		1
Penalties/\ Fumbles/E		-4			,	99/776 25/14			7/963 33/17		Opponents		60	13	659	11.0	67	'	0
Touchdow		δί				25/14			31		KICKOFF RE	TUR	NS	No	Yds	Avg	Lg		TD
Rushir						6			13		B. Johnson			26	579	22.3	53		0
Passin						17			17		Taylor			15	302	20.1	32		0
Return	IS					2			1		A. Johnson Hardeman			8 7	150 171	18.8 24.4	25 40		0
BY PERIO	DS	1		2	3	4	ОТ		PTS		Baker TM			1	15	15.0	15		0
Oilers		22		57	54	89			222		Beirne			1	12	12.0	12		0
Opponents	s	35	7	79	64	95	0		273		Oilers			58	1229	21.2	53		0
SCORING	TO) RU	P/	١	RT	PAT	FG	s	TP		Opponents			53	1125	21.2	41		0
Butler	(24/24	16/27	0	72		FIELD GOAL	S		1-19	20-29	30-39	40-49)	50+
Burrough	7				0			0	42		Butler			1/1	4/4	7/10	3/8		1/4
Coleman B. Johnson	1 4			3 4	1 0			0	36 24		Oilers Opponents			1/1 1/1	4/4 7/8	7/10 6/9	3/8 3/9		1/4 1/2
Willis	3				0			0	18		Opponents			1/1	110	0/3	3/3	'	1/2
Alston	1	1 0		1	0			0	6		Butler: (33G								
Dawkins	1				0			0	6		(31G) (44N, 1						(36N)	(39G	i,
Hardeman Sawyer	1)	0			0	6 6		29G) (43G) (2 Opponents:						26G	136	
Whittington)	1			0	6		26G) (31G, 4								0G)
Oilers	25					24/24	16/27	0	222		(50G) (37G, 3								,
Opponents	s 31	I 13	17	7	1 2	9/31	18/29	2	273		SACKS								
RUSHING				lo	Yds	Avg	Lg		TD		records not a								
Coleman			17		684	4.0			2		Oilers 50.0, 0	Oppo	nents 3	9.0					
Willis Hardeman				18 32	542 114	3.7 3.6			2 1		TACKLES (S	olo-A	ssiste-	Total)					
Dawkins				31	61	2.0			1		records not a			iotaij					_
Pastorini				11	45	4.1	11		0										
Burrough				3	22	7.3			0										
Hadl Taylor				7 5	11 11	1.6 2.2			0										
Hoopes LG	;			2	10	5.0			0										
B. Johnson	1			6	6	1.0			0										
Baker TM				1	2	20			0										
Butler Oilers			41	1	1498	3.6			<u>0</u>										
Opponents	s		54		2072	3.8			13										
					_								_						
PASSING Pastorini		30		_	2mp 167	Pct 54.0		<u>irds</u> 795			Att TD .81 10		<u>Int</u> 10			3k/Yds 24/234		ating 68.6	
Hadl		11			60	53.1		634			.61 7	7	8		69t	15/123		60.9	
Coleman			1		0	0.0		0			.00 0		1		0	0/0		0.0	
Oilers Opponents	s	42 34			227 173	53.7 50.1		429 259			.74 17 .55 17		19 11		69t 81t	39/357 50/344		65.4 74.3	

	USUAL STARTING LINEUP
OFFEN	ISE
WR	Ken Burrough (00)
LT	Greg Sampson (73) Kevin Hunt (72)
LG	Conway Hayman (70)
C	Carl Mauck (55)
RG	Ed Fisher (60)
RT	Elbert Drungo (75)
TE	Mack Alston (82)
WR	Billy Johnson (84)
QB	Dan Pastorini (7) John Hadl (21)
RB	Ronnie Coleman (47)
FB	Fred Willis (44)
. –	, ,
DEFEN LE	Tody Smith (85)
LL	Al Burton (68)
NT	Curley Culp (78)
RE	Elvin Bethea (65)
OLB	Ted Washington (59)
ILB	Steve Kiner (57)
ILB	Gregg Bingham (54)
OLB	Robert Brazile (52)
LCB RCB	Willie Alexander (19) Zeke Moore (22)
SS	Mike Reinfeldt (37)
FS	C.L. Whittington (38)
K	ALISTS Skip Butler (2)
P	Dan Pastorini (7)
'	Dan'i astonii (1)
Pro Bo	wl
Asst. C coord.) Richie I	ad Coach: Bum Phillips Coaches: King Hill (off. coord /QB), Ed Biles (def. , Andy Bourgeois (off. backs), Ken McCullough (OL), Petitbon (DB), Wade Phillips (LB), Fran Polsfoot George Rice (DL), Walt Schlinkman (ST)

	BALLC	ONFERE	NCE ST	ANDINGS
AFC EAST	w	L	Т	Pct
Baltimore	11	3	0	.786
 New England 	11	3	0	.786
Miami	6	8	0	.429
N.Y. Jets	3	11	0	.214
Buffalo	2	12	0	.143
AFC CENTRAL	W	L	Т	Pct
Pittsburgh	10	4	0	.714
Cincinnati	10	4	0	.714
Cleveland	9	5	0	.643
Houston	5	9	0	.357
AFC WEST	W	L	Т	Pct
Oakland	13	1	0	.929
Denver	9	5	0	.643
San Diego	6	8	0	.429
Kansas City	5	9	0	.357
Tampa Bay	0	14	0	.000
NATIONAL FOOT	BALL C	ONFERE	NCE ST	ANDINGS
NFC EAST	w	L	Т	Pct
Dallas	11	3	0	.786
* Washington	10	4	0	.714
St. Louis	10	4	0	.714
Philadelphia	4	10	0	.286
N.Y. Giants	3	11	0	.214
NFC CENTRAL	W	L	Т	Pct
Minnesota	11	2	1	.821
Chicago	7	7	0	.500
Detroit	6	8	0	.429
Green Bay	5	9	0	.357
NFC WEST	W	L	Т	Pct
Los Angeles	10	3	1	.750
San Francisco	8	6	0	.571
Atlanta	4	10	0	.286
	4	10	0	.286
New Orleans	4	10	U	.200

History Tennessee Titans 2021 Media Guide

1975 SEASON (10-4 REGULAR SEASON, 0-0 PLAYOFFS) - 3RD PLACE AFC CENTRAL

				115	75	25	AS	U	N (10-
DATE	OPPO	ONEN	г	SC	ORE	W/	L		ATT	I F
	at Ne	w Eng	land		7-0	V	V	51	1,934	Ē
Sep. 28	SAN	DIEGO)	3	3-17	V	V		3,765	J
	CINC	INNAT	1		9-21		L	42	2,412	V
		eveland			0-10	V		46	3,531	P
		HINGT	ON		3-10		V		9,566	(
	DETF				24-8		V		3,904	5
		nsas C			7-13		V		2,989	H
		tsburgl	1		7-24		L		9,460	E
	MIAN				0-19		V		3,892	H
		SBURG			9-32		L		9,947	E
		ncinnat			9-23		L		5,128	F
		n Fran	cisco		7-13		V		1,015	F
		kland	_		7-26		V),719	l F
Dec. 21	CLEV	/ELAN	D	2	1-10	V	V	43	3,770	9
					TITAN	ıs			OPP	(
Total First Do	owns					34			264	l II
Rushing					12	21			104	Ī
Passing					(90			137	F
Penalty					2	23			23	E
3rd Dowr	n: Mad	de/Att			72/20	03		78	3/205	1
3rd Dowr					35				38.0	١ ٧
4th Dowr		de/Att								
4th Dowr										ŀ
Possession A					34:	17		2	21:26	١
Total Net Yar					393				4137	1
Avg. Per		е			281				295.5	0
Total Pla						00		_	952	
Avg. Per						.4			4.3	-
Net Yards Ru		q			200				1680	Ē
Avg. Per					147				120.0	E
Total Rus						26			498	1
Net Yards Pa		1			180				2457	(
Avg. Per					133				175.5	
Sacked/\					27/23				5/343	- 1
Gross Ya					209				2800	-
Att./Com					347/16				9/235	(
Completi		:t			47				57.5	
Had Inter						17			24	(
Punts/Average					74/39			73	/41.0	(
Net Punting					74/32				/30.5	
Penalties/Ya					100/84	49		90)/871	1
Fumbles/Bal	I Los	t			28/	17		3	38/19	
Touchdowns					:	34			27	(
Rushing						14			13	(
Passing						14			14	F
Returns						6			0	1
BY PERIODS		1	2	:		4	ОТ		PTS	1
Oilers	,	49	84	8		79	0		293	7
Opponents		37	100	2	5	64	0		226	
SCORING	TD	RU	PA	RT	PAT		G	s	TP	I E
Butler	0	0	0	0	31/34		/30	0	85	1
Burrough	8	0	8	0	5 1704	. 10		0	48	
Coleman	5	5	0	0				0	30	Ι,
Coleman Hardeman	5	5 5	0	0				0	30	1
Johnson	5	0	1	4				0	30	1
Alston	4	0	4	0				0	24	(
Willis	2	2	0	0				0	12	
Rodgers	1	1	0	0				1	8	;
Culp	1	0	0	1				0	6	4
Germany	1	0	0	1				0	6	1.
Pastorini	1	1	0	0				0	6	3
Sawyer	1	0	1	0				0	6	. !
Bethea	0	0	0	0			10.7	1	2	(
Oilers	34	14	14	6	31/34		/30	2	293	Ι.
Opponents	27	13	14	0	21/27	13	/23	2	226	1
RUSHING		_	No	Yds	<u> </u>	vg	Lg		TD	Ι'
Coleman			175	790		4.5	46t		5	
Hardeman			166	648		3.9	39		5	
Willis			118	420		3.6	23		2	
Pastorini			23	97		4.2	19		1	
Rodgers			18	55		3.1	8		1	
Holmes			19	42		2.2	11		Ó	
Johnson			5	17		3.4	19		0	
Dickey			1			3.0	3		0	
Edwards			1	-4		4.0	-4		0	
Oilers			526	2068		3.9	46t		14	
Opponents			498	1680		3.9 3.4	36		13	
									. •	1
PASSING		Att		Стр		Pct	Ya	rds	Y	ds/A
Destari:::		0.40		400	-	7 7		0.50		

			UN,		PLAY	16.131	- 5161
DE0511110							
RECEIVING			No	Yds	Avg	Lg	<u>TD</u>
Burrough			53	1063	20.1	77t	8
Johnson			37	393	10.6	30	1
Willis			20	104	5.2	20	0
Alston			18	165	9.2	26	4
Coleman			18	129	7.2	24	0
Sawyer			7	144	20.6	51	1
Hardeman			5	10	2.0	9	0
Edwards			2	22	11.0	18	0
Hawkins			1	32	32.0	32	0
Beirne			1	15	15.0	15	0
Frazier			1	9	9.0	9	0
Parks			1	8	8.0	8	0
Holmes			1	5	5.0	5	0
Oilers			165	2099	12.7	77t	14
Opponents			235	2800	11.9	64	14
INTERCEPTIO	ONS		No	Yds	Avg	Lg	TD
Moore			5	137	27.4	74	0
Atkins			4	133	33.3	70	0
Bingham			4	57	14.3	26	0
Alexander			3	41	13.7	32	Ō
Washington			3	30	10.0	23	0
Germany			2	15	7.5	15	Ö
Kiner			2	7	3.5	7	0
Wittington			1	5	5.0	5	0
Oilers			24	425	17.7	74	 0
Opponents			17	186	10.9	47	0
							_
PUNTING	No	Yds	Avg			In Lo	
Pastorini	62	2447	39.5			0 68	
Beverly TM	12	459	38.3			0 45	
Oilers	74	2906	39.3			0 68	
Opponents	73	2990	41.0	30.5	5 7	0 62	2 1
PUNT RETUR	NS	No	FC	Yds	Avg	Lg	TD
Johnson		40	1	612	15.3	83t	3
				8			
Corney		2			4 0	5	
Cotney Coleman		2	1		4.0 0.0	5 0	0
Coleman		1	0	0	0.0	0	0
Coleman Oilers							0
Coleman Oilers Opponents		43 47	0 2 6	620 356	0.0 14.4 7.6	0 83t 52	0 0 3 0
Coleman Oilers Opponents KICKOFF RET	ΓURN	43 47	0 2 6 No	0 620 356 Yds	0.0 14.4 7.6 Avg	0 83t 52 Lg	0 0 3 0
Coleman Oilers Opponents KICKOFF RET Johnson	ΓURN	43 47	0 2 6 No 33	0 620 356 Yds 798	0.0 14.4 7.6 Avg 24.2	0 83t 52 Lg 81t	0 0 3 0 TD
Coleman Oilers Opponents KICKOFF RET	ΓURN	43 47	0 2 6 No 33 10	0 620 356 Yds 798 189	0.0 14.4 7.6 Avg 24.2 18.9	0 83t 52 Lg	0 0 3 0 TD 1 0
Coleman Oilers Opponents KICKOFF RET Johnson	ΓURN	43 47	0 2 6 No 33 10 8	0 620 356 Yds 798 189 149	0.0 14.4 7.6 Avg 24.2 18.9 18.6	0 83t 52 Lg 81t 28 27	0 0 3 0 TD 1 0
Coleman Oilers Opponents KICKOFF RET Johnson Cotney	ΓURN	43 47	0 2 6 No 33 10	0 620 356 Yds 798 189	0.0 14.4 7.6 Avg 24.2 18.9	0 83t 52 Lg 81t 28	0 0 3 0 TD 1 0
Coleman Oilers Opponents KICKOFF RET Johnson Cotney Coleman	TURN	43 47	0 2 6 No 33 10 8	0 620 356 Yds 798 189 149	0.0 14.4 7.6 Avg 24.2 18.9 18.6	0 83t 52 Lg 81t 28 27	0 0 3 0 TD 1 0
Coleman Oilers Opponents KICKOFF RET Johnson Cotney Coleman Rodgers	ΓURN	43 47	0 2 6 No 33 10 8 1	0 620 356 Yds 798 189 149 13	0.0 14.4 7.6 Avg 24.2 18.9 18.6 13.0	0 83t 52 Lg 81t 28 27 13	0 0 3 0 TD 1 0 0
Coleman Oilers Opponents KICKOFF RET Johnson Cotney Coleman Rodgers Thompson	ΓURN	43 47	0 2 6 No 33 10 8 1	0 620 356 Yds 798 189 149 13 -5	0.0 14.4 7.6 Avg 24.2 18.9 18.6 13.0 -5.0	0 83t 52 Lg 81t 28 27 13 -5	0 0 3 0 TD 1 0 0 0
Coleman Oilers Opponents KICKOFF RET Johnson Cotney Coleman Rodgers Thompson Whittington	ΓURN	43 47	0 2 6 No 33 10 8 1 1	0 620 356 798 189 149 13 -5 0	0.0 14.4 7.6 Avg 24.2 18.9 18.6 13.0 -5.0 0.0	0 83t 52 Lg 81t 28 27 13 -5 0	0 0 3 0 TD 1 0 0 0 0
Coleman Oilers Opponents KICKOFF RET Johnson Cotney Coleman Rodgers Thompson Whittington Oilers Opponents		1 43 47	0 2 6 No 33 10 8 1 1 1 54 61	0 620 356 798 189 149 13 -5 0 1144 1355	0.0 14.4 7.6 24.2 18.9 18.6 13.0 -5.0 0.0	0 83t 52 Lg 81t 28 27 13 -5 0 81t 52	0 0 3 0 1 0 0 0 0 0 0
Coleman Oilers Opponents KICKOFF RET Johnson Cotney Coleman Rodgers Thompson Whittington Oilers Opponents FIELD GOALS		1 43 47	0 2 6 33 10 8 1 1 1 54 61	0 620 356 798 189 149 13 -5 0 1144 1355	0.0 14.4 7.6 24.2 18.9 18.6 13.0 -5.0 0.0 21.2 22.2	0 83t 52 81t 28 27 13 -5 0 81t 52	0 0 3 0 TD 1 0 0 0 0 0 0 0
Coleman Oilers Opponents KICKOFF RET Johnson Cotney Coleman Rodgers Thompson Whittington Oilers Opponents FIELD GOALS Butler		1 43 47	0 2 6 33 10 8 1 1 1 54 61	0 620 356 798 189 149 13 -5 0 1144 1355	0.0 14.4 7.6 24.2 18.9 18.6 13.0 -5.0 0.0 21.2 22.2 30-39 4/8	0 83t 52 81t 28 27 13 -5 0 81t 52 40-49	0 0 3 0 1 0 0 0 0 0 0 0 0 0 0
Coleman Oilers Opponents KICKOFF RET Johnson Cotney Coleman Rodgers Thompson Whittington Oilers Opponents FIELD GOALS Butler Oilers		1 43 47	0 2 6 No 33 10 8 1 1 1 54 61 1-19 0/0 0/0	0 620 356 798 189 149 13 -5 0 1144 1355 20-29 8/9	0.0 14.4 7.6 24.2 18.9 18.6 13.0 -5.0 0.0 21.2 22.2 30-39 4/8	0 83t 52 81t 28 27 13 -5 0 81t 52 40-49 6/12 6/12	0 0 3 0 TD 1 0 0 0 0 0 0 0 0 0 0 0 0
Coleman Oilers Opponents KICKOFF RET Johnson Cotney Coleman Rodgers Thompson Whittington Oilers Opponents FIELD GOALS Butler Oilers Opponents	6	1 43 47 IS	0 2 6 33 10 8 1 1 1 54 61 1-19 0/0 0/0	0 620 356 798 189 149 13 -5 0 1144 1355 20-29 8/9 2/3	0.0 14.4 7.6 24.2 18.9 18.6 13.0 -5.0 0.0 21.2 22.2 30-39 4/8 8/10	0 83t 52 Lg 81t 28 27 13 -5 0 81t 52 40-49 6/12 3/6	0 0 3 0 TD 1 0 0 0 0 0 0 0 0 0 0 0 0 0 0 0
Coleman Oilers Opponents KICKOFF RET Johnson Cotney Coleman Rodgers Thompson Whittington Oilers Opponents FIELD GOALS Butler Oilers Opponents Butler: (36N)	(29G,	1 43 47 IS	0 2 6 8 10 8 1 1 54 61 1-19 0/0 0/0 0/0	0 620 356 Yds 798 189 149 13 -5 0 1144 1355 20-29 8/9 2/3 G) (370	0.0 14.4 7.6 24.2 18.9 18.6 13.0 -5.0 0.0 21.2 22.2 30-39 4/8 8/10	0 83t 52 81t 28 27 13 -5 0 81t 52 40-49 6/12 3/6	0 0 3 0 1 0 0 0 0 0 0 0 0 0 0 0 0 0 0 0
Coleman Oilers Opponents KICKOFF RET Johnson Cotney Coleman Rodgers Thompson Whittington Oilers Opponents Butler Oilers Opponents Butler: (36N) 25G, 21G, 50N	(29G,	1 43 47 48 47 48 47 48 47	0 2 6 8 1 1 54 61 1-19 0/0 0/0 0/0 88, 38 3, 37 N	0 620 356 798 189 149 13 -5 0 1144 1355 20-29 8/9 2/3 G) (370 (43N,	0.0 14.4 7.6 24.2 18.9 18.6 13.0 -5.0 0.0 21.2 22.2 30-39 4/8 8/10 G) (43N,	0 83t 52 81t 28 27 13 -5 0 81t 52 40-49 6/12 3/6 46G, 33C N) (48N, 4	0 0 3 0 1 0 0 0 0 0 0 0 0 0 0 0 0 0 0 0
Coleman Oilers Opponents KICKOFF RET Johnson Cotney Coleman Rodgers Thompson Whittington Oilers Opponents Butler Oilers Opponents Butler: (36N) 25G, 21G, 50N (43G, 25G) (44	(29G, N) (39	1 43 47 IS	0 2 6 No 33 10 8 1 1 1 54 61 1-19 0/0 0/0 0/0 0/0 8 8, 37N;	0 620 356 798 189 149 13 -5 0 1144 1355 20-29 8/9 2/3 G) (370 (43N, G, 30B,	0.0 14.4 7.6 24.2 18.9 18.6 13.0 -5.0 0.0 21.2 22.2 22.2 30-39 4/8 8/10 G) (43N, 44G, 46 30G) (2	0 83t 52 81t 28 27 13 -5 0 81t 52 40-49 6/12 6/12 3/6 46G, 33C N) (48N, 43G, 47G)	0 0 3 0 1 0 0 0 0 0 0 0 0 0 0 0 0 0 0 0
Coleman Oilers Opponents KICKOFF RET Johnson Cotney Coleman Rodgers Thompson Whittington Oilers Opponents Butler Oilers Opponents Butler: (36N) 25G, 21G, 50N (43G, 25G) (44	(29G, N) (39	1 43 47 IS	0 2 6 No 33 10 8 1 1 1 54 61 1-19 0/0 0/0 0/0 0/0 8 8, 37N;	0 620 356 798 189 149 13 -5 0 1144 1355 20-29 8/9 2/3 G) (370 (43N, G, 30B,	0.0 14.4 7.6 24.2 18.9 18.6 13.0 -5.0 0.0 21.2 22.2 22.2 30-39 4/8 8/10 G) (43N, 44G, 46 30G) (2	0 83t 52 81t 28 27 13 -5 0 81t 52 40-49 6/12 6/12 3/6 46G, 33C N) (48N, 43G, 47G)	0 0 3 0 1 0 0 0 0 0 0 0 0 0 0 0 0 0 0 0
Coleman Oilers Opponents KICKOFF RET Johnson Cotney Coleman Rodgers Thompson Whittington Oilers Opponents Butler Oilers Opponents Butler: (36N) 25G, 21G, 50N	(29G, (39G, 4N, 244N,	1 43 47 48 47 49 49 49 49 49 49 49 49 49 49 49 49 49	0 2 6 6 No 33 10 8 1 1 1 54 61 1-19 0/0 0/0 0/0 0/0 18N, 38 3, 37N (G) (27 33N, 29	0 620 356 798 189 13 -5 0 1144 1355 20-29 8/9 2/3 G) (370 (43N, G, 30B, G) () (3	0.0 14.4 7.6 24.2 18.9 18.6 13.0 -5.0 21.2 22.2 30-39 4/8 4/8 8/10 3) (43N, 44G, 46 30G) (29G) (32)	0 83t 52 81t 28 27 13 -5 0 81t 52 40-49 6/12 3/6 46G, 33G, 47G) 33G, 47G) G, 47N) (38N, 4	0 0 3 0 1 0 0 0 0 0 0 0 0 0 0 0 0 0 0 0
Coleman Oilers Opponents KICKOFF RET Johnson Cotney Coleman Rodgers Thompson Whittington Oilers Opponents FIELD GOALS Butler Oilers Opponents Butler: (36N) 25G, 21G, 50N (43G, 25G) (44 Opponents: (4	(29G, () (39 4N, 2 44N, 4	1 43 47 IS , 24N, 4 NN) (420 7G) (224 4GN) (5 FG) (220	0 2 6 No 33 10 8 1 1 1 54 61 1 1-19 0/0 0/0 0/0 0/0 88, 3, 37N 7G3 (N, 29	0 620 356 798 189 13 -5 0 1144 1355 20-29 8/9 2/3 G) (370 (43N, G, 30B, G) () (3	0.0 14.4 7.6 24.2 18.9 18.6 13.0 -5.0 21.2 22.2 30-39 4/8 4/8 8/10 3) (43N, 44G, 46 30G) (29G) (32)	0 83t 52 81t 28 27 13 -5 0 81t 52 40-49 6/12 3/6 46G, 33G, 47G) 33G, 47G) G, 47N) (38N, 4	0 0 3 0 1 1 0 0 0 0 0 0 0 1 0/1 0/1 0/4 0/4 0/4 0/4 0/4 0/4 0/4 0/4 0/4 0/4

ACKS

cords not available

lers 45.0, Opponents 27.0

ACKLES (Solo-Assists-Total) cords not available

PASSING	Att	Cmp	Pct	Yards	Yds/Att	TD	Int	Lg	Sk/Yds	Rating
Pastorini	342	163	47.7	2053	6.00	14	16	77t	24/210	61.0
Dickey	4	2	50.0	46	11.50	0	1	28	3/20	52.1
Coleman	1	0	0.0	0	0.00	0	0	0	0/0	39.6
Oilers	347	165	47.6	2099	6.05	14	17	77t	27/230	59.9
Opponents	409	235	57.5	2800	6.85	14	24	64	45/343	65.4

USUAL STARTING LINEUP

OFFENSE Ken Burrough (00) WR Greg Sampson (73) Ron Saul (64)

C RG Carl Mauck (55) Ed Fisher (60) RT Elbert Drungo (75) Mack Alston (82) Billy Johnson (84) Dan Pastorini (7) ΤE WR QB Ronnie Coleman (47)

Don Hardeman (30)

DEFENSE

LT

FΒ

Tody Smith (85) NT RE Curley Culp (78) Elvin Bethea (65) OLB Ted Washington (59) ILB Steve Kiner (57) Gregg Bingham (54) Robert Brazile (52) ILB OLB Willie Alexander (19) RCB Zeke Moore (22) Willie Germany (29) Bob Atkins (48) SS FS C.L.Whittington (38)

SPECIALISTS

Skip Butler (2) Dan Pastorini (7)

Pro Bowl All-Pro

GM/Head Coach: Bum Phillips
Asst. Coaches: King Hill (off. coord./QB), Ed Biles (def. coord.), Sam Boghosian (OL), Andy Bourgeois (off. backs), Larry Peccatiello (LB), Richie Petitbon (DB), Fran Polsfoot (WR), George Rice (DL), Joe Woolley (ST)

AMERICAN FOO	TBALL C	ONFERE	NCE ST	ANDINGS
AFC EAST	w	L	Т	Pct
Baltimore	10	4	0	.714
Miami	10	4	0	.714
Buffalo	8	6	0	.571
New England	3	11	0	.214
N.Y. Jets	3	11	0	.214
AFC CENTRAL	W	L	Т	Pct
Pittsburgh	12	2	0	.857
* Cincinnati	11	3	0	.786
Houston	10	4	0	.714
Cleveland	3	11	0	.214
AFC WEST	W	L	Т	Pct
Oakland	11	3	0	.786
Denver	6	8	0	.429
Kansas City	5	9	0	.357
San Diego	2	12	0	.143
NATIONAL FOOT	BALL C	ONFERE	NCE ST	ANDINGS

NFC EAST Pct St. Louis 0 .786 11 Dallas 10 0 .714 Washington 6 .571

0 N.Y. Giants 357 5 9 Philadelphia 0 .286 10 NFC CENTRAL w Pct 12 7 Minnesota 2 7 0 .857 Detroit 0 .500 Chicago 10 .286 Green Bay 4 **W** 10 0 **T** .286 NFC WEST **L** Pct Los Angeles 0 .857 12 San Francisco 0 .357 Atlanta New Orleans 10 0 .286

History Tennessee Titans 2021 Media Guide

1074 SEXSON (2 REGULAR SEASON, O-O PLAYOFFS) • 2ND PLACE AFC CENTRAL (TIED)

			I	974	I SI	AS	ON	(7-7
DATE (OPPO	ONEN.	г	sc	ORE	W/L		ATT
		DIEGO		2	1-14	W		25,317
		eveland			7-20 7-17	L		55,242
		SBUR			7-17	Ĺ		28,538 30,049
		nesot		1	0-51	Ĺ		48,006
		OUIS			7-31	L		26,371
		cinnat	i		4-21	W		55,434
	at NY at Bu	Jets			7-22 21-9	W		47,218 79,144
		INNAT	1		20-3	W		14,054
	DALL				0-10	Ľ		19,775
Dec. 1	at Pit	tsburgl	h	1	3-10	W		41,195
	t De		_		4-37	L		46,942
Dec. 15 (JLEV	/ELAN	D	2	8-24	W	3	33,299
Total First Do	wne				TITAN 20			OPP 268
Rushing	WIII					6		124
Passing					10	13		129
Penalty						21		15
3rd Down 3rd Down		de/Att			44/14 29		;	52/151 34.4
4th Down		de/Att			1/			1/2
4th Down					100			50.0
Possession A					36:2			23:34
Total Net Yard		_			333			4425
Avg. Per (Total Play		В			238. 81			316.1 919
Avg. Per l					4.			4.8
Net Yards Rus		g			136	1		2050
Avg. Per 0		е			97.			146.4
Total Rusl Net Yards Pas					42 197			474 2375
Avg. Per (•	•			141.			169.6
Sacked/Y					33/29		2	40/349
Gross Yar	ds				227	'5		2724
Att./Comp					363/20		40	05/231
Completic Had Interd					55.	.9 9		57.0 21
Punts/Averag		:u			79/39		7	0/39.1
Net Punting A					79/32			0/30.0
Penalties/Yar					90/74		9	94/872
Fumbles/Ball	Los	t			26/1			26/15
Touchdowns Rushing						6		34 15
Passing						2		19
Returns						2		0
BY PERIODS		1	2	:	3	4	ОТ	PTS
Oilers Opponents		72 66	37 81	6: 5:		65 80	0	236 282
SCORING Butler	TD 0	RU 0	PA 0	RT 0	29/29	FG 9/19	S 0	
Amudson	5	4	1	0			0	
Rodgers	5	5	0	0			0	
Willis Alston	4	3	1 3	0			0	
B. Johnson	3	1	2	0			0	
Burrough	2	0	2	0			0	
V. Washington		2	0	0			0	
Bethea	1	0	0	1			0	
Coleman	1	1 0	0 1	0			0	
Montgomery Moore	1	0	0	1			0	
Parks	1	0	1	0			0	
Queen	1	0	1	0			0	6
Oilers Opponents	30 34	16 15	12 19	2	29/29 30/34	9/19 16/2		
	J-7					10/2		
RUSHING Rodgers			No 122	Yd:		vg 3.4	Lg 20t	TD 5
V. Washington			74	28		3.8	23	2
Willis			74	23		3.2	18	3
Coleman			52	19		3.7	37	1
Amudson			59	13		2.3	11 47t	4
B. Johnson Dickey			5 3	8:		6.4 2.3	47t 7	1 0
Queen			2			3.5	4	0
Gresham			3			2.0	3	0
Beverly			1		4 4	1.0	4	0
Burrough			1			0.0	0	0
Alston Pastorini			1	-:	4 -7	3.0	-3	0
			24	-1	6 -	3	7	0
Oilers Opponents					6 · 1 3	3		

KEUULAK 3		SUN,	ח-ח	PLAY	M11) . ZWI	JPL
RECEIVING			No	Yds	Δνα	Lg	TD
Burrough			36	492	Avg 13.7	<u>Lg</u> 51	2
B. Johnson			29	388	13.4	44	2
Willis			25	130	5.2	21	1
Rodgers			24	153	6.4	24	0
Parks			20	330	16.5	59	1
Amudson			18	152	8.4	29	1
Alludson			17	249	0.4 14.6	33	3
			13	92		33 15	0
V. Washington	l		9	179	7.1 19.9	65	1
Montgomery							
Coleman			4	9	2.3	7	0
Broadnax			3	69	23.0	42	0
Gresham			3	19	6.3	9	0
Wells			1	9	9.0	9	0
Queen			1	4	4.0	4t	1_
Oilers			203	2275	11.2	65	12
Opponents			231	2724	11.8	80t	19
INTERCEPTIO	ONS		No	Yds	Avg	Lg	TD
Atkins			6	85	14.2	36	0
Bingham			4	36	9.0	18	0
Alexander			2	56	28.0	29	0
Moore			2	38	19.0	22t	1
Maxwell			2	30	15.0	15	0
Benson			2	0	0.0	5	0
Kiner			1	34	34.0	34	0
T. Smith			1	34	34.0	34	0
Severson			1	0	0.0	0	0
Oilers			21	313	14.9	36	1
Opponents			19	238	12.5	33	Ö
Орроненко				200	12.0	00	٠
DUNTING	MI.		A	Mad	TD	In I a	В
PUNTING	No	Yds	Avg	Net	TB	In Lg	
Beverly	79	3100	39.2	32.4	2	0 69	0
	79 79	3100 3100	39.2 39.2	32.4 32.4	2 2	0 69 0 69	0
Beverly	79	3100	39.2	32.4	2	0 69	0
Beverly Oilers Opponents	79 79 70	3100 3100 2738	39.2 39.2 39.1	32.4 32.4 30.0	2 2 7	0 69 0 69 0 64	0 0 1
Beverly Oilers Opponents PUNT RETUR	79 79 70	3100 3100 2738 No	39.2 39.2 39.1 FC	32.4 32.4 30.0 Yds	2 2 7 Avg	0 69 0 69 0 64 Lg	0 0 1
Oilers Opponents PUNT RETUR B. Johnson	79 79 70	3100 3100 2738 No 30	39.2 39.2 39.1 FC	32.4 32.4 30.0 Yds 409	2 7 Avg 13.6	0 69 0 64 Lg 49	0 0 1 TD
Oilers Opponents PUNT RETUR B. Johnson Severson	79 79 70	3100 3100 2738 No 30 11	39.2 39.2 39.1 FC 3 2	32.4 32.4 30.0 Yds 409 86	2 7 Avg 13.6 7.8	0 69 0 69 0 64 Lg 49 24	0 0 1 TD 0 0
Oilers Opponents PUNT RETUR B. Johnson Severson Oilers	79 79 70	3100 3100 2738 No 30 11 41	39.2 39.1 FC 3 2 5	32.4 32.4 30.0 Yds 409 86 495	2 7 Avg 13.6 7.8 12.1	0 69 0 69 0 64 Lg 49 24 49	0 0 1 TD 0 0
Oilers Opponents PUNT RETUR B. Johnson Severson	79 79 70	3100 3100 2738 No 30 11	39.2 39.2 39.1 FC 3 2	32.4 32.4 30.0 Yds 409 86	2 7 Avg 13.6 7.8	0 69 0 69 0 64 Lg 49 24	0 0 1 TD 0 0
Oilers Opponents PUNT RETUR B. Johnson Severson Oilers	79 79 70	3100 3100 2738 No 30 11 41 56	39.2 39.1 FC 3 2 5	32.4 32.4 30.0 Yds 409 86 495	2 7 Avg 13.6 7.8 12.1	0 69 0 69 0 64 Lg 49 24 49	0 0 1 TD 0 0
Beverly Oilers Opponents PUNT RETUR B. Johnson Severson Oilers Opponents	79 79 70	3100 3100 2738 No 30 11 41 56	39.2 39.1 FC 3 2 5	32.4 32.4 30.0 Yds 409 86 495 500	2 7 Avg 13.6 7.8 12.1 8.9	0 69 0 69 0 64 Lg 49 24 49 42	0 0 1 TD 0 0
Beverly Oilers Opponents PUNT RETUR B. Johnson Severson Oilers Opponents KICKOFF RET	79 79 70	3100 3100 2738 No 30 11 41 56	39.2 39.1 FC 3 2 5 10	32.4 30.0 Yds 409 86 495 500 Yds	2 7 7 13.6 7.8 12.1 8.9	0 69 0 69 0 64 Lg 49 24 49 42 Lg	0 0 1 TD 0 0 0
Beverly Oilers Opponents PUNT RETUR B. Johnson Severson Oilers Opponents KICKOFF RET B. Johnson	79 79 70 RNS	3100 3100 2738 No 30 11 41 56	39.2 39.1 FC 3 2 5 10 No 29	32.4 32.4 30.0 Yds 409 86 495 500 Yds 785	2 7 7 13.6 7.8 12.1 8.9 Avg 27.1	0 69 0 69 0 64 Lg 49 24 49 42 Lg 67	0 0 1 TD 0 0 0 TD
Beverly Oilers Opponents PUNT RETUR B. Johnson Severson Oilers Opponents KICKOFF RE B. Johnson Gresham	79 79 70 RNS	3100 3100 2738 No 30 11 41 56	39.2 39.1 FC 3 2 5 10 No 29 9	32.4 32.4 30.0 Yds 409 86 495 500 Yds 785 180	2 7 Avg 13.6 7.8 12.1 8.9 Avg 27.1 20.0	0 69 0 64 Lg 49 24 49 42 Lg 67 40	0 0 1 TD 0 0 0 0
Beverly Oilers Opponents PUNT RETUR B. Johnson Severson Oilers Opponents KICKOFF RE B. Johnson Gresham V. Washington	79 79 70 RNS	3100 3100 2738 No 30 11 41 56	39.2 39.1 FC 3 2 5 10 No 29 9 7	32.4 32.4 30.0 Yds 409 86 495 500 Yds 785 180 177	2 7 Avg 13.6 7.8 12.1 8.9 Avg 27.1 20.0 25.3	0 69 0 69 0 64 Lg 49 24 49 42 Lg 67 40 40	0 0 1 TD 0 0 0 0 TD
Beverly Oilers Opponents PUNT RETUR B. Johnson Oilers Opponents KICKOFF RE B. Johnson Gresham V. Washington Severson	79 79 70 RNS	3100 3100 2738 No 30 11 41 56	39.2 39.1 39.1 FC 3 2 5 10 No 29 9 7 6	32.4 32.4 30.0 Yds 409 86 495 500 Yds 785 180 177 108	2 7 13.6 7.8 12.1 8.9 Avg 27.1 20.0 25.3 18.0	0 69 0 69 0 64 Lg 49 24 49 42 Lg 67 40 40 28	0 0 1 TD 0 0 0 0 TD
Beverly Oilers Opponents PUNT RETUR B. Johnson Severson Oilers Opponents KICKOFF RE* B. Johnson Gresham V. Washington Severson Coleman	79 79 70 RNS	3100 3100 2738 No 30 11 41 56	39.2 39.2 39.1 FC 3 2 5 10 No 29 9 7 6 3	32.4 32.4 30.0 Yds 409 86 495 500 Yds 785 180 177 108 91	2 7 13.6 7.8 12.1 8.9 Avg 27.1 20.0 25.3 18.0 30.3	0 69 0 69 0 64 Lg 49 24 49 42 Lg 67 40 40 28 39	0 0 1 1 0 0 0 0 0 TD 0 0
Beverly Oilers Opponents PUNT RETUR B. Johnson Severson Oilers Opponents KICKOFF RE* B. Johnson Gresham V. Washington Severson Coleman Whittington	79 79 70 RNS	3100 3100 2738 No 30 11 41 56	39.2 39.2 39.1 FC 3 2 5 10 No 29 9 7 6 3 3	32.4 32.4 30.0 Yds 409 86 495 500 Yds 785 180 177 108 91 37	2 7 13.6 7.8 12.1 8.9 Avg 27.1 20.0 25.3 18.0 30.3 12.3	0 69 0 69 0 64 Lg 49 24 49 42 Lg 67 40 40 28 39 19	0 0 1 1 0 0 0 0 0 0 0 0 0 0
Beverly Oilers Opponents PUNT RETUR B. Johnson Oilers Opponents KICKOFF RE B. Johnson Gresham V. Washington Severson Coleman Whittington Amundson	79 79 70 RNS	3100 3100 2738 No 30 11 41 56	39.2 39.2 39.1 FC 3 2 5 10 No 29 9 7 6 3 3 2	32.4 32.4 30.0 Yds 409 86 495 500 Yds 785 180 177 108 91 37 17	2 7 13.6 7.8 12.1 8.9 27.1 20.0 25.3 18.0 30.3 12.3 8.5	0 69 0 64 Lg 49 24 49 42 Lg 67 40 40 28 39 19	0 0 1 1 0 0 0 0 0 0 0 0 0 0 0 0 0 0 0 0
Beverly Oilers Opponents PUNT RETUR B. Johnson Severson Oilers Opponents KICKOFF RE B. Johnson Gresham V. Washington Severson Coleman Whittington Amundson A. Johnson	79 79 70 RNS	3100 3100 2738 No 30 11 41 56	39.2 39.2 39.1 FC 3 2 5 10 No 29 9 7 6 3 3 2 1	32.4 32.4 30.0 Yds 409 86 495 500 Yds 785 180 177 108 91 37 17	2 7 13.6 7.8 12.1 8.9 27.1 20.0 25.3 18.0 30.3 12.3 8.5 14.0	0 69 0 69 0 64 Lg 49 42 Lg 67 40 40 28 39 19 13	0 0 1 1 0 0 0 0 0 0 0 0 0 0 0 0 0 0 0 0
Beverly Oilers Opponents B. Johnson Severson Oilers Opponents KICKOFF RE B. Johnson Gresham V. Washington Severson Coleman Whittington Amundson A. Johnson Jones Saul	79 79 70 RNS	3100 3100 2738 No 30 11 41 56	39.2 39.1 FC 3 2 5 10 No 29 9 7 6 3 3 2 1	32.4 30.0 Yds 409 86 495 500 Yds 785 180 91 37 177 108 91 37 17	2 7 Avg 13.6 7.8 12.1 8.9 27.1 20.0 25.3 18.0 30.3 12.3 8.5 14.0 0.0	0 69 0 69 0 64 Lg 49 42 Lg 67 40 40 40 28 39 19 13 14	0 0 1 1 0 0 0 0 0 0 0 0 0 0 0 0 0 0 0 0
Beverly Oilers Opponents PUNT RETUR B. Johnson Severson Oilers Opponents KICKOFF RE* B. Johnson Gresham V. Washington Severson Coleman Whittington Amundson Amundson Jones	79 79 70 RNS	3100 3100 2738 No 30 11 41 56	39.2 39.2 39.1 FC 3 2 5 10 No 29 9 7 6 3 3 2 1 1	32.4 30.0 Yds 409 86 495 500 Yds 785 180 177 108 91 37 17 14 0	2 7 13.6 7.8 12.1 8.9 27.1 20.0 25.3 18.0 30.3 12.3 8.5 14.0 0.0 10.0	0 69 0 69 0 64 Lg 49 42 Lg 67 40 28 39 19 13 14 0	0 0 1 TD 0 0 0 0 0 0 0 0 0 0 0 0 0 0 0 0 0 0
Beverly Oilers Opponents B. Johnson Severson Oilers Opponents KICKOFF RE B. Johnson Gresham V. Washington Severson Coleman Whittington Amundson A. Johnson Johnson Johnson Saul Oilers Opponents	79 79 70 70	3100 3100 2738 No 30 11 41 56 NS	39.2 39.239.1 5 10 No 29 9 7 6 6 3 3 2 1 1 1 6 2 5	32.4 30.0 Yds 409 86 495 500 Yds 785 180 177 108 91 37 17 14 0 10 1419 1111	2 7 7 13.6 7.8 12.1 8.9 27.1 20.0 25.3 18.0 30.3 12.3 8.5 14.0 0.0 10.0 22.9 21.8	0 69 0 69 0 64 Lg 49 42 Lg 67 40 40 28 39 19 13 14 0 10 67 61	0 0 1 1 0 0 0 0 0 0 0 0 0 0 0 0 0 0 0 0
Beverly Oilers Opponents B. Johnson Severson Oilers Opponents KICKOFF RE B. Johnson Gresham V. Washington Severson Coleman Whittington Amundson A. Johnson Jones Saul Oilers Opponents FIELD GOALS	79 79 70 70	3100 3100 2738 No 30 11 41 56 NS	39.2 39.239.1 FC 3 2 5 10 No 29 9 7 6 3 3 2 1 1 1 62 51	32.4 32.4 30.0 Yds 409 86 495 500 Yds 785 180 177 108 91 37 17 14 0 0 10 1419 1111	2 7 7 8.9 12.1 8.9 27.1 20.0 25.3 18.0 30.3 12.3 8.5 14.0 0.0 0.0 22.9 21.8	0 69 0 69 0 64 Lg 49 42 Lg 67 40 28 39 19 13 14 0 0 67 61	0 0 1 1 0 0 0 0 0 0 0 0 0 0 0 0 0 0 0 0
Beverly Oilers Opponents PUNT RETUR B. Johnson Severson Oilers Opponents KICKOFF RE B. Johnson Gresham V. Washington Severson Coleman Whittington Amundson A. Johnson Jones Saul Oilers Opponents FIELD GOALS Butler	79 79 70 70	3100 3100 2738 No 30 11 41 56 NS	39.2 39.239.1 FC 3 2 5 10 No 29 9 7 6 3 3 3 2 1 1 1 62 51 1-19 ; 0/0	32.4 32.4 30.0 7ds 409 86 495 500 785 180 91 177 108 91 177 14 0 10 1419 1111	2 7 7 13.6 7.8 12.1 8.9 27.1 20.0 25.3 18.0 30.3 12.3 8.5 14.0 0.0 10.0 22.9 21.8	0 69 0 64 Lg 49 42 49 40 40 28 19 13 14 0 10 67 61 40-49 3/7	0 0 1 1 0 0 0 0 0 0 0 0 0 0 0 0 0 0 0 0
Beverly Oilers Opponents B. Johnson Severson Oilers Opponents KICKOFF RE B. Johnson Gresham V. Washington Severson Coleman Whittington Amundson A. Johnson Jones Saul Oilers Opponents FIELD GOALS	79 79 70 70	3100 3100 2738 No 30 11 41 56 NS	39.2 39.239.1 FC 3 2 5 10 No 29 9 7 6 3 3 2 1 1 1 62 51	32.4 32.4 30.0 Yds 409 86 495 500 Yds 785 180 177 108 91 37 17 14 0 0 10 1419 1111	2 7 7 8.9 12.1 8.9 27.1 20.0 25.3 18.0 30.3 12.3 8.5 14.0 0.0 0.0 22.9 21.8	0 69 0 69 0 64 Lg 49 42 Lg 67 40 28 39 19 13 14 0 0 67 61	0 0 1 1 0 0 0 0 0 0 0 0 0 0 0 0 0 0 0 0
Beverly Oilers Opponents PUNT RETUR B. Johnson Severson Oilers Opponents KICKOFF RE* B. Johnson Gresham V. Washington Severson Coleman Whittington Amundson A. Johnson Jones Saul Oilers Opponents FIELD GOALS Butler Oilers	79 79 70 70	3100 3100 2738 No 30 11 41 56 NS	39.2 39.239.1 FC 3 2 5 10 No 29 9 7 7 6 6 3 3 3 2 1 1 1 1 1 1 1 1 1 1 1 1 1 1 1 1 1 1 1	32.4 30.0 30.0 409 86 495 500 Yds 785 108 91 137 14 0 0 10 1419 1111 1111 20-29 4/7	2 2 2 7 7 8 9 13.6 7.8 12.1 8.9 27.1 18.9 27.1 18.0 10.0 10.0 22.9 21.8 30.38 30.39 2/4 214	0 69 0 64 Lg 49 42 Lg 67 40 40 28 39 13 14 0 10 67 61 40-49 3/7 3/7	0 0 1 1 0 0 0 0 0 0 0 0 0 0 0 0 0 0 0 0
Beverly Oilers Opponents PUNT RETUR B. Johnson Severson Oilers Opponents KICKOFF RE* B. Johnson Gresham V. Washington Severson Coleman Whittington Amundson A. Johnson Jones Saul Oilers Opponents FIELD GOALS Butler Oilers Opponents Butler Oilers Opponents	79 79 70 8NS	3100 3100 2738 No 30 11 41 56 NS	39.2 39.239.1 39.1 3 2 5 5 10 No 29 7 6 6 3 3 2 1 1 1 6 2 5 1 0 0 0 0 0 0 0 0 0 0 0 0 0 0 0 0 0 0	32.4 32.4 30.0 409 86 495 500 177 108 91 37 17 14 0 10 1419 1111 20-29 4/7 7/7	2 2 2 7 7 Avg 13.6 7.8 12.1 8.9 Avg 27.1 18.0 20.0 25.3 18.0 0.0 10.0 22.9 21.8 30.38 2/4 5/7 9G, 43N	0 69 0 64 Lg 49 42 Lg 67 40 40 28 39 13 14 0 10 67 61 40-49 3/7 3/7 4/9	0 0 1 1 0 0 0 0 0 0 0 0 0 0 0 0 0 0 0 0
Beverly Oilers Opponents PUNT RETUR B. Johnson Severson Oilers Opponents KICKOFF RE B. Johnson Gresham V. Washington Severson Coleman Whittington A. Johnson Jones Saul Oilers Opponents FIELD GOALS Butler Oilers Opponents	79 79 70 8NS	3100 3100 2738 No 30 11 41 56 NS	39.2 39.239.1 39.1 3 2 5 5 10 No 29 7 6 6 3 3 2 1 1 1 6 2 5 1 0 0 0 0 0 0 0 0 0 0 0 0 0 0 0 0 0 0	32.4 32.4 30.0 409 86 495 500 177 108 91 37 17 14 0 10 1419 1111 20-29 4/7 7/7	2 2 2 7 7 Avg 13.6 7.8 12.1 8.9 Avg 27.1 18.0 20.0 25.3 18.0 0.0 10.0 22.9 21.8 30.38 2/4 5/7 9G, 43N	0 69 0 64 Lg 49 42 Lg 67 40 40 28 39 13 14 0 10 67 61 40-49 3/7 3/7 4/9	0 0 1 1 0 0 0 0 0 0 0 0 0 0 0 0 0 0 0 0

Opponents: (48N, 38N, 40N) (27G, 41G) (35G) (37G, 27G) (42G, 32N) (25G) () (35G) (32G, 28G, 48N, 22G) (28G, 46N) (25G) (44G) (43G, 45N) (37G)

SACKS

records not available
Oilers 40.0, Opponents 33.0

TACKLES (Solo-Assists-Total)

records not available

PASSING	Att	Cmp	Pct	Yards	Yds/Att	TD	Int	Lg	Sk/Yds	Rating
Pastorini	247	140	56.7	1571	6.36	10	10	65	23/225	72.4
Dickey	113	63	55.8	704	6.23	2	8	59	10/73	50.9
Coleman	2	0	0.0	0	0	0	0	0	0/0	39.6
Amundson	1	0	0.0	0	0	0	1	0	0/0	0.0
Oilers	363	203	55.9	2275	6.27	12	19	65	33/298	64.0
Opponents	405	231	57.0	2724	6.73	19	21	80t	40/349	71.7

USUAL STARTING LINEUP

	OUGAL OTAINTING
OFFENS	SE
WR	Ken Burrough (00)
LT	Greg Sampson (73)
LG	Harris Jones (61)
	Ron Saul (64)
С	Sid Smith (77)
	Fred Hoaglin (53)
RG	Brian Goodman (68)
RT	Elbert Drungo (75)
TE	Mack Alston (82)
WR	Billy Parks (20)
QB	Dan Pastorini (7)
	Lynn Dickey (10)
RB	Vic Washington (23)
	Fred Willis (44)
FB	Willie Rodgers (34)

DEFEN	ISE
LE	Tody Smith (85)
LT	Curley Culp (78)
RT	Elvin Bethea (65)
RE	Al Cowlings (76)
	Duane Benson (52)
LLB	Gregg Bingham (54)
MLB	Steve Kiner (57)
RLB	Ted Washington (59)
LCB	Willie Alexander (19)
RCB	Zeke Moore (22)
SS	Al Johnson (25)
FS	Bob Atkins (48)

SPECIALISTS

Skip Butler (2) David Beverly (4)

Pro Bowl

GM/Head Coach: Sid Gillman
Asst. Coaches: Bum Phillips (def. coord./DL), Ed Biles (def. asst.), Sam Boghosian (ST), Andy Bourgeois (off. backs), Lew Carpenter (WR), King Hill (QB), Joe Madro (OL), Jerry Meins (strength), Larry Peccatiello (LB), Richie Petitbon (DB), Joe Woolley (off. asst.)

AMERICAN FOOTBALL CONFERENCE STANDINGS

AFC EAST	VV	L		PCt
Miami	11	3	0	.786
* Buffalo	9	5	0	.643
New England	7	7	0	.500
N.Y. Jets	7	7	0	.500
Baltimore	2	12	0	.143
AFC CENTRAL	W	L	Т	Pct
Pittsburgh	10	3	1	.750
Cincinnati	7	7	0	.500
Houston	7	7	0	.500
Cleveland	4	10	0	.286
AFC WEST	W	L	Т	Pct
Oakland	12	2	0	.857
Denver	7	6	1	.536
Kansas City	5	9	0	.357
San Diego	5	9	0	.357

NATIONAL FOOTBALL CONFERENCE STANDINGS

NFC EAST	W	L	Т	Pct
St. Louis	10	4	0	.714
 * Washington 	10	4	0	.714
Dallas	8	6	0	.571
Philadelphia	7	7	0	.500
N.Y. Giants	2	12	0	.143
NFC CENTRAL	W	L	Т	Pct
Minnesota	10	4	0	.714
Detroit	7	7	0	.500
Green Bay	6	8	0	.429
Chicago	4	10	0	.286
NFC WEST	W	L	Т	Pct
Los Angeles	10	4	0	.714
San Francisco	6	8	0	.429
New Orleans	5	9	0	.357
Atlanta	3	11	0	.214

1973 SEASON (1-13 REGULAR SEASON, O-O PLAYOFFS) • 4TH PLACE AFC CENTRAL

Dec. 28 at Chicago 14-35 L 43,755 Nov. 4 at Baltimore 31-27 W 52,707 Nov. 11 CLEVELAND 13-23 L 37,250 Nov. 18 at Kansas City 14-38 L 68,444 Nov. 25 NEW ENGLAND 0-52 L 27,344 Dec. 2 OAKLAND 0-617 L 25,801 Dec. 3 OAKLAND 0-733 L 38,004 Dec. 9 at Pittsburgh 7-33 L 38,004 Dec. 16 CINCINNATI 24-27 L 21,955 Total First Downs 193 274 Rushing 89 138 Passing 99 114 Penalty 11 22 3rd Down Made/Att 48/162 77/175 3rd Down Pct. 29,6 74/175 3rd Down Pct. 29,6 74/175 3rd Down Pct. 29,6 44,0 4th Down Made/Att 48/162 77/175 3rd Down Pct. 20,0 50,0 Possession Avg. 42:51 77.09 Total Plays 840 929 Avg. Per Game 226,2 331.9 Total Plays 840 929 Avg. Per Game 137,1 159,8 Sacked/Yards Lost 43/451 27/229 Gross Yards 2370 2466 43/161 27/229 Gross Yards 2370 2466 43/161 27/229 Gross Yards 2370 2466 44/10 Avg. Per Game 137,1 159,8 Sacked/Yards Lost 43/451 27/229 Gross Yards 95/880 90/811 Funtles/Average 85/38,8 66/29,6 Net Puntley Avg. 85/38,8 66/29,6 Net Puntley Avg. 85/38,8 66/29,6 Net Puntley Avg. 85/38,8 66/29,6 Net Puntles Avg. 85/38,8 66/29,6 Net Puntles Avg. 85/38,8 66/29,6 Returns 22 34 0T PTS Oilers 37 50 50 62 0 199 Opponents 37 50 50 62	DATE												
Sep. 29 at Cincinnate 10-24 L 51,823 Sep. 30 PITSURCH 7-30 L 33,875 Cert 17-750 L 34,875 Cert 17-750													
Sep 30	Sep. 16	at NY Giar	nts	14-	-34	L	57,979	Willis	57	371	6.5	50	1
Sep 30	Sep. 23	at Cincinna	ati	10-	-24	L	51.823	B. Parks	43	581	13.5	66t	1
Oct. 14 DENVER 20-88 L 34,875 Oct. 14 DENVER 20-88 L 34,875 Oct. 14 DENVER 20-88 L 34,875 Oct. 21 at Cleweland 13-42 L Ott. 140 Ott. 21 Ott. 140 Ott. 21 Ott.													
Oct 1			(GII										
Dec 2 at Cleveland 13-42 L 61,146 Color 13 202 15,5 341 1 1 1 1 1 1 1 1 1													
Oct 28 at Chicago 14-35 L 43,755 Nov. 1 at Element 14-35 L 43,755 Nov. 1 at Element 14-36 L 37,230 Dec. 2 at Element 14-36 Dec. 2 at Element 17-36 D	Oct. 14	DENVER		20-	-48	L	32,801	Alston	19	195	10.3	39t	4
Dec. 28 at Chicago 14-35 L 43.755 Nav. 4 at Blathword 13-27 W 5.770 Nov. 11 CLEVELAND 13-27 W 5.770 Nov. 11 CLEVELAND 13-28 L 37.200 Johnson 7 60 8.6 18 D 0 0 0 0 0 0 0 0 0	Oct. 21	at Clevelar	nd	13-	-42	L	61,146	Hinton	13	202	15.5	34t	1
Nov. 1 CLEVELAND 13-23 L 37-230 Nov. 18 at Kansas CRV 14-38 L 68-444 Nov. 25 Net Velocity 14-38 Net Velo	Oct 28	at Chicago)	14-	-35	1		Amundson	7	60	8.6	18	0
Nov. 16 CLEVELAND 13-23 L 37,230 Josley 3 56 18.7 48 0 Nov. 25 NEW ENGLAND 0-32 L 27,344 Nov. 25 NEW ENGLAND 0-32 L 27,345 New England 0-32 L 27,344 Nov. 25 New England 0-32 L 27,344 Nov. 25 New England 0-32 L 27,345													
Nov. 25													
Nov. 25 NEW ENGLAND 0-32 L 27,344													
Dec. 9 APILIBAUPH 7-33 L 25,801													
Dec. 9 al Pittiburgh 7-33 L 38,004 Dec. 16 Ciloris 7-227 L 2955 December 7-18 2466 17 2466 17 2466 17 2466 17 2466 17 2466 17 2466 17 2476 247	Nov. 25	NEW ENG	SLAND	0-	-32	L	27,344	Thomas	1	4	4.0	4	0
Dec. 9 al Pillsburgh 7-33 L 38,004 Dec. 16 CINCINNATI 2427 L 21955 Deponents TITAMS T	Dec. 2	OAKLAND)	6-	-17	L	25.801	McNeil	1	3	3.0	3	0
Dec. 16				7-	-33	1		Oilers	225	2370		66t	
TITIANS													
Total First Downs	Dec. 10	CINCININA	VIII	24-	-21	_	21,933	Opponents	170	2400	13.3	771	20
Total First Downs				-	TANO		000	INTERGERTIONS	NI-	V-I-		1	TD
Passing													
Pessing	Total First Do	owns			193		274	Roberts	4	55	13.8	27	0
Penally	Rushing				89		138	Severson	4	24	6.0	19	0
Penally	Passing				93		114	Alexander	3	3	1.0	3	0
Sard Down-Made/Alt								Rlahak					
Arth Down Pct.		n: Mada/At											
## Down: Made/Att 0.03			ι	•									
Milloown Pict Milloown Pic													
Possession Avg. 14251 1799 14647 146	4th Dowr	n: Made/At	t		0/3		1/2	Oilers	17	298	17.5	87	0
Possession Avg. 14251 1799 14647 146	4th Dowr	n Pct.			0.0		50.0	Opponents	27	357	13.2	86t	4
Total Net Yards													
Avg. Per Game								DUNTING No.	Vala Aug	. Nat	TD	In I	- D
Total Plays													
Net Yards Rushing Avg. Per Game Total Rushles Sacked/Yards Lost Sa													
Net Yards Rushing Avg. Per Game Total Rushles Sacked/Yards Lost Sa	Total Play	ys			840		929	Pastorini 27 1	1087 40.3	34.4	1	0 5	9 0
Net Yards Rushing					3.9		5.0	Green 22	868 39.5	32.5	2	0 6	1 0
Avg. Per Game													
Total Rushes Sa66 S76 Net Yards Passing 1919 2237 Aug. Per Game 137.1 159.8 Sacked/Yards Lost 43/451 27/1229 Gross Yards 2370 2466 Att./Comp. 2411/225 326/178 Completion Pct. 54.7 54.6 Had Intercepted 82.7 177 Punts/Average 88/38.8 62/39.6 Met Punting Avg. 88/38.8 62/39.5 Met Punting Avg. 88/38.8 62/39.5 Met Punting Avg. 88/38.8 62/39.5 Met Punting Avg. 99 199 Met Punting Avg. 99 199 Passing 91 Passing 91 11 26 Met Punting Avg. 99 199 Passing 91 Passing 91 11 26 Met Punting Avg. 99 199 Passing 91 Passing 91 11 26 Met Punting Avg. 99 199 Passing 91 11 26 Met Punting Avg. 99 199 Passing 91 11 26 Met Punting Avg. 99 199 Passing 91 11 26 Met Punting Avg. 99 199 Passing 91 11 26 Met Punting Avg. 99 199 Passing 91 11 26 Met Punting Avg. 99 199 Passing 99 Passing 99 199 Passing 99 199 Passing 99 199 Passing 99 199 Passing 99													
Net Yards Passing Awg. Per Game 137.1 159.8 Sacked/Yards Lost 43/461 27/229 Sacked/Yards Completion Pct. Hadmitercepted 27/517 Sacked Mark 11/225 Sacked/Yards								opponents 62 2	245/ 39.6	33.4	8	υ 7	2 2
Avg. Per Game													
Avg. Per Game	Net Yards Pa	assing			1919		2237	PUNT RETURNS No			Avg	Lg	TD
Sacked/Yards Lost		•					159.8						0
Gresham													
Attrocomponents				•									
Completion Peta:													
Hadd Intercepted 985/38.8 627/39.6	Att./Com	p.		4	11/225		326/178	Opponents 44	4 16	343	7.8	46	0
PuntsiAverage 85/38.8 62/39.6 Haymond 28 7/33 25.1 47 10 10 10 10 10 10 10 1	Completi	ion Pct.			54.7		54.6						
PuntsiAverage 85/38.8 62/39.6 Haymond 28 7/33 25.1 47 10 10 10 10 10 10 10 1	Had Inter	rcepted			27		17	KICKOFF RETURNS	No	Yds	Ava	La	TD
Net Punting Ävg.													
Penalties/Yards													
Fumbles/Ball Lost													
Rushing	Penalties/Yai	rds		,	95/880		90/811	Hinton	8	141	17.6	30	0
Rushing	Fumbles/Bal	II Lost			43/25		29/10	Eaglin	3	76	25.3	39	0
Rushing					22		53			40	13.3	14	
Passing Returns		•											
Returns 2													
BY PERIODS	Passing				11		26	Jolley	2	41	20.5	21	0
Difference	Returns				2		8	Rice TM	2	17	8.5	9	0
Divide								Severson	1	17	17.0	17	0
Opponents	BY PERIODS	3 1	2	3	4	ОТ	DTS						
Copponents													
SCORING TD RU PA RT PAT FG S TP Eluler 0 0 0 0 21/21 15/24 0 66 Eluler 4/4 2/2 6/8 3/8 0/2 Oljers 4/4 2/2 6/8 3/8 Oljer		37				0		Opponents	37	811	21.9	95t	1
SCORING TD RU PA RT PAT FG S TP													
Butler	Opponents	87	138	101	121	0	447						
Willis	Opponents	87	138	101	121	0	447	FIELD GOALS					50+
Alston 4 0 4 0 0 0 0 24 Gresham 4 2 1 1 1 0 0 24 Burrough 3 1 2 0 0 0 18 37G, 36G) (20G, 49G) (9G, 31G) () (47N, 38G) (45N, 36N, 27G, 46G) () (43R) (44G, 16G) () (43N, 18G) () (47N, 38G) (45N, 36N, 27G, 46G) () (43R) (44G, 16G) () (43N, 18G) () (43N, 18G													50+ 0/2
Alston 4 0 4 0 0 0 0 24 Gresham 4 2 1 1 1 0 0 24 Burrough 3 1 2 0 0 0 18 Braks 1 0 1 0 0 1 0 0 6 Braks 1 0 1 0 0 0 0 0 0 0 0 0 0 0 0 0 0 0 0	SCORING	TD RU	PA	RT	PAT	FG	S TP	Butler	4/4	2/2	6/8	3/8	0/2
Gresham	SCORING Butler	TD RU 0 0	PA 0	RT 0 2	PAT	FG	S TP 0 66	Butler Oilers	4/4 4/4	2/2 2/2	6/8 6/8	3/8 3/8	0/2 0/2
Burrough 3 1 2 0 0 18	SCORING Butler Willis	TD RU 0 0 5 4	PA 0 1	RT 0 2	PAT	FG	S TP 0 66 0 30	Butler Oilers	4/4 4/4	2/2 2/2	6/8 6/8	3/8 3/8	0/2
Robinson 2	SCORING Butler Willis Alston	TD RU 0 0 5 4 4 0	PA 0 1 4	RT 0 2	PAT	FG	S TP 0 66 0 30 0 24	Butler Oilers Opponents	4/4 4/4 5/5	2/2 2/2 6/8	6/8 6/8 6/11	3/8 3/8 8/15	0/2 0/2 0/3
Eaglin 1 0 0 0 1 0 0 6 6 Hinton 1 0 1 0 1 0 0 6 6 Hinton 1 0 1 0 1 0 0 6 0 6 6 Hinton 1 0 1 0 1 0 0 0 6 6 0 6 6 8 Parks 1 0 1 0 0 0 0 6 6 8 B. Parks 1 0 1 0 0 0 0 0 0 0 0 0 0 0 0 0 0 0 0	SCORING Butler Willis Alston Gresham	TD RU 0 0 5 4 4 0 4 2	0 1 4 1	RT 0 2 0 0 0 1	PAT	FG	S TP 0 66 0 30 0 24 0 24	Butler Oilers Opponents Butler: () (31N, 51N, 3	4/4 4/4 5/5 38G) () (8G	2/2 2/2 6/8 , 35G, 3	6/8 6/8 6/11 7G, 360	3/8 3/8 8/15 G) (8G, 3	0/2 0/2 0/3 5G,
Eaglin	SCORING Butler Willis Alston Gresham	TD RU 0 0 5 4 4 0 4 2 3 1	0 1 4 1	RT 0 2 0 0 0 1	PAT	FG	S TP 0 66 0 30 0 24 0 24	Butler Oilers Opponents Butler: () (31N, 51N, 3	4/4 4/4 5/5 38G) () (8G	2/2 2/2 6/8 , 35G, 3	6/8 6/8 6/11 7G, 360	3/8 3/8 8/15 G) (8G, 3	0/2 0/2 0/3 5G,
Hinton	SCORING Butler Willis Alston Gresham Burrough	TD RU 0 0 5 4 4 0 4 2 3 1	PA 0 1 4 1 2	RT 0 2 0 0 0 1 0 0 0 0 0 0 0 0 0 0 0 0 0 0	PAT	FG	S TP 0 66 0 30 0 24 0 24 0 18	Butler Oilers Opponents Butler: () (31N, 51N, 3 37G, 36G) (20G, 49G)	4/4 4/4 5/5 38G) () (8G) (9G, 31G)	2/2 2/2 6/8 , 35G, 3 () (47N,	6/8 6/8 6/11 7G, 360 38G) (3/8 3/8 8/15 G) (8G, 39 45N, 36N	0/2 0/2 0/3 5G,
D. Parks	SCORING Butler Willis Alston Gresham Burrough Robinson	TD RU 0 0 5 4 4 0 4 2 3 1 2 2	PA 0 1 4 1 2 0	RT 0 2 0 0 0 1 0 0 0 0 0 0 0 0 0 0 0 0 0 0	PAT	FG	S TP 0 66 0 30 0 24 0 24 0 18 0 12	Butler Oilers Opponents Butler: () (31N, 51N, 37G, 36G) (20G, 49G) 46G) () (43B) (44B, 51	4/4 4/4 5/5 38G) () (8G) (9G, 31G) IN, 44G, 16	2/2 2/2 6/8 , 35G, 3 () (47N, G) () (43	6/8 6/8 6/11 7G, 360 38G) (3/8 3/8 8/15 G) (8G, 39 45N, 36N	0/2 0/2 0/3 5G,
B. Parks 1 0 1 0 1 0 0 0 0 0 0 0 0 0 0 0 0 0 0	SCORING Butler Willis Alston Gresham Burrough Robinson Eaglin	TD RU 0 0 5 4 4 0 4 2 3 1 2 2 1 0	PA 0 1 4 1 2 0 0 0	RT 0 2 0 0 0 1 0 0 1 1	PAT	FG	S TP 0 66 0 30 0 24 0 24 0 18 0 12 0 6	Butler Oilers Opponents Butler: () (31N, 51N, 3 37G, 36G) (20G, 49G) 46G) () (43B) (44B, 51 Opponents: (40N, 48)	4/4 4/4 5/5 38G) () (8G) (9G, 31G) IN, 44G, 16 N, 44G, 110	2/2 2/2 6/8 , 35G, 3 () (47N, G) () (43 G) (39N,	6/8 6/8 6/11 7G, 360 38G) (4 8N, 18G 51N, 2	3/8 3/8 8/15 G) (8G, 3: 45N, 36N G) 7G) (37B	0/2 0/2 0/3 5G, 1, 27G,
Dickey	SCORING Butler Willis Alston Gresham Burrough Robinson Eaglin Hinton	TD RU 0 0 5 4 4 0 4 2 3 1 2 2 1 0 1 0	PA 0 1 4 1 2 0 0 1 1	RT 0 2 0 0 1 0 0 1 0 0 1 0 0 0 1 0 0 0 0 0	PAT	FG	S TP 0 66 0 30 0 24 0 24 0 18 0 12 0 6 0 6	Butler Oilers Opponents Butler: () (31N, 51N, 3 37G, 36G) (20G, 49G) 46G) () (43B, 51 Opponents: (40N, 48 47G, 26G) (26N, 17G)	4/4 4/4 5/5 38G) () (8G) (9G, 31G) IN, 44G, 16 N, 44G, 110) (32G, 12G	2/2 2/2 6/8 , 35G, 3 () (47N, G) () (43 G) (39N,) (36N)	6/8 6/8 6/11 7G, 360 38G) (3N, 18G 51N, 2 (42N, 3	3/8 3/8 8/15 G) (8G, 3: 45N, 36N G) 7G) (37B 7N) (50N	0/2 0/2 0/3 5G, I, 27G,
Other Components Componen	SCORING Butler Willis Alston Gresham Burrough Robinson Eaglin Hinton D. Parks	TD RU 0 0 5 4 4 0 4 2 3 1 2 2 1 0 1 0 1 0	PA 0 1 4 1 2 0 0 0 1 1 1	RT 0 2 0 0 0 1 0 0 0 0 0 0 0 0 0 0 0 0 0 0	PAT	FG	S TP 0 66 0 30 0 24 0 24 0 18 0 12 0 6 0 6	Butler Ollers Opponents Butler: () (31N, 51N, 5 37G, 36G) (20G, 49G) 46G) () (43B) (44B, 51 Opponents: (40N, 48 47G, 26G) (26N, 17G) 22G, 36G) (47N, 41N,	4/4 4/4 5/5 38G) () (8G) (9G, 31G) IN, 44G, 16 N, 44G, 110) (32G, 12G 30G, 22G,	2/2 2/2 6/8 , 35G, 3 () (47N, G) () (43 G) (39N,) (36N) 45G) (3	6/8 6/8 6/11 7G, 360 38G) (4 8N, 18G 51N, 2 (42N, 3 8G) (26	3/8 3/8 8/15 G) (8G, 3: 45N, 36N G) (7G) (37B 7N) (50N 6N, 51N, 4	0/2 0/2 0/3 5G, 1, 27G, , 20G, , 38N, 48G,
Other Components Componen	SCORING Butler Willis Alston Gresham Burrough Robinson Eaglin Hinton D. Parks	TD RU 0 0 5 4 4 0 4 2 3 1 2 2 1 0 1 0 1 0	PA 0 1 4 1 2 0 0 0 1 1 1	RT 0 2 0 0 0 1 0 0 0 0 0 0 0 0 0 0 0 0 0 0	PAT	FG	S TP 0 66 0 30 0 24 0 24 0 18 0 12 0 6 0 6	Butler Ollers Opponents Butler: () (31N, 51N, 5 37G, 36G) (20G, 49G) 46G) () (43B) (44B, 51 Opponents: (40N, 48 47G, 26G) (26N, 17G) 22G, 36G) (47N, 41N,	4/4 4/4 5/5 38G) () (8G) (9G, 31G) IN, 44G, 16 N, 44G, 110) (32G, 12G 30G, 22G,	2/2 2/2 6/8 , 35G, 3 () (47N, G) () (43 G) (39N,) (36N) 45G) (3	6/8 6/8 6/11 7G, 360 38G) (4 8N, 18G 51N, 2 (42N, 3 8G) (26	3/8 3/8 8/15 G) (8G, 3: 45N, 36N G) (7G) (37B 7N) (50N 6N, 51N, 4	0/2 0/2 0/3 5G, 1, 27G, , 20G, , 38N, 48G,
Opponents 53 19 26 8 52/53 25/42 1 447	SCORING Butler Willis Alston Gresham Burrough Robinson Eaglin Hinton D. Parks B. Parks	TD RU 0 0 0 5 4 4 0 4 2 3 1 2 2 1 0 1 0 1 0 1 0 1 0	PA 0 1 4 1 2 0 0 1 1 1 1 1	RT 0 2 0 0 0 1 0 0 0 0 0 0 0 0 0 0 0 0 0 0	PAT	FG	S TP 0 66 0 30 0 24 0 24 0 18 0 12 0 6 0 6 0 6	Butler Ollers Opponents Butler: () (31N, 51N, 5 37G, 36G) (20G, 49G) 46G) () (43B) (44B, 51 Opponents: (40N, 48 47G, 26G) (26N, 17G) 22G, 36G) (47N, 41N,	4/4 4/4 5/5 38G) () (8G) (9G, 31G) IN, 44G, 16 N, 44G, 110) (32G, 12G 30G, 22G,	2/2 2/2 6/8 , 35G, 3 () (47N, G) () (43 G) (39N,) (36N) 45G) (3	6/8 6/8 6/11 7G, 360 38G) (4 8N, 18G 51N, 2 (42N, 3 8G) (26	3/8 3/8 8/15 G) (8G, 3: 45N, 36N G) (7G) (37B 7N) (50N 6N, 51N, 4	0/2 0/2 0/3 5G, 1, 27G, , 20G, , 38N, 48G,
RUSHING	SCORING Butler Willis Alston Gresham Burrough Robinson Eaglin Hinton D. Parks B. Parks Dickey	TD RU 0 0 5 4 4 0 2 3 1 2 2 1 0 1 0 1 0 0 0 0 0	PA 0 1 4 1 2 0 0 1 1 1 1 0 0	RT 0 2 0 0 0 0 1 0 0 0 0 0 0 0 0 0 0 0 0 0	PAT 21/21	FG 15/24	S TP 0 66 0 30 0 24 0 24 0 18 0 12 0 6 0 6 0 6 0 1	Butler Oilers Opponents Butler: () (31N, 51N, 3 37G, 36G) (20G, 49G) 46G) () (43B) (44B, 51 Opponents: (40N, 48 47G, 26G) (26N, 17G) 22G, 36G) (47N, 41N, 36G, 46G) (9G) (44N,	4/4 4/4 5/5 38G) () (8G) (9G, 31G) IN, 44G, 16 N, 44G, 110) (32G, 12G 30G, 22G,	2/2 2/2 6/8 , 35G, 3 () (47N, G) () (43 G) (39N,) (36N) 45G) (3	6/8 6/8 6/11 7G, 360 38G) (4 8N, 18G 51N, 2 (42N, 3 8G) (26	3/8 3/8 8/15 G) (8G, 3: 45N, 36N G) (7G) (37B 7N) (50N 6N, 51N, 4	0/2 0/2 0/3 5G, 1, 27G, , 20G, , 38N, 48G,
RUSHING	SCORING Butler Willis Alston Gresham Burrough Robinson Eaglin Hinton D. Parks B. Parks Dickey Oilers	TD RU 0 0 0 5 4 4 0 0 4 2 2 1 0 0 1 0 0 1 0 0 22 9	PA 0 1 4 1 2 0 0 1 1 1 1 1 1 1 1 1 1 1 1 1 1 1 1	RT 0 2 0 0 0 1 0 0 0 0 0 0 0 0 0 0 0 0 0 0	PAT 21/21 21/21 21/21	FG 15/24	S TP 0 66 0 30 0 24 0 24 0 18 0 12 0 6 0 6 0 6 0 1 0 199	Butler Oilers Opponents Butler: () (31N, 51N, 37G, 36G) (20G, 49G) (44B, 51 Opponents: (40N, 48 47G, 26G) (26N, 17G) 22G, 36G) (47N, 41N, 36G, 46G) (9G) (44N, SACKS	4/4 4/4 5/5 38G) () (8G) (9G, 31G) IN, 44G, 16 N, 44G, 110) (32G, 12G 30G, 22G,	2/2 2/2 6/8 , 35G, 3 () (47N, G) () (43 G) (39N,) (36N) 45G) (3	6/8 6/8 6/11 7G, 360 38G) (4 8N, 18G 51N, 2 (42N, 3 8G) (26	3/8 3/8 8/15 G) (8G, 3: 45N, 36N G) (7G) (37B 7N) (50N 6N, 51N, 4	0/2 0/2 0/3 5G, 1, 27G, , 20G, , 38N, 48G,
Willis	SCORING Butler Willis Alston Gresham Burrough Robinson Eaglin Hinton D. Parks B. Parks Dickey Oilers	TD RU 0 0 0 5 4 4 0 0 4 2 2 1 0 0 1 0 0 1 0 0 22 9	PA 0 1 4 1 2 0 0 1 1 1 1 1 1 1 1 1 1 1 1 1 1 1 1	RT 0 2 0 0 0 1 0 0 0 0 0 0 0 0 0 0 0 0 0 0	PAT 21/21 21/21 21/21	FG 15/24	S TP 0 66 0 30 0 24 0 24 0 18 0 12 0 6 0 6 0 6 0 1 0 199	Butler Oilers Opponents Butler: () (31N, 51N, 37G, 36G) (20G, 49G) 46G) () (43B) (44B, 51 Opponents: (40N, 48 47G, 26G) (26N, 17G) 22G, 36G) (47N, 41N, 36G, 46G) (9G) (44N, 41N, 42G) SACKS records not available	4/4 4/4 5/5 38G) () (8G) (9G, 31G) IN, 44G, 16 N, 44G, 110) (32G, 12G 30G, 22G, 45N, 49G,	2/2 2/2 6/8 , 35G, 3 () (47N, G) () (43 G) (39N,) (36N) 45G) (3	6/8 6/8 6/11 7G, 360 38G) (4 8N, 18G 51N, 2 (42N, 3 8G) (26	3/8 3/8 8/15 G) (8G, 3: 45N, 36N G) (7G) (37B 7N) (50N 6N, 51N, 4	0/2 0/2 0/3 5G, 1, 27G, , 20G, , 38N, 48G,
Gresham	SCORING Butler Willis Alston Gresham Burrough Robinson Eaglin Hinton D. Parks B. Parks Dickey Ollers Opponents	TD RU 0 0 0 5 4 4 0 0 4 2 2 1 0 0 1 0 0 1 0 0 22 9	PA 0 1 4 1 2 0 0 1 1 1 1 1 0 11 26	RT 0 2 0 0 0 1 1 0 0 0 0 0 0 0 0 2 2 8 5	PAT 21/21 21/21 21/21 52/53	FG 15/24 15/24 25/42	S TP 0 66 0 30 0 24 0 24 0 18 0 12 0 66 0 6 0 6 0 1 0 199 1 447	Butler Oilers Opponents Butler: () (31N, 51N, 37G, 36G) (20G, 49G) 46G) () (43B) (44B, 51 Opponents: (40N, 48 47G, 26G) (26N, 17G) 22G, 36G) (47N, 41N, 36G, 46G) (9G) (44N, 41N, 42G) SACKS records not available	4/4 4/4 5/5 38G) () (8G) (9G, 31G) IN, 44G, 16 N, 44G, 110) (32G, 12G 30G, 22G, 45N, 49G,	2/2 2/2 6/8 , 35G, 3 () (47N, G) () (43 G) (39N,) (36N) 45G) (3	6/8 6/8 6/11 7G, 360 38G) (4 8N, 18G 51N, 2 (42N, 3 8G) (26	3/8 3/8 8/15 G) (8G, 3: 45N, 36N G) (7G) (37B 7N) (50N 6N, 51N, 4	0/2 0/2 0/3 5G, 1, 27G, , 20G, , 38N, 48G,
Robinson 34 151 4.4 22 2 Pastorini 31 102 3.3 17 0 Amundson 15 56 3.7 10 0 Thomas 10 39 3.9 17 0 Burrough 5 38 7.6 34 1 Alston 1 13 13.0 13 0 Dickey 6 9 1.5 6 0 Jolley 7 6 0.9 3 0 Hinton 1 -2 -2.0 -2 0 A. Johnson 1 -3 -3.0 -3 0 Oilers 386 1388 3.6 52 9 Opponents 576 2410 4.2 53t 19 PASSING Att Cmp Pastorini 290 154 53.1 1482 5.11 5 17 50 30/313 49.0 10 66t 30/313 49.0 10 66t 30/313 64.2 Willis 1 0 0 0 0 0 0 0 0 0 0 0 0	SCORING Butler Willis Alston Gresham Burrough Robinson Eaglin Hinton D. Parks B. Parks Dickey Oilers Opponents RUSHING	TD RU 0 0 0 5 4 4 0 0 4 2 2 1 0 0 1 0 0 1 0 0 22 9	PA 0 1 4 1 2 0 0 1 1 1 1 1 2 0 No	RT 0 2 0 0 0 0 0 0 0 0 0 0 0 0 0 0 0 Yds	PAT 21/21 21/21 52/53 Avg	FG 15/24 15/24 25/42	S TP 0 66 0 30 0 24 0 24 0 18 0 12 0 6 0 6 0 6 0 1 0 199 1 447	Butler Oilers Opponents Butler: () (31N, 51N, 3 37G, 36G) (20G, 49G) 46G) () (43B) (44B, 51 Opponents: (40N, 48l 47G, 26G) (26N, 17G) 22G, 36G) (47N, 41N, 36G, 46G) (9G) (44N, SACKS records not available Oilers 27.0, Opponen	4/4 4/4 5/5 38G) () (8G) (9G, 31G) 1IN, 44G, 16 N, 44G, 11() (32G, 12G 30G, 22G, 45N, 49G,	2/2 2/2 6/8 , 35G, 3 () (47N, G) () (43 G) (39N,) (36N) 45G) (3	6/8 6/8 6/11 7G, 360 38G) (4 8N, 18G 51N, 2 (42N, 3 8G) (26	3/8 3/8 8/15 G) (8G, 3: 45N, 36N G) (7G) (37B 7N) (50N 6N, 51N, 4	0/2 0/2 0/3 5G, 1, 27G, , 20G, , 38N, 48G,
Robinson 34 151 4.4 22 2 Pastorini 31 102 3.3 17 0 Amundson 15 56 3.7 10 0 Thomas 10 39 3.9 17 0 Burrough 5 38 7.6 34 1 Alston 1 13 13.0 13 0 Dickey 6 9 1.5 6 0 Jolley 7 6 0.9 3 0 Hinton 1 -2 -2.0 -2 0 A. Johnson 1 -3 -3.0 -3 0 Oilers 386 1388 3.6 52 9 Opponents 576 2410 4.2 53t 19 PASSING Att Cmp Pct Yards Yds/Att TD Int Lg Sk/Yds Rating Pastorini 290 154 53.1 1482 5.11 5 17 50 30/313 49.0 Dickey 120 71 59.2 888 7.40 6 10 66t 13/138 64.2 Willis 1 0 0 0.0 0 0 0 0 0 0 0 0 0 0 0 0 39.6 Oilers 410 20 71 59.2 888 7.40 6 10 66t 43/451 53.3 Oilers 411 2	SCORING Butler Willis Alston Gresham Burrough Robinson Eaglin Hinton D. Parks B. Parks Dickey Oilers Opponents RUSHING	TD RU 0 0 0 5 4 4 0 0 4 2 2 1 0 0 1 0 0 1 0 0 22 9	PA 0 1 4 1 2 0 0 1 1 1 1 1 2 0 No	RT 0 2 0 0 0 0 0 0 0 0 0 0 0 0 0 0 0 Yds	PAT 21/21 21/21 52/53 Avg	FG 15/24 15/24 25/42	S TP 0 66 0 30 0 24 0 24 0 18 0 12 0 6 0 6 0 6 0 1 0 199 1 447	Butler Oilers Opponents Butler: () (31N, 51N, 3 37G, 36G) (20G, 49G) 46G) () (43B) (44B, 51 Opponents: (40N, 48l 47G, 26G) (26N, 17G) 22G, 36G) (47N, 41N, 36G, 46G) (9G) (44N, SACKS records not available Oilers 27.0, Opponen	4/4 4/4 5/5 38G) () (8G) (9G, 31G) 1IN, 44G, 16 N, 44G, 11() (32G, 12G 30G, 22G, 45N, 49G,	2/2 2/2 6/8 , 35G, 3 () (47N, G) () (43 G) (39N,) (36N) 45G) (3	6/8 6/8 6/11 7G, 360 38G) (4 8N, 18G 51N, 2 (42N, 3 8G) (26	3/8 3/8 8/15 G) (8G, 3: 45N, 36N G) (7G) (37B 7N) (50N 6N, 51N, 4	0/2 0/2 0/3 5G, 1, 27G, , 20G, , 38N, 48G,
Pastorini 31 102 3.3 17 0 0 Amundson 15 56 3.7 10 0 0 Thomas 10 39 3.9 17 0 0 Burrough 5 38 7.6 34 1 1 Alston 1 13 13.0 13 0 0 Dickey 6 9 1.5 6 0 0 Jolley 7 6 0.9 3 0 0 Hinton 1 -2 -2.0 -2 0 0 A. Johnson 1 -3 -3.0 -3 0 0 Oilers 386 1388 3.6 52 9 9 Opponents 576 2410 4.2 53t 19 Pastorini 290 154 53.1 1482 5.11 5 17 50 30/313 49.0 Dickey 120 71 59.2 888 7.40 6 10 66t 13/138 64.2 Willis 1 0 0.0 0 0 0.0 0 0 0 0 0 0 0 0 39.6 Oilers 411 225 54.7 2370 5.77 11 27 66t 43/451 53.3	SCORING Butler Willis Alston Gresham Burrough Robinson Eaglin Hinton D. Parks B. Parks Dickey Oilers Opponents RUSHING Willis	TD RU 0 0 0 5 4 4 0 0 4 2 2 1 0 0 1 0 0 1 0 0 22 9	PA 0 1 4 1 2 0 0 1 1 1 1 1 0 11 26 No	RT 0 2 0 0 0 0 0 0 0 0 0 0 0 0 0 0 0 0 0	PAT 21/21 21/21 52/53 Avg 3.4	FG 15/24 15/24 25/42 Lg 25	S TP 0 66 0 30 0 24 0 24 0 24 0 24 0 12 0 6 0 6 0 6 0 6 0 6 0 19 1 447 TD	Butler Oilers Opponents Butler: () (31N, 51N, 37G, 36G) (20G, 49G) 46G) () (43B) (44B, 51 Opponents: (40N, 48 47G, 26G) (26N, 17G) 22G, 36G) (47N, 41N, 36G, 46G) (9G) (44N, SACKS records not available Oilers 27.0, Opponent TACKLES (Solo-Assi	4/4 4/4 5/5 38G) () (8G) (9G, 31G) 1IN, 44G, 16 N, 44G, 11() (32G, 12G 30G, 22G, 45N, 49G,	2/2 2/2 6/8 , 35G, 3 () (47N, G) () (43 G) (39N,) (36N) 45G) (3	6/8 6/8 6/11 7G, 360 38G) (4 8N, 18G 51N, 2 (42N, 3 8G) (26	3/8 3/8 8/15 G) (8G, 3: 45N, 36N G) (7G) (37B 7N) (50N 6N, 51N, 4	0/2 0/2 0/3 5G, 1, 27G, , 20G, , 38N, 48G,
Amundson 15 56 3.7 10 0 Thomas 10 39 3.9 17 0 Burrough 5 38 7.6 34 1 Alston 1 13 13.0 13 0 Dickey 6 9 1.5 6 0 Jolley 7 6 0.9 3 0 Hinton 1 -2 -2.0 -2 0 A. Johnson 1 -3 -3.0 -3 0 Ollers 386 1388 3.6 52 9 Opponents 576 2410 4.2 53t 19 PASSING Att Cmp Pct Yards Yds/Att TD Int Lg Sk/Yds Rating Pastorini 290 154 53.1 1482 5.11 5 17 50 30/313 49.0 Dickey 120 71 59.2 888 7.40 6 10 66t 13/138 64.2 Willis 1 0 0 0.0 0 0 0.0 0 0 0 0 39.6 Ollers 411 225 54.7 2370 5.77 11 27 66t 43/451 53.3	SCORING Butler Willis Alston Gresham Burrough Robinson Eaglin Hinton D. Parks B. Parks Dickey Oilers Opponents RUSHING Willis Gresham	TD RU 0 0 0 5 4 4 0 0 4 2 2 1 0 0 1 0 0 1 0 0 22 9	PA 0 1 4 1 2 0 0 1 1 1 1 0 11 26 No 171 104	RT 0 2 0 0 1 0 0 1 0 0 0 0 2 2 8 5 7/ds 57/9 400	PAT 21/21 21/21 22/53 Avg 3.4 3.8	FG 15/24 15/24 25/42 Lg 25 52	S TP 0 66 0 30 0 24 0 24 0 18 0 12 0 6 0 6 0 6 0 6 0 1 0 199 1 447 TD 4 2	Butler Oilers Opponents Butler: () (31N, 51N, 37G, 36G) (20G, 49G) 46G) () (43B) (44B, 51 Opponents: (40N, 48 47G, 26G) (26N, 17G) 22G, 36G) (47N, 41N, 36G, 46G) (9G) (44N, SACKS records not available Oilers 27.0, Opponent TACKLES (Solo-Assi	4/4 4/4 5/5 38G) () (8G) (9G, 31G) 1IN, 44G, 16 N, 44G, 11() (32G, 12G 30G, 22G, 45N, 49G,	2/2 2/2 6/8 , 35G, 3 () (47N, G) () (43 G) (39N,) (36N) 45G) (3	6/8 6/8 6/11 7G, 360 38G) (4 8N, 18G 51N, 2 (42N, 3 8G) (26	3/8 3/8 8/15 G) (8G, 3: 45N, 36N G) (7G) (37B 7N) (50N 6N, 51N, 4	0/2 0/2 0/3 5G, 1, 27G, , 20G, , 38N, 48G,
Thomas 10 39 3.9 17 0 Burrough 5 38 7.6 34 1 Alston 1 13 13.0 13 0 Dickey 6 9 1.5 6 0 Jolley 7 6 0.9 3 0 Hinton 1 -2 -2.0 -2 0 A. Johnson 1 -3 -3.0 -3 0 Oilers 386 1388 3.6 52 9 Opponents 576 2410 4.2 53t 19 PASSING Att Cmp Pct Yards Yds/Att TD Int Lg Sk/Yds Rating Pastorini 290 154 53.1 1482 5.11 5 17 50 30/313 49.0 Dickey 120 71 59.2 888 7.40 6 10 66t 13/138 64.2 Willis 1 0 0 0.0 0 0 0.0 0 0 0 0 39.6 Oilers 411 225 54.7 2370 5.77 11 27 66t 43/451 53.3	SCORING Butler Willis Alston Gresham Burrough Robinson Eaglin Hinton D. Parks B. Parks Dickey Oilers Opponents RUSHING Willis Gresham Robinson	TD RU 0 0 0 5 4 4 0 0 4 2 2 1 0 0 1 0 0 1 0 0 22 9	PA 0 1 4 1 2 0 0 1 1 1 1 0 11 26 No 171 104 34	RT 0 2 0 0 1 0 0 1 0 0 0 0 2 2 8 5 7/ds 579 400 151	PAT 21/21 21/21 52/53 Avg 3.4 3.8 4.4	FG 15/24 15/24 25/42 Lg 25 52 22	S TP 0 66 0 30 0 24 0 24 0 24 0 18 0 12 0 6 0 6 0 6 0 1 0 199 1 447 TD 4 2 2	Butler Oilers Opponents Butler: () (31N, 51N, 37G, 36G) (20G, 49G) 46G) () (43B) (44B, 51 Opponents: (40N, 48 47G, 26G) (26N, 17G) 22G, 36G) (47N, 41N, 36G, 46G) (9G) (44N, SACKS records not available Oilers 27.0, Opponent TACKLES (Solo-Assi	4/4 4/4 5/5 38G) () (8G) (9G, 31G) 1IN, 44G, 16 N, 44G, 11() (32G, 12G 30G, 22G, 45N, 49G,	2/2 2/2 6/8 , 35G, 3 () (47N, G) () (43 G) (39N,) (36N) 45G) (3	6/8 6/8 6/11 7G, 360 38G) (4 8N, 18G 51N, 2 (42N, 3 8G) (26	3/8 3/8 8/15 G) (8G, 3: 45N, 36N G) (7G) (37B 7N) (50N 6N, 51N, 4	0/2 0/2 0/3 5G, 1, 27G, , 20G, , 38N, 48G,
Burrough 5 38 7.6 34 1 Alston 1 13 13.0 13 0 Dickey 6 9 1.5 6 0 Jolley 7 6 0.9 3 0 Hinton 1 -2 -2.0 -2 0 A. Johnson 1 -3 -3.0 -3 0 Ollers 386 1388 3.6 52 9 Opponents 576 2410 4.2 53t 19 PASSING Att Cmp Pct Yards Yds/Att TD Int Lg Sk/Yds Rating Pastorini 290 154 53.1 1482 5.11 5 17 50 30/313 49.0 Dickey 120 71 59.2 888 7.40 6 10 66t 13/138 64.2 Willis 1 0 0 0.0 0 0.0 0 0 0 0 0 39.6 Oilers 411 225 54.7 2370 5.77 11 27 66t 43/451 53.3	SCORING Butler Willis Alston Gresham Burrough Robinson Eaglin Hinton D. Parks B. Parks Dickey Oilers Opponents RUSHING Willis Gresham Robinson Pastorini	TD RU 0 0 0 5 4 4 0 0 4 2 2 1 0 0 1 0 0 1 0 0 22 9	PA 0 1 4 1 2 0 0 1 1 1 1 2 0 0 7 1 1 1 2 0 No 171 104 34 31	RT 0 2 0 0 1 0 0 1 0 0 1 0 0 0 2 2 8 5 79 400 151 102	21/21 22/21 52/53 Avg 3.4 3.8 4.4 3.3	FG 15/24 15/24 25/42 Lg 25 52 22 27	\$ TP 0 66 0 30 0 24 0 24 0 18 0 12 0 6 0 6 0 6 0 6 0 1 0 199 1 447 TD 4 2 2	Butler Oilers Opponents Butler: () (31N, 51N, 37G, 36G) (20G, 49G) 46G) () (43B) (44B, 51 Opponents: (40N, 48 47G, 26G) (26N, 17G) 22G, 36G) (47N, 41N, 36G, 46G) (9G) (44N, SACKS records not available Oilers 27.0, Opponent TACKLES (Solo-Assi	4/4 4/4 5/5 38G) () (8G) (9G, 31G) 1IN, 44G, 16 N, 44G, 11() (32G, 12G 30G, 22G, 45N, 49G,	2/2 2/2 6/8 , 35G, 3 () (47N, G) () (43 G) (39N,) (36N) 45G) (3	6/8 6/8 6/11 7G, 360 38G) (4 8N, 18G 51N, 2 (42N, 3 8G) (26	3/8 3/8 8/15 G) (8G, 3: 45N, 36N G) (7G) (37B 7N) (50N 6N, 51N, 4	0/2 0/2 0/3 5G, 1, 27G, , 20G, , 38N, 48G,
Burrough 5 38 7.6 34 1 Alston 1 13 13.0 13 0 Dickey 6 9 1.5 6 0 Jolley 7 6 0.9 3 0 Hinton 1 -2 -2.0 -2 0 A. Johnson 1 -3 -3.0 -3 0 Ollers 386 1388 3.6 52 9 Opponents 576 2410 4.2 53t 19 PASSING Att Cmp Pct Yards Yds/Att TD Int Lg Sk/Yds Rating Pastorini 290 154 53.1 1482 5.11 5 17 50 30/313 49.0 Dickey 120 71 59.2 888 7.40 6 10 66t 13/138 64.2 Willis 1 0 0 0.0 0 0 0.0 0 0 0 0 39.6 Oilers 411 225 54.7 2370 5.77 11 27 66t 43/451 53.3	SCORING Butler Willis Alston Gresham Burrough Robinson Eaglin Hinton D. Parks B. Parks Dickey Oilers Opponents RUSHING Willis Gresham Robinson Pastorini Amundson	TD RU 0 0 0 5 4 4 0 0 4 2 2 1 0 0 1 0 0 1 0 0 22 9	PA 0 1 4 1 2 0 0 1 1 1 1 0 11 26 No 171 104 34 31 15	RT 0 2 0 0 0 0 1 0 0 0 0 0 0 0 0 0 0 0 0 0	21/21 52/53 Avg 3.4 3.8 4.4 3.3 3.7	FG 15/24 15/24 25/42 Lg 25 52 22 177 10	S TP 0 66 0 30 0 24 0 24 0 18 0 12 0 6 0 6 0 6 0 1 0 199 1 447 TD 4 2 2 0 0 0	Butler Oilers Opponents Butler: () (31N, 51N, 37G, 36G) (20G, 49G) 46G) () (43B) (44B, 51 Opponents: (40N, 48 47G, 26G) (26N, 17G) 22G, 36G) (47N, 41N, 36G, 46G) (9G) (44N, SACKS records not available Oilers 27.0, Opponent TACKLES (Solo-Assi	4/4 4/4 5/5 38G) () (8G) (9G, 31G) 1IN, 44G, 16 N, 44G, 11() (32G, 12G 30G, 22G, 45N, 49G,	2/2 2/2 6/8 , 35G, 3 () (47N, G) () (43 G) (39N,) (36N) 45G) (3	6/8 6/8 6/11 7G, 360 38G) (4 8N, 18G 51N, 2 (42N, 3 8G) (26	3/8 3/8 8/15 G) (8G, 3: 45N, 36N G) (7G) (37B 7N) (50N 6N, 51N, 4	0/2 0/2 0/3 5G, 1, 27G, , 20G, , 38N, 48G,
Alston 1 1 13 13.0 13 0 Dickey 6 9 1.5 6 0 Jolekey 7 6 0.9 3 0 Hinton 1 -2 -2.0 -2 0 A. Johnson 1 -3 -3.0 -3 0 Opponents 386 1388 3.6 52 9 Opponents 576 2410 4.2 53t 19 PASSING Att Cmp Pct Yards Yds/Att TD Int Lg Sk/Yds Rating Pastorini 290 154 53.1 1482 5.11 5 17 50 30/313 49.0 Dickey 120 71 59.2 888 7.40 6 10 66t 13/138 64.2 Willis 1 0 0 0.0 0 0 0.0 0 0 0 0 39.6 Ollers 411 225 54.7 2370 5.77 11 27 66t 43/451 53.3	SCORING Butler Willis Alston Gresham Burrough Robinson Eaglin Hinton D. Parks B. Parks Dickey Oilers Opponents RUSHING Willis Gresham Robinson Pastorini Amundson	TD RU 0 0 0 5 4 4 0 0 4 2 2 1 0 0 1 0 0 1 0 0 22 9	PA 0 1 4 1 2 0 0 1 1 1 1 0 11 26 No 171 104 34 31 15	RT 0 2 0 0 0 0 1 0 0 0 0 0 0 0 0 0 0 0 0 0	21/21 52/53 Avg 3.4 3.8 4.4 3.3 3.7	FG 15/24 15/24 25/42 Lg 25 52 22 177 10	S TP 0 66 0 30 0 24 0 24 0 18 0 12 0 6 0 6 0 6 0 1 0 199 1 447 TD 4 2 2 0 0 0	Butler Oilers Opponents Butler: () (31N, 51N, 37G, 36G) (20G, 49G) 46G) () (43B) (44B, 51 Opponents: (40N, 48 47G, 26G) (26N, 17G) 22G, 36G) (47N, 41N, 36G, 46G) (9G) (44N, SACKS records not available Oilers 27.0, Opponent TACKLES (Solo-Assi	4/4 4/4 5/5 38G) () (8G) (9G, 31G) 1IN, 44G, 16 N, 44G, 11() (32G, 12G 30G, 22G, 45N, 49G,	2/2 2/2 6/8 , 35G, 3 () (47N, G) () (43 G) (39N,) (36N) 45G) (3	6/8 6/8 6/11 7G, 360 38G) (4 8N, 18G 51N, 2 (42N, 3 8G) (26	3/8 3/8 8/15 G) (8G, 3: 45N, 36N G) (7G) (37B 7N) (50N 6N, 51N, 4	0/2 0/2 0/3 5G, 1, 27G, , 20G, , 38N, 48G,
Dickey	SCORING Butler Willis Alston Gresham Burrough Robinson Eaglin Hinton D. Parks B. Parks Dickey Oilers Opponents Willis Gresham Robinson Pastorini Amundson Thomas	TD RU 0 0 0 5 4 4 0 0 4 2 2 1 0 0 1 0 0 1 0 0 22 9	PA 0 1 1 4 1 2 0 0 1 1 1 1 26 No 171 104 34 31 155 10	RT 0 2 0 0 0 1 1 0 0 0 0 0 0 0 1 5 1 1 0 2 2 8 5 7 9 4 0 0 1 5 1 1 0 2 5 6 3 9 1 0 0 1 5 1 1 0 2 5 6 3 9 1 0 0 1 5 1 1 0 2 5 6 3 9 1 0 0 1 5 1 1 0 2 5 6 6 3 9 1 0 0 1 5 1 1 0 2 5 6 6 3 9 1 0 0 1 5 1 1 0 2 5 6 6 3 9 1 0 0 1 5 1 1 0 2 5 6 6 3 9 1 0 0 1 5 1 1 0 2 5 6 6 3 9 1 0 0 1 5 1 1 0 2 5 6 6 3 9 1 0 0 1 5 1 1 0 2 5 6 6 3 9 1 0 0 1 5 1 1 0 2 5 6 6 3 9 1 0 0 1 5 1 1 0 2 5 6 6 3 9 1 0 0 1 5 1 1 0 2 5 6 6 3 9 1 0 0 1 5 1 1 0 2 5 6 6 3 9 1 0 0 1 5 1 1 0 2 5 6 6 3 9 1 0 0 1 1 0 1 0 1 1 0 1 0 1 1 0 1 1 0 1	21/21 52/53 Avg 3.4 3.8 4.4 3.3 3.7 3.9	FG 15/24 15/24 25/42 Lg 25/55 52 22 17 10 17	S TP 0 66 0 30 0 24 0 18 0 12 0 6 0 6 0 0 6 0 1 0 199 1 447 TD 4 2 2 0 0 0 0	Butler Oilers Opponents Butler: () (31N, 51N, 37G, 36G) (20G, 49G) 46G) () (43B) (44B, 51 Opponents: (40N, 48 47G, 26G) (26N, 17G) 22G, 36G) (47N, 41N, 36G, 46G) (9G) (44N, SACKS records not available Oilers 27.0, Opponent TACKLES (Solo-Assi	4/4 4/4 5/5 38G) () (8G) (9G, 31G) 1IN, 44G, 16 N, 44G, 11() (32G, 12G 30G, 22G, 45N, 49G,	2/2 2/2 6/8 , 35G, 3 () (47N, G) () (43 G) (39N,) (36N) 45G) (3	6/8 6/8 6/11 7G, 360 38G) (4 8N, 18G 51N, 2 (42N, 3 8G) (26	3/8 3/8 8/15 G) (8G, 3: 45N, 36N G) (7G) (37B 7N) (50N 6N, 51N, 4	0/2 0/2 0/3 5G, 1, 27G, , 20G, , 38N, 48G,
Jolley 7 6 0.9 3 0 Hinton 1 -2 -2.0 -2 0 A. Johnson 1 -3 -3.0 -3 0 Oilers 386 1388 3.6 52 9 Opponents 576 2410 4.2 53t 19 PASSING Att Cmp Pct Yards Yds/Att TD Int Lg Sk/Yds Rating Pastorini 290 154 53.1 1482 5.11 5 17 50 30/313 49.0 Dickey 120 71 59.2 888 7.40 6 10 66t 13/138 64.2 Willis 1 0 0.0 0 0 0 0 0 0 39.6 Oilers 411 225 54.7 2370 5.77 11 27 66t 43/451 53.3	SCORING Butler Willis Alston Gresham Burrough Robinson Eaglin Hinton D. Parks B. Parks Dickey Oilers Opponents RUSHING Willis Gresham Robinson Pastorini Amundson Thomas Burrough	TD RU 0 0 0 5 4 4 0 0 4 2 2 1 0 0 1 0 0 1 0 0 22 9	PA 0 1 4 1 2 0 0 1 1 1 1 0 171 104 34 31 15 10 5	RT 0 2 0 0 0 0 1 1 0 0 0 0 0 0 0 2 2 8 5 579 400 151 102 566 399 38	21/21 52/53 Avg 3.4 3.3 3.7 3.9 7.6	FG 15/24 15/24 25/42 Lg 25 52 22 22 17 10 17 34	S TP 0 66 0 30 0 24 0 24 0 24 0 24 0 12 0 6 0 6 0 6 0 1 0 199 1 447 TD 0 0 0 0 1 1	Butler Oilers Opponents Butler: () (31N, 51N, 37G, 36G) (20G, 49G) 46G) () (43B) (44B, 51 Opponents: (40N, 48 47G, 26G) (26N, 17G) 22G, 36G) (47N, 41N, 36G, 46G) (9G) (44N, SACKS records not available Oilers 27.0, Opponent TACKLES (Solo-Assi	4/4 4/4 5/5 38G) () (8G) (9G, 31G) 1IN, 44G, 16 N, 44G, 11() (32G, 12G 30G, 22G, 45N, 49G,	2/2 2/2 6/8 , 35G, 3 () (47N, G) () (43 G) (39N,) (36N) 45G) (3	6/8 6/8 6/11 7G, 360 38G) (4 8N, 18G 51N, 2 (42N, 3 8G) (26	3/8 3/8 8/15 G) (8G, 3: 45N, 36N G) (7G) (37B 7N) (50N 6N, 51N, 4	0/2 0/2 0/3 5G, 1, 27G, , 20G, , 38N, 48G,
Hinton 1 -2 -2.0 -2 0 A. Johnson 1 -3 -3.0 -3 0 Oilers 386 1388 3.6 52 9 Opponents 576 2410 4.2 53t 19 PASSING Att Cmp Pct Yards Yds/Att TD Int Lg Sk/Yds Rating Pastorini 290 154 53.1 1482 5.11 5 17 50 30/313 49.0 Dickey 120 71 59.2 888 7.40 6 10 66t 13/138 64.2 Willis 1 0 0 0.0 0 0.0 0 0 0 0 0 39.6 Oilers 411 225 54.7 2370 5.77 11 27 66t 43/451 53.3	SCORING Butler Willis Alston Gresham Burrough Robinson Eaglin Hinton D. Parks B. Parks Dickey Oilers Opponents RUSHING Willis Gresham Robinson Pastorini Amundson Thomas Burrough Alston	TD RU 0 0 0 5 4 4 0 0 4 2 2 1 0 0 1 0 0 1 0 0 22 9	PA 0 1 1 4 1 1 2 2 0 0 0 1 1 1 1 2 6 No 0 171 1 104 34 31 15 5 1 10 5 1 1	RT 0 2 0 0 0 0 1 1 0 0 0 0 0 0 0 0 0 0 0 0	21/21 21/21 21/21 3.4 3.8 4.4 3.3 3.7 6.6 13.0	15/24 15/24 25/42 25/42 25 52 22 177 10 17 344 13	\$ TP 0 66 0 30 0 24 0 24 0 12 0 6 0 6 0 6 0 6 0 6 0 199 1 447 TD 4 2 2 0 0 0 0 0 1 0 0 1 0 0 0 0 0 0 0 0 0	Butler Oilers Opponents Butler: () (31N, 51N, 37G, 36G) (20G, 49G) 46G) () (43B) (44B, 51 Opponents: (40N, 48 47G, 26G) (26N, 17G) 22G, 36G) (47N, 41N, 36G, 46G) (9G) (44N, SACKS records not available Oilers 27.0, Opponent TACKLES (Solo-Assi	4/4 4/4 5/5 38G) () (8G) (9G, 31G) 1IN, 44G, 16 N, 44G, 11() (32G, 12G 30G, 22G, 45N, 49G,	2/2 2/2 6/8 , 35G, 3 () (47N, G) () (43 G) (39N,) (36N) 45G) (3	6/8 6/8 6/11 7G, 360 38G) (4 8N, 18G 51N, 2 (42N, 3 8G) (26	3/8 3/8 8/15 G) (8G, 3: 45N, 36N G) (7G) (37B 7N) (50N 6N, 51N, 4	0/2 0/2 0/3 5G, 1, 27G, , 20G, , 38N, 48G,
Hinton 1 -2 -2.0 -2 0 A. Johnson 1 -3 -3.0 -3 0 Ollers 386 1388 3.6 52 9 Opponents 576 2410 4.2 53t 19 PASSING Att Cmp Pct Yards Yds/Att TD Int Lg Sk/Yds Rating Pastorini 290 154 53.1 1482 5.11 5 17 50 30/313 49.0 Dickey 120 71 59.2 888 7.40 6 10 66t 13/138 64.2 Willis 1 0 0.0 0 0 0.0 0 0 0 0 39.6 Ollers 411 225 54.7 2370 5.77 11 27 66t 43/451 53.3	SCORING Butler Willis Alston Gresham Burrough Robinson Eaglin Hinton D. Parks Dickey Oilers Opponents RUSHING Willis Gresham Robinson Pastorini Amundson Thomas Burrough Alston Dickey	TD RU 0 0 0 5 4 4 0 0 4 2 2 1 0 0 1 0 0 1 0 0 22 9	PA 0 1 4 4 1 2 2 0 0 0 1 1 1 1 2 6 No 0 171 1 104 34 31 1 10 5 5 1 1 6	RT 0 2 0 0 0 0 1 1 0 0 0 0 0 0 0 0 0 0 0 0	PAT 21/21 21/21 22/53 Avg 3.4 3.8 4.4 3.3 7.6.6 13.0 1.5	FG 15/24 15/24 25/42 25 522 22 17 10 10 17 34 13 6	S TP 0 66 0 30 0 24 0 18 0 12 0 6 0 6 0 0 6 0 1 0 199 1 447 TD 4 2 2 0 0 0 0 1 0 0 0	Butler Oilers Opponents Butler: () (31N, 51N, 37G, 36G) (20G, 49G) 46G) () (43B) (44B, 51 Opponents: (40N, 48 47G, 26G) (26N, 17G) 22G, 36G) (47N, 41N, 36G, 46G) (9G) (44N, SACKS records not available Oilers 27.0, Opponent TACKLES (Solo-Assi	4/4 4/4 5/5 38G) () (8G) (9G, 31G) 1IN, 44G, 16 N, 44G, 11() (32G, 12G 30G, 22G, 45N, 49G,	2/2 2/2 6/8 , 35G, 3 () (47N, G) () (43 G) (39N,) (36N) 45G) (3	6/8 6/8 6/11 7G, 360 38G) (4 8N, 18G 51N, 2 (42N, 3 8G) (26	3/8 3/8 8/15 G) (8G, 3: 45N, 36N G) (7G) (37B 7N) (50N 6N, 51N, 4	0/2 0/2 0/3 5G, 1, 27G, , 20G, , 38N, 48G,
A. Johnson 1 -3 -3.0 -3 0 Oilers 386 1388 3.6 52 9 Opponents 576 2410 4.2 53t 19 PASSING Att Cmp Pct Yards Yds/Att TD Int Lg Sk/Yds Rating Pastorini 290 154 53.1 1482 5.11 5 17 50 30/313 49.0 Dickey 120 71 59.2 888 7.40 6 10 66t 13/138 64.2 Willis 1 0 0.0 0 0 0 0 0 39.6 Oilers 411 225 54.7 2370 5.77 11 27 66t 43/451 53.3	SCORING Butler Willis Alston Gresham Burrough Robinson Eaglin Hinton D. Parks B. Parks Dickey Oilers Opponents RUSHING Willis Gresham Robinson Pastorini Amundson Thomas Burrough Alston Dickey Jolley	TD RU 0 0 0 5 4 4 0 0 4 2 2 1 0 0 1 0 0 1 0 0 22 9	PA 0 1 4 4 1 2 2 0 0 0 1 1 1 1 26 No 0 171 1 104 34 31 155 10 0 5 1 1 6 6 7	RT 0 2 0 0 0 1 1 0 0 0 0 1 1 0 0 0 0 2 2 8 5 579 400 151 102 566 39 38 13 3 9 6	PAT 21/21 21/21 22/53 Avg 3.4 3.8 4.4 3.3 7.6.6 13.0 1.5	FG 15/24 15/24 25/42 25 52 22 27 17 10 17 34 13 6	S TP 0 660 0 30 0 24 0 24 0 24 0 24 0 18 0 12 0 6 6 0 6 0 6 0 1 0 199 1 447 TD 2 2 2 0 0 0 1 0 0 0 0 0	Butler Oilers Opponents Butler: () (31N, 51N, 37G, 36G) (20G, 49G) 46G) () (43B) (44B, 51 Opponents: (40N, 48 47G, 26G) (26N, 17G) 22G, 36G) (47N, 41N, 36G, 46G) (9G) (44N, SACKS records not available Oilers 27.0, Opponent TACKLES (Solo-Assi	4/4 4/4 5/5 38G) () (8G) (9G, 31G) 1IN, 44G, 16 N, 44G, 11() (32G, 12G 30G, 22G, 45N, 49G,	2/2 2/2 6/8 , 35G, 3 () (47N, G) () (43 G) (39N,) (36N) 45G) (3	6/8 6/8 6/11 7G, 360 38G) (4 8N, 18G 51N, 2 (42N, 3 8G) (26	3/8 3/8 8/15 G) (8G, 3: 45N, 36N G) (7G) (37B 7N) (50N 6N, 51N, 4	0/2 0/2 0/3 5G, 1, 27G, , 20G, , 38N, 48G,
Oilers 386 1388 3.6 52 9 Opponents 576 2410 4.2 53t 19 PASSING Att Cmp Pct Yards Yds/Att TD Int Lg Sk/Yds Rating Pastorini 290 154 53.1 1482 5.11 5 17 50 30/313 49.0 Dickey 120 71 59.2 888 7.40 6 10 66t 13/138 64.2 Willis 1 0 0.0 0 0 0 0 0 39.6 Oilers 411 225 54.7 2370 5.77 11 27 66t 43/451 53.3	SCORING Butler Willis Alston Gresham Burrough Robinson Eaglin Hinton D. Parks B. Parks Dickey Oilers Opponents RUSHING Willis Gresham Robinson Pastorini Amundson Thomas Burrough Alston Dickey Jolley	TD RU 0 0 0 5 4 4 0 0 4 2 2 1 0 0 1 0 0 1 0 0 22 9	PA 0 1 4 4 1 2 2 0 0 0 1 1 1 1 26 No 0 171 1 104 34 31 155 10 0 5 1 1 6 6 7	RT 0 2 0 0 0 1 1 0 0 0 0 1 1 0 0 0 0 2 2 8 5 579 400 151 102 566 39 38 13 3 9 6	PAT 21/21 21/21 22/53 Avg 3.4.4.3.3.3.7.6.13.0.9.9.0.9.9.1	FG 15/24 15/24 25/42 25 52 22 27 17 10 17 34 13 6	S TP 0 660 0 30 0 24 0 24 0 24 0 24 0 18 0 12 0 6 6 0 6 0 6 0 1 0 199 1 447 TD 2 2 2 0 0 0 1 0 0 0 0 0	Butler Oilers Opponents Butler: () (31N, 51N, 37G, 36G) (20G, 49G) 46G) () (43B) (44B, 51 Opponents: (40N, 48 47G, 26G) (26N, 17G) 22G, 36G) (47N, 41N, 36G, 46G) (9G) (44N, SACKS records not available Oilers 27.0, Opponent TACKLES (Solo-Assi	4/4 4/4 5/5 38G) () (8G) (9G, 31G) 1IN, 44G, 16 N, 44G, 11() (32G, 12G 30G, 22G, 45N, 49G,	2/2 2/2 6/8 , 35G, 3 () (47N, G) () (43 G) (39N,) (36N) 45G) (3	6/8 6/8 6/11 7G, 360 38G) (4 8N, 18G 51N, 2 (42N, 3 8G) (26	3/8 3/8 8/15 G) (8G, 3: 45N, 36N G) (7G) (37B 7N) (50N 6N, 51N, 4	0/2 0/2 0/3 5G, 1, 27G, , 20G, , 38N, 48G,
PASSING Att Cmp Pct Yards Yds/Att TD Int Lg Sk/Yds Rating Pastorini 290 154 53.1 1482 5.11 5 17 50 30/313 49.0 Dickey 120 71 59.2 888 7.40 6 10 66t 13/138 64.2 Willis 1 0 0.0 0 0 0 0 0 39.6 Oilers 411 225 54.7 2370 5.77 11 27 66t 43/451 53.3	SCORING Butler Willis Alston Gresham Burrough Robinson Eaglin Hinton D. Parks B. Parks Dickey Oilers Opponents RUSHING Willis Gresham Robinson Pastorini Amundson Thomas Burrough Alston Dickey Jolley Hinton	TD RU 0 0 0 5 4 4 0 0 4 2 2 1 0 0 1 0 0 1 0 0 22 9	PA 0 1 4 4 1 2 2 0 0 0 1 1 1 1 2 6 No 0 171 1 104 34 31 155 10 6 7 7 1 1	RT 0 2 0 0 0 1 1 0 0 0 0 1 0 0 0 0 2 2 8 579 400 151 102 566 39 38 13 9 6 6 -2	21/21 21/21 22/53 Avg 3.4 3.8 4.4 3.3 3.7 3.9 1.5 0.9 0.9 0.2	15/24 15/24 25/42 25 52 22 177 10 17 34 13 6 3	\$ TP 0 66 0 30 0 24 0 24 0 24 0 12 0 6 0 6 0 6 0 6 0 19 1 447 TD 4 2 2 2 0 0 0 0 0 1 0 1 0 1 0 1 0 0 0 0 0	Butler Oilers Opponents Butler: () (31N, 51N, 37G, 36G) (20G, 49G) 46G) () (43B) (44B, 51 Opponents: (40N, 48 47G, 26G) (26N, 17G) 22G, 36G) (47N, 41N, 36G, 46G) (9G) (44N, SACKS records not available Oilers 27.0, Opponent TACKLES (Solo-Assi	4/4 4/4 5/5 38G) () (8G) (9G, 31G) 1IN, 44G, 16 N, 44G, 11() (32G, 12G 30G, 22G, 45N, 49G,	2/2 2/2 6/8 , 35G, 3 () (47N, G) () (43 G) (39N,) (36N) 45G) (3	6/8 6/8 6/11 7G, 360 38G) (4 8N, 18G 51N, 2 (42N, 3 8G) (26	3/8 3/8 8/15 G) (8G, 3: 45N, 36N G) (7G) (37B 7N) (50N 6N, 51N, 4	0/2 0/2 0/3 5G, 1, 27G, , 20G, , 38N, 48G,
PASSING Att Cmp Pct Yards Yds/Att TD Int Lg Sk/Yds Rating Pastorini 290 154 53.1 1482 5.11 5 17 50 30/313 49.0 Dickey 120 71 59.2 888 7.40 6 10 66t 13/138 64.2 Willis 1 0 0.0 0 0 0 0 0 39.6 Oilers 411 225 54.7 2370 5.77 11 27 66t 43/451 53.3	SCORING Butler Willis Alston Gresham Burrough Robinson Eaglin Hinton D. Parks Dickey Oilers Opponents Willis Gresham Robinson Pastorini Amundson Thomas Burrough Alston Dickey Jolley Hinton A. Johnson	TD RU 0 0 0 5 4 4 0 0 4 2 2 1 0 0 1 0 0 1 0 0 22 9	PA 0 1 4 1 2 0 0 1 1 1 1 2 6 No 171 104 34 31 15 10 5 1 6 7 1 1 1 1 1 1 1 1 1 1 1 1 1 1 1 1 1	RT 0 2 0 0 0 1 0 0 0 0 0 0 0 0 0 0 0 0 0 0	21/21 21/21 52/53 Avg 3.4 3.8 4.4 3.3 7.6 6.9 9.2 9.2 9.2 9.3	FG 15/24 15/24 25/42 Lg 25 52 22 177 10 17 34 13 6 3 -2 -3	S TP 0 66 0 30 0 24 0 24 0 18 0 12 0 6 0 6 0 6 0 1 0 199 1 447 TD 4 2 2 0 0 0 0 0 0 0 0 0 0	Butler Oilers Opponents Butler: () (31N, 51N, 37G, 36G) (20G, 49G) 46G) () (43B) (44B, 51 Opponents: (40N, 48 47G, 26G) (26N, 17G) 22G, 36G) (47N, 41N, 36G, 46G) (9G) (44N, SACKS records not available Oilers 27.0, Opponent TACKLES (Solo-Assi	4/4 4/4 5/5 38G) () (8G) (9G, 31G) 1IN, 44G, 16 N, 44G, 11() (32G, 12G 30G, 22G, 45N, 49G,	2/2 2/2 6/8 , 35G, 3 () (47N, G) () (43 G) (39N,) (36N) 45G) (3	6/8 6/8 6/11 7G, 360 38G) (4 8N, 18G 51N, 2 (42N, 3 8G) (26	3/8 3/8 8/15 G) (8G, 3: 45N, 36N G) (7G) (37B 7N) (50N 6N, 51N, 4	0/2 0/2 0/3 5G, 1, 27G, , 20G, , 38N, 48G,
Pastorini 290 154 53.1 1482 5.11 5 17 50 30/313 49.0 Dickey 120 71 59.2 888 7.40 6 10 66t 13/138 64.2 Willis 1 0 0.0 0 0 0 0 0 39.6 Oilers 411 225 54.7 2370 5.77 11 27 66t 43/451 53.3	SCORING Butler Willis Alston Gresham Burrough Robinson Eaglin Hinton D. Parks B. Parks Dickey Oilers Opponents RUSHING Willis Gresham Robinson Pastorini Amundson Thomas Burrough Alston Dickey Jolley Hinton A. Johnson Oilers	TD RU 0 0 0 5 4 4 0 0 4 2 2 1 0 0 1 0 0 1 0 0 22 9	PA 0 1 4 1 2 0 0 1 1 1 1 26 No 171 104 31 15 1 6 7 7 1 1 1 386	RT 0 2 0 0 0 1 1 0 0 0 0 1 1 0 0 0 0 2 2 8 5 579 400 151 102 56 39 38 13 3 9 6 -2 -3 1388	PAT 21/21 21/21 22/53 Avg 3.4 4.4 3.3 3.7 7.6 13.0 9.9 -2.0 -3.0 3.6 3.6 3.6 3.6 3.6 3.6 3.6 3.6 3.6 3.6	FG 15/24 15/24 25/42 25 52 22 22 17 10 34 13 6 6 3 -2 -3 52	S TP 0 660 0 30 0 24 0 24 0 24 0 18 0 12 0 6 0 6 0 6 0 1 0 199 1 447 TD 4 2 2 0 0 0 0 0 0 0 9	Butler Oilers Opponents Butler: () (31N, 51N, 37G, 36G) (20G, 49G) 46G) () (43B) (44B, 51 Opponents: (40N, 48 47G, 26G) (26N, 17G) 22G, 36G) (47N, 41N, 36G, 46G) (9G) (44N, SACKS records not available Oilers 27.0, Opponent TACKLES (Solo-Assi	4/4 4/4 5/5 38G) () (8G) (9G, 31G) 1IN, 44G, 16 N, 44G, 11() (32G, 12G 30G, 22G, 45N, 49G,	2/2 2/2 6/8 , 35G, 3 () (47N, G) () (43 G) (39N,) (36N) 45G) (3	6/8 6/8 6/11 7G, 360 38G) (4 8N, 18G 51N, 2 (42N, 3 8G) (26	3/8 3/8 8/15 G) (8G, 3: 45N, 36N G) (7G) (37B 7N) (50N 6N, 51N, 4	0/2 0/2 0/3 5G, 1, 27G, , 20G, , 38N, 48G,
Pastorini 290 154 53.1 1482 5.11 5 17 50 30/313 49.0 Dickey 120 71 59.2 888 7.40 6 10 66t 13/138 64.2 Willis 1 0 0.0 0 0 0 0 0 39.6 Oilers 411 225 54.7 2370 5.77 11 27 66t 43/451 53.3	SCORING Butler Willis Alston Gresham Burrough Robinson Eaglin Hinton D. Parks B. Parks Dickey Oilers Opponents RUSHING Willis Gresham Robinson Pastorini Amundson Thomas Burrough Alston Dickey Jolley Hinton A. Johnson Oilers	TD RU 0 0 0 5 4 4 0 0 4 2 2 1 0 0 1 0 0 1 0 0 22 9	PA 0 1 4 1 2 0 0 1 1 1 1 26 No 171 104 31 15 1 6 7 7 1 1 1 386	RT 0 2 0 0 0 1 1 0 0 0 0 1 1 0 0 0 0 2 2 8 5 579 400 151 102 56 39 38 13 3 9 6 -2 -3 1388	PAT 21/21 21/21 22/53 Avg 3.4 4.4 3.3 3.7 7.6 13.0 9.9 -2.0 -3.0 3.6 3.6 3.6 3.6 3.6 3.6 3.6 3.6 3.6 3.6	FG 15/24 15/24 25/42 25 52 22 22 17 10 34 13 6 6 3 -2 -3 52	S TP 0 660 0 30 0 24 0 24 0 24 0 18 0 12 0 6 0 6 0 6 0 1 0 199 1 447 TD 4 2 2 0 0 0 0 0 0 0 9	Butler Oilers Opponents Butler: () (31N, 51N, 37G, 36G) (20G, 49G) 46G) () (43B) (44B, 51 Opponents: (40N, 48 47G, 26G) (26N, 17G) 22G, 36G) (47N, 41N, 36G, 46G) (9G) (44N, SACKS records not available Oilers 27.0, Opponent TACKLES (Solo-Assi	4/4 4/4 5/5 38G) () (8G) (9G, 31G) 1IN, 44G, 16 N, 44G, 11() (32G, 12G 30G, 22G, 45N, 49G,	2/2 2/2 6/8 , 35G, 3 () (47N, G) () (43 G) (39N,) (36N) 45G) (3	6/8 6/8 6/11 7G, 360 38G) (4 8N, 18G 51N, 2 (42N, 3 8G) (26	3/8 3/8 8/15 G) (8G, 3: 45N, 36N G) (7G) (37B 7N) (50N 6N, 51N, 4	0/2 0/2 0/3 5G, 1, 27G, , 20G, , 38N, 48G,
Pastorini 290 154 53.1 1482 5.11 5 17 50 30/313 49.0 Dickey 120 71 59.2 888 7.40 6 10 66t 13/138 64.2 Willis 1 0 0.0 0 0 0 0 0 39.6 Oilers 411 225 54.7 2370 5.77 11 27 66t 43/451 53.3	SCORING Butler Willis Alston Gresham Burrough Robinson Eaglin Hinton D. Parks B. Parks Dickey Oilers Opponents RUSHING Willis Gresham Robinson Pastorini Amundson Thomas Burrough Alston Dickey Jolley Hinton A. Johnson Oilers	TD RU 0 0 0 5 4 4 0 0 4 2 2 1 0 0 1 0 0 1 0 0 22 9	PA 0 1 4 1 2 0 0 1 1 1 1 26 No 171 104 31 15 1 6 7 7 1 1 1 386	RT 0 2 0 0 0 1 1 0 0 0 0 1 1 0 0 0 0 2 2 8 5 579 400 151 102 56 39 38 13 3 9 6 -2 -3 1388	PAT 21/21 21/21 22/53 Avg 3.4 4.4 3.3 3.7 7.6 13.0 9.9 -2.0 -3.0 3.6 3.6 3.6 3.6 3.6 3.6 3.6 3.6 3.6 3.6	FG 15/24 15/24 25/42 25 52 22 22 17 10 34 13 6 6 3 -2 -3 52	S TP 0 660 0 30 0 24 0 24 0 24 0 18 0 12 0 6 0 6 0 6 0 1 0 199 1 447 TD 4 2 2 0 0 0 0 0 0 0 9	Butler Oilers Opponents Butler: () (31N, 51N, 37G, 36G) (20G, 49G) 46G) () (43B) (44B, 51 Opponents: (40N, 48 47G, 26G) (26N, 17G) 22G, 36G) (47N, 41N, 36G, 46G) (9G) (44N, SACKS records not available Oilers 27.0, Opponent TACKLES (Solo-Assi	4/4 4/4 5/5 38G) () (8G) (9G, 31G) 1IN, 44G, 16 N, 44G, 11() (32G, 12G 30G, 22G, 45N, 49G,	2/2 2/2 6/8 , 35G, 3 () (47N, G) () (43 G) (39N,) (36N) 45G) (3	6/8 6/8 6/11 7G, 360 38G) (4 8N, 18G 51N, 2 (42N, 3 8G) (26	3/8 3/8 8/15 G) (8G, 3: 45N, 36N G) (7G) (37B 7N) (50N 6N, 51N, 4	0/2 0/2 0/3 5G, 1, 27G, , 20G, , 38N, 48G,
Dickey 120 71 59.2 888 7.40 6 10 66t 13/138 64.2 Willis 1 0 0.0 0 0.0 0 0 0 0 39.6 Oilers 411 225 54.7 2370 5.77 11 27 66t 43/451 53.3	SCORING Butler Willis Alston Gresham Burrough Robinson Eaglin Hinton D. Parks B. Parks Dickey Oilers Opponents RUSHING Willis Gresham Robinson Pastorini Amundson Thomas Burrough Alston Dickey Jolley Jolley Hinton A. Johnson Oilers Opponents	TD RU 0 0 0 0 0 0 0 0 0 0 0 0 0 0 0 0 0 0 0	PA 0 1 4 4 1 2 0 0 0 1 1 1 1 26 No 0 171 1 104 34 31 155 1 1 6 6 7 7 1 1 1 3866 576	RT 0 2 0 0 0 1 1 0 0 0 0 1 1 0 0 0 0 2 2 8 5 579 400 151 102 566 39 96 -2 38 133 9 6 -2 31388 2410	PAT 21/21 22/53 Avg 3.4 4.4 3.3 3.7 7.6 13.0 1.5 0.9 -2.0 -3.0 4.2	15/24 15/24 25/42 25/42 25/42 17/ 10 17/ 34 13 6 3 -2 -3 53t	S TP 0 660 0 30 0 24 0 24 0 24 0 18 0 18 0 12 0 6 6 0 6 0 6 0 1 0 199 1 447 TD 0 0 0 0 0 0 0 0 9 19	Butler Oilers Opponents Butler: () (31N, 51N, 51N, 37G, 36G) (20G, 49G) 46G) () (43B) (44B, 51Opponents: (40N, 48 47G, 26G) (26N, 17G) 22G, 36G) (47N, 41N, 36G, 46G) (9G) (44N, SACKS records not available Oilers 27.0, Opponen TACKLES (Solo-Assirecords not available	4/4 4/4 4/4 5/5 388G) () (8G) (9G, 31G) N, 44G, 16 N, 44G, 11 () (32G, 12G 30G, 22G, 45N, 49G,	2/2 2/2 6/8 3,5(G, 3) () (47N, G) () (45) 3) (39N, 45G) (33N, 45G) (30N, 45G) (40N, 45G)	6/8 6/8 6/11 76/11 76/386) (0 8N, 18G 51N, 2 4(2N, 3 4(2N, 3 4(2S), 2 6(3, 4(2S), 4(2S	3/8 3/8 8/15 G) (8G, 3: 45N, 36N F) 7G) (37B 7N) (50N SN, 51N,) (11G, 4	0/2 0/3 56, 1, 27G, , 20G, , 38N, 48G, 0G)
Willis 1 0 0.0 0 0.0 0 0 0 0 39.6 Oilers 411 225 54.7 2370 5.77 11 27 66t 43/451 53.3	SCORING Butler Willis Alston Gresham Burrough Robinson Eaglin Hinton D. Parks B. Parks Dickey Oilers Opponents RUSHING Willis Gresham Robinson Pastorini Amundson Thomas Burrough Alston Dickey Jolley Hinton A. Johnson Oilers Opponents	TD RU 0 0 0 0 5 4 4 0 0 4 2 2 1 0 0 1 0 0 0 0 1 0 0 0 0 22 9 53 19	PA 0 1 4 1 2 0 0 1 1 1 1 26 No 171 104 34 31 15 10 6 7 7 1 1 386 576	PT 0 2 0 0 0 0 1 1 0 0 0 0 0 0 0 0 0 0 0 0	21/21 21/21 3.4 3.8 4.4 3.3 3.7 1.5 0.9 0.9 3.6 4.2	15/24 15/24 25/42 25 52 22 177 10 17 34 4 13 6 3 3 -2 -3 52 53 tx	S TP 0 66 0 30 0 24 0 24 0 24 0 24 0 6 0 6 0 6 0 6 0 6 0 6 0 1 0 199 1 447 TD 4 2 2 0 0 0 0 0 0 1 0 1 0 1 0 0 0 0 1 0 1	Butler Oilers Opponents Butler: () (31N, 51N, 37G, 36G) (20G, 49G) 46G) () (43B) (44B, 51 Opponents: (40N, 48 47G, 26G) (26N, 17G) 22G, 36G) (47N, 41N, 36G, 46G) (9G) (44N, SACKS records not available Oilers 27.0, Opponen TACKLES (Solo-Assirecords not available	4/4 4/4 4/4 5/5 386) () (86) (9G, 31G) N, 44G, 16 N, 44G, 11 (32G, 12G 30G, 22G, 45N, 49G,	2/2 2/2 6/8 3, () (47N, G) () (47, G) () (48, G) () (36N) () (36N) () (36N) () (36N)	6/8 6/8 6/11 7G, 366 51N, 2 (42N, 3 68) (26 G, 42G	3/8 3/8 8/15 3) (8G, 3: 45N, 36N 5) 7G) (37B 7N) (50N 5N), 51N, 11G, 4	0/2 0/3 56G, 1, 27G, , 20G, , 38N, 48G, 0G)
Oilers 411 225 54.7 2370 5.77 11 27 66t 43/451 53.3	SCORING Butler Willis Alston Gresham Burrough Robinson Eaglin Hinton D. Parks Dickey Oilers Opponents Willis Gresham Robinson Fushing Willis Gresham Robinson Pastorini Amundson Thomas Burrough Alston Dickey Jolley Hinton A. Johnson Oilers Opponents PASSING Pastorini	TD RU 0 0 0 0 5 4 4 0 0 4 2 2 3 1 1 0 1 0 0 0 0 1 0 0 0 0 0 0 22 9 53 19	PA 0 1 4 1 2 0 0 1 1 1 1 26 No 77 1 1 386 77 1 1 386 576	RT 0 2 0 0 0 1 1 0 0 0 0 1 1 0 0 0 0 2 2 8 5 579 4000 151 102 566 39 38 13 9 6 -2 3 1388 2410 Cmp	21/21 21/21 22/53 Avg 3.4 3.8 4.4 3.3 7.6 6 13.0 9.9 -2.0 3.6 4.2	FG 15/24 15/24 25/42 25 522 27 17 34 13 6 6 3 3 -2 -3 52 53t	S TP 0 66 0 30 0 24 0 18 0 12 0 6 0 6 0 0 6 0 1 0 199 1 447 TD 4 2 2 0 0 0 0 1 0 0 0 0 0 9 19	Butler Oilers Opponents Butler: () (31N, 51N, 37G, 36G) (20G, 49G) 46G) () (43B) (44B, 51 Opponents: (40N, 48 47G, 26G) (26N, 17G) 22G, 36G) (47N, 41N, 36G, 46G) (9G) (44N, 58C) records not available Oilers 27.0, Opponent TACKLES (Solo-Assi records not available	4/4 4/4 4/4 5/5 386) () (86) (96, 316) N, 446, 16 N, 446, 110 ((326, 126 306, 226, 45N, 496, hts 43.0 ists-Total)	2/2 2/2 6/8 35G, 3 () (47N, G) () (47N, G) () (48G) (38N) 45G) 331G, 20	6/8 6/8 6/13 6/11 7G, 366 38G) (42N, 3 8G) (42N, 3 6G, 42G	3/8 3/8 8/15 3() (8G, 3:45N, 36N) 5() 7G) (37B 7N) (50N 5N, 51N, , 5) (11G, 4:45)	0/2 0/3 56G, 1, 27G, , 38N, 48G, 0G)
	SCORING Butler Willis Alston Gresham Burrough Robinson Eaglin Hinton D. Parks B. Parks Dickey Oilers Opponents RUSHING Willis Gresham Robinson Pastorini Amundson Thomas Burrough Alston Dickey Jolley Hinton A. Johnson Oilers Opponents	TD RU 0 0 0 0 0 0 0 0 0 0 0 0 0 0 0 0 0 0 0	PA 0 1 4 1 2 0 0 1 1 1 1 26 No 171 104 34 31 15 10 5 1 1 386 576	RT 0 2 0 0 0 1 1 0 0 0 0 1 1 0 0 0 0 2 2 8 5 7/ds 57/9 400 15/1 102 56 39 38 13 38 9 6 -2 -3 1388 2410 Cmp	PAT 21/21 21/21 22/53 Avg 3.4 4.3 3.3 7.6 6.1 3.0 9.2 -2.0 -3.0 6.4.2 Pcc 53.1.5 59.2	15/24 15/24 25/42 25/42 25/22 22/21 17/34 13/3 6 6 3 3 -2-2 53t 4 Ya	S TP 0 660 0 30 0 24 0 24 0 24 0 18 0 18 0 12 0 6 0 6 0 6 0 1 0 199 1 447 TD 4 2 2 0 0 0 0 0 9 19	Butler Oilers Opponents Butler: () (31N, 51N, 51N, 53G, 36G) (20G, 49G) 46G) () (43B) (44B, 51Opponents: (40N, 48I, 47G, 26G) (26N, 17G) 22G, 36G) (47N, 41N, 36G, 46G) (9G) (44N, 5ACKS) records not available Oilers 27.0, Opponent TACKLES (Solo-Assirecords not available oilers 27.0, 00pponent available oilers 27.0, 00pponent of available oilers 27.0, 00pponent oile	4/4 4/4 4/4 5/5 386) () (8G, 31G) N, 44G, 16 N, 44G, 110 () (32G, 12G 30G, 22G, 45N, 49G, hts 43.0 ists-Total)	2/2 2/2 6/8 3.5G, 3 () (47N, 3) (39N, 45G) (3 3) (39N, 45G) (3 3) (39N, 45G) (3 3) (39N, 45G) (3 4 5 6 6 6 6 6	6/8 6/8 6/8 6/11 7G, 366 51N, 2 84C) (26 G, 42G	3/8 3/8 8/15 G) (8G, 3: 45N, 36N G) (37B 7G) (37B 7N) (50N N), 51N, 1) (11G, 4:	0/2 0/2 0/3 56G, 1, 27G, 7, 38N, 48G, 0G)
Opponents 326 178 54.6 2466 7.56 26 17 77t 27/229 84.0	SCORING Butler Willis Alston Gresham Burrough Robinson Eaglin Hinton D. Parks B. Parks Dickey Oilers Opponents RUSHING Willis Gresham Robinson Pastorini Amundson Thomas Burrough Alston Dickey Jolley Hinton A. Johnson Oilers Opponents PASSING Pastorini Dickey Willis	TD RU 0 0 0 0 5 4 4 0 0 4 2 2 1 0 0 1 0 0 0 0 1 0 0 0 0 0 0 22 9 53 19	PA 0 1 4 4 1 2 0 0 0 1 1 1 1 26 No 0 171 1 104 34 31 155 1 1 6 6 7 7 1 1 386 576	RT 0 2 0 0 0 1 0 0 0 1 0 0 0 0 2 2 8 5 7/ds 579 400 0 151 102 56 39 8 13 9 6 -2 -3 1388 2410 Cmp 154 71 0	PAT 21/21 21/21 22/53 Avg 3.4 3.8 4.4 3.3 3.7 6.6 13.0 1.5 0.9 -2.0 -3.0 4.2 Pct 53.1.1 59.2 0.0	15/24 15/24 25/42 25/42 25/42 17 10 177 34 13 6 3 -2 -3 52 53 52	S TP 0 66 0 30 0 24 0 24 0 24 0 24 0 6 0 6 0 6 0 6 0 6 0 6 0 1 0 199 1 447 TD 4 2 2 0 0 0 0 0 0 1 0 1 0 0 0 0 1 0 1 0 0 0 0 0 1 0	Butler Oilers Opponents Butler: () (31N, 51N, 37G, 36G) (20G, 49G) 46G) () (43B) (44B, 51 Opponents: (40N, 48 47G, 26G) (26N, 17G) 22G, 36G) (47N, 41N, 36G, 46G) (9G) (44N, SACKS) records not available Oilers 27.0, Opponen TACKLES (Solo-Assirecords not available) TACKLES (50I-Assirecords not available) SACKS TECORD NOT SACKS TO SAC	4/4 4/4 4/4 5/5 386) () (86) (9G, 31G) N, 44G, 16 N, 44G, 17 1, 44G, 17 1, 45N, 49G, 11 15 15 16 17 17 10 0	2/2 2/2 6/8 3,5(3,3) (3,0) (47N, 6) () (47N, 45G) (3) (39N, 45G) (3 331G, 20	6/8 6/8 6/11 7G, 366 51N, 2 (42N, 3 66) (26 G, 42G	3/8 3/8 8/15 3/8 (8, 3: 45N, 36N 5) 7G) (37B 7N, 51N, 11G, 44 41 42 44 45 46 46	0/2 0/2 0/3 56, , 27G, , 20G, , 38N, 48G, 0G)
	SCORING Butler Willis Alston Gresham Burrough Robinson Eaglin Hinton D. Parks B. Parks Dickey Oilers Opponents RUSHING Willis Gresham Robinson Pastorini Amundson Thomas Burrough Alston Dickey Jolley Hinton A. Johnson Oilers Opponents PASSING Pastorini Dickey Willis	TD RU 0 0 0 0 5 4 4 0 0 4 2 2 1 0 0 1 0 0 0 0 1 0 0 0 0 0 0 22 9 53 19	PA 0 1 4 4 1 2 0 0 0 1 1 1 1 26 No 0 171 1 104 34 31 155 1 1 6 6 7 7 1 1 386 576	RT 0 2 0 0 0 1 0 0 0 1 0 0 0 0 2 2 8 5 7/ds 579 400 0 151 102 56 39 8 13 9 6 -2 -3 1388 2410 Cmp 154 71 0	PAT 21/21 21/21 22/53 Avg 3.4 3.8 4.4 3.3 3.7 6.6 13.0 1.5 0.9 -2.0 -3.0 4.2 Pct 53.1.1 59.2 0.0	15/24 15/24 25/42 25/42 25/42 17 10 177 34 13 6 3 -2 -3 52 53 52	S TP 0 66 0 30 0 24 0 24 0 24 0 24 0 6 0 6 0 6 0 6 0 6 0 6 0 1 0 199 1 447 TD 4 2 2 0 0 0 0 0 0 1 0 1 0 0 0 0 1 0 1 0 0 0 0 0 1 0	Butler Oilers Opponents Butler: () (31N, 51N, 37G, 36G) (20G, 49G) 46G) () (43B) (44B, 51 Opponents: (40N, 48 47G, 26G) (26N, 17G) 22G, 36G) (47N, 41N, 36G, 46G) (9G) (44N, SACKS) records not available Oilers 27.0, Opponen TACKLES (Solo-Assirecords not available) TACKLES (50I-Assirecords not available) SACKS TECORD NOT SACKS TO SAC	4/4 4/4 4/4 5/5 386) () (86) (9G, 31G) N, 44G, 16 N, 44G, 17 1, 44G, 17 1, 45N, 49G, 11 15 15 16 17 17 10 0	2/2 2/2 6/8 3,5(3,3) (3,0) (47N, 6) () (47N, 45G) (3) (39N, 45G) (3 331G, 20	6/8 6/8 6/11 7G, 366 51N, 2 (42N, 3 66) (26 G, 42G	3/8 3/8 8/15 3/8 (8, 3:45N, 36N;) 7G) (37B 7S) (50N NN, 51N, 1) (11G, 4:45) Ratii	0/2 0/2 0/3 56, , 27G, , 20G, , 38N, 48G, 0G)
	SCORING Butler Willis Alston Gresham Burrough Robinson Eaglin Hinton D. Parks Dickey Oilers Opponents RUSHING Willis Gresham Robinson Pastorini Amundson Thomas Burrough Alston Dickey Jolley Hinton A. Johnson Oilers Opponents	TD RU 0 0 0 5 4 4 0 0 4 2 2 2 1 0 0 1 0 0 0 0 1 0 0 0 0 0 0 0 22 9 53 19	PA 0 1 4 4 1 1 2 0 0 0 1 1 1 1 26 No 0 1 7 1 1 1 1 1 1 1 1 1 1 1 1 1 1 1 1 1	RT 0 2 0 0 0 0 1 1 0 0 0 0 0 0 0 0 0 0 0 0 0 0	PAT 21/21 21/21 22/23 Avg 3.4.4.4.3.3.7.6.6 13.0.9.2.0.0.54.7.6 59.2.0.0.0.54.7.6 54.7.6 54.7.6 59.2.0.0.0.54.7.6 54.7.6 54.7.6 54.7.6 54.7.6 54.7.6 54.7.6 55.7.6 54.7.7.6 54.7.6 54.7.6 54.7.6 54.7.6 54.7.6 54.7.6 54.7.6 54.7.6 54.7.6 54.7.6 54.7.6 54.7.6 54.7.6 54.7.6 54.7.6 54.7.6 54.7.6 54.7.7.6 54.7.6 54.7.6 54.7.6 54.7.6 54.7.6 54.7.6 54.7.6 54.7.6 54.7.6 54.7.6 54.7.6 54.7.6 54.7.6 54.7.6 54.7.6 54.7.6 54.7.6 54.7.0 54.7.6 54.7.6 54.7.0 54.	15/24 15/24 25/42 25/42 25/22 22 177 10 17 34 41 33 -2 -3 52 53t	S TP 0 66 0 30 0 24 0 24 0 24 0 24 0 6 0 6 0 6 0 6 0 6 0 6 0 19 1 447 TD 4 2 2 0 0 0 0 0 0 0 19 19 19 19 70 19 10 10 10 10 10 10 10 10 10 10 10 10 10	Butler Oilers Opponents Butler: () (31N, 51N, 37G, 36G) (20G, 49G) 46G) () (43B) (44B, 51 Opponents: (40N, 48 47G, 26G) (26N, 17G) 22G, 36G) (47N, 41N, 36G, 46G) (9G) (44N, 58CKS) records not available Oilers 27.0, Opponent TACKLES (Solo-Assirecords not available) TACKLES (Solo-Assirecords not available) 6/Att TD 5.11 5 7.40 6 0.0 0 5.77 11	4/4 4/4 4/4 4/4 5/5 3869) () 866) () 9G, 31G) NN, 44G, 16 N, 44G, 11() (32G, 12G 30G, 22G, 45N, 49G, hts 43.0 ists-Total) Int 17 10 0 27	2/2 2/2 6/8 3, 35G, 3 3, 0) (47N, G) () (47N, G) () (47N, G) () (47N, G) () (47N, G) () (48G, G) (38N) 45G, G) (38N) 50G, 66G, 0 66G, 0 66G, 0	6/8 6/8 6/11 6/11 51N, 2 6/21, 3 6/3 8G) (2 6/42N, 3 6/42N, 3 6/4N, 3 6/4	3/8 3/8 8/15 3/8 (8G, 3:45N, 36N, 3:5) 7G) (37B, 7N) (50N, 5:1N, 5:1N, 5:1N, 5:1N, 5:1) (11G, 4:45N,	0/2 0/3 56G, 1, 27G, , 20G, , 38N, 48G, 0G)

	USUAL STARTING LINEUP
OFFEN	
WR	Ken Burrough (00)
LT	Tom Funchess (66)
LG	Solomon Freelon (69)
С	Sam Gruneisen (57)
RG	Al Jenkins (60)
RT	Elbert Drungo (75)
	Levert Carr (63)
TE	Mack Alston (82)
WR QB	Billy Parks (20) Dan Pastorini (7)
QD	Lynn Dickey (10)
RB	Bob Gresham (36)
FB	Fred Willis (44)
10	ried Willis (44)
DEFEN	ISE
LE	Tody Smith (10)
LT	Al Cowlings (76)
RT	John Matuszak (78)
RE	Elvin Bethea (65)
LLB	Floyd Rice (85)
	Ralph Cindrich (55)
MLB	Gregg Bingham (54)
RLB	Guy Roberts (56)
LCB	Zeke Moore (22)
RCB	Willie Alexander (19)
SS	Jeff Severson (37)
FS	Bob Atkins (48)
	Joe Blahak (27)
CDECL	ALISTS
K	Skip Butler (2)
P	Skip Butler (2)
г	Dan Pastorini (7)
	Dali Pasiolili (1)
Pro Bo	owl
	d Gillman; Head Coach: Bill Peterson (first five
games), Sid Gillman (last nine games)
	Coaches: Bruce Beatty (DL), Andy Bourgeois (ST),
	d Boyette (special assignments), Lew Carpenter Earnel Durden (off. backs), King Hill (QB), Joe Madro
	Earner Durden (on: backs), King Hill (QB), Joe Madro Burnie Miller (DB), Larry Peccatiello (LB)
(OL), D	Tallie Willie (DD), Lally Feccation (LD)

AMERICAN FOOT	BALL C	ONFERE	NCE ST	ANDINGS
AFC EAST	W	L	Т	Pct
Miami	12	2	0	.857
Buffalo	9	5	0	.643
New England	5	9	0	.357
Baltimore	4	10	0	.286
N.Y. Jets	4	10	0	.286
AFC CENTRAL	W	L	Т	Pct
Cincinnati	10	4	0	.714
* Pittsburgh	10	4	0	.714
Cleveland	7	5	2	.571
Houston	1	13	0	.071
AFC WEST	W	L	Т	Pct
Oakland	9	4	1	.679
Denver	7	5	2	.571
Kansas City	7	5	2	.571
San Diego	2	11	1	.179
NFC EAST	w	L	т	Pct
Dallas	10	4	0	.714
* Washington	10	4	0	.714
Philadelphia	5	8	1	.393
St. Louis	4	9	1	.321
N.Y. Giants	2	11	1	.179
NFC CENTRAL	w	Ĺ	Т	Pct
Minnesota	12	2	0	.857
Detroit	6	7	1	.464
Green Bay	5	7	2	.429
Chicago	3	11	0	.214
NFC WEST	W	L	Т	Pct
Los Angeles	12	2	0	.857
Atlanta	9	5	0	.643
New Orleans	5	9	0	.357
San Francisco	5	9	0	.357
* Wild Card for Playo	offs			

History Tennessee Titans 2021 Media Guide

1972 SEASON (1-13 REGULAR SEASON, 0-0 PLAYOFFS) · 4TH PLACE AFC CENTRAL

				11-	1/2	S)E/A	71	J	II-I3 KEUI
DATE	OPP	ONENT	г	sco	RE	W/L		ATT	RECEIVIN
Sep. 17	at De	nver		17	7-30	L		1,656	Willis LG
Sep. 24	at Mia				3-34	L		7,821	Willis TM
Oct. 1	NY JI				6-20	W		1,423	Smith G
Oct. 9 Oct. 15		AND)-34	L		1,378	Smith TM
Oct. 15		tsburgh /ELAN			7-24 7-23	L L		2,929 8,113	Burrough Reed
Oct. 22		cinnat			7-30	Ĺ		9,409	Joiner TM
Nov. 5		eveland)-20	Ĺ		1,985	Granger
Nov. 12		ADELF			7-18	L		1,175	Robinson I
Nov. 19	GRE	EN BA	Y	10)-23	L	41	1,752	Robinson ¹
Nov. 26		n Dieg	0)-34	L	46	5,289	Beirne
Dec. 3	at Atl			10)-20	L		3,850	Dawson
Dec. 10		SBURG		4-	3-9	L		5,528	Rodgers
Dec. 17	CINC	INNAT	ı	- 17	7-61	L	34	2,482	R. Holmes A. Johnsor
					TITANS			OPP	Walsh TM
Total First D	owns				183			263	Oilers
Rushing					80			147	Opponent
Passing					88			100	
Penalty					15			16	INTERCE
3rd Dow		de/Att			49/184		75	5/185	Atkins
3rd Down		J = / A ++			26.6			40.5	Charles
4th Dowr		Je/All			1/4 25.0				B. Johnson Alexander
Possession					42:51		4	17:09	Oilers
Total Net Yar					3191			4734	Opponent
Avg. Per		е			227.9			338.1	
Total Pla	ys				817			894	PUNTING
Avg. Per					3.9			5.3	Pastorini
Net Yards Ru					1518			2591	S. Butler
Avg. Per		е			108.4		1	185.1	Oilers
Total Rus Net Yards Pa		,			397 1673			546 2143	Opponent
Avg. Per					119.5			2143 153.1	PUNT RET
Sacked/					45/372			1/172	Houston
Gross Ya					2045			2315	Moore
Att./Com	p.				375/181		324	4/174	A. Johnson
Completi					48.3			53.7	Oilers
Had Inte		ed			23			6	Opponent
Punts/Avera					85/41.0			/42.1	
Net Punting Penalties/Ya					85/36.6 66/581			/36.8 9/741	KICKOFF
Fumbles/Bal		ŀ			30/10			29/18	Rodgers B. Johnsor
Touchdowns		•			18		-	40	Jolley
Rushing					7			23	A. Johnson
Passing					10			12	Cole TM
Returns					1			5	R. Holmes
				_					Granger
BY PERIODS	5	1	2	3				PTS	Moore
Oilers Opponents		17 81	47 99	46 73				164 380	Oilers Opponent
- - - - - - - - - - - - - -									
SCORING	TD	RU	PA	RT	PAT	FG	S	TP	FIELD GO
S. Butler	0	0	0	0	15/16	12/19	0	51	S. Butler
Burrough	4	0	4	0			0	24	Moseley
Robinson LG		3	0	0			0	18	Oilers
Robinson TM Joiner TM	3 2	0	0 2	0			0	18 12	Opponent
Pastorini	2	2	0	0			0	12	S. Butler:
Rodgers	2	2	0	0			0	12	() (43N, 38
Willis LG	2	0	2	0			0	12	(27G)
Willis TM	2	0	2	0			0	12	Moseley:
Beirne	1	0	1	0			0	6	Opponent
Dawson	1	0	1	0			0	6	(35N, 28G)
Walsh TM	1	0	0	1	2/2	1/0	0	6	32G) (22N
Moseley Oilers	0 18	7	0 10	0 1	17/18	1/2 13/21	0 0	5 164	(32N, 27G
Opponents	40	23	12	5	39/40	33/40	1	380	SACKS
оррононио				•		00/10	•	-	records no
RUSHING			No	Yds	Avg	L Lg		TD	Oilers 24.0
Willis LG			134	461				0	
Willis TM			92	334				0	TACKLES
Robinson LG			107	449				3	records no
Robinson TM			86	355				3	
Pastorini Rodgers			38 71	205 204				2	
Granger			42	175				0	
R. Holmes			43	173				0	
Walsh TM			8	36				0	
A. Johnson			11	13				0	
Joiner TM			2	12) 9		0	
Baker			1	9				0	
Nix			3	3				0	
Oilers Opponents			397 546	1518 2591				7 23	
PASSING		Att	(Стр	Pc		ards		ds/Att
Pastorini		299		144	48.2		1711 207		5.72
Nix Paker		63		33	52.4		287		4.56
Baker Willis LG		10 4		4 1	40.0 25.0		47 16		4.70 4.00
Willis TM		3		0	0.0		0		0.00
		~==		404	40.0				

I-13 KEUUL		UN,	יו ט-ט		11121.	411
DECENTING		No	Yds	Ava	La	TD
RECEIVING Willis LG		45	297	Avg 6,6	<u>Lg</u> 27	2
Willis TM		36	251	7.0	27	2
Smith G		30	316	10.5	25	0
Smith TM		20	218	10.9	24	0
Burrough		26	521	20.0	80t	4
Reed		19	251	13.2	29	0
Joiner TM		16	306	19.1	82t	2
Granger		15	74	4.9	20	0
Robinson LG		14	112	8.0	24	0
Robinson TM		14	112	8.0	24	0
Beirne		7	95	13.6	19	1
Dawson		6	78	13.0	20	1
Rodgers		6	61	10.2	15	0
R. Holmes		6	32	5.3	13	0
A. Johnson		6	24	4.0	16	0
Walsh TM		4	22	5.5	16	0
Oilers		181	2045	11.3	82t	10
Opponents		174	2315	13.3	68t	12
	0110					
INTERCEPTION	ONS	No	Yds	Avg	Lg	<u>TD</u>
Atkins		2	37	18.5	34	0
Charles		2 1	6	3.0	6	0
B. Johnson		1	34	34.0	34	0
Alexander			16	16.0	16	0
Oilers		6	93	15.5	34	0
Opponents		23	319	13.9	63t	3
PUNTING	No Yds	Avg	Net	тв	In Lg	В
Pastorini	82 3381				0 63	
S. Butler	3 105				0 47	0
Oilers	85 3486				0 63	1
Opponents	61 2569				0 60	2
			Mala	A	1.4	TD
PUNT RETUR	RNS No	FC	Yds	Avg	Lg	TD
Houston	25	FC 7	148	5.9	Lg 33	0
Houston Moore	25 7	7 2			33 19	0
Houston Moore A. Johnson	25 7 2	7 2 1	148 15 0	5.9 2.1 0.0	33 19 0	0 0 0
Houston Moore A. Johnson Oilers	25 7 2 34	7 2 1	148 15 0 163	5.9 2.1 0.0 4.8	33 19 0 33	0 0 0
Houston Moore A. Johnson	25 7 2	7 2 1	148 15 0	5.9 2.1 0.0	33 19 0	0 0 0
Houston Moore A. Johnson Oilers Opponents	25 7 2 34 31	7 2 1 10 27	148 15 0 163 299	5.9 2.1 0.0 4.8 9.6	33 19 0 33 85t	0 0 0 0
Houston Moore A. Johnson Oilers Opponents KICKOFF RE	25 7 2 34 31	7 2 1 10 27	148 15 0 163 299 Yds	5.9 2.1 0.0 4.8 9.6	33 19 0 33 85t	0 0 0 0 1
Houston Moore A. Johnson Oilers Opponents KICKOFF RE Rodgers	25 7 2 34 31	7 2 1 10 27 No 17	148 15 0 163 299 Yds 335	5.9 2.1 0.0 4.8 9.6 Avg 19.7	33 19 0 33 85t Lg 32	0 0 0 0 1 TD
Houston Moore A. Johnson Oilers Opponents KICKOFF RE Rodgers B. Johnson	25 7 2 34 31	7 2 1 10 27 No 17 13	148 15 0 163 299 Yds 335 230	5.9 2.1 0.0 4.8 9.6 Avg 19.7 17.7	33 19 0 33 85t Lg 32 29	0 0 0 0 1 TD
Houston Moore A. Johnson Oilers Opponents KICKOFF RE Rodgers B. Johnson Jolley	25 7 2 34 31	7 2 1 10 27 No 17 13 11	148 15 0 163 299 Yds 335 230 267	5.9 2.1 0.0 4.8 9.6 Avg 19.7 17.7 24.3	33 19 0 33 85t Lg 32 29 43	0 0 0 0 1 1 TD 0 0
Houston Moore A. Johnson Oilers Opponents KICKOFF RE Rodgers B. Johnson Jolley A. Johnson	25 7 2 34 31	7 2 1 10 27 No 17 13 11 7	148 15 0 163 299 Yds 335 230 267 154	5.9 2.1 0.0 4.8 9.6 Avg 19.7 17.7 24.3 22.0	33 19 0 33 85t Lg 32 29 43 28	0 0 0 0 1 1 TD 0 0 0
Houston Moore A. Johnson Oilers Opponents KICKOFF RE Rodgers B. Johnson Jolley A. Johnson Cole TM	25 7 2 34 31	7 2 1 10 27 No 17 13 11 7 2	148 15 0 163 299 Yds 335 230 267 154 41	5.9 2.1 0.0 4.8 9.6 19.7 17.7 24.3 22.0 20.5	33 19 0 33 85t Lg 32 29 43 28 21	0 0 0 0 1 1 TD 0 0 0
Houston Moore A. Johnson Oilers Opponents KICKOFF RE Rodgers B. Johnson Jolley A. Johnson Cole TM R. Holmes	25 7 2 34 31	7 2 1 10 27 No 17 13 11 7 2	148 15 0 163 299 Yds 335 230 267 154 41 39	5.9 2.1 0.0 4.8 9.6 19.7 17.7 24.3 22.0 20.5 19.5	33 19 0 33 85t Lg 32 29 43 28 21 21	0 0 0 1 1 TD 0 0 0 0
Houston Moore A. Johnson Oilers Opponents KICKOFF RE Rodgers B. Johnson Jolley A. Johnson Cole TM R. Holmes Granger	25 7 2 34 31	7 2 1 10 27 No 17 13 11 7 2 2	148 15 0 163 299 Yds 335 230 267 154 41 39 5	5.9 2.1 0.0 4.8 9.6 19.7 17.7 24.3 22.0 20.5 19.5 5.0	33 19 0 33 85t Lg 32 29 43 28 21 21 5	0 0 0 0 1 1 TD 0 0 0 0 0
Houston Moore A. Johnson Oilers Opponents KICKOFF RE Rodgers B. Johnson Jolley A. Johnson Cole TM R. Holmes Granger Moore	25 7 2 34 31	7 2 1 10 27 No 17 13 11 7 2 2 1	148 15 0 163 299 Yds 335 230 267 154 41 39 5 22	5.9 2.1 0.0 4.8 9.6 19.7 17.7 24.3 22.0 20.5 19.5 5.0 22.0	33 19 0 33 85t Lg 32 29 43 28 21 21 5	0 0 0 1 1 TD 0 0 0 0 0 0
Houston Moore A. Johnson Oilers Opponents KICKOFF RE Rodgers B. Johnson Jolley A. Johnson Cole TM R. Holmes Granger Moore Oilers	25 7 2 34 31	7 2 1 10 27 No 17 13 11 7 2 2 1 1	148 15 0 163 299 Yds 335 230 267 154 41 39 5 22	5.9 2.1 0.0 4.8 9.6 19.7 17.7 24.3 22.0 20.5 19.5 5.0 22.0 20.2	33 19 0 33 85t Lg 32 29 43 28 21 21 5 22 43	0 0 0 1 1 TD 0 0 0 0 0 0 0
Houston Moore A. Johnson Oilers Opponents KICKOFF RE Rodgers B. Johnson Jolley A. Johnson Cole TM R. Holmes Granger Moore	25 7 2 34 31	7 2 1 10 27 No 17 13 11 7 2 2 1	148 15 0 163 299 Yds 335 230 267 154 41 39 5 22	5.9 2.1 0.0 4.8 9.6 19.7 17.7 24.3 22.0 20.5 19.5 5.0 22.0	33 19 0 33 85t Lg 32 29 43 28 21 21 5	0 0 0 1 1 TD 0 0 0 0 0 0
Houston Moore A. Johnson Oilers Opponents KICKOFF RE Rodgers B. Johnson Jolley A. Johnson Cole TM R. Holmes Granger Moore Oilers	25 7 2 34 31 TURNS	7 2 1 10 27 No 17 13 11 7 2 2 1 1 1 54 28	148 15 0 163 299 Yds 335 230 267 154 41 39 5 22	5.9 2.1 0.0 4.8 9.6 19.7 17.7 24.3 22.0 20.5 19.5 5.0 22.0 20.2	33 19 0 33 85t Lg 32 29 43 28 21 21 5 22 43	0 0 0 1 1 TD 0 0 0 0 0 0 0
Houston Moore A. Johnson Oilers Opponents KICKOFF RE Rodgers B. Johnson Jolley A. Johnson Cole TM R. Holmes Granger Moore Oilers Opponents	25 7 2 34 31 TURNS	7 2 1 10 27 No 17 13 11 7 2 2 1 1 1 54 28	148 15 0 163 299 Yds 335 230 267 154 41 39 5 22 1093 547	5.9 2.1 0.0 4.8 9.6 19.7 17.7 24.3 22.0 20.5 19.5 5.0 22.0 20.2 19.5	33 19 0 33 85t Lg 32 29 43 28 21 21 5 22 43 78	0 0 0 1 TD 0 0 0 0 0 0 0
Houston Moore A. Johnson Oilers Opponents KICKOFF RE Rodgers B. Johnson Jolley A. Johnson Cole TM R. Holmes Granger Moore Oilers Opponents FIELD GOAL:	25 7 2 34 31 TURNS	7 2 1 10 27 No 17 13 11 7 2 2 1 1 54 28 1-19	148 15 0 163 299 Yds 335 230 267 154 41 39 5 22 1093 547 20-29	5.9 2.1 0.0 4.8 9.6 19.7 17.7 24.3 22.0 20.5 19.5 5.0 22.0 20.2 19.5	33 19 0 33 85t Lg 32 29 43 28 21 21 5 5 22 43 78	0 0 0 1 TD 0 0 0 0 0 0 0 0 0
Houston Moore A. Johnson Oilers Opponents KICKOFF RE Rodgers B. Johnson Jolley A. Johnson Cole TM R. Holmes Granger Moore Oilers Opponents FIELD GOAL: S. Butler	25 7 2 34 31 TURNS	7 2 1 10 27 No 17 13 11 7 2 2 1 1 1 54 28 1-19 3/3	148 15 0 163 299 Yds 335 230 267 154 41 39 5 22 1093 547 20-29 3/5	5.9 2.1 0.0 4.8 9.6 19.7 17.7 24.3 22.0 20.5 19.5 5.0 22.0 20.2 19.5 30-39 3/4	33 19 0 33 85t Lg 32 29 43 28 21 21 5 22 43 78	0 0 0 1 TD 0 0 0 0 0 0 0 0 0 0 0 0
Houston Moore A. Johnson Oilers Opponents KICKOFF RE Rodgers B. Johnson Jolley A. Johnson Cole TM R. Holmes Granger Moore Oilers Opponents FIELD GOAL S. Butler Moseley	25 7 2 34 31 TURNS	7 2 1 10 27 No 17 13 11 7 2 2 1 1 1 54 28 1-19 3/3 0/0	148 15 0 163 299 Yds 335 230 267 154 41 39 5 22 1093 547 20-29 3/5 1/1	5.9 2.1 0.0 4.8 9.6 19.7 17.7 24.3 22.0 20.5 19.5 5.0 22.0 20.2 19.5 30-39 3/4 0/0	33 19 0 33 85t Lg 32 29 43 28 21 21 5 22 43 78 40-49 3/6 0/1	0 0 0 1 1 TD 0 0 0 0 0 0 0 0 0 0 0 0 0 0 0 0 0 0
Houston Moore A. Johnson Oilers Opponents KICKOFF RE Rodgers B. Johnson Jolley A. Johnson Cole TM R. Holmes Granger Moore Oilers Opponents FIELD GOAL S. Butler: () () (43N, 38G) (27G) Moseley: (41I	25 7 2 34 31 TURNS	7 2 1 10 27 No 17 13 11 7 2 2 1 1 1 54 28 1-19 3/3 3/3 8/8 20G, 1 4/9G, 4' () () () () () ()	148 15 0 163 299 Yds 335 230 154 41 39 5 22 1093 3/5 1/1 4/6 8/9 2G) (24 7G) (37(5.9 2.1 0.0 4.8 9.6 19.7 17.7 17.7 17.7 19.5 19.5 5.0 22.0 22.0 22.0 3/4 11/13 B, 42B) G) (25B	33 19 0 33 85t Lg 32 29 43 28 21 21 5 22 43 3/6 0/1 3/7 4/8 () (46G) (4, 53N, 34G)	0 0 0 0 1 1 1 0 0 0 0 0 0 0 0 0 0 0 0 0
Houston Moore A. Johnson Oilers Opponents KICKOFF RE Rodgers B. Johnson Jolley A. Johnson Cole TM R. Holmes Granger Moore Oilers Opponents FIELD GOAL S. Butler: () (() (43N, 38G) (27G) Moseley: (41) Opponents: (41)	25 7 2 34 31 TURNS	7 2 1 1 10 27 No 17 13 11 7 2 2 1 1 1 54 28 1-19 3/3 8/8 20G, 1 (49G, 4**)	148 15 0 163 299 Yds 335 267 154 41 39 5 22 1093 547 20-29 3/5 1/1 4/6 8/9 20) (24 7G) (37(5.9 2.1 1 0.0 4.8 9.6 4.8 9.6 19.7 24.3 22.0 20.5 19.5 5.0 20.2 20.2 29.5 3/4 11/13 B, 42B, G) (25B	33 19 0 33 85t Lg 32 29 43 28 21 21 5 22 43 78 40-49 3/6 0/1 3/7 4/8 () (46G) (4, 53N, 34G)	0 0 0 0 1 TD 0 0 0 0 0 0 0 0 0 0 0 0 0 0 0 0 0 0
Houston Moore A. Johnson Oilers Opponents KICKOFF RE Rodgers B. Johnson Jolley A. Johnson Cole TM R. Holmes Granger Moore Oilers Opponents FIELD GOAL: S. Butler Moseley Oilers Opponents S. Butler: () () (43N, 38G) (27G) Moseley: (411 Opponents: (35N, 28G) (4	25 7 2 34 31 TURNS S (36N, 13G) (36N, 13G) (36N, 13G) (15G, 29G, 4 21, 33G, 33	7 2 1 1 10 27 No 17 13 11 7 2 2 1 1 1 1 54 28 1-19 3/3 0/0 3/3 8/8 8/9 G, 1 (49G, 4**	148 15 0 163 299 Yds 335 230 230 257 154 41 1093 547 20-29 3/5 1/1 4/6 (3/7) (3/7) () () () () () () () () () () () () () (5.9 2.1 1 0.0 4.8 9.6 4.8 9.6 19.7 17.7 24.3 22.0 20.5 5.0 22.0 20.2 3/4 0/0 3/4 11/13 B, 42B) (0) (0) (1) (0) (1) (2) (5) (1) (1) (2) (2) (2) (2) (2) (3) (4) (4) (4) (4) (4) (4) (4) (4) (4) (4	33 19 0 33 85t Lg 32 29 43 28 21 5 22 43 78 40-49 3/6 0/1 3/7 4/8 () (46G) (4 53N, 34G)	0 0 0 0 1 1 TD 0 0 0 0 0 0 0 0 0 0 0 0 0 0 0 0 0 0
Houston Moore A. Johnson Oilers Opponents KICKOFF RE Rodgers B. Johnson Jolley A. Johnson Cole TM R. Holmes Granger Moore Oilers Opponents FIELD GOAL S. Butler: () (() (43N, 38G) (27G) Moseley: (41) Opponents: (41)	25 7 2 34 31 TURNS S S (36N, 13G) (N, 20G) () () (15G, 29G, 4 2N, 33G, 33 3G, 52G, 22C	7 2 1 10 27 No 17 13 11 7 2 2 1 1 1 54 28 1-19 3/3 3/3 8/8 20G, 1 (49G, 4 (4) () () () () () () () () () () () () ()	148 15 0 163 299 Yds 335 230 154 41 39 5 22 1093 5547 20-29 3/5 1/1 4/6 8/9 (37) (37) (10) () () () () () () () () () () () () ()	5.9 2.1 1 0.0 4.8 9.6 4.8 9.6 19.7 17.7 17.7 24.3 22.0 20.5 5.0 22.0 20.2 19.5 5.0 3/4 11/13 B, 42B, G) (25B () () () () () () (3/49N, 126, 3/3) (3/49N, 126, 3/3) (3/6) () () () () () () () () () () () () ()	33 19 0 33 85t Lg 32 29 43 28 21 21 5 22 43 3/6 0/1 3/7 4/8 () (46G) (4, 53N, 34G) 46G, 35G 6) (46N, 1 18N, 31G,	0 0 0 0 1 1 TD 0 0 0 0 0 0 0 0 0 0 0 0 0 0 0 0 0 0

ot available

.0, Opponents 45.0

(Solo-Assists-Total)

ot available

PASSING	Att	Cmp	Pct	Yards	Yds/Att	TD	Int	Lg	Sk/Yds	Rating
Pastorini	299	144	48.2	1711	5.72	7	12	82t	37/310	57.1
Nix	63	33	52.4	287	4.56	3	6	19	6/45	41.0
Baker	10	4	40.0	47	4.70	0	4	18	2/17	15.4
Willis LG	4	1	25.0	16	4.00	0	1	16	0/0	4.2
Willis TM	3	0	0.0	0	0.00	0	1	0	0/0	0.0
Oilers	375	181	48.3	2045	5.45	10	23	82t	45/372	48.4
Opponents	324	174	53.7	2315	7.15	12	6	68t	24/172	81.2

USUAL STARTING LINEUP OFFENSE

Charlie Joiner (18) WR Dave Smith (87) Tom Funchess (66) LG Tom Regner (60) С Calvin Hunt (51) RG Ron Saul (64) RT Levert Carr (63) Alvin Reed (89) Ken Burrough (00) TE WR Dan Pastorini (7) Paul Robinson (18) RB

Fred Willis (44) Hoyle Granger (30)

DEFENSE

FB

Pat Holmes (79) LE LT Mike Tilleman (78) RT Leo Brooks (73) Elvin Bethea (65) Floyd Rice (85) RE LLB Ron Pritchard (58) Garland Boyette (52) RLB Phil Croyle (59) George Webster (90) Willie Alexander (19) LCB Benny Johnson (33) **Ken Houston (29)** John Charles (25) RCB SS FS

SPECIALISTS

Skip Butler (2) Dan Pastorini (7)

Pro Bowl

GM: John Breen; Head Coach: Bill Peterson

Asst. Coaches: Don Breaux (off. backs), Dan Henning (QB/ WR), King Hill (special assignments), Joe Madro (OL), Lar-ry Peccatiello (LB), Jackie Simpson (DB), Jerry Smith (DL)

AMERICAN FOOTBALL CONFERENCE STANDINGS AFC EAST W L Pct

Miami	14	0	0	1.000
N.Y. Jets	7	7	0	.500
Baltimore	5	9	0	.357
Buffalo	4	9	1	.321
New England	3	11	0	.214
AFC CENTRAL	W	L	Т	Pct
Pittsburgh	11	3	0	.786
* Cleveland	10	4	0	.714
Cincinnati	8	6	0	.571
Houston	1	13	0	.071
AFC WEST	W	L	Т	Pct
Oakland	10	3	1	.750
Kansas City	8	6	0	.571
Denver	5	9	0	.357
San Diego	4	9	1	.321

NATIONAL FOOTBALL CONFERENCE STANDINGS

NFC EAST	W	L	Т	Pct
Washington	11	3	0	.786
* Dallas	10	4	0	.714
N.Y. Giants	8	6	0	.571
St. Louis	4	9	1	.321
Philadelphia	2	11	1	.179
NFC CENTRAL	W	L	Т	Pct
Green Bay	10	4	0	.714
Detroit	8	5	1	.607
Minnesota	7	7	0	.500
Chicago	4	9	1	.321
NFC WEST	W	L	Т	Pct
San Francisco	8	5	1	.607
Atlanta	7	7	0	.500
Los Angeles	6	7	1	.464
New Orleans	2	11	1	.179

1971 SEASON (4-9-1 REGULAR SEASON, O-O PLAYOFFS) · 3RD PLACE AFC CENTRAL

DATE OPPOWENT SCORE WIL ATT WILLIAM WILLIA	,																
Sep_26																	
Oct 10 MCM MCRILEANS 13-13 T 47-506 Med C 25 408 16.3 36 1.5																	
Oct. 17 DETROIT 1-32 L 50,041 Surrough 25 370 14,8 621 17 Oct. 24 Oct. 24 Oct. 25																	
Oct 1																	
Cont. 2 Cont. Cont. Name				on													
Oct 3																	
New 7																	
Nov. 2 at Chichmate 1.3-28 L. 94,705 Nov. 2 at Chichmate 1.3-28 L. 94,705 Nov. 2 at Chichmate 1.3-28 L. 93,707 Nov. 2 at Chichmate 1.3-28 Nov. 2 at C											VI						
No. 28 CLEVELAND 1-28 L 59,300 No. 28 CLEVELAND 23-37 L 37,778 No. 28 CLEVELAND 23-37 L 37,778 No. 28 CLEVELAND 23-38 W 37,778 No. 28 CLEVELAND 23-38 W 37,778 No. 29 CLEVELAND 23-38 W 37,778 No. 29 CLEVELAND 23-38 W 37,778 No. 19 SAN DIEGO 49-33 W 44-34 No. 19 SAN DIEGO 49-33 W 44-34 No. 19 SAN DIEGO 49-34 W 49-34 No. 19 SAN DIEGO 49-34 W				land													
Nov. 28	Nov. 14	at Oa	akland		21	-41	L	54	,705	Post TM						28	
Dec. 12 at Berlia 29-3 W 37,78 Dec. 19 SAN DIEGO 49-33 W 39,798 Dec. 19 SAN DIEGO 49-33 W 39,999 Dec. 19 Dec. 19 SAN DIEGO 49-33 W 39,999 Dec. 19 Dec.																	
Dec. 19																	
Dec. 19	Dec. 5	PITT	SBUR	GΗ						Walsh					6.0		1
Total First Downs	Dec. 12	at Bu	ıffalo		20	-14	W	28	,107	Sledge			6	32	5.3	10	
Total First Downs	Dec. 19	SAN	DIEGO)	49	-33	W	35	,959	Richardson			4	17	4.3	9	
Total First Downs 201 727 728 728 729																	
Pushing					1			-		Opponents			180	2416	13.4	64	11
Pensiling			i														
Penalty											IONS						
Sard Down Made/Att	Passing									Houston					24.4		
Art Down Pict. 4th Down Made/Att. 500 500 500 500 Flower Search May 500 500 Total Net Yards Resimg 301 321 375 Total Net Yards Rushing 1106 1723 Avg. Per Game 790 1231 Total Rushing 2409 2472 Avg. Per Game 790 1231 Total Rushing 1106 1723 Avg. Per Game 790 1231 Avg. Per Game 790 7540 Avg. Per Game 790 790 Avg. Per Game 790 790 Avg. P	Penalty					22			23								
Mith Down Mace Alt																	
Math Down Pict Sol.	3rd Dow	n Pct.				29.4				Moore					9.7		0
Possession Avg Por Game 251.1 271.1 148.0 143.2	4th Dow	n: Ma	de/Att			2/4			2/4	Atkins			1	25	25.0	25t	
Total Nards	4th Dow	n Pct.				50.0			50.0	Brooks				14	14.0		
Post	Possession	Avg.				30:00		3	0:00	Oilers			23	456	19.8	51	5
Total Plays	Total Net Ya	rds				3515		:	3795	Opponents			37	505	13.6	59t	3
Net Yards Rushing	Avg. Per	r Gam	е			251.1		2	71.1								
Net Yards Rushing						815			880	PUNTING							
Avg. Per Game	Avg. Per	r Play				4.3			4.3	Pastorini		3044	40.6	34.9	6	0 62	0
Avg. Per Game						1106		•	1723								
Not Yards Passing 2409 2072 Avg. Per Game 172.1 148.0 Sacked/Yards Lost 31/234 37/344 Gross Yards 2463 2416 Gross Yards 2483 348/480 Gross Yards 2483						79.0		1	23.1	Opponents	76	3210	42.2	37.0	10	0 63	0
Net Yards Passing Aug. Post Returns No FC Yos Aug. Lg TO						361			489	1 "							
Avg. Per Came			g					2		PUNT RETU	RNS					Lg	
Sanked/Maris Lost 31/234 37/344 Cole 14 15 107 7,6 31 0 0 0 0 0 0 0 0 0						172.1											
Compose													15				
Completion Pet																	
Completion Pet, Had Interverted 37					4												
Putto Putt			et.		-												
Punts Name															6.2	31	
Net Punting Ävg.								76/									
Penalties Part										Opponento		00		004		04	•
Fumbles/Ball Lost 24/14 31/14 31/14 Cole 32 834 26.1 45 0 1 1 1 1 1 1 2 2 1 3 4 4 4 9 6 7 7 8 4 8 1 2 2 2 1 4 8 8 8 1 3 7 8 1 1 2 2 2 3 4 0 7 7 8 8 1 1 2 3 2 3 3 0 0 0 0 0 0 0 0										KICKOFF BI	THE	19	No	Vde	Δνα	La	TD
Rushing			+								-101						
R. Holmes TM 5 129 25.8 29 0.0								3			2						
Passing Returns																	
Returns											VI						
BY PERIODS																	
Bergey LG	Returns					/			4								
Dillers 29 72 64 86 0 251	DV DEDIODO		4	2	2	4	ОТ		рте								
Components 78		<u> </u>															
SCORING TD RU PA RT PAT FG S TP Walsh 1 24 24 24 24 24 24 24																	
Secondary To RU PA	Opponents		78	110	44	98	U		330								
Moseley								_									
Johnston																	
Houston S	,					25/27	16/26										
R. Hollmes TM										Opponents			41	862	21.0	/1	U
Pastorini 3 3 3 0 0 0 12 12 16 10 12 16 12 12 12 12 13 12 13 14 13 14 14 14 14 14											_						
Dawkins TM											<u>.s</u>	1					
Atkins																	
Beine																	
Boyetlet								- 1		1 1 1							
Burrough										Opponents			9/9	4/7	6/9	4/8	1/2
Campbell																	
Post LG																	
Reed																(27G) (44I	N,
Sledge	Post LG	1	0	1	0				6								
Walsh										Beck: (37N)	(15G)	()()()()	()()()	() () ()) ()		
Beck																	
No																	
Opponents 37 22 11 4 36/37 24/35 0 330 RUSHING No Yds Avg Lg TD R. Holmes LG 112 323 2.9 31 4 R. Holmes TM 91 288 3.2 31 4 Campbell 96 259 2.7 18 1 1 Pastorini 26 140 5.4 27 3 3 1 4 Post LG 40 86 2.2 16 0															10G, 33	3G) () (40G	ì,
RUSHING	Oilers	29	10	12	7	26/29	17/28	0		35G,39G) (1	5G) () ((42B, 50	OG, 200	G)			
RUSHING	Opponents	37	22	11	4	36/37	24/35	0	330	1							
R. Holmes LG R. Holmes TM Recred Total Recre																	
R. Holmes TM		_															
Campbell										Oilers 37.0,	Uppor	ents 3	1.0				
Pastorini		M															
Dawkins TM													Total)				
Walsh 38 129 3.4 19 0 Post LG 40 86 2.2 16 0 Post TM 22 42 1.9 10 0 Sledge 24 74 3.1 19 0 Richardson 17 33 1.9 13 0 Dickey 1 4 4.0 4 0 Hopkins 2 2 1.0 2 0 C. Johnson 2 0 0.0 0 Opponents 489 1723 3.5 30t 22 PASSING Att Cmp Pct Yards Yds/Att TD Int Lg Sk/Yds Rating Pastorini 270 127 47.0 1702 6.30 7 21 62t 20/152 43.8 C. Johnson 94 46 48.9 592 6.30 3 7 70t 8/61 48.7 <td></td> <td></td> <td></td> <td></td> <td></td> <td></td> <td></td> <td></td> <td></td> <td>records not a</td> <td>vailabl</td> <td>е</td> <td></td> <td></td> <td></td> <td></td> <td></td>										records not a	vailabl	е					
Post LG																	
Post TM																	
Sledge																	
Richardson 17 33 1.9 13 0																	
Richardson 17 33 1.9 13 0	Sledge				74	3.1	19	1	0								
Dickey				17	33	1.9	13		0								
Hopkins 2 2 1.0 2 0 0 0 0 0 0 0 0				1	4	4.0	4		0								
C. Johnson 2 0 0.0 0 0 Oilers 361 1106 3.1 31 10 Opponents 489 1723 3.5 30t 22 PASSING Att Cmp Pct Yards Yds/Att TD Int Lg Sk/Yds Rating Pastorini 270 127 47.0 1702 6.30 7 21 62t 20/152 43.8 C. Johnson 94 46 48.9 592 6.30 3 7 70t 8/61 48.7 Dickey 57 19 33.3 315 5.53 0 9 42 3/21 13.3 Campbell 2 2 100.0 34 17.00 2 0 20t 0/0 158.3 Oilers 423 194 45.9 2643 6.25 12 37 70t 31/234 39.3				2	2				0								
Oilers Opponents 361 489 1106 1723 3.1 3.5 301 30t 22 PASSING Att Cmp Pct Yards Yds/Att TD Int Lg Sk/Yds Rating Pastorini 270 127 47.0 1702 6.30 7 21 62t 20/152 43.8 C. Johnson 94 46 48.9 592 6.30 3 7 70t 8/61 48.7 Dickey 57 19 33.3 315 5.53 0 9 42 3/21 13.3 Campbell 2 2 100.0 34 17.00 2 0 20t 0/0 158.3 Oilers 423 194 45.9 2643 6.25 12 37 70t 31/234 39.3																	
Opponents 489 1723 3.5 30t 22 PASSING Att Cmp Pct Yards Yds/Att TD Int Lg Sk/Yds Rating Pastorini 270 127 47.0 1702 6.30 7 21 62t 20/152 43.8 C. Johnson 94 46 48.9 592 6.30 3 7 70t 8/61 48.7 Dickey 57 19 33.3 315 5.53 0 9 42 3/21 13.3 Campbell 2 2 100.0 34 17.00 2 0 20t 0/0 158.3 Oilers 423 194 45.9 2643 6.25 12 37 70t 31/234 39.3																	
PASSING Att Cmp Pct Yards Yds/Att TD Int Lg Sk/Yds Rating Pastorini 270 127 47.0 1702 6.30 7 21 62t 20/152 43.8 C. Johnson 94 46 48.9 592 6.30 3 7 70t 8/61 48.7 Dickey 57 19 33.3 315 5.53 0 9 42 3/21 13.3 Campbell 2 2 100.0 34 17.00 2 0 20t 0/0 158.3 Oilers 423 194 45.9 2643 6.25 12 37 70t 31/234 39.3																	
Pastorini 270 127 47.0 1702 6.30 7 21 62t 20/152 43.8 C. Johnson 94 46 48.9 592 6.30 3 7 70t 8/61 48.7 Dickey 57 19 33.3 315 5.53 0 9 42 3/21 13.3 Campbell 2 2 100.0 34 17.00 2 0 20t 0/0 158.3 Oilers 423 194 45.9 2643 6.25 12 37 70t 31/234 39.3												La d		1	okar i	B 41	_
C. Johnson 94 46 48.9 592 6.30 3 7 70t 8/61 48.7 Dickey 57 19 33.3 315 5.53 0 9 42 3/21 13.3 Campbell 2 2 100.0 34 17.00 2 0 20t 0/0 158.3 Oilers 423 194 45.9 2643 6.25 12 37 70t 31/234 39.3									Yo								
Dickey 57 19 33.3 315 5.53 0 9 42 3/21 13.3 Campbell 2 2 100.0 34 17.00 2 0 20t 0/0 158.3 Oilers 423 194 45.9 2643 6.25 12 37 70t 31/234 39.3																	
Campbell 2 2 100.0 34 17.00 2 0 20t 0/0 158.3 Oilers 423 194 45.9 2643 6.25 12 37 70t 31/234 39.3																	
Oilers 423 194 45.9 2643 6.25 12 37 70t 31/234 39.3																	
Opponents 354 180 50.8 2416 6.82 11 23 64 37/344 56.2																	
	Opponents		354		180	50.8	3 2	416		6.82 1		23		64	37/344	56.	.2

USUAL STARTING LINEUP OFFENSE Jim Beirne (81) WR Gene Ferguson (74) LT Bob Young (56) С Walt Suggs (76) Jerry Sturm (62) RG Elbert Drungo (75) Sam Walton (77) TE Alvin Reed (89) Willie Frazier (83) WR Charlie Joiner (18) QB Dan Pastorini (7) Charley Johnson (12) Woody Campbell (35) RB Robert Holmes (39) Joe Dawkins (34) **DEFENSE** Pat Holmes (79) Mike Tilleman (78) Ron Billingsley (82) LT RT RE Elvin Bethea (65) LLB George Webster (90) Garland Boyette (52) Ron Pritchard (58) MI B RLB Zeke Moore (22) Willie Alexander (19) Benny Johnson (33) **Ken Houston (29)** RCB SS FS John Charles (25) **SPECIALISTS** Mark Moseley (11) Dan Pastorini (7) Pro Bowl GM: John Breen; Head Coach: Ed Hughes Asst. Coaches: George Dickson (LB/ST), Burnie Miller (DB), Fran Polsfoot (WR), Walt Schlinkman (off. backs),

AMERICAN FOOTBALL CONFERENCE STANDINGS AFC EAST 10 .769 Miami * Baltimore .714 New England 6 8 0 .429 N.Y. Jets Ω 429 6 8 Buffalo 0 .071 13 AFC CENTRAL Pct Cleveland Pittsburgh 9 6 0 .643 0 .429 8 Houston .308 Cincinnati AFC WEST 10 .286 w L Pct Kansas City 10 .769 Oakland .667 San Diego 6 0 .429 Denver .308 NATIONAL FOOTBALL CONFERENCE STANDINGS NFC EAST

Walt Yowarsky (DL), Ernie Zwahlen (OL)

VV	L	- 1	PCt
11	3	0	.786
9	4	1	.692
6	7	1	.462
4	9	1	.308
4	10	0	.286
W	L	Т	Pct
11	3	0	.786
7	6	1	.538
6	8	0	.429
4	8	2	.333
W	L	Т	Pct
9	5	0	.643
8	5	1	.615
7	6	1	.538
4	8	2	.333
	11 9 6 4 W 11 7 6 4 W 9	11 3 9 4 6 7 4 9 4 10 W L 11 3 7 6 6 8 4 8 W L 9 5 7 6	111 3 0 9 4 1 6 7 1 4 9 1 4 10 0 W L T 111 3 0 7 6 1 6 8 0 4 8 2 W L T 9 5 0 8 5 1 7 6 1

^{*} Wild Card for Playoffs

1970 SEASON (3-10-1 REGULAR SEASON, 0-0 PLAYOFFS) · 4TH PLACE AFC CENTRAL

DATE	OPPO	NENT	-	sco	RE	W/L	A ⁻	TT RECEIV	/ING		No	Yds	Avg	Lg	TD
Sep. 20	at Pitts				9-7	W	45,5				47	604	12.9	34	2
Sep. 27	MIAMI)-20	L	39,8				41	529	12.9	63t	5
Oct. 4	at Cinc)-13	W	55,0		Ison		34	381	11.2	67	1
Oct. 11	BALTIN			20)-24	L	48,0				28	416	14.9	87t	3
Oct. 18	PITTSI			0.4	3-7	L T	42,7				17	190 216	11.2	35	0
Oct. 25 Nov. 1	at San at St. L)		-31 -44	Ĺ	41,42 47,9		e		16 15	94	13.5 6.3	25 17	1 0
Nov. 8	at Kan		itv		9-24	Ĺ	49,8				15	78	5.2	10	0
Nov. 15	SAN F)-30	Ĺ	43,0				14	142	10.1	43	0
Nov. 22	at Clev				l-28	L	74,7				11	118	10.7	22	0
Nov. 29	DENVE	ER		31	-21	W	35,7	33 Oilers			238	2768	11.6	87t	12
Dec. 7	CLEVE)-21	L	50,5		ents		164	2851	17.4	80t	25
Dec. 13	CINCIN		I)-30	L	34,4			_					
Dec. 20	at Dalla	as		10)-52	L	50,5		CEPTION	S	No	Yds	Avg	Lg	TD
				-	TITANS		OF	Moore Houston	_		6 3	85 32	14.2 10.7	32 9	0
Total First D	lowne				232			27 Peacoc			3	32 24	8.0	12	0
Rushing					88			35 Mitchell			2	35	17.5	35	0
Passing					126			15 Pritchar			2	28	14.0	17	Ö
Penalty					18			27 Boyette			1	18	18.0	18	0
3rd Dow	n: Made	e/Att			91/225		78/2	00 Atkins			1	7	7.0	7	0
3rd Dow	n Pct.				40.4		39	.0 Domres	3		0	13		13	0
4th Dow		e/Att			2/6			/3 Oilers			18	242	13.4	35	0
4th Dow					33.3		66		ents		23	334	14.5	45t	2
Possession					38:34		17:								_
Total Net Ya					4062		43				Avg			In L	
Avg. Per Total Pla					290.1 922		314	.1 Jones 40 Oilers		4 3559 4 3559	42.4 42. 4			0 7 0 7	
Avg. Per					4.4			.2 Oppon		7 3419	44.4			0 7	
Net Yards R					1556		179		/	. 5415		. 55.5		. ,	. •
Avg. Per					111.1		128		RETURNS	S No	FC	Yds	Avg	Lg	TD
Total Ru					419			66 LeVias		25	8	213	8.5	33	0
Net Yards Pa	assing				2506		26	05 Richard	lson	10	7	30	3.0	11	0
Avg. Per	r Game				179.0		186		n	4	1	13	3.3	6	0
Sacked/		ost			33/262		30/2			1	0	1	1.0	1	0
Gross Ya					2768		28		S	1	0	0	0.0	0	0
Att./Com				4	170/238		344/1			41	16	257	6.3	33	0
Complet Had Inte					50.6 23		47	7.7 Oppon 18	ents	52	16	441	8.5	38	0
Punts/Avera		'			84/42.4		77/44		FF RETU	DNG	No	Yds	Avg	Lg	TD
Net Punting					84/35.7		77/39		II KLIU	KNO	26	598	23.0	37	0
Penalties/Ya					78/833		76/8		son		15	320	21.3	40	0
Fumbles/Ba					26/15		22				7	190	27.1	45	0
Touchdowns	s				23			14 Davis			2	0	0.0	0	0
Rushing					10							0.5		0.5	
raoming	1				10			16 Drungo			1	25	25.0	25	0
Passing					12			25 Grange	r		1	0	0.0	0	0
								25 Grange 3 Hopkins	r		1 1	0 20	0.0 20.0	0 20	0
Passing Returns					12 1		:	25 Grange 3 Hopkins Lewis	r		1 1 1	0 20 15	0.0 20.0 15.0	0 20 15	0 0
Passing Returns	s	1	2	3	12 1 4		: T PT	25 Grange 3 Hopkins Lewis 8 Reed	r		1 1 1 1	0 20 15 0	0.0 20.0 15.0 0.0	0 20 15 0	0 0 0 0
Passing Returns BY PERIODS Oilers	S	49	57	50	12 1 4 61	(T PT 0 21	25 Grange 3 Hopkins Lewis Reed 0ilers	r 8		1 1 1 1 55	0 20 15 0	0.0 20.0 15.0 0.0 21.2	0 20 15 0	0 0 0 0
Passing Returns	S				12 1 4 61	(: T PT	25 Grange 3 Hopkins Lewis Reed 0 Oilers	r 8		1 1 1 1	0 20 15 0	0.0 20.0 15.0 0.0	0 20 15 0	0 0 0 0
Passing Returns BY PERIODS Oilers	S	49	57 92 PA	50 89 RT	12 1 4 61 120	(T PT 0 21 0 35 S 1	25 Grange 3 Hopkins Lewis Reed 7 Oilers Oppone	r 8		1 1 1 1 55 32	0 20 15 0	0.0 20.0 15.0 0.0 21.2	0 20 15 0	0 0 0 0
Passing Returns BY PERIODS Oilers Opponents SCORING Gerela	S	49 51 RU 0	57 92 PA 0	50 89 RT 0	12 1 4 61 120		T PT 0 21 0 35 S 1	25 Grange 3 Hopkins Lewis 8 Reed 01ers 62 Oppone 65 Grange 67 Gerela	ents		1 1 1 55 32 1-19 5/5	0 20 15 0 1168 741 20-29	0.0 20.0 15.0 0.0 21.2 23.2 30-39 6/8	0 20 15 0 45 35 40-49 3/14	0 0 0 0 0 0 0 50+
Passing Returns BY PERIODS Oilers Opponents SCORING Gerela LeVias	TD 0 5	49 51 RU 0 0	57 92 PA 0 5	50 89 RT 0 0	12 1 4 61 120	FG	T PT 0 21 0 35 0 0 0 0 0 0 0 0 0 0 0 0 0 0 0 0 0	Grange	ents		1 1 1 55 32 1-19 5/5 5/5	0 20 15 0 1168 741 20-29 4/5 4/5	0.0 20.0 15.0 0.0 21.2 23.2 30-39 6/8 6/8	0 20 15 0 45 35 40-49 3/14 3/14	0 0 0 0 0 0 0 50+ 0/0
Passing Returns BY PERIODS Oilers Opponents SCORING Gerela LeVias Hopkins	TD 0 5 3	49 51 RU 0 0 3	57 92 PA 0 5 0	50 89 RT 0 0	12 1 4 61 120	FG	T PT 0 21 0 35 0 5 1 0 0 0 0 0 0 0 0 0 0 0 0 0 0 0 0	Grange Grange Grange Grange Grange Hopkins Lewis Reed Grange Grange Fleuris Grange Gra	ents		1 1 1 55 32 1-19 5/5	0 20 15 0 1168 741 20-29	0.0 20.0 15.0 0.0 21.2 23.2 30-39 6/8	0 20 15 0 45 35 40-49 3/14	0 0 0 0 0 0 0 50+
Passing Returns BY PERIODS Oilers Opponents SCORING Gerela LeVias Hopkins Joiner	TD 0 5 3 3 3	49 51 RU 0 0 3 0	57 92 PA 0 5 0 3	50 89 RT 0 0 0	12 1 4 61 120	FG	T PT 0 21 0 35 5 1 0 0 0 0 0 0 0 0 0 0 0 0 0 0 0 0 0	25 Grange Hopkins Lewis S 77 Oilers Oppone FIELD Gerela Oppone 18	ents ents		1 1 1 55 32 1-19 5/5 5/5 1/1	0 20 15 0 168 741 20-29 4/5 4/5 2/6	0.0 20.0 15.0 0.0 21.2 23.2 30-39 6/8 6/8 7/9	0 20 15 0 45 35 40-49 3/14 3/10	0 0 0 0 0 0 0 50+ 0/0 0/0
Passing Returns BY PERIODS Oilers Opponents SCORING Gerela LeVias Hopkins Joiner Richardson	TD 0 5 3 3 3 3 3	49 51 RU 0 0 3 0 2	57 92 PA 0 5 0 3 1	50 89 RT 0 0 0 0	12 1 4 61 120	FG	T PT 0 21 0 35 S 1 0 0 0 0 0 0 0 0 0 0 0 0 0 0 0 0 0 0	25 Grange Hopkins Lewis Reed Oilers Oppone TP FIELD 0 Gerela Oilers Oppone Gerela Gerela: Gerela: Gerela: Gerela: Gerela: Gerela: Gerela:	ents ents (46N, 80	G) (10G) (2	1 1 1 55 32 1-19 5/5 5/5 1/1	0 20 15 0 1168 741 20-29 4/5 4/5 2/6	0.0 20.0 15.0 0.0 21.2 23.2 30-39 6/8 6/8 7/9	0 20 15 0 45 35 40-49 3/14 3/14 3/10	0 0 0 0 0 0 0 50+ 0/0 0/0 1/4
Passing Returns BY PERIODS Ollers Opponents SCORING Gerela LeVias Hopkins Joiner Richardson Dawkins	TD 0 5 3 3 3 2	49 51 RU 0 0 3 0 2 2	57 92 PA 0 5 0 3 1	50 89 RT 0 0 0 0 0	12 1 4 61 120	FG	T PTO 210 350 S 1	25 Grange Hopkins Lewis Lewis Reed Oilers Oppon FIELD Gerela Oilers Oppon 18 Gerela: (40N, 3	ents GOALS ents (46N, 80, 46N, 460, 46N, 80,	G) (10G) (2 , 48B, 49N	1 1 1 1 55 32 5/5 5/5 1/1 28G, 37 N, 48N,	0 20 15 0 1168 741 20-29 4/5 4/5 2/6	0.0 20.0 15.0 0.0 21.2 23.2 30-39 6/8 7/9 N, 40B, 32N) (27	0 20 15 0 45 35 40-49 3/14 3/10 48N, 27G	0 0 0 0 0 0 0 50+ 0/0 0/0 1/4 5, 9G)
Passing Returns BY PERIODS Oilers Opponents SCORING Gerela LeVias Hopkins Joiner Richardson Dawkins Reed	S TD 0 5 3 3 3 2 2	49 51 RU 0 0 3 0 2 2 0	57 92 PA 0 5 0 3 1 0 2	50 89 RT 0 0 0 0 0 0	12 1 4 61 120	FG	T PTO 210 350 S 1	Grange Hopkins	ents GOALS ents (46N, 80, 46N, 460, 46N, 80,	G) (10G) (2	1 1 1 1 55 32 5/5 5/5 1/1 28G, 37 N, 48N,	0 20 15 0 1168 741 20-29 4/5 4/5 2/6	0.0 20.0 15.0 0.0 21.2 23.2 30-39 6/8 7/9 N, 40B, 32N) (27	0 20 15 0 45 35 40-49 3/14 3/10 48N, 27G	0 0 0 0 0 0 0 50+ 0/0 0/0 1/4 5, 9G)
Passing Returns BY PERIODS Ollers Opponents SCORING Gerela LeVias Hopkins Joiner Richardson Dawkins	TD 0 5 3 3 3 2	49 51 RU 0 0 3 0 2 2	57 92 PA 0 5 0 3 1	50 89 RT 0 0 0 0 0	12 1 4 61 120	FG	T PTO 210 350 S 1	25 Grange Hopkins Lewis Reed Oilers Oppon FIELD 0 Gerela Oilers Oppon Hill Gerela: (40N, 3 486) (437G) Grange	ents GOALS ents (46N, 80 4G) (46N, 66G, 26G)	G) (10G) (2 , 48B, 49N	1 1 1 55 32 1-19 5/5 5/5 1/1 28G, 37 1, 48N,	0 20 15 0 1168 741 20-29 4/5 4/5 2/6 7G) (42l 18G) (3 3G) (47	0.0 20.0 15.0 0.0 21.2 23.2 30-39 6/8 7/9 N, 40B, 32N) (27 N, 37B,	0 20 15 0 45 35 3/14 3/14 3/10 48N, 27G 'N, 38G,	0 0 0 0 0 0 0 0 0 0 0 0/0 0/0 1/4 6, 9G) 18G,
Passing Returns BY PERIOD: Oilers Opponents SCORING Gerela LeVias Hopkins Joiner Richardson Dawkins Reed Beirne	TD 0 5 3 3 3 2 2 1 1	49 51 0 0 0 3 0 2 2 0 0	57 92 PA 0 5 0 3 1 0 2 1	50 89 RT 0 0 0 0 0 0 0	12 1 4 61 120	FG	T PT 0 210 35 S 1 0 0 0 0 0 0 0 0 0 0 0 0 0 0 0 0 0 0	25 Grange Hopkins Lewis Lewis Reed Oilers Oppon Gerela (40N, 3 48G) (2 (6 (37G) 6 (9 Oppon) Grange G	ents GOALS ents (46N, 80 4G) (46N 66G, 26G) ents: (27	G) (10G) (2 , 48B, 49N) () (41N, 3	1 1 1 55 32 1-19 5/5 5/5 1/1 28G, 37 N, 48N, 33G) (4	0 20 15 0 1168 741 20-29 4/5 4/5 2/6 7G) (42h 18G) (3 3G) (47	0.0 20.0 15.0 0.0 21.2 23.2 30-39 6/8 7/9 N, 40B, 32N) (27 N, 37B,	0 20 15 0 45 35 40-49 3/14 3/10 48N, 27G 'N, 38G, 46G, 310 36G) (34l	0 0 0 0 0 0 0 0 50+ 0/0 0/0 1/4 6, 9G) 18G, G)
Passing Returns BY PERIODS Oilers Opponents SCORING Gerela LeVias Hopkins Joiner Richardson Dawkins Reed Beirne Campbell Granger Peacock	TD 0 5 3 3 3 2 2 1 1	49 51 0 0 0 3 0 2 2 0 0 1 1	57 92 PA 0 5 0 3 1 0 2 1 0 0	50 89 RT 0 0 0 0 0 0 0 0 0 0 0	12 1 4 61 120	FG	T PT 0 210 35 S 1 0 0 0 0 0 0 0 0 0 0 0 0 0 0 0 0 0 0	Grange Hopkins Lewis Reed Oilers Oppon: FIFT Gerela Oppon: FIFT Gerela Oilers Oppon: FIFT Oppon:	ents GOALS ents (46N, 80 46) (46N 66G, 26G) ents: (27 8G) (57N)	G) (10G) (2 , 48B, 49N) () (41N, 3 N) (40N, 3	1 1 1 55 32 1-19 5/5 5/5 1/1 28G, 37 N, 48N, 33G) (4	0 20 15 0 1168 741 20-29 4/5 4/5 2/6 (42f 18G) (3G) (47 2G) (23E 1, 32G,	0.0 20.0 15.0 0.0 21.2 23.2 30-39 6/8 7/9 N, 40B, 32N) (27 N, 37B, 3, 51G, 3	0 20 15 0 44 14 14 14 14 14 14 14 14 14 14 14 14	0 0 0 0 0 0 0 0 0 0/0 1/4 6, 9G) 18G, G)
Passing Returns BY PERIOD: Oilers Opponents SCORING Gerela LeVias Hopkins Joiner Richardson Dawkins Reed Beirne Campbell Granger Peacock Rhome	TD 0 5 3 3 3 2 2 1 1 1 1 1 1 1	49 51 0 0 3 0 2 2 0 0 1 1 0 1	57 92 PA 0 5 0 3 1 0 2 1 0 0 0	50 89 RT 0 0 0 0 0 0 0 0 0 0 0	12 1 4 61 120	FG	T PTT 210 35 S 1 0 0 0 0 0 0 0 0 0 0 0 0 0 0 0 0 0 0	25 Grange Hopkins Lewis Lewis September 1977 Gilers Opponing 188 Gerela (40N, 3 48G) (2 (45N, 43 45N,	ents GOALS ents (46N, 80 4G) (46N 6G, 26G) ents: (27 8G) (57N) (2B, 52N)	G) (10G) (2 , 48B, 49N) () (41N, 3 N) (40N, 3 (45G) (46	1 1 1 55 32 1-19 5/5 5/5 1/1 28G, 37 N, 48N, 33G) (4	0 20 15 0 1168 741 20-29 4/5 4/5 2/6 (42f 18G) (3G) (47 2G) (23E 1, 32G,	0.0 20.0 15.0 0.0 21.2 23.2 30-39 6/8 7/9 N, 40B, 32N) (27 N, 37B, 3, 51G, 3	0 20 15 0 44 14 14 14 14 14 14 14 14 14 14 14 14	0 0 0 0 0 0 0 0 0 0/0 1/4 6, 9G) 18G, G)
Passing Returns BY PERIODS Ollers Opponents SCORING Gerela LeVias Hopkins Joiner Richardson Dawkins Reed Beirne Campbell Granger Peacock Rhome Pritchard	TD 0 5 3 3 3 2 2 1 1 1 1 1 0 0	49 51 0 0 3 0 2 2 0 0 1 1 0 1	57 92 PA 0 5 0 3 1 0 2 1 0 0 0 0 0	50 89 RT 0 0 0 0 0 0 0 0 0 0 0	12 1 4 61 120 PAT 23/23	FG 18/32	T PT 0 21 0 35 0 0 0 0 0 0 0 0 0 0 0 0 0 0 0 0 0	25 Grange Hopkins Lewis Reed Oilers Oppon Oilers	ents GOALS ents (46N, 80 46) (46N 66G, 26G) ents: (27 8G) (57N) 32B, 52N)	G) (10G) (2 , 48B, 49N) () (41N, 3 N) (40N, 3 (45G) (46 (33B, 24N	1 1 1 55 32 1-19 5/5 5/5 1/1 28G, 37 N, 48N, 33G) (4	0 20 15 0 1168 741 20-29 4/5 4/5 2/6 (42f 18G) (3G) (47 2G) (23E 1, 32G,	0.0 20.0 15.0 0.0 21.2 23.2 30-39 6/8 7/9 N, 40B, 32N) (27 N, 37B, 3, 51G, 3	0 20 15 0 44 14 14 14 14 14 14 14 14 14 14 14 14	0 0 0 0 0 0 0 0 0 0/0 1/4 6, 9G) 18G, G)
Passing Returns BY PERIODS Oilers Opponents SCORING Gerela LeVias Hopkins Joiner Richardson Dawkins Reed Beirne Campbell Granger Peacock Rhome Pritchard Oilers	TD 0 5 3 3 2 2 2 1 1 1 1 1 0 23	49 51 0 0 3 0 2 2 0 0 1 1 0 1	57 92 PA 0 5 0 3 1 0 2 1 0 0 0 0 0 0	50 89 RT 0 0 0 0 0 0 0 0 0 0 0 0 0 0 0 0 0 1 0 0 0 1 1 0 0 1 1 1 0 0 1 1 1 1 0 0 1	12 1 4 61 120 PAT 23/23	FG 18/32	T PT 0 21 0 35 S 1 0 0 0 0 0 0 0 0 0 0 0 0 0 0 0 0 0 0	Grange Hopkins	ents GOALS ents (46N, 8C 4G) (46N, 8C 4G) (57N) (6G, 26G) ents: (27 7 3G) (57N) (7) (8) (9) (9) (9) (9) (9) (9) (9) (9) (9) (9	G) (10G) (2 , 48B, 49N) () (41N, 3 N) (40N, 3 (45G) (46 (33B, 24N	1 1 1 1 55 32 5/5 5/5 1/1 28G, 3i 1, 48N, 33G) (4 31G, 42 5N, 48N	0 20 15 0 1168 741 20-29 4/5 4/5 2/6 (42f 18G) (3G) (47 2G) (23E 1, 32G,	0.0 20.0 15.0 0.0 21.2 23.2 30-39 6/8 7/9 N, 40B, 32N) (27 N, 37B, 3, 51G, 3	0 20 15 0 44 14 14 14 14 14 14 14 14 14 14 14 14	0 0 0 0 0 0 0 0 0 0/0 1/4 6, 9G) 18G, G)
Passing Returns BY PERIODS Ollers Opponents SCORING Gerela LeVias Hopkins Joiner Richardson Dawkins Reed Beirne Campbell Granger Peacock Rhome Pritchard	TD 0 5 3 3 3 2 2 1 1 1 1 1 0 0	49 51 0 0 3 0 2 2 0 0 1 1 0 1	57 92 PA 0 5 0 3 1 0 2 1 0 0 0 0 0	50 89 RT 0 0 0 0 0 0 0 0 0 0 0 0 0 0 0 0 0 1 0 0 0 1 1 0 0 1 1 1 0 0 1 1 1 1 0 0 1	12 1 4 61 120 PAT 23/23	FG 18/32	T PT 0 21 0 35 S 1 0 0 0 0 0 0 0 0 0 0 0 0 0 0 0 0 0 0	Grange Hopkins	ents GOALS ents (46N, 8C 4G) (46N, 8C 4G) (57N) (6G, 26G) ents: (27 7 3G) (57N) (7) (8) (9) (9) (9) (9) (9) (9) (9) (9) (9) (9	G) (10G) (2 , 48B, 49N) () (41N, 3 N) (40N, 3 (45G) (46 (33B, 24N	1 1 1 1 55 32 5/5 5/5 1/1 28G, 3i 1, 48N, 33G) (4 31G, 42 5N, 48N	0 20 15 0 1168 741 20-29 4/5 4/5 2/6 (42f 18G) (3G) (47 2G) (23E 1, 32G,	0.0 20.0 15.0 0.0 21.2 23.2 30-39 6/8 7/9 N, 40B, 32N) (27 N, 37B, 3, 51G, 3	0 20 15 0 44 14 14 14 14 14 14 14 14 14 14 14 14	0 0 0 0 0 0 0 0 0 0/0 1/4 6, 9G) 18G, G)
Passing Returns BY PERIODS Ollers Opponents SCORING Gerela LeVias Hopkins Joiner Richardson Dawkins Reed Beirne Campbell Granger Peacock Rhome Pritchard Ollers Opponents	TD 0 5 3 3 2 2 2 1 1 1 1 1 0 23	49 51 0 0 3 0 2 2 0 0 1 1 0 1	57 92 0 5 0 3 1 0 2 1 0 0 0 0 0 0 1 1 2 2 1 1 2 1 2 1	50 89 RT 0 0 0 0 0 0 0 0 0 0 0 0 0 0 0 0 0 0	12 1 4 61 120 PAT 23/23	FG 18/32 18/32 14/30	T PTO 2100 35 S 1 O O O O O O O O O O O O O O O O O O	25 Grange Hopkins Lewis Lewis Reed Oilers Oppon Gerela (40N, 3 48G) (2 (37G) Oppon 45N, 43 39G) (5 2 SACKS records Oilers 3	ents GOALS ents ((46N, 80 (46N (66, 26G) (57N) (28, 52N) (30 (100 (100 (100 (100 (100 (100 (100	G) (10G) (2 , 48B, 49N) () (41N, 3 N) (40N, 3 (45G) (46 (33B, 24N able	1 1 1 1 55 32 5/5 5/5 1/1 28G, 373, 48N, 48N, 48N, 49N, 49N, 49N, 49N, 49N, 49N, 49N, 49	0 20 15 0 1168 741 20-29 4/5 4/5 2/6 (42f 18G) (3G) (47 2G) (23E 1, 32G,	0.0 20.0 15.0 0.0 21.2 23.2 30-39 6/8 7/9 N, 40B, 32N) (27 N, 37B, 3, 51G, 3	0 20 15 0 44 14 14 14 14 14 14 14 14 14 14 14 14	0 0 0 0 0 0 0 0 0 0/0 1/4 6, 9G) 18G, G)
Passing Returns BY PERIODS Oilers Opponents SCORING Gerela LeVias Hopkins Joiner Richardson Dawkins Reed Beirne Campbell Granger Peacock Rhome Pritchard Oilers Opponents RUSHING	TD 0 5 3 3 2 2 2 1 1 1 1 1 0 23	49 51 0 0 3 0 2 2 0 0 1 1 0 1	57 92 PA 0 5 0 3 1 0 2 1 0 0 0 0 0 1 1 0 0 1 1 0 0 0 0 0	50 89 RT 0 0 0 0 0 0 0 0 0 0 0 1 1 0 0 1 1 3 3 Yds	12 1 4 61 120 PAT 23/23 23/23 44/44	FG 18/32 18/32 14/30	T PT O 21 0 38 S 1 0 0 0 0 0 0 0 0 0 0 0 0 0 0 0 0 0 0	Grange Hopkins	ents GOALS ents (46N, 80 46) (46N 66G, 26G) ents: (27 3G) (57N) 32B, 52N) not avail 30.0, Opp	G) (10G) (2, 48B, 49N, (1) (41N, 3) (45G) (46 (33B, 24N) (35B, 24N) (45G) (46 (35B, 24N) (45G) (1 1 1 1 55 32 5/5 5/5 1/1 28G, 373, 48N, 48N, 48N, 49N, 49N, 49N, 49N, 49N, 49N, 49N, 49	0 20 15 0 1168 741 20-29 4/5 4/5 2/6 (42f 18G) (3G) (47 2G) (23E 1, 32G,	0.0 20.0 15.0 0.0 21.2 23.2 30-39 6/8 7/9 N, 40B, 32N) (27 N, 37B, 3, 51G, 3	0 20 15 0 44 14 14 14 14 14 14 14 14 14 14 14 14	0 0 0 0 0 0 0 0 0 0/0 1/4 6, 9G) 18G, G)
Passing Returns BY PERIODS Ollers Opponents SCORING Gerela LeVias Hopkins Joiner Richardson Dawkins Reed Beirne Campbell Granger Peacock Rhome Pritchard Oilers Opponents RUSHING Dawkins	TD 0 5 3 3 2 2 2 1 1 1 1 1 0 23	49 51 0 0 3 0 2 2 0 0 1 1 0 1	57 92 PA 0 5 0 5 0 0 2 1 1 0 0 0 0 0 0 1 1 0 0 1 1 0 0 0 0	50 89 RT 0 0 0 0 0 0 0 0 0 0 0 1 1 0 0 7 1 3	12 1 4 61 120 PAT 23/23 23/23 44/44 Avg 4.2	18/32 18/32 14/30	T PT O 22 38 S T O O O O O O O O O O O O O O O O O O	25 Grange Hopkins Lewis S Reed Oillers Oppon P FIELD OILER OIDER OPPON OILER O	ents GOALS ents ((46N, 80 (46N (66, 26G) (57N) (28, 52N) (30 (100 (100 (100 (100 (100 (100 (100	G) (10G) (2, 48B, 49N, (1) (41N, 3) (45G) (46 (33B, 24N) (35B, 24N) (45G) (46 (35B, 24N) (45G) (1 1 1 1 55 32 5/5 5/5 1/1 28G, 373, 48N, 48N, 48N, 49N, 49N, 49N, 49N, 49N, 49N, 49N, 49	0 20 15 0 1168 741 20-29 4/5 4/5 2/6 (42f 18G) (3G) (47 2G) (23E 1, 32G,	0.0 20.0 15.0 0.0 21.2 23.2 30-39 6/8 7/9 N, 40B, 32N) (27 N, 37B, 3, 51G, 3	0 20 15 0 44 14 14 14 14 14 14 14 14 14 14 14 14	0 0 0 0 0 0 0 0 0 0/0 1/4 6, 9G) 18G, G)
Passing Returns BY PERIODS Oilers Opponents SCORING Gerela LeVias Hopkins Joiner Richardson Dawkins Reed Beirne Campbell Granger Peacock Rhome Pritchard Oilers Opponents RUSHING	TD 0 5 3 3 2 2 2 1 1 1 1 1 0 23	49 51 0 0 3 0 2 2 0 0 1 1 0 1	57 92 PA 0 5 0 3 1 0 2 1 0 0 0 0 0 1 1 0 0 1 1 0 0 0 0 0	50 89 RT 0 0 0 0 0 0 0 0 0 0 0 1 1 0 0 1 1 3 3 Yds	12 1 4 61 120 PAT 23/23 23/23 44/44 Avg 4.2 3.6	18/32 18/32 14/30	T PT 00 21 21 00 38 10 00 00 00 00 00 00 00 00 11 1 2 1 3 3 1 3 1 3 1 4 4	Grange Hopkins	ents GOALS ents (46N, 80 46) (46N 66G, 26G) ents: (27 3G) (57N) 32B, 52N) not avail 30.0, Opp	G) (10G) (2, 48B, 49N, (1) (41N, 3) (45G) (46 (33B, 24N) (35B, 24N) (45G) (46 (35B, 24N) (45G) (1 1 1 1 55 32 5/5 5/5 1/1 28G, 373, 48N, 48N, 48N, 49N, 49N, 49N, 49N, 49N, 49N, 49N, 49	0 20 15 0 1168 741 20-29 4/5 4/5 2/6 (42f 18G) (3G) (47 2G) (23E 1, 32G,	0.0 20.0 15.0 0.0 21.2 23.2 30-39 6/8 7/9 N, 40B, 32N) (27 N, 37B, 3, 51G, 3	0 20 15 0 44 14 14 14 14 14 14 14 14 14 14 14 14	0 0 0 0 0 0 0 0 0 0/0 1/4 6, 9G) 18G, G)
Passing Returns BY PERIOD: Oilers Opponents SCORING Gerela LeVias Hopkins Joiner Richardson Dawkins Reed Beirne Campbell Granger Peacock Rhome Pritchard Oilers Opponents RUSHING Dawkins Richardson	TD 0 5 3 3 2 2 2 1 1 1 1 1 0 23	49 51 0 0 3 0 2 2 0 0 1 1 0 1	57 92 PA 0 5 0 3 1 0 0 2 1 1 0 0 0 0 0 0 1 2 2 1 1 0 0 0 0	50 89 RT 0 0 0 0 0 0 0 0 0 1 0 0 1 3 Yds 517 368	12 1 4 61 120 PAT 23/23 44/44 Avg 4.2 3.6 3.6	18/32 18/32 14/30 Lc 44/30	T PT O 22 3 5 1 0 0 0 0 0 0 0 0 0 0 0 0 0 0 0 0 0 0	25 Grange Hopkins Lewis Lewis Lewis Reed Oilers Oppon Gerela (40N, 3 48G) (2 (37G) Oppon 45N, 43 39G) (5 2 SACKS records Oilers	ents GOALS ents (46N, 80 46) (46N 66G, 26G) ents: (27 3G) (57N) 32B, 52N) not avail 30.0, Opp	G) (10G) (2, 48B, 49N, (1) (41N, 3) (45G) (46 (33B, 24N) (35B, 24N) (45G) (46 (35B, 24N) (45G) (1 1 1 1 55 32 5/5 5/5 1/1 28G, 373, 48N, 48N, 48N, 49N, 49N, 49N, 49N, 49N, 49N, 49N, 49	0 20 15 0 1168 741 20-29 4/5 4/5 2/6 (42f 18G) (3G) (47 2G) (23E 1, 32G,	0.0 20.0 15.0 0.0 21.2 23.2 30-39 6/8 7/9 N, 40B, 32N) (27 N, 37B, 3, 51G, 3	0 20 15 0 44 14 14 14 14 14 14 14 14 14 14 14 14	0 0 0 0 0 0 0 0 0 0/0 1/4 6, 9G) 18G, G)
Passing Returns BY PERIODS Oilers Opponents SCORING Gerela LeVias Hopkins Joiner Richardson Dawkins Reed Beirne Campbell Granger Peacock Rhome Pritchard Oilers Opponents RUSHING Dawkins Richardson Hopkins	TD 0 5 3 3 2 2 2 1 1 1 1 1 0 23	49 51 0 0 3 0 2 2 0 0 1 1 0 1	57 92 PA 0 5 0 3 1 0 2 1 0 0 0 0 12 25 No 124 103 57 59 51	50 89 RT 0 0 0 0 0 0 0 0 0 0 0 0 0 0 0 0 0 0	12 1 61 120 PAT 23/23 44/44 Avg 4.2,3.6 3.6 3.2 3.3	18/32 18/32 14/30 11: 24:	T PT 0 21 21 0 0 38 S 1 0 0 0 0 0 0 0 0 0 0 0 0 0 0 0 0 0 0	Grange Hopkins	ents GOALS ents (46N, 80 46) (46N 66G, 26G) ents: (27 3G) (57N) 32B, 52N) not avail 30.0, Opp	G) (10G) (2, 48B, 49N, (1) (41N, 3) (45G) (46 (33B, 24N) (35B, 24N) (45G) (46 (35B, 24N) (45G) (1 1 1 1 55 32 5/5 5/5 1/1 28G, 373, 48N, 48N, 48N, 49N, 49N, 49N, 49N, 49N, 49N, 49N, 49	0 20 15 0 1168 741 20-29 4/5 4/5 2/6 (42f 18G) (3G) (47 2G) (23E 1, 32G,	0.0 20.0 15.0 0.0 21.2 23.2 30-39 6/8 7/9 N, 40B, 32N) (27 N, 37B, 3, 51G, 3	0 20 15 0 44 14 14 14 14 14 14 14 14 14 14 14 14	0 0 0 0 0 0 0 0 0 0/0 1/4 6, 9G) 18G, G)
Passing Returns BY PERIODS Ollers Opponents SCORING Gerela LeVias Hopkins Joiner Richardson Dawkins Reed Beirne Campbell Granger Peacock Rhome Pritchard Ollers Opponents RUSHING Dawkins Richardson Hopkins Campbell Granger Rhome	TD 0 5 3 3 2 2 2 1 1 1 1 1 0 23	49 51 0 0 3 0 2 2 0 0 1 1 0 1	57 92 PA 0 5 0 0 5 0 0 0 0 0 0 0 12 25 No 0 12 103 57 59 51 9	50 89 RT 0 0 0 0 0 0 0 0 0 0 0 0 0 0 0 0 0 0	12 1 4 61 120 PAT 23/23 44/44 4.2 3.6 3.2 3.3 3.3 6.0	18/32 18/32 14/30 Lg 44: 49: 49: 49: 49: 49: 49: 49: 49: 49:	T PT O 22 38 S 1 O O O O O O O O O O O O O O O O O O	25 Grange Hopkins Lewis Reed Oilers Oppon Oilers Oppon Oilers Oppon Oilers Oppon Oilers Oppon Oilers Oppon Oilers Oilers Oppon Oilers Oilers Oppon Oilers Oi	ents GOALS ents (46N, 80 46) (46N 66G, 26G) ents: (27 3G) (57N) 32B, 52N) not avail 30.0, Opp	G) (10G) (2, 48B, 49N, (1) (41N, 3) (45G) (46 (33B, 24N) (35B, 24N) (45G) (46 (35B, 24N) (45G) (1 1 1 1 55 32 5/5 5/5 1/1 28G, 373, 48N, 48N, 48N, 49N, 49N, 49N, 49N, 49N, 49N, 49N, 49	0 20 15 0 1168 741 20-29 4/5 4/5 2/6 (42f 18G) (3G) (47 2G) (23E 1, 32G,	0.0 20.0 15.0 0.0 21.2 23.2 30-39 6/8 7/9 N, 40B, 32N) (27 N, 37B, 3, 51G, 3	0 20 15 0 44 14 14 14 14 14 14 14 14 14 14 14 14	0 0 0 0 0 0 0 0 0 0/0 1/4 6, 9G) 18G, G)
Passing Returns BY PERIODS Oilers Opponents SCORING Gerela LeVias Hopkins Joiner Richardson Dawkins Reed Beirne Campbell Granger Peacock Rhome Pritchard Oilers Opponents RUSHING Dawkins Richardson Hopkins Campbell Granger Rushins Richardson Hopkins Campbell Granger Rushins Richardson Hopkins Campbell Cambbell Cam	TD 0 5 3 3 2 2 2 1 1 1 1 1 0 23	49 51 0 0 3 0 2 2 0 0 1 1 0 1	57 92 0 5 0 5 0 0 2 1 0 0 0 0 0 0 0 12 25 No 1 0 0 0 0 0 0 0 0 0 0 0 0 0 0 0 0 0 0	50 89 RT 0 0 0 0 0 0 0 0 0 0 0 1 1 0 0 0 0 1 3 3 Yds 517 3688 268 269 544 37	12 1 4 61 120 PAT 23/23 44/44 4.2 3.6 3.6 3.2 3.3 6.0 5.3	18/32 18/32 14/30 Lg 44/30 11: 24: 11: 24:	T PT O 2:3	Grange Hopkins	ents GOALS ents (46N, 80 46) (46N 66G, 26G) ents: (27 3G) (57N) 32B, 52N) not avail 30.0, Opp	G) (10G) (2, 48B, 49N, (1) (41N, 3) (45G) (46 (33B, 24N) (35B, 24N) (45G) (46 (35B, 24N) (45G) (1 1 1 1 55 32 5/5 5/5 1/1 28G, 373, 48N, 48N, 48N, 49N, 49N, 49N, 49N, 49N, 49N, 49N, 49	0 20 15 0 1168 741 20-29 4/5 4/5 2/6 (42f 18G) (3G) (47 2G) (23E 1, 32G,	0.0 20.0 15.0 0.0 21.2 23.2 30-39 6/8 7/9 N, 40B, 32N) (27 N, 37B, 3, 51G, 3	0 20 15 0 44 14 14 14 14 14 14 14 14 14 14 14 14	0 0 0 0 0 0 0 0 0 0/0 1/4 6, 9G) 18G, G)
Passing Returns BY PERIOD: Oilers Opponents SCORING Gerela LeVias Hopkins Joiner Richardson Dawkins Reed Beirne Campbell Granger Peacock Rhome Pritchard Oilers Opponents RUSHING Dawkins Richardson Hopkins Campbell Granger Rhome LeVias Naponic	TD 0 5 3 3 2 2 2 1 1 1 1 1 0 23	49 51 0 0 3 0 2 2 0 0 1 1 0 1	57 92 PA 0 5 0 0 3 1 0 0 0 0 0 0 12 25 No 124 103 5 7 9 5 1 9 9 7 3	50 89 RT 0 0 0 0 0 0 0 0 0 0 0 0 0 0 0 0 0 0	12 1 61 120 PAT 23/23 44/44 Avg 4.3.6 3.6 3.6 3.3 6.0 5.3	18/32 18/32 14/30 L1 44/30 12: 22: 11: 11: 22: 11:	T PT 0 21 0 38 1 0 0 0 0 0 0 0 0 0 0 0 0 0 0 0 0 0 0	Sacks Colores Colore	ents GOALS ents (46N, 80 46) (46N 66G, 26G) ents: (27 3G) (57N) 32B, 52N) not avail 30.0, Opp	G) (10G) (2, 48B, 49N, (1) (41N, 3) (45G) (46 (33B, 24N) (35B, 24N) (45G) (46 (35B, 24N) (45G) (1 1 1 1 55 32 5/5 5/5 1/1 28G, 373, 48N, 48N, 48N, 49N, 49N, 49N, 49N, 49N, 49N, 49N, 49	0 20 15 0 1168 741 20-29 4/5 4/5 2/6 (42f 18G) (3G) (47 2G) (23E 1, 32G,	0.0 20.0 15.0 0.0 21.2 23.2 30-39 6/8 7/9 N, 40B, 32N) (27 N, 37B, 3, 51G, 3	0 20 15 0 44 14 14 14 14 14 14 14 14 14 14 14 14	0 0 0 0 0 0 0 0 0 0/0 1/4 6, 9G) 18G, G)
Passing Returns BY PERIODS Ollers Opponents SCORING Gerela LeVias Hopkins Joiner Richardson Dawkins Reed Beirne Campbell Granger Peacock Rhome Pritchard Ollers Opponents RUSHING Dawkins Richardson Hopkins Campbell Granger Rhome LeVias Naponic C. Johnson	TD 0 5 3 3 2 2 2 1 1 1 1 1 0 23	49 51 0 0 3 0 2 2 0 0 1 1 0 1	57 92 PA 0 5 0 0 3 1 0 0 0 0 0 0 12 25 No 124 103 57 55 1 9 7 7 3 5 5 1 5 1 5 1 5 1 5 1 5 1 5 1 5 1 5 1	50 89 RT 0 0 0 0 0 0 0 0 0 0 0 0 0 0 0 0 0 0	12 1 4 61 120 PAT 23/23 44/44 Avg 4.2 3.6 3.2 3.3,3 6.0 5.3 4.0 0.6	18/32 18/32 14/30 L. 44: 45: 49: 11: 21: 11: 22: 11:	T PT 0 21 31 0 0 0 0 0 0 0 0 0 0 0 0 0 0 0 0 0 0	25 Grange Hopkins Lewis Lewis Reed Oilers Oppon Gerela Oilers Oppon 45N, 43 39G) (5 2 2 3 3 1 1 0 0 0 0 0 0 0 0 0 0 0 0 0 0 0 0	ents GOALS ents (46N, 80 46) (46N 66G, 26G) ents: (27 3G) (57N) 32B, 52N) not avail 30.0, Opp	G) (10G) (2, 48B, 49N, (1) (41N, 3) (45G) (46 (33B, 24N) (35B, 24N) (45G) (46 (35B, 24N) (45G) (1 1 1 1 55 32 5/5 5/5 1/1 28G, 373, 48N, 48N, 48N, 49N, 49N, 49N, 49N, 49N, 49N, 49N, 49	0 20 15 0 1168 741 20-29 4/5 4/5 2/6 (42f 18G) (3G) (47 2G) (23E 1, 32G,	0.0 20.0 15.0 0.0 21.2 23.2 30-39 6/8 7/9 N, 40B, 32N) (27 N, 37B, 3, 51G, 3	0 20 15 0 44 14 14 14 14 14 14 14 14 14 14 14 14	0 0 0 0 0 0 0 0 0 0/0 1/4 6, 9G) 18G, G)
Passing Returns BY PERIODS Oilers Opponents SCORING Gerela LeVias Hopkins Joiner Richardson Dawkins Reed Beirne Campbell Granger Peacock Rhome Pritchard Oilers Opponents RUSHING Dawkins Richardson Hopkins Campbell Granger Rhome LeVias Naponic C. Johnson Smiley	TD 0 5 3 3 2 2 2 1 1 1 1 1 0 23	49 51 0 0 0 3 0 2 2 0 0 1 1 0 1 0	57 92 0 5 0 3 1 0 0 0 0 0 0 0 12 25 No 0 1 1 0 0 0 0 0 0 0 0 0 0 0 0 0 0 0 0	50 89 RT 0 0 0 0 0 0 0 0 0 0 0 0 0 0 0 0 0 0	23/23 23/23 23/23 44/44 Avg 4.2 3.6 3.2 3.3 4.0 6.0 6.0	18/32 18/32 14/30 44/30 11: 24: 11:	T PT O 22 38 S 1 O O O O O O O O O O O O O O O O O O	Grange Hopkins Lewis Reed Oilers Oppon Opp	ents GOALS ents (46N, 80 46) (46N 66G, 26G) ents: (27 3G) (57N) 32B, 52N) not avail 30.0, Opp	G) (10G) (2, 48B, 49N, (1) (41N, 3) (45G) (46 (33B, 24N) (35B, 24N) (45G) (46 (35B, 24N) (45G) (1 1 1 1 55 32 5/5 5/5 1/1 28G, 373, 48N, 48N, 48N, 49N, 49N, 49N, 49N, 49N, 49N, 49N, 49	0 20 15 0 1168 741 20-29 4/5 4/5 2/6 (42f 18G) (3G) (47 2G) (23E 1, 32G,	0.0 20.0 15.0 0.0 21.2 23.2 30-39 6/8 7/9 N, 40B, 32N) (27 N, 37B, 3, 51G, 3	0 20 15 0 44 14 14 14 14 14 14 14 14 14 14 14 14	0 0 0 0 0 0 0 0 0 0/0 1/4 6, 9G) 18G, G)
Passing Returns BY PERIOD: Oilers Opponents SCORING Gerela LeVias Hopkins Joiner Richardson Dawkins Reed Beirne Campbell Granger Peacock Rhome Pritchard Oilers Opponents RUSHING Dawkins Richardson Hopkins Campbell Granger Rhome LeVias Naponic C. Johnson Smiley Oilers	TD 0 5 3 3 2 2 2 1 1 1 1 1 0 23	49 51 0 0 0 3 0 2 2 0 0 1 1 0 1 0	57 92 0 5 0 3 1 1 0 0 0 0 12 25 No 124 103 57 9 9 7 3 3 5 51 419	50 89 RT 0 0 0 0 0 0 0 0 0 0 0 0 1 1 3 3 Yds 2077 189 169 54 37 12 3 3 0 1556	12 1 61 120 PAT 23/23 23/23 44/44 Avg 4.2 3.6 3.6 3.6 3.6 3.6 3.6 3.6 3.6 3.6 3.6	18/32 18/32 14/30 Lg 4: 3: 1: 1: 2: 1: 2: 1: 4: 4: 4: 4: 4: 4: 4: 4: 4: 4: 4: 4: 4:	T PT O 21 0 38 S 1 0 0 0 0 0 0 0 0 0 0 0 0 0 0 1 1 22 1 33 5 1 1 4 1 9 9 0 9 9 1	S Grange Hopkins Lewis Lewis Lewis Lewis Lewis Reed Oillers Opponent Oillers Opponent Oillers Opponent Oillers O	ents GOALS ents (46N, 80 46) (46N 66G, 26G) ents: (27 8G) (57N) 12B, 52N) not avail 30.0, Opp	G) (10G) (2, 48B, 49N, (1) (41N, 3) (45G) (46 (33B, 24N) (35B, 24N) (45G) (46 (35B, 24N) (45G) (1 1 1 1 55 32 5/5 5/5 1/1 28G, 373, 48N, 48N, 48N, 49N, 49N, 49N, 49N, 49N, 49N, 49N, 49	0 20 15 0 1168 741 20-29 4/5 4/5 2/6 (42f 18G) (3G) (47 2G) (23E 1, 32G,	0.0 20.0 15.0 0.0 21.2 23.2 30-39 6/8 7/9 N, 40B, 32N) (27 N, 37B, 3, 51G, 3	0 20 15 0 44 14 14 14 14 14 14 14 14 14 14 14 14	0 0 0 0 0 0 0 0 0 0/0 1/4 6, 9G) 18G, G)
Passing Returns BY PERIODS Oilers Opponents SCORING Gerela LeVias Hopkins Joiner Richardson Dawkins Reed Beirne Campbell Granger Peacock Rhome Pritchard Oilers Opponents RUSHING Dawkins Richardson Hopkins Campbell Granger Rhome LeVias Naponic C. Johnson Smiley	TD 0 5 3 3 2 2 2 1 1 1 1 1 0 23	49 51 0 0 0 3 0 2 2 0 0 1 1 0 1 0	57 92 0 5 0 3 1 0 0 0 0 0 0 0 12 25 No 0 1 1 0 0 0 0 0 0 0 0 0 0 0 0 0 0 0 0	50 89 RT 0 0 0 0 0 0 0 0 0 0 0 0 0 0 0 0 0 0	12 1 61 120 PAT 23/23 23/23 44/44 Avg 4.2 3.6 3.6 3.6 3.6 3.6 3.6 3.6 3.6 3.6 3.6	18/32 18/32 14/30 Lg 4: 3: 1: 1: 2: 1: 2: 1: 4: 4: 4: 4: 4: 4: 4: 4: 4: 4: 4: 4: 4:	T PT O 21 0 38 S 1 0 0 0 0 0 0 0 0 0 0 0 0 0 1 1 2 1 3 3 4 4 4 4 4 4 4 4 4 4 4 4 4 4 4 4 4	Grange Hopkins Lewis Reed Oilers Oppon Opp	ents GOALS ents (46N, 80 46) (46N 66G, 26G) ents: (27 8G) (57N) 12B, 52N) not avail 30.0, Opp	G) (10G) (2, 48B, 49N, (1) (41N, 3) (45G) (46 (33B, 24N) (35B, 24N) (45G) (46 (35B, 24N) (45G) (1 1 1 1 55 32 5/5 5/5 1/1 28G, 373, 48N, 48N, 48N, 49N, 49N, 49N, 49N, 49N, 49N, 49N, 49	0 20 15 0 1168 741 20-29 4/5 4/5 2/6 (42f 18G) (3G) (47 2G) (23E 1, 32G,	0.0 20.0 15.0 0.0 21.2 23.2 30-39 6/8 7/9 N, 40B, 32N) (27 N, 37B, 3, 51G, 3	0 20 15 0 44 14 14 14 14 14 14 14 14 14 14 14 14	0 0 0 0 0 0 0 0 0 0/0 1/4 6, 9G) 18G, G)
Passing Returns BY PERIOD: Oilers Opponents SCORING Gerela LeVias Hopkins Joiner Richardson Dawkins Reed Beirne Campbell Granger Peacock Rhome Pritchard Oilers Opponents RUSHING Dawkins Richardson Hopkins Campbell Granger Rhome LeVias Naponic C. Johnson Smiley Oilers Opponents	TD 0 5 3 3 2 2 2 1 1 1 1 1 0 23	49 51 RU 0 0 3 3 0 2 2 0 0 0 1 1 0 1 0 1 0 1 0 1 1 0 1 0	57 92 PA 0 5 0 3 1 1 0 0 0 0 0 1 1 2 1 1 1 1 1 1 1 1 1 1	50 89 RT 0 0 0 0 0 0 0 0 0 0 0 0 0 0 0 0 0 0	12 1 61 120 PAT 23/23 44/44 Avg 4.2 3.6 3.6 3.6 0.0 0.6 0.0 3.7 3.8	18/32 18/32 14/30 L4 44/30 11: 24: 11: 24: 44: 33:	T PT O 21 0 38 S 1 0 0 0 0 0 0 0 0 0 0 0 0 0 0 0 0 0 0	Grange Hopkins Lewis Lewis Lewis Lewis Lewis Reed Oilers Opponured Oilers Opponured Oilers Opponured Oilers Oilers Opponured Oilers Oil	ents GOALS ents (46N, 80 46) (46N, 80 46G, 26G) ents: (27 8G) (57N) 30.0, Opp ES (Solo not avail	G) (10G) (4, 48B, 49N) (1) (41N, 3N) (40N, 3G) (45G) (46G) (1 1 1 1 55 32 5/5 5/5 1/1 28G, 373, 48N, 48N, 48N, 49N, 49N, 49N, 49N, 49N, 49N, 49N, 49	0 20 1168 741 15 0 1168 741 16 16 16 16 16 16 16 16 16 16 16 16 16	0.0 20.0 0.0 15.0 0.0 21.2 23.2 30.39 6/8 6/8 7/9 4.40B, 32N) (27 N, 37B, 3, 51G, 3 44G, 38 (25G, 2	0 20 15 15 0 44 15 3 14 3 14 3 14 3 14 3 10 48 N, 27 G N, 38 G, 46 G, 31 (36 G) (34 N, 56 G, 30 G)	0 0 0 0 0 0 0 0/0 0/0 1/4 5, 9G) 18G, 3) N, 42B, (35G)
Passing Returns BY PERIODS Ollers Opponents SCORING Gerela LeVias Hopkins Joiner Richardson Dawkins Reed Beirne Campbell Granger Peacock Rhome Pritchard Oilers Opponents RUSHING Dawkins Richardson Hopkins Campbell Granger Richardson Hopkins Campbell Conspective Country Count	TD 0 5 3 3 2 2 2 1 1 1 1 1 0 23	49 551 RU 0 0 3 3 0 2 2 0 0 1 1 0 1 0 1 0 1 1 0 1 1 1 1 1	57 92 PA 0 5 0 3 1 1 0 0 0 0 0 1 1 2 1 1 1 1 1 1 1 1 1 1	50 89 RT 0 0 0 0 0 0 0 0 0 0 0 0 0 0 0 0 0 0	12 1 4 61 120 PAT 23/23 44/44 Avg 4.2 3.6 3.6 3.2 3.3 4.0 0.6 0.0 0.3 7 3.8	18/32 18/32 14/30 Lg 44/30 11: 22: 11: 11: 12: 13: 14: 14: 14: 14: 14: 14: 14: 14: 14: 14	T PT 0 21 31 0 0 0 0 0 0 0 0 0 0 0 0 0 0 0 0 0 0	25 Grange Hopkins Lewis Lewis Reed Oilers Opponing Gerela (40N, 3 48G) (2 (40N, 3 39G) (5 6 2 2 33 1 1 1 0 0 0 0 0 0 0 0 0 0 0 0 0 0 0	ents GOALS ents ((46N, 80 (46N (66, 26G) (57N) (28, 52N) (30, 00, 00) (30, 00, 00) (30, 0	(33), (10G), (2, 48B, 49N), (1), (41N, 3, 48G), (45G), (46G), (46	1 1 1 1 55 32 5/5 5/5 1/1 28G, 373, 48N, 48N, 48N, 49N, 49N, 49N, 49N, 49N, 49N, 49N, 49	0 20 20 1168 741 15 0 1168 741 120-29 4/5 2/6 (421 18G) (3 3G) (47 4N) (44N)	0.0 20.0 0.0 15.0 0.0 21.2 23.2 30.39 6/8 7/9 N, 40B, 32N) (27 N, 37B, 3, 51G, 38 (25G, 2	0 20 45 3 45 40-49 3/14 3/10 48N, 27G (N, 38G, 46G, 310 36G) (34H G) (44N, 55G, 30G)	0 0 0 0 0 0 0 0 0/0 0/0 0/0 1/4 5, 9G) 18G, 3) N, 42B, ((35G)
Passing Returns BY PERIODS Oilers Opponents SCORING Gerela LeVias Hopkins Joiner Richardson Dawkins Reed Beirne Campbell Granger Peacock Rhome Pritchard Oilers Opponents RUSHING Dawkins Richardson Hopkins Campbell Granger Rhome LeVias Naponic C. Johnson Smiley Oilers Opponents	TD 0 5 3 3 2 2 2 1 1 1 1 1 0 23	49 551 RU 0 0 0 3 3 0 2 2 0 0 1 1 0 1 0 1 0 1 1 0 1 1 1 1 1	57 92 PA 0 5 0 3 1 1 0 0 0 0 0 1 1 2 1 1 1 1 1 1 1 1 1 1	50 89 RT 0 0 0 0 0 0 0 0 0 0 0 0 0 0 0 0 0 0	12 1 1 61 120 PAT 23/23 23/23 44/44 4.2 3.6 3.2 3.3 4.0 0.0 0.0 3.7 3.8	18/32 18/32 14/30 11: 24: 11: 24: 11: 24: 14: 33:	T PT O 2:1 0 3:5 S 1 0 0 0 0 0 0 0 0 0 0 0 0 0 0 0 0 1 1 2:1 1 3:3 T 7 9 9 4 4 1 1 9 9 0 0 0 0 1 1 1 2:1 1 3:1 1 3:1 1 3:1 1 3:1 1 4 4 1 1 1 3:1 1 5 5 1 1 1 1 1 1 1 1 1 1 1 1 1 1 1 1	25 Grange Hopkins Lewis S Reed Oillers Opponn	ents GOALS ents (46N, 80 46G, 26G) ents: (27 GO, 57N) in not avail 30.0, Opp ES (Solo not avail 7	(3) (10G) (2, 48B, 49N) (1) (41N, 3) (1) (41N, 3) (45G) (46 (33B, 24N) (45G) (46 (33B, 24N) (45G) (46 (33B, 24N) (45G) (46 (33B), 24N)	1 1 1 1 55 32 5/5 5/5 1/1 28G, 37 1, 48N, 48N, 48N 1) (23N	0 20 15 15 15 15 16 17 17 18 17 18 17 18 17 18 17 18 17 18 17 18 17 18 17 18 17 18 17 18 17 18 17 18 17 18 17 18 17 18 17 18 17 18 18 18 18 18 18 18 18 18 18 18 18 18	0.0 20.0 0.0 15.0 0.0 21.2 23.2 30-39 6/8 6/8 7/9 N, 40B, 3, 51G, 3 14G, 38 (25G, 2	0 20 15 0 15 0 15 0 15 0 15 0 15 0 15 0	0 0 0 0 0 0 0 0 0/0 1/4 6, 9G) 18G, 6) N, 42B, (35G)
Passing Returns BY PERIOD: Oilers Opponents SCORING Gerela LeVias Hopkins Joiner Richardson Dawkins Reed Beirne Campbell Granger Peacock Rhome Pritchard Oilers Opponents RUSHING Dawkins Richardson Hopkins Campbell Granger Rhome LeVias Naponic C. Johnson Smiley Oilers Opponents PASSING C. Johnson Rhome	TD 0 5 3 3 2 2 2 1 1 1 1 1 0 23	49 51 RU 0 0 3 3 0 2 2 0 0 0 1 1 0 1 0 1 0 1 0 1 0 1 0 1	57 92 PA 0 5 0 3 1 1 0 0 0 0 0 12 25 No 124 103 557 599 7 7 3 3 5 5 1 1 419 466	50 89 RT 0 0 0 0 0 0 0 0 0 0 0 0 0 0 0 0 0 0	12 1 61 120 PAT 23/23 44/44 Avg 4.23.6 3.6 3.6 3.6 0.0 5.3 4.0 0.6 6 0.0 5.2 5.2 5.2 5.2 5.2 5.2 5.2 5.2 5.2 5.2	18/32 18/32 14/30 L. 4! 1: 1: 2: 1: 1: 2: 1: 4: 4: 4: 4: 4: 4: 4: 4: 4: 4: 4: 4: 4:	T PT O 21 0 3 8 1 0 0 0 0 0 0 0 0 0 0 0 0 0 0 0 0 0 0	S Grange Hopkins Lewis	ents GOALS ents (46N, 80 4G) (46N, 80 4G) (46N, 80 6G, 26G) ents: (27 8G) (57N) 30.0, Opp ES (Solo not avail	(33B, 24N) (33B, 24N) (45G) (46G) (33B, 24N) (45G) (46G) (46	1 1 1 1 55 32 5/5 5/5 1/1 28G, 37 1, 48N, 48N, 48N 1) (23N	0 20 20 1168 741 1168 741 120-29 4/5 2/6 (421 18G) (3 3G) (47 18G) (3 3G) (47 18G) (3 3G) (47 18G) (48 18G) (5 3 3G) (47 18G) (48 18 18 18 18 18 18 18 18 18 18 18 18 18	0.0 20.0 15.0 0.0 15.0 0.0 21.2 23.2 23.2 30-39 6/8 6/8 7/9 14.0 0.0 12.0 12.0 12.0 12.0 12.0 12.0 12.	0 20 15 0 15 0 15 0 15 0 15 0 15 0 15 0	0 0 0 0 0 0 0 0 0/0 1/4 5, 9G) 18G, 3) N, 42B, (35G)
Passing Returns BY PERIODS Oilers Opponents SCORING Gerela LeVias Hopkins Joiner Richardson Dawkins Reed Beirne Campbell Granger Peacock Rhome Pritchard Oilers Opponents RUSHING Dawkins Richardson Hopkins Campbell Granger Rhome LeVias Naponic C. Johnson Smiley Oilers Opponents	TD 0 5 3 3 2 2 2 1 1 1 1 1 0 23	49 551 RU 0 0 0 3 3 0 2 2 0 0 1 1 0 1 0 1 0 1 1 0 1 1 1 1 1	57 92 PA 0 5 0 3 1 1 0 0 0 0 0 12 25 No 124 103 557 599 7 7 3 3 5 5 1 1 419 466	50 89 RT 0 0 0 0 0 0 0 0 0 0 0 0 0 0 0 0 0 0	12 1 1 61 120 PAT 23/23 23/23 44/44 4.2 3.6 3.2 3.3 4.0 0.0 0.0 3.7 3.8	18/32 18/32 14/30 L.44 44: 42: 43: 44: 44: 44: 44: 44: 44: 44: 44: 44	T PT O 2:1 0 3:5 S 1 0 0 0 0 0 0 0 0 0 0 0 0 0 0 0 0 1 1 2:1 1 3:3 T 7 9 9 4 4 1 1 9 9 0 0 0 0 1 1 1 2:1 1 3:1 1 3:1 1 3:1 1 3:1 1 4 4 1 1 1 3:1 1 5 5 1 1 1 1 1 1 1 1 1 1 1 1 1 1 1 1	25 Grange Hopkins Lewis S Reed Oillers Opponn	ents GOALS ents (46N, 80 46G, 26G) ents: (27 GO, 57N) in not avail 30.0, Opp ES (Solo not avail 7	(3) (10G) (2, 48B, 49N) (1) (41N, 3) (1) (41N, 3) (45G) (46 (33B, 24N) (45G) (46 (33B, 24N) (45G) (46 (33B, 24N) (45G) (46 (33B), 24N)	1 1 1 1 55 32 5/5 5/5 1/1 28G, 37 1, 48N, 48N, 48N 1) (23N	0 20 15 15 15 15 16 17 17 18 17 18 17 18 17 18 17 18 17 18 17 18 17 18 17 18 17 18 17 18 17 18 17 18 17 18 17 18 17 18 17 18 17 18 18 18 18 18 18 18 18 18 18 18 18 18	0.0 20.0 0.0 15.0 0.0 21.2 23.2 30-39 6/8 6/8 7/9 N, 40B, 3, 51G, 3 14G, 38 (25G, 2	0 20 15 0 15 0 15 0 15 0 15 0 15 0 15 0	0 0 0 0 0 0 0 0 0/0 1/4 6, 9G) 18G, 6) N, 42B, (35G)
Passing Returns BY PERIODS Ollers Opponents SCORING Gerela LeVias Hopkins Joiner Richardson Dawkins Reed Beirne Campbell Granger Peacock Rhome Pritchard Ollers Opponents RUSHING Dawkins Richardson Hopkins Campbell Granger Rhome LeVias Naponic C. Johnson Smiley Oilers Opponents PASSING C. Johnson Rhome Naponic	TD 0 5 3 3 2 2 2 1 1 1 1 1 0 23	49 551 RU 0 0 0 3 3 0 2 2 0 0 1 1 0 1 0 1 0 1 1 0 1 1 1 1 1	57 92 PA 0 5 0 3 1 1 0 0 0 0 0 12 25 No 124 103 557 599 7 7 3 3 5 5 1 1 419 466	50 89 RT 0 0 0 0 0 0 0 0 0 0 0 0 0 0 0 0 0 0	12 1 1 61 120 PAT 23/23 23/23 44/44 Avg 4.2 3.6 3.6 3.2 3.3 4.0 0.6 0.0 0.6 0.0 0.6 0.0 0.6 0.6 0.6 0	18/32 18/32 14/30 44/30 11: 22: 11: 44/31 12: 24: 11: 24: 11: 24: 11: 24: 11: 24: 11: 24: 11: 24: 11: 24: 11: 24: 11: 24: 11: 24: 11: 24: 11: 24: 11: 24: 11: 24: 24: 24: 24: 24: 24: 24: 24: 24: 24	T PT O 21 21 31 31 31 44 41 11 99 9 11 11 12 11 11 11 11 11 11 11 11 11 11	25 Grange Hopkins Lewis Lewis Reed Oilers 20 Oppon 18 Oppon 18 Oppon 18 Oppon 18 Oppon 18 Oppon 18 Oppon 19 Opp	ents GOALS ents (46N, 80 4G) (46N, 80 4G) (46N, 80 6G, 26G) ents: (27 GG) (57N) 2B, 52N) not avail 30.0, Opp ES (Solo not avail 7 5 0 0 12	(33), (10G), (2, 48B, 49N), (1), (48B, 49N), (1), (41N, 3), (45G), (46G), (46G), (33B, 24N), (45G), (46G),	1 1 1 1 55 32 5/5 5/5 1/1 28G, 33 1, 48N, 48N, 48N 4) (23N 16, 42 33.0	0 20 20 1168 741 15 0 1168 741 16 16 16 16 16 16 16 16 16 16 16 16 16	0.0 20.0 0.0 15.0 0.0 21.2 23.2 30.39 6/8 7/9 N, 40B, 82N) (27 N, 37B, 3, 51G, 15/(24 10/(85 8/53)	0 20 20 20 20 20 20 20 20 20 20 20 20 20	0 0 0 0 0 0 0 0 0 0/0 1/4 5, 9G) 18G, 3) N, 42B, ((35G)
Passing Returns BY PERIODS Oilers Opponents SCORING Gerela LeVias Hopkins Joiner Richardson Dawkins Reed Beirne Campbell Granger Peacock Rhome Pritchard Oilers Opponents RUSHING Dawkins Richardson Hopkins Campbell Granger Rhome LeVias Naponic C. Johnson Smiley Oilers Opponents PASSING C. Johnson Rhome Naponic C. Johnson Rhome Naponic LeVias	TD 0 5 3 3 2 2 2 1 1 1 1 1 0 23	49 551 RU 0 0 0 3 3 0 2 2 0 0 1 1 0 1 0 1 0 1 1 1 1 1 1 1 1	57 92 PA 0 5 0 3 1 1 0 0 0 0 0 12 25 No 124 103 557 599 7 7 3 3 5 5 1 1 419 466	50 89 RT 0 0 0 0 0 0 0 0 0 0 0 0 0 0 0 0 0 0	23/23 23/23 23/23 44/44 Avg 4.2 3.6 3.6 3.0 5.3 4.0 0.6 6.0 0.0 51.2 52.4 30.0 0.0	18/32 18/32 14/30 Lu 44/30 11: 12: 12: 14: 33: 14: 15: 16: 17: 18: 18: 18: 18: 18: 18: 18: 18: 18: 18	T PT O 2'2' 3 5 1 0 0 0 0 0 0 0 0 0 0 0 0 0 0 0 0 0 0	25 Grange Hopkins Lewis Reed Oilers Oppon Oilers Oilers Oppon Oilers Oppon Oilers Oppon Oilers Oile	ents GOALS ents (46N, 80 46) (46N 66G, 26G) ents: (27 8G) (57N) 30.0, Opp ES (Solo not avail 7 5 0 0	(33) (10G) (2, 48B, 49N) (1) (41N, 3) (1) (41S) (45G) (46G) (33B, 24N) (45G) (46G) (4	1 1 1 1 55 32 1-19 55/5 5/5 5/5 1/1 28G, 3: N, 48N, 43G) (4 11G, 423 N) (23N 7 Total)	0 20 15 15 15 16 17 17 17 17 17 17 17 17 17 17 17 17 17	0.0 20.0 0.0 15.0 0.0 21.2 23.2 30-39 6/8 6/8 7/9 N, 40B, 12N) (27 N, 37B, 3, 51G, 3 15/124 10/85 8/53 0/0	0 20 15 0 15 0 15 0 15 0 15 0 15 0 15 0	0 0 0 0 0 0 0 0 0 0/0 1/4 5, 9G) 18G, 3) N, 42B, (35G)

OFFENSE Charlie Joiner (18) WR Jim Beirne (81) Walt Suggs (76) Ken Gray (62) Bobby Maples (50) Elbert Drungo (75) LG С RG RT Glen Ray Hines (78) TE WR Alvin Reed (89) Jerry LeVias (23) Charley Johnson (12) Jerry Rhome (17) RB Mike Richardson (24) Woody Campbell (35) FΒ Joe Dawkins (34) Hoyle Granger (32) DEFENSE LE Pat Holmes (79) LT RT Willie Parker (74) Tom Domres (71) Elvin Bethea (65) Olen Underwood (56) George Webster (90) Garland Boyette (52) LLB MLB Ron Pritchard (58) Leroy Mitchell (41) Zeke Moore (22) Ken Houston (29) LCB **RCB** SS FS Johnny Peacock (44) **SPECIALISTS** Roy Gerela (3) Spike Jones (11) Pro Bowl GM: (none); Head Coach: Wally Lemm Asst. Coaches: Joe Childress (off. backs), Hugh Devore (LB), F.A. Dry (OL), Bud McFadin (DL), Fran Polsfoot (WR), Walt Schlinkman (DB)

USUAL STARTING LINEUP

AMERICAN FOOT	BALL C	ONFERE	NCE ST	ANDINGS
AFC EAST	w	L	т	Pct
Baltimore	11	2	1	.846
* Miami	10	4	0	.714
N.Y. Jets	4	10	0	.286
Buffalo	3	10	1	.231
Boston Patriots	2	12	0	.143
AFC CENTRAL	W	L	Т	Pct
Cincinnati	8	6	0	.571
Cleveland	7	7	0	.500
Pittsburgh	5	9	0	.357
Houston	3	10	1	.231
AFC WEST	W	L	Т	Pct
Oakland	8	4	2	.667
Kansas City	7	5	2	.583
San Diego	5	6	3	.455
Denver	5	8	1	.385
NATIONAL FOOT				
NFC EAST	W	L	Т	Pct
Dallas	10	4	0	.714
N.Y. Giants	9	5	0	.643
St. Louis	8	5	1	.615
Washington	6	8	0	.429
Philadelphia	3	10	1	.231
NFC CENTRAL	W	L	T	Pct
Minnesota	12	2	0	.857
* Detroit	10	4	0	.714
Chicago	6	8	0	.429
Green Bay	6	8	0	.429
NFC WEST	W	L	T	Pct
San Francisco	10	3	1	.769
Los Angeles	9	4	1	.692
Atlanta	4	8	2	.333
New Orleans	2	11	1	.154
* Wild Card for Playo	ffs			

History Tennessee Titans 2021 Media Guide

1969 SEASON (6 **2ND PLACE AFL EAST**

DATE	OPPONENT	SCORE	W/L	ATT
Sep. 14	at Oakland	17-21	L	49,361
Sep. 21	at Buffalo	17-3	W	40,146
Sep. 28	MIAMI	22-10	W	41,086
Oct. 5	BUFFALO	28-14	W	46,485
Oct. 12	at Kansas City	0-24	L	45,805
Oct. 19	at New York	17-26	L	63,841
Oct. 26	DENVER	24-21	W	45,348
Nov. 2	at Boston	0-24	L	19,006
Nov. 9	CINCINNATI	31-31	Т	45,298
Nov. 16	at Denver	20-20	Т	45,002
Nov. 23	at Miami	32-7	W	27,218
Nov. 27	SAN DIEGO	17-21	L	40,065
Dec. 6	NEW YORK	26-34	L	51,923
Dec. 14	BOSTON	27-23	W	39,215
Dec. 21	at Oakland	7-56	L	53,539
		TITAN	s	OPP

	TITANO	000
Total First Downs	TITANS 256	OPP 183
	2 36 95	77
Rushing		
Passing	146	93
Penalty	15	13
3rd Down: Made/Att		
4th Down: Made/Att		
Possession Avg.	25:43	34:17
Total Net Yards	4531	3773
Avg. Per Game	323.6	269.5
Total Plays	965	833
Avg. Per Play	4.7	4.5
Net Yards Rushing	1706	1556
Avg. Per Game	121.9	111.1
Total Rushes	440	430
Net Yards Passing	2825	2217
Avg. Per Game	201.8	158.4
Sacked/Yards Lost	36/322	32/278
Gross Yards	3147	2495
Att./Comp.	489/239	371/167
Completion Pct.	48.9	45.0
Had Intercepted	31	23
Punts/Average	70/38.9	85/43.1
Net Punting Avg.	70/35.8	85/36.8
Penalties/Yards	70/730	61/592
Fumbles/Ball Lost	24/17	27/17
Touchdowns	31	33
Rushing	12	10
Passing	15	18
Returns	4	5
DV DEDICOR 4		

BY PERIODS Oilers		1 28	2 84		3 8 10	4 0	<u>r</u>	PTS 278
							-	
Opponents		92	82	5	51 5	4 ()	279
SCORING	TD	RU	PA	RT	PAT	FG	s	TP
Gerela	0	0	0	0	29/29	19/40	0	86
Hopkins	5	4	1	0			0	30
LeVias	5	0	5	0			0	30
Beirne	4	0	4	0			0	26
Granger	4	3	1	0			0	24
Beathard	2	2	0	0			0	12
Reed	2	0	2	0			0	12
Trull	2	2	0	0			0	12
Campbell	1	1	0	0			0	6
Domres	1	0	0	1			0	6
Haik	1	0	1	0			0	6
Houston	1	0	0	1			0	6
Johnson	1	0	1	0			0	6
Moore	1	0	0	1			0	6
Peacock	1	0	0	1			0	6
Bethea	0	0	0	0			1	2
Richardson	0	0	0	0			0	2
Oilers	31	12	15	0	29/29	19/40	1	278
Opponents	33	10	18	5	33/33	16/30	0	279

2-Pt Conversions: Beirne, Richardson Oilers 2-2, Opponents 0-0

RUSHING	No	Yds	Avg	Lg	TD
Granger	186	740	4.0	23	3
Hopkins	131	473	3.6	43t	4
Burrell	41	147	3.6	19	0

Opponents	371		167	45.0	2495	6	5.73	18	23	79t	32/278	58.0
Oilers	489		239	48.9	3147		6.44	15	31	86t	36/322	53.4
LeVias	2		0	0.0	0	(0.00	0	0	0	0/0	39.6
Davis	42		25	59.5	223	5	5.31	2	4	22	3/32	50.1
Trull	75		34	45.3	469	6	3.25	3	6	57	11/85	45.9
Beathard	370		180	48.6	2455	6	6.64	10	21	86t	22/205	55.6
PASSING	Att	С	mp	Pct	Yards	Yds	/Att	TD	Int	Lg	Sk/Yds	Rating
Burrell		41	147	3.6	19	0						
Hopkins		131	4/3	3.6	431	4	record	is not avaliai	oie			

6-6-2 RE	GUL	AR SI	EASO	N. 0-	l PL	AYOF	FS]•
Campbell			28	98	3.5	10		1
Beathard			19	89	4.7	16		2
Richardson			5	51	10.2	28		0
Johnson			11	42	3.8	9		0
Trull			8	25	3.1	7		2
Haik			2	21	10.5	11		0
LeVias			6	18	3.0	10		0
Davis Oilers			3 440	2	0.7	4		0 12
				1706	3.9	43t		
Opponents			430	1556	3.6	56	1	10
RECEIVING			No	Yds	Avg	Lg		TD
Reed			51	664	13.0	43t		2
LeVias			42	696	16.6	86t	:	5
Beirne			42	540	12.9	37t	:	4
Hopkins			29	338	11.7	56		1
Haik			27	375	13.9	42		1
Granger			27	330	12.2	53		1
Campbell			7	82	11.7	37		0
Joiner			7	77	11.0	16		0
Burrell			5	28	5.6	8		0
Johnson			2	17	8.5	16		1
Oilers			239	3147	13.2	86t		15
Opponents			167	2495	14.9	79t	:	18
INTERCEPTI	ONS		No	Yds	Avg	Lg		TD
Farr			6	48	8.0	35		0
Houston			4	87	21.8	51t		1
Moore			4	71	17.8	51t		1
Hicks			4	36	9.0	20		0
Peacock			2	56	28.0	39	1	0
Webster			2	35	17.5	26		0
Underwood			1	2	2.0	2		0
Oilers			23	335	14.6	51t		2
Opponents			31	441	14.2	57t		3
DUNTING	No	V-1-		NI-4	TD			
PUNTING Gerela	10 41	Yds 1656	Avg 40.4	Net 37.0	TB 0	<u>In</u> 0	Lg 70	B
Burrell	29	1066			1	0	56	0
Oilers	70	2722	36.8 38.9		1	0	70	0
	85	3660	43.1	36.8	7	0	78	0
Opponents	00	3000	43.1	30.0	,	U	10	U
PUNT RETU	RNS	No	FC	Yds	Avg	Lg		TD
LeVias		35	11	292	8.3	46		0

LeVias	35	11	292	8.3	46	0
Richardson	7	7	93	13.3	27	0
Burrell	1	0	6	6.0	6	0
Oilers	43	18	391	9.1	46	0
Opponents	37	14	196	5.3	34	0
KICKOFF RETURNS						
KICKOFF RETUR	NS	No	Yds	Avg	Lg	TD
LeVias	NS	No 38	Yds 940	Avg 24.7	Lg 87	
	NS					
LeVias	INS	38	940	24.7	87	0
LeVias Burrell	INS	38 5	940 101	24.7 20.2	87 32	0
LeVias Burrell Joiner	NS	38 5 3	940 101 73	24.7 20.2 24.3	87 32 28	0 0 0

Houston	0	27		20	0
Oilers	49	1141	23.3	87	0
Opponents	38	792	20.8	51	0
FIELD GOALS	1-19	20-29	30-39	40-49	50+
Gerela	1-19 9/9	20-29 5/6	30-39	1/8	1/5

Gerela: (59N, 51N, 28G) (23N, 21G) (38G, 17G, 17G, 31G, 30G) (45N, 42N, 54N, 39N) (35N, 41N) (35N, 12G) (44N, 39N, 306) (45N, 42N, 34N, 39N) (35N, 41N) (35N, 12G) (44N, 39N, 22G) (35N) (37B, 30B, 60N, 50G) (38N, 47N, 46N, 18G, 19G) (21G, 10G, 18G) (42G) (24G) (48N, 30N, 13G, 19G)
Opponents: (47N, 37N, 27N) (14G) (42B, 17G) (44N) (22N, 30G) (45N, 17G, 48G, 45G, 21G) (40N, 21N) (30N, 41N, 30G) (18G) (47N, 27G, 9G) () (25B) (10N, 10G, 38G) (10G, 19G, 27G)

S	Α	C	K	S

records not available
Oilers 32.0, Opponents 36.0

TACKLES (Solo-Assists-Total)

USUAL STARTING LINE

OFFENSE						
WR	Jim Beirne (81)					
LT	Walt Suggs (76)					
LG	Tom Regner (60)					
С	Bobby Maples (50)					
RG	Sonny Bishop (66)					
RT	Glen Ray Hines (78)					
TE	Alvin Reed (89)					
WR	Mac Haik (86)					
	Jerry LeVias (23)					
QB	Pete Beathard (11)					
RB	Roy Hopkins (36)					

Hoyle Granger (32)

FΒ

LE	Pat Holmes (79)
LT	Carel Stith (70)
RT	Tom Domres (71)
RE	Elvin Bethea (65)
LLB	George Webster (90)
MLB	Garland Boyette (52)
RLB	Olen Underwood (56)
LCB	Miller Farr (20)
RCB	Zeke Moore (22)
SS	Ken Houston (29)
FS	W.K. Hicks (33)
	Johnny Peacock (44)

SPECIALISTS

Roy Gerela (3) Roy Gerela (3) Ode Burrell (25)

AFL All-Star Game

All-AFL

GM: Don Klosterman; Head Coach: Wally Lemm Asst. Coaches: Joe Childress (off. backs), Hugh Devore (LB), F.A. Dry (OL), Bud McFadin (DL), Fran Polsfoot (WR), Walt Schlinkman (DB)

AMERICAN FOOTBALL LEAGUE STANDINGS

EASTERN DIVISION	W	L	Т	Pct
N.Y. Jets	10	4	0	.714
Houston	6	6	2	.500
Boston Patriots	4	10	0	.286
Buffalo	4	10	0	.286
Miami	3	10	1	.231
WESTERN DIVISION	w	L	Т	Pct
WESTERN DIVISION Oakland	W 12	L 1	T 1	Pct .923
		L 1 3	T 1 0	
Oakland	12			.923
Oakland Kansas City	12 11	3	0	.923 .786

DIVISIONAL PLAYOFFS

Kansas City 13, N.Y. JETS 6; OAKLAND 56, Houston 7

AFL CHAMPIONSHIP

Kansas City 17, OAKLAND 7

History Tennessee Titans 2021 Media Guide

1968 SEASON (7 2ND PLACE AFL EAST

						7 90	1-14	
DATE		ONEN.			ORE	W/L		ATT
Sep. 9		SAS C	ITY		21-26	L		45,083
Sep. 14	at Mia				24-10	W		40,067
Sep. 21		n Dieg	0		14-30	L		46,217
Sep. 29	OAKL				15-24	L		46,098
Oct. 6	MIAN				7-24	L		36,109
Oct. 13	at Bo				16-0	W		32,502
Oct. 20		YORK	(14-20	L		51,710
Oct. 27	at Bu				30-7	W		34,339
Nov. 3		cinna		2	27-17	W		24,012
Nov. 10		w York	(7-26	L		60,242
Nov. 17	DEN\				38-17	W		36,075
Nov. 28		nsas (City		10-24	L		48,493
Dec. 7	BUFF				35-6	W		34,110
Dec. 15	BOST	ΓON		4	45-17	W	;	34,198
					TITA	NS		OPF
Total First D						40		198
Rushing	ı					99		89
Passing					1	28		96
Penalty						13		13
3rd Dow	n: Mad	de/Att						-
4th Dow	n: Mad	de/Att						-
Possession	Avg.				34:	17		25:43
Total Net Ya					43	52		3375
Avg. Per	r Gam	е			310	0.9		241.1
Total Pla					9	05		854
Avg. Per	r Play				4	4.8		4.0
Net Yards R		q			18	04		1704
Avg. Per					128	3.9		121.7
Total Ru					462			462
Net Yards Pa		ı				48		1671
Avg. Pei					182			119.4
Sacked/					29/3	16	;	33/332
Gross Y						64		2003
Att./Com					414/1		3	59/158
Complet		t		46.1			0.	44.0
Had Inte					25			20
Punts/Avera					73/4		8	88/44.1
Net Punting					73/3			8/37.9
Penalties/Ya					61/6			54/526
Fumbles/Ba		t			28/			17/10
Touchdown		•				38		26
Rushing						16		- (
Passing						17		13
Returns						5		2
retuiris						J		•
BY PERIOD	S	1	2		3	4	ОТ	PTS
Dilers Opponents		65 37	81 75		5 8	102 78	0	303 248
							_	
SCORING Walker	TD 0	RU 0	PA 0	RT	26/2			
	8	0	8	0	20/2	0 0/1	0 (
Haik Crongor	7			0			(
Granger		7	0					
Campbell	6	6	0	0			(
Reed	5	0	5	0			(
Beirne	4	0	4	0	4		(
	0	0	0	0	11/1	1 4/1		
	2	2	0	0			(
Beathard	2	0	0	2			(
Beathard Farr		0	0	2			(
Beathard Farr	2			1			() (
Beathard Farr Houston	2	0	0					
Beathard Farr Houston Carwell	2		0	0			() (
Beathard Farr Houston Carwell Davis	2	0					1	
Wittenborn Beathard Farr Houston Carwell Davis Underwood Oilers	2 1 1	0	0	0	37/3	7 12/2	1	1 2
Beathard Farr Houston Carwell Davis	2 1 1 0	0 1 0	0	0 0	37/3 25/2		29 1	1 303

RUSHING	No	Yds	Avg	Lg	TD
Granger	202	848	4.2	47t	7
Campbell	115	436	3.8	37	6
Blanks	63	169	2.7	10	0
Hopkins	31	104	3.4	18	0
Davis	15	91	6.1	20	1
Beathard	18	79	4.4	20	2
Trull	14	47	3.4	15	0
Norton	1	20	20.0	20	0
Haik	2	7	3.5	5	0
Beirne	1	3	3.0	3	0
Oilers	462	1804	3.9	47t	16
Onnonents	462	1704	3.7	38	9

(7-7 REGL	JLAF	R SE	ASON	i, o-a	PLA	YOFFS) • <u>2</u>
RECEIVING			No	Yds	Avg	Lg	TD
Reed			46	747	16.2	60	5
Haik			32	584	18.3	59t	8
Beirne			31	474	15.3	66t	4
Granger			26	361	13.9	55	0
Campbell			21	234	11.1	39	0
Blanks			13	184	14.2	61	0
Frazier			9	123	13.7	19	0
Taylor			6	90	15.0	35	0
Hopkins			4	40	10.0	26	0
Burrell			2	35	17.5	33	0
Wittenborn			1	-8	-8.0	-8	0
Oilers			191	2864	15.0	66t	17
Opponents			158	2003	12.7	80t	13
INTERCEPTI	ONS		No	Yds	Avg	Lg	TD
Houston	0.10		5	160	32.0	66t	2
Carwell			4	81	20.3	41	1
Farr			3	104	34.7	52t	2
Hicks			3	42	14.0	28	0
Norton			2	0	0.0	0	0
Webster			1	9	9.0	9	0
Boyette			i	0	0.0	0	0
Underwood			1	0	0.0	0	0
Oilers			20	396	19.8	66t	5
Opponents			25	326	13.0	36	2
PUNTING	No	Yds	Avg	ı Net	тв	In Lg	і В
Norton	73	3008			7	0 64	
Oilers	73	3008				0 64	
Opponents	88	3882			-	0 70	
Opponents	00	3002		07.0	•	0 /(, ,
PUNT RETUR	RNS	No	FC	Yds	Avg	Lg	TD
Carwell		27	2	227	8.4	32	0
Blanks		22	6	179	8.1	39	0
Burrell		2	2	26	13.0	15	0
Moore		1	0	11	11.0	11	0
Oilers		52	10	443	8.5	39	0
Opponents		40	7	379	9.5	67t	1
KICKOFF RE	TURN	IS	No	Yds	Avg	Lg	TD
Moore			32	787	24.6	45	0
Carwell			15	335	22.3	38	0
Burrell			2	70	35.0	40	0
Robertson			2	9	4.5	9	0
Hopkins			1	21	21.0	21	0
Houston			1	13	13.0	13	0
Oilers			53	1235	23.3	45	0
FIELD GOAL	s		1-19	20-29	30-39	40-49	50+

FIELD GOALS	1-19	20-29	30-39	40-49	50+
Walker	3/3	2/3	2/3	1/6	0/1
Wittenborn	1/2	1/2	1/3	1/4	0/2
Oilers	4/5	3/5	3/6	2/10	0/3
Opponents	4/5	8/10	7/8	2/6	0/1

Walker: () () () () () (21N) (44B, 42N, 39G, 22G, 19G) (27G, 41G) () (18G) (45N, 39G) (37N, 47N) (54N, 42N, 16G) **Wittenborn:** (47N) (52N, 32N, 34G) (36N) (40N) (53N, 22N) (13B, 40B, 44G, 15G, 25G) () () () () () () () () Opponents: (27G, 33G, 26G, 32G) (22G) (35G, 23G, 48G) (34G) (29N, 31G) (49N) (12G) (45N) (16N, 42N, 28G (20N, 14G, 32G, 28G, 21G) (34N, 12G) (50N, 17G) (40N, 28G, 36G) (42G)

SACKS

records not available

Oilers 33.0, Opponents 29.0

TACKLES (Solo-Assists-Total)

records not available

USUAL STARTING LINEUP

OFFENSE Jim Beirne (81)

WR

Walt Suggs (76)
Tom Regner (60)
Bobby Maples (50)
Sonny Bishop (66)
Glen Ray Hines (78) LT C RG RT Alvin Reed (89) WR Mac Haik (86) Pete Beathard (11) QB Don Trull (10) RB Sid Blanks (42)

Woody Campbell (35) Hoyle Granger (32)

DEFENSE

FΒ

Pat Holmes (79) LE LT Willie Parker (74) RT George Rice (72) Elvin Bethea (65) George Webster (90) Garland Boyette (52) RE RLB Olen Underwood (56) Miller Farr (20) Larry Carwell (41) LCB RCB SS Ken Houston (29) FS W.K. Hicks (33)

SPECIALISTS

Wayne Walker (15) John Wittenborn (67) Jim Norton (43)

AFL All-Star Game

All-AFL

GM: Don Klosterman; Head Coach: Wally Lemm Asst. Coaches: Joe Childress (off. backs), Hugh Devore (general coaching), F.A. Dry (OL), Bud McFadin (DL), Fran Polsfoot (WR), Walt Schlinkman (DB)

AMERICAN FOOTBALL LEAGUE STANDINGS

EASTERN DIVISION N.Y. Jets Houston Miami Boston Patriots Buffalo	W 11 7 5 4	L 3 7 8 10 12	T 0 0 1 0	Pct .786 .500 .385 .286
WESTERN DIVISION Oakland Kansas City San Diego Denver Cincinnati	W 12 12 9 5	L 2 2 5 9	T 0 0 0 0	Pct .857 .857 .643 .357 .214

WESTERN DIVISION PLAYOFF

OAKLAND 41, Kansas City 6

AFL CHAMPIONSHIP

N.Y. JETS 27, Oakland 23

PASSING	Att	Cmp	Pct	Yards	Yds/Att	TD	Int	Lg	Sk/Yds	Rating
Beathard	223	105	47.1	1559	6.99	7	16	66t	14/150	51.0
Trull	105	53	50.5	864	8.23	10	3	60	9/94	98.3
Davis	86	33	38.4	441	5.13	0	6	55	6/72	26.4
Oilers	414	191	46.1	2864	6.92	17	25	66t	29/316	57.9
Opponents	359	158	44.0	2003	5.58	13	20	80t	33/332	50.9

1967 SEASON (9-4-1 REGULAR SEASON, O-1 PLAYOFFS) · IST PLACE AFL EAST

DATE	OPPONENT	SCORE	W/L	ATT
Sep. 9	KANSAS CITY	20-25	L	28,003
Sep. 17	at Buffalo	20-3	W	41,384
Sep. 24	at San Diego	3-13	L	36,032
Oct. 1	DENVER	10-6	W	21,798
Oct. 15	at New York	28-28	Т	62,729
Oct. 22	at Kansas City	24-19	W	46,365
Oct. 29	BUFFALO	10-3	W	30,060
Nov. 5	at Boston	7-18	L	19,422
Nov. 12	at Denver	20-18	W	30,392
Nov. 26	BOSTON	27-6	W	28,044
Dec. 3	MIAMI	17-14	W	20,979
Dec. 10	OAKLAND	7-19	L	36,375
Dec. 16	SAN DIEGO	24-17	W	19,870
Dec. 23	at Miami	41-10	W	25,982
Dec. 31	at Oakland	7-40	L	53,330
		TITAN	s	OPP

	TITANS	OPP
Total First Downs	207	233
Rushing	111	86
Passing	86	126
Penalty	10	21
3rd Down: Made/Att		
4th Down: Made/Att		
Possession Avg.	34:17	25:43
Total Net Yards	3503	4055
Avg. Per Game	250.2	289.6
Total Plays	828	910
Avg. Per Play	4.2	4.5
Net Yards Rushing	2122	1637
Avg. Per Game	151.6	116.9
Total Rushes	476	424
Net Yards Passing	1381	2418
Avg. Per Game	98.6	172.7
Sacked/Yards Lost	20/151	25/201
Gross Yards	1532	2619
Att./Comp.	332/145	461/228
Completion Pct.	43.1	49.5
Had Intercepted	20	26
Punts/Average	71/42.6	63/41.0
Net Punting Avg.	71/35.5	63/35.0
Penalties/Yards	61/698	59/614
Fumbles/Ball Lost	17/7	29/13
Touchdowns	31	18
Rushing	12	7
Passing	11	10
Returns	8	1

BY PERIODS Oilers Opponents		40 28	89 56		3 5 6 2 7		<u>r</u>)	PTS 258 199
SCORING	TD	RU	PA	RT	PAT	FG	s	TP
Wittenborn	0	0	0	0	30/30	14/28	0	72
Granger	9	6	3	0			0	54
Campbell	6	4	2	0			0	36
Farr	3	0	0	3			0	18
Houston	3	0	0	3			0	18
Blanks	2	1	1	0			0	12
Bass	1	0	1	0			0	6
Beathard TM	1	1	0	0			0	6
Frazier	1	0	1	0			0	6
Ledbetter TM	1	0	1	0			0	6
Moore	1	0	0	1			0	6
Norton	1	0	0	1			0	6
Reed	1	0	1	0			0	6
Taylor	1	0	1	0			0	6
Oilers	31	12	11	8	30/30	14/28	0	258
Opponents	18	7	10	1	14/14	23/42	1	199

2-Pt Conversions: Oilers 0-1, Opponents 3-4

PASSING

RUSHING	No	Yds	Avg	Lg	TD
Granger	236	1194	5.1	67	6
Campbell	110	511	4.6	42	4
Blanks	66	206	3.1	16	1
Beathard LG	32	133	4.2	23	1
Beathard TM	32	133	4.2	23	1
Hopkins	13	42	3.2	19	0
Davis	5	23	6.4	10	0
Elkins	2	19	9.5	14	0
Lee TM	5	0	0.0	7	0
Burrell	3	-3	-1.0	2	0
Trull TM	3	-5	-1.7	7	0
Norton	1	-7	-7.0	-7	0
Oilers	476	2122	4.5	67	12
Opponents	424	1637	3.9	35	7

RECEIVING	No	Yds	Ava	Lg	TD
Granger	31	300	9.7	43t	3
Frazier	23	253	11.0	53	1
Taylor	18	233	12.9	23	1
Campbell	17	136	8.0	32	2
Burrell	12	193	16.1	39	0
Reed	11	144	13.1	20	1
Blanks	11	93	8.5	39t	1
Bass	5	42	8.4	15	1
Poole	4	55	13.8	18	0
Ledbetter TM	4	43	10.8	16	1
Elkins	3	32	10.7	16	0
Hopkins	3	9	3.0	7	0
Lee TM	1	-1	-1.0	-1	0
Oilers	143	1532	10.7	53	11
Opponents	228	2619	11.5	44t	10

INTERCEPTIONS		No	Yds	Avg	Lg	TD
Farr		10	264	26.4	67	3
Norton		6	73	12.2	26	1
Houston		4	151	37.8	78	2
Hicks		3	122	40.7	62	0
Webster		1	23	23.0	23	0
Underwood		1	8	8.0	8	0
Jancik		1	4	4.0	4	0
Carwell		0	31		31	0
Oilers		26	676	26.0	78	6
Opponents		20	156	7.8	32t	1
PLINTING No.	2hY	Δνα	Net	TR	In I a	R

Norton	71	3025	42.6	35.5	6	0	58	1
Oilers	71	3025	42.6	35.5	6	0	58	_1
Opponents	63	2583	41.0	35.0	6	0	71	1
PUNT RETUR	RNS	No	FC	Yds	Ava	L	a	TE

I DIVI INCIDINIO	140		ius	~vy	-9	
Carwell	9	4	154	17.1	54	0
Jancik	6	2	19	3.2	19	0
Moore	5	1	82	16.4	46	0
Blanks	0	2	0			0
Burrell	0	5	0			0
Oilers	20	14	255	12.8	54	0
Opponents	41	12	383	9.3	52	0
KICKOFF RETUR	NS	No	Yds	Ava	La	TD

MONOTH INCIDENT			7.19	-9	
Jancik	16	349	21.8	49	0
Moore	14	405	28.9	92t	1
Carwell	8	164	20.5	27	0
Houston	2	40	20.0	24	0
Campbell	1	19	19.0	19	0
Farr	1	17	17.0	17	0
Hopkins	1	26	26.0	26	0
Reed	1	0	0.0	0	0
Oilers	44	1020	23.2	92t	1
Opponents	51	950	18.6	37	0

FIELD GOALS	1-19	20-29	30-39	40-49	50+
Wittenborn	2/2	5/5	3/6	4/11	0/4
Oilers	2/2	5/5	3/6	4/11	0/4
Opponents	7/8	1/5	5/9	9/15	1/5

Wittenborn: () (22G, 42G) (31G, 52N) (31N, 46N, 16G) (42N, 52N) (45G) (25G) () (41G, 15G, 51N, 44B, 57N) (47G, 44N, 23G) (32N, 41N, 20G) (46N) (31G) (29G, 38N, 48N, 38G) Opponents: (54G, 25B) (47G, 40N) (14G, 42G, 38N) (46N, 41B, 41N, 38G, 31G) (10G, 27G, 34B, 44N) (40G, 13G, 39B) (47G, 22N) (40G, 12G, 18G, 13B, 50N) (36N, 29N, 43G) (40G, 30G, 50N, 51N) (51N, 24N) (12G, 46N, 32G, 31G, 45G) (18G) (48G)

SACKS

records not available
Oilers 25.0, Opponents 20.0

TACKLES (Solo-Assists-Total)

records not available

USUAL STARTING LINEUP

OFFE	NSE
WR	Charles Frazier (28)
LT	Walt Suggs (76)
LG	Bob Talamini (61)

LG C RG Bobby Maples (50) Sonny Bishop (66) Glen Ray Hines (78) RT ΤE Alvin Reed (89) WR QB Ode Burrell (25) Pete Beathard (11) Woody Campbell (35) Hoyle Granger (32)

DEFENSE

LE	Pat Holmes (79)
LT	Willie Parker (74)
RT	George Rice (72)
RE	Don Floyd (75)
LLB	George Webster (90)
MLB	Garland Boyette (52)
RLB	Olen Underwood (56)
LCB	Miller Farr (20)
RCB	W.K. Hicks (33)
SS	Ken Houston (29)
FS	Jim Norton (43)

SPECIALISTS

John Wittenborn (67) Jim Norton (43)

AFL All-Star Game

All-AFL

GM: Don Klosterman; Head Coach: Wally Lemm Asst. Coaches: Joe Childress (off. backs), Hugh Devore (WR), F.A. Dry (OL), Bud McFadin (DL), Wayne Robinson (LB), Walt Schlinkman (DB)

AMERICAN FOOTBALL LEAGUE STANDINGS

EASTERN DIVISION Houston	W 9	L 4	T 1	Pct .692
N.Y. Jets	8	5	1	.615
Buffalo	4	10	0	.286
Miami	4	10	0	.286
Boston	3	10	1	.231
WESTERN DIVISION	w		т	Pct
Oakland	13	1		.929
			0	
Kansas City	9	5	0	.643
San Diego	8	5	1	.615
Denver	3	11	0	.214

AFL CHAMPIONSHIP

OAKLAND 40, Houston 7

Att	Cmp	Pct	Yards	Yds/Att	TD	Int	Lg	Sk/Yds	Rating
231	94	40.7	1114	4.82	9	14	43t	15/125	43.8
229	94	41.0	1114	4.86	9	14	43t	14/111	44.2
72	36	50.0	309	4.29	2	4	53	2/12	47.7
19	9	47.4	71	3.74	0	2	17	2/10	17.5
11	4	36.4	38	3.45	0	0	16	2/18	46.8
1	0	0.0	0	0.00	0	0	0	0/0	39.6
332	143	43.1	1532	4.61	11	20	53	20/151	43.1
461	228	49.5	2619	5.68	10	26	44t	25/201	50.7
	231 229 72 19 11 1	231 94 229 94 72 36 19 9 11 4 1 0 332 143	231 94 40.7 229 94 41.0 72 36 50.0 19 9 47.4 11 4 36.4 1 0 0.0 332 143 43.1	231 94 40.7 1114 229 94 41.0 1114 72 36 50.0 309 19 9 47.4 71 11 4 36.4 38 1 0 0.0 38 332 143 43.1 1532	231 94 40.7 1114 4.82 229 94 41.0 1114 4.86 72 36 50.0 309 4.29 19 9 47.4 71 3.74 11 4 36.4 38 3.45 1 0 0.0 0.00 332 143 43.1 1532 4.61	231 94 40.7 1114 4.82 9 229 94 41.0 1114 4.86 9 72 36 50.0 309 4.29 2 19 9 47.4 71 3.74 0 11 4 36.4 38 3.45 0 1 0 0.0 0 0.00 0 332 143 43.1 1532 4.61 11	231 94 40.7 1114 4.82 9 14 229 94 41.0 1114 4.86 9 14 72 36 50.0 309 4.29 2 4 19 9 47.4 71 3.74 0 2 11 4 36.4 38 3.45 0 0 1 0 0.0 0 0 0 0 332 143 43.1 1532 4.61 11 20	231 94 40.7 1114 4.82 9 14 43t 229 94 41.0 1114 4.86 9 14 43t 72 36 50.0 309 4.29 2 4 53 19 9 47.4 71 3.74 0 2 17 11 4 36.4 38 3.45 0 0 16 1 0 0.0 0 0.00 0 0 0 0 332 143 43.1 1532 4.61 11 20 53	231 94 40.7 1114 4.82 9 14 43t 15/125 229 94 41.0 1114 4.86 9 14 43t 14/111 72 36 50.0 309 4.29 2 4 53 2/12 19 9 47.4 71 3.74 0 2 17 2/10 11 4 36.4 38 3.45 0 0 16 2/18 1 0 0.0 0 0 0 0 0 0/0 332 143 43.1 1532 4.61 11 20 53 20/151

1966 SEASON (3-11 REGULAR SEASON, O-O PLAYOFFS) · 4TH PLACE AFL EAST

		150	U JL	MJUI
DATE	OPPONENT	SCORE	W/L	ATT
Sep. 3	DENVER	45-7	W	30,156
Sep. 10	OAKLAND	31-0	W	31,763
Sep. 18	at New York	13-52	L	54,681
Sep. 25	at Buffalo	20-27	L	42,526
Oct. 2	at Denver	38-40	L	27,203
Oct. 16	NEW YORK	24-0	W	30,823
Oct. 23	MIAMI	13-20	L	23,173
Oct. 30	at Kansas City	23-48	L	31,676
Nov. 6	at Oakland	23-38	L	34,102
Nov. 13	at Boston	21-27	L	23,426
Nov. 20	BUFFALO	20-42	L	27,312
Dec. 4	SAN DIEGO	22-28	L	17,569
Dec. 11	BOSTON	14-38	L	17,100
Dec. 18	at Miami	28-29	L	20,045
		TITAN	s	OPP
Total First	Downs	24	6	244
Rushi	ng	7	'6	88
Passii	ng	14	4	131
Penal	ty	2	26	25
3rd D	own: Made/Att			
4th Do	own: Made/Att			

Total First Dow	ns			246		244	
Rushing				76		88	
Passing				144		131	
Penalty				26			
3rd Down:	Made/Att						
4th Down: I	Made/Att						
Possession Av	g.						
Total Net Yards	;			4412		4995	
Avg. Per G	ame			315.1		356.8	
Total Plays				926		881	
Avg. Per Pl	ay			4.8		5.7	
Net Yards Rusi	ning			1515		1833	
Avg. Per G	ame			108.2		130.9	
Total Rushe	es			413		422	
Net Yards Pass	ing			2897			
Avg. Per G	ame			206.9		225.9	
Sacked/Yar	ds Lost		2	8/271		21/228	
Gross Yard	S			3168		3390	
Att./Comp.			48	5/226		438/209	
Completion	Pct.			46.6		47.7	
Had Interce	pted			28		18	
Punts/Average			69	9/42.1		68/40.0	
Net Punting Av	g.		69	737.4		68/35.3	
Penalties/Yard	S		7	1/682		69/725	
Fumbles/Ball L	.ost			19/12		25/13	
Touchdowns				41		50	
Rushing				11		10	
Passing				29		35	
Returns				1		5	
BY PERIODS							
DI I EIGODO	1	2	3	4	ОТ	PTS	

Opponents		54	156	9	3 9	3	0	396
SCORING	TD	RU	PA	RT	PAT	FG	s	TP
Blanda	0	0	0	0	39/40	16/30	0	87
Frazier	12	0	12	0			0	72
Trull	7	7	0	0			0	42
Burrell	5	0	5	0			0	30
Elkins	3	0	3	0			0	18
Hennigan	3	0	3	0			0	18
Johnson	3	3	0	0			0	18
McLeod	3	0	3	0			0	18
Blanks	2	0	2	0			0	12
Granger	2	1	1	0			0	12
Cline TM	1	0	0	1			0	6
Oilers	41	11	29	1	39/40	16/30	1	335
Opponents	50	10	35	5	49/49	15/30	0	396

2-Pt Conversions: Oilers 0-0, Opponents 1-1

RUSHING	No	Yds	Avg	Lg	TD
Burrell	122	406	3.3	45	0
Granger	56	388	6.9	69t	1
Blanks	71	235	3.3	30	0
Johnson	70	226	3.2	28t	3
Trull	38	139	3.7	23t	7
Tolar	46	105	2.3	17	0
Stone	6	18	3.0	12	0
Blanda	3	1	0.3	1	0
Lee	1	-3	-3.0	-3	0
Oilers	413	1515	3.7	69t	11
Opponents	422	1833	4.3	77t	10

(3 II KLU	944	K DL	וטפו	.,	1 2.		, -
RECEIVING			No	Yds	Avg	Lg	TD
Frazier			57	1129	19.8	79t	12
Burrell			33	400	12.1	34	5
Hennigan			27	313	11.6	26	3
McLeod			23	339	14.7	41	3
Elkins			21	283	13.5	62	3
Blanks			19	234	12.3	42t	2
Tolar			13	68	5.2	14	0
Poole			12	131	10.9	19	0
Granger			12	104	8.7	27t	1
Johnson			8	150	18.8	53	0
Stone			1	17	17.0	17	0
Oilers			226	3168	14.0	79t	29
Opponents			209	3390	16.2	80t	35
Opponents			209	3390	10.2	ουι	35
INTERCEPTI	ONS		No	Yds	Avg	Lg	TD
Norton			4	125	31.3	56	0
Glick			4	57	14.3	41	0
Hicks			3	12	4.0	12	0
Jancik			2	36	18.0	35	0
Parrish			2	0	0.0	0	0
Cline TM			1	23	23.0	23	0
Caveness			1	6	6.0	6	0
Baker			1	0	0.0	0	0
Oilers			18	259	14.4	56	0
Opponents			28	448	16.0	66t	3
PUNTING	No	Yds				In Lo	
Norton	69	2908				0 65	
Oilers	69	2908				0 65	
Opponents	68	2720	40.0	35.3	8	0 65	0
PUNT RETU	RNS	No	FC	Yds	Avg	Lg	TD
Jancik		10	6	62	6.2	28	0
Burell		8	7	78	9.8	29	0
Trammel		5	3	19	3.8	8	0
Oilers		23	16	159	6.9	29	0
Opponents		37	10	269	7.3	42	0
KIOKOEE DE			N.	V-1-		1	
KICKOFF RE	IUR	NS	No	Yds	Avg	Lg	TD
Jancik			34	875	25.7	53	0
Blanks			21	487	23.2	37	0
Boyette			3	42	14.0	18	0
Trammel			3	63	21.0	26	0
Hayes			2	31	15.5	16	0
Burrell			1	16	16.0	16	0
Oilers			64	1514	23.7	53	0
Opponents			60	1385	23.1	100t	2
FIELD GOAL	s		1-19	20-29	30-39	40-49	50+

Blanda: (12N, 45N, 38G, 39G, 38N) (49N, 47G) (48G, 50G) (55N, 47G, 35G) (49G) (8G) (44N, 16G, 43G) (48G, 50N) (44G) (34N, 48N) (49G, 35G) (50N, 35N, 51G, 23B, 9G) () (53N) **Opponents**: () (41N, 48G) (32G) (50N, 47G, 32G) (35G, 31G, 25N, 46G, 52N, 46G) (27N, 49N) (49N, 43G, 42G) (29G, 47G) (48N, 24G) (28G, 44G, 29N) (47B, 50N) (33N) (13G, 35N) (50N)

3/4

1/1

0/1

3/6

8/12

8/12

3/7

4/6 7/13 2/6

2/6

0/4

SACKS

Blanda

Oilers

Opponents

records not available
Oilers 21.0, Opponents 28.0

TACKLES (Solo-Assists-Total)

records not available

USUAL STARTING LINEUP

OFFENSE

WR

Walt Suggs (76) Bob Talamini (61) LG C RG Bobby Maples (50) Sonny Bishop (66) Glen Ray Hines (78) RT ΤE Bob McLeod (81) Bob Poole (88) Charlie Hennigan (87) WR George Blanda (16) RB Ode Burrell (25) Sid Blanks (42) FΒ Charles Tolar (44)

Gary Cutsinger (80)

Charles Frazier (28)

DEFENSE

LE

LT Pat Holmes (79) RT Ernie Ladd (99) RE Don Floyd (75) Johnny Baker (84) LLB Doug Cline (31) Ron Caveness (51) RI B John Meyer (54) Theo Viltz (34) LCB RCB W.K. Hicks (33) SS Fred Glick (27) FS Jim Norton (43)

SPECIALISTS

George Blanda (16) Jim Norton (43)

AFL All-Star Game

GM: Don Klosterman; Head Coach: Wally Lemm Asst. Coaches: Joe Childress (off. backs), Hugh Devore (WR), F.A. Dry (OL), Bud McFadin (DL), Wayne Robinson (LB), Walt Schlinkman (DB)

AMERICAN FOOTBALL LEAGUE STANDINGS

EASTERN DIVISION Buffalo Boston Patriots N.Y. Jets Houston Miami	W 9 8 6 3 3	L 4 4 6 11	T 1 2 2 0 0	Pct .692 .677 .500 .214
WESTERN DIVISION	w	L	т	Pct
Kansas City	11	2	1	.846
Oakland	8	5	1	.615
San Diego	7	6	1	.538
Denver	4	10	0	.286

AFL CHAMPIONSHIP

Kansas City 31, BUFFALO 7

		_								
PASSING	Att	Cmp	Pct	Yards	Yds/Att	TD	Int	Lg	Sk/Yds	Rating
Blanda	271	122	45.0	1764	6.51	17	21	79t		55.3
Trull	172	84	48.8	1200	6.98	10	5	62		79.1
Humphrey	32	15	46.9	168	5.25	2	1	32t		70.8
Lee	8	4	50.0	27	3.38	0	1	10		18.2
Burrell	1	1	100.0	9	9.00	0	0	9		104.2
Tolar	1	0	0.0	0	0.00	0	0	0		39.6
Oilers	485	226	46.6	3168	6.53	29	28	79t	28/271	64.0
Opponents	438	209	47.7	3390	7.74	35	18	80t	21/228	83.6

4TH PLACE AFL EAST

		1965	SE	<u>ASON</u>
DATE	OPPONENT	SCORE	W/L	ATT
Sep. 12	NEW YORK	27-21	W	52,680
Sep. 19	BOSTON	31-10	W	32,445
Sep. 26	at Oakland	17-21	L	18,166
Oct. 3	at San Diego	14-31	L	28,190
Oct. 17	at Denver	17-28	L W	32,492
Oct. 24 Oct. 31	KANSAS CITY at Buffalo	38-36 19-17	W	34,670
Nov. 7	OAKLAND	21-33	VV L	44,267 35,729
Nov. 14	DENVER	21-33	Ĺ	28,126
Nov. 21	at New York	14-41	ī	55,312
Nov. 28	at Kansas City	21-52	ī	16,459
Dec. 5	BUFFALO	18-29	Ĺ	23,087
Dec. 12	SAN DIEGO	26-37	L	24,120
Dec. 18	at Boston	14-42	L	14,508
		TITANS		OPP
Total First	Downs	227		266
Rushi		63		128
Passir	•	140		110
Penal		24		28
	own: Made/Att			
Possessio	own: Made/Att	30:00		
Total Net		3991		
	Per Game	285.1		
Total		904		
	Per Play	4.4		
Net Yards	Rushing	1178		
Avg. F	Per Game	84.1		
	Rushes	323		
Net Yards		2813		
	Per Game	200.9		
	d/Yards Lost Yards	31/257 3070		
Att./C		550/224		
	letion Pct.	40.7		
	ntercepted	35		
Punts/Ave		85/43.7		
Net Puntir		85/37.8		
Penalties/	Yards	76/841		
Fumbles/l		22/11		
Touchdov		37		
Rushi	9	10		
Passir	ng	25		

Returns				2		
BY PERIODS	1	2	3	4	ОТ	PTS
Oilers	51	57	77	113	0	298
Opponents	88	115	65	161	0	429

SCORING	TD	RU	PA	RT	PAT	FG	S	TP
Blanda	0	0	0	0	28/28	11/21	0	61
Wi. Frazier	8	0	8	0			0	48
Burrell	7	3	4	0			0	46
C. Frazier	6	0	6	0			0	36
Spikes	3	3	0	0	6/6	1/2	0	27
Hennigan	4	0	4	0			0	24
Compton	2	0	2	0			0	12
Jackson	2	2	0	0			0	12
Trull	2	2	0	0			0	12
N. Evans	1	0	0	1			0	6
McLeod	1	0	1	0			0	6
Onesti	1	0	0	1			0	6
Oilers	37	10	25	2	34/34	12/23	1	298
Opponents	50	17	27	6			1	429

2-Pt Conversions: Burrell 2, Oilers 2-3, Opponents 0-0

RUSHING	No	Yds	Avg	Lg	TD
Burrell	130	528	4.1	63t	3
Tolar	73	230	3.2	18	0
Spikes	47	173	3.7	20	3
Trull	29	145	5.0	18	2
Jackson	37	85	2.3	7	2
Hoffman	1	11	11.0	11	0
C. Frazier	1	10	10.0	8	0
Compton	1	2	2.0	2	0
Blanda	4	-6	-1.5	0	0
Oilers	323	1178	3.6	63t	10

(4-IU KEUI	JLA	R SE	ASON	(, O-O	PLA	YOFFS) • 4
RECEIVING			No	Yds	Avg	Lg	TD
Burrell			55	650	11.8	52t	4
Hennigan			41	578	14.1	53	4
C. Frazier			38	717	18.9	64t	6
Wi. Frazier			37	521	14.1	57t	8
Tolar			25	138	5.5	21	0
McLeod			15	226	15.1	49	1
Spikes			8	57	7.1	17	0
Compton			3	140	46.7	95t	2
Jackson			1	31	31.0	31	0
Weir			1	12	12.0	12	0
Oilers			224	3070	13.7	95t	25
INTERCEPTION	ONS		No	Yds	Avg	Lg	TD
Hicks			9	156	17.3	31	0
Norton			7	52	7.4	18	0
Jancik			4	90	22.5	36	0
Banfield			3	28	9.3	28	0
Glick			2	18	9.0	18	0
Cutsinger			1	72	72.0	72	Ō
Maples			1	0	0.0	0	0
Oilers			27	416	15.4	72	0
PUNTING	No	Yds	Avg	Net	тв	In Lg	В
N.I. d			40 =		-		
Norton	85	3711	43.7	43.7	0	0 65	1
Oilers	85 85	3711 3711	43.7 43.7	43.7	0	0 65	
	85	3711 No				0 65 Lg	
Oilers PUNT RETUR Jancik	85	3711 No 12	43.7 FC 0	43.7 Yds 85	Avg 7.1	0 65 Lg 25	1 TD 0
Oilers PUNT RETUR	85	3711 No 12 7	43.7 FC	43.7 Yds	0 Avg	0 65 Lg	1 TD
Oilers PUNT RETUR Jancik	85	3711 No 12 7 4	43.7 FC 0	43.7 Yds 85	Avg 7.1	0 65 Lg 25	1 TD 0
Oilers PUNT RETUR Jancik Glick	85	3711 No 12 7 4 3	43.7 FC 0 0	43.7 Yds 85 44	Avg 7.1 6.3	0 65 Lg 25 13	1 TD 0 0
Oilers PUNT RETUR Jancik Glick Jaquess	85	3711 No 12 7 4 3 1	43.7 FC 0 0 0 0	Yds 85 44 17 39 4	7.1 6.3 4.3	0 65 Lg 25 13 11 33 4	1 0 0 0 0 0
Oilers PUNT RETUR Jancik Glick Jaquess Burrell Hicks Weir	85	3711 No 12 7 4 3 1	43.7 FC 0 0 0 0 0	Yds 85 44 17 39 4 0	7.1 6.3 4.3 13.0 4.0 0.0	0 65 Lg 25 13 11 33 4 0	1 0 0 0 0 0
PUNT RETUR Jancik Glick Jaquess Burrell Hicks	85	3711 No 12 7 4 3 1	43.7 FC 0 0 0 0	Yds 85 44 17 39 4	7.1 6.3 4.3 13.0 4.0	0 65 Lg 25 13 11 33 4	1 0 0 0 0 0
PUNT RETUR Jancik Glick Jaquess Burrell Hicks Weir Oilers	85 RNS	3711 No 12 7 4 3 1 1 28	43.7 FC 0 0 0 0 0 0 0 0	43.7 Yds 85 44 17 39 4 0 189 Yds	7.1 6.3 4.3 13.0 4.0 0.0 6.8	0 65 Lg 25 13 11 33 4 0 33 Lg	1 TD 0 0 0 0 0 0 0 0 TD
Oilers PUNT RETUR Jancik Glick Jaquess Burrell Hicks Weir Oilers KICKOFF RE Jancik	85 RNS	3711 No 12 7 4 3 1 1 28	43.7 FC 0 0 0 0 0 0 0 0 0 0 0	43.7 Yds 85 44 17 39 4 0 189 Yds 430	7.1 6.3 4.3 13.0 4.0 0.0 6.8 Avg 23.9	0 65 Lg 25 13 11 33 4 0 33 Lg 43	1 TD 0 0 0 0 0 0 0 0 TD
Oilers PUNT RETUR Jancik Glick Jaquess Burrell Hicks Weir Oilers KICKOFF RE Jancik Jaquess	85 RNS	3711 No 12 7 4 3 1 1 28	43.7 FC 0 0 0 0 0 0 0 0 0 0 0 0 0 0 0 0 18 13	43.7 Yds 85 44 17 39 4 0 189 Yds 430 280	7.1 6.3 4.3 13.0 4.0 0.0 6.8 Avg 23.9 21.5	0 65 Lg 25 13 11 33 4 0 33 4 0 4 0 33	1 TD 0 0 0 0 0 0 0 0 TD 0
Oilers PUNT RETUR Jancik Glick Jaquess Burrell Hicks Weir Oilers KICKOFF RE Jancik	85 RNS	3711 No 12 7 4 3 1 1 28	43.7 FC 0 0 0 0 0 0 0 0 0 0 0	43.7 Yds 85 44 17 39 4 0 189 Yds 430	7.1 6.3 4.3 13.0 4.0 0.0 6.8 Avg 23.9	0 65 Lg 25 13 11 33 4 0 33 Lg 43	1 TD 0 0 0 0 0 0 0 0 TD
Oilers PUNT RETUR Jancik Glick Jaquess Burrell Hicks Weir Oilers KICKOFF RE Jancik Jaquess	85 RNS	3711 No 12 7 4 3 1 1 28	43.7 FC 0 0 0 0 0 0 0 0 0 0 0 0 0	43.7 Yds 85 44 17 39 4 0 189 Yds 430 280	7.1 6.3 4.3 13.0 4.0 0.0 6.8 Avg 23.9 21.5 21.5 25.3	0 65 Lg 25 13 11 33 4 0 33 4 0 4 0 33	1 TD 0 0 0 0 0 0 0 0 TD 0
Oilers PUNT RETUR Jancik Glick Jaquess Burrell Hicks Weir Oilers KICKOFF RE Jancik Jaquess Weir	85 RNS	3711 No 12 7 4 3 1 1 28	43.7 FC 0 0 0 0 0 0 0 0 0 0 0 0 0 0 0 0 18 13 10 10 0 0 0 0 0 0 0 0 0 0 0 0 0 0 0	43.7 Yds 85 44 17 39 4 0 189 Yds 430 280 215	7.1 6.3 4.3 13.0 4.0 0.0 6.8 Avg 23.9 21.5 21.5	0 65 Lg 25 13 11 33 4 0 33 Lg 43 69 33	1 TD 0 0 0 0 0 0 0 0 TD 0 0
Oilers PUNT RETUR Jancik Glick Jaquess Burrell Hicks Weir Oilers KICKOFF RE Jancik Jaquess Weir Burrell	85 RNS	3711 No 12 7 4 3 1 1 28	43.7 FC 0 0 0 0 0 0 0 0 0 0 0 0 0	43.7 Yds 85 44 17 39 4 0 189 Yds 430 280 215 202	7.1 6.3 4.3 13.0 4.0 0.0 6.8 Avg 23.9 21.5 21.5 25.3	0 65 Lg 25 13 11 33 4 0 33 4 0 33 43 69 33 38	1 TD 0 0 0 0 0 0 0 0 0 0 0 0 0
PUNT RETUR Jancik Glick Jaquess Burrell Hicks Weir Oilers KICKOFF RE Jancik Jaquess Weir Burrell Hicks	85 RNS	3711 No 12 7 4 3 1 1 28	43.7 FC 0 0 0 0 0 0 0 0 0 0 0 0 0	43.7 Yds 85 44 17 39 4 0 189 Yds 430 280 215 202 181	7.1 6.3 4.3 13.0 4.0 0.0 6.8 Avg 23.9 21.5 25.3 25.9	0 65 Lg 25 13 11 33 4 0 33 Lg 43 69 33 84 40	1 TD 0 0 0 0 0 0 0 0 0 0 0 0 0
PUNT RETUR Jancik Glick Jaquess Burrell Hicks Weir Oilers KICKOFF RE Jancik Jaquess Weir Burrell Hicks Compton	85 RNS	3711 No 12 7 4 3 1 1 28	43.7 FC 0 0 0 0 0 0 0 0 0 0 0 0 0	43.7 Yds 85 44 17 39 4 0 189 Yds 430 280 215 202 181 68	7.1 6.3 4.3 13.0 0.0 6.8 Avg 23.9 21.5 21.5 25.3 25.9 17.0	0 65 Lg 25 13 11 33 4 0 33 Lg 43 69 33 38 40 30	1 TD 0 0 0 0 0 0 0 0 0 0 0 0 0
PUNT RETUR Jancik Glick Jaquess Burrell Hicks Weir Oilers KICKOFF RE Jancik Jaquess Weir Burrell Hicks Compton Glick	85 RNS	3711 No 12 7 4 3 1 1 28	43.7 FC 0 0 0 0 0 0 0 0 0 0 0 0 0	43.7 Yds 85 44 17 39 4 0 189 Yds 430 280 215 202 181 68 84	7.1 6.3 4.3 13.0 4.0 0.0 6.8 Avg 23.9 21.5 25.3 25.9 17.0 21.0 18.0 10.3	0 65 Lg 25 13 11 33 4 0 33 Lg 43 69 33 38 40 24	1 TD 0 0 0 0 0 0 0 0 0 0 0 0 0
PUNT RETUR Jancik Glick Jaquess Burrell Hicks Weir Oillers KICKOFF RE Jancik Jaquess Weir Burrell Hicks Compton Glick Kinderman	85 RNS	3711 No 12 7 4 3 1 1 28	43.7 FC 0 0 0 0 0 0 0 0 0 0 0 0 0	Yds 85 44 17 39 4 0 189 Yds 430 215 202 181 68 84 72	7.1 6.3 4.3 13.0 4.0 0.0 6.8 Avg 23.9 21.5 25.3 25.3 25.9 21.0 17.0 18.0	0 65 Lg 25 13 11 33 4 0 33 Lg 43 69 33 840 30 244 29	1 TD 0 0 0 0 0 0 0 0 0 0 0 0 0
PUNT RETUR Jancik Glick Jaquess Burrell Hicks Weir Oilers KICKOFF RE Jancik Jaquess Weir Burrell Hicks Compton Glick Kinderman Spikes	85 RNS	3711 No 12 7 4 3 1 1 28	43.7 FC 0 0 0 0 0 0 0 0 0 0 0 0 0	Yds 85 44 17 39 4 0 189 Yds 430 280 215 202 181 68 84 72 41	7.1 6.3 4.3 13.0 4.0 0.0 6.8 Avg 23.9 21.5 25.3 25.9 17.0 21.0 18.0 10.3	0 65 Lg 25 13 11 33 4 0 33 Lg 43 69 33 38 40 30 24 29 15	1 TD 0 0 0 0 0 0 0 0 0 0 0 0 0 0 0 0 0 0
PUNT RETUR Jancik Jaques Burrell Hicks Weir Oilers KICKOFF RE Jancik Jaquess Weir Burrell Hicks Compton Glick Kinderman Spikes Jackson	85 RNS	3711 No 12 7 4 3 1 1 28	43.7 FC 0 0 0 0 0 0 0 0 0 0 0 0 0	Yds 85 44 17 39 4 0 189 Yds 430 280 215 202 181 68 84 72 41 39	Avg 7.1 6.3 4.3 13.0 4.0 0.0 6.8 Avg 23.9 21.5 25.3 25.9 17.0 21.0 18.0 10.3 19.5	0 65 Lg 25 13 11 33 4 0 33 4 0 43 69 33 38 40 24 29 15 25	1 TD 0 0 0 0 0 0 0 0 0 0 0 0 0
PUNT RETUR Jancik Glick Jaquess Burrell Hicks Weir Oilers KICKOFF RE Jancik Jaquess Weir Hicks Compton Glick Kinderman Spikes Jackson Cheeks	85 RNS	3711 No 12 7 4 3 1 1 28	43.7 FC 0 0 0 0 0 0 0 0 0 0 0 0 0	Yds 85 44 17 39 4 0 189 Yds 430 280 215 202 181 68 84 72 41 39 9	Avg 7.1 6.3 4.3 13.0 4.0 0.0 6.8 Avg 23.9 21.5 25.3 25.3 25.9 17.0 21.0 18.0 10.3 19.5 19.0	0 65 Lg 25 13 11 33 4 0 33 Lg 43 69 33 84 40 30 24 29 15 25 19	1 TD 0 0 0 0 0 0 0 0 0 0 0 0 0

FIELD GOALS	1-19	20-29	30-39	40-49	50+
Oilers	5-6	1-1	4-7	3-7	0-2

Blanda: (39G, 8G) (36N, 36B, 45G) (44B, 10G) () (37G) (40N) (31G, 30G, 13G, 8G) () () (23N) (46N, 48N) (31B, 41G, 52N) (51N, 40G) ()

Spikes: () () () () () (15G) (16N) () () () () () () () Opponents: records not available

SACKS

records not available
Oilers 22.0 Opponents 31.0

TACKLES (Solo-Assists-Total) records not available

	USUAL STARTING LINEUP
OFFEN	
WR	Charles Frazier (28)
LT	Walt Suggs (76)
LG	Bob Talamini (61)
C	John Frongillo (55)
	Wayne Frazier (56)
RG	Sonny Bishop (66)
RT	Norm Evans (73)
TE	Willie Frazier (83)
WR	Charlie Hennigan (87)
QB	George Blanda (16)
RB	Ode Burrell (25)
FB	Charles Tolar (44)
DEFEN	ISE
LE	Gary Cutsinger (80)
LT	Bud McFadin (64)
	Scott Appleton (70)
RT	Ed Husmann (82)
RE	Don Floyd (75)
LLB	Johnny Baker (84)
	Bobby Maples (50)
MLB	Doug Cline (31)
RLB	Danny Brabham (85)
LCB	Tony Banfield (40)
RCB	W.K. Hicks (33)
SS	Jim Norton (43)
FS	Fred Glick (27)
	Bobby Jancik (23)
SPECIA	ALISTS
K	George Blanda (16)
Р	Jim Norton (43)
AFL AI	I-Star Game
Asst. C	arroll Martin; Head Coach: Hugh "Bones" Taylor Coaches: Sammy Baugh (off. backs), Lou Rymkus /alt Schlinkman (defense), Joe Spencer (DL)

			_	
EASTERN DIVISION	W	L	Т	Pct
Buffalo	10	3	1	.769
N.Y. Jets	5	8	1	.385
Boston Patriots	4	8	2	.333
Houston	4	10	0	.286
WESTERN DIVISION	w	L	Т	Pct
San Diego	9	2	3	.818
Oakland	8	5	1	.615
Kansas City	7	5	2	.583
Denver	4	10	0	.286

PASSING	Att	Cmp	Pct	Yards	Yds/Att	TD	Int	Lg	Sk/Yds	Rating
Blanda	442	186	42.1	2542	5.75	20	30	95t		47.9
Trull	107	38	35.5	528	4.93	5	5	57t		48.3
Tolar	1	0	0.0	0	0.00	0	0	0	0	39.6
Oilers	550	224	40.7	3070	5.58	25	35	95t	31/257	47.9

1964 SEASON (4-10 REGULAR SEASON, 0-0 PLAYOFFS) · 4TH PLACE AFL EAST

DATE		DNEN		SCO	RE	W/L		ATT
Sep. 12		n Dieg	JO		-27	L		2,632
Sep. 19	OAKL	.AND		42	-28	W		3,482
Sep. 27	at De			38	-17	W	22	2,651
Oct. 4	at Ka	nsas (City	7	-28	L	22	2,727
Oct. 11	BUFF	ALO		17	-48	L	26	5,218
Oct. 17		w York			-24	L		2,840
Oct. 25		DIEG)		-20	L	21	1,671
Nov. 1	at But				-24	L	40	0,119
Nov. 6	at Bo				-25	L		3,161
Nov. 15	at Oa				-20	L	16	3,375
Nov. 22		SAS C	ITY		-28	L		7,782
Nov. 29	BOS1				-34	L		7,560
Dec. 13		YORK	(-17	W		3,225
Dec. 20	DEN\	/ER		34	-15	W	15	5,839
				Т	ITANS			OPP
Total First D	owns				284			274
Rushing					80			102
Passing					186			155
Penalty					18			17
3rd Dow								
4th Dow		de/Att						
Possession A								
Total Net Ya					4874			
Avg. Per		Э			348.1			
Total Pla					942			
Avg. Per					5.2			
Net Yards R					1347			
Avg. Per		Э			96.2			
Total Ru					327			
Net Yards Pa					3527			
Avg. Per					251.9			
Sacked/		Lost			23/207			
Gross Ya				_	3734			
Att./Com				5	92/299			
Complet					50.5			
Had Inte		:d			29			
Punts/Avera					55/41.2			
Net Punting					55/35.9			
Penalties/Ya					70/683			
Fumbles/Ba Touchdowns		ı			24/15 39			-
Rushing					14			
Passing					19			
Returns					6			
BY PERIODS	5	_1_	80	3	6	4 0	Г	PTS
		96		73			0	310
Oilers Opponents		96 73	130	73 62	9		0	
Oilers	TD							310
Oilers Opponents		73	130	62 RT	9	0 (0	310 355
Oilers Opponents SCORING Blanda	TD	73 RU	130 PA	62 RT	9 PAT) FG	S	310 355 TP
Oilers Opponents SCORING	TD 0	73 RU 0	130 PA 0	RT 0 3	9 PAT) FG	S 0	310 355 TP 76
Oilers Opponents SCORING Blanda Hennigan	TD 0 8	73 RU 0 0	130 PA 0 8	RT 0 3	9 PAT) FG	S 0 0	310 355 TP 76 48
Oilers Opponents SCORING Blanda Hennigan Blanks	TD 0 8 7	73 RU 0 0 6	130 PA 0 8 1	RT 0 3	9 PAT) FG	0 0 0 0	310 355 TP 76 48 42
Oilers Opponents SCORING Blanda Hennigan Blanks Dewveall	TD 0 8 7 4	73 RU 0 0 6 0	130 PA 0 8 1 4	RT 0 3 0 0 0 0 0 0 0 0 0 0 0 0 0 0 0 0 0	9 PAT) FG	0 0 0 0 0	310 355 TP 76 48 42 24
Oilers Opponents SCORING Blands Hennigan Blanks Dewveall Tolar	TD 0 8 7 4 4	73 RU 0 0 6 0 4	130 PA 0 8 1 4 0	RT 0 3 0 0 0 0 0 0 0 0 0 0 0 0 0 0 0 0 0	9 PAT) FG	0 0 0 0 0	310 355 TP 76 48 42 24 24
Oilers Opponents SCORING Blanda Hennigan Blanks Dewveall Tolar Jackson TM	TD 0 8 7 4 4 3	73 RU 0 0 6 0 4 3	130 PA 0 8 1 4 0 0	RT 0 3 0 0 0 0 0 0 0 0 0 0 0 0 0 0 0 0 0	9 PAT) FG	0 0 0 0 0 0	310 355 TP 76 48 42 24 24 18
Oilers Opponents SCORING Blanda Hennigan Blanks Dewveall Tolar Jackson TM W. Frazier	TD 0 8 7 4 4 3 2	73 RU 0 0 6 0 4 3 0	130 PA 0 8 1 4 0 0 2	62 RT 0 3 0 0 0 0 0 0 0 0	9 PAT) FG	0 0 0 0 0 0	310 355 TP 76 48 42 24 24 18 12
Oilers Opponents SCORING Blanda Hennigan Blanks Dewveall Tolar Jackson TM W. Frazier McLeod Baker	TD 0 8 7 4 4 3 2 2	73 RU 0 0 6 0 4 3 0 0	130 PA 0 8 1 4 0 0 2 2	RT 0 3 0 0 0 0 0 0 0 0 0 0 0 0 0 0 0 0 0	9 PAT) FG	S 0 0 0 0 0 0 0	310 355 TP 76 48 42 24 24 18 12 12
Oilers Opponents SCORING Blanda Hennigan Blanks Dewveall Tolar Jackson TM W. Frazier MCLeod Baker Burrell	TD 0 8 7 4 4 3 2 2	73 RU 0 0 6 0 4 3 0 0 0	130 PA 0 8 1 4 0 0 2 2 2	62 RT 0 3 0 0 0 0 0 0 0 0 1 1	9 PAT) FG	S 0 0 0 0 0 0 0	310 355 TP 76 48 42 24 24 18 12 12 6
Oilers Opponents SCORING Blanda Hennigan Blanks Dewveall Tolar Jackson TM W. Frazier McLeod Baker Burrell Craig	TD 0 8 7 4 4 3 2 2 1 1	73 RU 0 0 6 0 4 3 0 0 0 0 0 0	130 PA 0 8 1 4 0 0 2 2 0 0 1	62 RT 0 3 0 0 0 0 0 0 0 0 0 0 1	9 PAT) FG	S 0 0 0 0 0 0 0 0 0	310 355 TP 76 48 42 24 24 18 12 12 6 6 6
Oilers Opponents SCORING Blanda Hennigan Blanks Dewveall Tolar Jackson TM W. Frazier McLeod Baker Burrell Craig Floyd	TD 0 8 7 4 4 3 2 2 1 1 1 1	73 RU 0 0 6 0 4 3 0 0 0 0	130 PA 0 8 1 4 0 0 2 2 2 0 0	62 RT 0 3 0 0 0 0 0 0 1 1 0	9 PAT) FG	\$ 0 0 0 0 0 0 0 0 0 0 0 0 0 0 0 0 0 0 0	310 355 TP 76 48 42 24 18 12 12 6 6 6 6
Oilers Opponents SCORING Blanda Hennigan Blanks Dewveall Tolar Jackson TM W. Frazier McLeod Baker Burrell Craig Floyd C. Frazier	TD 0 8 7 4 4 3 2 1 1 1	73 RU 0 0 6 0 4 3 0 0 0 0 0 0 0	130 PA 0 8 1 4 0 0 2 2 0 0 1 0 1	62 RT 0	9 PAT) FG	S 0 0 0 0 0 0 0 0 0	310 355 TP 76 48 42 24 24 18 12 12 6 6 6
Oilers Opponents SCORING Blanda Hennigan Blanks Dewveall Tolar Jackson TM W. Frazier McLeod Baker Burrell Craig Floyd C. Frazier Hoffman	TD 0 8 7 4 4 3 2 1 1 1 1	73 RU 0 0 6 0 4 3 0 0 0 0 0 0 1	130 PA 0 8 1 4 0 0 2 2 0 0 1 0 1 0 1	62 RT 0 0 0 0 0 0 0 0 0 1 1 1 0 1	9 PAT) FG	S 0 0 0 0 0 0 0 0 0 0 0 0 0 0 0 0 0 0 0	310 355 TP 76 48 42 24 24 18 12 12 6 6 6 6 6 6
Oilers Opponents SCORING Blanda Hennigan Blanks Dewveall Tolar Jackson TM W. Frazier McLeod Baker Burrell Craig Floyd C. Frazier Hoffman Jancik	TD 0 8 7 4 4 3 2 1 1 1 1 1	73 RU 0 0 6 0 4 3 0 0 0 0 0 0 1 0	130 PA 0 8 1 4 0 0 2 2 0 0 1 1 0 0 1 1 0 0 0 0 0 0 0 0	62 RT 0 0 0 0 0 0 0 0 1 1 0 1 0 0	9 PAT) FG	S 0 0 0 0 0 0 0 0 0 0 0 0 0 0 0 0 0 0 0	310 355 TP 76 48 42 24 18 12 12 6 6 6 6 6 6 6
Oilers Opponents SCORING Blanda Hennigan Blanks Dewveall Tolar Jackson TM W. Frazier McLeod Baker Burrell Craig Floyd C. Frazier Hoffman Jancik Jaquess	TD 0 8 7 4 4 3 2 1 1 1 1 1 1	73 RU 0 0 6 0 4 3 0 0 0 0 0 0 1	130 PA 0 8 1 4 0 0 2 2 0 0 1 0 1 0 1	62 RT 0 0 0 0 0 0 0 0 0 0 1 1 1 0 0 0 1 1	9 PAT) FG	S 0 0 0 0 0 0 0 0 0 0 0 0 0 0 0 0 0 0 0	310 355 TP 76 48 42 24 24 18 12 12 6 6 6 6 6 6
Oilers Opponents SCORING Blanda Hennigan Blanks Dewveall Tolar Jackson TM W. Frazier McLeod Baker Burrell Craig Floyd C. Frazier Hoffman Jancik	TD 0 8 7 4 4 3 2 2 1 1 1 1 1 1 1	73 RU 0 0 6 0 4 3 0 0 0 0 0 1 0 0 0	130 PA 0 8 1 4 0 0 2 2 2 0 0 1 1 0 0 1 0 0 0 0 0 0 0 0	62 RT 0 0 0 0 0 0 0 1 1 0 1 0 1 1 1	9 PAT) FG	S 0 0 0 0 0 0 0 0 0 0 0 0 0 0 0 0 0 0 0	310 355 TP 76 48 42 24 24 18 12 12 6 6 6 6 6 6 6 6
Oilers Opponents SCORING Blanda Hennigan Blanks Dewveall Tolar Jackson TM W. Frazier McLeod Baker Burrell Craig Floyd C. Frazier Hoffman Jancik Jaquess Nelson	TD 0 8 7 4 4 4 3 2 2 1 1 1 1 1 1 1 1 1 1 1 1 1 1 1 1 1	73 RU 0 0 6 0 4 3 0 0 0 0 0 1 0 0 0 0 0 0 0 0 0 0 0 0 0	130 PA 0 8 1 4 0 0 2 2 0 1 0 1 0 0 0 0 0	62 RT 0 0 0 0 0 0 0 1 1 0 1 0 1 1 1	90 PAT 37/38	FG 13/29	S 0 0 0 0 0 0 0 0 0 0 0 0 0 0 0 0 0 0 0	310 355 TP 76 48 42 24 18 12 12 6 6 6 6 6 6 6 6 6
Oilers Opponents SCORING Blanda Hennigan Blanks Dewveall Tolar Jackson TM W. Frazier McLeod Baker Burrell Craig Floyd C. Frazier Hoffman Jancik Jaquess Nelson Oilers	TD 0 8 7 4 4 4 3 2 2 2 1 1 1 1 1 1 1 1 1 3 3 9 4 5	73 RU 0 0 6 6 0 4 3 0 0 0 0 0 0 1 1 0 0 14 18	130 PA 0 8 1 4 0 0 2 2 0 1 0 1 0 1 2 1 9 24	62 RT 0 0 0 0 0 0 0 0 1 1 0 0 1 1 1 1 6 3	91 PAT 37/38 37/38	FG 13/29	S 0 0 0 0 0 0 0 0 0 0 0 0 0 0 0 0 0 0 0	310 355 TP 76 48 42 24 18 12 12 6 6 6 6 6 6 6 6 6 6 6 6 6 6 6 6 6
Oilers Opponents SCORING Blanda Hennigan Blanks Dewveall Tolar Jackson TM W. Frazier McLeod Baker Burrell Craig Floyd C. Frazier Hoffman Jancik Jaquess Nelson Oilers Opponents 2-Pt Conver-	TD 0 8 7 4 4 4 3 2 2 2 1 1 1 1 1 1 1 1 1 3 3 9 4 5	73 RU 0 0 6 6 0 4 3 0 0 0 0 0 0 1 1 0 0 14 18	130 PA 0 8 1 4 0 0 2 2 0 1 0 1 0 1 2 1 9 24	62 RT 0 0 0 0 0 0 0 0 1 1 0 0 1 1 1 1 6 3	90 PAT 37/38 37/38 	13/29 13/29	S 0 0 0 0 0 0 0 0 0 0 0 0 0 0 0 0 0 0 0	310 355 TP 76 48 42 24 18 12 12 6 6 6 6 6 6 6 6 6 6 6 6 6 6 6 6 6
Oilers Opponents SCORING Blanda Hennigan Blanks Dewveall Tolar McLeod Baker Burrell Craig Floyd C. Frazier Hoffman Jancik Jaquess Nelson Oilers Opponents	TD 0 8 7 4 4 4 3 2 2 2 1 1 1 1 1 1 1 1 1 3 3 9 4 5	73 RU 0 0 6 6 0 4 3 0 0 0 0 0 0 1 1 0 0 14 18	130 PA 0 8 1 4 0 0 2 2 0 0 1 0 1 0 0 1 9 24 s 0-1, C	62 RT 0 0 0 0 0 0 0 0 0 0 0 0 0 0 0 0 0 0 0	9i PAT 37/38 37/38 	13/29 13/29	S 0 0 0 0 0 0 0 0 0 0 0 0 0 0 0 0 0 0 0	310 355 TP 76 48 42 24 12 12 6 6 6 6 6 6 6 6 6 6 310 355
Oilers Opponents SCORING Blanda Hennigan Blanks Dewveall Tolar Jackson TM W. Frazier McLeod Baker Burrell Craig Floyd C. Frazier Hoffman Jancik Jaquess Nelson Oilers Opponents 2-Pt Convers	TD 0 8 7 4 4 4 3 2 2 2 1 1 1 1 1 1 1 1 1 3 3 9 4 5	73 RU 0 0 6 6 0 4 3 0 0 0 0 0 0 1 1 0 0 14 18	130 PA 0 8 1 4 0 0 2 2 0 0 1 0 1 0 0 1 0 0 0 No	62 RT 0 0 0 0 0 0 0 0 0 0 0 0 0 0 0 0 0 0 0	90 PAT 37/38 37/38 	13/29 g L ₂ 2 91	S 0 0 0 0 0 0 0 0 0 0 0 0 0 0 0 0 0 0 0	310 3555 TP 766 488 4224 241 1866 6666 66666 666666666666666666666
Oilers Opponents SCORING Blanda Hennigan Blanks Dewveall Tolar Jackson TM W. Frazier McLeod Baker Burrell Craig Floyd C. Frazier Hoffman Jancik Jaquess Nelson Oilers Opponents 2-Pt Convent	TD 0 8 7 4 4 3 2 2 1 1 1 1 1 1 3 9 45	73 RU 0 0 6 6 0 4 3 0 0 0 0 0 0 1 1 0 0 14 18	130 PA 0 8 1 4 0 0 2 2 0 0 1 1 0 0 19 24 6 0-1, C	62 RT 0 0 0 0 0 0 0 0 0 0 0 0 0 0 0 0 0 0 0	90 PAT 37/38 37/38 	13/29 13/29 13/29 2 91 7 40	S 0 0 0 0 0 0 0 0 0 0 0 0 0 0 0 0 0 0 0	310 355 TP 76 48 42 24 24 12 12 6 6 6 6 6 6 6 6 6 6 7 7 7 8 7 8 7 8 7 8
Oilers Opponents SCORING Blanda Hennigan Blanks Dewveall Tolar Jackson TM W. Frazier McLeod Baker Burrell Craig Floyd C. Frazier Hoffman Jancik Jaquess Nelson Oilers Opponents 2-Pt Conver: RUSHING Blanks Tolar	TD 0 8 7 4 4 3 2 2 1 1 1 1 1 1 3 9 45	73 RU 0 0 6 6 0 4 3 0 0 0 0 0 0 1 1 0 0 14 18	130 PA 0 8 1 4 0 0 2 2 0 0 1 0 1 1 0 0 0 1 1 1 0 0 0 1 1 1 1	62 RT 0 0 0 0 0 0 0 0 0 0 0 1 1 0 0 0 1 1 1 0 0 1 1 1 1 0 0 1 1 1 1 1 0 0 1	9i PAT 37/38 sts 0-0 Avi 5	13/29 13/29 g L ₉ 2 91 7 40 5 1!	S 0 0 0 0 0 0 0 0 0 0 0 0 0 0 0 0 0 0 0	310 355 TP 76 48 42 24 18 12 12 6 6 6 6 6 6 6 6 6 6 6 6 6 6 6 6 6
Oilers Opponents SCORING Blanda Hennigan Blanks Dewveall Tolar Jackson TM W. Frazier McLeod Baker Burrell Craig Floyd C. Frazier Hoffman Jancik Jaquess Nelson Oilers Opponents 2-Pt Conver RUSHING Blanks Tolar Trull	TD 0 8 7 4 4 3 2 2 1 1 1 1 1 1 3 9 45	73 RU 0 0 6 6 0 4 3 0 0 0 0 0 0 1 1 0 0 14 18	130 PA 0 8 1 4 0 0 0 1 1 0 0 0 0 1 0 0 1 0 0 0 1 1 0 0 0 1 1 1 0 0 1 1 1 1 0 1	62 RT 0 0 0 0 0 0 0 0 0 1 1 1 0 0 1 1 1 6 3 756 5155 42	9i PAT 37/38 sts 0-0 Avy 5.3 3.3	13/29 13/29 22 91 77 400 55 15	S 0 0 0 0 0 0 0 0 0 0 0 0 0 0 0 0 0 0 0	310 355 TP 76 48 42 24 12 12 12 12 12 6 6 6 6 6 6 6 6 6 6 6 6
Oilers Opponents SCORING Blanda Hennigan Blanks Dewveall Tolar Jackson TM W. Frazier McLeod Baker Burrell Craig Floyd C. Frazier Hoffman Jancik Jaquess Nelson Oilers Opponents 2-Pt Conver RUSHING Blanks Tolar Trull Smith	TD 0 8 7 4 4 3 2 2 1 1 1 1 1 1 3 9 45	73 RU 0 0 6 6 0 4 3 0 0 0 0 0 0 1 1 0 0 14 18	130 PA 0 8 1 4 0 0 2 2 0 0 1 0 1 1 0 0 0 1 1 1 1 1 1 1	62 RT 0 0 0 0 0 0 0 0 0 0 0 0 0 0 0 0 0 0 0	9i PAT 37/38 sts 0-0 Av ₁ 5 3 3 2.1,	13/29 13/29 g L ₉ 22 911 7 40 5 1: 0 3: 44 4:	S 0 0 0 0 0 0 0 0 0 0 0 0 0 0 0 0 0 0 0	310 355 TP 76 48 42 24 24 12 12 12 6 6 6 6 6 6 6 6 6 6 6 6 6 6 6
Oilers Opponents SCORING Blanda Hennigan Blanks Dewveall Tolar Jackson TM W. Frazier McLeod Baker Burrell Craig Floyd C. Frazier Hoffman Jancik Jaquess Nelson Oilers Opponents 2-Pt Conver RUSHING Blanks Tolar Trull Smith Jackson TM	TD 0 8 7 4 4 3 2 2 1 1 1 1 1 1 3 9 45	73 RU 0 0 6 6 0 4 3 0 0 0 0 0 0 1 1 0 0 14 18	130 PA 0 8 1 4 0 0 0 2 2 0 0 1 0 0 19 24 8 0-1, C No 145 139 12 8 8 8	62 RT 0 0 0 0 0 0 0 0 0 1 1 0 0 1 1 1 0 6 3 Appropriate the state of the state o	9i PAT 37/38 	13/29 13/29 13/29 	0	310 355 TP 76 48 42 24 24 12 12 6 6 6 6 6 6 6 6 6 6 6 6 6 6 6 6 6
Oilers Opponents SCORING Blanda Hennigan Blanks Dewveall Tolar Jackson TM W. Frazier McLeod Baker Burrell Craig Floyd C. Frazier Hoffman Jancik Jaquess Nelson Oilers Opponents 2-Pt Convert RUSHING Blanks Tolar Trull Smith Jackson TM Burrell	TD 0 8 7 4 4 3 2 2 1 1 1 1 1 1 3 9 45	73 RU 0 0 6 6 0 4 3 0 0 0 0 0 0 1 1 0 0 14 18	130 PA 0 8 1 4 0 0 0 2 0 0 1 0 0 1 1 0 0 0 1 1 1 1 1 1	62 RT 0 0 0 0 0 0 0 0 1 1 0 0 1 1 1 3 3 ppponer Yds 515 42 16 11 10	9i PAT 37/38 sts 0-0 Av ₁ 5 3 3 2.1,	13/29 13/29 13/29 13/29 13/29 13/29 13/29 13/29 13/29 13/29	0	310 355 TP 76 48 42 24 118 12 12 12 12 13 6 6 6 6 6 6 6 6 6 6 6 6 6 6 6 6 6 6

C. Frazier Oilers

RECEIVING			No	Yds	Avg	Lg	TD
Hennigan			101	1546	15.3	53t	8
Blanks			56	497	8.9	45	1
Dewveall			38	552	15.5	60t	4
Tolar			35	244	7.0	52	0
C. Frazier			29	404	13.9	46	1
W. Frazier			11	227	20.6	80t	2
McLeod			8	81	10.1	20	2
Smith			7	38	5.4	15	0
			5	73	14.6	36	0
Burrell							
Craig			4	46	11.5	25	1
Baker			2	18	9.0	10	0
Jancik			1	14	14.0	14	0
Hoffman			1	1	1.0	1	0
Bishop			1	0	0.0	0	0
Blanda			0	-7		-7	0
Oilers			299	3734	12.5	80t	19
INTERCEPTION	ONS		No	Yds	Avg	Lg	TD
Jaquess			8	141	17.6	98t	
Hicks			5	89	17.8	62	0
Glick			5	54	10.8	27	0
Jancik			3	16	5.3	16	0
Norton			2	31	15.5	31	0
Odom			2	22	11.0	22	0
Appleton			2	11	5.5	11	0
Nelson			1	45	45.0	45t	1
			1	17		43t	
Baker					17.0		1
Rieves			1	3	3.0	3	0
Floyd			0	8		8	0
Oilers			30	437	14.6	98t	3
	No	Yds	30	437		98t	
Oilers	No 55	Yds 2267		437 Net	тв	98t In	
Oilers PUNTING			30 Avg	437 Net 2 41.2	TB	98t	Lg B
Oilers PUNTING Norton Oilers	55 55	2267 2267	30 Avg 41.2 41.2	437 Net 2 41.2 2 35.9	TB 0	98t	Lg B 79 2 79 2
Oilers PUNTING Norton	55 55	2267 2267 No	30 Avg 41.2 41.2	437 g Net 2 41.2 2 35.9 Yds	TB 0 0 Avg	98t In 0 0 Lg	Lg B 79 2
Oilers PUNTING Norton Oilers PUNT RETUR Jancik	55 55	2267 2267 No 12	30 41.2 41.2 FC	437 Net 2 41.2 2 35.9 Yds 220	TB 0 0 Avg 18.3	98t In 0 0 Lg 82t	Lg B 79 2 79 2 TD
Oilers PUNTING Norton Oilers PUNT RETUR	55 55	2267 2267 No	30 Avg 41.2 41.2	437 g Net 2 41.2 2 35.9 Yds	TB 0 0 Avg	98t In 0 0 Lg	Lg B 79 2 79 2 TD
PUNTING Norton Oilers PUNT RETUR Jancik Glick Burrell	55 55	2267 2267 No 12	30 41.2 41.2 FC	437 Net 2 41.2 2 35.9 Yds 220	TB 0 0 Avg 18.3	98t In 0 0 Lg 82t	Lg B 79 2 79 2 TD
Oilers PUNTING Norton Oilers PUNT RETUR Jancik Glick	55 55	2267 2267 No 12 6	30 41.2 41.2 FC 0	437 Net 2 41.2 2 35.9 Yds 220 32	TB 0 0 0 18.3 5.3	98t In 0 0 Lg 82t 12	Lg B 79 2 79 2 TD 1 0
Oilers PUNTING Norton Oilers PUNT RETUR Jancik Glick Burrell Oilers	55 55 RNS	2267 2267 No 12 6 1	30 41.2 41.2 FC 0 0 0	437 Net 2 41.2 2 35.9 Yds 220 32 0 252	18.3 5.3 0.0 13.3	98t In 0 0 Lg 82t 12 0 82t	Lg B 79 2 79 2 TD 1 0 0
Oilers PUNTING Norton Oilers PUNT RETUF Jancik Glick Burrell Oilers KICKOFF RE	55 55 RNS	2267 2267 No 12 6 1	30 41.2 41.2 FC 0 0	437 Net 2 41.2 2 35.9 Yds 220 32 0	18.3 5.3 0.0 13.3 Avg	98t In 0 0 Lg 82t 12 0	Lg B 79 2 79 2 79 1 1 0 0 1
Oilers PUNTING Norton Oilers PUNT RETUF Jancik Glick Burrell Oilers KICKOFF RE Jancik	55 55 RNS	2267 2267 No 12 6 1	30 Avg 41.2 41.2 FC 0 0 0 0 No 21	437 Net 2 41.2 2 35.9 Yds 220 32 0 252 Yds 488	18.3 5.3 0.0 13.3 Avg 23.2	98t In 0 0 Lg 82t 12 0 82t Lg 42	Lg B 79 2 79 2 TD 1 0 0 1
Oilers PUNTING Norton Oilers PUNT RETUR Jancik Glick Burrell Oilers KICKOFF RE Jancik Burrell	55 55 RNS	2267 2267 No 12 6 1	30 Avg 41.2 41.2 FC 0 0 0 0 No 21 17	437 Net 2 41.2 2 35.9 Yds 220 32 0 252 Yds 488 449	Avg 18.3 5.3 0.0 13.3 Avg 23.2 26.4	98t In 0 0 Lg 82t 12 0 82t Lg 42 93t	Lg B 79 2 79 2 1 0 0 1
Oilers PUNTING Norton Oilers PUNT RETUR Jancik Glick Burrell Oilers KICKOFF RE Jancik Burrell Nelson	55 55 RNS	2267 2267 No 12 6 1	30 41.2 41.2 FC 0 0 0 0 No 21 17 13	437 Net 2 41.2 2 35.9 Yds 220 32 0 252 Yds 488 449 304	18.3 5.3 0.0 13.3 Avg 23.2 26.4 23.4	98t In 0 0 Lg 82t 12 0 82t Lg 42 93t 47	Lg B 79 2 79 2 10 0 1 0 1 0 1 0
Oilers PUNTING Norton Oilers PUNT RETUF Jancik Glick Burrell Oilers KICKOFF RE Jancik Burrell Nelson Blanks	55 55 RNS	2267 2267 No 12 6 1	30 Avg 41.2 41.2 FC 0 0 0 0 No 21 17 13 9	437 Net 2 41.2 2 35.9 Yds 220 32 0 252 Yds 488 449 304 207	18.3 5.3 0.0 13.3 Avg 23.2 26.4 23.4 23.0	98t In 0 0 Lg 82t 12 0 82t 42 93t 47 32	Lg B 79 2 79 2 10 0 11 0 10 0 11 0 0 0 0 0 0 0
Oilers PUNTING Norton Oilers PUNT RETUR Jancik Glick Burrell Oilers KICKOFF RE Jancik Burrell Nelson Blanks Hoffman	55 55 RNS	2267 2267 No 12 6 1	30 Avg 41.2 41.2 0 0 0 0 No 21 17 13 9 2	437 Net 2 41.2 2 45.9 Yds 220 32 0 252 Yds 488 449 304 207 52	TB 0 0 18.3 5.3 0.0 13.3 Avg 23.2 26.4 23.4 23.0 26.0	98t In 0 0 Lg 82t 12 0 82t 42 93t 47 32 30	Lg B 79 2 79 2 TD 1 0 0 1 TD 0 1 0 0
Oilers PUNTING Norton Oilers PUNT RETUR Jancik Glick Burrell Oilers KICKOFF RE Jancik Burrell Nelson Blanks Hoffman Jackson TM	55 55 RNS	2267 2267 No 12 6 1	30 Avg 41.2 41.2 FC 0 0 0 0 No 21 17 13 9 2 2	437 Net 2 41.2 2 45.9 Yds 220 32 0 252 Yds 488 449 304 207 52 32	TB 0 0 18.3 5.3 0.0 13.3 Avg 23.2 26.4 23.4 23.0 26.0 16.0	98t In 0 0 1 82t 12 0 82t 42 93t 47 32 30 18	Lg B 79 2 79 2 1 0 0 0 1 1 0 0 1 0 0 0 0 0
Oilers PUNTING Norton Oilers PUNT RETUF Jancik Glick Burrell Oilers KICKOFF RE Jancik Burrell Jancik Hoffman Jackson TM W. Frazier	55 55 RNS	2267 2267 No 12 6 1	30 Avg 41.3 41.3 FC 0 0 0 0 0 No 21 17 13 9 2 2 1	Yds 2 41.2 2 35.9 Yds 220 32 0 252 Yds 488 449 304 207 52 32 0	78 0 0 0 18.3 5.3 0.0 13.3 Avg 23.2 26.4 23.4 23.4 23.0 26.0 16.0 0.0	98t In 0 0 1 82t 12 0 82t 12 0 82t 42 93t 47 32 30 18	Lg B 79 2 79 2 TD 1 0 0 1 TD 0 0 0 0 0 0 0
Oilers PUNTING Norton Oilers PUNT RETUR Jancik Glick Burrell Oilers KICKOFF RE Jancik Burrell Nelson Blanks Hoffman Jackson TM W. Frazier Glick	55 55 RNS	2267 2267 No 12 6 1	30 Avg 41.3 41.2 0 0 0 0 0 No 21 17 13 9 2 2 1 1	437 2 Net 2 41.2 2 35.9 Yds 220 32 0 252 Yds 488 449 304 207 52 32 0 27	7B 0 0 18.3 5.3 0.0 13.3 Avg 23.2 26.4 23.4 23.0 26.0 16.0 0.0 27.0	98t In 0 0 82t 12 0 82t 42 93t 47 32 30 18 0 27	TD 1 0 1 1 0 0 0 0 0 0 0 0 0 0 0 0 0 0 0
Oilers PUNTING Norton Oilers PUNT RETUF Jancik Glick Burrell Oilers KICKOFF RE Jancik Burrell Jancik Hoffman Jackson TM W. Frazier	55 55 RNS	2267 2267 No 12 6 1	30 Avg 41.3 41.3 FC 0 0 0 0 0 No 21 17 13 9 2 2 1	Yds 2 41.2 2 35.9 Yds 220 32 0 252 Yds 488 449 304 207 52 32 0	78 0 0 0 18.3 5.3 0.0 13.3 Avg 23.2 26.4 23.4 23.4 23.0 26.0 16.0 0.0	98t In 0 0 1 82t 12 0 82t 12 0 82t 42 93t 47 32 30 18	Lg B 79 2 79 2 TD 1 0 0 1 TD 0 0 0 0 0 0 0
Oilers PUNTING Norton Oilers PUNT RETUF Jancik Glick Burrell Oilers KICKOFF RE Jancik Burrell Nelson Blanks Hoffman Jackson TM W. Frazier Glick Oilers FIELD GOALs	55 55 RNS	2267 2267 No 12 6 1 19 NS	30 Avy 41.2 41.2 0 0 0 0 No 21 17 13 9 2 2 1 1 66	437 Net 2 41.2 2 45.9 Yds 220 32 0 252 Yds 488 449 304 207 52 32 0 27 1559	TB 0 0 18.3 5.3 0.0 13.3 Avg 23.2 26.4 23.4 23.0 26.0 0.0 27.0 23.6 30-39	98t In 0 0 12g 82t 12 0 82t 42 93t 47 32 30 18 0 27 93t	Lg B 79 2 79 2 1 0 0 0 1 1 0 0 0 0 0 0 0 0 0 0 1 1
Oilers PUNTING Norton Oilers PUNT RETUF Jancik Glick Burrell Oilers KICKOFF RE Jancik Burrell Jancik Burrell Jancik Welson Blanks Hoffman Jackson TM W. Frazier Glick Oilers	55 55 RNS	2267 2267 No 12 6 1 19 NS	30 Avy 41.2 41.3 FC 0 0 0 0 No 21 17 13 9 2 2 1 1 1 66	437 Net 2 41.2 2 35.9 Yds 220 32 0 252 Yds 488 449 304 207 52 32 0 27 1559	7B 0 0 18.3 5.3 0.0 13.3 Avg 23.2 26.4 23.4 23.0 26.0 16.0 0.0 27.0	98t In 0 0 82t 12 0 82t 42 93t 47 32 30 18 0 27	TD 0 0 0 0 0 0 0 0 0 1
Oilers PUNTING Norton Oilers PUNT RETUF Jancik Glick Burrell Oilers KICKOFF RE Jancik Burrell Jancik Hoffman Jackson TM W. Frazier Glick Oilers FIELD GOAL: Oilers	55 55 SRNS	2267 2267 No 12 6 1 19 NS	30 Avy 41.2 41.2 0 0 0 0 0 No 21 17 13 9 2 2 1 1 66 1-19 3/4	437 Net 2 41.2 2 35.9 Yds 220 32 0 252 Yds 488 449 304 207 52 32 0 27 1559 20-29 3/7	Avg 23.2 26.4 23.4 26.0 0.0 27.0 23.6 30-39 3/4	98t In 0 0 0 Eq	Lg B 79 2 79 2 1 0 0 1 1 TD 0 0 0 0 0 0 0 0 0 0 0 0 0 0 0 0 0 0 0
Oilers PUNTING Norton Oilers PUNT RETUF Jancik Glick Burrell Oilers KICKOFF RE Jancik Burrell Jancik Burrell Jancik Welson Blanks Hoffman Jackson TM W. Frazier Glick Oilers FIELD GOAL: Oilers Blanda: (458)	55 55 SRNS	2267 2267 No 12 6 1 19 NS	30 Avg 41.2 41.2 60 0 0 0 0 0 0 0 0 0 0 0 0 0	437 Net 2 41.2 2 35.9 Yds 220 32 0 252 Yds 488 449 304 207 52 32 0 27 1559 20-29 3/7 7G) () (2	TB 0 0 18.3 5.3 0.0 13.3 Avg 23.2 26.4 23.4 23.0 0.0 27.0 23.6 30-39 3/4	98t in 0 0 0 82t 12 0 82t 42 93t 47 32 30 0 27 93t 40-49 4/12 N, 36G)	Lg B 79 2 79 2 79 2 1 0 0 0 1 1 0 0 0 0 0 0 0 0 1 1 0 0 0 0
Oilers PUNTING Norton Oilers PUNT RETUF Jancik Glick Burrell Oilers KICKOFF RE Jancik Burrell Jancik Hoffman Jackson TM W. Frazier Glick Oilers FIELD GOAL: Oilers	55 55 55 TTUR	2267 2267 No 12 6 1 19 NS	30 Avg 41.2 41.2 0 0 0 0 0 0 0 No 21 17 13 9 2 2 1 1 66 1-19 3/4	437 Net 2 41.2 2 35.9 Yds 220 32 0 252 Yds 488 449 304 207 52 32 0 27 1559 20-29 3/7 7G) () (2 (49N, 2	TB 0 0 18.3 5.3 0.0 13.3 5.3 0.0 13.3 23.2 26.4 23.4 23.0 23.0 23.0 23.6 30.3 3/4 26.0 0.0 0.0 27.0 27.0 27.0 27.0 27.0 27.0	98t In 0 0 0 82t 12 0 0 82t 42 93t 18 0 0 27 93t 440-49 4/12 18 16 16 16 16 16 16 16 16 16 16 16 16 16	TD 0 1 1 0 0 0 0 0 0 0 0 0 0 0 0 0 0 0 0

Opponents: records not available

SACKS

records not available
Oilers 25.0 Opponents 23.0

TACKLES (Solo-Assists-Total) records not available

USUAL STARTING LINEUP							
OFFEN							
WR	Charles Frazier (28)						
LT	Walt Suggs (76)						
LG	Bob Talamini (61)						
С	Tom Goode (68)						
RG	John Wittenborn (67)						
RT	Sonny Bishop (66)						
TE	Willard Dewveall (88)						
14/15	Willie Frazier (83)						
WR	Charlie Hennigan (87)						
QB RB	George Blanda (16) Sid Blanks (42)						
FB	Charles Tolar (44)						
FB	Charles Iolar (44)						
DEFEN	NGE						
LE	Scott Appleton (70)						
LT	Bud McFadin (64)						
RT	Ed Husmann (82)						
131	Scott Appleton (70)						
RE	Don Floyd (75)						
LLB	Danny Brabham (85)						
MLB	Doug Cline (31)						
	Larry Onesti (45)						
RLB	Johnny Baker (84)						
LCB	Pete Jaquess (47)						
RCB	Bobby Jancik (23)						
SS	W.K. Hicks (33)						
FS	Fred Glick (27)						
	ALISTS						
K	George Blanda (16)						
P	Jim Norton (43)						
AFL AI	II-Star Game =						
Asst. 0	arroll Martin; Head Coach : Sammy Baugh Coaches : W.F. "Red" Conkright (ends), Joe Spencer ohn Steber (OL), Hugh "Bones" Taylor (DB)						

ASTERN DIVISION	w		т	Pct
Buffalo	12	2	0	.857
Boston Patriots	10	3	1	.769
N.Y. Jets	5	8	1	.385
Houston	4	10	0	.286
WESTERN DIVISION	w	L	т	Pct
San Diego	8	5	1	.615
Kansas City	7	7	0	.500
Oakland	5	7	2	.417
Denver	2	11	1	.154

PASSING	Att	Cmp	Pct	Yards	Yds/Att	TD	Int	Lg	Sk/Yds	Rating
Blanda	505	262	51.9	3287	6.51	17	27	80t		61.4
Trull	86	36	41.9	439	5.10	1	2	36		52.4
Blanks	1	1	1.00	8	8.00	1	0	8t		139.6
Oilers	592	299	50.5	3734	6.31	19	29	80t	23/207	60.7

91t

327 1347

1963 SEASON (6-8 REGULAR SEASON, 0-0 PLAYOFFS) · 3RD PLACE AFL EAST

DATE	OPPO	ONEN	т	sc	ORE	W/L		ATT
Sep. 7 (OAKL	AND			13-24	L	24	1,749
Sep. 14 I	DEN\	/ER		2	20-14	W	22	2,855
Sep. 22	at Ne	w York	(17-24	L	9	9,336
Sep. 28	at But	ffalo		(31-20	W	32	2,340
Oct. 6	at Ka	nsas (City		7-28	L	27	7,801
Oct. 13	at De	nver		(33-24	W	24	1,087
Oct. 20	BUFF	ALO		2	28-14	W	23	3,948
Oct. 27	KANS	SAS C	ITY		28-7	W	26	3,331
Nov. 1	at Bo	ston			3-45	L	31	,185
Nov. 10	NEW	YORK	((31-27	W	23	3,615
Dec. 1	at Sa	n Dieg	Ю		0-27	L	31	,713
Dec. 8	30S1	ΓON		2	28-46	L	23	3,462
Dec. 15	SAN	DIEGO)		14-20	L	18	3,540
Dec. 22	at Oa	kland		4	19-52	L	17	,401
					TITAN	IS		OPP
Total First Do	wns				25			256
Rushing					6	88		117
Passing					16	39		121
Penalty					-	17		18
3rd Down	: Mad	de/Att						
4th Down								
Possession A								
Total Net Yard					443	32		
Avg. Per		е			316	.6		
Total Play					87			
Avg. Per						.1		
Net Yards Ru					121			
Avg. Per		е			86			
Total Rus					34			
Net Yards Pa					322			
Avg. Per					230			
Sacked/Y Gross Ya		LOSI			28/25 347			
Att./Comp					501/26			
Completion		+			52			
Had Inter						33		
Punts/Average		,u			65/43			
Net Punting A					65/43			
Penalties/Yar					58/56	35		
Fumbles/Ball		t			35/2			
Touchdowns						39		
Rushing						11		
Passing						26		
Returns						2		
DV DEDIODO					•	4 0		DTO
BY PERIODS Oilers		72	102	7	<u>3</u> '2	56	0 0	PTS 302
Opponents		79	138			94	0	372
SCORING	TD	RU	PA	RT	PAT	FG	<u>S</u>	TP
Blanda	•	0	0	0	39/39	9/24	0	66
Hennigan	10 7	0	10 7	0			0	60 42
Dewveall								
McLeod	5 5	0	5 2	0			0	30
Smith Tobin	5	3 4	1	0			0	30 30
Tolar	3	3	0	0			0	30 18
Dickinson LG	ა 1	3 1	0	0			0	6
Dickinson TM	1	1	0	0			0	6
Frazier	1	0	1	0			0	6
Glick	1	0	0	1			0	6
Johnston	1	0	0	1			0	6
Oilers	39	11	26	2	39/39	9/24	1	302
Opponents	47	12	24	11			1	372
						•		
2-Pt Convers	ions:	Oiler	s 0-0, C	ppon	ents 0-	U		

D-O REUULAR	DEHOU	1, U-U	FLA	TUFFS	, 54
RUSHING	No	Yds	Avg	Lg	TD
Tolar	194	659	3.4	33	3
Tobin	75	271	3.6	32	4
Smith	50	202	4.0	16	3
Cannon	13	45	3.5	12	0
Dickinson LG	6	32	5.3	13	1
Dickinson TM	1	1	1.0	1t	1
Norton	1	15	15.0	15	0
Lee	2	9	4.5	8	0
Babb	1	7	7.0	7	0
Blanda	4	1	0.3	7	0
Oilers	341	1210	3.5	33	11
RECEIVING	No	Yds	Avg	Lg	TD
Hennigan	61	1051	17.2	68	10
Dewveall	58	752	13.0	35	7
Tolar	41	275	6.7	33	0
McLeod	33	530	16.1	38	5
Smith	24	270	11.3	36	2
Frazier	16	279	17.4	80t	1
Tobin	13	173	13.3	33t	1
Dickinson LG	6	57	9.5	18	0
Dickinson TM	5	48	9.6	18	0
Kerbow	5	61	12.2	30	0
Cannon	5	39	7.8	12	0
Oilers	261	3478	13.3	80t	26
INTERCEPTIONS	No	Yds	Avg	Lg	TD
Glick	12	180	15.0	45	1
Banfield	7	21	3.0	14	0
Norton	6	86	14.3	37	0
Jancik	3	31	10.3	19	0
Cline	3	16	5.3	9	0
Babb	2	24	12.0	18	0
Johnston	1	90	90.0	90t	1
Dukes	1	4	4.0	4	0
Brabham	1	1	1.0	1	0
Oilers	36	453	12.6	90t	2
PUNTING No	Yds Av	g Net	ТВ	In Lg	В

PUNI RETURNS	NO	FC	Yas	Avg	Lg	טו
Glick	19	0	171	9.0	22	0
Jancik	13	0	145	11.2	56	0
Oilers	32	0	316	9.9	56	0
KICKOFF RETUR	NS	No	Yds	Avg	Lg	TD
Jancik		45	1317	29.3	53	0
Glick		20	451	22.6	43	0
Cannon		2	39	19.5	20	0
Michael		1	3	3.0	3	0
Tobin		1	10	10.0	10	0
Tolar		1	4	4.0	4	0
Oilers		70	1824	26.1	53	0

2792 43.0 43.0 2792 43.0 43.0

1/2 Blanda: (30G, 46G, 32N, 42N) (18G, 48G, 52N, 51N, 28N, 52N) (44N, 37G) (28G) (37N) (38G, 48B, 12N) () (26N) (46G) (47N, 32G) (48B, 37N) () (35N) ()

1-19 20-29 30-39 40-49

4/8

3/8

0/3

1/3

Opponents: records not available

SACKS

Oilers

Norton Oilers

records not available

FIELD GOALS

TACKLES (Solo-Assists-Total) records not available

PASSING	Att	Cmp	Pct	Yards	Yds/Att	TD	Int	Lg	Sk/Yds	Rating
Blanda	423	224	53.0	3003	7.10	24	25	80t		70.1
Lee	75	37	49.3	475	6.33	2	8	38		38.9
Smith	2	0	0.0	0	0.0	0	0	0		39.6
Cannon	1	0	0.0	0	0.0	0	0	0		39.6
Oilers	501	261	52.1	3478	6.94	26	33	80t	28/256	64.3

	USUAL STARTING LINEUP
OFFE	
WR	Willard Dewveall (88)
LT	Walt Suggs (76)
LG	Bob Talamini (61)
С	Bob Schmidt (52)
RG	Hogan Wharton (63)
RT	Rich Michael (77)
TE	Bob McLeod (81)
WR	Charlie Hennigan (87)
QB	George Blanda (16)
RB	Billy Cannon (20)
FB	Charles Tolar (44)
DEFE	NSE
LE	Gary Cutsinger (80)
LT	Dudley Meredith (74)
RT	Ed Husmann (82)
RE	Don Floyd (75)
LLB	Doug Cline (31)
MLB	Gene Babb (33)
RLB	Mike Dukes (30)
LCB	Tony Banfield (40)
RCB	Bobby Jancik (23)
SS	Jim Norton (43)
FS	Fred Glick (27)
SPECI	ALISTS
K	George Blanda (16)
Р	Jim Norton (43)
AFL A	II-Star Game =
GM/He	ead Coach: Frank "Pop" Ivy
	Coaches: Neill Armstrong (defense), W.F. "Red"
	ght (ends), Walt Schlinkman (offense), Joe Spencer
(line)	

AMERICAN FOOTBALL LEAGUE STANDINGS

EASTERN DIVISION Boston Buffalo Houston N.Y. Jets	W 7 7 6 5	L 6 6 8 8	T 1 1 0	Pct .538 .538 .429 .385
WESTERN DIVISION San Diego Oakland Kansas City Denver	W 11 10 5	L 3 4 7 11	T 0 0 2 1	Pct .786 .714 .417 .154

EASTERN DIVISION PLAYOFF

Boston Patriots 26, BUFFALO 8

AFL CHAMPIONSHIP

SAN DIEGO 51, Boston Patriots 10

1962 SEASON (II-3 REGULAR SEASON, O-1 PLAYOFFS) · IST PLACE AFL EAST

DATE	OPPONENT	SCORE	W/L	ATT
Sep. 9	at Buffalo	28-23	W	31,236
Sep. 16	at Boston	21-34	L	32,276
Sep. 23	at San Diego	42-17	W	28,061
Oct. 7	BUFFALO	17-14	W	26,350
Oct. 14	NEW YORK	56-17	W	20,650
Oct. 21	at Denver	10-20	L	34,496
Oct. 28	DALLAS	7-31	L	31,750
Nov. 4	at Dallas	14-6	W	29,017
Nov. 11	at Oakland	28-20	W	11,000
Nov. 18	BOSTON	21-17	W	35,250
Nov. 25	SAN DIEGO	33-27	W	28,235
Dec. 2	DENVER	34-17	W	30,650
Dec. 9	OAKLAND	32-17	W	27,400
Dec. 15	at New York	44-10	W	8,167
Dec. 23	DALLAS	17-20*	L	37,981
* Overtime				

			TIT	ANS		OPP
Total First Down	ıs			266		217
Rushing				95		75
Passing				157		126
Penalty				14		16
3rd Down: M						
4th Down: M	ade/Att					
Possession Avg	١.					
Total Net Yards				4971		
Avg. Per Ga	me		3	55.1		
Total Plays				943		
Avg. Per Pla	У			5.3		
Net Yards Rushi	ing			1742		
Avg. Per Ga			1	24.4		
Total Rushes				457		
Net Yards Passi	ng			3229		
Avg. Per Ga	me		2	30.6		
Sacked/Yard	ls Lost		1	1/94		
Gross Yards				3323		
Att./Comp.				/227		
Completion I				47.8		
Had Intercep	ted			48		
Punts/Average			56	41.0		
Net Punting Avg	J.			41.0		
Penalties/Yards			63	/633		
Fumbles/Ball Lo	st			17/9		
Touchdowns				50		
Rushing				15		
Passing				32		
Returns				3		
BY PERIODS	1	2	3	4	ОТ	PTS
Oilers	93	119	98	77	0	387
Opponents	79	87	47	57	0	270

Blanda	0	0	0	0	48/49	11/26	0	81
Cannon	13	7	6	0			0	80
Hennigan	8	0	8	0			0	48
Tolar	8	7	1	0			0	48
McLeod	6	0	6	0			0	36
Dewveall	5	0	5	0			0	30
Groman	3	0	3	0			0	18
Smith	3	1	2	0			0	18
Babb	1	0	0	1			0	6
Banfield	1	0	0	1			0	6
Floyd	1	0	0	1			0	6
Frazier	1	0	1	0			0	6
Oilers	50	15	32	3	48/49	11/26	2	387
Opponents	33	10	18	5	N/A	N/A	0	270

PAT

FG

TD RU PA RT

2-Pt Conversions: Oilers 0-0, Opponents 0-0

SCORING

III-3 KEU	JULA	N JE	HOUL	1, U-I	FLH	IUI	ופח	. 15
RUSHING			No	Yds	Avg	Lo		TD
Tolar			244	1012	4.1	25	5	7
Cannon			147	474	3.2	64	t	7
Smith			56	249	4.4	41		1
Blanda			3	6	2.0	10)	0
Lee			4	1	0.3	4	1	0
Babb			3	0	0.0	2	2	0
Oilers			457	1742	3.8	64	t	15
RECEIVING			No	Yds	Avg	Lç		TD
Hennigan			54	867	16.1	78		8
McLeod			33	578	17.5	55		6
Dewveall			33	576	17.5	98		5
Cannon			32	451	14.1	60		6
Tolar			30	251	8.4	35		1
Groman			21	328	15.6	54		3
Smith			17	117	6.9	29		2
Frazier			7	155	22.1	73		1
Oilers			227	3323	14.6	98		32
INTERCEPT	IONS		No	Yds	Avg	Lg		TD
Norton			8	75	9.4	36		0
Banfield			6	17	2.8	11		0
Floyd			4	50	12.5	28		1
Johnston			4	31	7.8	27		0
Glick			3	53	17.7	31		0
Jancik			2	33	16.5	33		0
Babb			2	31	15.5	31		0
Cline			2	14	7.0	14		0
Dukes			1	11	5.5	6		0
Suci				22	22.0	22		0
Cutsinger Oilers			1 35	3 340	3.0 9.7	36		<u>0</u>
Ollers			33	340	9.1	30	,	2
PUNTING	No	Yds	Avg	Net	ТВ	In	Lg	В
Norton	56	2298	41.0	41.0	0	0	64	1
Oilers	56	2298	41.0	41.0	0	0	64	1

PUNT RETURNS	No	FC	Yds	Avg	Lg	TD
Jancik	14	0	116	8.3	21	0
Click	12	0	79	6.6	17	0
Banfield	2	0	71	35.5	50t	1_
Oilers	28	0	266	9.5	50t	1
KICKOFF RETUR	NS	No	Yds	Avg	Lg	TD
Jancik		24	726	30.3	61	0
Cannon		18	442	24.6	38	0
Smith		2	37	18.5	23	0
Tolar		2	18	9.0	18	0
Glick		1	22	22.0	22	0
McLeod		1	0	0.0	0	0
Oilers		48	1245	25.9	61	0
FIELD GOALS		1-19	20-29	30-39	40-49	50+
Oilers		5/7	2/4	2/4	1/7	1/4

Blanda: (29N, 45N, 48N) (51N, 10N) (47N) (N, 16G, 37N) (47N) (18G) () (34N, 47B) (50N) () (50N, 42G, 22G, 39G, 26N) (16G, 20G) (54G, 14G, 11G) (30G, 46N)

Opponents: records not available

SACKS Opponents 11.0

TACKLES (Solo-Assists-Total)

PASSING	Att	Cmp	Pct	Yards	Yds/Att	TD	Int	Lg	Sk/Yds	Rating
Blanda	418	197	47.1	2810	6.72	27	42	78t		51.3
Lee	50	26	52.0	433	8.66	4	5	98t		68.6
Cannon	3	2	66.7	46	15.33	1	0	40t		149.3
Smith	3	2	66.7	34	11.33	0	0	19		104.9
Tolar	1	0	0.0	0	0.0	0	0	0		0.0
Oilers	475	227	47.8	3323	7.00	32	48	98t	11/94	53.9

0555	USUAL STARTING LINEUP
OFFE	
WR	Willard Dewveall (88)
LT	Al Jamison (70)
LG	Bob Talamini (61)
C	Bob Schmidt (52)
RG	Hogan Wharton (63)
RT	Rich Michael (77)
TE	Bob McLeod (81)
WR	Charlie Hennigan (87)
QB	George Blanda (16)
RB	Billy Cannon (20)
FB	Charles Tolar (44)
DEFE	NSE
LE	Gary Cutsinger (80)
LT	Ed Culpepper (78)
RT	Ed Husmann (82)
RE	Don Floyd (75)
LLB	Doug Cline (31)
MLB	Gene Babb (33)
RLB	Mike Dukes (30)
LCB	Tony Banfield (40)
RCB	Mark Johnston (41)
	Bobby Jancik (23)
SS	Jim Norton (43)
FS	Fred Glick (27)
SPECI	ALISTS
K	George Blanda (16)
P	Jim Norton (43)
•	····· (40)
	II-Star Game
All-AFL	=
	on Suman; Head Coach: Frank "Pop" Ivy
	Coaches: Neill Armstrong (defense), Walt Schlink-
man (c	offense), Joe Spencer (line)

ASTERN DIVISION	W	L	Т	Pct
Houston	11	3	0	.786
Boston	9	4	1	.692
Buffalo	7	6	1	.538
N.Y. Titans	5	9	0	.357
ESTERN DIVISION	w	L	Т	Pct
Dallas	11	3	0	.786
Denver	7	7	0	.500
San Diego	4	10	0	.286
Oakland	1	13	0	.071

1961 SEASON (10-3-1 REGULAR SEASON, 1-0 PLAYOFFS) - IST PLACE AFL EAST

DATE	OPPONENT	SCORE	W/L	ATT
Sep. 9	OAKLAND	55-0	W	16,231
Sep. 24	at San Diego	24-34	L	29,210
Oct. 1	at Dallas	21-26	L	28,000
Oct. 8	BUFFALO	12-22	L	22.761
Oct. 13	at Boston	31-31	Т	15,070
Oct. 22	DALLAS	38-7	W	21,237
Oct. 29	at Buffalo	28-16	W	23,228
Nov. 5	at Denver	55-14	W	11,564
Nov. 12	BOSTON	27-15	W	35,649
Nov. 19	NEW YORK	49-13	W	33,428
Nov. 26	DENVER	45-14	W	27,864
Dec. 3	SAN DIEGO	33-13	W	37,845
Dec. 10	at New York	48-21	W	9,462
Dec. 17	at Oakland	47-16	W	4,821
Dec. 24	at San Diego	10-3	W	29,556
		TITAN	s	OPP

	TITANS	OPP
Total First Downs	293	235
Rushing	97	87
Passing	182	126
Penalty	14	22
3rd Down: Made/Att		
4th Down: Made/Att		
Possession Avg.		
Total Net Yards	6288	
Avg. Per Game	449.1	
Total Plays	964	
Avg. Per Play	6.5	
Net Yards Rushing	1896	
Avg. Per Game	135.4	
Total Rushes	452	
Net Yards Passing	4392	
Avg. Per Game	313.7	
Sacked/Yards Lost	14/176	
Gross Yards	4568	
Att./Comp.	498/254	
Completion Pct.	51.0	
Had Intercepted	29	
Punts/Average	56/39.1	
Net Punting Avg.	56/39.1	
Penalties/Yards	83/889	
Fumbles/Ball Lost	19/11	
Touchdowns	66	
Rushing	15	
Passing	48	
Returns	3	

Opponents		44	76	4	8 7	4 (0	242
SCORING	TD	RU	PA	RT	PAT	FG	s	TP
Blanda	0	0	0	0	64/65	16/29	0	112
Groman	18	1	17	0			0	108
Cannon	15	6	9	0			0	90
Hennigan	12	0	12	0			0	72
Tolar	5	4	1	0			0	30
Dewveall	3	0	3	0			0	18
King	3	2	1	0			0	18
Smith	3	2	1	0			0	18
Cline	2	0	0	2			1	14
McLeod	2	0	2	0			0	12
Hall	1	0	1	0			0	6
Johnston	1	0	0	1			0	6
White	1	0	1	0			0	6
Milstead	0	0	0	0	1/1	0/0	0	1
Oilers	66	15	48	3	65/66	16/29	2	513
Opponents	33	17	13	3	0/0	0/0	0	242

180

2-Pt Conversions: Oilers 0-0, Opponents 0-0

BY PERIODS

Oilers

RUSHING	No	Yds	Avg	Lg	TD
Cannon	200	948	4.7	61t	6
Tolar	157	577	3.7	28	4
Smith	60	258	4.3	21	2
King	12	50	4.2	17t	2
Lee	8	36	4.5	9	0
Hall	7	13	1.9	9	0
Blanda	7	12	1.7	7	0
Groman	1	2	2.0	2t	1_
Oiloro	452	1006	4.2	644	15

RECEIVING	No	Yds	Ava	Lg	TD
Hennigan	82	1746	21.3	80t	12
Groman	50	1175	23.5	80t	17
Cannon	43	586	13.6	78t	9
Tolar	24	219	9.1	32	1
McLeod	14	172	12.3	18	2
White	13	238	18.3	49	1
Dewveall	12	200	16.7	66t	3
Smith	10	131	13.1	37	1
King	3	83	27.7	44t	1
Hall	1	20	20.0	20t	1
Spence	1	14	14.0	14	0
Blanda	1	-16	-16.0	-16	0
Oilers	254	4568	18.0	80t	48
INTERCEPTIONS	No	Vde	Δνα	La	TD

INTERCEPTIONS	No	Yds	Ava	La	TD
			Avg	Lg	
Norton	9	150	16.7	36	0
Banfield	8	136	17.0	58	0
Johnston	4	59	14.8	27	0
Glick	4	28	7.0	11	0
Milstead	2	25	12.5	22	0
Morris	1	31	31.0	31	0
Laraway	1	30	30.0	30	0
Cline	1	24	24.0	24	0
Spence	1	23	23.0	23	0
Trask	1	17	17.0	17	0
Dukes	1	5	5.0	5	0
Oilers	33	528	16.0	58	0

PUNTING	NO	ras	Avg	Net	IB	ın	Lg	В
Norton	48	1952	40.7	40.7	0	0	63	0
Hall	8	238	29.8	29.8	0	0	50	0
Oilers	56	2190	39.1	39.1	0	0	63	0

PUNT RETURNS	No	FC	Yds	Avg	Lg	TD
Cannon	9	0	70	7.8	20	0
King	7	0	32	4.6	10	0
Hall	2	0	1	0.5	1	0
Smith	1	0	15	15.0	15	0
Oilers	19	0	118	6.2	20	0

KICKOFF KETUKNO	NO	Tus	Avy	Ly	עו
Cannon	18	439	24.4	47	0
King	8	190	23.8	41	0
Hall	6	140	23.3	33	0
Dukes	4	57	14.3	23	0
Tolar	2	42	21.0	22	0
Cline	1	24	24.0	24	0
Laraway	1	22	22.0	22	0
McLeod	1	13	13.0	13	0
Smith	1	5	5.0	5	0
Wharton	1	8	8.0	8	0
Oilers	43	940	21.9	47	0

FIELD GOALS	1-19	20-29	30-39	40-49	50+
Oilers	6/7	6/8	1/2	1/6	2/6

Blanda: (27G, 14G) (28G) () (41N, 48N, 14G, 46N, 54N) (36N, 51N, 24G) (54N, 53G, 47N) (24N, 45N) (48G, 33G) (25G, 19G) (N) (9G) (55G, 23G, 27N) (16G, 27G, 51N) (12G) **Opponents:** records not available

SACKS

513

156

records not available

TACKLES (Solo-Assists-Total)

records not available

USUAL STARTING LINEUP OFFENSE Bill Groman (89)

Al Jamison (70) Bob Talamini (61) LT LG **C** RG Bob Schmidt (52) Hogan Wharton (63) RT Rich Michael (77) ΤE John White (86) Bob McLeod (81) Charlie Hennigan (87) George Blanda (16) WR QB RB Billy Cannon (20) FB Charles Tolar (44)

WR

Dalva Allen (80) Orville Trask (79) Ed Husmann (82) LE LT RT RE Don Floyd (75) LLB **MLB** Doug Cline (31) Dennit Morris (50) RLB Mike Dukes (30) LCB RCB Tony Banfield (40) Mark Johnston (41) Jim Norton (43) SS FS Fred Glick (27)

SPECIALISTS

George Blanda (16) Jim Norton (43)

AFL All-Star Game All-AFL

GM: Don Suman; Head Coach: Lou Rymkus (five games), Wally Lemm (final nine games)

Asst. Coaches: Walt Schlinkman (off. backs), Mac Speedie (ends), Joe Spencer (line), Fred Wallner (defense)

AMERICAN FOOTBALL LEAGUE STANDINGS

EASTERN DIVISION Houston Boston N.Y. Titans Buffalo	W 10 9 7 6	L 3 4 7 8	T 1 1 0 0	Pct .769 .692 .500 .429
WESTERN DIVISION	w	L	т	Pct
San Diego	12	2	0	.857
Dallas Texans	6	8	0	.429
Denver	3	11	0	.214
Oakland	2	12	0	.143

AFL CHAMPIONSHIP

Houston 10, SAN DIEGO 3

PASSING	Att	Cmp	Pct	Yards	Yds/Att	TD	Int	Lg	Sk/Yds	Rating
Blanda	362	187	51.7	3330	9.20	36	22	80t		91.3
Lee	127	66	52.0	1205	9.49	12	6	80t		96.7
Cannon	5	0	0.0	0	0.0	0	1	0		0.0
Smith	2	1	50.0	33	16.50	0	0	33		95.8
Groman	1	0	0.0	0	0.0	0	0	0		39.6
Tolar	1	0	0.0	0	0.0	0	0	0		39.6
Oilers	498	254	51.0	4568	9.17	48	29	80t	14/176	90.7

History Tennessee Titans 2021 Media Guide

1960 SEASON (10-4 REGULAR SEASON, 1-0 PLAYOFFS) · IST PLACE AFL EAST

DATE	OPPONENT	SCORE	W/L	ATT
Sep. 11	at Oakland	37-22	W	12,703
Sep. 18	LOS ANGELES	38-28	W	20,156
Sep. 25	OAKLAND	13-14	L	16,421
Oct. 9	NEW YORK	27-21	W	16,151
Oct. 16	DALLAS	20-10	W	19,026
Oct. 23	at New York	42-28	W	21,000
Oct. 30	at Buffalo	24-25	L	23,001
Nov. 6	at Denver	45-25	W	14,489
Nov. 13	at Los Angeles	21-24	L	21,805
Nov. 20	DENVER	20-10	W	20,778
Nov. 25	at Boston	24-10	W	27,123
Dec. 4	at Dallas	0-24	L	20,000
Dec. 11	BUFFALO	31-23	W	25,247
Dec. 18	BOSTON	37-21	W	22,352
Jan. 1	LOS ANGELES	24-16	W	32,183
		TITAN	9	OPP

			TIT	ANS		OPP	
Total First Down	s			262		282	
Rushing				83		90	
Passing				153		164	
Penalty				26		28	
3rd Down: M	ade/Att						
4th Down: M	ade/Att						
Possession Avg							
Total Net Yards				4936			
Avg. Per Gar	ne		3	352.6			
Total Plays				930			
Avg. Per Pla	/			5.3			
Net Yards Rushi	ng			1733			
Avg. Per Gar	ne		123.8				
Total Rushes				452			
Net Yards Passi	ng		3203				
Avg. Per Gar			228.8				
Sacked/Yard	s Lost		22	2/168			
Gross Yards				3371			
Att./Comp.			456	6/218			
Completion F	Pct.			47.8			
Had Intercep	ted			28			
Punts/Average				/35.8			
Net Punting Avg			72	/35.8			
Penalties/Yards				750			
Fumbes/Ball Los	st		3	6/17			
Touchdowns				48			
Rushing				15			
Passing		31					
Returns		2					
BY PERIODS	1	2	3	4	ОТ	PTS	
Oilers	93	106	91	89	0	379	

BT PERIODS					3	4 0		FIS
Oilers		93	106	9	1 8	9 ()	379
Opponents		64	94	7	2 5	5 ()	285
SCORING	TD	RU	PA	RT	PAT	FG	S	TP
Blanda	4	4	0	0	46/47	15/33	0	115
Groman	12	0	12	0			0	72
Cannon	7	1	5	1			0	42
Smith	7	5	2	0			0	42
Hennigan	6	0	6	0			0	36
Carson	4	0	4	0			0	24
Tolar	3	3	0	0			0	18
Cline	2	2	0	0			0	12
Atchason LG	1	0	1	0			0	6
Atchason TM	1	0	1	0			0	6
Hall	1	0	0	1			0	6
Witcher	1	0	1	0			0	6
Oilers	48	15	31	2	46/47	15/33	0	379
Opponents	36	6	28	2	0/0	0/0	0	285

2-Pt Conversions: Oilers 0-0, Opponents 0-0

RUSHING	No	Yds	Avg	Lg	TD
Cannon	152	644	4.2	39	1
Smith	154	643	4.2	65	5
Tolar	54	179	3.3	40t	3
Hall	30	118	3.9	16	0
Cline	37	105	2.8	19	2
Blanda	16	16	1.0	9	4
Talamini	0	14		14	0
Lee	6	11	1.8	10	0
Milstead	3	3	10.	7	0
Oilers	452	1733	3.8	65	15

RECEIVING	No	Yds	Avg	Lg	TD
Groman	72	1473	20.5	92t	12
Carson	45	604	13.4	47	4
Hennigan	44	722	16.4	73t	6
Smith	22	216	9.8	40t	2
Cannon	15	187	12.5	53t	5
Tolar	7	71	10.1	21	0
Atchason LG	5	48	9.6	14	1
Atchason TM	3	26	8.7	12	1
Witcher	4	34	8.5	13	1
Cline	4	15	3.8	10	0
J. White	1	18	18.0	18	0
Norton	1	5	5.0	5	0
Oilers	218	3371	15.5	92t	31
INTERCEPTIONS	No	Yds	Avg	Lg	TD

INTERCEPTIONS	No	Yds	Avg	Lg	TD
Johnston	4	42	10.5	33	0
Morris	4	32	8.0	26	0
Spence	4	5	1.3	5	0
Gordon	3	45	15.0	20	0
Banfield	3	22	7.3	22	0
Dukes	2	34	17.0	29	0
Kendall	2	10	5.0	10	0
Allen	1	0	0.0	0	0
Norton	1	0	0.0	0	0
Witcher	1	0	0.0	0	0
Oilers	25	190	7.6	33	0

PUNTING	No	Yds	Avg	Net	TB	In	Lg	В
Milstead	66	2365	35.8	35.8	0	0	54	0
Hall	6	210	35.0	35.0	0	0	41	0
Oilers	72	2575	35.8	35.8	0	0	54	0

PUNT RETURNS	No	FC	Yds	Avg	Lg	TD
Hall	6	0	72	12.0	26	0
Tolar	5	0	40	8.0	15	0
Cannon	4	0	96	24.0	51	0
Oilers	15	0	208	13.9	51	0

KICKOFF RETURNS	No	Yds	Avg	Lg	TD
Hall	19	594	31.3	104t	1
Tolar	13	249	19.2	35	0
Cannon	8	266	33.3	88t	1
Dukes	4	58	14.5	20	0
Cline	3	42	14.0	16	0
Jamison	1	5	5.0	5	0
J. White	0	11		11	0
Oilers	48	1225	25.5	104t	2

FIELD GOALS	1-19	20-29	30-39	40-49	50+
Oilers	6/14	3/5	3/5	1/6	2/3

Blanda: (18G,) (13G) (36G, 17N, 10G, 28N) (N, N, N, N, 22G, 36G) (19G, 40N, 23G, 47N) (N) (50G) (45N, 44G, 40N) (52N) (40N) (35N, 20N, 32N, 16G) (18N) (53G) (32G, 26G, 10G) Opponents: records not available

SACKS

records not available

TACKLES (Solo-Assists-Total) records not available

USUAL STARTING LINEUP						
OFFEN	OFFENSE					
WR	Bill Groman (89)					
LT	Al Jamison (70)					
LG	Bob Talamini (61)					
С	George Belotti (57)					
	Hugh Pitts (53)					
RG	Hogan Wharton (63)					
RT	Rich Michael (77)					
TE	John Carson (82)					
14/0	John White (86)					
WR	Charlie Hennigan (87)					
QB	George Blanda (16)					
RB	Billy Cannon (20)					
FB	Dave Smith (32)					
DEFEN	ICE.					
LE	Dalva Allen (80)					
LT	Orville Trask (79)					
RT	Jerry Helluin (72)					
131	George Shirkey (74)					
RE	Don Floyd (75)					
LLB	Doug Cline (31)					
MLB	Dennit Morris (50)					
RLB	Mike Dukes (30)					
LCB	Jim Norton (43)					
RCB	Mark Johnston (41)					
SS	Bobby Gordon (47)					
	Charles Kendall (34)					
FS	Julian Spence (24)					
	. , ,					
	ALISTS					
K	George Blanda (16)					
Р	Charles Milstead (12)					
<u>All-AFL</u>						
GM: (none); Head Coach: Lou Rymkus Asst. Coaches: Wally Lemm, Walt Schlinkman, Mac Speedie, Fred Wallner						

|--|

EASTERN DIVISION	W	L	Т	Pct
Houston	10	4	0	.714
N.Y. Titans	7	7	0	.500
Buffalo	5	8	1	.385
Boston	5	9	0	.357
WESTERN DIVISION	W	L	Т	Pct
L.A. Chargers	10	4	0	.714
Dallas Texans	8	6	0	.571
Oakland	6	8	0	.429
Denver	4	9	1	.308

AFL CHAMPIONSHIP HOUSTON 24, L.A. Chargers 16

PASSING	Att	Cmp	Pct	Yards	Yds/Att	TD	Int	Lg	Sk/Yds	Rating
Blanda	363	169	46.6	2413	6.65	24	22	75	0/0	65.4
Lee	77	41	53.2	842	10.94	5	6	92t	0/0	81.2
Milstead	7	4	57.1	43	6.14	0	0	30	0/0	75.3
Smith	5	3	60.0	70	14.00	1	0	31	0/0	143.8
Cannon	3	0	0.0	0	0.00	0	0	0	0/0	39.6
Groman	1	1	100.0	3	3.00	1	0	3t	0/0	118.8
Oilers	456	218	47.8	3371	7.39	31	28	92t	22/168	69.8

History Tennessee Titans 2021 Media Guide

ALL-TIME PRESEASON SUMMARY

OPPONENT	WON	LOST	TIED
Titans vs. Arizona	4	3	0
Titans vs. Atlanta	5	5	0
Titans vs. Buffalo	10	3	0
Titans vs. Carolina	1	2	0
Titans vs. Chicago	8	5	0
Titans vs. Cincinnati	1	1	0
Titans vs. Cleveland	2	1	0
Titans vs. Dallas	13	21	0
Titans vs. Denver	5	5	0
Titans vs. Detroit	2	3	0

OPPONENT	WON	LOST	TIED
Titans vs. Green Bay	8	4	0
Titans vs. Indianapolis	2	5	0
Titans vs. Kansas City	3	12	0
Titans vs. Los Angeles	8	4	0
Titans vs. Miami	2	1	0
Titans vs. Minnesota	2	7	0
Titans vs. New England	6	1	0
Titans vs. New Orleans	14	15	1
Titans vs. N.Y. Giants	2	3	0
Titans vs. N.Y. Jets	8	7	0

OPPONENT	WON	LOST	TIED
Titans vs. Oakland	6	5	0
Titans vs. Philadelphia	4	3	0
Titans vs. Pittsburgh	0	2	0
Titans vs. San Diego	3	7	0
Titans vs. San Francisco	1	1	0
Titans vs. Seattle	0	3	0
Titans vs. Tampa Bay	3	7	0
Titans vs. Washington	3	5	0
TOTALS:	126	141	1

YEAR-BY-YEAR PRESEASON RESULTS

1960 (2-3)			
SITE	OPPONENT	OILERS	OPP
Tulsa, Okla.	Dallas	10	27
Los Angeles	Los Angeles	13	22
Houston	Denver	42	3
Mobile, Ala.	N.Y. Titans	30	14
Dallas	Dallas	3	24

1961 (3-2)

4000 (0.0)

SHE	OPPONENT	OILERS	OPP
San Diego	San Diego	14	27
Honolulu, Hawaii	Oakland	35	17
Honolulu, Hawaii	San Diego	28	42
Greenville, S.C.	N.Y. Titans	30	20
Mobile, Ala.	Denver	42	20

1962 (4-1) SITE

SITE	OPPONENT	OILERS	OPP
Houston	N.Y. Titans	33	27
Atlanta	Denver	33	17
New Orleans	Boston	20	10
Mobile, Ala.	Buffalo	14	21
Miami	Dallas	34	31

1963 (3-2) SITE

SITE	OPPONENT	OILERS	OPP
Denver	Denver	10	27
Shreveport, La.	N.Y. Jets	17	0
Lowell, Mass.	Boston	21	20
Houston	San Diego	3	21
Wichita, Kan.	Kansas City	23	17

1964 (1-4)

SILE	OPPONENT	OILERS	OPP
Boston	Boston	38	7
Little Rock, Ark.	San Diego	36	44
Houston	Denver	20	32
Las Vegas, Nev.	Oakland	20	34
Houston	Kansas City	17	27

1965 (5-0)

SITE	OPPONENT	OILERS	OPP
Alexandria, Va.	N.Y. Jets	21	16
Buffalo	Buffalo	29	7
Houston	Boston	27	6
San Antonio, Texas	Denver	25	3
Little Rock Ark	San Diego	13	10

1966 (1-3)

SITE	OPPONENT	OILERS	OPP
Houston	Oakland	26	17
Birmingham, Ala.	N.Y. Jets	10	16
Little Rock, Ark.	Buffalo	16	2
Kansas City	Kansas City	20	31

1967 (0-4)			
SITE	OPPONENT	OILERS	OPP
Houston	Kansas City	9	34
Oakland	Oakland	7	24
Charlotte, N.C.	N.Y. Jets	7	13
Houston	Dallas	17	30

1968 (4-1)

SITE	OPPONENT	OILERS	OPP
Houston	Washington	9	3
Houston	N.Y. Jets	28	14
Houston	New Orleans	24	23
Tulsa, Okla.	Buffalo	37	7
Houston	Dallas	19	33

1969 (3-2)

SILE	OPPONENT	OILERS	OPF
Houston	Buffalo	24	7
Houston	Baltimore	29	33
Houston	Chicago	19	17
Houston	Dallas	11	14
New Orleans	New Orleans	30	14

1970 (2-4) CITE

1970 (2-4)			
SITE	OPPONENT	OILERS	OPP
Houston	Chicago	13	23
Houston	New Orleans	10	19
Houston	Minnesota	7	14
Houston	Dallas	37	21
Los Angeles	Los Angeles	3	20
Miami	Philadelphia	27	7

1971 (4-3) SITE

SITE `	OPPONENT	OILERS	OPP
Canton, Ohio	Los Angeles	6	17
Houston	N.Y. Giants	35	6
St. Louis	St. Louis	14	16
Houston	Philadelphia	21	17
Houston	Dallas	20	28
Houston	Chicago	37	17
New Orleans	New Orleans	24	17

1972 (2-3-1)

SITE '	OPPONENT	OILERS	OPP
Dallas	Dallas	24	25
Chicago	Chicago	17	20
Houston	Green Bay	20	3
Houston	St. Louis	33	24
Minnesota	Minnesota	14	26
Houston	New Orleans	14	14

1973	(2-4)
SITE	

OPPONENT	OILERS	OPP
N.Y. Jets	13	16
Chicago	7	34
Green Bay	14	33
Dallas	27	24
Baltimore	20	9
New Orleans	10	16
	N.Y. Jets Chicago Green Bay Dallas Baltimore	N.Y. Jets 13 Chicago 7 Green Bay 14 Dallas 27 Baltimore 20

1974 (3-3) SITE

SITE `	OPPONENT	OILERS	OPP
Houston	N.Y. Giants	16	7
Washington	Washington	48	3
Dallas	Dallas	13	19
Houston	Atlanta	6	10
Houston	Chicago	37	20
Houston	New Orleans	16	24

1975 (3-3) SITE

.0.0 (0 0)			
SITE	OPPONENT	OILERS	OPP
New Orleans	New Orleans	13	7
Houston	Washington	24	13
Denver	Denver	21	27
Houston	Dallas	14	17
Houston	Baltimore	21	26
Chicago	Chicago	24	13

1976 (0-6) SITE

()			
SITE	OPPONENT	OILERS	OPP
Kansas City	Kansas City (OT) 3	9
Houston	New Orleans	10	13
Houston	N.Y. Giants	14	30
Houston	N.Y. Jets	24	27
Houston	Miami	6	10
Dallas	Dallas (OT)	20	26

1977 (2-4) SITE

SITE	OPPONENT	OILERS	OPP
Oakland	Oakland	0	40
Houston	Baltimore	7	14
Houston	Chicago	10	14
Houston	San Francisco	17	3
Houston	Dallas	23	14
New Orleans	New Orleans	16	20

1978 (1-3)

SITE	OPPONENT	OILERS	OPP
Houston	Denver	12	17
Houston	Philadelphia	10	28
Dallas	Dallas	27	13
Houston	New Orleans	3	17

	PRESEASON RESULTS										
1979 (1-3)				1989 (2-2)				1999 (1-3)			
SITE	OPPONENT	OILERS	OPP	SITE	OPPONENT	OILERS	OPP	SITE	OPPONENT	TITANS	OPP
Houston	N.Y. Jets	14	21	Tampa Bay	Tampa Bay	23	41	Kansas City	Kansas City	20	22
Houston	St. Louis	9	7	Jacksonville, Fla.		26	10	Phoenix	Arizona	17	27
Dallas	Dallas	13	16	Oakland	L.A. Raiders	23	21	Nashville	Atlanta	17	3
New Orleans	New Orleans	7	10	Dallas	Dallas	28	30	Nashville	New Orleans	11	12
1980 (2-2)				1990 (1-3)				2000 (3-1)			
SITE	OPPONENT	OILERS		SITE	OPPONENT	OILERS		SITE Nashville	OPPONENT	TITANS	
Houston	Tampa Bay New Orleans	7	21	Houston Houston	Detroit	10	34	Nashville	Kansas City	14 30	10 3
Houston Dallas	Dallas	20 13	17 20	Minnesota	N.Y. Giants Minnesota	10 21	13 22	Philadelphia	St. Louis Philadelphia	30 32	34
Houston	Buffalo	24	7	Dallas	Dallas	27	6	Chicago	Chicago	34	28
1981 (1-3)				1991 (2-2)				2001 (3-1)			
SITE	OPPONENT			SITE	OPPONENT			SITE	OPPONENT	TITANS	
Houston	Philadelphia	13	10	San Diego	San Diego	29	31	Nashville	Chicago	27	24
New Orleans	New Orleans	7	27	Houston	Atlanta	7	36	St. Louis	St. Louis	23	10
Tampa Bay	Tampa Bay	17	27	Houston	Dallas	30	20	Nashville	Philadelphia	14	20
Dallas	Dallas	20	28	Memphis, Tenn.	L.A. Rams	16	13	Detroit	Detroit	28	25
1982 (2-2) SITE	OPPONENT	OII EBS	OPP	1992 (4-1) SITE	OPPONENT	OII EDS	OPP	2002 (2-2) SITE	OPPONENT	TITANG	OPP
Houston	New Orleans	22	20	Tokyo, Japan	Dallas	34	23	Nashville	St. Louis	28	26
Houston	N.Y. Jets	16	33	Detroit	Detroit	17	7	Nashville	Oakland	24	14
Houston	Tampa Bay	21	6	Dallas	Dallas	17	16	Minnesota	Minnesota	10	14
Dallas	Dallas	14	20	New Orleans	New Orleans	33	3	Green Bay	Green Bay	20	21
	Danas	1-7	20	Los Angeles	L.A. Raiders	26	30		Orden Bay	20	21
1983 (0-4) SITE	OPPONENT	OILERS	OPP	1993 (1-3)				2003 (4-0) SITE	OPPONENT	TITANS	OPP
Houston	Baltimore	0	15	SITE	OPPONENT	OILERS	OPP	Nashville	Cleveland	10	6
Houston	Tampa Bay	17	23	San Antonio, Texas		28	37	Nashville	Buffalo	37	24
New Orleans	New Orleans	13	20	Houston	Detroit	20	24	Cincinnati	Cincinnati	23	15
Dallas	Dallas	31	34	San Antonio, Texas	Dallas	23	20	Green Bay	Green Bay	27	3
4004 (4.2)				Houston	Seattle	10	20	2004 (2.4)	·		
1984 (1-3) SITE	OPPONENT	OILERS	ODD	1994 (2-3)				2004 (3-1) SITE	OPPONENT	TITANS	ODD
Tampa Bay	Tampa Bay	17	30	SITE	OPPONENT	OILERS	OPP	Nashville	Cleveland	24	3
Houston	N.Y. Jets	36	17	Kansas City	Kansas City	17	24	Buffalo	Buffalo	16	15
Houston	New Orleans	19	31	San Antonio, Texas	,	31	3	Dallas	Dallas	17	20
Dallas	Dallas	24	31	Mexico City, Mexico	•	6	0	Nashville	Green Bay	27	7
Dallas	Dallas	24	31	San Antonio, Texas		16	18	INASIIVIIIC	Green bay	21	,
1985 (1-4)				Houston	L.A. Raiders	23	24	2005 (1-3)			
SITE	OPPONENT	OII FRS	OPP	rioustori	L.A. Raiders	20	27	SITE	OPPONENT	TITANS	OPP
Canton, Ohio	N.Y. Giants	20	21	1995 (0-3)				Nashville	Tampa Bay (C		17
Los Angeles	L.A. Rams	3	7	SITE	OPPONENT	OILERS	OPP	Atlanta	Atlanta	24	21
New Orleans	New Orleans	23	20	Houston	Arizona	13	16	San Francisco	San Francisco		16
Houston	Kansas City	19	24	Knoxville, Tenn.	Washington (16	Nashville	Green Bay	17	21
Dallas	Dallas	10	20	Houston	San Diego	canceled			,		
				San Antonio, Texas	s Dallas	0	10	2006 (1-3)			
1986 (4-0)				4000 (0.0)				SITE	OPPONENT	TITANS	
SITE	OPPONENT			1996 (2-2)				Nashville	New Orleans	16	19
Los Angeles	L.A. Rams	17	14	SITE	OPPONENT			Denver	Denver	10	35
Houston	Buffalo	23	20	Jackson, Miss.	N.Y. Jets	31	13	Nashville	Atlanta	6	20
Houston	New Orleans	24	13	Houston	Indianapolis	16	12	Green Bay	Green Bay	35	21
Dallas	Dallas	17	14	Houston Orlando, Fla.	Detroit Dallas	23 19	34 24	2007 (3-1)			
1987 (2-2)				ŕ				SITE	OPPONENT	TITANS	OPP
SITE	OPPONENT	OILERS	OPP	1997 (0-4)				Nashville	Washington	6	14
Houston	Kansas City	20	32	SITE	OPPONENT	OILERS	OPP	New England	New England	27	24
New Orleans	New Orleans	16	13	Memphis, Tenn.	New Orleans	12	21	Buffalo	Buffalo	28	17
Indianapolis	Indianapolis	6	17	Nashville	Washington	12	18	Nashville	Green Bay	30	14
Dallas	Dallas	18	13	Nashville Dallas	San Diego Dallas	7 10	21 34	2008 (3-1)			
1988 (4-0)				Dallas	Dallas	10	54	SITE	OPPONENT	TITANS	OPP
SITE	OPPONENT	OILERS	OPP	1998 (3-1)				Nashville	St. Louis	34	13
Houston	Buffalo	13	9	SITE	OPPONENT	OILERS	OPP	Nashville	Oakland	17	16
Memphis, Tenn.	New England		14	Atlanta	Atlanta	31	16	Atlanta	Atlanta	3	17
Los Angeles	L.A. Rams	20	17	Nashville	Washington	24	27	Green Bay	Green Bay	23	21
Dallas	Dallas	54	10	New Orleans	New Orleans	26	24	J. 55 Day	5.55.1 Day	_0	
-				Nashville	Denver	16	13				
						*	-				
				I				1			

PRESEASON RESULTS

2009 (3-2)			
SITE	OPPONENT	TITANS	OPP
Canton, Ohio	Buffalo	21	18
Nashville	Tampa Bay	27	20
Dallas	Dallas	10	30
Cleveland	Cleveland	17	23
Nashville	Green Bay	27	13
2010 (2-2)			
SITE	OPPONENT	TITANS	OPP
Seattle	Seattle	18	20
Nashville	Arizona	24	10
Carolina	Carolina	7	15
Nashville	New Orleans	27	24
2011 (3-1)			
SITE	OPPONENT	TITANS	OPP
Nashville	Minnesota	14	13
St. Louis	St. Louis	16	17
Nashville	Chicago	14	13
New Orleans	New Orleans	32	9
2012 (3-1)			
SITE	OPPONENT	TITANS	OPP
Seattle	Seattle	17	27
Tampa Bay	Tampa Bay	30	7
Nashville	Arizona	32	27
Nashville	New Orleans	10	6

2013 (1-3) SITE	OPPONENT	TITANS	OPP
Nashville		21	22
	Washington Cincinnati		
Cincinnati		19	27
Nashville	Atlanta	27	16
Minnesota	Minnesota	23	24
2014 (2-2)			
SITE	OPPONENT	TITANS	OPP
Nashville	Green Bay	20	16
New Orleans	New Orleans	24	31
Atlanta	Atlanta	24	17
Nashville	Minnesota	3	19
2045 (2.2)			
7015 (7-7)			
2015 (2-2) SITE	OPPONENT	TITANS	OPP
SITE Atlanta	OPPONENT Atlanta	TITANS	OPP 31
SITE Atlanta			
SITE Atlanta Nashville	Atlanta St. Louis	24 27	31 14
SITE Atlanta Nashville Kansas City	Atlanta St. Louis Kansas City	24 27 10	31 14 34
SITE Atlanta Nashville	Atlanta St. Louis	24 27	31 14
SITE Atlanta Nashville Kansas City Nashville	Atlanta St. Louis Kansas City	24 27 10	31 14 34
SITE Atlanta Nashville Kansas City Nashville 2016 (3-1)	Atlanta St. Louis Kansas City Minnesota	24 27 10 24	31 14 34 17
SITE Atlanta Nashville Kansas City Nashville 2016 (3-1) SITE	Atlanta St. Louis Kansas City Minnesota	24 27 10 24 TITANS	31 14 34 17
SITE Atlanta Nashville Kansas City Nashville 2016 (3-1) SITE Nashville	Atlanta St. Louis Kansas City Minnesota OPPONENT San Diego	24 27 10 24 TITANS 27	31 14 34 17 OPP
SITE Atlanta Nashville Kansas City Nashville 2016 (3-1) SITE Nashville Nashville	Atlanta St. Louis Kansas City Minnesota OPPONENT San Diego Carolina	24 27 10 24 TITANS 27 16	31 14 34 17 OPP 10 26
SITE Atlanta Nashville Kansas City Nashville 2016 (3-1) SITE Nashville Nashville Oakland	Atlanta St. Louis Kansas City Minnesota OPPONENT San Diego Carolina Oakland	24 27 10 24 TITANS 27 16 27	31 14 34 17 OPP 10 26 14
SITE Atlanta Nashville Kansas City Nashville 2016 (3-1) SITE Nashville Nashville	Atlanta St. Louis Kansas City Minnesota OPPONENT San Diego Carolina	24 27 10 24 TITANS 27 16	31 14 34 17 OPP 10 26

2017 (1-3)							
SITE	OPPONENT	TITANS	OPP				
East Rutherford	N.Y. Jets	3	7				
Nashville	Carolina	34	27				
Nashville	Chicago	7	19				
Kansas City	Kansas City	6	30				
2018 (0-4)							
SITE	OPPONENT	TITANS	OPP				
Green Bay	Green Bay	17	31				
Nashville	Tampa Bay	14	30				
Pittsburgh	Pittsburgh	6	16				
Nashville	Minnesota	3	13				
2019 (2-2)							
SITE	OPPONENT	TITANS	OPP				
Philadelphia	Philadelphia	27	10				
Nashville	New England	17	22				
Nashville	Pittsburgh	6	18				
Chicago	Chicago	19	15				
2020 (0-0)							
SITE	OPPONENT	TITANS	OPP				
No Preseason because of COVID-19 pandemic							



TITANS VS. THE NFL

All-time regular season and playoff records versus 31 current NFL opponents

	FIRST	REGI	JLAR SEA	ASON	PO	STSEAS	ON	(COMBINE	D		
OPPONENT	MEETING	HOME	AWAY	TOTAL	HOME	AWAY	TOTAL	HOME	AWAY	TOTAL	STREAK	LAST TIME
Arizona Cardinals	1970	2-4-0	2-3-0	4-7-0	0-0	0-0	0-0	2-4-0	2-3-0	4-7-0	L2	12/10/17 at Ari, L 7-12
Atlanta Falcons	1972	5-2-0	3-5-0	8-7-0	0-0	0-0	0-0	5-2-0	3-5-0	8-7-0	W1	9/29/19 at Atl, W 24-10
Baltimore Ravens	1996	6-5-0	5-5-0	11-10-0	0-3	2-0	2-2	6-8-0	7-5-0	13-13-0	L1	1/10/21 at Ten, L 13-20
Buffalo Bills	1960	14-8-0	14-9-0	28-17-0	1-0	0-2	1-2	15-8-0	14-11-0	29-19-0	W1	10/13/20 at Ten, W 42-16
Carolina Panthers	1996	1-2-0	2-1-0	3-3-0	0-0	0-0	0-0	1-2-0	2-1-0	3-3-0	L2	11/3/19 at Car, L 20-30
Chicago Bears	1973	3-4-0	4-2-0	7-6-0	0-0	0-0	0-0	3-4-0	4-2-0	7-6-0	W2	11/8/20 at Ten, W 24-17
Cincinnati Bengals	1968	23-13-1	17-21-0	40-34-1	0-0	0-1	0-1	23-13-1	17-22-0	40-35-1	L1	11/1/20 at Cin, L 20-31
Cleveland Browns	1970	14-20-0	17-16-0	31-36-0	0-0	1-0	1-0	14-20-0	17-16-0	31-36-0	L1	12/6/20 at Ten, L 35-41
Dallas Cowboys	1970	2-5-0	5-3-0	7-8-0	0-0	0-0	0-0	2-5-0	5-3-0	7-8-0	W1	11/5/18 at Dal, W 28-14
Denver Broncos	1960	15-6-0	8-10-1	23-16-1	1-0	0-2	1-2	16-6-0	8-12-1	24-18-1	W1	9/14/20 at Den, W 16-14
Detroit Lions	1971	6-2-0	4-1-0	10-3-0	0-0	0-0	0-0	6-2-0	4-1-0	10-3-0	W6	12/20/20 at Ten, W 46-25
Green Bay Packers	1972	3-3-0	4-3-0	7-6-0	0-0	0-0	0-0	3-3-0	4-3-0	7-6-0	L1	12/27/20 at GB, L 14-40
Houston Texans	2002	12-7-0	9-10-0	21-17-0	0-0	0-0	0-0	12-7-0	9-10-0	21-17-0	W3	1/3/21 at Hou, W 41-38
Indianapolis Colts	1970	8-16-0	9-19-0	17-35-0	0-0	1-0	1-0	8-16-0	10-19-0	18-35-0	W1	11/29/20 at Ind, W 45-26
Jacksonville Jaguars	1995	17-9-0	14-12-0	31-21-0	0-0	1-0	1-0	17-9-0	15-12-0	32-21-0	W3	12/13/20 at Jax, W 31-10
Kansas City Chiefs	1960	13-10-0	10-17-0	23-27-0	0-2	1-1	1-3	13-12-0	11-18-0	24-30-0	L1	1/19/20 at KC, L 24-35
Las Vegas Raiders	1960	15-14-0	6-12-0	21-26-0	0-0	0-4	0-4	15-14-0	6-16-0	21-30-0	W1	12/8/19 at Oak, W 42-21
Los Angeles Chargers	1960	12-9-0	3-18-1	15-27-1	1-0	2-1	3-1	13-9-0	5-19-1	18-28-1	W1	10/20/19 at Ten, W 23-20
Los Angeles Rams	1973	3-4-0	2-3-0	5-7-0	0-0	0-0	0-1*	3-4-0	2-3-0	5-8-0*	L1	12/24/17 at Ten, L 23-27
Miami Dolphins	1966	8-8-0	8-13-0	16-21-0	0-0	1-0	1-0	8-8-0	9-13-0	17-21-0	L2	9/9/18 at Mia, L 20-27
Minnesota Vikings	1974	3-2-0	2-7-0	5-9-0	0-0	0-0	0-0	3-2-0	2-7-0	5-9-0	W1	9/27/20 at Min, W 31-30
New England Patriots	1960	11-7-0	5-16-1	16-23-1	0-0	2-2	2-2	11-7-0	7-18-1	18-25-1	W2	1/4/20 at NE, W 20-13
New Orleans Saints	1971	2-4-1	6-2-0	8-6-1	0-0	0-0	0-0	2-4-1	6-2-0	8-6-1	L1	12/22/19 at TEN, L 28-38
New York Giants	1973	3-3-0	3-3-0	6-6-0	0-0	0-0	0-0	3-3-0	3-3-0	6-6-0	W1	12/16/18 at NY, W 17-0
New York Jets	1960	18-6-0	6-13-1	24-19-1	1-0	0-0	1-0	19-7-0	6-12-1	25-19-1	W1	12/2/18 at Ten, W 26-22
Philadelphia Eagles	1972	3-3-0	2-4-0	5-7-0	0-0	0-0	0-0	3-3-0	2-4-0	5-7-0	W1	9/30/18 at Ten, W 26-23 OT
Pittsburgh Steelers	1970	19-19-0	12-25-0	31-44-0	1-1	0-2	1-3	20-20-0	12-27-0	32-47-0	L3	10/25/20 at Ten, L 24-27
San Francisco 49ers	1970	2-5-0	3-4-0	5-9-0	0-0	0-0	0-0	2-5-0	3-4-0	5-9-0	L2	12/17/17 at SF, L 23-25
Seattle Seahawks	1977	4-3-0	2-7-0	6-10-0	1-0	0-0	1-0	5-3-0	2-7-0	7-10-0	W1	9/24/17 at Ten, W 33-27
Tampa Bay Buccaneers	1976	8-0-0	2-2-0	10-2-0	0-0	0-0	0-0	8-0-0	2-2-0	10-2-0	W3	10/27/19 at Ten, W 27-23
Washington Football Team	1971	4-2-0	3-4-0	7-6-0	0-0	0-0	0-0	3-2-0	3-4-0	6-6-0	W1	12/22/18 at Ten, W 25-16

^{*} Series vs. Los Angeles includes Super Bowl XXXIV loss in Atlanta, Ga.

Notes: The Cardinals were previously the Phoenix Cardinals (1988-93), St. Louis Cardinals (1960-87) and Chicago Cardinals (1920-59). The Bears were previously the Decatur Staleys (1920) and Chicago Staleys (1921). The Browns did not play from 1996-98 and rejoined league as expansion team in 1999. The Colts were previously the Baltimore Colts (1953-83). The Chiefs were previously the Dallas Texans (1960-62). The Patriots were previously the Boston Patriots (1960-70). The Jets were previously the New York Titans (1960-62). The Raiders were previously the Oakland Raiders (1960-81 and 1995-2019) and the Los Angeles Raiders (1982-94). The Rams were previously the Cleveland Rams (1937-42, 1944-45) and the St. Louis Rams (1995-2015).

[^] Game played in London, U.K.

TEAM-BY-TEAM RESULTS

Oilers/Titans Home Stadium Dates

1960-64: Jeppesen Stadium, Houston 1965-67: Rice Stadium, Houston 1968-96: Astrodome, Houston 1997: Liberty Bowl, Memphis

1998: Vanderbilt Stadium, Nashville

1999-Present: Nissan Stadium, Nashville

Abbreviations

AFL Champ - AFL Championship game AFL Div - AFL Divisional playoff game WC - first round playoff game (Wild Card) Div - Divisional playoff game

Champ - AFC Championship game

SB - Super Bowl XXXIV



vs. ARIZONA CARDINALS

Regular Season: 4-7 (Home 2-4, Away 2-3) • Playoffs: 0-0

Date	Site	W/L	Score
11-1-70	St.L	L	0-44
10-20-74	Hou	L	27-31
10-7-79	Hou	L	17-24
10-27-85	St.L	W	20-10
11-20-88	Hou	W	38-20
12-4-94	Hou	L	12-30
10-26-97	Ariz	W	41-14
10-23-05	Ariz	L	10-20

Date	Site	W/L	Score	
11-29-09	Tenn	W	20-17	
12-15-13	Tenn	L	34-37 OT	
12-10-17	Ariz	L	7-12	

Points: Titans 226, Cardinals 259 Longest Win Streak: 2 (1985-88) Longest Losing Streak: 3 (1970-79)

At Nissan Stadium: 1-1 At Univ. of Phoenix Stadium: 0-1

<u> </u>
~

vs. ATLANTA FALCONS

Regular Season: 8-7 (Home 5-2, Away 3-5) • Playoffs: 0-0

Date	Site	W/L	Score	Date	Site	W/L	Score
12-3-72	Atl	L	10-20	9-9-90	Atl	L	27-47
11-28-76	Hou	W	20-14	12-5-93	Hou	W	33-17
9-3-78	Atl	L	14-20	10-13-96	Atl	W	23-13
11-29-81	Hou	L	27-31	12-19-99	Tenn	W	30-17
9-23-84	Atl	L	10-42	11-23-03	Atl	W	38-31
10-25-87	Hou	W	37-33	10-7-07	Tenn	W	20-13

W/L Score 11-20-11 Atl 17-23 L 10-25-15 Ten 7-10 9-29-19 Atl W 24-10

Points: Titans 337, Falcons 341 Longest Win Streak: 5 (1993-2007) Longest Losing Streak: 3 (1978-84) At Nissan Stadium: 2-1

At Georgia Dome: 2-1 At Mercedes-Benz Stadium: 1-0



vs. BALTIMORE RAVENS

Regular Season: 11-10 (Home 6-5, Away 5-5) • Playoffs: 2-3 (Home 0-3, Away 2-0)

Date	Site	W/L	Score	Date	Site	W/L	Score
9-15-96	Hou	W	29-13	11-12-00	Tenn	L	23-24
12-22-96	Balt	W	24-21 OT	1-7-01	Tenn	L	10-24 (Div)
9-21-97	Tenn	L	10-36	10-7-01	Balt	L	7-26
12-14-97	Balt	L	19-21	11-12-01	Tenn	L	10-16
10-11-98	Balt	W	12-8	11-24-02	Balt	L	12-13
12-6-98	Tenn	W	16-14	1-3-04	Balt	W	20-17 (WC)
10-10-99	Tenn	W	14-11	9-18-05	Tenn	W	25-10
12-5-99	Balt	L	14-41	11-12-06	Tenn	L	26-27
10-22-00	Balt	W	14-6	10-05-08	Balt	W	13-10

Date	Site	W/L	Score
1-10-09	Tenn	L	10-13 (Div)
9-18-11	Tenn	W	26-13
11-9-14	Balt	L	7-21
11-5-17	Tenn	W	23-20
10-14-18	Tenn	L	0-21
1-11-20	Balt	W	28-12 (Div)
11-22-20	Balt	W	30-24 OT
1-10-21	Tenn	L	13-20 (WC)

Points: Titans 435, Ravens 482 Longest Win Streak: 3 (1998-99) Longest Losing Streak: 5 (2000-02) At Nissan Stadium: 4-7 At M&T Bank Stadium: 6-4 Series Sweeps: Titans (1996, 98); Ravens (1997, 2001)



vs. BUFFALO BILLS

Regular Season: 28-16 (Home 14-8, Away 14-8) • Playoffs: 1-2 (Home 1-0, Away 0-2)

Date	Site	W/L	Score	Date	Site	W/L	Score	Date	Site	W/L	Score
10-30-60	Buff	L	24-25	10-29-67	Hou	W	10-3	11-26-90	Hou	W	27-24
12-11-60	Hou	W	31-23	10-27-68	Buff	W	30-7	12-27-92	Hou	W	27-3
10-8-61	Hou	L	12-22	12-7-68	Hou	W	35-6	1-3-93	Buff	L	38-41 C
10-29-61	Buff	W	28-16	9-21-69	Buff	W	17-3	10-11-93	Buff	L	7-35
9-9-62	Buff	W	28-23	10-5-69	Hou	W	28-14	9-18-94	Hou	L	7-15
10-7-62	Hou	W	17-14	12-12-71	Buff	W	20-14	12-24-95	Buff	W	28-17
9-28-63	Buff	W	31-20	11-10-74	Buff	W	21-9	11-23-97	Tenn	W	31-14
10-20-63	Hou	W	28-14	9-19-76	Buff	W	13-3	1-8-00	Tenn	W	22-16 (
10-11-64	Hou	L	17-48	10-15-78	Hou	W	17-10	9-3-00	Buff	L	13-16
11-1-64	Buff	L	10-24	9-25-83	Buff	L	13-30	12-14-03	Tenn	W	28-26
10-31-65	Buff	W	19-17	11-10-85	Buff	L	0-20	12-24-06	Buff	W	30-29
12-5-65	Hou	L	18-29	12-21-86	Hou	W	16-7	11-15-09	Tenn	W	41-17
9-25-66	Buff	L	20-27	9-20-87	Buff	L	30-34	12-4-11	Buff	W	23-17
11-20-66	Hou	L	20-42	1-1-89	Buff	L	10-17 (Div)	10-21-12	Buff	W	35-34
9-17-67	Buff	W	20-3	9-24-89	Hou	L	41-47 OT	10-11-15	Tenn	L	13-14
							· ·				

11-26-90	Hou	W	27-24
12-27-92	Hou	W	27-3
1-3-93	Buff	L	38-41 OT (WC)
10-11-93	Buff	L	7-35
9-18-94	Hou	L	7-15
12-24-95	Buff	W	28-17
11-23-97	Tenn	W	31-14
1-8-00	Tenn	W	22-16 (WC)
9-3-00	Buff	L	13-16
12-14-03	Tenn	W	28-26
12-24-06	Buff	W	30-29
11-15-09	Tenn	W	41-17
12-4-11	Buff	W	23-17
10-21-12	Buff	W	35-34
	Duli	v v	00 0 1

10-6-19 Tenn L 7-14 10-13-20 Tenn W 42-16 Points: Titans 1.042. Bills 918 Longest Win Streak: 10 (1967-78)

Site W/L

Buff L

Date 10-7-18 Score

12-13

2015-19) At Nissan Stadium: 4-1 overall (1-0

Longest Losing Streak: 3 (last

post)

At Ralph Wilson Stadium: 6-7 overall (0-2 postseason)

At New Era Field: 0-1 overall Series Sweeps: Titans (1962, 63, 67, 68, 69); Bills (1964, 66)



vs. CAROLINA PANTHERS

Regular Season: 3-3 (Home 1-2, Away 2-1) • Playoffs: 0-0

Date	Site	W/L	Score
11-24-96	Hou	L	6-31
10-19-03	Car	W	37-17
11-4-07	Tenn	W	20-7
11-13-11	Car	W	30-3
11-15-15	Tenn	L	10-27

Date	Site	W/L	Score	
11-3-19	Car	L	20-30	

Total Points: Titans 123, Panthers 115

Longest Win Streak: 3 (2003-11) Longest Losing Streak: 2 (2015-19) At Nissan Stadium: 1-1 At Bank of America Stadium: 2-1



vs. CHICAGO BEARS

Regular Season: 7-6 (Home 3-4, Away 4-2) • Playoffs: 0-0

Date	Site	W/L	Score	
10-28-73	Chi	L	14-35	
11-6-77	Hou	W	47-0	
11-16-80	Chi	W	10-6	
10-12-86	Hou	L	7-20	
10-15-89	Chi	W	33-28	

Date	Site	W/L	Score
12-7-92	Hou	W	24-7
10-22-95	Chi	L	32-35
10-25-98	Tenn	L	20-23
11-14-04	Tenn	L	17-19 OT
11-9-08	Chi	W	21-14

Date	Site	W/L	Score
11-4-12	Tenn	L	20-51
11-27-16	Chi	W	27-21
11-8-20	Tenn	W	24-17

Total Points: Titans 296, Bears 266 Longest Win Streak: 2 (last 1989-92) Longest Losing Streak: 3 (1995-04) At Nissan Stadium: 1-2

At Nissan Stadium: 1-2 At Soldier Field: 4-2



vs. CINCINNATI BENGALS Regular Season: 40-34-1 (Home 23-13-1, Away 17-21) • Playoffs: 0-1 (Home 0-0, Away 0-1)

Date	Site	W/L	Score	Date	Site	W/L	Score	Date	Site	W/L	Score	Date	Site	W/L	Score
11-3-68	Cin	W	27-17	9-28-80	Cin	W	13-10	1-6-91	Cin	L	14-41 (WC)	1-6-02	Tenn		21-23
11-9-69	Hou	T	31-31	10-26-80		W	23-3	9-8-91	Cin	W	30-7	10-27-02	Cin	W	30-24
10-4-70	Cin	W	20-13	10-4-81	Hou	W	17-10	10-27-91	Hou	W	35-3	10-31-04	Tenn		27-20
12-13-70		L	20-30	11-1-81	Cin	L	21-34	10-11-92	Cin	W	38-24	10-16-05	Tenn	L	23-31
10-31-71	Hou	W	10-6	9-12-82	Cin	L	6-27	10-25-92	Hou	W	26-10	11-25-07	Cin	L	6-35
11-21-71	Cin	L	13-28	1-2-83	Hou	L	27-35	10-24-93	Hou	W	28-12	9-14-08	Cin	W	24-7
10-29-72	Cin	L	7-30	11-6-83	Hou	L	14-55	11-14-93	Cin	W	38-3	11-6-11	Ten	L	17-24
12-17-72	Hou	L	17-61	11-20-83	Cin	L	10-38	9-25-94	Hou	W	20-13	9-21-14	Cin	L	7-33
9-23-73	Cin	L	10-24	10-7-84	Cin	L	3-13	11-13-94	Cin	L	31-34	11-12-17	Tenn	W	24-20
12-16-73	Hou	L	24-27	10-28-84	Hou	L	13-31	9-24-95	Cin	W	38-28	11-1-20	Cin	L	20-31
10-27-74	Cin	W	21-34	10-20-85	Hou	W	27-44	11-12-95	Hou	L	25-32				
11-17-74	Hou	W	20-3	12-1-85	Cin	L	27-45	10-6-96	Cin	W	30-27 OT	Total Poi	nts: T	itans 1	1,745, Beng
10-5-75	Hou	L	19-21	10-19-86	Cin	L	28-31	12-15-96	Hou	L	13-21	1,785			
11-30-75	Cin	L	19-23	11-9-86	Hou	W	32-28	10-12-97	Tenn	W	30-7	Longest '	Win S	treak:	: 7 (last 199
10-24-76	Hou	L	7-27	11-1-87	Cin	W	31-29	12-4-97	Cin	L	14-41	Longest	Losin	g Stre	eak: 7 (198
11-14-76	Cin	L	27-31	12-27-87	Hou	W	21-17	9-6-98	Cin	W	23-14	At Nissar	Stad	lium:	4-3 [`]
10-30-77	Cin	L	10-13 OT	10-23-88	Cin	L	21-44	10-18-98	Tenn	W	44-14	At Paul B	rown	Stadi	i um: 4-3
12-18-77	Hou	W	21-16	12-11-88	Hou	W	41-6	9-12-99	Tenn	W	36-35	Series Sv	veeps	: Titar	ns (1974, 79
10-29-78	Cin	L	13-28	11-13-89	Hou	W	26-24	11-14-99	Cin	W	24-14	87, 91, 92	93, 9	98, 99	, 00); Beng
11-26-78	Hou	W	17-10	12-17-89	Cin	L	7-61	10-8-00	Cin	W	23-14	(1972, 73	, 75, 7	6, 82,	83, 84)
9-23-79	Cin	W	30-27 OT	10-14-90	Hou	W	48-17	12-10-00	Tenn	W	35-3				
11-18-79	Hou	W	42-21	12-23-90	Cin	L	20-40	11-18-01	Cin	W	20-7				



vs. CLEVELAND BROWNS Regular Season: 31-36 (Home 14-20, Away 17-16) • Playoffs: 1-0 (Home 0-0, Away 1-0)

Date	Site	W/L	Score	Date	Site	W/L	Score	Date	Site	W/L	Score	Date	Site	W/L	Score
11-22-70	Clev	L	14-28	9-15-80	Clev	W	7-16	11-18-90	Clev	W	35-23	12-7-08	Tenn	W	28-9
12-7-70	Hou	L	10-21	11-30-80	Hou	L	14-17	12-9-90	Hou	W	58-14	10-2-11	Clev	W	31-13
9-19-71	Clev	L	0-31	9-13-81	Clev	W	9-3	11-17-91	Hou	W	28-24	10-5-14	Tenn	L	28-29
11-28-71	Hou	L	24-27	12-3-81	Hou	W	17-13	12-15-91	Clev	W	17-14	9-20-15	Clev	L	14-28
10-22-72	Hou	L	17-23	12-26-82	Hou	L	14-20	11-8-92	Hou	L	14-24	10-16-16	Tenn	W	28-26
11-5-72	Clev	L	0-20	10-30-83	Clev	L	19-25 OT	12-20-92	Clev	W	17-14	10-22-17	Clev	W	12-9
10-21-73	Clev	L	13-42	12-11-83	Hou	W	27-34	11-21-93	Clev	W	27-20	9-8-19	Clev	W	43-13
11-11-73	Hou	L	13-23	11-25-84	Clev	L	10-27	12-12-93	Hou	W	19-17	12-6-20	Tenn	L	35-41
9-22-74	Clev	L	7-20	12-16-84	Hou	L	20-27	10-13-94	Hou	L	8-11				
12-15-74	Hou	W	24-28	10-13-85	Hou	L	6-21	11-27-94	Clev	L	10-34				
10-12-75	Clev	W	10-40	12-15-85	Clev	L	21-28	9-17-95	Hou	L	7-14	Total Poi	nts: Ti	tans ′	1,368, Browns
12-21-75	Hou	W	10-21	9-14-86	Hou	L	20-23	11-5-95	Clev	W	37-10	1,364			
11-7-76	Hou	L	7-21	11-30-86	Clev	L	10-13 OT	9-19-99	Tenn	W	26-9	Longest	Win S	treak	: 6 (1995-01)
12-5-76	Clev	L	10-13	10-11-87	Clev	W	15-10	11-28-99	Clev	W	33-21	Longest	Losin	g Stre	ak: 9 (1970-74)
10-16-77	Hou	L	23-24	11-22-87	Hou	L	7-40	11-19-00	Tenn	W	24-10	At Nissaı	ո Stad	ium:	4-4
12-11-77	Clev	W	15-19	11-7-88	Hou	W	24-17	12-17-00	Clev	W	24-0	At FirstE	nergy	Stadi	ium: 6-2
10-1-78	Clev	W	13-16	12-18-88	Clev	L	23-28	12-2-01	Clev	W	31-15	Series Sv	veeps	: Titar	ns (1975, 78, 81,
11-5-78	Hou	W	10-14	12-24-88	Clev	W	24-23 (WC)	12-30-01	Tenn	L	38-41	90, 91, 93	3, 99, 0	00); Bi	rowns (1970, 71,
9-30-79	Hou	W	31-10	10-29-89	Clev	L	17-28	9-22-02	Tenn	L	28-31 OT	72, 73, 76	6, 84, 8	35, 86	, 89, 94)
12-2-79	Clev	L	7-14	12-23-89	Hou	L	20-24	11-6-05	Clev	L	14-20				



vs. DALLAS COWBOYS

Regular Season: 7-8 (Home 2-5, Away 5-3) • Playoffs: 0-0

Date	Site	W/L	Score	Date	Site	W/L	Score	
12-20-70	Dal	L	10-52	11-27-97	Dal	W	27-14	
11-24-74	Hou	L	0-10	12-25-00	Tenn	W	31-0	
11-22-79	Dal	W	30-24	9-15-02	Dal	L	13-21	
12-13-82	Hou	L	7-37	10-1-06	Tenn	L	14-45	
9-29-85	Hou	L	10-17	10-10-10	Dal	W	34-27	
11-24-88	Dal	W	25-17	9-14-14	Tenn	L	10-26	
11-10-91	Hou	W	26-23 OT	11-5-18	Dal	W	28-14	
9-11-94	Dal	- 1	17-20					

Total Points: Titans 282, Cowboys 347 Longest Win Streak: 2 (last 1997-00)

Longest Losing Streak: 2 (last 1997-C

At Nissan Stadium: 1-1 At AT&T Stadium: 2-0



vs. DENVER BRONCOS

Regular Season: 23-16-1 (Home 15-6, Away 8-10-1) • Playoffs: 1-2 (Home 1-0, Away 0-2)

~~	~~											
Date	Site	W/L	Score	Date	Site	W/L	Score	Date	Site	W/L	Score	Date Site W/L Score
11-6-60	Den	W	45-25	10-1-67	Hou	W	10-6	10-6-85	Den	L	20-31	9-14-20 Den W 16-14
11-20-60	Hou	W	20-10	11-12-67	Den	W	20-18	10-4-87	Den	W	40-10	
11-5-61	Den	W	55-13	11-17-68	Hou	W	38-17	1-10-88	Den	L	10-34 (Div)	Total Points: Titans 1,056, Broncos
11-26-61	Hou	W	45-14	10-26-69	Hou	W	24-21	10-6-91	Hou	W	42-14	947
10-21-62	Den	L	10-20	11-16-69	Den	Τ	20-20	1-4-92	Den	L	24-26 (Div)	Longest Win Streak: 5 (1962-65)
12-2-62	Hou	W	34-17	11-29-70	Hou	W	31-21	10-18-92	Den	L	21-27	Longest Losing Streak: 3 (1972-74,
9-14-63	Hou	W	14-20	9-17-72	Den	L	17-30	11-26-95	Hou	W	42-33	2004-10)
10-13-63	Den	W	33-24	10-14-73	Hou	L	20-48	12-25-04	Tenn	L	16-37	At Nissan Stadium: 2-2
9-27-64	Den	W	38-17	12-8-74	Den	L	14-38	11-19-07	Den	L	20-34	At Empower Field at Mile High: 1-3
12-20-64	Hou	W	34-15	10-10-76	Hou	W	17-3	10-3-10	Tenn	L	20-26	Series Sweeps: Titans (1960, 61, 63,
10-17-65	Den	L	17-28	12-4-77	Hou	L	14-24	9-25-11	Tenn	W	17-14	64, 67, 68); Broncos (1965)
11-14-65	Hou	L	21-31	12-23-79	Hou	W	13-7 (WC)	12-8-13	Den	L	28-51	
9-3-66	Hou	W	45-7	11-2-80	Den	W	20-16	12-11-16	Ten	W	13-10	
10-2-66	Den	L	38-40	10-9-83	Hou	L	14-26	10-13-19	Den	L	0-16	

vs. DETROIT LIONS

Regular Season: 10-3 (Home 6-2, Away 4-1) • Playoffs: 0-0

Date	Site	W/L	Score	Date	Site	W/L	Score
10-17-71	Hou	L	7-31	12-10-95	Hou	L	17-24
10-26-75	Hou	W	24-8	10-21-01	Det	W	27-24
11-13-83	Hou	W	27-17	1-2-05	Tenn	W	24-19
10-5-86	Det	L	13-24	11-27-08	Det	W	47-10
11-5-89	Hou	W	35-31	9-23-12	Tenn	W	44-41 OT
11-26-92	Det	W	24-21	9-18-16	Det	W	16-15

Site W/L Score 12-20-20 Ten W 46-25

Total Points: Titans 351, Lions 290 Longest Win Streak: 6 (2001-20) Longest Losing Streak: 1 (last 1995) At Nissan Stadium: 3-0

At Ford Field: 2-0



vs. GREEN BAY PACKERS

Regular Season: 7-6 (Home 3-3, Away 4-3) • Playoffs: 0-0

Date	Site	VV/L	Score
11-19-72	Hou	L	10-23
9-25-77	GB	W	16-10
12-14-80	GB	W	22-3
9-4-83	Hou	L	38-41 OT
9-7-86	GB	W	31-3
12-13-92	Hou	L	14-16

Site W/L Score Date 12-20-98 GB 22-30 1 12-16-01 Tenn W 26-20 10-11-04 GB W 48-27 11-02-08 Tenn W 19-16 OT 12-23-12 GB L 7-55 11-13-16 Tenn W 47-25

Site W/L Score 12-27-20 GB 1 14-40

Total Points: Titans 314, Packers

309

Longest Win Streak: 3 (last 2001-08) Longest Losing Streak: 2 (1992-98)

At Nissan Stadium: 3-0 At Lambeau Field: 4-3



vs. HOUSTON TEXANS

Regular Season: 21-17 (Home 12-7, Away 9-10) • Playoffs: 0-0

Date	Site	W/L	Score	Date	Site	W/L	Score	Da	ate	Site	W/L	Score
11-10-02	Tenn	W	17-10	12-14-08	Hou	L	12-13	11	-1-15	Hou	L	6-20
12-29-02	Hou	W	13-3	9-20-09	Tenn	L	31-34	12	2-27-15	Tenn	L	6-34
10-12-03	Tenn	W	38-17	11-23-09	Hou	W	20-17	10)-2-16	Hou	L	20-27
12-21-03	Hou	W	27-24	11-28-10	Hou	L	0-20	1-1	1-17	Tenn	W	24-17
10-17-04	Tenn	L	10-20	12-19-10	Tenn	W	31-17	10)-1-17	Hou	L	14-57
11-28-04	Hou	L	21-31	10-23-11	Tenn	L	7-41	12	2-3-17	Tenn	W	24-13
10-9-05	Hou	W	34-20	1-1-12	Hou	W	23-22	9-	16-18	Tenn	W	20-17
12-11-05	Tenn	W	13-10	9-30-12	Hou	L	14-38	11	-26-18	Hou	L	17-34
10-29-06	Tenn	W	28-22	12-2-12	Tenn	L	10-24	12	2-15-19	Tenn	L	21-24
12-10-06	Hou	W	26-20 OT	9-15-13	Hou	L	24-30 OT	12	2-29-19	Hou	W	35-14
10-21-07	Hou	W	38-36	12-29-13	Tenn	W	16-10	10	-18-20	Tenn	W	42-36 OT
12-2-07	Tenn	W	28-20	10-26-14	Tenn	L	16-30	1-3	3-21	Hou	W	41-38
9-21-08	Tenn	W	31-12	11-30-14	Hou	L	21-45					



vs. INDIANAPOLIS COLTS

Regular Season: 17-35 (Home 8-16, Away 9-19) • Playoffs: 1-0 (Home 0-0, Away 1-0)

Date	Site	VV/L	Score
10-11-70	Hou	L	20-24
11-4-73	Balt	W	31-27
11-1-76	Balt	L	14-38
10-14-79	Balt	W	28-16
9-21-80	Hou	W	21-16
12-18-83	Balt	L	10-20
9-9-84	Hou	L	21-35
12-22-85	Ind	L	16-34
11-23-86	Hou	W	31-17
11-29-87	Ind	L	27-51
9-4-88	Ind	W	17-14 OT
9-23-90	Hou	W	24-10
9-13-92	Ind	W	20-10
9-4-94	Ind	L	21-45
1-16-00	Ind	W	19-16 (Div)
11-3-02	Ind	W	23-15
12-8-02	Tenn	W	27-17
9-14-03	Ind	L	7-33

10//1

Site W/L Score Date 12-7-03 Tenn L 27-29 9-19-04 Tenn L 17-31 12-5-04 24-51 Ind 10-2-05 Tenn L 10-31 12-4-05 Ind 3-35 10-8-06 Ind 13-14 12-3-06 Tenn W 20-17 9-16-07 Tenn 20-22 12-30-07 **\/\/** 16-10 Ind 10-27-08 W 31-21 Tenn 12-28-08 0 - 23Ind 10-11-09 Tenn 9-31 12-06-09 Ind 17-27 12-9-10 Tenn L 28-30 1-2-11 Ind 20-23 10-30-11 Tenn W 27-10 12-18-11 Ind 13-27 10-28-12 Tenn L 13-19 OT

Site W/L Score Date 12-9-12 Ind 23-27 L 11-14-13 Tenn L 27 - 3012-1-13 14-22 Ind L 17-41 9-28-14 Ind L 12-28-14 Tenn L 10-27 9-27-15 Tenn L 33-35 1-3-16 Ind 24-30 10-23-16 Tenn L 26-34 11-20-16 Ind 17-24 10-16-17 Tenn W 36-22 11-26-17 Ind W 20-16 11-18-18 Ind L 10-38 12-30-18 Tenn L 17-33 9-15-19 Tenn L 17 - 1912-1-19 Ind W 31-17 11-12-20 Tenn 17-34 L 11-29-20 Ind W 45-26

Total Points: Titans 1,069, Colts 1,464

Longest Win Streak: 3 (last 1999-02) Longest Losing Streak: 11 (2011-16)

At Nissan Stadium: 5-14 At RCA Dome: 5-8 At Lucas Oil Stadium: 3-10 Series Sweeps: Titans (2002, 17); Colts (2003, 04, 05, 09, 10, 12, 13,

14, 15, 16, 18)



vs. JACKSONVILLE JAGUARS Regular Season: 31-21 (Home 17-9, Away 14-12) • Playoffs: 1-0 (Home 0-0, Away 1-0)

Date	Site	W/L	Score	Date	Site	W/L	Score	Date	Site	W/L	Score	Date	Site	W/L	Score
9-3-95	Jax	W	10-3	10-28-03	Jax	W	30-17	12-24-11	Tenn	W	23-17	9-20-20	Tenn	W	33-30
10-1-95	Hou	L	17-16	11-16-03	Tenn	W	10-3	11-25-12	Jax	L	19-24	12-13-20	Jax	W	31-10
9-8-96	Jax	W	34-27	9-26-04	Tenn	L	15-12	12-30-12	Tenn	W	38-20				
12-8-96	Hou	L	17-23	11-21-04	Jax	W	18-15	11-10-13	Tenn	L	27-29	Total Poi	nts: Tit	ans 1	,141, Jaguars
11-2-97	Tenn	L	24-30	11-20-05	Tenn	L	28-31	12-22-13	Jax	W	20-16	997			
11-16-97	Jax	L	9-17	1-1-06	Jax	L	13-40	10-12-14	Tenn	W	16-14	Longest	Win St	reak:	5 (last 2001-03)
9-27-98	Tenn	L	22-27	11-5-06	Jax	L	7-37	12-18-14	Jax	L	13-21	Longest	Losing	Stre	ak: 4 (1996-98)
12-13-98	Jax	W	16-13	12-17-06	Tenn	W	24-17	11-19-15	Jax	L	13-19	At Nissa	n Stadi	ium:	17-5
9-26-99	Jax	W	20-19	9-9-07	Jax	W	13-10	12-6-15	Tenn	W	42-39	At TIAA I	Bank F	ield:	15-12
12-26-99	Tenn	W	41-14	11-11-07	Tenn	L	13-28	10-27-16	Tenn	W	36-22	Series S	weeps:	Titar	ıs (1999, 02, 08,
1-23-00	Jax	W	33-14 (Champ)	9-7-08	Tenn	W	17-10	12-24-16	Jax	L	17-38	17, 18, 20)); Jagu	uars (1997, 05)
10-16-00	Tenn	W	27-13	11-16-08	Jax	W	24-14	9-17-17	Jax	W	37-16				
11-26-00	Jax	L	13-16	10-4-09	Jax	L	17-37	12-31-17	Tenn	W	15-10				
9-23-01	Jax	L	6-13	11-1-09	Tenn	W	30-13	9-23-18	Jax	W	9-6				
11-4-01	Tenn	W	28-24	10-18-10	Jax	W	30-3	12-6-18	Tenn	W	30-9				
10-13-02	Tenn	W	23-14	12-5-10	Tenn	L	6-17	9-19-19	Jax	L	7-20				
12-22-02	Jax	W	28-10	9-11-11	Jax	L	14-16	11-24-19	Tenn	W	42-20				



vs. KANSAS CITY CHIEFS Regular Season

Regular Season: 23-27 (Home 13-10, Away 10-17) • Playoffs: 1-3 (Home 0-2, Away 1-1)

Date	Site	W/L	Score	Date	Site	W/L	Score	Date	Site	W/L	Score	Date	Site	W/L	Score
10-16-60	Hou	W	20-10	10-22-67	KC	W	24-19	11-03-85	Hou	W	23-20	12-26-10	KC	L	14-34
12-04-60	Dal	L	0-24	9-09-68	Hou	L	21-26	9-21-86	KC	L	13-27	10-6-13	Tenn	L	17-26
10-01-61	Dal	L	21-26	11-28-68	KC	L	10-24	10-09-88	Hou	W	7-6	9-7-14	KC	W	26-10
10-22-61	Hou	W	38-7	10-12-69	KC	L	0-24	11-26-89	KC	L	0-34	12-18-16	KC	W	19-17
10-28-62	Hou	L	7-31	11-08-70	KC	L	9-24	12-16-90	KC	W	27-10	1-6-18	KC	W	22-21 (WC)
11-04-62	Dal	W	14-6	9-26-71	Hou	L	16-20	9-16-91	Hou	W	17-7	11-10-19	Tenn	W	35-32
12-23-62	Hou	L	17-20 (AFL	11-18-73	KC	L	14-38	9-20-92	Hou	W	23-20	1-19-20	KC	L	24-35 (Champ)
			Champ)	9-29-74	Hou	L	7-17	9-12-93	Hou	W	30-0				
10-06-63	KC	L	7-28	11-02-75	KC	W	17-13	1-16-94	Hou	L	20-28 (Div)	Total Poi	nts: Ti	tans 1	,002, Chiefs
10-27-63	Hou	W	28-7	11-27-77	Hou	W	34-20	12-18-94	KC	L	9-31	1,185			
10-04-64	KC	L	7-28	9-10-78	KC	W	20-17	11-19-95	KC	L	13-20	Longest	Win S	treak:	4 (last 2014-19)
11-22-64	Hou	L	19-28	9-16-79	Hou	W	20-6	9-01-96	Hou	L	19-20	Longest	Losin	g Stre	ak: 7 (1968-74)
10-24-65	Hou	W	38-36	10-12-80	KC	L	20-21	9-10-00	Ten	W	17-14	At Nissa	n Stad	ium:	2-2
11-28-65	KC	L	21-52	11-15-81	KC	L	10-23	12-13-04	Ten	L	38-49	At Arrow	head :	Stadiu	ım: 9-9
10-30-66	KC	L	23-48	10-23-83	Hou	L	10-13	12-16-07	KC	W	26-17				
9-09-67	Hou	L	20-25	11-11-84	KC	W	17-16	10-19-08	KC	W	34-10				



vs. LAS VEGAS RAIDERS

Regular Season: 21-26 (Home 15-14, Away 6-12) • Playoffs: 0-4 (Home 0-0, Away 0-4)

()	/														
Date	Site	W/L	Score	Date	Site	W/L	Score	Date	Site	W/L	Score	Date	Site	W/L	Score
9-11-60	Oak	W	37-22	9-29-68	Hou	L	15-24	11-19-89	Hou	W	23-7	12-8-19	Oak	W	42-21
9-25-60	Hou	L	13-14	9-14-69	Oak	L	17-21	9-1-91	Hou	W	47-17				
9-9-61	Hou	W	55-0	12-21-69	Oak	L	7-56 (AFL Div)	10-30-94	LA	L	14-17	Total Po	ints: Tit	ans 1	,153, Raiders
12-17-61	Oak	W	47-16	11-14-71	Oak	L	21-41	8-31-97	Tenn	W	24-21 OT	1,221			
11-11-62	Oak	W	28-20	10-9-72	Hou	L	0-34	12-9-99	Tenn	W	21-14	Longest	Win St	reak:	4 (1961-62)
12-9-62	Hou	W	32-17	12-2-73	Hou	L	6-17	12-22-01	Oak	W	13-10	Longest	Losing	Strea	ak: 9 (1966-73)
9-7-63	Hou	L	13-24	12-14-75	Hou	W	27-26	9-29-02	Oak	L	25-52	At Nissa	n Stadi	um: 4	l-4
12-22-63	Oak	L	49-52	9-26-76	Hou	L	13-14	1-19-03	Oak	L	24-41 (Champ)	At Oakla	nd Alar	meda	Coliseum:
9-19-64	Hou	W	42-28	11-13-77	Oak	L	29-34	9-7-03	Tenn	W	25-20	3-11			
11-15-64	Oak	L	10-20	10-8-78	Oak	L	17-21	12-19-04	Oak	L	35-40	At Allegi	ant Sta	dium	: 0-0
9-26-65	Oak	L	17-21	11-11-79	Hou	W	31-17	10-30-05	Tenn	L	25-34	Series S	weeps:	Titan	s (1961,62);
11-7-65	Hou	L	21-33	12-28-80	Oak	L	7-27 (WC)	10-28-07	Tenn	W	13-9	Raiders (1963, 6	55)	
9-10-66	Hou	W	31-0	11-8-81	Hou	W	17-16	9-12-10	Tenn	W	38-13				
11-6-66	Oak	L	23-38	9-11-83	LA	L	6-20	11-24-13	Oak	W	23-19				
12-10-67	Hou	L	7-19	9-2-84	Hou	L	14-24	11-29-15	Tenn	L	21-24				
12-31-67	Oak	L	7-40 (AFL	10-26-86	Hou	L	17-28	9-25-16	Tenn	L	10-17				
			Champ)	9-11-88	Hou	W	38-35	9-10-17	Tenn	L	16-26				



vs. LOS ANGELES CHARGERS Regular Season: 15-27-1 (Home 12-9, Away 3-18-1) • Playoffs: 3-1 (Home 1-0, Away 2-1)

Date	Site	W/L	Score	Date	Site	W/L	Score	Date	Site	W/L	Score	Total Points: Titans 1,001, Chargers
9-18-60	Hou	W	38-28	9-24-67	SD	L	3-13	9-30-90	SD	W	17-7	1,158
11-13-60	LA	L	21-24	12-16-67	Hou	W	17-24	9-27-92	Hou	W	27-0	Longest Win Streak: 4 (1961-62,
1-1-61	Hou	W	24-16 (AFL	9-21-68	SD	L	14-30	9-19-93	SD	L	17-18	1987-92)
			Champ)	11-27-69	Hou	L	17-21	9-13-98	Tenn	L	7-13	Longest Losing Streak: 9 (1993-
9-24-61	SD	L	24-34	10-25-70	SD	Τ	31-31	10-3-04	SD	L	17-38	2012)
12-3-61	Hou	W	33-13	12-19-71	Hou	W	49-33	9-17-06	SD	L	7-40	At Nissan Stadium: 2-2
12-24-61	SD	W	10-3 (AFL	11-26-72	SD	L	20-34	12-9-07	Tenn	L	17-23 OT	At Qualcomm Stadium: 3-13-1
			Champ)	9-15-74	Hou	W	21-14	1-6-08	SD	L	6-17 (WC)	At StubHub Center: 0-0
9-23-62	SD	W	42-17	9-28-75	Hou	W	33-17	12-25-09	Tenn	L	17-42	At SoFi Stadium: 0-0
11-25-62	Hou	W	33-27	10-17-76	SD	L	27-30	10-31-10	SD	L	25-33	*At Wembley Stadium: 0-1
12-1-63	SD	L	0-27	12-17-78	Hou	L	24-45	9-16-12	SD	L	10-38	Series Sweeps: Titans (1962); Char-
12-15-63	Hou	L	14-20	12-29-79	SD	W	17-14 (Div)	9-22-13	Tenn	W	20-17	gers (1963, 64, 65)
9-12-64	SD	L	21-27	9-16-84	SD	L	14-31	11-6-16	SD	L	35-43	
10-25-64	Hou	L	17-20	11-24-85	Hou	W	37-35	10-21-18	LA*	L	19-20	
10-3-65	SD	L	14-31	12-7-86	SD	L	0-27	10-20-19	Tenn	W	23-20	
12-12-65	Hou	L	26-37	12-6-87	Hou	W	33-18					
12-4-66	Hou	L	22-28	9-17-89	SD	W	34-27					



vs. LOS ANGELES RAMS

Regular Season: 5-7 (Home 3-4, Away 2-3) • Playoffs: 0-1 (Neutral Site 0-1)

Date	Site	W/L	Score	Date	Site	W/L	Score	Total Points: Titans 286, Rams 279
10-7-73	Hou	L	26-31	9-26-93	Hou	L	28-13	Longest Win Streak: 2 (2009-13)
9-24-78	Hou	L	6-10	10-31-99	Tenn	W	24-21	Longest Losing Streak: 2 (last
9-6-81	LA	W	27-20	1-30-00	Atl	L	16-23 (SB 34)	2000-05)
12-9-84	LA	L	16-27	9-25-05	St.L	L	27-31	At Nissan Stadium: 2-1
9-13-87	Hou	W	20-16	12-13-09	Tenn	W	47-7	At Edward Jones Dome: 1-1
11-4-90	LA	L	13-17	11-3-13	StL	W	28-21	At L.A. Memorial Coliseum: 0-0
9-26-93	Hou	L	28-13	12-24-17	Tenn	L	27-23	At SoFi Stadium: 0-0



vs. MIAMI DOLPHINS Regular Season: 16-21 (Home 8-8, Away 8-13) • Playoffs: 1-0 (Home 0-0, Away 1-0)

Date	Site	W/L	Score	Date	Site	W/L	Score	Date	Site	W/L	Score	Date	Site	W/L	Score
10-23-66	Hou	L	13-20	11-20-78	Hou	W	35-30	9-7-97	Mia	L	13-16 OT	10-8-17	Mia	L	10-16
12-18-66	Mia	L	28-29	12-24-78	Mia	W	17-9 (WC)	11-7-99	Mia	L	0-17	9-9-18	Mia	L	20-27
12-3-67	Hou	W	17-14	11-5-79	Mia	W	9-6	9-9-01	Tenn	L	23-31				
12-23-67	Mia	W	41-10	9-20-81	Hou	L	10-16	11-9-03	Tenn	W	31-7	Total Po	ints: Ti	tans 7	12, Dolphins
9-14-68	Mia	W	24-10	12-4-83	Hou	L	17-24	9-11-04	Mia	W	17-7	719			
10-6-68	Hou	L	7-24	10-14-84	Mia	L	10-28	12-24-05	Mia	L	10-24	Longest	Win S	treak:	3 (1967-68,
9-28-69	Hou	W	22-10	9-8-85	Hou	W	26-23	9-24-06	Mia	L	10-13	78-79)			
11-23-69	Mia	W	32-7	11-2-86	Mia	L	7-28	12-20-09	Tenn	W	27-24 OT	Longest	Losing	g Stre	ak: 5 (1992-01)
9-27-70	Hou	L	10-20	10-1-89	Hou	W	39-7	11-14-10	Mia	L	17-29	At Nissa	n Stad	ium: 2	2-2
9-24-72	Mia	L	13-34	10-20-91	Mia	W	17-13	11-11-12	Mia	W	37-3	At Hard	Rock S	Stadiu	m : 4-8
11-16-75	Hou	W	20-19	11-22-92	Mia	L	16-19	10-18-15	Tenn	L	10-38	Series S	weeps	: Titar	ıs (1967, 69);
10-2-77	Mia	L	7-27	11-17-96	Hou	L	20-23	10-9-16	Mia	W	30-17	Dolphins	(1966)		



vs. MINNESOTA VIKINGS

Regular Season: 5-9 (Home 3-2, Away 2-7) • Playoffs: 0-0

Date	Site	W/L	Score	Date	Site	W/L	Score	Date	Site	W/L	Score	Total Points: Titans 219, Vikings 350
10-13-74	Min	L	10-51	10-8-95	Min	L	17-23	9-11-16	Ten	L	16-25	Longest Win Streak: 1 (last 2020)
12-21-80	Hou	W	20-16	12-26-98	Tenn	L	16-26	9-27-20	Min	W	31-30	Longest Losing Streak: 4 (1995-04)
10-16-83	Min	L	14-34	12-9-01	Min	L	24-42					At Nissan Stadium: 1-0
12-14-86	Hou	W	23-10	10-24-04	Min	L	3-20					At Metrodome: 1-6
9-10-89	Min	L	7-38	9-28-08	Tenn	W	30-17					At U.S. Bank Stadium: 1-0
11-15-92	Min	W	17-13	10-7-12	Min	L	7-30					



vs. NEW ENGLAND PATRIOTS Regular Season: 16-23-1 (Home 11-7, Away 5-16-1) • Playoffs: 2-2 (Home 0-0, Away 2-2)

Date	Site	W/L	Score	Date	Site	W/L	Score	Date	Site	W/L	Score	Date	Site W	/L S	core
11-25-60	NE	W	24-10	11-5-67	NE	L	7-18	10-18-87	Hou	L	7-21	11-11-18	Tenn V	V 34	4-10
12-18-60	Hou	W	37-21	11-26-67	Hou	W	27-6	9-25-88	Hou	W	31-6	1-4-20	NE V	V 20	0-13 (WC)
10-13-61	NE	Τ	31-31	10-13-68	NE	W	16-0	10-8-89	NE	L	13-23				
11-12-61	Hou	W	27-15	12-15-68	Hou	W	45-17	9-22-91	NE	L	20-24	Total Poi	i nts: Titan	ns 891	, Patriots
9-16-62	NE	L	21-34	11-2-69	NE	L	0-24	10-17-93	NE	W	28-14	1,082			
11-18-62	Hou	W	21-17	12-14-69	Hou	W	23-27	9-20-98	NE	L	16-27	Longest	Win Stre	ak: 4	(1975-80)
11-1-63	NE	L	3-45	11-7-71	NE	L	20-28	12-16-02	Tenn	W	24-7	Longest	Losing S	treak	: 6 (2003-15)
12-8-63	Hou	L	28-46	11-25-73	Hou	L	0-32	10-5-03	NE	L	30-38	At Nissa	n Stadiur	n: 2-2	2
11-6-64	NE	L	24-25	9-21-75	NE	W	7-0	1-10-04	NE	L	14-17 (Div)	At Gillett	te Stadiur	m : 1-5	5
11-29-64	Hou	L	17-34	11-12-78	NE	W	26-23	12-31-06	Tenn	L	23-40	Series S	weeps: Ti	itans ((1960, 68);
9-19-65	Hou	W	10-31	12-31-78	NE	w	31-14 (Div)	10-18-09	NE	L	0-59	Patriots (1963, 64,	66)	
12-18-65	NE	L	14-42	11-10-80	Hou	W	38-34	9-9-12	Tenn	L	13-34				
9-25-66	NE	L	21-27	10-18-81	NE	L	10-38	12-20-15	NE	L	16-33				
11-13-66	Hou	L	14-38	11-28-82	NE	L	21-29	1-13-18	NE	L	14-35 (Div)				



vs. NEW ORLEANS SAINTS

Regular Season: 8-6-1 (Home 2-4-1, Away 6-2) • Playoffs: 0-0

Date	Site	W/L	Score
10-3-71	Hou	Т	13-13
10-3-76	NO	W	31-26
12-10-78	NO	W	17-12
11-22-81	Hou	L	24-27
9-30-84	Hou	L	10-27
12-13-87	NO	L	10-24

Date	Site	VV/L	Score
10-21-90	Hou	W	23-10
9-5-93	NO	L	21-33
11-10-96	NO	W	31-14
10-17-99	NO	W	24-21
9-21-03	Tenn	W	27-12
9-24-07	NO	W	31-14

C:4- \A//I

Date	Site	W/L	Score
12-11-11	Tenn	L	17-22
11-8-15	NO	W	34-28 OT
12-22-19	Tenn	L	28-38

Total Points: Titans 341, Saints 321 Longest Win Streak: 4 (1996-07) Longest Losing Streak: 3 (1981-87) At Nissan Stadium: 1-2

At Superdome: 6-2



vs. NEW YORK GIANTS

Regular Season: 6-6 (Home 3-3, Away 6-3) • Playoffs: 0-0

Date	Site	W/L	Score
9-16-73	NY	L	14-34
12-5-82	NY	L	14-17
12-8-85	Hou	L	14-35
12-21-91	NY	L	20-24
11-21-94	Hou	L	10-13

Site W/L Score

ore
-6
-14
-29 OT
-21
-10

Date	Site	VV/L	Score	
12-7-14	Tenn	L	7-36	
12-16-18	NY	W	17-0	

Total Points: Titans 219, Giants 239 Longest Win Streak: 5 (1997-10) Longest Losing Streak: 5 (1973-94)

At Nissan Stadium: 2-1 At Giants Stadium: 1-2 At MetLife Stadium: 2-0



vs. NEW YORK JETS

Regular Season: 23-19-1 (Home 17-6, Away 6-13-1) • Playoffs: 1-0 (Home 1-0, Away 0-0)

10-9-60	Hou	W	27-21	
10-23-60	NY	W	42-28	
11-19-61	Hou	W	49-13	
12-10-61	NY	W	48-21	
10-14-62	Hou	W	56-17	
12-15-62	NY	W	44-10	
9-22-63	NY	L	17-24	
11-10-63	Hou	W	31-27	
10-17-64	NY	L	21-24	
12-13-64	Hou	W	33-17	
9-12-65	Hou	W	27-21	
11-21-65	NY	L	14-41	
9-18-66	NY	L	13-52	
10-16-66	Hou	W	24-0	

Date	Site	W/L	Score
10-15-67	NY	Т	28-28
10-20-68	Hou	L	14-20
11-10-68	NY	L	7-26
10-20-69	NY	L	17-26
12-6-69	Hou	L	26-34
10-1-72	Hou	W	26-20
11-3-74	NY	W	27-22
9-18-77	Hou	W	20-0
10-28-79	Hou	W	27-24
11-23-80	NY	L	28-31 OT
9-27-81	NY	L	17-33
11-18-84	Hou	W	31-20
9-18-88	NY	L	3-45
10-28-90	Hou	L	12-17

Date	Site	W/L	Score
10-13-91	NY	W	23-20
12-29-91	Hou	W	17-10 (WC)
1-2-94	Hou	W	24-0
12-24-94	Hou	W	24-10
12-17-95	Hou	W	23-6
12-1-96	NY	W	35-10
11-22-98	Tenn	L	3-24
12-1-03	NY	L	17-24
9-10-06	Tenn	L	16-23
12-23-07	Tenn	W	10-6
11-23-08	Tenn	L	13-34
9-27-09	NY	L	17-24
12-17-12	Tenn	W	14-10
10-6-13	Tenn	W	38-13

 Date
 Site
 W/L
 Score

 12-14-14
 Tenn
 L
 11-16

 12-13-15
 NYJ
 L
 8-30

 12-2-18
 Tenn
 W
 26-22

Total Points: Titans 1,048, Jets 944 Longest Win Streak: 6 (last 1991-96) Longest Losing Streak: 4 (1968-69)

At Nissan Stadium: 4-3 At Giants Stadium: 2-3 At MetLife Stadium: 0-1 Series Sweeps: Titans (1960, 61,

62); Jets (1968, 69)



vs. PHILADELPHIA EAGLES

Regular Season: 5-7 (Home 3-3, Away 2-4) • Playoffs: 0-0

Site	W/L	Score
Hou	L	17-18
Hou	L	20-26
Phil	L	14-35
Phil	L	23-32
Hou	L	6-13
	Hou Hou Phil Phil	Hou L Phil L Phil L

Date	Site	W/L	Score	
10-24-94	Phil	L	6-21	
12-3-00	Phil	W	15-13	
9-8-02	Tenn	W	27-24	
11-19-06	Phil	W	31-13	
10-24-10	Tenn	W	37-19	

Date	Site	W/L	Score	
11-23-14	Phil	L	24-43	
9-30-18	Ten	W	26-23	

Total Points: Titans 246, Eagles 280 Longest Win Streak: 4 (2000-10) Longest Losing Streak: 6 (1972-94) At Nissan Stadium: 3-0

At Nissan Stadium: 3-0 At Lincoln Financial Field: 1-1



Date

vs. PITTSBURGH STEELERS

EELERS Regular Season: 31-44 (Home 19-19, Away 12-25) • Playoffs: 1-3 (Home 1-1, Away 0-2)

Date	0.00	**/-	000.0
9-20-70	Pitt	W	19-7
10-18-70	Hou	L	3-7
10-24-71	Pitt	L	16-23
12-5-71	Hou	W	29-3
10-15-72	Pitt	L	7-24
12-10-72	Hou	L	3-9
9-30-73	Hou	L	7-36
12-9-73	Pitt	L	7-33
10-6-74	Hou	L	7-13
12-1-74	Pitt	W	13-10
11-9-75	Pitt	L	17-24
11-24-75	Hou	L	9-32
11-21-76	Pitt	L	16-32
12-11-76	Hou	L	0-21
10-9-77	Hou	W	27-10
10-23-77	Pitt	L	10-27
10-23-78	Pitt	W	24-17
12-3-78	Hou	L	3-13
1-7-79	Pitt	L	5-34 (Champ)
9-9-79	Pitt	L	7-38
12-10-79	Hou	W	20-17
1-6-80	Pitt	L	13-27 (Champ)
9-7-80	Pitt	L	17-31

Site W/L Score

<u> </u>	0.00	**/-	000.0
12-4-80	Hou	W	6-0
10-26-81	Pitt	L	13-26
12-20-81	Hou	W	21-20
11-21-82	Hou	L	10-24
9-18-83	Hou	L	28-40
10-2-83	Pitt	L	10-17
11-4-84	Pitt	L	7-35
12-2-84	Hou	W	23-20 OT
9-22-85	Pitt	L	0-20
11-17-85	Hou	L	7-30
9-28-86	Hou	L	16-22 OT
11-16-86	Pitt	L	10-21
11-15-87	Pitt	W	23-3
12-20-87	Hou	W	24-16
10-16-88	Pitt	W	34-14
12-4-88	Hou	L	34-37
10-22-89	Hou	W	27-0
12-3-89	Pitt	W	23-16
12-31-89	Hou	L	26-23 OT (WC)
9-16-90	Pitt	L	9-20
12-30-90	Hou	W	34-14
11-24-91	Pitt	L	14-26
12-8-91	Hou	W	31-6
			1

Site W/L Score

Date	Site	W/L	Score
9-6-92	Hou	L	24-29
11-1-92	Pitt	L	20-21
11-28-93	Hou	W	23-3
12-19-93	Pitt	W	26-17
10-3-94	Pitt	L	14-30
11-6-94	Hou	L	9-12 OT
9-10-95	Hou	L	17-34
12-3-95	Pitt	L	7-21
9-29-96	Pitt	L	16-30
10-20-96	Hou	W	23-13
9-28-97	Pitt	L	24-37
12-21-97	Tenn	W	16-6
11-1-98	Pitt	W	41-31
11-15-98	Tenn	W	23-14
11-21-99	Tenn	W	16-10
1-2-00	Pitt	W	47-36
9-24-00	Pitt	W	23-20
11-5-00	Tenn	W	9-7
10-29-01	Pitt	L	7-34
11-25-01	Tenn	L	24-34
11-17-02	Tenn	W	31-23
1-11-03	Tenn	W	34-31 OT (Div)
9-28-03	Pitt	W	30-13

Site	W/L	Score
Pitt	L	7-34
Tenn	W	31-14
Pitt	L	10-13 OT
Tenn	L	11-19
Pitt	L	17-38
Tenn	W	26-23
Pit	W	16-9
Tenn	L	24-27
Pit	L	17-40
Tenn	L	24-27
	Tenn Pitt Tenn Pitt Tenn Pit Tenn Pit	Pitt L Tenn W Pitt L Tenn L Pitt L Tenn W Pit W Tenn L Pit L

Total Points: Titans 1,393, Steelers

Longest Win Streak: 7 (1997-00) Longest Losing Streak: 5 (last 1994-96)

At Nissan Stadium: 6-4 At Heinz Field: 2-5

Series Sweeps: Titans (1987, 89, 93, 98, 99, 00); Steelers (1972, 73, 75, 76, 83, 85, 86, 92, 94, 95, 01)



vs. SAN FRANCISCO 49ERS

Regular Season: 5-9 (Home 2-5, Away 3-4) • Playoffs: 0-0

Date	Site	W/L	Score	Date	Site	W/L	Score	Date	Site	W/L	Score	Total Points: Titans 283, 49ers 321
11-15-70	Hou	L	20-30	10-7-90	Hou	L	21-24	10-20-13	Tenn	L	17-31	Longest Win Streak: 2 (1975-78,
12-7-75	SF	W	27-13	12-25-93	SF	W	10-7	12-17-17	SF	L	23-25	2005-09)
9-17-78	Hou	W	20-19	10-27-96	Hou	L	9-10					Longest Losing Streak: 4 (1981-90)
12-13-81	SF	L	6-28	10-3-99	SF	L	22-24					At Nissan Stadium: 1-1
10-21-84	Hou	L	21-34	11-27-05	Tenn	W	33-22					At Candlestick Park: 3-3
11-8-87	SF	L	20-27	11-8-09	SF	W	34-27					At Levi's Stadium: 0-1

vs. SEATTLE SEAHAWKS

Regular Season: 6-10 (Home 4-3, Away 2-7) • Playoffs: 1-0 (Home 1-0, Away 0-0)

Date	Site	W/L	Score	Date	Site	W/L	Score	Date	Site	W/L	Score	Total Points: Titans 330, Seahawks
11-20-77	Sea	W	22-10	11-13-88	Sea	L	24-27	11-29-98	Sea	L	18-20	345
10-21-79	Sea	L	14-34	12-2-90	Sea	L	10-13 OT	12-18-05	Tenn	L	24-28	Longest Win Streak: 3 (1981-87)
10-5-80	Hou	L	7-26	11-7-93	Hou	W	24-14	1-3-10	Sea	W	17-13	Longest Losing Streak: 5 (1994-05)
10-11-81	Hou	W	35-17	12-11-94	Hou	L	14-16	10-13-13	Sea	L	13-20	At Nissan Stadium: 1-1
9-19-82	Hou	W	23-21	11-3-96	Sea	L	16-23	9-24-17	Tenn	W	33-27	At CenturyLink Field: 1-1
1-3-88	Hou	W	23-20 OT (WC)	10-5-97	Sea	L	13-16					

vs. TAMPA BAY BUCCANEERS

Regular Season: 10-2 (Home 8-0, Away 2-2) • Playoffs: 0-0

Date	Site	W/L	Score	Date	Site	W/L	Score	Total Points: Titans 300, Buccanners
9-12-76	Hou	W	20-0	10-14-01	Tenn	W	31-28 OT	201
10-19-80	Hou	W	20-14	12-28-03	Tenn	W	33-13	Longest Win Streak: 5 (1989-03)
11-27-83	TB	L	24-33	10-14-07	TB	L	10-13	Longest Losing Streak: 1 (1983,
12-10-89	Hou	W	20-17	11-27-11	Tenn	W	23-17	2007)
10-29-95	Hou	W	19-7	9-13-15	TB	W	42-14	At Nissan Stadium: 4-0
11-8-98	TB	W	31-22	10-27-19	Tenn	W	27-23	At Raymond James Stadium: 2-1

vs. WASHINGTON FOOTBALL TEAM

Regular Season: 7-6 (Home 4-2, Away 3-4) • Playoffs: 0-0

2 - <u>r</u>	the state of the s		
Date Site W/L Score	Date Site W/L Score	Date Site W/L Score	At Nissan Stadium: 1-2
10-10-71 Wash L 13-22	10-19-97 Tenn W 28-14	12-22-18 Tenn W 25-16	At Fedex Field: 2-1
10-19-75 Hou W 13-10	10-30-00 Wash W 27-21		
9-2-79 Wash W 29-27	10-6-02 Tenn L 14-31	Total Points: Titans 258, Washington	
9-15-85 Wash L 16-13	10-15-06 Wash W 25-22	231	
10-30-88 Hou W 41-17	11-21-10 Tenn L 16-19 OT	Longest Win Streak: 2 (last 1997-00)	
11-3-91 Wash L 13-16 OT	10-20-14 Wash L 17-19	Longest Losing Streak: 2 (2010-14)	

тітлис лі	I_TIME	FIDCT.	.DAIIND	DRAFT PICKS

Year	Pick	Player	Pos.	College	Year	Pick	Player	Pos.	College
2021	22	Caleb Farley	CB	Virginia Tech	1994	26	Henry Ford	DE	Arkansas
2020	29	Isaiah Wilson	Т	Georgia	1993	13	Brad Hopkins	Т	Illinois
2019	19	Jeffery Simmons	DT	Mississippi State	1992		(none)		
2018	22	Rashaan Evans	LB	Alabama	1991		(none)		
2017	5	Corey Davis	WR	Western Michigan	1990	15	Lamar Lathon	LB	Houston
	18	Adoree' Jackson	CB	Southern California	1989	23	David Williams	Т	Florida
2016	8	Jack Conklin	Т	Michigan State	1988	22	Lorenzo White	RB	Michigan State
2015	2	Marcus Mariota	QB	Oregon	1987	3	Alonzo Highsmith	RB	Miami (Fla.)
2014	11	Taylor Lewan	Т	Michigan		20	Haywood Jeffires	WR	North Carolina State
2013	10	Chance Warmack	G	Alabama	1986	3	Jim Everett	QB	Purdue
2012	20	Kendall Wright	WR	Baylor	1985	3	Ray Childress	DE	Texas A&M
2011	8	Jake Locker	QB	Washington		11	Richard Johnson	DB	Wisconsin
2010	16	Derrick Morgan	DE	Georgia Tech	1984	2	Dean Steinkuhler	Т	Nebraska
2009	30	Kenny Britt	WR	Rutgers	1983	9	Bruce Matthews	G	Southern California
2008	24	Chris Johnson	RB	East Carolina	1982	8	Mike Munchak	G	Penn State
2007	19	Michael Griffin	DB	Texas	1981		(none)		
2006	3	Vince Young	QB	Texas	1980		(none)		
2005	6	Pacman Jones	CB	West Virginia	1979		(none)		
2004		(none)			1978	1	Earl Campbell	RB	Texas
2003	28	Andre Woolfolk	CB	Oklahoma	1977	11	Morris Towns	Т	Missouri
2002	15	Albert Haynesworth	DT	Tennessee	1976		(none)		
2001		(none)			1975	6	Robert Brazile	LB	Jackson State
2000	30	Keith Bulluck	LB	Syracuse		15	Don Hardeman	RB	Texas A&M-Kingsville
1999	16	Jevon Kearse	DE	Florida	1974		(none)		
1998	16	Kevin Dyson	WR	Utah	1973	1	John Matuszak	DE	Tampa
1997	18	Kenny Holmes	DE	Miami (Fla.)		14	George Amundson	RB	Iowa State
1996	14	Eddie George	RB	Ohio State	1972	6	Greg Sampson	DE	Stanford
1995	3	Steve McNair	QB	Alcorn State	1971	3	Dan Pastorini	QB	Santa Clara



The Titans drafted Jeffery Simmons in the first round of the 2019 NFL Draft.

	TITANS ALL-TIME FIRST-ROUND DRAFT PICKS								
Year	Pick	Player	Pos.	College	Year	Pick	Player	Pos.	College
1970	14	Doug Wilkerson	G	North Carolina Central	1965		Lawrence Elkins	TE	Baylor
1969	15	Ron Pritchard	LB	Arizona State	1964		Scott Appleton	DT	Texas
1968		(none)			1963		Danny Brabham	LB	Arkansas
1967	5	George Webster	LB	Michigan State	1962		Ray Jacobs	DT	Howard Payne
	23	Tom Regner	G	Notre Dame	1961		Mlke Ditka	TE	Pittsburgh
1966		Tommy Nobis	LB	Texas	1960		Billy Cannon	HB	Loiusiana State

ALL-TIME DRAFT SELECTIONS

2021				
Rd.	Pick	Player	Pos.	College
1	22	Caleb Farley	CB	Virginia Tech
2	53	Dillon Radunz	Τ	North Dakota State
3a	85	(Traded to Green Bay)		
3b	92	Monty Rice	ILB	Georgia
3c	100	Elijah Molden	CB	Washington
4a	109	Dez Fitzpatrick	WR	Louisville
4b	126	(Traded to Carolina)		
4c	135	Rashad Weaver	OLB	Pittsburgh
5	166	(Traded to Carolina)		
6a	185	(Traded to L.A. Chargers)		
6b	205	Racey McMath	WR	Louisiana State
6c	215	Brady Breeze	S	Oregon
7a	232	(Traded to Carolina)		
7b	249	(Traded to L.A. Rams)		

Draft Notes

General Manager: Jon Robinson

- 3b, 4c Picks acquired from Green Bay for 3a
- 3c Awarded as a compensatory selection
- 4a Pick acquired from Carolina for 4b, 5 and 7a
- 6a Pick acquired from Jacksonville in 2020 for OLB Kamalei Correa and 7b; traded to L.A. Chargers in 2020 for CB Desmond King II
- 6c Pick acquired from Kansas City in 2020 (see 2020, 7b)
- 7a Pick originally from Atlanta acquired from Miami for T Isaiah Wilson and a seventh-round choice in 2022; traded to Carolina with 4b and 5 for 4a
- 7b Pick and OLB Kamalei Correa traded to Jacksonville in 2020 for 6a

2	n	~	^	
Z	u	Z	u	
_	_	_	_	

Rd.	Pick	Player	Pos.	College
1	29	Isaiah Wilson	Т	Georgia
2	61	Kristian Fulton	CB	Louisiana State
3	93	Darrynton Evans	RB	Appalachian State
4	135	(Traded to Miami)		
5	174	Larrell Murchison	DL	North Carolina State
6	208	(Traded to Green Bay)		
7a	224	Cole McDonald	QB	Hawaii
7b	237	(Traded to Kansas City)		
7c	243	Chris Jackson	DB	Marshall

Draft Notes

General Manager: Jon Robinson

- 4 Pick traded to Miami in 2019 (see 2019, 6a)
- 6 Pick traded to Green Bay in 2019 for OLB Reggie Gilbert
- 7a Pick acquired in a 2019 trade with Cleveland for WR Taywan Taylor
- 7b Pick acquired in a trade with Denver for DT Jurrell Casey and then traded to Kansas City for a sixth-round choice in 2021

Rd.	Pick	Player	Pos.	College
1	19	Jeffery Simmons	DT	Mississippi State
2	51	A.J. Brown	WR	Mississippi
3	82	Nate Davis	OL	Charlotte
4a	116	Amani Hooker	DB	lowa
4b	121	(Traded to N.Y. Jets)		
5a	157	(Traded to N.Y. Jets)		
5b	168	D'Andre Walker	OLB	Georgia
6a	188	David Long	LB	West Virginia
6b	191	(Traded to Baltimore)		
7	233	(Traded to Miami)		

ALL-TIME DRAFT SELECTIONS

Draft Notes

General Manager: Jon Robinson

- 4a, 5b Picks acquired in a trade with N.Y. Jets for 4b and 5a
- 6a Pick and QB Ryan Tannehill acquired in a trade with Miami for a seventh-round pick (233 overall) and a fourth-round pick in 2020
- 6b Pick acquired in a trade with Baltimore for LB Kamalei Correa

2018

Rd.	Pick	Player	Pos.	College
1a	22	Rashaan Evans	LB	Alabama
1b	25	(traded to Baltimore)		
2a	41	Harold Landry	OLB	Boston College
2b	57	(traded to Oakland)		
3	89	(traded to Oakland)		
4	125	(traded to Baltimore)		
5a	152	Dane Cruikshank	DB	Arizona
5b	162	(traded to Baltimore)		
6a	199	Luke Falk	QB	Washington State
6b	215	(acquired from Baltimore	e and trac	led back to Baltimore)
7	243	(traded to Kansas City)		

Draft Notes

General Manager: Jon Robinson

- 1a, 6b Picks acquired in a trade with Baltimore for 1b and 4 (6b later traded back to Baltimore)
- 2a Pick acquired in a trade with Oakland for 2b and 3
- 5a Pick acquired in a trade with Baltimore for 5b and 6b (6b originally traded from Baltimore to Tennessee before being traded back to Baltimore)
- 7 Pick traded to Kansas City in 2017 for defensive lineman David King

2017

Rd.	Pick	Player	Pos.	College
1a	5	Corey Davis	WR	Western Michigan
1b	18	Adoree' Jackson	CB	Southern California
2	52	(traded to Cleveland)		
3a	72	Taywan Taylor	WR	Western Kentucky
3b	83	(traded to New England)		
3с	100	Jonnu Smith	TE	Florida International
4	124	(Traded to New England)		
5a	155	Jayon Brown	LB	UCLA
5b	164	(Traded to Philadelphia)		
6a	200	(Traded to N.Y. Giants)		
6b	203	(Traded to Denver)		
6c	207	(Traded to Cincinnati)		
6d	214	(Traded to Philadelphia)		
6e	217	Corey Levin	OL	Chattanooga
7a	227	Josh Carraway	OLB	Texas Christian
7b	236	Brad Seaton	Т	Villanova
7c	241	Khalfani Muhammad	RB	California

Draft Notes

General Manager: Jon Robinson

- 2 Pick traded to Cleveland during 2016 draft (see 2016, 1b)
- 3a, 6a Picks acquired in a trade with New England for 3b and 4
- 3c Compensatory selection; acquired in a trade with the Los Angeles Rams during the 2016 draft (see 2016, 1a)
- 5a Pick acquired in a trade with Philadelphia for 5b, 6d
- 6b Pick traded to Denver during 2016 draft (see 2016, 5b)
- 6c, 7c Picks acquired in a trade with the N.Y. Giants for 6a
- 6d Pick acquired in a trade with Atlanta in 2015 (see 2016, 6c)
- 6e, 7a Picks acquired in a trade with Cincinnati for 6c

2016

Rd.	Pick	Player	Pos.	College
1a	1	(traded to Los Angeles I	Rams)	_
1b	8	Jack Conklin	Т	Michigan State
1c	15	(traded to Cleveland)		
2a	33	Kevin Dodd	OLB	Clemson
2b	43	Austin Johnson	DL	Penn State
2c	45	Derrick Henry	RB	Alabama
3a	64	Kevin Byard	S	Middle Tennessee State

3b 4a	76 100	(traded to Cleveland) (traded to Philadelphia	a)	
4b	113	(traded to Los Angeles	Rams)	
5a	140	Tajae Sharpe	WR	Massachusetts
5b	157	LeShaun Sims	CB	Southern Utah
6a	176	(traded to Denver)		
6b	177	(traded to Los Angeles	Rams)	
6c	193	Sebastian Tretola	G	Arkansas
7a	222	Aaron Wallace	OLB	UCLA
7b	253	Kalan Reed	CB	Southern Mississippi

Draft Notes

General Manager: Jon Robinson

- 1b, 6a Picks acquired in a trade with Cleveland for 1c, 3b and a 2017 second-round choice
- 1c, 2b, 2c, 3b Picks and 2017 first-round and third-round choices acquired in a trade with the L.A. Rams for 1a, 4b and 6b
- 4b Pick acquired in a trade with Philadelphia for 4a and RB DeMarco Murray
- 5b, 7b Picks acquired in a trade with Denver for 6a and a 2017 sixth-round choice
- 6c Pick and a 2017 sixth-round choice acquired in 2015 from Atlanta for G Andy Levitre.

2015

Rd.	Pick	Player	Pos.	College
1	2	Marcus Mariota	QB	Oregon
2a	33	(traded to New York Giar	ıts)	•
2b	40	Dorial Green-Beckham	WR	Oklahoma
3	66	Jeremiah Poutasi	OL	Utah
4a	100	Angelo Blackson	DE	Auburn
4b	108	Jalston Fowler	FB	Alabama
5	138	David Cobb	RB	Minnesota
6a	177	Deiontrez Mount	OLB	Louisville
6b	208	Andy Gallik	С	Boston College
7a	219	(traded to New England)		
7b	245	Tre McBride	WR	William & Mary

Draft Notes

General Manager: Ruston Webster

- 2b, 4b, 7 Picks acquired from New York Giants for 2a.
- \bullet 6b Pick acquired in 2014 from New England for LB Akeem Ayers and 7a.

2014

Rd.	Pick	Player	Pos.	College
1	11	Taylor Lewan	Т	Michigan
2a	42	(traded to Philadelphia)		
2b	54	Bishop Sankey	RB	Washington
3	77	(traded to San Francisco)		
4a	112	DaQuan Jones	DL	Penn State
4b	122	Marqueston Huff	DB	Wyoming
5	151	Avery Williamson	LB	Kentucky
6a	178	Zach Mettenberger	QB	Louisiana State
6b	186	(traded to Washington)		
7	228	(traded to Washington)		

Draft Notes

General Manager: Ruston Webster

- 2b, 4b Picks acquired in trade with Philadelphia for 2a.
- 3 Pick traded to San Francisco during 2013 draft (see 2013, 2a).
- 6a Pick acquired in trade with Washington for 6b and 7.

Rd.	Pick	Player	Pos.	College
1	10	Chance Warmack	G	Alabama
2a	34	Justin Hunter	WR	Tennessee
2b	40	(traded to San Francisco)	
3a	70	Blidi Wreh-Wilson	CB	Connecticut
3b	97	Zaviar Gooden	LB	Missouri
4	107	Brian Schwenke	С	California
5	142	Lavar Edwards	DE	Louisiana State

ALL-TIME DRAFT SELECTIONS

6a	176	(traded to Minnesota)		
6b	202	Khalid Wooten	CB	Nevada
7a	216	(traded to San Francisco)		
7b	248	Daimion Stafford	S	Nebraska

Draft Notes

General Manager: Ruston Webster

- 2a Pick acquired in trade with San Francisco for 2b, 7a and a third-round pick in 2014.
- 6a Pick traded to Minnesota in 2012 for a seventh-round pick in 2012.
- 3b, 6b, 7b Awarded as compensatory selections

2012

Rd.	Pick	Player	Pos.	College
1	20	Kendall Wright	WR	Baylor
2	52	Zach Brown	LB	North Carolina
3	82	Mike Martin	DT	Michigan
4	115	Coty Sensabaugh	CB	Clemson
5a	145	Taylor Thompson	TE	Southern Methodist
5b	155	(traded to Miami)		
6	190	Markelle Martin	S	Oklahoma State
7a	211	Scott Solomon	DE	Rice
7b	227	(traded to Miami)		

Draft Notes

General Manager: Ruston Webster

- 5a Pick acquired in trade with Miami for 5b and 7b
- \bullet 7a Pick acquired in trade with Minnesota for a sixth-round choice in 2013

2011

Rd.	Pick	Player	Pos.	College
1	8	Jake Locker	QB	Washington
2	39	Akeem Ayers	LB	UCLA
3	77	Jurrell Casey	DT	Southern California
4a	109	Colin McCarthy	LB	Miami (Fla.)
4b	130	Jamie Harper	RB	Clemson
5	142	Karl Klug	DL	lowa
6	175	Byron Stingily	Τ	Louisville
7a	212	Zach Clayton	DT	Auburn
7b	251	Tommie Campbell	DB	California (Pa.)

Draft Notes

General Manager: Mike Reinfeldt

• 4b, 7b - Awarded as compensatory selections

2010

Rd.	Pick	Player	Pos.	College
1	16	Derrick Morgan	DE	Georgia Tech
2	47	(traded to New England)		
3a	77	Damian Williams	WR	Southern California
3b	97	Rennie Curran	LB	Georgia
4a	104	Alterraun Verner	CB	UCLA
4b	111	(traded to Seattle)		
5	148	Robert Johnson	S	Utah
6a	176	Rusty Smith	QB	Florida Atlantic
6b	185	(traded to Seattle)		
6c	207	Myron Rolle	S	Florida State
7a	222	Marc Mariani	WR	Montana
7b	241	David Howard	DT	Brown

Draft Notes

General Manager: Mike Reinfeldt

- 3b, 6c, 7b Awarded as compensatory selections
- 2 Traded to New England in 2009 (see 2009 3a)
- 4a, 6a Picks acquired in trade with Seattle for RB LenDale White, DT Kevin Vickerson, 4b and 6b

2009

Rd.	Pick	Player	Pos.	College	
1	30	Kenny Britt	WR	Rutgers	
2	62	Sen'Derrick Marks	DT	Auburn	

				7
3a	89	Jared Cook	TE	South Carolina
3b	94	Ryan Mouton	CB	Hawaii
4a	130	Gerald McRath	LB	Southern Mississippi
4b	135	Troy Kropog	T/G	Tulane
5a	166	(Traded to Dallas)		
5b	173	Javon Ringer	RB	Michigan State
6a	203	Jason McCourty	CB	Rutgers
6b	206	Dominique Edison	WR	Stephen F. Austin
7a	239	Ryan Durand	G	Syracuse
7b	242	Nick Schommer	S	North Dakota State

Draft Notes

General Manager: Mike Reinfeldt

- 4b, 5b, 6b, 7b Awarded as compensatory selections
- 3a Pick acquired in trade with New England for second round pick in 2010
- 5a Pick traded to Dallas (see 2008 4c)

2008

Rd.	Pick	Player	Pos.	College
1	24	Chris Johnson	RB	East Carolina
2	54	Jason Jones	DL	Eastern Michigan
3	85	Craig Stevens	TE	California
4a	103	William Hayes	DE	Winston-Salem State
4b	124	(Traded to Washington)		
4c	126	Lavelle Hawkins	WR	California
4d	134	Stanford Keglar	LB	Purdue
5	157	(Traded to Washington)		
6	189	(Traded to Seattle)		
7	229	Cary Williams	CB	Washburn

Draft Notes

General Manager: Mike Reinfeldt

- 4d Awarded as compensatory selection
- 4a Pick acquired in trade with Washington for fourth round pick (#124 overall) and fifth round pick (#157 overall).
- 4b Traded to Washington (see 4a)
- 4c Pick acquired in trade with Dallas for Pacman Jones
- 5 Pick traded to Washington (see 4a)
- 6 Pick traded to Seattle for Bryce Fisher

2007

Rd.	Pick	Player	Pos.	College
1	19	Michael Griffin	S	Texas
2	50	Chris Henry	RB	Arizona
3	80	Paul Williams	WR	Fresno State
4a	115	Leroy Harris	G/C	North Carolina State
4b	128	Chris Davis	WR	Florida State
5	152	Antonio Johnson	DT	Mississippi State
6a	188	Joel Filani	WR	Texas Tech
6b	204	Jacob Ford	DE	Central Arkansas
6c	206	Ryan Smith	CB	Florida
7	223	Mike Otto	Т	Purdue

Draft Notes

General Manager: Mike Reinfeldt

- 4b Pick acquired in trade with Baltimore for Steve McNair in 2006.
- 6b Pick acquired in trade with San Diego for Billy Volek in 2006.
- $\,^{\bullet}$ 6c Pick acquired in trade with Indianapolis for seventh round pick (#238 overall) in 2006. That selection was originally obtained from Indianapolis for Rocky Calmus.

Rd.	Pick	Player	Pos.	College
1	3	Vince Young	QB	Texas
2a	39	(Traded to Philadelphia)		
2b	45	LenDale White	RB	Southern California
3	70	(Traded to Buffalo)		
4a	102	Calvin Lowry	S	Penn State
4b	116	Stephen Tulloch	LB	North Carolina State
5a	137	Terna Nande	LB	Miami (Ohio)
5b	169	Jesse Mahelona	DT	Tennessee
6	172	Jonathan Orr	WR	Wisconsin

ALL-TIME DRAFT SELECTIONS

7a 7b	215 238	Cortland Finnegan (Traded to Indianapolis)	СВ	Samford
7c	245	Spencer Toone	LB	Utah
7d	246	Quinton Ganther	RB	Utah

Draft Notes

General Manager: Floyd Reese

- 5b, 7c and 7d awarded as compensatory selections
- 2a Pick traded to Philadelphia (see 2b)
- 2b Pick acquired from Philadelphia along with 2006 fourth round pick (116 overall) for the Titans second round pick (39 overall)
- 3 Pick traded to Buffalo for RB Travis Henry in 2005
- 7b Pick acquired from Indianapolis for LB Rocky Calmus in 2005 and traded back to Indianapolis for sixth round selection in 2007

2005

Rd.	Pick	Player	Pos.	College
1	6	Adam Jones	CB	West Virginia
2a	37	(Traded to Detroit)		•
2b	41	Michael Roos	Т	Eastern Washington
3a	68	Courtney Roby	WR	Indiana
3b	96	Brandon Jones	WR	Oklahoma
4a	108	Vincent Fuller	S	Virginia Tech
4b	113	David Stewart	Т	Mississippi State
4c	136	Roydell Williams	WR	Tulane
5a	142	Damien Nash	RB	Missouri
5b	150	Daniel Loper	Т	Texas Tech
6	179	Bo Scaife	TE	Texas
7	218	Reynaldo Hill	CB	Florida

Draft Notes

General Manager: Floyd Reese

- 3b and 4c awarded as compensatory selections
- 2a Pick traded to Detroit (see 2b)
- 2b Pick acquired from Detroit along with 2005 fourth round pick (113 overall) for the Titans second round pick (37 overall)
- 4b Pick acquired from Detroit (see 2b)
- 5b Pick acquired from Kansas City for DE Carlos Hall

2004

Rd.	Pick	Player	Pos.	College
1	27	(Traded to Houston)		<u>-</u>
2a	40	Ben Troupe	TE	Florida
2b	42	Travis LaBoy	DE	Hawaii
2c	57	Antwan Odom	DE	Alabama
3a	71	Randy Starks	DT	Maryland
3b	92	Rich Gardner	CB	Penn State
4a	103	Bo Schobel	DE	Texas Christian
4b	124	Michael Waddell	CB	North Carolina
5a	138	Jacob Bell	G	Miami (Ohio)
5b	159	(Traded to Houston)		
5c	165	Robert Reynolds	LB	Ohio State
6	191	Troy Fleming	RB	Tennessee
7a	230	Jared Clauss	DT	Iowa
7b	239	Eugene Amano	С	S.E. Missouri State
7c	241	Sean McHugh	TE	Penn State

Draft Notes

General Manager: Floyd Reese

- 5c, 7b, 7c awarded as compensatory selections
- 1 Pick traded to Houston (see 2a)
- 2a Pick acquired from Houston along with 2004 third round pick (71 overall), fourth round pick (103 overall) and fifth round pick (138 overall) for the Titans 2004 first round pick (27 overall) and fifth round pick (159 overall)
- 2b Pick acquired from New York Jets for WR Justin McCariens
- 3a Pick acquired in Houston trade (see 2a)
- 4a Pick acquired in Houston trade (see 2a)
- 5a Pick acquired in Houston trade (see 2a)
- 5b Pick traded to Houston (see 2a)

2003

Rd.	Pick	Player	Pos.	College
1	28	Andre Woolfolk	CB	Oklahoma
2	60	Tyrone Calico	WR	Middle Tennessee State
3	93	Chris Brown	RB	Colorado
4	126	Rien Long	DT	Washington State
5a	154	Donnie Nickey	S	Ohio State
5b	164	(Traded to New England)		
6	201	(Traded to New England)		
7a	225	Todd Williams	Т	Florida State
7b	243	(Traded to New England)		

Draft Notes

General Manager: Floyd Reese

- 5a Pick acquired from New England along with 2003 seventh round pick (225 overall) for the Titans 2003 fifth round pick (164 overall), sixth round pick (201 overall) and seventh round pick (243 overall)
- 5b Pick traded to New England (see 5a)
- 6 Pick traded to New England (see 5a)
- 7a Pick acquired in New England trade (see 5a)
- 7b Pick traded to New England (see 5a)

2002

Rd.	Pick	Player	Pos.	College
1a	14	(Traded to N.Y. Giants)		_
1b	15	Albert Haynesworth	DT	Tennessee
2	45	Tank Williams	S	Stanford
3	77	Rocky Calmus	LB	Oklahoma
4a	110	Mike Echols	CB	Wisconsin
4b	115	Tony Beckham	CB	Wisconsin-Stout
4c	133	Rocky Boiman	LB	Notre Dame
5	151	Jake Schifino	WR	Akron
6	187	Justin Hartwig	G	Kansas
7a	225	Darrell Hill	WR	Northern Illinois
7b	240	Carlos Hall	DE	Arkansas

Draft Notes

General Manager: Floyd Reese

- 4c awarded as compensatory selection
- 1a Pick traded to N.Y. Giants (see 1b)
- 1b Pick acquired from the New York Giants along with 2002 fourth round pick (115 overall) for the Titans 2002 first round pick (14 overall)
- 4b Pick acquired in Giants trade (see 1b)
- 7b Pick acquired from Green Bay for DT Rod Walker

2001

Rd.	Pick	Player	Pos.	College
1	29	(Traded to St. Louis)		-
2	60	Andre Dyson	CB	Utah
3	90	Shad Meier	TE	Kansas State
4	124	Justin McCareins	WR	Northern Illinois
5	159	Eddie Berlin	WR	Northern Iowa
6a	192	Dan Alexander	RB	Nebraska
6b	199	Adam Haayer	Т	Minnesota
7a	229	(Traded to Oakland)		
7b	232	Keith Adams	LB	Clemson

Draft Notes

General Manager: Floyd Reese

- 6b, 7b awarded as compensatory selections
- 1 Pick traded to St. Louis for DE Kevin Carter
- 7a Pick traded to Oakland for C Gennaro DiNapoli

Rd.	Pick	Player	Pos.	College
1	30	Keith Bulluck	LB	Syracuse
3a	68	Erron Kinney	TE	Florida
3b	93	Byron Frisch	DE	Brigham Young
4a	124	Bobby Myers	S	Wisconsin
4b	128	Peter Sirmon	LB	Oregon
5a	135	Aric Morris	S	Michigan State

ALL-TIME DRAFT SELECTIONS

5b	160	Frank Chamberlin	LB	Boston College
6	197	Robaire Smith	DE	Michigan State
7a	213	Mike Green	RB	Houston
7b	237	Wes Shivers	Т	Mississippi State

Draft Notes

General Manager: Floyd Reese

- 4b awarded as compensatory selection
- 7a Pick acquired from Chicago for LB Lemanski Hall

1999

Rd.	Pick	Player	Pos.	College
1	16	Jevon Kearse	DE	Florida
2a	46	(Traded to New England)		
2b	52	John Thornton	DT	West Virginia
3	81	Zach Piller	G	Florida
4a	114	Brad Ware	S	Auburn
4b	117	Donald Mitchell	CB	Southern Methodist
5	151	Kevin Daft	QB	California-Davis
6	186	Darran Hall	WR	Colorado State
7	222	Phil Glover	LB	Utah

Draft Notes

General Manager: Floyd Reese

- 2a Pick traded to New England (see 2b)
- 2b Pick acquired from New England along with 1999 fourth round pick (117 overall) for Titans 1999 second round pick (46 overall)
- 4b Pick acquired in New England trade (see 2b)

1998

Rd.	Pick	Player	Pos.	College
1	16	Kevin Dyson	WR	Utah
2	46	Samari Rolle	CB	Florida State
3	77	Dainon Sidney	CB	Alabama-Birmingham
4	107	Joe Salave'a	DT	Arizona
5	139	Benji Olson	G	Washington
6	168	Lee Wiggins	DB	South Carolina
7a	205	Jimmy Sprotte	LB	Arizona
7b	229	Kevin Long	С	Florida State

Draft Notes

General Manager: Floyd Reese

• 7b – awarded as a compensatory selection

1997

Rd.	Pick	Player	Pos.	College
1a	13	(Traded to Kansas City)		<u>-</u>
1b	18	Kenny Holmes	DE	Miami (Fla.)
2	46	Joey Kent	WR	Tennessee
3a	75	Denard Walker	CB	Louisiana State
3b	81	Scott Sanderson	T	Washington State
4a	98	Derrick Mason	WR	Michigan State
4b	107	Pratt Lyons	DE	Troy State
4c	110	(Traded to Kansas City)		
4d	116	(Traded to New Orleans)		
5a	132	(Traded to Washington)		
5b	143	George McCullough	DB	Baylor
6a	165	(Traded to New Orleans)		
6b	179	(Traded to St. Louis)		
6c	181	Dennis Stallings	LB	Illinois
7	216	Armon Williams	DB	Arizona

Draft Notes

General Manager: Floyd Reese

- 1a Pick traded to Kansas City (see 1b)
- 1b Pick acquired from Kansas City along with 1997 third round pick (81 overall), fourth round pick (116 overall) and sixth round pick (181 overall) for Oilers 1997 first round pick (13 overall) and fourth round pick (110 overall)
- 3b Pick acquired from Kansas City (see 1b)
- 4a Pick acquired from Atlanta along with 1997 sixth round pick (165 overall) for QB Chris Chandler

- 4b Pick acquired from New Orleans for Oilers 1997 fourth round pick (116 overall) and sixth round pick (165 overall)
- 4c Pick traded to Kansas City (see 1b)
- 4d Pick acquired from Kansas City (see 1b) and traded to New Orleans (see 4b)
- 5a Pick traded to Washington
- 6a Pick acquired from Atlanta (see 4a) and traded to New Orleans (see 4b)
- 6b Pick traded to St. Louis for DE Robert Young
- 6c Pick acquired from Kansas City (see 1b)

1996

Rd.	Pick	Player	Pos.	College
1a	9	(Traded to Oakland)		_
1b	14	Eddie George	RB	Ohio State
1c	17	(Traded to Seattle)		
2a	38	Bryant Mix	DE	Alcorn State
2b	48	Jason Layman	G	Tennessee
3	74	Terry Killens	LB	Penn State
4a	107	Kendrick Burton	DE	Alabama
4b	109	Jon Runyan	T	Michigan
5	143	Rayna Stewart	DB	Northern Arizona
6	177	Anthony Dorsett	LB	Pittsburgh
7	218	Mike Archie	RB	Penn State

Draft Notes

General Manager: Floyd Reese

- 1a Pick traded to Oakland for Raiders 1996 first round pick (17 overall), second round pick (48 overall) and fourth round pick (109 overall)
- 1b Pick acquired from Seattle for Oilers 1996 first round pick (17 overall) and Oilers DT Glenn Montgomery
- 1c Pick acquired from Oakland (see 1a) and traded to Seattle (see 1b)
- 2b Pick acquired in Oakland trade (see 1a)
- 4b Pick acquired in Oakland trade (see 1a)

1995

Rd.	Pick	Player	Pos.	College
1	3	Steve McNair	QB	Alcorn State
2	35	Anthony Cook	DT	South Carolina State
3a	67	Chris Sanders	WR	Ohio State
3b	89	Rodney Thomas	RB	Texas A&M
3c	95	Torey Hunter	DB	Washington State
4	101	Michael Roan	TE	Wisconsin
5a	137	(Awarded to Washington)		
5b	159	Gary Walker	DE	Auburn
6	174	Hicham El-Mashtoub	С	Arizona
7	211	C.J. Richardson	DB	Miami (Fla.)

Draft Notes

General Manager: Floyd Reese

- 3c awarded as a compensatory selection
- 3b Pick acquired from Minnesota along with 1994 fourth round pick (119 overall) for QB Warren Moon
- 5a Pick to Washington in Wilbur Marshall ruling
- 5b Pick awarded as compensation from New England for restricted free agent DE Tim Roberts

Rd.	Pick	Player	Pos.	College
1	26	Henry Ford	DE	Arkansas
2	60	Jeremy Nunley	DE	Alabama
3a	97	(Awarded to Washington)		
3b	101	Malcolm Floyd (Seabron)	WR	Fresno State
4a	119	Mike Davis	DB	Cincinnati
4b	129	Sean Jackson	RB	Florida State
5a	157	Roderick Lewis	TE	Arizona
5b	161	Jim Reid	Т	Virginia
6a	187	Lee Gissendaner	WR	Northwestern
6b	194	Barron Wortham	LB	Texas El-Paso
7	220	Lemanski Hall	LB	Alabama

ALL-TIME DRAFT SELECTIONS

Draft Notes

General Manager: Floyd Reese

- 3b awarded as a compensatory selection
- 3a Pick to Washington in Wilber Marshall ruling
- 4a Pick acquired from Minnesota along with 1995 third round pick (89 overall) for QB Warren Moon

1993

Rd.	Pick	Player	Pos.	College
1a	13	Brad Hopkins	Т	Illinois
1b	19	(Traded to Philadelphia)		
2	47	Mike Barrow	LB	Miami (Fla.)
3	75	(Traded to Philadelphia)		
4	102	Travis Hannah	WR	Southern California
5	131	John Henry Mills	TE	Wake Forest
6	158	Chuck Bradley	Т	Kentucky
7	187	Patrick Robinson	WR	Tennessee State
8	214	Blaine Bishop	DB	Ball State

Draft Notes

General Manager: Mike Holovak

- 1a Pick acquired from Philadelphia for Oilers 1993 first round pick (19 overall) and third round pick (75 overall)
- 1b Pick traded to Philadelphia (see 1a)
- 3 Pick traded to Philadelphia (see 1a)

1992

Rd.	Pick	Player	Pos.	College
1	23	(Traded to San Diego)		•
2	50	Eddie Robinson	LB	Alabama State
3	77	Corey Harris	WR	Vanderbilt
4	108	Mike Mooney	Т	Georgia Tech
5a	133	Joe Bowden	LB	Oklahoma
5b	135	Tony Brown	DB	Fresno State
5c	136	Tim Roberts	DT	Southern Mississippi
6	162	Mario Bailey	WR	Washington
7	189	Elbert Turner	WR	Illinois
8	220	Bucky Richardson	QB	Texas A&M
9	247	Bernard Dafney	Т	Tennessee
10	274	Dion Johnson	WR	East Carolina
11	301	Anthony Davis	LB	Utah
12	332	Joe Wood	K	Air Force

Draft Notes

General Manager: Mike Holovak

- 1 Pick traded to San Diego along with WR Shawn Jefferson for Chargers DE Lee Williams in August of 1991
- 5a Pick acquired from New Orleans for Oilers RB Allen Pinkett
- 5c Pick acquired from Dallas along with 1991 second round pick (Minnesota's pick, 38 overall) for RB Alonzo Highsmith

1991

Rd.	Pick	Player	Pos.	College
1	17	(Traded to New England)		_
2a	28	Mike Dumas	DB	Indiana
2b	38	Darryll Lewis	DB	Arizona
2c	44	John Flannery	С	Syracuse
3a	71	Steve Jackson	DB	Purdue
3b	79	Kevin Donnalley	Τ	North Carolina
4a	101	David Rocker	DT	Auburn
4b	102	Marcus Robertson	DB	Iowa State
5	129	Gary Wellman	WR	Southern California
6	157	(Pick traded to Philadelph	iia)	
7	183	Kyle Freeman	LB	Angelo State
8	214	Gary Brown	RB	Penn State
9	240	Shawn Jefferson	WR	Central Florida
10	267	Curtis Moore	LB	Kansas
11	294	James Smith	DB	Richmond
12	325	Alex Johnson	WR	Miami (Fla.)

Draft Notes

General Manager: Mike Holovak

- 1 Pick traded to New England for 1991 second round pick (28 overall) and fourth round pick (101 overall)
- 2a Pick acquired in New England trade (see 1)
- 2b Pick acquired from Dallas (originally Minnesota's selection) along with 1992 fourth round pick (136 overall) for RB Alonzo Highsmith
- 3b Pick acquired from Miami for LB John Grimsley
- 4a Pick acquired in New England trade (see 1)
- 6 Pick traded to Philadelphia for QB Don McPherson in 1990

1990

Rd.	Pick	Player	Pos.	College
1	15	Lamar Lathon	LB	Houston
2	41	Jeff Alm	DT	Notre Dame
3	72	Willis Peguese	DE	Miami (Fla.)
4	99	Eric Still	G	Tennessee
5	126	Richard Newbill	LB	Miami (Fla.)
6	153	Tony Jones	WR	Texas
7	184	Andy Murray	RB	Kentucky
8	211	Brett Tucker	DB	Northern Illinois
9	237	Pat Coleman	WR	Mississippi
10	264	Dee Thomas	DB	Nicholls State
11	295	Joey Banes	Т	Houston
12	321	Reggie Slack	QB	Auburn

Draft Notes

General Manager: Mike Holovak

1989

.)
Λ [']
nia
ate
nia
Э
nia
r

Draft Notes

General Manager: Mike Holovak

1988

Rd.	Pick	Player	Pos.	College
1a	9	(Traded to Raiders)		<u>-</u>
1b	22	Lorenzo White	RB	Michigan State
2	48	Quintin Jones	DB	Pittsburgh
3a	72	Greg Montgomery	Р	Michigan State
3b	74	(Traded to Raiders)		-
4	102	(Traded to Raiders)		
5a	125	Cris Dishman	DB	Purdue
5b	130	Chris Verhulst	TE	Cal State-Chico
6	157	Kurt Crain	LB	Auburn
7	187	Tracey Eaton	DB	Portland State
8	214	David Viaene	С	Minnesota-Duluth
9	241	David Spradlin	LB	Texas Christian
10	271	Marco Johnson	WR	Hawaii
11	298	Jethro Franklin	DE	Fresno State
12	325	John Brantley	LB	Georgia

Draft Notes

General Manager: Ladd Herzeg

- 1a Pick traded (originally L.A. Rams pick from 1987 trade) to L.A. Raiders along with 1988 third round pick (74 overall) and fourth round pick (102 Overall) for DE Sean Jones, 1988 second round pick (48 overall, Oilers original pick) and third round pick (60 overall)
- 2 Pick reacquired from L.A. Raiders in trade (see 1a)

3a – Pick acquired from S.D. along with fifth round pick (125 overall) for the Oilers third round pick (60 overall)

ALL-TIME DRAFT SELECTIONS

- 3b Pick traded to L.A. Raiders (see 1a)
- 4 Pick traded to Raiders (see 1a)
- 5a Pick acquired in San Diego trade (see 3a)

1987

Rd.	Pick	Player	Pos.	College
1a	3	Alonzo Highsmith	RB	Miami (Fla.)
1b	8	(Traded to Buffalo)		
1c	20	Haywood Jeffires	WR	N.C. State
2a	36	(Traded to Buffalo)		
2b	46	Walter Johnson	LB	Louisiana Tech
3	64	Cody Carlson	QB	Baylor
4a	91	(Traded to L.A. Rams)		
4b	105	Mark Dusbabek	LB	Minnesota
5a	120	(Traded to Washington)		
5b	133	Spencer Tillman	RB	Oklahoma
6a	147	Al Smith	LB	Utah State
6b	159	Toby Caston	LB	Louisiana State
7	176	Robert Banks	DT	Notre Dame
8	202	Michel James	WR	Washington State
9	231	Wes Neighbors	С	Alabama
10	258	Curtis Duncan	WR	Northwestern
11	287	John Davis	G	Georgia Tech
12	314	Ira Valentine	RB	Texas A&M

Draft Notes

General Manager: Ladd Herzeg

- 1a Pick acquired from Buffalo for Oilers 1987 first round pick (8 overall) and second round pick (36 overall)
- 1b Pick traded to Buffalo (see 1a)
- 1c Pick acquired from L.A. Rams along with G Kent Hill, DE William Fuller, 1987 fifth round pick (133 overall) and 1988 first round pick (9 overall) for QB Jim Everett
- 2a Pick acquired from Detroit for T Harvey Salem and traded to Buffalo (see 1a)
- 2b Pick acquired from Kansas City along with 1987 fourth round pick (105 overall) for the Oilers second round pick (35 overall)
- 4a Pick traded to L.A. Rams along with 1986 seventh round pick (172 overall) for WR Drew Hill in 1986.
- 4b Pick acquired in Kansas City trade (see 2b)
- 5a Pick traded to Washington (eventually to Chicago) for PK Tony
- 5b Pick acquired in L.A. Rams trade (see 1c)
- 6b Pick acquired from Kansas City for RB Larry Moriarity

1986

Rd.	Pick	Player	Pos.	College
1	3	Jim Everett	QB	Purdue
2	34	Ernest Givins	WR	Louisville
3	61	Allen Pinkett	RB	Notre Dame
4	87	(Traded to Kansas City)		
5	114	Jeff Parks	TE	Auburn
6	145	Ray Wallace	RB	Purdue
7	172	(Traded to L.A. Rams)		
8	199	Larry Griffin	DB	North Carolina
9	225	Bob Sebring	LB	Illinois
10	256	Don Sommer	G	Texas El-Paso
11	283	Mark Cochran	Т	Baylor
12	310	Chuck Banks	RB	West Virginia Tech

Draft Notes

General Manager: Ladd Herzeg

- 4 Pick traded to Kansas City (see 1985. 5b)
- 7 Pick traded to L.A. Rams along with 1987 fourth round pick (91 overall) for WR Drew Hill

1985

Rd.	Pick	Player	Pos.	College
1a	2	(Traded to Minnesota)		-
1b	3	Ray Childress	DE	Texas A&M
1c	11	Richard Johnson	DB	Wisconsin
2a	31	(Traded to Denver)		

2b 3a 3b	36 58 80	Richard Byrd (Traded to N.Y. Giants) (Traded to L.A. Raiders)	DE	Southern Mississippi
3c	82	Mike Kelley	С	Notre Dame
4	87	Tom Briehl	LB	Stanford
5a	114	(Traded to Dallas)		
5b	133	Frank Bush	LB	North Carolina State
5c	138	Lee Johnson	K	Brigham Young
6a	143	(Traded to L.A. Raiders)		
6b	153	Joe Krakoski	LB	Washington
7	170	Mike Akiu	WR	Hawaii
8	199	Chuck Thomas	С	Oklahoma
9	226	Steve Tasker	KR	Northwestern
10	255	Mike Golic	DL	Notre Dame
11	281	Willie Drewrey	WR	West Virginia
12	311	Mark Vonderhaar	DT	Minnesota

Draft Notes

General Manager: Ladd Herzeg

- 1a Pick traded to Minnesota
- 1b Pick acquired from Minnesota
- 1c Pick acquired from New Orleans for RB Earl Campbell
- 2a Pick traded to Denver for second round pick (from Tampa Bay, 36 overall) and fifth round pick (138 overall)
- 2b Pick acquired from Denver (see 2a)
- 3a Pick traded to New York Giants for RB Butch Woolfolk
- 3b Pick traded to L.A. Raiders along with sixth round pick (143 overall) for C Jim Romano
- 3c Pick acquired from Denver for WR Butch Johnson
- 5a Pick traded to Dallas (see 1984, 2b)
- 5b Pick acquired from Kansas City along with sixth round pick (153 overall) for DE Bob Hamm and 1986 fourth round pick (87 overall)
- 5c Pick acquired from Denver (see 2a)
- 6a Pick traded to L.A. Raiders (see 3b)
- 6b Pick acquired from Kansas City (see 5b)

1984

1007				
Rd.	Pick	Player	Pos.	College
1	2	Dean Steinkuhler	Т	Nebraska
2a	29	Doug Smith	DE	Auburn
2b	40	(Traded to Dallas)		
2c	54	Bo Eason	DB	California-Davis
3	58	Johnny Meads	LB	Nicholls State
4a	85	Mark Studaway	DE	Tennessee
4b	100	Patrick Allen	DB	Utah State
4c	102	(Traded to Washington)		
5	114	Robert Lyles	LB	Texas Christian
6a	141	John Grimsley	LB	Kentucky
6b	161	Eric Mullins	WR	Stanford
7	170	Willie Joyner	RB	Maryland
8	197	Kevin Baugh	WR	Penn State
9a	226	Jeff Donaldson	DB	Colorado
9b	227	Mike Johnson	DE	Illinois
9c	252	Mike Russell	LB	Toledo
10	253	(Traded to L.A. Rams)		
11	282	(Traded to L.A. Raiders)		
12	309	(Traded to L.A. Rams)		

Draft Notes

General Manager: Ladd Herzeg

- 2b Pick acquired from Minnesota (see 4b) and traded to Dallas along with 1985 fifth round pick (114 overall) and WR Mike Renfro for second round pick (54 overall) and WR Butch Johnson
- 2c Pick acquired from Dallas (see 2b)
- 4b Pick acquired from Minnesota along with second round pick (40 overall) for QB Archie Manning and TE Dave Casper
- $\,^{\bullet}$ 4c Pick acquired from L.A. Rams and traded to Washington for 1985 third round pick (80 overall)
- 6b Pick acquired from L.A. Rams (see 1983, 1a) and traded to Washington
- 9b Pick acquired from N.Y. Giants (see 1983, 11)
- 9c Pick acquired from L.A. Raiders for past considerations involving

ALL-TIME DRAFT SELECTIONS

RB Tim Wilson for 11th round pick (282 overall)

- 10 Pick traded to L.A. Rams for T Doug France
- 11 Pick traded to L.A. Raiders (9c)
- 12 Pick traded to L.A. Rams for past considerations

1983

Rd.	Pick	Player	Pos.	College
1a	2	(Pick traded to L.A. Rams	s)	•
1b	9	Bruce Matthews	G	Southern California
2a	30	Harvey Salem	Т	California
2b	42	Keith Bostic	DB	Michigan
3a	58	Tim Joiner	LB	Louisiana State
3b	69	Chris Dressel	TE	Stanford
3c	76	(Traded to Miami)		
3d	83	Steve Brown	DB	Oregon
4a	86	Greg Hill	DB	Oklahoma State
4b	88	Mike McCloskey	TE	Penn State
5a	114	Larry Moriarty	RB	Notre Dame
5b	139	Jerome Foster	DT	Ohio State
6	142	Steve Haworth	DB	Oklahoma
7	170	Herkie Walls	WR	Texas
8	198	Robert Thompson	LB	Michigan
9	226	Kevin Potter	DB	Missouri
10	253	(Traded to Green Bay)		
11	281	(Traded to N.Y. Giants)		
12	309	(Traded to N.Y. Giants)		

Draft Notes

General Manager: Ladd Herzeg

- 1a Pick traded to L.A. Rams for first round pick (3 overall), fourth round pick (88 overall) and 1984 fourth round pick (102 overall)
- 1b Pick acquired from Seattle along with second round pick (42 overall) and third round pick (69 overall) for Oilers first round pick (3 overall from L.A. Rams)
- 2b Pick acquired from Seattle (see 1b)
- 3b Pick acquired from Seattle (see 1b)
- 3c Pick acquired from Green Bay and traded to Miami (see 3d)
- \bullet 3d Pick acquired from Miami along with fifth round pick (139 overall) for third round pick (76 overall)
- 4b Pick acquired from L.A. Rams (see 1a)
- 5b Pick acquired from Miami (see 3d)
- 10 Pick traded to Green Bay for T Mark Koncar
- 11 Pick traded to N.Y. Giants along with 12th round pick (309 overall) for 1984 ninth round pick (228 overall)
- 12 Pick traded to N.Y. Giants (see 11)

1982

Rd.	Pick	Player	Pos.	College
1	8	Mike Munchak	G	Penn State
2a	35	(Pick traded to Oakland)		
2b	44	Oliver Luck	QB	West Virginia
3a	67	(Pick traded to L.A. Ram	s)	
3b	72	Stan Edwards	RB	Michigan
3c	77	Robert Abraham	LB	North Carolina State
4	94	Steve Bryant	WR	Purdue
5	121	Malcolm Taylor	DE	Tennessee State
6	148	Gary Allen	RB	Hawaii
7	175	(Traded to Detroit)		
8	207	(Traded to L.A. Rams)		
9	234	Matt Bradley	DB	Penn State
10	261	Ron Reeves	QB	Texas Tech
11	287	Jim Campbell	TE	Kentucky
12	314	Donnie Craft	RB	Louisville

Draft Notes

General Manager: Ladd Herzeg

- 2a Pick traded to Oakland (see 1981, 1)
- 2b Pick acquired from L.A. Rams along with 1982 third round pick (77 overall) for TE Mike Barber and 1982 third round pick (67 overall)
- 3a Pick traded to L.A. Rams (see 2b)
- 3b Pick acquired from N.Y. Giants for RB Rob Carpenter
- 7 Pick traded to Detroit for CB Luther Bradley

• 8 - Pick traded to L.A. Rams TE Lewis Gilbert

1981

Rd.	Pick	Player	Pos.	College
1	21	(Traded to Oakland)		<u>-</u>
2	48	(Traded to Oakland)		
3	79	Mike Holston	WR	Morgan State
4	106	Nick Eyre	Т	Brigham Young
5	133	Delbert Fowler	LB	West Virginia
6	159	Bill Kay	DB	Purdue
7a	186	(Traded to Seattle)		
7b	193	Don Washington	DB	Texas A&M-Kingsville
8	217	Willie Tullis	WR	Troy State
9	243	Avon Riley	LB	UCLA
10	270	Larry Jones	RB	Colorado State
11	297	Claude Mathews	G	Auburn
12	324	Bill Capece	K	Florida State

Draft Notes

General Manager: Ladd Herzeg

- 1 Pick traded to Oakland along with 1981 second round pick (48 overall) and 1982 second round pick (35 overall) for TE Dave Casper
- 2 Pick traded to Oakland (see 1)
- 7a Pick traded to Seattle along with 1980 10th round pick (274 overall) for LB Sammy Green
- 7b Pick acquired from Oakland (see 1980, 7a)

1980

1000				
Rd.	Pick	Player	Pos.	College
1	25	(Traded to New England)		-
2a	38	Angelo Fields	Τ	Michigan State
2b	52	Daryle Skaugstad	DT	California
3	79	Tim Smith	WR	Nebraska
4	106	Chris Combs	TE	New Mexico
5	134	John Corker	LB	Oklahoma State
6	160	(Traded to New England)		
7a	182	Craig Bradshaw	QB	Utah State
7b	190	(Traded to N.Y. Jets)		
8	217	Harold Bailey	QB/TE	Oklahoma State
9	244	Ed Harris	RB	Bishop
10	274	(Traded to Seattle)		
11	301	Eddie Preston	WR	Western Kentucky
12	328	Wiley Pitts	WR	Temple

Draft Notes

General Manager: Bum Phillips

- 1 Pick traded to New England along with sixth round pick (160 overall) for T Leon Gray
- 2a Pick acquired from Kansas City for QB Steve Fuller
- 6 Pick traded to New England (see 1)
- 7a Pick acquired from Oakland along with 1981 seventh round pick (193 overall) for DB Jack Tatum
- 7b Pick traded to N.Y. Jets for WR Rich Caster
- 10 Pick traded to Seattle along with 1981 seventh round pick (186 overall) for LB Sammy Green

Rd.	Pick	Player	Pos.	College
1	23	(Traded to Kansas City)		
2a	31	Mike Stensrud	DE	Iowa State
2b	50	Jesse Baker	DE	Jacksonville State
3a	69	(Traded to Baltimore)		
3b	72	Kenny King	RB	Oklahoma
3c	78	(Traded to Tampa Bay)		
4	104	(Traded to San Diego)		
5	133	(Traded to Tampa Bay)		
6a	143	Daryl Hunt	LB	Oklahoma
6b	159	Mike Murphy	LB	S.W. Missouri
7	171	Tim Ries	DB	S.W. Missouri
8	214	Carter Hartwig	DB	Southern California
9	243	Rich Ellender	WR	McNeese State
10	(Pick use	ed in 1978 supplemental dra	aft)	

ALL-TIME DRAFT SELECTIONS

11	298	Mike Taylor	Т	Georgia Tech
12	324	Wayne Wilson	RB	Shepherd

Draft Notes

General Manager: Bum Phillips

- 1 Pick traded to Kansas City for 1979 second round pick (31 overall) and 1980 second round pick (38 overall)
- 2a Pick acquired in Kansas City trade (see 1)
- 3a Pick traded to Baltimore for 1979 third round pick (72 overall) and seventh round pick (171 overall)
- 3b Pick acquired in Baltimore trade (see 3a)
- 3c Pick traded to Tampa Bay (see 1978, 1a)
- 4 Pick traded to San Diego for QB Neal Jeffrey
- 5 Pick traded to Tampa Bay (see 1978, 1a)
- 6a Pick acquired from Buffalo for T Elbert Drungo
- 7 Pick acquired in Baltimore trade (see 3a)
- 10 Pick used on WR Johnnie Dirden (Sam Houston State) in 1978 supplemental draft

1978

Rd.	Pick	Player	Pos.	College
1a	1	Earl Campbell	RB	Texas
1b	17	(Traded to Tampa Bay)		
2	44	(Traded to Tampa Bay)		
3	73	Gifford Nielsen	QB	Brigham Young
4	98	Mike Renfro	WR	Texas Christian
5	127	(Traded to Kansas City)		
6	154	Conrad Rucker	TE	Southern
7	183	(Traded to Buffalo)		
8	210	J.C. Wilson	DB	Pittsburgh
9	239	Jim Mol	DE	Morningside
10	266	Steve Young	TE	Wake Forest
11	295	Willie Thicklen	WR	Alabama State
12	322	John Schuhmacher	G	Southern California

Draft Notes

General Manager: Bum Phillips

- 1a Pick acquired from Tampa Bay for 1978 first round pick (17 overall) and second round pick (44 overall), 1979 third round pick (78 overall) and fifth round pick (133 overall) and TE Jimmie Giles
- 1b Pick traded to Tampa Bay (see 1a)
- 5 Pick traded to Kansas City for WR Otis Taylor
- 7 Pick traded to Buffalo for DE Jimmy Dean

1977

Rd.	Pick	Player	Pos.	College
1	11	Morris Towns	Τ	Missouri
2	38	George Reihner	G	Penn State
3a	65	(Traded to San Francisco)	
3b	66	Tim Wilson	RB	Maryland
3c	70	Jimmie Giles	TE	Alcorn State
3d	84	Rob Carpenter	RB	Miami (Ohio)
4a	95	(Traded to Kansas City)		
4b	98	Warren Anderson	WR	West Virginia State
5		(Choice forfeited)		
6a	148	Gary Woolford	DB	Florida State
6b	165	David Carter	С	Western Kentucky
7	178	(Traded to New York Giar	nts)	
8a	198	Steve Davis	WR	Georgia
8b	205	Eddie Foster	WR	Houston
9	232	Bill Currier	DB	South Carolina
10	262	Harvey Hull	LB	Mississippi State
11	289	Al Romano	LB	Pittsburgh
12	316	Ove Johansson	K	Abilene Christian
5 6a 6b 7 8a 8b 9 10	148 165 178 198 205 232 262 289	(Choice forfeited) Gary Woolford David Carter (Traded to New York Giar Steve Davis Eddie Foster Bill Currier Harvey Hull Al Romano	DB C nts) WR WR DB LB	Florida State Western Kentucky Georgia Houston South Carolina Mississippi State Pittsburgh

Draft Notes

General Manager: Bum Phillips

- 3a Pick traded to San Francisco along with 1976 first round pick (21 overall) for RB Vic Washington
- 3b Pick acquired from Green Bay along QB John Hadl and DB Ken Ellis for QB Lynn Dickey
- 3c Pick acquired from Miami along with fourth round pick (98 overall)

for CB Ken Ellis

- 3d Pick acquired from Oakland for WR Emmett Edwards
- 4a Pick traded to Kansas City along with 1976 fifth round pick (144 overall) for WR Elmo Wright
- 4b Pick acquired in Miami trade (see 3c)
- 6b Pick acquired from New England
- 7 Pick traded to N.Y. Giants for RB Joe Dawkins
- 8a Pick acquired from Seattle for WR Steve Largent

1976

1910				
Rd.	Pick	Player	Pos.	College
1	21	(Traded to San Francisco)	
2	48	Mike Barber	TE	Louisiana Tech
3	79	(Traded to Kansas City)		
4a	113	(Traded to Oakland)		
4b	117	Steve Largent	WR	Tulsa
5	144	(Traded to Kansas City)		
6	173	Todd Simonsen	Т	South Dakota State
7a	197	Larry Harris	DT	Oklahoma State
7b	202	(Traded to New England)		
8	229	Bobby Simon	Т	Grambling State
9	256	Art Stringer	LB	Ball State
10	284	Steve Kincannon	QB	Humboldt State
11	311	Skip Walker	RB	Texas A&M
12a	324	Larry Bell	Т	East Texas State
12b	337	(Traded to San Diego)		
13	368	Dan O'Rourke	WR	Colorado State
14	395	John Reimer	Т	Wisconsin
15	422	Bobby Byars	DT	Cheyney
16	452	Claude Johnson	LB	Florida A&M
17	479	Allen Misher	WR	Louisiana State

Draft Notes

General Manager: Bum Phillips

- 1 Pick traded to San Francisco along with 1977 third round pick (65 overall) for RB Vic Washington
- 3 Pick traded to Kansas City
- \bullet 4a Pick traded to Oakland along with 1975 fifth round pick (115 overall) for S Tommy Maxwell
- 4b Pick acquired from L.A. Rams
- 5 Pick traded to Kansas City along with 1977 fourth round pick (95 overall) for WR Elmo Wright
- 7a Pick acquired from Denver for DB Jeff Severson
- 7b Pick traded to New England for TE Bob Adams
- 12a Pick acquired from Cleveland for WR Willie Miller
- 12b Pick traded to San Diego for WR Jerry LeVias

1975

Rd.	Pick	Player	Pos.	College
1a	6	Robert Brazile	LB	Jackson State
1b	15	Don Hardeman	RB	Texas A&M-Kingsville
2	40	Emmett Edwards	WR	Kansas
3	65	(Traded to Atlanta)		
4	90	(Traded to Dallas)		
5	115	(Traded to Oakland)		
6	146	Jesse O'Neal	DE	Grambling State
7a	162	Mike Biehle	T	Miami (Ohio)
7b	171	Mark Cotney	DB	Cameron
8	196	Jerry Lawrence	DT	South Dakota State
9	221	Bob Bruer	TE	Minn StMankato
10	246	Alan Pringle	K	Rice
11	271	John Sawyer	TE	Southern Mississippi
12	302	Willie Miller	WR	Colorado State
13	327	Ricky Scales	WR	Virginia Tech
14	352	Jody Medford	G	Rice
15	377	Jack Holmes	RB	Texas Southern
16	402	Ken Lambert	DB	Virginia Tech
17	427	Ricky Seeker	С	Texas A&M

Draft Notes

General Manager: Bum Phillips

• 1a – Pick acquired from Kansas City along with DT Curley Culp for DE

ALL-TIME DRAFT SELECTIONS

John Matuszak

- 3 Pick traded to Atlanta for LB Buane Benson
- 4 Pick traded to Dallas for WR Mike Montgomery
- 5 Pick traded to Oakland along with 1976 fourth round pick (113 overall) for S Tommy Maxwell
- 7a Pick acquired from Kansas City for RB Bill Thomas

1974

Rd.	Pick	Player	Pos.	College
1	1	(Traded to Dallas)		-
2	27	(Traded to Buffalo)		
3	53	(Traded to Dallas)		
4	79	Steve Manstedt	LB	Nebraska
5	105	(Traded to Washington)		
6a	131	(Traded to New Orleans)		
6b	154	Booker Brown	G	Southern California
7	157	Leonard Fairley	DB	Alcorn State
8	183	Mike McCoy	DB	Western Kentucky
9	209	(Traded to New England)		
10	235	(Traded to New Orleans)		
11	261	Steve Taylor	С	Auburn
12	287	Ricky Browne	LB	Florida
13	313	Dan Dixon	G	Boise State
14	339	(Traded to Buffalo)		
15	365	Billy Johnson	WR	Widener
16	391	Matthew Williams	RB	N.E. Louisiana
17	417	Bill Hedge	Т	N.W. Missouri State
Draft	Notes			

Draft Notes

General Manager: Sid Gillman

- 1 Pick traded to Dallas along with 1974 third round pick (53 overall) for DE Tody Smith and WR Billy Parks
- 2 Pick traded to Buffalo for LB Al Cowlings
- 3 Pick traded to Dallas (see 1)
- 5 Pick traded to Washington for S Alvin Haymond
- 6a Pick traded to New Orleans along with 10th round pick (235 overall) for RB James Ford
- 6b Pick acquired from L.A. Rams for DE Bob Crum
- 9 Pick traded to New England for LB Steve Kiner
- 10 Pick traded to New Orleans (see 6a)
- 14 Pick traded to Buffalo for T Levert Carr

1973

Rd.	Pick	Player	Pos.	College
1a	1	John Matuszak	DE	Tampa
1b	14	George Amundson	RB	Iowa State
2	27	(Traded to Kansas City)		
3a	53	(Traded to New Orleans)		
3b	61	(Traded to Baltimore)		
4	79	Gregg Bingham	LB	Purdue
5	105	Edesel Garrison	WR	Southern California
6	131	Ron Mayo	TE	Morgan State
7	157	Shelby Jordan	Т	Washington (Mo.)
8	183	Joe Blahak	DB	Nebraska
9	209	Mark Williams	K	Rice
10	235	Darrell Vaughn	DT	Northern Colorado
11	261	Larry Eaglin	DB	Stephen F. Austin
12	287	Brad Lyman	WR	UCLA
13	313	Willie Martin	G	N.E. Oklahoma
14	339	Ron Lou	С	Arizona State
15	365	Roger Goree	LB	Baylor
16	391	Tim Dameron	WR	East Carolina
17	417	Randy Braband	LB	Texas

Draft Notes

General Manager: Sid Gillman

- 1b Pick acquired from Atlanta for DT Mike Tilleman
- 2 Pick traded to Kansas City
- 3a Pick traded along with 1972 second round pick (31 overall) for DT Mike Tilleman
- 3b Pick acquired from Denver for QB Charley Johnson; Pick traded to Baltimore for C Bill Curry

1972

1312				
Rd.	Pick	Player	Pos.	College
1	6	Greg Sampson	DE	Stanford
2	31	(Traded to New Orleans)		
3a	56	Lewis Jolley	RB	North Carolina
3b	75	Solomon Freelon	G	Grambling State
4	84	(Traded to St. Louis)		
5	109	(Traded to Denver)		
6a	134	Joe Bullard	DB	Tulane
6b	136	Elmer Allen	LB	Mississippi
7	162	Eric Hutchinson	DB	Northwestern
8	187	Guy Roberts	LB	Maryland
9	212	Willie Postler	Τ	Montana
10a	240	Rhett Dawson	WR	Florida State
10b	259	Jimmy Butler	TE	Tulsa
11	264	Ron Evans	Т	Baylor
12	290	Willie Rodgers	RB	Jackson State
13	318	Willie Roberts	DB	Houston
14	343	Gary Crockett	С	Lamar
15	368	(Traded to Pittsburgh)		
16	396	Guy Murdock	С	Michigan
17	421	Kelly Cochrane	QB	Miami (Fla.)

Draft Notes

General Manager: John Breen

- 2 Pick traded along with 1973 third round pick (53 overall) for DT Mike Tilleman
- 3b Pick acquired from Kansas City
- 4 Pick traded to St. Louis for LB Dave Olerich
- 5 Pick traded to Denver for Cleo Johnson
- 6b Pick acquired from Denver
- 15 Pick traded to Pittsburgh for Worthy McClure

1971

Rd.	Pick	Player	Pos.	College
1	3	Dan Pastorini	QB	Santa Clara
2	31	(Traded to New Orleans)		
3	56	Lynn Dickey	QB	Kansas State
4	81	Larron Jackson	Τ	Missouri
5	109	Willie Armstrong	RB	Grambling State
6	134	Willie Alexander	DB	Alcorn State
7a	159	Phil Croyle	LB	California
7b	174	Larry Watson	Т	Morgan State
8	187	(Traded to Denver)		
9	212	Floyd Rice	TE	Alcorn State
10	237	Russ Price	DE	North Carolina Central
11	265	Macon Hughes	WR	Rice
12	290	John Thompson	G	Minnesota
13	315	Joe Hoing	G	Arkansas Tech
14	343	Dick Adams	DB	Miami (Ohio)
15	368	Andy Hopkins	RB	Stephen F. Austin
16	393	Moses Denson	RB	Maryland-E. Shore
17	421	Calvin Fox	LB	Michigan State

Draft Notes

General Manager: John Breen

- 2 Pick traded to New Orleans
- 7b Pick acquired from New York Giants
- 8 Pick traded to Denver

	•			
Rd.	Pick	Player	Pos.	College
1	14	Doug Wilkerson	G	North Carolina Central
2a	31	Leo Brooks	DT	Texas
2b	40	Bill Dusenberry	RB	Johnson Smith
3	66	(Traded to Cleveland)		
4	92	Spike Jones	Р	Georgia
5a	110	Ron Saul	G	Michigan State
5b	118	Ed Duley	DT	Northern Arizona
6	144	Benny Johnson	DB	Johnson Smith
7	170	Charles Olson	DB	Concordia College
Q	196	Mike McClish	Т	Wisconsin

ALL-TIME DRAFT SELECTIONS

9	222	Charles Blossom	DE	Texas Southern
10	248	Joe Dawkins	RB	Wisconsin
11	274	Robert Morris	С	Duke
12	300	Richard Dawkins	TE	Johnson Smith
13	326	Jess Lewis	LB	Oregon State
14	352	Claire Rasmussen	G	Wisconsin-Oshkosh
15	378	Dave Sharp	Т	Stanford
16		No choice		
17	430	Julian Fagan	Р	Mississippi

Draft Notes

General Manager: (none)

- 2a Pick acquired from Boston
- 3 Pick traded to Cleveland
- 5a Pick acquired from Cincinnati
- 16 Pick used on underclassman (WR Chris Myers, Kenyon)

1969

Rd.	Pick	Player	Pos.	College
1	15	Ron Pritchard	LB	Arizona State
2	40	Jerry LeVias	WR	Southern Methodist
3a	65	Elbert Drungo	Т	Tennessee State
3b	78	Rich Johnson	RB	Illinois
4a	93	Charlie Joiner	WR	Grambling
4b	96	Roy Gerela	K	New Mexico State
5	118	Johnny Peacock	S	Houston
6	143	Willie Grate	WR	South Carolina State
7	171	Mike Richardson	RB	Southern Methodist
8	196	Glenn Woods	DT	Prairie View
9	221	Ed Watson	LB	Grambling
10a	249	Joe Pryor	TE	Boston College
10b	256	Bob Naponic	QB	Illinois
11	274	Terry May	DE	Southern Methodist
12	299	George Resley	DT	Texas A&M
13	327	Richard Pickens	RB	Tennessee
14	352	Roy Don Reeves	DB	South Carolina
15	377	John Tyszkiewicz	G	Chattanooga
16	405	Lloyd Wainscott	LB	Texas
17	430	Hank Autry	С	Southern Mississippi

Draft Notes

General Manager: Don Klosterman

- 3b Pick acquired from New York Jets
- 4b Pick acquired from San Diego
- 10b Pick acquired from Oakland

1968

Rd.	Pick	Player	Pos.	College
1	22	(Traded to Kansas City)		-
2	49	Mac Haik	WR	Mississippi
3	77	Elvin Bethea	DE	North Carolina A&T
4	105	Jim Beirne	WR	Purdue
5	133	Bob Longo	TE	Pittsburgh
6	160	(Traded to Cincinnati)		-
7	187	Paul Toscano	DB	Wyoming
8	214	(Traded to New York)		
9a	224	Bob Robertson	T	Illinois
9b	240	(Traded to Miami)		
10a	263	Joe Peace	LB	Louisiana Tech
10b	268	Tom Domres	DT	Wisconsin
11	295	Bill Halley	TE	La Verne
12	322	Barry Lischner	RB	Missouri
13	349	Jim Dousay	RB	Louisiana State
14	376	Rich Stotter	LB	Houston
15	403	(Traded to San Diego)		
16	430	Bob Smith	S	Miami (Ohio)
17	457	Billy Alsbrooks	DB	North Carolina Central

Draft Notes

General Manager: Don Klosterman

• 1 – Pick traded to Kansas City along with QB Jacky Lee and DT Ernie Ladd for QB Pete Beathard

- 6 Pick traded to Cincinnati
- 8 Pick traded to New York Jets
- 9a Pick acquired from Boston
- 9b Pick traded to Miami
- 10a Pick acquired from San Diego
- 15 Pick traded to San Diego

1967

Rd.	Pick	Player	Pos.	College
1a	5	George Webster	LB	Michigan State
1b	23	Tom Regner	G	Notre Dame
2a	30	Bob Davis	QB	Virginia
2b	49	Roy Hopkins	RB	Texas Southern
3	56	Larry Carwell	CB	Iowa State
4	86	Carel Stith	DT	Nebraska
5a	111	Pete Johns	S	Tulane
5b	118	Willie Parker	DT	Arkansas AM&N
5c	127	Zeke Moore	CB	Lincoln
6	136	Pete Barnes	LB	Southern
7	164	Ed Carrington	TE	Virginia
8a	189	Johnny Brunson	RB	Benedict
8b	201	Sharon Washington	WR	N.E. Missouri
9	214	Ken Houston	S	Prairie View
10a	242	Woody Campbell	RB	Northwestern
10b	261	Tim Sheehan	С	Stanford
11	267	Harold Decker	DE	Kalamazoo
12	292	(Traded to Buffalo)		
13	319	(Traded to Buffalo)		
14	345	Henry Hailstock	G	Lincoln
15	370	Marvin McQueen	LB	Mississippi
16	398	Rex Keeling	K	Samford
17	423	Larry Lee	WR	Texas A&M

Draft Notes

General Manager: Don Klosterman

- 1b Pick acquired from Dallas along with second round pick (49 overall) and two fifth round picks (118 and 127 overall) for T Ralph Neely
- 2b Pick acquired from Dallas (see 1b)
- 5b Pick acquired from Dallas (see 1b)
- 5c Pick acquired from Dallas (see 1b)
- 8b Pick acquired from Oakland
- 10b Pick acquired from Kansas City for C Wayne Frazier in 1966
- 12 Pick traded to Buffalo
- 13 Pick traded to Buffalo

1966 Redshirt Draft

Rd.	Pick	Player	Pos.	College
1		Tom Fisher	LB	Tennessee
2		Tim Van Galder	QB	Iowa State
3		Ralph Dunlop	Τ	Baylor
4		Bill Davis	QB	Lamar Tech
5		Richard Gover	Τ	Virginia State
6		John Gary	Τ	Grambling
7		Clyde Pettaway	Τ	North Carolina A&T
8		Roger Marshall	QB	Baylor
9		Lee Garner	LB	Mississippi
10		Dan Goich	Τ	California
11		Charles Arkwright	Т	Georgia

Draft Notes

General Manager: Don Klosterman

Rd.	Pick	Player	Pos.	College
1	5	Tommy Nobis	LB	Texas
2	12	Stan Hindman	G	Mississippi
3	21	George Rice	DT	Louisiana State
4	28	George Allen	Т	West Texas State
5	37	Hoyle Granger	FB	Mississippi State
6	45	Dave Long	E	lowa
7	54	Hartwell Menefee	DB	New Mexico State
8	67	Dan Bland	DB	Mississippi State

ALL-TIME DRAFT SELECTIONS

9	77	Dick Suffell	DB	S.W. Texas State
10	86	Wilbur Aylor	G	S.W. Texas State
11	95	Monte Ledbetter	E	N.W. Louisiana
12	104	Harry Day	Е	Memphis State
13	113	Fred Zimmerman	LB	Toledo
14	122	Butch Lince	Т	North Dakota
15	131	Tommy Dillard	Т	Austin Peay
16	140	Steve Smith	Е	Michigan
17	149	Lyle Loebach	Т	Simpson
18	158	Ed Buzzell	QB	Ottawa
19	167	Frank Fuller	Т	Drake
20	176	Dave Odegaard	Т	Bemidii State

Draft Notes

General Manager: Don Klosterman

1965 Redshirt Draft

Rd.	Pick	Player	Pos.	College
1		Donny Anderson	HB	Texas Tech
2		Glen Ray Hines	T	Arkansas
3		Mike Shinn	E	Kansas
4		Ollie Cordill	QB	Memphis State
5		Jerry Crumpler	T	Missouri
6		(Pick to Oakland)		
7		Leo Lowery	FB	Texas Tech
8		Len Sears	Τ	South Carolina
9		Tom Bleick	HB	Georgia Tech
10		George Hafner	QB	McNeese State
11		Bill Anderson	QB	Tulsa
12		Harlan Lane	E	Baylor

Draft Notes

General Manager: Carroll Martin

1965

1900				
Rd.	Pick	Player	Pos.	College
1	2	Lawrence Elkins	Е	Baylor
2a	10	Malcolm Walker	С	Rice
2b	15	Ralph Neely	Τ	Oklahoma
3	18	Ernie Koy	HB	Texas
4	26	Bobby Maples	LB	Baylor
5	34	Frank Molden	Τ	Jackson State
6	42	Dennis Murphy	Т	Florida State
7		(Pick to Kansas City)		
8a	58	Ray Ogden	HB	Alabama
8b	59	Roy Hilton	LB	Jackson State
9	66	George Kinney	DT	Wiley
10	74	Maxie Williams	G	S.E. Louisiana
11		(Pick to Oakland)		
12	90	Bob Reed	G	Tennessee State
13	98	Bob Felts	HB	Florida A&M
14	106	Norman Evans	Т	Texas Christian
15	114	Tony Guillory	LB	Lamar Tech
16	122	Junior Coffey	RB	Washington
17	130	Jim Grisham	FB	Oklahoma
18a	138	Russ Mundy	FB	West Texas State
18b	143	Russell Wayt	LB	Rice
19	146	Frank Fox	Т	Sam Houston State
20	154	Gus Brezina	G	Houston

Draft Notes

General Manager: Carroll Martin

- 2b Pick acquired from Boston
- 7 Pick traded to Kansas City
- 8b Pick acquired from Oakland
- 11 Pick traded to Oakland

1964

Rd.	Pick	Player	Pos.	College	
1	6	Scott Appleton	DT	Texas	
2a	9	Charley Taylor	HB	Arizona State	

2b 3 4 5a 5b 6	14 22 30 33 38 46 54	Billy Truax Bobby Crenshaw Ode Burrell John Varnell Sid Blanks Dave Wilcox (Traded to Denver)	E G HB DT HB DE	Louisiana State Baylor Mississippi State West Texas State Texas A&I Oregon
8	62	Ezell Seals	HB	Prairie View
9	70	Jerry Burton	HB	N.W. Louisiana
10	78	Sammy Odeom	LB	N.W. Louisiana
11	86	Owen Dejanovich	G	Arizona State
12	94	Benny Nelson	DB	Alabama
13	102	(Traded to Kansas City)		
14	110	Ken Henson	С	Texas Christian
15	118	Pat Crain	FB	Clemson
16	126	Bill Munson	QB	Utah State
17	134	Dick Leeuwenburg	Τ	Stanford
18	142	Bob Nichols	Τ	Stanford
19	150	Carl Robinson	Τ	Prairie View
20	158	Pete Jaquess	DB	Eastern New Mexico
21	166	Jerry Cole	Е	S.W. Texas State
22	174	Ed Kessler	FB	North Carolina
23	182	Jim Whitehead	Т	Georgia
24	190	John Garrett	LB	Oklahoma
25	198	Dick Bowe	Т	Rice
26	206	Alex Zenko	Т	Kent State

Draft Notes

General Manager: Carroll Martin

- 2a, 5a Picks acquired from Denver
- 7 Pick traded to Denver
- 13 Pick traded to Kansas City

1963

1903				
Rd.	Pick	Player	Pos.	College
1	6	Danny Brabham	LB	Arkansas
2	15	Don Estes	Т	Louisiana State
3	22	Jerry Cook	HB	Texas
4a	25	Lee Roy Caffey	LB	Texas A&M
4b	31	Jerry Hopkins	С	Texas A&M
5a	33	Homer Jones	RB	Texas Southern
5b	38	Don Chuy	Т	Clemson
6	47	Lionel Aldridge	DE	Utah State
7	54	Johnny Baker	LB	Mississippi State
8	63	Jim Burson	HB	Auburn
9	70	Ed Burke	Т	Notre Dame
10	78	(Traded to Denver)		
11a	84	Tom Brown	G	Pittsburgh
11b	86	(Traded to Boston)		
12	95	(Traded to Oakland)		
13	102	(Traded to Oakland)		
14	111	Don Trull	QB	Baylor
15	118	No choice		
16	127	Rex Benson	Т	Miami
17	134	Jerry Griffin	Е	Louisiana Tech
18	143	Paul Lea	HB	Oklahoma
19	150	Bob Hoover	HB	Florida
20	159	Wayne Lee	С	Oklahoma
21	166	Staley Faulkner	Т	Texas
22	175	Sam Byer	LB	Texas A&M
23	182	Gene Raesz	Е	Rice
24	191	Bob Burton	Т	Grambling
25	198	Gary Kaltenbach	Т	Pittsburgh
26	207	Dave Thiesen	HB	Nebraska
27	214	Al Hildebrand	Т	Stanford
28	223	Tim Stein	С	Miami (Ohio)
29	230	Oliver Ross	Т	West Texas State

Draft Notes

General Manager: Frank "Pop" Ivy

• 4a, 5a - Picks acquired from Oakland

• 10 – Pick traded to Denver

ALL-TIME DRAFT SELECTIONS

- 11a Pick acquired from Buffalo
- 11b Pick traded to Boston
- 12, 13 Picks traded to Oakland
- 15 Pick used on underclassman (HB Joe Don Looney, Oklahoma)

1962

Rd.	Pick	Player	Pos.	College
1	7	Ray Jacobs	DT	Howard Payne
2	15	Earl Gros	FB	Louisiana State
3	23	Pete Case	Т	Georgia
4a	30	Gary Cutsinger	DE	Oklahoma State
4b	31	(Traded to San Diego)		
5	39	Bill Rice	E	Alabama
6	47	Ray Pinion	G	Texas Christian
7	55	Gus Gonzales	G	Tulane
8	63	Clyde Brock	DT	Utah State
9	71	Larry Onesti	LB	Northwestern
10	79	Bob Moses	E	Texas
11	87	John Thomas	G	McMurry
12	95	Jack Collins	HB	Texas
13	103	Royce Cassell	E	New Mexico State
14	111	Glynn Griffing	QB	Mississippi
15	119	Ken Shaffer	Т	Marquette
16	127	Bill Ray Adams	FB	Mississippi
17	135	Bill Miller	DT	N.M. Highlands
18	143	Art Perkins	HB	North Texas State
19	151	Bobby Jancik	DB	Lamar Tech
20	159	Joe Bob Isbell	G	Houston
21	167	Roland Jackson	FB	Rice
22	175	Ken Bolin	HB	Houston
23	183	Bill Van Buren	С	lowa
24	191	Boyd Melvin	Т	Northwestern
25	199	Bob Johnson	Т	Rice
26	207	Harold Hays	G	Mississippi Southern
27	215	Roger McFarland	HB	Kansas
28	223	Gary Henson	E	Colorado
29	231	Ron Osborne	Т	Clemson
30	239	Bob Clemens	HB	Pittsburgh
31	247	Al Kimbrough	HB	Northwestern
32	255	Bernard Wyatt	HB -	lowa
33	263	Al Lerderle	E	Georgia Tech
34	271	Don Talbert	Т	Texas

Draft Notes

General Manager: Don Suman

- 4a Pick acquired from Boston
- 4b Pick traded to San Diego

1961

Rd.	Pick	Player	Pos.	College
1	8	Mike Ditka	Е	Pittsburgh
2	16	Tom Goode	С	Mississippi State
3	24	Walter Suggs	Τ	Mississippi State
4	32	Bobby Walden	HB	Georgia
5	40	Monte Lee	LB	Texas
6	48	Jake Gibbs	QB	Mississippi
7	56	Dick Reynolds	Τ	North Carolina State
8	64	Houston Antwine	G	Southern Illinois
9	72	Ralph White	Τ	Bowling Green
10	80	Charles Lee	С	lowa
11	88	Robert Bird	G	Bowling Green
12	96	Bob McLeod	E	Abilene Christian
13	104	Gerald Hinton	G	Louisiana Tech
14	112	Jimmy King	Т	Clemson
15	120	Dennis Ferriter	С	Marquette
16	128	Larry Wood	HB	Northwestern
17	136	Sam Fewell	Τ	South Carolina
18	144	Ike Grimsley	HB	Michigan State
19	152	Myron Pearson	HB	Colorado
20	160	Lewis Johnson	HB	Florida A&M
21	168	Ron Miller	QB	Wisconsin
22	176	Bob Kelly	E	New Mexico State
23	184	James Anderson	FB	Mississippi

24	192	Ken Gregory	E	Whittier
25	200	Jack Kreider	HB	Tulsa
26	208	Don Fuell	QB	Mississippi Southern
27	216	Boyd King	С	Rice
28	224	John Frongillo	С	Baylor
29a	229	Tom Lewis	E	Lake Forest
29b	232	Errol Linden	DE	Houston
30	240	Jim Stroud	Т	Rice

Draft Notes

General Manager: Don Suman
• 29a – Pick acquired from N.Y. Titans

1960

First Selections

Player	Pos.	College
Peter Arena	G	Northwestern
Dick Bass	HB	Pacific West
William Bohler	Τ	St. Ambrose
Larry Cadwell	Τ	Louisville
Billy Cannon	HB	Louisiana State
Doug Cline	LB	Clemson
DeJustice Coleman	HB	Illinois
Bob Crandall	HB	New Mexico
Cleatus Drinnon	С	Hardin-Simmons
John Gremer	G	Illinois
George Herring	Τ	North Texas State
Don Hitt	С	Oklahoma State
Steve Johnson	QB	Pepperdine
John Lands	E	Montana
Jacky Lee	QB	Cincinnati
Bruce Maher	HB	Detroit
Don Mattson	Τ	Southern California
Mike McGee	G	Duke
Hugh McInnis	E	Mississippi State
Max Messner	Т	Cincinnati
George Mulholland	E	New Mexico State
Gary O'Steen	HB	Alabama
Gene Prebola	E	Boston University
Palmer Pyle	T	Michigan State
William Roach	Т	Texas Christian
Christian Simms	E	Rutgers
Phillip Snowden	QB	Missouri
Don Underwood	Т	McNeese State
Duane Whetstone	FB	George Washington
Bob White	FB	Ohio State
Maury Youmans	Τ	Syracuse

Second Selections

ons		
Player	Pos.	College
Clair Branch	RB	Texas
Dave Chamberlain	HB	Miami (Ohio)
Stan Fanning	DE	Idaho
Don Cochran	T	Alabama
Jim Glasgow	Τ	Jackson State
Dave Graham	E	Virginia
Bob Haas	HB	Missouri
Lowell Hughes	QB	Kent State
Dale Johannson	Τ	Augustana
Jim Marshall	DT	Ohio State
Ron Morrison	Т	New Mexico
Jerry Muennink	С	Texas
Paul Oglesby	Τ	UCLA
John Peppercorn	Ε	Kansas
Bob Peterson	С	Oregon
Bob Talamini	G	Kentucky
Bob Towns	Ε	Georgia
Bob Wasden	Ε	Auburn
Jim Welch	HB	Southern Methodist
Jim Wolff	HB	Panhandle A&M

Draft Notes

General Manager: (none)

ALL-TIME TITANS/OILERS PICKS BY UNIVERSITY (1960-PRESENT)

School	Picks	School	Picks	School	Picks Picks	School	Picks
Texas	20	Arkansas	5	Mississippi Southern	2	La Verne	1
Oklahoma	15	Fresno State	5	Nicholls State	2	Lake Forest	1
Alabama	14	Iowa State	5	North Carolina A&T	2	Marshall	1
Auburn	14	Jackson State	5	North Dakota State	2	Maryland-Eastern Shore	1
Baylor	14	Louisiana Tech	5	North Texas State	2	Massachusetts	1
Louisiana State	14	Minnesota	5	Northern Arizona	2	McMurry	1
Penn State	14	New Mexico State	5	Southwest Missouri	2	Minnesota State-Mankato	1
Michigan State	13	Texas Tech	5	Samford	2	Minnesota-Duluth	1
Rice	13	Tulane	5	South Carolina State	2	Morningside	1
Georgia	12	Washington State	5	South Dakota State	2	North Dakota	1
Houston	12	Arizona State	4	Southern	2	Northeast Louisiana	1
Mississippi	12	Boston College	4	Texas A&M-Kingsville	2	Northeast Missouri	1
Mississippi State	12	Brigham Young	4	Toledo	2	Northeast Oklahoma	1
Southern California	12	Colorado	4	Troy State	2	Northern Colorado	1
Texas A&M	12	Colorado State	4	Texas-El Paso	2	Northern Iowa	1
Miami (Fla.)	11	Lamar	4	Wake Forest	2	Northwest Missouri State	1
, ,	11		4		2		1
Tennessee		Maryland	-	Wyoming Air Force	1	New Mexico Highlands	1
Clemson	10	Prairie View	4		-	Nevada	1
Florida State	10	Syracuse	4	Akron	1	Oregon State	1
Illinois	10	Tennessee State	4	Alabama-Birmingham	1	Ottawa	1
Northwestern	10	Texas Southern	4	Angelo State	1	Pacific West	1
Pittsburgh	10	Tulsa	4	Appalachian State	1	Panhandle A&M	1
Purdue	10	Virginia	4	Arkansas AM&N	1	Pepperdine	1
Stanford	10	Virginia Tech	4	Arkansas Tech	1	Portland State	1
Wisconsin	10	Western Kentucky	4	Augustana	1	Richmond	1
Florida	9	Cincinnati	3	Austin Peay	1	Sam Houston State	1
Missouri	9	East Carolina	3	Bemidji State	1	Santa Clara	1
Notre Dame	9	Florida A&M	3	Benedict	1	Shepherd	1
Texas Christian	9	Johnson Smith	3	Bishop	1	Simpson	1
West Virginia	9	McNeese State	3	Boise State	1	Southeast Louisiana	1
Arizona	8	Montana	3	Boston University	1	Southeast Missouri State	1
California	8	Morgan State	3	Brown	1	Southern Illinois	1
Grambling State	8	New Mexico	3	Cal State-Chico	1	Southern Utah	1
lowa	8	North Carolina Central	3	California, Pa.	1	St. Ambrose	1
Miami (Ohio)	8	Northern Illinois	3	Cameron	1	Tampa	1
Michigan	8	Northwestern State (La.)	3	Central Arkansas	1	Temple	1
Nebraska	8	Rutgers	3	Central Florida	1	Texas A&I	1
Utah	8	Southwest Texas State	3	Charlotte	1	Vanderbilt	1
North Carolina State	7	Stephen F. Austin	3	Cheyney	1	Villanova	1
Ohio State	7	West Texas State	3	Concordia College (Minn.)	1	Virginia State	1
Oklahoma State	7	Abilene Christian	2	Connecticut	1	Washburn	1
Oregon	7	Alabama State	2	Detroit	1	Washington (Mo.)	1
UCLA	7	Ball State	2	Drake	1	West Texas State	1
Washington	7	Bowling Green	2	East Texas State	1	West Virginia State	1
Alcorn State	, 6	California-Davis	2	Eastern Michigan	1	West Virginia State West Virginia Tech	1
	-	Chattanooga	_	5	1	Ü	•
Georgia Tech	6	O .	2	Eastern New Mexico		Western Michigan	1
Hawaii	6	Duke Humboldt State	2	Eastern Washington	1	Whittier	1
Kansas	6		2	Florida Atlantic	1	Widener	1
Kentucky	6	Indiana	2	Florida International	1	Wiley	1
Louisville	6	Kansas State	2	George Washington	1	William & Mary	1
North Carolina	6	Kent State	2	Hardin-Simmons	1	Winston-Salem State	1
South Carolina	6	Lincoln	2	Howard Payne	1	Wisconsin-Oshkosh	1
Southern Methodist	6	Marquette	2	Idaho	1	Wisconsin-Stout	1
Southern Mississippi	6	Memphis State	2	Jacksonville State	1		
Utah State	6	Middle Tennessee State	2	Kalamazoo	1		

TITANS TRADE HISTORY SINCE 1997

2021 TRADES

Trade Date/Teams	Compensation		Overal	Player Selected	Note
1. March 17, 2021				-	
Tennessee Receives:	Draft Choice:	Round 7, 2021	#232	DT Phil Hoskins	Pick originally from Atlanta; traded to Carolina
Miami Receives:	Player:	T Isaiah Wilson			
	Draft Choice:	Round 7, 2022			
2. April 30, 2021 (Draft Da	ay Trade)				
Tennessee Receives:	Draft Choice:	Round 3, 2021	#92	ILB Monty Rice	
	Draft Choice:	Round 4, 2021	#135	OLB Rashad Weaver	
Green Bay Receives:	Draft Choice:	Round 3, 2021	#85	WR Amari Rodgers	
3. May 1, 2021 (Draft Day	(Trade)				
Tennessee Receives:	Draft Choice:	Round 4, 2021	#109	WR Dez Fitzpatrick	Pick originally from Houston
Carolina Receives:	Draft Choice:	Round 4, 2021	#126	RB Chuba Hubbard	Tiok originally from Froudton
Carolina recolvec.	Draft Choice:	Round 5, 2021	#166	DB Keith Taylor	
	Draft Choice:	Round 7, 2021	#232	DT Phil Hoskins	Pick originally from Atlanta through Miami
4. June 6, 2021					
Tennessee Receives:	Player:	WR Julio Jones			
	Draft Choice:	Round 6, 2023			
Atlanta Receives:	Draft Choice:	Round 2, 2022			
	Draft Choice:	Round 4, 2023			Conditional
		-,			

2020 TRADES

Trade Date/Teams	Compensation		Overall	Player Selected	Note			
1. March 19, 2020 Tennessee Receives: Denver Receives:	Draft Choice: Player:	Round 7, 2020 DT Jurrell Casey	#237	CB Thakarius Keyes	Pick originally from New England; traded to Kansas City			
2. April 25, 2020 (Draft Day Trade)								
Tennessee Receives:	Draft Choice:	Round 6, 2021	#215	S Brady Breeze				
Kansas City Receives:	Draft Choice:	Round 7, 2020	#237	CB Thakarius Keyes	Pick originally from New England through Denver			
3. Oct. 14, 2020								
Tennessee Receives:	Draft Choice:	Round 6, 2021	#185	LB Nick Niemann	Pick traded to L.A. Chargers			
Jacksonville Receives:	Draft Choice:	Round 7, 2021	#249	WR Ben Skowronek	Pick traded to L.A. Rams			
	Player:	OLB Kamalei Co	rea					
4. Nov. 2, 2020								
Tennessee Receives:	Player:	CB Desmond Kin	g II					
L.A. Chargers Receive:	Draft Choice:	Round 6, 2021	#185	LB Nick Niemann	Pick originally from Jacksonville			

Trade Date/Teams	Compensation		Overa	II Player Selected	Note
1. March 15, 2019				-	
Tennessee Receives:	Player:	QB Ryan Tannel	nill		
	Draft Choice:	Round 6, 2019	#188	LB David Long	
Miami Receives:	Draft Choice:	Round 7, 2019	#233	RB Chandler Cox	
	Draft Choice:	Round 4, 2020	#135	G Kevin Dotson	Pick traded to Pittsburgh
2. April 27, 2019 (Draft I	Day Trade)				
Tennessee Receives:	Draft Choice:	Round 4, 2019	#116	DB Amani Hooker	Pick originally from Miami through New Orleans
	Draft Choice:	Round 5, 2019	#168	OLB D'Andre Walker	Pick originally from New Orleans
N.Y. Jets Receive:	Draft Choice:	Round 4, 2019	#121	TE Trevon Wesco	,
	Draft Choice:	Round 5, 2019	#157	LB Blake Cashman	
3. August 29, 2019					
Tennessee Receives:	Player:	OLB Reggie Gilb	pert		
Green Bay Receives:	Draft Choice:	Round 6, 2020	#208	C Jake Hanson	
4. August 31, 2019					
Tennessee Receives:	Draft Choice:	Round 7, 2020	#224	QB Cole McDonald	
Cleveland Receives:	Player:	WR Taywan Tay	lor		

TITANS TRADE HISTORY SINCE 1997



The Titans traded for Ryan Tannehill in 2019.

2018 TRADES

Trade Date/Teams	Compensation		Overal	l Player Selected	Note
1. April 26, 2018 (Draft D Tennessee Receives: Baltimore Receives:	Draft Choice: Draft Choice: Draft Choice:	Round 1, 2018 Round 6, 2018 Round 1, 2018	#22 #215 #25	LB Rashaan Evans C Bradley Bozeman TE Hayden Hurst	Pick originally from Kansas City through Buffalo Pick traded back to Baltimore
	Draft Choice:	Round 4, 2018	#125	DB Avonte Maddox	Pick traded to Philadelphia
2. April 27, 2018 (Draft D Tennessee Receives: Oakland Receives:	Draft Choice: Draft Choice: Draft Choice: Draft Choice:	Round 2, 2018 Round 2, 2018 Round 3, 2018	#41 #57 #89	OLB Harold Landry DT P.J. Hall T Joseph Noteboom	Pick traded to L.A. Rams
3. April 28, 2018 (Draft D Tennessee Receives: Baltimore Receives:	Draft Choice: Draft Choice: Draft Choice:	Round 5, 2018 Round 5, 2018 Round 6, 2018	#152 #162 #215	DB Dane Cruikshank WR Jordan Lasley C Bradley Bozeman	Pick originally from Baltimore
4. August 28, 2018 Tennessee Receives: Baltimore Receives:	Player: Draft Choice:	OLB Kamalei Co Round 6, 2019	rrea	DB Marcus Epps	Pick traded to Minnesota

Trade Date/Teams	Compensation		Overa	I Player Selected	Note		
1. April 28, 2017 (Draft D	ay Trade)						
Tennessee Receives:	Draft Choice:	Round 3, 2017	#72	WR Taywan Taylor	Pick originally from Carolina		
	Draft Choice:	Round 6, 2017	#200	T Adam Bisnowaty	Pick traded to N.Y. Giants; originally from Indianapolis		
New England Receives:	Draft Choice:	Round 3, 2017	#83	DE Derek Rivers			
-	Draft Choice:	Round 4, 2017	#124	LB Jalen Reeves-Maybin	Pick traded to Detroit		
2. April 29, 2017 (Draft Day Trade)							
Tennessee Receives:	Draft Choice:	Round 5, 2017	#155	LB Jayon Brown			
Philadelphia Receives:	Draft Choice:	Round 5, 2017	#164	G Isaac Asiata	Pick traded to Miami		
	Draft Choice:	Round 6, 2017	#214	DT Elijah Qualls	Pick originally from Atlanta		

TITANS TRADE HISTORY SINCE 1997											
3. April 29, 2017 (Draft Day Trade)											
Tennessee Receives:	Draft Choice: Draft Choice:	Round 6, 2017 Round 7, 2017	#207 #241	DB Brandon Wilson RB Khalfani Muhammad	Pick traded to Cincinnati						
N.Y. Giants Receive:	Draft Choice:	Round 6, 2017	#200	T Adam Bisnowaty	Pick originally from Indianapolis through New England						
4. April 29, 2017 (Draft D	Day Trade)										
Tennessee Receives:	Draft Choice: Draft Choice:	Round 6, 2017 Round 7, 2017	#217 #227	OL Corey Levin OLB Josh Carraway	Compensatory pick						
Cincinnati Receives:	Draft Choice:	Round 6, 2017	#207	DB Brandon Wilson	Pick originally from N.Y. Giants						
5. Sept. 1, 2017 Tennessee Receives: Kansas City Receives:	Player: Draft Choice:	DE David King Round 7, 2018	#243	DB Keion Crossen	Conditional draft choice; traded to New England						

2016 TRADES

Trade Date/Teams	Compensation		Overal	II Player Selected	Note
1. March 9, 2016	-				
Tennessee Receives:	Player:	RB DeMarco Mu	rray		
	Draft Choice:	Round 4, 2016	#113	LB Nick Kwiatkoski	Pick traded from Tennessee to Los Angeles to
Philadelphia Receives:	Draft Choice:	Round 4, 2016	#100	QB Connor Cook	Pick traded from Philadelphia to Cleveland to
					Oakland
					Chicago
2. April 14, 2016					
Tennessee Receives:	Draft Choice:	Round 1, 2016	#15	WR Corey Coleman	Pick traded from Tennessee to Cleveland
	Draft Choice:	Round 2, 2016	#43	DL Austin Johnson	Pick originally from Philadelphia
	Draft Choice:	Round 2, 2016	#45	RB Derrick Henry	
	Draft Choice:	Round 3, 2016	#76	T Shon Coleman	Pick traded from Tennessee to Cleveland
	Draft Choice:	Round 1, 2017	#5	WR Corey Davis	
	Draft Choice:	Round 3, 2017	#100	TE Jonnu Smith	Compensatory pick
Los Angeles Receives:	Draft Choice:	Round 1, 2016	#1	QB Jared Goff	
	Draft Choice:	Round 4, 2016	#113	LB Nick Kwiatkoski	Pick originally from Philadelphia; traded from Los
					Angeles to Chicago
	Draft Choice:	Round 6, 2016	#177	TE Temarrick Hemingway	
3. April 28, 2016 (Draft D	ay Trade)				
Tennessee Receives:	Draft Choice:	Round 1, 2016	#8	T Jack Conklin	Pick originally from Miami through
					Philadelphia
	Draft Choice:	Round 6, 2016	#176	RB Andy Janovich	Pick traded from Tennessee to Denver
Cleveland Receives:	Draft Choice:	Round 1, 2016	#15	WR Corey Coleman	Pick originally from Los Angeles
	Draft Choice:	Round 3, 2016	#76	T Shon Coleman	Pick originally from Los Angeles
	Draft Choice:	Round 2, 2017	#52	QB DeShone Kizer	
4. April 30, 2016 (Draft D	av Trade)				
Tennessee Receives:	Draft Choice:	Round 5, 2016	#157	CB LeShaun Sims	Pick originally from N.Y. Jets
	Draft Choice:	Round 7, 2016	#253	CB Kalan Reed	· · · · · · · · · · · · · · · · · · ·
Denver Receives:	Draft Choice:	Round 6, 2016	#176	RB Andy Janovich	Pick originally from Cleveland
	Draft Choice:	Round 6, 2017	#203	RB De'Angelo Henderson	
5. Aug. 16, 2016					
Tennessee Receives:	Player:	G/T Dennis Kelly	,		
Dhiladalahia Dassiyas	Diaman	WD Daviel Coase			

Philadelphia Receives: Player: WR Dorial Green-Beckham

Trade Date/Teams	Compensation		Overa	II Player Selected	Note
1. May 1, 2015 (Draft Day	Trade)			-	
Tennessee Receives:	Draft Choice:	Round 2, 2015	#40	WR Dorial Green-Beckha	m
	Draft Choice:	Round 4, 2015	#108	FB Jalston Fowler	
	Draft Choice:	Round 7, 2015	#245	WR Tre McBride	Pick originally from Denver
New York Giants Receive:	Draft Choice:	Round 2, 2015	#33	S Landon Collins	
2. Sept. 4, 2015					
Tennessee Receives:	Draft Choice:	Round 6, 2016	#193	G Sebastian Tretola	
	Draft Choice:	Round 6, 2017	#214	DT Elijah Qualls	Pick traded to Philadelphia
Atlanta Receives:	Player:	G Andy Levitre		•	·

TITANS TRADE HISTORY SINCE 1997

3. Sept. 6, 2015

Tennessee Receives: Player: RB Terrance West

Cleveland Receives: Draft Choice: Conditional 2016 Pick (none) Conditions not met for Cleveland to receive pick

2014 TRADES

Trade Date/Teams	Compensation		Overall	Player Selected	Note
1. May 9, 2014 (Draft Day	Trade)				
Tennessee Receives:	Draft Choice:	Round 2, 2014	#54	RB Bishop Sankey	
	Draft Choice:	Round 4, 2014	#122	DB Marqueston Huff	
Philadelphia Receives:	Draft Choice:	Round 2, 2014	#42	WR Jordan Matthews	
2. May 10, 2014 (Draft Da	y Trade)				
Tennessee Receives:	Draft Choice:	Round 6, 2014	#178	QB Zach Mettenberger	
Washington Receives:	Draft Choice:	Round 6, 2014	#186	RB Lache Seastrunk	
· ·	Draft Choice:	Round 7, 2014	#228	K Zach Hocker	
3. Aug. 30, 2014					
Tennessee Receives:	Draft Choice:	Conditional 2015	Pick	(none)	Conditions not met for Tennessee to receive pick
Dallas Receives:	Player:	DE Lavar Edward	ls		
4. Oct. 22, 2014					
Tennessee Receives:	Draft Choice:	Round 6, 2015	#208	C Andy Gallik	
New England Receives:	Player:	LB Akeem Ayers			
	Draft Choice:	Round 7, 2015	#219	ILB Hayes Pullard	Pick by Cleveland after trade from New England

2013 TRADES

Trade Date/Teams	Compensation	Overall Player Selected			Note
1. April 26, 2013 (Draft D	ay Trade)			-	
Tennessee Receives:	Draft Choice:	Round 2, 2013	#34	WR Justin Hunter	
San Francisco Receives:	Draft Choice:	Round 2, 2013	#40	DE Cornellius Carradine	
	Draft Choice:	Round 7, 2013	#216	WR Charles Johnson	Pick by Green Bay after trade from SF
	Draft Choice:	Round 3, 2014	#77	LB Chris Borland	·

2012 TRADES

Trade Date/Teams	Compensation		Overa	I Player Selected	Note
1. April 28, 2012 (Draft I	Day Trade)			-	
Tennessee Receives	Draft Choice:	Round 5, 2012	#145	TE Taylor Thompson	
Miami Receives:	Draft Choice:	Round 5, 2012	#155	LB Josh Kaddu	
	Draft Choice:	Round 7, 2012	#227	WR Rishard Matthews	
2. April 28, 2012 (Draft I	Day Trade)				
Tennessee Receives:	Draft Choice:	Round 7, 2012	#211	DE Scott Solomon	
Minnesota Receives:	Draft Choice:	Round 6, 2013	#176	T David Quessenberry	Pick by Houston after trade from MIN to AZ to OAK to HOU

2011 TRADES

Trade Date/Teams	Compensation	Overa	II Player Selected	Note	
1. Sept. 3, 2011			-		
Tennessee Receives:	Player:	FB Quinn Johnson			
Green Bay Receives:	Draft Choice:	Conditional 2012 Pick	(none)	Conditions not a	met for Green Bay to receive pick

Trade Date/Teams	Compensation		Overa	II Player Selected	Note
1. April 24, 2010 (Draft	Day Trade)			-	
Tennessee Receives:	Draft Choice:	Round 4, 2010	#104	CB Alterraun Verner	
	Draft Choice:	Round 6, 2010	#176	QB Rusty Smith	
Seattle Receives:	Draft Choice:	Round 4, 2010	#111	DB Walter Thurmond	
	Draft Choice:	Round 6, 2010	#185	TE Anthony McCoy	
	Player:	RB LenDale Whi	te	· ·	
	Player:	DT Kevin Vickers	son		

TITANS TRADE HISTORY SINCE 1997

2009 TRADES

Trade Date/Teams	Compensation		Overal	Player Selected	Note
1. April 26, 2009 (Draft Da	ay)			_	
Tennessee Receives:	Draft Choice:	Round 3, 2009	#89	TE Jared Cook	
New England Receives:	Draft Choice:	Round 2, 2010	#47	LB Daryl Washington	Pick later traded to Arizona

2008 TRADES

Compensation		Overall	Player Selected	Note
ay)			-	
Draft Choice:	Round 4, 2008	#126	WR Lavelle Hawkins	
Player:	CB Pacman Jone	es		
Draft Choice:	Round 5, 2009	#166	DB Michael Hamlin	
av)				
• /	Round 4 2008	#103	DF William Haves	Pick originally from Atlanta
	,		,	r lok originally from Alama
Draft Choice:	Round 5, 2008	#157	G Roy Schuening	Pick later traded to St. Louis
	Draft Choice: Player: Draft Choice: praft Choice: Draft Choice: Draft Choice: Draft Choices:	Draft Choice: Round 4, 2008 Player: CB Pacman Jone Draft Choice: Round 5, 2009 ay) Draft Choice: Round 4, 2008 Draft Choice: Round 4, 2008 Draft Choices: Round 4, 2008	Draft Choice: Round 4, 2008 #126 Player: CB Pacman Jones Draft Choice: Round 5, 2009 #166 ay) Draft Choice: Round 4, 2008 #103 Draft Choices: Round 4, 2008 #124	Draft Choice: Round 4, 2008 #126 WR Lavelle Hawkins Player: CB Pacman Jones Draft Choice: Round 5, 2009 #166 DB Michael Hamlin ay) Draft Choice: Round 4, 2008 #103 DE William Hayes Draft Choices: Round 4, 2008 #124 CB Justin Tryon

2007 TRADES

Trade Date/Teams	Compensation		Overal	I Player Selected	Note	
1. Sept. 11, 2007				-		
Tennessee Receives:	Player:	DE Bryce Fisher				
Seattle Receives:	Draft Choice:	Round 6, 2008	#189	LS Tyler Schmitt		

2006 TRADES

Trade Date/Teams	Compensation		Overall	Player Selected	Note
1. April 29, 2006 (Draft D	ay)				
Tennessee Receives:	Draft Choice:	Round 2, 2006	#45	RB LenDale White	
	Draft Choice:	Round 4, 2006	#116	LB Stephen Tulloch	
Philadelphia Receives:	Draft Choice:	Round 2, 2006	#39	T Winston Justice	
2. April 30, 2006 (Draft D	Day)				
Tennessee Receives:	Draft Choice:	Round 6, 2007	#206	CB Ryan Smith	
Indianapolis Receives:	Draft Choice:	Round 7, 2006	#238	CB T.J. Rushing	Pick originally obtained from Ind. for Rocky Calmus
3. June 9, 2006					
Tennessee Receives:	Draft Choice:	Round 4, 2007	#128	WR Chris Davis	
Baltimore Receives:	Player:	QB Steve McNair	•		
4. Sept. 20, 2006					
Tennessee Receives:	Draft Choice:	Round 6, 2007	#204	DE Jacob Ford	
San Diego Receives:	Player:	QB Billy Volek			

Trade Date/Teams	Compensation		Overal	Player Selected	Note
1. April 6, 2005				-	
Tennessee Receives:	Draft Choice:	Round 5, 2005	#150	T Daniel Loper	
Kansas City Receives:	Player:	DE Carlos Hall			
2. April 23, 2005 (Draft D	ay)				
Tennessee Receives:	Draft Choice:	Round 2, 2005	#41	T Michael Roos	
	Draft Choice:	Round 4, 2005	#113	T David Stewart	
Detroit Receives:	Draft Choice:	Round 2, 2005	#37	DE Shaun Cody	
3. July 19, 2005					
Tennessee Receives:	Player:	RB Travis Henry			
Buffalo Receives:	Draft Choice:	Round 3, 2006	#70	CB Ashton Youboty	

TITANS TRADE HISTORY SINCE 1997

4. Sept. 3, 2005

Tennessee Receives: Draft Choice: Round 7, 2006 #238 CB T.J. Rushing Pick traded back to Ind. on April 30, 2006

Indianapolis Receives: Player: LB Rocky Calmus

2004 TRADES

Trade Date/Teams	Compensation		Overall	Player Selected	Note	
1. March 8, 2004						
Tennessee Receives:	Draft Choice:	Round 2, 2004	#42	DE Travis LaBoy		
New York Jets Receive:	Player:	WR Justin McCa	reins			
2. April 24, 2004 (Draft Day)						
Tennessee Receives:	Draft Choice:	Round 2, 2004	#40	TE Ben Troupe		
	Draft Choice:	Round 3, 2004	#71	DT Randy Starks		
	Draft Choice:	Round 4, 2004	#103	DE Bo Schobel		
	Draft Choice:	Round 5, 2004	#138	G Jacob Bell		
Houston Receives:	Draft Choice:	Round 1, 2004	#27	DE Jason Babin		
	Draft Choice:	Round 5, 2004	#159	T Sean Bubin	Pick later traded to Jacksonville	

2003 TRADES

Trade Date/Teams	Compensation		Overa	II Player Selected	Note
1. April 27, 2003 (Draft D					
Tennessee Receives:	Draft Choice:	Round 5, 2003	#154	S Donnie Nickey	Pick originally from Houston
	Draft Choice:	Round 7, 2003	#225	T Todd Williams	Pick originally from St. Louis
New England Receives:	Draft Choice:	Round 5, 2003	#164	C Dan Koppen	
_	Draft Choice:	Round 6, 2003	#201	QB Kliff Kingsbury	
	Draft Choice:	Round 7, 2003	#243	DT Ethan Kelley	

2002 TRADES

Trade Date/Teams	Compensation		Overa	II Player Selected	Note
1. April 20, 2002 (Draft	Day)				
Tennessee Receives:	Draft Choice:	Round 1, 2002	#15	DT Albert Haynesworth	
	Draft Choice:	Round 4, 2002	#115	CB Tony Beckham	
N.Y. Giants Receive:	Draft Choice:	Round 1, 2002	#14	TE Jeremy Shockey	

2001 TRADES

Trade Date/Teams	Compensation		Overall	Player Selected	Note
1. April 4, 2001 Tennessee Receives:	Plaver:	DE Kevin Carter			
St. Louis Receives:	Draft Choice:	Round 1, 2001	#29	DT Ryan Pickett	
2. Sept. 2, 2001 Tennessee Receives: Green Bay Receives:	Draft Choice: Player:	Round 7, 2002 DT Rod Walker	#240	DE Carlos Hall	
3. Sept. 2, 2001 Tennessee Receives: Carolina Receives:	Draft Choice Player:	Conditional Future S Perry Phenix	e Pick	(none)	Conditions not met for Tennessee to receive pick

Trade Date/Teams	Compensation		Overal	I Player Selected	Note
1. April 15, 2000 (Draft D	Day)			-	
Tennessee Receives:	Draft Choice:	Round 3, 2000	#68	TE Erron Kinney	
	Draft Choice:	Round 5, 2000	#135	S Aric Morris	
Philadelphia Receives:	Draft Choice:	Round 2, 2000	#61	G Bobby Williams	
2. Aug. 27, 2000					
Tennessee Receives:	Player:	C Gennaro DiNa	poli		
Oakland Receives:	Draft Choice:	Round 7, 2001	#229	WR Ken-Yon Rambo	

TITANS TRADE HISTORY SINCE 1997

1999 TRADES

Trade Date/Teams Compensation **Overall Player Selected** Note 1. April 17, 1999 (Draft Day) Tennessee Receives: Draft Choice: Round 2, 1999 #52 **DT John Thornton** Draft Choice: Round 4, 1999 #117 **CB** Donald Mitchell New England Receives: Draft Choice: Round 2, 1999 #46 **RB Kevin Faulk**

1998 TRADES

Trade Date/Teams Compensation Overall Player Selected Note

1. Sept. 1, 1998

Tennessee Receives: Draft Choice: Round 7, 2000 RB Mike Green

Chicago Receives: Player: LB Lemanski Hall

1997 TRADES

Trade Date/Teams	Compensation		Overall	Player Selected	Note		
1. Feb. 24, 1997							
Tennessee Receives:	Draft Choice:	Round 4, 1997	#98	WR Derrick Mason			
	Draft Choice:	Round 6, 1997	#165	TE Nicky Savoie	Pick later traded to New Orleans		
Atlanta Receives:	Player:	QB Chris Chandle	er	•			
2. April 19, 1997 (Draft Da	ay)						
Tennessee Receives:	Draft Choice:	Round 1, 1997	#18	DE Kenny Holmes			
	Draft Choice:	Round 3, 1997	#81	T Scott Sanderson			
	Draft Choice:	Round 4, 1997	#116	WR Keith Poole	Pick later traded to New Orleans		
	Draft Choice:	Round 6, 1997	#181	LB Dennis Stallings			
Kansas City Receives:	Draft Choice:	Round 1, 1997	#13	TE Tony Gonzalez			
•	Draft Choice:	Round 4, 1997	#110	QB Pat Barnes			
3. April 20, 1997 (Draft Day)							
Tennessee Receives:	Draft Choice:	Round 4, 1997	#107	DE Pratt Lyons			
New Orleans Receives:	Draft Choice:	Round 4, 1997	#116	WR Keith Poole	Pick originally from Kansas City		
	Draft Choice:	Round 6, 1997	#165	TE Nicky Savoie	Pick originally from Atlanta		

VETERAN FREE AGENCY HISTORY

2021

Players Signed (22)

OLB Ola Adeniyi (Pittsburgh) DL Denico Autry (Indianapolis) LB B.J. Bello (L.A. Chargers) WR Fred Brown (Denver)

DT Trevon Coley (N.Y. Jets)

LS Morgan Cox (Baltimore)

T Christian DiLauro (Pittsburgh) OLB Bud Dupree (Pittsburgh)

S Matthias Farley (N.Y. Jets)

DT Woodrow Hamilton IV (Carolina)

DT Bruce Hector (Carolina)

RB Brian Hill (Atlanta)

CB Janoris Jenkins (New Orleans)

CB Kevin Johnson (Cleveland)

DT Abry Jones (Jacksonville) CB Chris Jones (Minnesota)

T Kendall Lamm (Cleveland) WR Kalija Lipscomb (Green Bay)

CB Greg Mabin (Jacksonville)

LB Justin March (Dallas) CB Kevin Peterson (Arizona)

WR Josh Reynolds (L.A. Rams)

Players Lost (12)

OLB Jadeveon Clowney (Cleveland) WR Corey Davis (N.Y. Jets) DE Matt Dickerson (Las Vegas)

G/C Jamil Douglas (Buffalo)

DT DaQuan Jones (Carolina)

DB Joshua Kalu (N.Y. Giants)

CB Desmond King (Houston)

CB Chris Milton (N.Y. Giants)

TE MyCole Pruitt (San Francisco)

WR Kalif Raymond (Detroit)

TE Jonnu Smith (New England)

CB Tye Smith (Minnesota)

2020

Players Signed (7)

OLB Vic Beasley, Jr. (Atlanta)

DB Ibraheim Campbell (Green Bay)

DL Jack Crawford (Atlanta)

LB Nick Dzubnar (L.A. Chargers)

CB Johnathan Joseph (Houston)

RB Senorise Perry (Buffalo)

T Ty Sambrailo (Atlanta)

Players Lost (6)

T Jack Conklin (Cleveland) WR Darius Jennings (L.A. Chargers) DL Austin Johnson (N.Y. Giants) QB Marcus Mariota (Las Vegas) WR Tajaé Sharpe (Minnesota)

CB LeShaun Sims (Cincinnati)

2018

Players Signed (10)

Players Signed (7)

Players Lost (2)

DL Frank Herron (New England)

WR Cody Hollister (New England)

WR Adam Humphries (Tampa Bay)

TE Ryan Hewitt (Indianapolis)

G Rodger Saffold (L.A. Rams)

DL Brent Urban (Baltimore)

TE Luke Stocker (Atlanta)

G Quinton Spain (Buffalo)

OLB Cameron Wake (Miami)

CB Malcolm Butler (New England) WR Michael Campanaro (Baltimore)

LB Will Compton (Washington)

QB Blaine Gabbert (Arizona)

RB Dion Lewis (New England)

S Kendrick Lewis (Baltimore)

DL Bennie Logan (Kansas City)

G Kevin Pamphile (Tampa Bay)

OL Xavier Su'a-Filo (Houston) WR Nick Williams (Atlanta)

Players Lost (3)

DB Curtis Riley (N.Y. Giants)

VETERAN FREE AGENCY HISTORY

QB Brandon Weeden (Houston) LB Avery Williamson (N.Y. Jets)

2017

Players Signed (8)

LB Daren Bates (Oakland)
S Johnathan Cyprien (Jacksonville)
CB Demontre Hurst (Chicago)
OL Tim Lelito (New Orleans)
CB Logan Ryan (New England)
S Brynden Trawick (Oakland)
KR/WR Eric Weems (Atlanta)
NT Sylvester Williams (Denver)

Players Lost (9)

LB David Bass (Seattle)
T/G Byron Bell (Dallas)
CB Valentino Blake (N.Y. Giants)
TE Anthony Fasano (Miami)
C/G Brian Schwenke (Indianapolis)
LB Sean Spence (Indianapolis)
S Daimion Stafford (Pittsburgh)
G Chance Warmack (Philadelphia)
WR Kendall Wright (Chicago)

2016

Players Signed (7)

CB Brice McCain (Miami)
C Ben Jones (Houston)
QB Matt Cassel (Dallas)
WR Rishard Matthews (Miami)
LB Sean Spence (Pittsburgh)
CB Antwon Blake (Pittsburgh)
S Rashad Johnson (Arizona)

Players Lost (5)

LB Zach Brown (Buffalo)
FB Steven Johnson (Pittsburgh)
OL Joe Looney (Dallas)
DT Mike Martin (Philadelphia)
CB Coty Sensabaugh (Los Angeles)

2015

Players Signed (7)

T Byron Bell (Carolina)
CB Perrish Cox (San Francisco)
WR Harry Douglas (Atlanta)
TE Anthony Fasano (Kansas City)
WR Hakeem Nicks (Indianapolis)
OLB Brian Orakpo (Washington)
S Da'Norris Searcy (Buffalo)

Players Lost (3)

CB Brandon Ghee (Cincinnati) FB Collin Mooney (Atlanta) WR Nate Washington (Houston)

2014

Players Signed (8)

RB Dexter McCluster (Kansas City)
DL Al Woods (Pittsburgh)
QB Charlie Whitehurst (San Diego)
LB Wesley Woodyard (Denver)
T Michael Oher (Baltimore)
LB Shaun Phillips (Denver)
G/C Eric Olsen (Pittsburgh)
WR Brian Robiskie (Atlanta)

Players Lost (4)

CB Alterraun Verner (Tampa Bay) WR Damian Williams (Miami) WR Kenny Britt (St. Louis) QB Rusty Smith (N.Y. Giants)

2013

Players Signed (14)

S George Wilson (Buffalo)
LB Moise Fokou (Indianapolis)
RB Shonn Greene (N.Y. Jets)
DT Sammie Hill (Detroit)
G Andy Levitre (Buffalo)
TE Delanie Walker (San Francisco)
G/C Rob Turner (St. Louis)
QB Ryan Fitzpatrick (Buffalo)
S Bernard Pollard (Baltimore)
DE Ropati Pitoitua (Kansas City)
WR Kevin Walter (Houston)
C/G Chris Spencer (Chicago)
RB Jalen Parmele (Jacksonville)

Players Lost (5)

TE Jared Cook (St. Louis)
LB Zac Diles (Kansas City)
G Leroy Harris (Detroit)
DT Sen'Derrick Marks (Jacksonville)
DE Jarius Wynn (San Diego)

DT Antonio Johnson (Indianapolis)

2012

Players Signed (7)

G Steve Hutchinson (Minnesota)
DE Kamerion Wimbley (Oakland)
DE Leger Douzable (Jacksonville)
LB Zac Diles (Indianapolis)
G Kyle DeVan (Philadelphia)
C Jon Cooper (Minnesota)
S Aaron Francisco (Detroit)

Players Lost (6)

WR Donnie Avery (Indianapolis)
CB Cortland Finnegan (St. Louis)
S Chris Hope (Atlanta)
DE William Hayes (St. Louis)
DE Jason Jones (Seattle)
LB Barrett Ruud (Seattle)

2011

Players Signed (11)

QB Matt Hasselbeck (Seattle)
DT Shaun Smith (Kansas City)
TE Daniel Graham (Denver)
LB Barrett Ruud (Tampa Bay)
CB Frank Walker (Minnesota)
S Jordan Babineaux (Seattle)
T Pat McQuistan (Miami)
S Anthony Smith (Green Bay)
T Adam Terry (Jacksonville)
RB Kestahn Moore (Washington)
WR Kevin Curtis (Kansas City)

Players Lost (4)

DE Jason Babin (Philadelphia) QB Kerry Collins (Indianapolis) LB Stephen Tulloch (Detroit) TE Bo Scaife (Cincinnati)

2010

Players Signed (6)

LB Will Witherspoon (Philadelphia)
P/K Ricky Schmitt (San Francisco)
DE Jason Babin (Philadelphia)
CB Tye Hill (Atlanta)
QB Chris Simms (Denver)
TE Sean Ryan (Washington)

Players Lost (2)

DE Kyle Vanden Bosch (Detroit)

TE Alge Crumpler (New England)

2009

Players Signed (5)

CB DeMarcus Faggins (Houston) DT Jovan Haye (Tampa Bay) WR Mark Jones (Carolina) QB Patrick Ramsey (Denver) WR Nate Washington (Pittsburgh)

Players Lost (6)

CB Chris Carr (Baltimore)
DT Albert Haynesworth (Washington)
WR Brandon Jones (San Francisco)
CB Eric King (Detroit)
T Daniel Loper (Detroit)
QB Chris Simms (Denver)

2008

Players Signed (7)

TE Dwayne Blakley (Atlanta)
CB Chris Carr (RFA-Oakland)
TE Alge Crumpler (Atlanta)
DE Jevon Kearse (Philadelphia)
WR Justin McCareins (N.Y. Jets)
OT Jake Scott (Indianapolis)
LB Josh Stamer (Buffalo)

Players Lost (8)

RB Chris Brown (Houston)
LB Gilbert Gardner (Detroit)
TE Ben Hartsock (Atlanta)
DE Travis LaBoy (Arizona)
DE Antwan Odom (Cincinnati)
DT Randy Starks (Miami)
TE Ben Troupe (Tampa Bay)

2007

Players Signed (6)

LB Ryan Fowler (RFA-Dallas) WR Justin Gage (Chicago) CB Nick Harper (Indianapolis) CB Kelly Herndon (Seattle) QB Tim Rattay (Tampa Bay) S Bryan Scott (New Orleans)

Players Lost (3)

WR Drew Bennett (St. Louis) DT Robaire Smith (Cleveland) WR Bobby Wade (Minnesota)

2006

Players Signed (4)

WR David Givens (New England) S Chris Hope (Pittsburgh) C Kevin Mawae (N.Y. Jets) LB David Thornton (Indianapolis)

Players Lost (4)

LB Rocky Boiman (Dallas) C Justin Hartwig (Carolina) LB Brad Kassell (N.Y. Jets) S Tank Williams (Minnesota)

2005

Players Signed (1)

DE Kyle Vanden Bosch (Arizona)

Players Lost (4)

RB Antowain Smith (New Orleans) WR Eddie Berlin (Chicago) CB Andre Dyson (Seattle)

VETERAN FREE AGENCY HISTORY

TE Shad Meier (New Orleans)

2004

Players Signed (0)

Players Lost (2)

DE Jevon Kearse (Philadelphia) DT Robaire Smith (Houston)

2003

Players Signed (0)

Players Lost (5)

WR Kevin Dyson (Carolina) DT John Thornton (Cincinnati) CB Dainon Sidney (Buffalo) CB Donald Mitchell (Dallas) S Rich Coady (Indianapolis)

2002

Players Signed (4)

S Lance Schulters (San Francisco) FB Greg Comella (N.Y. Giants) C Jeff Smith (Jacksonville) RB Robert Holcombe (St. Louis)

Players Lost (4)

DT Jason Fisk (San Diego) DT Josh Evans (N.Y. Jets) LB Greg Favors (Indianapolis) C Kevin Long (Jacksonville)

2001

Players Signed (2)

K Joe Nedney (Carolina) CB DeRon Jenkins (San Diego)

Players Lost (2)

DE Kenny Holmes (N.Y. Giants) CB Denard Walker (Denver)

2000

Players Signed (2)

LB Randall Godfrey (Dallas) T Fred Miller (St. Louis)

Players Lost (5)

LB Joe Bowden (Dallas) LB Doug Colman (Oakland) S Anthony Dorsett (Oakland) TE Jackie Harris (Dallas) T Jon Runyan (Philadelphia)

1999

Players Signed (5)

DT Jason Fisk (Minnesota) DT Mike Jones (New England) FB Lorenzo Neal (Tampa Bay) QB Neil O'Donnell (Cincinnati) DE Mike Frederick (Jets)

Players Lost (3)

DE Anthony Cook (Washington) C Mark Stepnoksi (Dallas) DT Gary Walker (Jacksonville)

1998

Players Signed (3)

TE Jackie Harris (Tampa Bay) P Craig Hentrich (Green Bay) WR Yancey Thigpen (Pittsburgh)

Players Lost (1)

G Kevin Donnalley (Miami)

1997

Players Signed (2)

QB Dave Krieg (Chicago) LB Lonnie Marts (Tampa Bay)

Players Lost (2)

LB Michael Barrow (Carolina)
CB Cris Dishman (Washington)

1996

Players Signed (4)

WR Willie Davis (Kansas City) RB Ronnie Harmon (San Diego) S Rafael Robinson (Seattle) P Reggie Roby (Tampa Bay)

Players Lost (1)

LB Eddie Robinson (Jacksonville)

1995

Players Signed (5)

QB Chris Chandler (Rams) KR Mel Gray (Detroit) C Mark Stepnoski (Dallas) T Irv Eatman (Atlanta) WR Derek Russell (Denver)

Players Lost (5)

LB Lamar Lathon (Carolina) S Bo Orlando (San Diego) DE Tim Roberts (New England) G Bill Schultz (Denver) RB Lorenzo White (Cleveland)

199

Players Signed (5)

TE Pat Carter (Rams)
P Rich Camarillo (Arizona)
QB Sean Salisbury (Minnesota)
DE Kenny Davidson (Pittsburgh)
RB Todd McNair (Kansas City)

Players Lost (3)

DE William Fuller (Philadelphia) DE Sean Jones (Green Bay) P Greg Montgomery (Detroit)

1993

Players Signed (2)

WR Willie Drewrey (Tampa Bay) LB Robert Lyles (Atlanta)

Players Lost (3)

LB Rick Graf (Washington)
CB Jerry Gray (Tampa Bay)
T Don Maggs (Denver)

1992

Plan B

Players Signed (3)

CB Jerry Gray (Los Angeles) WR Jeff Query (Green Bay) RB Spencer Tillman (San Francisco)

Players Lost (4)

LB Eric Fairs (Buffalo) WR Drew Hill (Atlanta) WR Alex Johnson (New England) WR Tony Jones (Atlanta)

1991

Plan B

Players Signed (7)

DE Robert Banks (Cleveland) S Eric Bergeson (Atlanta) LB Rick Graf (Miami) S John Hagy (Buffalo) WR Richard Johnson (Detroit) WR Cedric Jones (New England) RB Kerry Porter (Denver)

Players Lost (4)

CB Steve Brown (San Francisco) RB Victor Jones (New England) S Brett Tucker (Buffalo) K Tony Zendejas (Los Angeles)

1990

Plan R

Players Signed (8)

S David Arnold (Pittsburgh)
WR Bernard Ford (Dallas)
WR Carl Harry (Washington)
DE Ezra Johnson (Indianapolis)
S Terry Kinard (Giants)
S Leander Knight (Jets)
WR Geral McNeil (Cleveland)
G Tommy Robinson (Atlanta)

Players Lost (7)

S Jeff Donaldson (Chiefs)
S Tracey Eaton (Arizona)
FB Tracy Johnson (Atlanta)
TE Bob Mrosko (Giants)
DE Anthony Spears (Dallas)
TE Chris Verhulst (Denver)
C/G George Yarno (Green Bay)

1989

Plan B

Players Signed (7)

FB Carl Byrum (Buffalo)
DE Mark Garalczyk (Jets)
WR Kenny Jackson (Philadelphia)
TE Calvin Magee (Tampa Bay)
LB Matt Monger (Jets)
DE/TE Colin Scotts (Arizona)
C/G George Yarno (Atlanta)

Players Lost (13)

DE Robert Banks (Cleveland)
S Keith Bostic (Indianapolis)
LB Toby Caston (Detroit)
LB Kurt Crain (Green Bay)
T John Davis (Buffalo)
WR Willie Drewrey (Tampa Bay)
LB Mark Dusbabek (Minnesota)
QB Brent Pease (Miami)
RB Spencer Tillman (San Francisco)
T David Viaene (New England)
FB Ray Wallace (Pittsburgh)
T Doug Williams (Seattle)
TE Jamie Williams (San Francisco)

ALL-TIME COACHES ROSTER

Andrus, Bart	
April, Bobby	
# Armstrong, Neill	
Aukerman, Craig	
Baggett, Charlie	
Baugh, Sammy	
Beatty, Bruce	
Beightol, Larry	
Bell, Brian	
Bettis, Tom	1986-87, '93-94
# Biles, Ed	
Blaney, Brandon	
Boghosian, Sam	
Booker, Scott	
Bostad, Bob Bourgeois, Andy	
Bowen, Shane	
Bratkowski, Bob	
Breaux, Don	
Brown, Greg	
Brown, Steve	
Bugel, Joe	
Burke, Matt	
Bush, Frank19	
Byner, Earnest	
Callahan, Ray	
Campbell, Hugh	
Carpenter, Lew	
Carter, Keith	
# Cecil, Chuck	
Childress, Joe	
Cioffi, Louie	
* Chow, Norm	
Conkright, W.F. "Red"	
Coombs, Kerry	
* Coury, Dick	
Croom, Sylvester	2013-17
Crow, Ryan	2018-20
Cunningham, Gunther	2001-03
* Dalton, O. Kay	1983-84
Devlin, John	
Devore, Hugh	
Dews, Tony	2018-20
Dickson, George	
Downing, Todd	
Dry, F.A	
Durden, Earnel	
Eason, Nick	
# Eddy, Jim	
Edwards, Matt	
Ettinger, John	
* Faragalli, Joe	
#\$ Fisher, Jeff	
Fuller, Curtis	
Gaines, Gene	
Galbraith, MartyGambold, Bob	
Gannon, Jonathan	
Gee, Mondray	
Gilbert, O'Neill	
* Gilbride, Kevin	
Gillman, Sid	
# Glanville, Jerry	
Graves, Fred	
# Gray, Jerry19	
Grimm, Russ	
Haslett, Jim	
Hauck, Tim	2009-10
* Heimerdinger, Mike	2000-04, '08-10
Helton, Kim	

Henley, Chandler	2018-20
Henning, Dan	1972
Henshaw, George 1997	'-05, 2013
* Hill, King	1971-80
Hoffman, Steve	
Houston, Ken	
# Horton, Ray	
Huff, Gary	
Hughes, Ed	
Ivy, Frank "Pop"	
Jackson, Frisman	
Jackson, Milt	
Jackson, Steve	
James, Ned	2002-05
* Jamieson, Dick	1986-87
Jefferson, Shawn	
Johnson, Craig	
Jones, June	
Jones, Ronnie	
Kaczor, Nate	
Kuhr, Zak	2020
* LaFleur, Matt	
# LeBeau, Dick	
Lemm, Wally	
Lemmerman, Bruce	
* Loggains, Dowell	2008-13
London, Charles	
Lowry, Alan	
Madro, Joe	
Matthews, Bruce	
Matthews, Cannon	2014-15
Maxie, Brett	
McCalmon, Miller	1986-87
McCullough, Ken	
McFadin, "Bud" Lewis	1966-70
McGinnis, Dave	
McKenzie, Tyrone	
McNulty, John	
* Michael, Jason	
Midget, Anthony	
Millard, Keith	
Miller, Burnie	
Moore, Rob	
\$ Mularkey, Mike	
\$ Munchak, Mike	
# Nolan, Dick	
Norris, Rex	
Novak, Frank	
O'Hara, Pat	
Padilla, Bob	
* Palmer, Chris1990-92	
Pardee, Jack	
Parlavecchio, Chet	
Patullo, Kevin	
Peccatiello, Larry	
# Pees, Dean	
Pees, Matt	
Pendergast, Clancy	
Perry, Rod	
Peterson, Bill	
Petitbon, Richie	
# Phillips, O.A. "Bum"	
Phillips, Wade	
Piraino, Frank	
Pitts, Elijah	
Polsfoot, Fran 1968-	
Porter, Taylor	
Purnell, Russ	
Ragone, Dave	
Rann Vic	1983

Reese, Floyd	1986-89
* Rhome, Jerry	1995-96
Rice, George	
Roberts, Al	
Robertson, Marcus	
•	
Robinson, Wayne	
* Robiskie, Terry	
Rocker, Tracy	
# Ryan, Buddy	
Rymkus, Lou196	0-61, '65
Saban, Nick	
#* Schlinkman, Walt	1960-63
1965-	71, 1976
# Schwartz, Jim	1000_08
Selcer, Dick	
Sherman, Ray1988-89,	2005-02
* Shipp, Ken	19//-/0
Shively, Doug	
* Shofner, Jim	
# Sidwell, Steve	
Simmons, Warren	
Simpson, Jackie	
Skipper, Jim	.2011-12
* Smith, Arthur	
Smith, Giff	
Smith, Jerry	
Smith, Richard	
Smith, Sherman	
Spanos, Lou	
Speedie, Mac	
Spencer, Joe	
Stanley, Jim	
Staub, Ralph	
Steber, John	
* Steckel, Les	1995-99
Steckel, Luke	2014-20
Stewart, Rayna	2009-10
Streicher, John	2018-20
# Studley, Chuck	
Sullivan, Mike	
Taylor, Hugh "Bones"	
Thomas, Pat	
Townsend, Deshea	
Tucker, Jason	
Valero, Art	
Vinklarek, Ronnie	
\$ Vrabel, Mike	
# Wallner, Fred	1960-61
Walsh, Bill	1983-86
Walters, Steve	1999-05
Washburn, Jim	
Watterson, Steve	
Wessman, Richie	
\$ Whisenhunt, Ken	
# Williams, Gregg	.00 2013
Williams, Terrell	
Willis, Keith	
Withers, Everett	
Woolley, Joe	
Young, Bob	
Young, John Paul	
Yowarsky, Walt	
Zernhelt, John	2006-12
Zwahlen, Ernie	1971
* In diagram officers in a second in standard division	

^{*} Indicates offensive coordinator during tenure # Indicates defensive coordinator during tenure \$ Indicates head coach during tenure

ALL-TIME HEAD COACHES SUMMARY							
СОАСН	YEARS	WON	LOST	TIED	PCT.	PTS.	ALLOWED
Lou Rymkus*	1960-61	12	7	1	.625	546	414
Wally Lemm	1961, 1966-70	38	40	4	.487	1,785	1,702
Frank "Pop" Ivy	1962-63	17	12	0	.586	706	662
Sammy Baugh	1964	4	10	0	.285	310	355
Hugh "Bones" Taylor	1965	4	10	0	.285	298	429
Ed Hughes	1971	4	9	1	.321	251	330
Bill Peterson**	1972-73	1	18	0	.052	241	553
Sid Gillman	1973-74	8	15	0	.347	358	556
O.A. "Bum" Phillips	1975-80	59	38	0	.608	1,857	1,741
Ed Biles***	1981-83	8	23	0	.258	526	774
Chuck Studley	1983	2	8	0	.200	179	286
Hugh Campbell****	1984-85	8	22	0	.266	487	787
Jerry Glanville	1985-89	35	35	0	.500	1,535	1,637
Jack Pardee#	1990-94	44	35	0	.556	1,771	1,418
Jeff Fisher	1994-2010	147	126	0	.538	5,872	5,719
Mike Munchak	2011-13	22	26	0	.458	1,017	1,069
Ken Whisenhunt##	2014-15	3	20	0	.130	379	597
Mike Mularkey	2015-17	21	22	0	.488	925	1,054
Mike Vrabel	2018-20	31	21	0	.596	1,288	1,153
TOTALS	1960-2020	468	497	6	.485	20,331	21,236
(includes postseason)							

^{*} Released after five games in 1961

Released after 10 games in 1994 ## Released after seven games in 2015



Mike Vrabel was hired as head coach in January 2018 and has led the team to back-to-back playoff appearances in 2019 and 2020.

^{**} Released after five games in 1973

^{***} Resigned after six games in 1983
**** Released after 14 games in 1985

	A	22/44	Battle, Jackie, RB, Houston, 2013-14
92	Abdesmad, Mehdi, DE, Boston College, 2016	63	Baumgartner, Steve, DE, Purdue, 1977-79
56	Abraham, Robert, LB, N.C. State, 1982-87	78	Beams, Byron, DT, Notre Dame, 1961
67	Ackerman, Tom, G, Eastern Washington, 2002-03	44	Beasley Jr., Vic, OLB, Clemson, 2020
58	Adibi, Xavier, LB, Virginia Tech, 2012	11	Beathard, Pete, QB, Southern California, 1967-69
38	Afalava, Al, S, Oregon State, 2012	17	Beck, Braden, K, Stanford, 1971
		24	Beckham, Tony, CB, Wisconsin-Stout, 2002-05
86 25/20	Akiu, Mike, WR, Hawaii, 1985-86	81/88	Beirne, Jim, WR, Purdue, 1968-73, 1975-76
95/88	Aldridge, Allen, DE, Prairie View, 1971-72	33	Bell, Billy, CB, Lamar, 1989
79	Aldridge, Kevin, DE/DT, Southern Methodist, 2002	76	Bell, Byron, OL, New Mexico, 2015-16
36	Aldridge, Melvin, S, Murray State, 1993	60	Bell, Jacob, G/T , Miami (Ohio), 2004-07
38	Alexander, Dan, RB/FB, Nebraska, 2001	57	Belotti, George, C, Southern California, 1960-61
19	Alexander, Willie, CB, Alcorn A&M, 1971-79	83/19	The state of the s
76/80	Allen, Dalva, DE, Houston, 1960-61		Bennett, Drew, WR, UCLA, 2001-06
31	Allen, Gary, RB, Hawaii, 1982	52/50	Benson, Duane, LB, Hamline, 1974-76
73	Allen, George, DT, West Texas State, 1966-67	82	Berlin, Eddie, WR, Northern Iowa, 2001-04
29	Allen, Patrick, CB, Utah State, 1985-90	83	Bergey, Bruce, DT, UCLA, 1971
8	Allen, Ryan, P, Louisiana Tech, 2020	65	Bethea, Elvin, DE, North Carolina A&T, 1968-83
56	Allred, Colin, LB, Baylor, 2007-10	4	Beverly, David, P, Auburn, 1974
76	Alm, Jeff, DT, Notre Dame, 1990-93	82	Billingsley, Ron, DT, Wyoming, 1971-72
84/82	Alston, Mack, TE, Maryland State, 1973-76	54	Bingham, Gregg, LB, Purdue, 1973-84
54/64	Amano, Eugene, C/G, S.E. Missouri State, 2004-12	21	Birdsong, Craig, S, North Texas State, 1987
88	Amaro, Jace, TE, Texas Tech, 2016	2	Bironas, Rob, K, Georgia Southern, 2005-13
58	Amato, Ken, LS, Montana State, 2003-11	23	Bishop, Blaine, S, Ball State, 1993-2001
12	Amundson, George, RB, Iowa State, 1973-74	66	Bishop, Sonny, G, Fresno State, 1964-69
14	Anderson, Billy, QB, Tulsa, 1967	95	Blackson, Angelo, DE, Auburn, 2015-16
1	Anderson, Gary, K, Syracuse, 2003-04	27	Blahak, Joe, S, Nebraska, 1973
22	Anderson, Herbie, CB, Texas A&I, 1991	47	Blake, Valentino, CB, Texas El Paso
 57	Anderson, James, LB, Virginia Tech, 2014	84	Blakley, Dwayne, TE, Missouri, 2008
83	Anderson, Warren, WR, West Virginia State, 1978	16	Blanda, George, QB, Kentucky, 1960-66
26	Andrews, Antonio, RB, Western Kentucky, 2014-16	42	Blanks, Sid, RB, Texas A&I, 1964-68
70	Appleton, Scott, DT, Texas, 1964-66	41	Blasingame, Khari, FB/RB, Vanderbilt, 2019-20
32/22	Archie, Mike, RB, Penn State, 1996-98	52	Bockwoldt, Colby, LB, Brigham Young, 2006
32/22 39		50	Boiman, Rocky, LB, Notre Dame, 2002-05
39 86/87	Armstrong, Adger, RB, Texas A&M, 1980-82	33	Booker, Michael, CB, Nebraska, 2000-01
	Arnold, Walt, TE, New Mexico, 1982-83	39	Borders, Breon, CB, Duke, 2020
84	Atchason, Jack, TE, Western Illinois, 1960	25	Bostic, Keith, S, Michigan, 1983-88
48	Atkins, Bob, S, Grambling, 1970-75	37	Botchan, Ron, LB, Occidental, 1961
96	Atkins, James, DT, Virginia Union, 2002-03	77	Boucher, Scott, G, N.E. Louisiana*, 1987
31	Aubrey, Josh, S, Stephen F. Austin, 2015	58/59	Bowden, Joe, LB, Oklahoma, 1992-99
61	Autry, Hank, C, Southern Mississippi, 1969-70	52	Boyette, Garland, LB, Grambling, 1966-72
82	Avery, Donnie, WR, Houston, 2011	85	Brabham, Danny, LB, Arkansas, 1963-67
42	Avery, Steve, FB, Northern Michigan, 1989	87	Brackett, Brett, TE, Penn State, 2014
56	Ayers, Akeem, LB, UCLA, 2011-14	10	Bradshaw, Craig, QB, Utah State, 1980
		58	Brantley, John, LB, Georgia, 1989
	В	52	Brazile, Robert, LB, Jackson State, 1975-84
33	Babb, Gene, LB, Austin College, 1962-63		
93	Babin, Jason, DE, Western Michigan, 2010	62 21	Brewer, Aaron, G/C, Texas State, 2020
26	Babineaux, Jordan, S, Southern Arkansas, 2011-12		Brezina, Bobby, RB, Houston, 1963
80/11	Bailey, Harold, WR, Oklahoma State, 1981-83	92	Briehl, Tom, LB, Stanford, 1985-87
82	Bailey, Mario, WR, Oklahoma State, 1961-63	48	Brinkley, Beau, LS, Missouri, 2012-20
57	Bailey, Patrick, LB, Duke, 2010-13	18	Britt, Kenny, WR, Rutgers, 2009-13
3 <i>1</i> B		83	Broadnax, Jerry, TE, Southern, 1974
	Baker, Ed, QB, Lafayette, 1972	35	Brock Sr., Tramaine, CB, Belhaven, 2019
75 0.4	Baker, Jesse, DE, Jacksonville State (Ala.), 1979-87	88	Brooks, Billy, WR, Oklahoma, 1981
84	Baker, Johnny, LB, Mississippi State, 1963-66	73	Brooks, Leo, DT, Texas-Austin, 1970-72
83	Baker, Melvin, WR, Texas Southern, 1976	11	Brown, A.J., WR, Mississippi, 2019-20
99	Bakhtiari, Eric, DE, San Diego, 2009	29	Brown, Chris, RB, Colorado, 2003-07
70	Baldridge, Daniel, T, Marshall, 2012	22	Brown, Don, RB, Houston, 1960
98	Ball, Dave, DE, UCLA, 2008-12	33	Brown, Gary, RB, Penn State, 1991-95
40	Banfield, Tony, CB, Oklahoma State, 1960-65	55	Brown, Jayon, LB, UCLA, 2017-20
36	Banks, Chuck, FB, West Virginia Tech, 1987	79	Brown, Kareem, DL, Miami (Fla.), 2010
97	Banks, Robert, DE, Notre Dame, 1988	84	Brown, Larry, TE, Georgia, 1999-2000
49/86	Barber, Mike, TE, Louisiana Tech, 1976-81	17/89	Brown, Reggie, WR, Alabama State, 1993-94
28	Barclay, Chris, RB, Wake Forest, 2007	27	Brown, Sonny, S, Oklahoma, 1987
81	Barden, Brandon, TE, Vanderbilt, 2012-13	24	Brown, Steve, CB, Oregon, 1983-90
3	Barnard, Austin, K/P, Samford, 2018	22	Brown, Tony, CB, Fresno State, 1992-93
58	Barnes, Pete, LB, Southern, 1967-68	97	Brown, Tony, DT, Memphis, 2006-10
22/32	Barnes, Tomur, CB, North Texas, 1994-97	55	Brown, Zach, LB, North Carolina, 2012-15
56/51	Barrow, Micheal, LB, Miami (Fla.), 1993-96	38	Bryant, Domingo, S, Texas A&M, 1987-88
51	Bass, David, LB, Missouri Western State, 2015-16	81	Bryant, Steve, WR, Purdue, 1982-84
27	Bass, Glen, WR, East Carolina, 1967-68	53	Bulluck, Keith, LB, Syracuse, 2000-09
53/56	Bates, Daren, LB, Auburn, 2017-20		Burke, Edward, G, Notre Dame, 1964
17/13	Rateon Cameron WR Texas Tech 2018-20	l	,, _, 11010

	REE IIIIE I E		
58	Burnett, Kaelin, LB, Nevada, 2014	20	Compton, Dick, WR, McMurray, 1965
			• • • • • • • • • • • • • • • • • • • •
25	Burrell, Ode, RB, Mississippi State, 1964-69	51/53	Compton, Will, LB, Nebraska, 2018, 2020
00	Burrough, Ken, WR, Texas Southern, 1971-81	78	Conklin, Jack, T, Michigan State, 2016-19
68	Burton, AI, DE, Bethune-Cookman, 1976	77	Conover, Sean, DE, Bucknell, 2006-07
94	Burton, Kendrick, DE, Alabama, 1996	78	Cook, Anthony, DE/DT, South Carolina State, 1995-98
94	Bush, Frank, LB, N.C. State, 1985-86	89	Cook, Jared, TE, South Carolina, 2009-12
87		98	
	Butler, Jim, TE, Tulsa, 1972		Cooks, Rayford, DE, North Texas State*, 1987
21	Butler, Malcolm, CB, West Alabama, 2018-20	8	Cooper, Joe, K, Cal-Berkeley, 1984
2	Butler, Skip, K, Texas-Arlington, 1972-77	51	Cordova, Jorge, LB, Nevada, 2007
35	Butts, Marion, RB, Florida State, 1995	57	Corker, John, LB, Oklahoma State, 1980-82
31	Byard, Kevin, S, Middle Tennessee State, 2016-20	44/40	Correa, Kamalei, OLB, Boise State, 2018-20
83	Byrd, Isaac, WR, Kansas, 1997-99	33	Cotney, Mark, S, Cameron State, 1975
71	Byrd, Richard, DT, Southern Mississippi, 1985-89	76	Cowlings, Al, LB, Southern California, 1973-74
		29/20	Cox, Perrish, CB, Oklahoma State, 2015-16
	<u>C</u>	40	Craft, Donnie, RB, Louisville, 1982-83
40		89	Craig, Dobie, WR, Howard Payne, 1964
40	Cain, Jeremy, FB/LS, Massachusetts, 2007	48	Cramer, Casey, TE, Dartmouth, 2006-08
79	Caldwell, Bryan, DE, Arizona State, 1984	94	Crawford, Jack, DE, Penn State, 2020
87	Calico, Tyrone, WR, Middle Tennessee State, 2003-05		
54	Calmus, Rocky, LB, Oklahoma, 2002-04	59	Croyle, Phil, LB, Cal-Berkeley, 1971-73
16	Camarillo, Rich, P, Washington, 1994-95	29	Cruikshank, Dane, DB, Arizona, 2018-20
34	Campbell, Earl, RB, Texas, 1978-84	83	Crumpler, Alge, TE, North Carolina, 2008-09
	• • • • • • • • • • • • • • • • • • • •	40	Cudjoe-Virgil, Yannik, LB, Maryland, 2015
37	Campbell, Tommie, CB, California (Pa.), 2011-13	78	Culp, Curley, DT, Arizona State, 1974-80
35	Campbell, Woody, RB, Northwestern, 1967-71	78	Culpepper, Ed, DT, Alabama, 1962-63
20	Cannon, Billy, RB, Louisiana State, 1960-63		
14	Carlson, Cody, QB, Baylor, 1987-94	49	Cunningham, Dick, LB, Arkansas, 1973
26	Carpenter, Rob , RB, Miami (Ohio), 1977-81	53	Curran, Rennie, LB, Georgia, 2010
29	Carr, Chris, DB, Boise State, 2008	20	Currier, Bill, DB, South Carolina, 1977-79
		50	Curry, Bill, C, Georgia Tech, 1973
63	Carr, Levert, T, No. Central State, 1972-73	81	Curtis, Kevin, WR, Utah State, 2011
44	Carraway, Josh, OLB, Texas Christian, 2017	80	Cutsinger, Gary, DE, Oklahoma State, 1962-68
53	Carrell, John, LB, Texas Tech, 1966		
88	Carrington, Ed, TE, Virginia, 1969	37	Cyprien, Johnathan, S, Florida International, 2017-18
63	Carroll, Ronnie, G/DT, Sam Houston State, 1974-75	1	
82	Carson, John, TE, Georgia, 1960	1	<u>D</u>
58		13	Daft, Kevin, QB, California-Davis, 1999
	Carter, David, C, Western Kentucky, 1977-84		
93	Carter, Kevin, DE, Florida, 2001-04	12	Daniel, Trevor, P, Tennessee, 2020
85	Carter, Pat, TE, Florida State, 1994	87	Darby, AI, WR, Florida, 1976
41	Carwell, Larry, CB, Iowa State, 1967-68	85	Darrington, Chris, WR, Weber State*, 1987
99	Casey, Jurrell, DT, Southern California, 2011-19	88	Daum, Mitch, TE, Wyoming, 1987
87	Casper, Dave, TE, Notre Dame, 1980-83	66	Davidson, Greg, C, North Texas, 1980-82
16	Cassel. Matt, QB, Southern California, 2016-17	90	Davidson, Kenny, DE, Louisiana State, 1994-95
88		71	
	Caster, Rich, WR, Jackson State, 1978-80		Davidson, Pete, WR, Citadel, 1960
56/90	Caston, Toby, LB, Louisiana State, 1987-88	12	Davis, Austin, QB, Southern Mississippi, 2018
51	Caveness, Ron, LB, Arkansas, 1966-68	12	Davis, Bob, QB, Virginia, 1967-69
26	Cecil, Chuck, S, Arizona, 1995	77	Davis, Bruce, T, UCLA, 1987-89
57	Chamberlin, Frank, LB, Boston College, 2000-02	17	Davis, Chris, WR, Florida State, 2007-09
	Chancelor, Ken, C, Houston, 1964	84	Davis, Corey, WR, Western Michigan, 2017-20
12	Chandler, Chris, QB, Washington, 1995-96	84	Davis, Donnie, TE, Southern, 1970
25	Charles, John, S, Purdue, 1971-74	72	Davis, Hall, DE, Louisiana-Lafayette, 2010
57	Cheek, Richard, G, Auburn, 1972	73	Davis, John, G/C, Georgia Tech, 1987-88
22	Cheeks, B.W., RB, Texas Southern, 1965	58	Davis, Marvin, LB, Southern, 1974
79	Childress, Ray, DL, Texas A&M, 1985-95	30	Davis, Mike, CB, Cincinnati, 1994
55/58	Cindrich, Ralph, LB, Pittsburgh, 1973-75	64	Davis, Nate, G, Charlotte, 2019-20
42	Clark, Boobie, RB, Bethune-Cookman, 1979-80	12	Davis, Rashard, WR, James Madison, 2019
96	Clauss, Jared, DT, Iowa, 2004-05	86/84	Davis, Willie, WR, Central Arkansas, 1996-98
69	Clayton, Zach, DT, Auburn, 2011	39/28	Dawkins, Dalyn, RB, Colorado State, 2018-19
31	Cline, Doug, LB, Clemson, 1960-66	34/33	Dawkins, Joe, RB , Wisconsin, 1970-71, 1976
24	Clinton, Charles, CB, San Jose State*, 1987	66	Dawson, Doug, G, Texas, 1990-93
99	Clowney, Jadeveon, OLB, South Carolina, 2020	75	Dawson, Keyunta, DE, Texas Tech, 2012-13
29	Coady, Rich, S, Texas A&M, 2002	20	Dawson, Rhett, WR, Florida State, 1972
23	Cobb, David, RB, Minnesota, 2015	67	Dean, Jimmy, DE, Texas A&M, 1978
35	Cobble, Eric, RB, S.W. Texas State*, 1987	87	Decker, Eric, WR, Minnesota, 2017
16	Cochrane, Kelly, QB, Miami (Fla.), 1972	3	Del Greco, Al, K, Auburn, 1991-2000
86/85	Coffman, Chase, TE, Missouri, 2014-15	23	Dempsey, Tom, K, Palomar J.C., 1977
39	Cole, Lee, CB, Arizona State, 1996	62	DeVan, Kyle, C/G, Oregon State, 2012
87	Cole, Linzy, WR, Texas Christian, 1971	88	Dewveall, Willard, TE, Southern Methodist, 1961-64
17/80	Coleman, Chris, WR, N.C. State, 2000-01	35	Dickenson, Bo, RB, Southern Mississippi, 1963
59	Colman, Doug, LB, Nebraska, 1999	42	Dickerson, Dorin, TE, Pittsburgh, 2015
87	Coleman, Pat, WR, Mississippi, 1990-94	92	Dickerson, Matt, DE, UCLA, 2018-20
47	Coleman, Ronnie, RB, Alabama A&M, 1974-81	10	Dickey, Lynn, QB, Kansas State, 1971-75
		9	
5	Collins, Kerry, QB, Penn State, 2006-10	-	Dietrich, John, K, Ball State*, 1987
33	Comella, Greg, FB, Stanford, 2002	53/54	Diles, Zac, LB, Kansas State, 2012-13

66/64	DiNapoli, Gennaro, G, Virginia Tech, 2000-02	74	Ferguson, Gene, T, Norfolk State, 1971-72
81	• • • • • • • • • • • • • • • • • • • •	77	
	Dirden, Johnnie, WR, Sam Houston, 1978		Fields, Angelo, T, Michigan State, 1980-81
28	Dishman, Cris, CB, Purdue, 1988-96	56	Finch, Sharif, OLB, Temple, 2018-19
64	Dixon, Joe, DT, Tulsa, 1987	31	Finnegan, Cortland, CB, Samford, 2006-11
93/92	Dodd, Kevin, OLB, Clemson, 2016-17	86	Firkser, Anthony, TE, Harvard, 2018-20
50	Dodge, Kirk, LB, Nevada-Las Vegas, 1986	94	Fisher, Bryce, DE, Air Force, 2007
		1	
71	Domres, Tom, DT, Wisconsin, 1968-71	70/60	Fisher, Ed, G, Arizona State, 1974-82
31	Donaldson, Jeff, S, Colorado, 1984-89	97	Fisk, Jason, DT, Stanford, 1999-2001
77	Donnalley, Kevin, T/G, North Carolina, 1991-97	4	Fitzpatrick, Ryan, QB, Harvard, 2013
57/56	Dorenbos, Jon, LS, Texas El-Paso, 2005-06	55	Flannery, John, G/C, Syracuse, 1991-94
69	Dorris, Andy, DE, New Mexico State, 1977-81	44	Fleming, Troy, FB, Tennessee, 2004-05
30/33	Dorsett, Anthony, CB, Pittsburgh, 1996-99	75	Floyd, Don, DE, Texas Christian, 1960-68
83	Douglas, Harry, WR, Louisville, 2015-17	83	Floyd (Seabron), Malcolm, WR, Fresno State, 1994-96
75	Douglas, Jamil, G, Arizona State, 2019-20	32	Fluellen, David, RB, Toledo, 2016-19
21	Douglas, John, CB, Texas Southern, 1969	53	Fokou, Moise, LB, Maryland, 2013
99	Douglas, Marques, DT, Howard, 2010	11/13	Foote, James, QB, Delaware Valley, 1974, '76
		1	
78	Douzable, Leger, DE, Central Florida, 2012	88	Ford, Bernard, WR, Central Florida, 1990
88	Dressel, Chris, TE, Stanford, 1983-86	92	Ford, Henry, DE, Arkansas, 1994-2002
82/85	Drewrey, Willie, WR, West Virginia, 1985-88, '93	78	Ford, Jacob, DE, Central Arkansas, 2007-10
75	Drungo, Elbert, T, Tennessee State, 1969-77	45	Foreman, D'Onta, RB, Texas, 2020
30	Dukes, Mike, LB, Clemson, 1960-63	89	Foster, Eddie, WR, Houston 1977-78
38	Dumas, Mike, S, Indiana, 1991-93	78	Foster, Jerome, DE, Ohio State, 1983-84
31	Duncan, Brian, RB, Southern Methodist, 1978		Fowler, Delbert, LB, West Virginia, 1981
80	Duncan, Curtis, WR, Northwestern, 1987-93	45	Fowler, Jalston, FB, Alabama, 2015-18
11	Duniven, Tom, QB, Texas Tech, 1977-78	53	Fowler, Jerry, G, N.W. Louisiana, 1964
			The state of the s
91	Dunn, Anthony, DE, Northern Colorado, 2003	52	Fowler, Ryan, LB, Duke, 2007-08
77	Durand, Ryan, G, Syracuse, 2010, 2012	59	Fox, Scott, LB, Austin Peay*, 1987
20	Durden, Kenneth, CB, Youngstown State, 2018	77	France, Doug, T. Ohio State, 1983-84
17	Durham, Kris, WR, Georgia, 2014	62	Franklin, Jerrell, G, Southern*, 1987
	The state of the s	1	
22	Dyson, Andre, CB, Utah, 2001-04	28	Frazier, Charles, WR, Texas Southern, 1962-68
87	Dyson, Kevin, WR, Utah, 1998-2002	56	Frazier, Wayne, C, Auburn, 1965
49	Dzubnar, Nick, LB, Cal Poly-San Luis Obispo, 2020	83	Frazier, Willie, TE, Arkansas A&M, 1964-65, '71, '75
		94	Frederick, Mike, DE, Virginia, 1999
	_	69	Freelon, Solomon, G, Grambling, 1972-74
	<u>E</u>	1	
26	Eaglin, Larry, CB, Stephen F. Austin, 1973	62	Frey, Dick, G, Texas A&M, 1961
82	Ealy, Biren, WR, Houston, 2007	93	Frisch, Byron, DE, Brigham Young, 2000
	The state of the s	16	Fritsch, Toni, K, None, 1977-81
24			1 11t3C11, 10111, 11, 11011C, 1011-01
21	Eason, Bo, S, California-Davis, 1984-87		
21 75	Eason, Bo, S, California-Davis, 1984-87 Eatman, Irv, T, UCLA, 1995-96	55	Frongillo, John, C, Baylor, 1962-66
		55 22	Frongillo, John, C, Baylor, 1962-66 Fuller, Vincent, S, Virginia Tech, 2005-10
75 21	Eatman, Irv, T, UCLA, 1995-96 Eaton, Tracey, S, Portland State, 1988-89	55 22 95	Frongillo, John, C, Baylor, 1962-66 Fuller, Vincent, S, Virginia Tech, 2005-10 Fuller, William, DE, North Carolina, 1986-93
75 21 20/36	Eatman, Irv, T, UCLA, 1995-96 Eaton, Tracey, S, Portland State, 1988-89 Echols, Mike, CB, Wisconsin, 2002-04	55 22 95 26	Frongillo, John, C, Baylor, 1962-66 Fuller, Vincent, S, Virginia Tech, 2005-10 Fuller, William, DE, North Carolina, 1986-93 Fulton, Kristian, CB, Louisiana State, 2020
75 21 20/36 87	Eatman, Irv, T, UCLA, 1995-96 Eaton, Tracey, S, Portland State, 1988-89 Echols, Mike, CB, Wisconsin, 2002-04 Eccles, Scott, TE, E. New Mexico*, 1987	55 22 95	Frongillo, John, C, Baylor, 1962-66 Fuller, Vincent, S, Virginia Tech, 2005-10 Fuller, William, DE, North Carolina, 1986-93
75 21 20/36 87 19	Eatman, Irv, T, UCLA, 1995-96 Eaton, Tracey, S, Portland State, 1988-89 Echols, Mike, CB, Wisconsin, 2002-04 Eccles, Scott, TE, E. New Mexico*, 1987 Edison, Dominique, WR, Stephen F. Austin, 2009	55 22 95 26 66	Frongillo, John, C, Baylor, 1962-66 Fuller, Vincent, S, Virginia Tech, 2005-10 Fuller, William, DE, North Carolina, 1986-93 Fulton, Kristian, CB, Louisiana State, 2020 Funchess, Tom, T, Jackson State, 1971-73
75 21 20/36 87	Eatman, Irv, T, UCLA, 1995-96 Eaton, Tracey, S, Portland State, 1988-89 Echols, Mike, CB, Wisconsin, 2002-04 Eccles, Scott, TE, E. New Mexico*, 1987	55 22 95 26	Frongillo, John, C, Baylor, 1962-66 Fuller, Vincent, S, Virginia Tech, 2005-10 Fuller, William, DE, North Carolina, 1986-93 Fulton, Kristian, CB, Louisiana State, 2020
75 21 20/36 87 19	Eatman, Irv, T, UCLA, 1995-96 Eaton, Tracey, S, Portland State, 1988-89 Echols, Mike, CB, Wisconsin, 2002-04 Eccles, Scott, TE, E. New Mexico*, 1987 Edison, Dominique, WR, Stephen F. Austin, 2009	55 22 95 26 66	Frongillo, John, C, Baylor, 1962-66 Fuller, Vincent, S, Virginia Tech, 2005-10 Fuller, William, DE, North Carolina, 1986-93 Fulton, Kristian, CB, Louisiana State, 2020 Funchess, Tom, T, Jackson State, 1971-73 Furrer, Will, QB, Virginia Tech, 1995
75 21 20/36 87 19 87 98	Eatman, Irv, T, UCLA, 1995-96 Eaton, Tracey, S, Portland State, 1988-89 Echols, Mike, CB, Wisconsin, 2002-04 Eccles, Scott, TE, E. New Mexico*, 1987 Edison, Dominique, WR, Stephen F. Austin, 2009 Edwards, Emmett, WR, Kansas, 1975 Edwards, Lavar, DE, Louisiana State, 2013	55 22 95 26 66	Frongillo, John, C, Baylor, 1962-66 Fuller, Vincent, S, Virginia Tech, 2005-10 Fuller, William, DE, North Carolina, 1986-93 Fulton, Kristian, CB, Louisiana State, 2020 Funchess, Tom, T, Jackson State, 1971-73 Furrer, Will, QB, Virginia Tech, 1995
75 21 20/36 87 19 87 98 35/32	Eatman, Irv, T, UCLA, 1995-96 Eaton, Tracey, S, Portland State, 1988-89 Echols, Mike, CB, Wisconsin, 2002-04 Eccles, Scott, TE, E. New Mexico*, 1987 Edison, Dominique, WR, Stephen F. Austin, 2009 Edwards, Emmett, WR, Kansas, 1975 Edwards, Lavar, DE, Louisiana State, 2013 Edwards, Stan, RB, Michigan, 1982-86	55 22 95 26 66 17	Frongillo, John, C, Baylor, 1962-66 Fuller, Vincent, S, Virginia Tech, 2005-10 Fuller, William, DE, North Carolina, 1986-93 Fulton, Kristian, CB, Louisiana State, 2020 Funchess, Tom, T, Jackson State, 1971-73 Furrer, Will, QB, Virginia Tech, 1995
75 21 20/36 87 19 87 98 35/32 79	Eatman, Irv, T, UCLA, 1995-96 Eaton, Tracey, S, Portland State, 1988-89 Echols, Mike, CB, Wisconsin, 2002-04 Eccles, Scott, TE, E. New Mexico*, 1987 Edison, Dominique, WR, Stephen F. Austin, 2009 Edwards, Emmett, WR, Kansas, 1975 Edwards, Lavar, DE, Louisiana State, 2013 Edwards, Stan, RB, Michigan, 1982-86 Egboh, Pannel, DE, Stanford, 2012	55 22 95 26 66 17	Frongillo, John, C, Baylor, 1962-66 Fuller, Vincent, S, Virginia Tech, 2005-10 Fuller, William, DE, North Carolina, 1986-93 Fulton, Kristian, CB, Louisiana State, 2020 Funchess, Tom, T, Jackson State, 1971-73 Furrer, Will, QB, Virginia Tech, 1995 Gabbert, Blaine, QB, Missouri, 2018
75 21 20/36 87 19 87 98 35/32 79 26	Eatman, Irv, T, UCLA, 1995-96 Eaton, Tracey, S, Portland State, 1988-89 Echols, Mike, CB, Wisconsin, 2002-04 Eccles, Scott, TE, E. New Mexico*, 1987 Edison, Dominique, WR, Stephen F. Austin, 2009 Edwards, Emmett, WR, Kansas, 1975 Edwards, Lavar, DE, Louisiana State, 2013 Edwards, Stan, RB, Michigan, 1982-86 Egboh, Pannel, DE, Stanford, 2012 Elkins, Lawrence, WR, Baylor, 1965-68	55 22 95 26 66 17	Frongillo, John, C, Baylor, 1962-66 Fuller, Vincent, S, Virginia Tech, 2005-10 Fuller, William, DE, North Carolina, 1986-93 Fulton, Kristian, CB, Louisiana State, 2020 Funchess, Tom, T, Jackson State, 1971-73 Furrer, Will, QB, Virginia Tech, 1995 Gabbert, Blaine, QB, Missouri, 2018 Gage, Justin, WR, Missouri, 2007-10
75 21 20/36 87 19 87 98 35/32 79 26 6	Eatman, Irv, T, UCLA, 1995-96 Eaton, Tracey, S, Portland State, 1988-89 Echols, Mike, CB, Wisconsin, 2002-04 Eccles, Scott, TE, E. New Mexico*, 1987 Edison, Dominique, WR, Stephen F. Austin, 2009 Edwards, Emmett, WR, Kansas, 1975 Edwards, Lavar, DE, Louisiana State, 2013 Edwards, Stan, RB, Michigan, 1982-86 Egboh, Pannel, DE, Stanford, 2012 Elkins, Lawrence, WR, Baylor, 1965-68 Elkins, Mike, QB, Wake Forest, 1992	55 22 95 26 66 17 7 12 69	Frongillo, John, C, Baylor, 1962-66 Fuller, Vincent, S, Virginia Tech, 2005-10 Fuller, William, DE, North Carolina, 1986-93 Fulton, Kristian, CB, Louisiana State, 2020 Funchess, Tom, T, Jackson State, 1971-73 Furrer, Will, QB, Virginia Tech, 1995 Gabbert, Blaine, QB, Missouri, 2018
75 21 20/36 87 19 87 98 35/32 79 26	Eatman, Irv, T, UCLA, 1995-96 Eaton, Tracey, S, Portland State, 1988-89 Echols, Mike, CB, Wisconsin, 2002-04 Eccles, Scott, TE, E. New Mexico*, 1987 Edison, Dominique, WR, Stephen F. Austin, 2009 Edwards, Emmett, WR, Kansas, 1975 Edwards, Lavar, DE, Louisiana State, 2013 Edwards, Stan, RB, Michigan, 1982-86 Egboh, Pannel, DE, Stanford, 2012 Elkins, Lawrence, WR, Baylor, 1965-68	55 22 95 26 66 17	Frongillo, John, C, Baylor, 1962-66 Fuller, Vincent, S, Virginia Tech, 2005-10 Fuller, William, DE, North Carolina, 1986-93 Fulton, Kristian, CB, Louisiana State, 2020 Funchess, Tom, T, Jackson State, 1971-73 Furrer, Will, QB, Virginia Tech, 1995 Gabbert, Blaine, QB, Missouri, 2018 Gage, Justin, WR, Missouri, 2007-10
75 21 20/36 87 19 87 98 35/32 79 26 6 85	Eatman, Irv, T, UCLA, 1995-96 Eaton, Tracey, S, Portland State, 1988-89 Echols, Mike, CB, Wisconsin, 2002-04 Eccles, Scott, TE, E. New Mexico*, 1987 Edison, Dominique, WR, Stephen F. Austin, 2009 Edwards, Emmett, WR, Kansas, 1975 Edwards, Lavar, DE, Louisiana State, 2013 Edwards, Stan, RB, Michigan, 1982-86 Egboh, Pannel, DE, Stanford, 2012 Elkins, Lawrence, WR, Baylor, 1965-68 Elkins, Mike, QB, Wake Forest, 1992	55 22 95 26 66 17 7 12 69	Frongillo, John, C, Baylor, 1962-66 Fuller, Vincent, S, Virginia Tech, 2005-10 Fuller, William, DE, North Carolina, 1986-93 Fulton, Kristian, CB, Louisiana State, 2020 Funchess, Tom, T, Jackson State, 1971-73 Furrer, Will, QB, Virginia Tech, 1995 Gabbert, Blaine, QB, Missouri, 2018 Gage, Justin, WR, Missouri, 2007-10 Gallik, Andy, C/G, Boston College, 2015 Ganther, Quinton, RB, Utah, 2006-08
75 21 20/36 87 19 87 98 35/32 79 26 6 85 8	Eatman, Irv, T, UCLA, 1995-96 Eaton, Tracey, S, Portland State, 1988-89 Echols, Mike, CB, Wisconsin, 2002-04 Eccles, Scott, TE, E. New Mexico*, 1987 Edison, Dominique, WR, Stephen F. Austin, 2009 Edwards, Emmett, WR, Kansas, 1975 Edwards, Lavar, DE, Louisiana State, 2013 Edwards, Stan, RB, Michigan, 1982-86 Egboh, Pannel, DE, Stanford, 2012 Elkins, Lawrence, WR, Baylor, 1965-68 Elkins, Mike, QB, Wake Forest, 1992 Ellender, Richard, WR, McNeese State, 1979 Elling, Aaron, K, Wyoming, 2004	55 22 95 26 66 17 7 12 69 35 8	Frongillo, John, C, Baylor, 1962-66 Fuller, Vincent, S, Virginia Tech, 2005-10 Fuller, William, DE, North Carolina, 1986-93 Fulton, Kristian, CB, Louisiana State, 2020 Funchess, Tom, T, Jackson State, 1971-73 Furrer, Will, QB, Virginia Tech, 1995 Gabbert, Blaine, QB, Missouri, 2018 Gage, Justin, WR, Missouri, 2007-10 Gallik, Andy, C/G, Boston College, 2015 Ganther, Quinton, RB, Utah, 2006-08 Garcia, Teddy, K, N.E. Louisiana, 1990
75 21 20/36 87 19 87 98 35/32 79 26 6 85 8	Eatman, Irv, T, UCLA, 1995-96 Eaton, Tracey, S, Portland State, 1988-89 Echols, Mike, CB, Wisconsin, 2002-04 Eccles, Scott, TE, E. New Mexico*, 1987 Edison, Dominique, WR, Stephen F. Austin, 2009 Edwards, Emmett, WR, Kansas, 1975 Edwards, Lavar, DE, Louisiana State, 2013 Edwards, Stan, RB, Michigan, 1982-86 Egboh, Pannel, DE, Stanford, 2012 Elkins, Lawrence, WR, Baylor, 1965-68 Elkins, Mike, QB, Wake Forest, 1992 Ellender, Richard, WR, McNeese State, 1979 Elling, Aaron, K, Wyoming, 2004 El-Mashtoub, Hicham, C, Arizona, 1995-96	55 22 95 26 66 17 7 12 69 35 8 30	Frongillo, John, C, Baylor, 1962-66 Fuller, Vincent, S, Virginia Tech, 2005-10 Fuller, William, DE, North Carolina, 1986-93 Fulton, Kristian, CB, Louisiana State, 2020 Funchess, Tom, T, Jackson State, 1971-73 Furrer, Will, QB, Virginia Tech, 1995 Gabbert, Blaine, QB, Missouri, 2018 Gage, Justin, WR, Missouri, 2007-10 Gallik, Andy, C/G, Boston College, 2015 Ganther, Quinton, RB, Utah, 2006-08 Garcia, Teddy, K, N.E. Louisiana, 1990 Gardner, Rich, CB, Penn State, 2004-05
75 21 20/36 87 19 87 98 35/32 79 26 6 85 8 60 96	Eatman, Irv, T, UCLA, 1995-96 Eaton, Tracey, S, Portland State, 1988-89 Echols, Mike, CB, Wisconsin, 2002-04 Eccles, Scott, TE, E. New Mexico*, 1987 Edison, Dominique, WR, Stephen F. Austin, 2009 Edwards, Emmett, WR, Kansas, 1975 Edwards, Lavar, DE, Louisiana State, 2013 Edwards, Stan, RB, Michigan, 1982-86 Egboh, Pannel, DE, Stanford, 2012 Elkins, Lawrence, WR, Baylor, 1965-68 Elkins, Mike, QB, Wake Forest, 1992 Ellender, Richard, WR, McNeese State, 1979 Elling, Aaron, K, Wyoming, 2004 El-Mashtoub, Hicham, C, Arizona, 1995-96 Embray, Keith, DE, Utah, 2000-01	55 22 95 26 66 17 7 12 69 35 8 30 59	Frongillo, John, C, Baylor, 1962-66 Fuller, Vincent, S, Virginia Tech, 2005-10 Fuller, William, DE, North Carolina, 1986-93 Fulton, Kristian, CB, Louisiana State, 2020 Funchess, Tom, T, Jackson State, 1971-73 Furrer, Will, QB, Virginia Tech, 1995 Gabbert, Blaine, QB, Missouri, 2018 Gage, Justin, WR, Missouri, 2007-10 Gallik, Andy, C/G, Boston College, 2015 Ganther, Quinton, RB, Utah, 2006-08 Garcia, Teddy, K, N.E. Louisiana, 1990 Gardner, Rich, CB, Penn State, 2004-05 Gardner, Gilbert, LB, Purdue, 2007
75 21 20/36 87 19 87 98 35/32 79 26 6 85 8 80 96	Eatman, Irv, T, UCLA, 1995-96 Eaton, Tracey, S, Portland State, 1988-89 Echols, Mike, CB, Wisconsin, 2002-04 Eccles, Scott, TE, E. New Mexico*, 1987 Edison, Dominique, WR, Stephen F. Austin, 2009 Edwards, Emmett, WR, Kansas, 1975 Edwards, Lavar, DE, Louisiana State, 2013 Edwards, Stan, RB, Michigan, 1982-86 Egboh, Pannel, DE, Stanford, 2012 Elkins, Lawrence, WR, Baylor, 1965-68 Elkins, Mike, QB, Wake Forest, 1992 Ellender, Richard, WR, McNeese State, 1979 Elling, Aaron, K, Wyoming, 2004 El-Mashtoub, Hicham, C, Arizona, 1995-96 Embray, Keith, DE, Utah, 2000-01 Ena, Justin, LB, Brigham Young, 2004	55 22 95 26 66 17 7 12 69 35 8 30 59 82	Frongillo, John, C, Baylor, 1962-66 Fuller, Vincent, S, Virginia Tech, 2005-10 Fuller, William, DE, North Carolina, 1986-93 Fulton, Kristian, CB, Louisiana State, 2020 Funchess, Tom, T, Jackson State, 1971-73 Furrer, Will, QB, Virginia Tech, 1995 Gabbert, Blaine, QB, Missouri, 2018 Gage, Justin, WR, Missouri, 2007-10 Gallik, Andy, C/G, Boston College, 2015 Ganther, Quinton, RB, Utah, 2006-08 Garcia, Teddy, K, N.E. Louisiana, 1990 Gardner, Rich, CB, Penn State, 2004-05 Gardner, Gilbert, LB, Purdue, 2007 Garrison, Gary, WR, San Diego State, 1977
75 21 20/36 87 19 87 98 35/32 79 26 6 85 8 60 96	Eatman, Irv, T, UCLA, 1995-96 Eaton, Tracey, S, Portland State, 1988-89 Echols, Mike, CB, Wisconsin, 2002-04 Eccles, Scott, TE, E. New Mexico*, 1987 Edison, Dominique, WR, Stephen F. Austin, 2009 Edwards, Emmett, WR, Kansas, 1975 Edwards, Lavar, DE, Louisiana State, 2013 Edwards, Stan, RB, Michigan, 1982-86 Egboh, Pannel, DE, Stanford, 2012 Elkins, Lawrence, WR, Baylor, 1965-68 Elkins, Mike, QB, Wake Forest, 1992 Ellender, Richard, WR, McNeese State, 1979 Elling, Aaron, K, Wyoming, 2004 El-Mashtoub, Hicham, C, Arizona, 1995-96 Embray, Keith, DE, Utah, 2000-01	55 22 95 26 66 17 7 12 69 35 8 30 59	Frongillo, John, C, Baylor, 1962-66 Fuller, Vincent, S, Virginia Tech, 2005-10 Fuller, William, DE, North Carolina, 1986-93 Fulton, Kristian, CB, Louisiana State, 2020 Funchess, Tom, T, Jackson State, 1971-73 Furrer, Will, QB, Virginia Tech, 1995 Gabbert, Blaine, QB, Missouri, 2018 Gage, Justin, WR, Missouri, 2007-10 Gallik, Andy, C/G, Boston College, 2015 Ganther, Quinton, RB, Utah, 2006-08 Garcia, Teddy, K, N.E. Louisiana, 1990 Gardner, Rich, CB, Penn State, 2004-05 Gardner, Gilbert, LB, Purdue, 2007
75 21 20/36 87 19 87 98 35/32 79 26 6 85 8 60 96 52 36	Eatman, Irv, T, UCLA, 1995-96 Eaton, Tracey, S, Portland State, 1988-89 Echols, Mike, CB, Wisconsin, 2002-04 Eccles, Scott, TE, E. New Mexico*, 1987 Edison, Dominique, WR, Stephen F. Austin, 2009 Edwards, Emmett, WR, Kansas, 1975 Edwards, Lavar, DE, Louisiana State, 2013 Edwards, Stan, RB, Michigan, 1982-86 Egboh, Pannel, DE, Stanford, 2012 Elkins, Lawrence, WR, Baylor, 1965-68 Elkins, Mike, QB, Wake Forest, 1992 Ellender, Richard, WR, McNeese State, 1979 Elling, Aaron, K, Wyoming, 2004 El-Mashtoub, Hicham, C, Arizona, 1995-96 Embray, Keith, DE, Utah, 2000-01 Ena, Justin, LB, Brigham Young, 2004 Evans, Darren, Virginia Tech, 2012	55 22 95 26 66 17 7 12 69 35 8 30 59 82 38	Frongillo, John, C, Baylor, 1962-66 Fuller, Vincent, S, Virginia Tech, 2005-10 Fuller, William, DE, North Carolina, 1986-93 Fulton, Kristian, CB, Louisiana State, 2020 Funchess, Tom, T, Jackson State, 1971-73 Furrer, Will, QB, Virginia Tech, 1995 Gabbert, Blaine, QB, Missouri, 2018 Gage, Justin, WR, Missouri, 2007-10 Gallik, Andy, C/G, Boston College, 2015 Ganther, Quinton, RB, Utah, 2006-08 Garcia, Teddy, K, N.E. Louisiana, 1990 Gardner, Rich, CB, Penn State, 2004-05 Gardner, Gilbert, LB, Purdue, 2007 Garrison, Gary, WR, San Diego State, 1977 Gehring, Mark, TE, Eastern Washington*, 1987
75 21 20/36 87 19 87 98 35/32 79 26 6 85 8 60 96 52 36 32	Eatman, Irv, T, UCLA, 1995-96 Eaton, Tracey, S, Portland State, 1988-89 Echols, Mike, CB, Wisconsin, 2002-04 Eccles, Scott, TE, E. New Mexico*, 1987 Edison, Dominique, WR, Stephen F. Austin, 2009 Edwards, Emmett, WR, Kansas, 1975 Edwards, Lavar, DE, Louisiana State, 2013 Edwards, Stan, RB, Michigan, 1982-86 Egboh, Pannel, DE, Stanford, 2012 Elkins, Lawrence, WR, Baylor, 1965-68 Elkins, Mike, QB, Wake Forest, 1992 Ellender, Richard, WR, McNeese State, 1979 Elling, Aaron, K, Wyoming, 2004 El-Mashtoub, Hicham, C, Arizona, 1995-96 Embray, Keith, DE, Utah, 2000-01 Ena, Justin, LB, Brigham Young, 2004 Evans, Darren, Virginia Tech, 2012 Evans, Darrynton, Appalachian State, 2020	55 22 95 26 66 17 7 12 69 35 8 30 59 82 38 73	Frongillo, John, C, Baylor, 1962-66 Fuller, Vincent, S, Virginia Tech, 2005-10 Fuller, William, DE, North Carolina, 1986-93 Fulton, Kristian, CB, Louisiana State, 2020 Funchess, Tom, T, Jackson State, 1971-73 Furrer, Will, QB, Virginia Tech, 1995 Gabbert, Blaine, QB, Missouri, 2018 Gage, Justin, WR, Missouri, 2007-10 Gallik, Andy, C/G, Boston College, 2015 Ganther, Quinton, RB, Utah, 2006-08 Garcia, Teddy, K, N.E. Louisiana, 1990 Gardner, Rich, CB, Penn State, 2004-05 Gardner, Gilbert, LB, Purdue, 2007 Garrison, Gary, WR, San Diego State, 1977 Gehring, Mark, TE, Eastern Washington*, 1987 Geisinger, Justin, C/G, Vanderbilt, 2006
75 21 20/36 87 19 87 98 35/32 79 26 6 85 8 60 96 52 36 32 91	Eatman, Irv, T, UCLA, 1995-96 Eaton, Tracey, S, Portland State, 1988-89 Echols, Mike, CB, Wisconsin, 2002-04 Eccles, Scott, TE, E. New Mexico*, 1987 Edison, Dominique, WR, Stephen F. Austin, 2009 Edwards, Emmett, WR, Kansas, 1975 Edwards, Lavar, DE, Louisiana State, 2013 Edwards, Stan, RB, Michigan, 1982-86 Egboh, Pannel, DE, Stanford, 2012 Elkins, Lawrence, WR, Baylor, 1965-68 Elkins, Mike, QB, Wake Forest, 1992 Ellender, Richard, WR, McNeese State, 1979 Elling, Aaron, K, Wyoming, 2004 El-Mashtoub, Hicham, C, Arizona, 1995-96 Embray, Keith, DE, Utah, 2000-01 Ena, Justin, LB, Brigham Young, 2004 Evans, Darren, Virginia Tech, 2012 Evans, Darrynton, Appalachian State, 2020 Evans, Josh, DT, Alabama Birmingham, 1995-99, 2001	55 22 95 26 66 17 7 12 69 35 8 30 59 82 38 73 27	Frongillo, John, C, Baylor, 1962-66 Fuller, Vincent, S, Virginia Tech, 2005-10 Fuller, William, DE, North Carolina, 1986-93 Fulton, Kristian, CB, Louisiana State, 2020 Funchess, Tom, T, Jackson State, 1971-73 Furrer, Will, QB, Virginia Tech, 1995 Gabbert, Blaine, QB, Missouri, 2018 Gage, Justin, WR, Missouri, 2007-10 Gallik, Andy, C/G, Boston College, 2015 Ganther, Quinton, RB, Utah, 2006-08 Garcia, Teddy, K, N.E. Louisiana, 1990 Gardner, Rich, CB, Penn State, 2004-05 Gardner, Gilbert, LB, Purdue, 2007 Garrison, Gary, WR, San Diego State, 1977 Gehring, Mark, TE, Eastern Washington*, 1987 Geisinger, Justin, C/G, Vanderbilt, 2006 George, Eddie, RB, Ohio State, 1996-2003
75 21 20/36 87 19 87 98 35/32 79 26 6 85 8 60 96 52 36 32 91 54	Eatman, Irv, T, UCLA, 1995-96 Eaton, Tracey, S, Portland State, 1988-89 Echols, Mike, CB, Wisconsin, 2002-04 Eccles, Scott, TE, E. New Mexico*, 1987 Edison, Dominique, WR, Stephen F. Austin, 2009 Edwards, Emmett, WR, Kansas, 1975 Edwards, Lavar, DE, Louisiana State, 2013 Edwards, Stan, RB, Michigan, 1982-86 Egboh, Pannel, DE, Stanford, 2012 Elkins, Lawrence, WR, Baylor, 1965-68 Elkins, Mike, QB, Wake Forest, 1992 Ellender, Richard, WR, McNeese State, 1979 Elling, Aaron, K, Wyoming, 2004 El-Mashtoub, Hicham, C, Arizona, 1995-96 Embray, Keith, DE, Utah, 2000-01 Ena, Justin, LB, Brigham Young, 2004 Evans, Darren, Virginia Tech, 2012 Evans, Darrynton, Appalachian State, 2020 Evans, Josh, DT, Alabama Birmingham, 1995-99, 2001 Evans, Rashaan, LB, Alabama, 2018-20	55 22 95 26 66 17 7 12 69 35 8 30 59 82 38 73 27 35/26	Frongillo, John, C, Baylor, 1962-66 Fuller, Vincent, S, Virginia Tech, 2005-10 Fuller, William, DE, North Carolina, 1986-93 Fulton, Kristian, CB, Louisiana State, 2020 Funchess, Tom, T, Jackson State, 1971-73 Furrer, Will, QB, Virginia Tech, 1995 Gabbert, Blaine, QB, Missouri, 2018 Gage, Justin, WR, Missouri, 2007-10 Gallik, Andy, C/G, Boston College, 2015 Ganther, Quinton, RB, Utah, 2006-08 Garcia, Teddy, K, N.E. Louisiana, 1990 Gardner, Rich, CB, Penn State, 2004-05 Gardner, Gilbert, LB, Purdue, 2007 Garrison, Gary, WR, San Diego State, 1977 Gehring, Mark, TE, Eastern Washington*, 1987 Geisinger, Justin, C/G, Vanderbilt, 2006 George, Eddie, RB, Ohio State, 1997-99
75 21 20/36 87 19 87 98 35/32 79 26 6 85 8 60 96 52 36 32 91 54 86	Eatman, Irv, T, UCLA, 1995-96 Eaton, Tracey, S, Portland State, 1988-89 Echols, Mike, CB, Wisconsin, 2002-04 Eccles, Scott, TE, E. New Mexico*, 1987 Edison, Dominique, WR, Stephen F. Austin, 2009 Edwards, Emmett, WR, Kansas, 1975 Edwards, Lavar, DE, Louisiana State, 2013 Edwards, Stan, RB, Michigan, 1982-86 Egboh, Pannel, DE, Stanford, 2012 Elkins, Lawrence, WR, Baylor, 1965-68 Elkins, Mike, QB, Wake Forest, 1992 Ellender, Richard, WR, McNeese State, 1979 Elling, Aaron, K, Wyoming, 2004 El-Mashtoub, Hicham, C, Arizona, 1995-96 Embray, Keith, DE, Utah, 2000-01 Ena, Justin, LB, Brigham Young, 2004 Evans, Darren, Virginia Tech, 2012 Evans, Darrynton, Appalachian State, 2020 Evans, Josh, DT, Alabama Birmingham, 1995-99, 2001	55 22 95 26 66 17 7 12 69 35 8 30 59 82 38 73 27 35/26 3	Frongillo, John, C, Baylor, 1962-66 Fuller, Vincent, S, Virginia Tech, 2005-10 Fuller, William, DE, North Carolina, 1986-93 Fulton, Kristian, CB, Louisiana State, 2020 Funchess, Tom, T, Jackson State, 1971-73 Furrer, Will, QB, Virginia Tech, 1995 Gabbert, Blaine, QB, Missouri, 2018 Gage, Justin, WR, Missouri, 2007-10 Gallik, Andy, C/G, Boston College, 2015 Ganther, Quinton, RB, Utah, 2006-08 Garcia, Teddy, K, N.E. Louisiana, 1990 Gardner, Rich, CB, Penn State, 2004-05 Gardner, Gilbert, LB, Purdue, 2007 Garrison, Gary, WR, San Diego State, 1977 Gehring, Mark, TE, Eastern Washington*, 1987 Geisinger, Justin, C/G, Vanderbilt, 2006 George, Eddie, RB, Ohio State, 1996-2003
75 21 20/36 87 19 87 98 35/32 79 26 6 85 8 60 96 52 36 32 91 54	Eatman, Irv, T, UCLA, 1995-96 Eaton, Tracey, S, Portland State, 1988-89 Echols, Mike, CB, Wisconsin, 2002-04 Eccles, Scott, TE, E. New Mexico*, 1987 Edison, Dominique, WR, Stephen F. Austin, 2009 Edwards, Emmett, WR, Kansas, 1975 Edwards, Lavar, DE, Louisiana State, 2013 Edwards, Stan, RB, Michigan, 1982-86 Egboh, Pannel, DE, Stanford, 2012 Elkins, Lawrence, WR, Baylor, 1965-68 Elkins, Mike, QB, Wake Forest, 1992 Ellender, Richard, WR, McNeese State, 1979 Elling, Aaron, K, Wyoming, 2004 El-Mashtoub, Hicham, C, Arizona, 1995-96 Embray, Keith, DE, Utah, 2000-01 Ena, Justin, LB, Brigham Young, 2004 Evans, Darren, Virginia Tech, 2012 Evans, Darrynton, Appalachian State, 2020 Evans, Josh, DT, Alabama Birmingham, 1995-99, 2001 Evans, Rashaan, LB, Alabama, 2018-20	55 22 95 26 66 17 7 12 69 35 8 30 59 82 38 73 27 35/26	Frongillo, John, C, Baylor, 1962-66 Fuller, Vincent, S, Virginia Tech, 2005-10 Fuller, William, DE, North Carolina, 1986-93 Fulton, Kristian, CB, Louisiana State, 2020 Funchess, Tom, T, Jackson State, 1971-73 Furrer, Will, QB, Virginia Tech, 1995 Gabbert, Blaine, QB, Missouri, 2018 Gage, Justin, WR, Missouri, 2007-10 Gallik, Andy, C/G, Boston College, 2015 Ganther, Quinton, RB, Utah, 2006-08 Garcia, Teddy, K, N.E. Louisiana, 1990 Gardner, Rich, CB, Penn State, 2004-05 Gardner, Gilbert, LB, Purdue, 2007 Garrison, Gary, WR, San Diego State, 1977 Gehring, Mark, TE, Eastern Washington*, 1987 Geisinger, Justin, C/G, Vanderbilt, 2006 George, Eddie, RB, Ohio State, 1997-99
75 21 20/36 87 19 87 98 35/32 79 26 6 85 8 60 96 52 36 32 91 54 86 73	Eatman, Irv, T, UCLA, 1995-96 Eaton, Tracey, S, Portland State, 1988-89 Echols, Mike, CB, Wisconsin, 2002-04 Eccles, Scott, TE, E. New Mexico*, 1987 Edison, Dominique, WR, Stephen F. Austin, 2009 Edwards, Emmett, WR, Kansas, 1975 Edwards, Lavar, DE, Louisiana State, 2013 Edwards, Stan, RB, Michigan, 1982-86 Egboh, Pannel, DE, Stanford, 2012 Elkins, Lawrence, WR, Baylor, 1965-68 Elkins, Mike, QB, Wake Forest, 1992 Ellender, Richard, WR, McNeese State, 1979 Elling, Aaron, K, Wyoming, 2004 El-Mashtoub, Hicham, C, Arizona, 1995-96 Embray, Keith, DE, Utah, 2000-01 Ena, Justin, LB, Brigham Young, 2004 Evans, Darren, Virginia Tech, 2012 Evans, Darrynton, Appalachian State, 2020 Evans, Josh, DT, Alabama Birmingham, 1995-99, 2001 Evans, Rashaan, LB, Alabama, 2018-20 Evans, Robert, E, Texas A&M, 1965 Evans, Norman, T, Texas Christian, 1965	55 22 95 26 66 17 7 12 69 35 8 30 59 82 38 73 27 35/26 3	Frongillo, John, C, Baylor, 1962-66 Fuller, Vincent, S, Virginia Tech, 2005-10 Fuller, William, DE, North Carolina, 1986-93 Fulton, Kristian, CB, Louisiana State, 2020 Funchess, Tom, T, Jackson State, 1971-73 Furrer, Will, QB, Virginia Tech, 1995 Gabbert, Blaine, QB, Missouri, 2018 Gage, Justin, WR, Missouri, 2007-10 Gallik, Andy, C/G, Boston College, 2015 Ganther, Quinton, RB, Utah, 2006-08 Garcia, Teddy, K, N.E. Louisiana, 1990 Gardner, Rich, CB, Penn State, 2004-05 Gardner, Gilbert, LB, Purdue, 2007 Garrison, Gary, WR, San Diego State, 1977 Gehring, Mark, TE, Eastern Washington*, 1987 Geisinger, Justin, C/G, Vanderbilt, 2006 George, Eddie, RB, Ohio State, 1997-99 Gerela, Roy, K, New Mexico State, 1969-70 Germany, Willie, S, Morgan State, 1975
75 21 20/36 87 19 87 98 35/32 79 26 6 85 8 60 96 52 36 32 91 54 86	Eatman, Irv, T, UCLA, 1995-96 Eaton, Tracey, S, Portland State, 1988-89 Echols, Mike, CB, Wisconsin, 2002-04 Eccles, Scott, TE, E. New Mexico*, 1987 Edison, Dominique, WR, Stephen F. Austin, 2009 Edwards, Emmett, WR, Kansas, 1975 Edwards, Lavar, DE, Louisiana State, 2013 Edwards, Stan, RB, Michigan, 1982-86 Egboh, Pannel, DE, Stanford, 2012 Elkins, Lawrence, WR, Baylor, 1965-68 Elkins, Mike, QB, Wake Forest, 1992 Ellender, Richard, WR, McNeese State, 1979 Elling, Aaron, K, Wyoming, 2004 El-Mashtoub, Hicham, C, Arizona, 1995-96 Embray, Keith, DE, Utah, 2000-01 Ena, Justin, LB, Brigham Young, 2004 Evans, Darren, Virginia Tech, 2012 Evans, Darrynton, Appalachian State, 2020 Evans, Josh, DT, Alabama Birmingham, 1995-99, 2001 Evans, Rashaan, LB, Alabama, 2018-20 Evans, Robert, E, Texas A&M, 1965	55 22 95 26 66 17 7 12 69 35 8 30 59 82 38 73 27 35/26 3 29 13	Frongillo, John, C, Baylor, 1962-66 Fuller, Vincent, S, Virginia Tech, 2005-10 Fuller, William, DE, North Carolina, 1986-93 Fulton, Kristian, CB, Louisiana State, 2020 Funchess, Tom, T, Jackson State, 1971-73 Furrer, Will, QB, Virginia Tech, 1995 Gabbert, Blaine, QB, Missouri, 2018 Gage, Justin, WR, Missouri, 2007-10 Gallik, Andy, C/G, Boston College, 2015 Ganther, Quinton, RB, Utah, 2006-08 Garcia, Teddy, K, N.E. Louisiana, 1990 Gardner, Rich, CB, Penn State, 2004-05 Gardner, Gilbert, LB, Purdue, 2007 Garrison, Gary, WR, San Diego State, 1977 Gehring, Mark, TE, Eastern Washington*, 1987 Geisinger, Justin, C/G, Vanderbilt, 2006 George, Eddie, RB, Ohio State, 1997-99 Gerela, Roy, K, New Mexico State, 1969-70 Germany, Willie, S, Morgan State, 1975 Gesser, Jason, QB, Washington State, 2003
75 21 20/36 87 19 87 98 35/32 79 26 6 85 8 60 96 52 36 32 91 54 86 73	Eatman, Irv, T, UCLA, 1995-96 Eaton, Tracey, S, Portland State, 1988-89 Echols, Mike, CB, Wisconsin, 2002-04 Eccles, Scott, TE, E. New Mexico*, 1987 Edison, Dominique, WR, Stephen F. Austin, 2009 Edwards, Emmett, WR, Kansas, 1975 Edwards, Lavar, DE, Louisiana State, 2013 Edwards, Stan, RB, Michigan, 1982-86 Egboh, Pannel, DE, Stanford, 2012 Elkins, Lawrence, WR, Baylor, 1965-68 Elkins, Mike, QB, Wake Forest, 1992 Ellender, Richard, WR, McNeese State, 1979 Elling, Aaron, K, Wyoming, 2004 El-Mashtoub, Hicham, C, Arizona, 1995-96 Embray, Keith, DE, Utah, 2000-01 Ena, Justin, LB, Brigham Young, 2004 Evans, Darren, Virginia Tech, 2012 Evans, Darrynton, Appalachian State, 2020 Evans, Josh, DT, Alabama Birmingham, 1995-99, 2001 Evans, Rashaan, LB, Alabama, 2018-20 Evans, Robert, E, Texas A&M, 1965 Evans, Norman, T, Texas Christian, 1965 Eyre, Nick, T, Brigham Young, 1981	55 22 95 26 66 17 7 12 69 35 8 30 59 82 38 73 27 35/26 3 29 13 38	Frongillo, John, C, Baylor, 1962-66 Fuller, Vincent, S, Virginia Tech, 2005-10 Fuller, William, DE, North Carolina, 1986-93 Fulton, Kristian, CB, Louisiana State, 2020 Funchess, Tom, T, Jackson State, 1971-73 Furrer, Will, QB, Virginia Tech, 1995 Gabbert, Blaine, QB, Missouri, 2018 Gage, Justin, WR, Missouri, 2007-10 Gallik, Andy, C/G, Boston College, 2015 Ganther, Quinton, RB, Utah, 2006-08 Garcia, Teddy, K, N.E. Louisiana, 1990 Gardner, Rich, CB, Penn State, 2004-05 Gardner, Gilbert, LB, Purdue, 2007 Garrison, Gary, WR, San Diego State, 1977 Gehring, Mark, TE, Eastern Washington*, 1987 Geisinger, Justin, C/G, Vanderbilt, 2006 George, Eddie, RB, Ohio State, 1997-99 Gerela, Roy, K, New Mexico State, 1969-70 Germany, Willie, S, Morgan State, 1975 Gesser, Jason, QB, Washington State, 2003 Ghee, Brandon, CB, Wake Forest, 2014
75 21 20/36 87 19 87 98 35/32 79 26 6 85 8 60 96 52 36 32 91 54 86 73	Eatman, Irv, T, UCLA, 1995-96 Eaton, Tracey, S, Portland State, 1988-89 Echols, Mike, CB, Wisconsin, 2002-04 Eccles, Scott, TE, E. New Mexico*, 1987 Edison, Dominique, WR, Stephen F. Austin, 2009 Edwards, Emmett, WR, Kansas, 1975 Edwards, Lavar, DE, Louisiana State, 2013 Edwards, Stan, RB, Michigan, 1982-86 Egboh, Pannel, DE, Stanford, 2012 Elkins, Lawrence, WR, Baylor, 1965-68 Elkins, Mike, QB, Wake Forest, 1992 Ellender, Richard, WR, McNeese State, 1979 Elling, Aaron, K, Wyoming, 2004 El-Mashtoub, Hicham, C, Arizona, 1995-96 Embray, Keith, DE, Utah, 2000-01 Ena, Justin, LB, Brigham Young, 2004 Evans, Darren, Virginia Tech, 2012 Evans, Darrynton, Appalachian State, 2020 Evans, Josh, DT, Alabama Birmingham, 1995-99, 2001 Evans, Rashaan, LB, Alabama, 2018-20 Evans, Robert, E, Texas A&M, 1965 Evans, Norman, T, Texas Christian, 1965 Eyre, Nick, T, Brigham Young, 1981	55 22 95 26 66 17 7 12 69 35 8 30 59 82 38 73 27 35/26 3 29 13 38 93	Frongillo, John, C, Baylor, 1962-66 Fuller, Vincent, S, Virginia Tech, 2005-10 Fuller, William, DE, North Carolina, 1986-93 Fulton, Kristian, CB, Louisiana State, 2020 Funchess, Tom, T, Jackson State, 1971-73 Furrer, Will, QB, Virginia Tech, 1995 Gabbert, Blaine, QB, Missouri, 2018 Gage, Justin, WR, Missouri, 2007-10 Gallik, Andy, C/G, Boston College, 2015 Ganther, Quinton, RB, Utah, 2006-08 Garcia, Teddy, K, N.E. Louisiana, 1990 Gardner, Rich, CB, Penn State, 2004-05 Gardner, Gilbert, LB, Purdue, 2007 Garrison, Gary, WR, San Diego State, 1977 Gehring, Mark, TE, Eastern Washington*, 1987 Geisinger, Justin, C/G, Vanderbilt, 2006 George, Eddie, RB, Ohio State, 1997-99 Gerela, Roy, K, New Mexico State, 1969-70 Germany, Willie, S, Morgan State, 1975 Gesser, Jason, QB, Washington State, 2003 Ghee, Brandon, CB, Wake Forest, 2014 Gilbert, Reggie, OLB, Arizona, 2019
75 21 20/36 87 19 87 98 35/32 79 26 6 85 8 60 96 52 36 32 91 54 86 73 78	Eatman, Irv, T, UCLA, 1995-96 Eaton, Tracey, S, Portland State, 1988-89 Echols, Mike, CB, Wisconsin, 2002-04 Eccles, Scott, TE, E. New Mexico*, 1987 Edison, Dominique, WR, Stephen F. Austin, 2009 Edwards, Emmett, WR, Kansas, 1975 Edwards, Lavar, DE, Louisiana State, 2013 Edwards, Stan, RB, Michigan, 1982-86 Egboh, Pannel, DE, Stanford, 2012 Elkins, Lawrence, WR, Baylor, 1965-68 Elkins, Mike, QB, Wake Forest, 1992 Ellender, Richard, WR, McNeese State, 1979 Elling, Aaron, K, Wyoming, 2004 El-Mashtoub, Hicham, C, Arizona, 1995-96 Embray, Keith, DE, Utah, 2000-01 Ena, Justin, LB, Brigham Young, 2004 Evans, Darren, Virginia Tech, 2012 Evans, Darrynton, Appalachian State, 2020 Evans, Josh, DT, Alabama Birmingham, 1995-99, 2001 Evans, Rashaan, LB, Alabama, 2018-20 Evans, Robert, E, Texas A&M, 1965 Evans, Norman, T, Texas Christian, 1965 Eyre, Nick, T, Brigham Young, 1981	55 22 95 26 66 17 7 12 69 35 8 30 59 82 38 73 27 35/26 3 29 13 38 93 88	Frongillo, John, C, Baylor, 1962-66 Fuller, Vincent, S, Virginia Tech, 2005-10 Fuller, William, DE, North Carolina, 1986-93 Fulton, Kristian, CB, Louisiana State, 2020 Funchess, Tom, T, Jackson State, 1971-73 Furrer, Will, QB, Virginia Tech, 1995 Gabbert, Blaine, QB, Missouri, 2018 Gage, Justin, WR, Missouri, 2007-10 Gallik, Andy, C/G, Boston College, 2015 Ganther, Quinton, RB, Utah, 2006-08 Garcia, Teddy, K, N.E. Louisiana, 1990 Gardner, Rich, CB, Penn State, 2004-05 Gardner, Gilbert, LB, Purdue, 2007 Garrison, Gary, WR, San Diego State, 1977 Gehring, Mark, TE, Eastern Washington*, 1987 Geisinger, Justin, C/G, Vanderbilt, 2006 George, Eddie, RB, Ohio State, 1997-99 Gerela, Roy, K, New Mexico State, 1969-70 Germany, Willie, S, Morgan State, 1975 Gesser, Jason, QB, Washington State, 2003 Ghee, Brandon, CB, Wake Forest, 2014 Gilbert, Reggie, OLB, Arizona, 2019 Giles, Jimmie, TE, Alcorn, 1977
75 21 20/36 87 19 87 98 35/32 79 26 6 85 8 60 96 52 36 32 91 54 86 73 78	Eatman, Irv, T, UCLA, 1995-96 Eaton, Tracey, S, Portland State, 1988-89 Echols, Mike, CB, Wisconsin, 2002-04 Eccles, Scott, TE, E. New Mexico*, 1987 Edison, Dominique, WR, Stephen F. Austin, 2009 Edwards, Emmett, WR, Kansas, 1975 Edwards, Lavar, DE, Louisiana State, 2013 Edwards, Stan, RB, Michigan, 1982-86 Egboh, Pannel, DE, Stanford, 2012 Elkins, Lawrence, WR, Baylor, 1965-68 Elkins, Mike, QB, Wake Forest, 1992 Ellender, Richard, WR, McNeese State, 1979 Elling, Aaron, K, Wyoming, 2004 El-Mashtoub, Hicham, C, Arizona, 1995-96 Embray, Keith, DE, Utah, 2000-01 Ena, Justin, LB, Brigham Young, 2004 Evans, Darren, Virginia Tech, 2012 Evans, Darrynton, Appalachian State, 2020 Evans, Josh, DT, Alabama Birmingham, 1995-99, 2001 Evans, Rashaan, LB, Alabama, 2018-20 Evans, Robert, E, Texas A&M, 1965 Evans, Norman, T, Texas Christian, 1965 Eyre, Nick, T, Brigham Young, 1981	55 22 95 26 66 17 7 12 69 35 8 30 59 82 38 73 27 35/26 3 29 13 38 93	Frongillo, John, C, Baylor, 1962-66 Fuller, Vincent, S, Virginia Tech, 2005-10 Fuller, William, DE, North Carolina, 1986-93 Fulton, Kristian, CB, Louisiana State, 2020 Funchess, Tom, T, Jackson State, 1971-73 Furrer, Will, QB, Virginia Tech, 1995 Gabbert, Blaine, QB, Missouri, 2018 Gage, Justin, WR, Missouri, 2007-10 Gallik, Andy, C/G, Boston College, 2015 Ganther, Quinton, RB, Utah, 2006-08 Garcia, Teddy, K, N.E. Louisiana, 1990 Gardner, Rich, CB, Penn State, 2004-05 Gardner, Gilbert, LB, Purdue, 2007 Garrison, Gary, WR, San Diego State, 1977 Gehring, Mark, TE, Eastern Washington*, 1987 Geisinger, Justin, C/G, Vanderbilt, 2006 George, Eddie, RB, Ohio State, 1997-99 Gerela, Roy, K, New Mexico State, 1969-70 Germany, Willie, S, Morgan State, 1975 Gesser, Jason, QB, Washington State, 2003 Ghee, Brandon, CB, Wake Forest, 2014 Gilbert, Reggie, OLB, Arizona, 2019
75 21 20/36 87 19 87 98 35/32 79 26 6 85 8 60 96 52 36 32 91 54 86 73 78	Eatman, Irv, T, UCLA, 1995-96 Eaton, Tracey, S, Portland State, 1988-89 Echols, Mike, CB, Wisconsin, 2002-04 Eccles, Scott, TE, E. New Mexico*, 1987 Edison, Dominique, WR, Stephen F. Austin, 2009 Edwards, Emmett, WR, Kansas, 1975 Edwards, Lavar, DE, Louisiana State, 2013 Edwards, Stan, RB, Michigan, 1982-86 Egboh, Pannel, DE, Stanford, 2012 Elkins, Lawrence, WR, Baylor, 1965-68 Elkins, Mike, QB, Wake Forest, 1992 Ellender, Richard, WR, McNeese State, 1979 Elling, Aaron, K, Wyoming, 2004 El-Mashtoub, Hicham, C, Arizona, 1995-96 Embray, Keith, DE, Utah, 2000-01 Ena, Justin, LB, Brigham Young, 2004 Evans, Darren, Virginia Tech, 2012 Evans, Darrynton, Appalachian State, 2020 Evans, Josh, DT, Alabama Birmingham, 1995-99, 2001 Evans, Rashaan, LB, Alabama, 2018-20 Evans, Robert, E, Texas A&M, 1965 Evans, Norman, T, Texas Christian, 1965 Eyre, Nick, T, Brigham Young, 1981	55 22 95 26 66 17 7 12 69 35 8 30 59 82 38 73 27 35/26 3 29 13 38 93 88 87	Frongillo, John, C, Baylor, 1962-66 Fuller, Vincent, S, Virginia Tech, 2005-10 Fuller, William, DE, North Carolina, 1986-93 Fulton, Kristian, CB, Louisiana State, 2020 Funchess, Tom, T, Jackson State, 1971-73 Furrer, Will, QB, Virginia Tech, 1995 Gabbert, Blaine, QB, Missouri, 2018 Gage, Justin, WR, Missouri, 2007-10 Gallik, Andy, C/G, Boston College, 2015 Ganther, Quinton, RB, Utah, 2006-08 Garcia, Teddy, K, N.E. Louisiana, 1990 Gardner, Rich, CB, Penn State, 2004-05 Gardner, Gilbert, LB, Purdue, 2007 Garrison, Gary, WR, San Diego State, 1977 Gehring, Mark, TE, Eastern Washington*, 1987 Geisinger, Justin, C/G, Vanderbilt, 2006 George, Eddie, RB, Ohio State, 1996-2003 George, Spencer, RB, Rice, 1997-99 Gerela, Roy, K, New Mexico State, 1969-70 Germany, Willie, S, Morgan State, 1975 Gesser, Jason, QB, Washington State, 2003 Ghee, Brandon, CB, Wake Forest, 2014 Gilbert, Reggie, OLB, Arizona, 2019 Giles, Jimmie, TE, Alcorn, 1977 Givens, David, WR, Notre Dame, 2006-07
75 21 20/36 87 19 87 98 35/32 79 26 6 85 8 60 96 52 36 32 91 54 86 73 78	Eatman, Irv, T, UCLA, 1995-96 Eaton, Tracey, S, Portland State, 1988-89 Echols, Mike, CB, Wisconsin, 2002-04 Eccles, Scott, TE, E. New Mexico*, 1987 Edison, Dominique, WR, Stephen F. Austin, 2009 Edwards, Emmett, WR, Kansas, 1975 Edwards, Lavar, DE, Louisiana State, 2013 Edwards, Stan, RB, Michigan, 1982-86 Egboh, Pannel, DE, Stanford, 2012 Elkins, Lawrence, WR, Baylor, 1965-68 Elkins, Mike, QB, Wake Forest, 1992 Ellender, Richard, WR, McNeese State, 1979 Elling, Aaron, K, Wyoming, 2004 El-Mashtoub, Hicham, C, Arizona, 1995-96 Embray, Keith, DE, Utah, 2000-01 Ena, Justin, LB, Brigham Young, 2004 Evans, Darren, Virginia Tech, 2012 Evans, Darrynton, Appalachian State, 2020 Evans, Josh, DT, Alabama Birmingham, 1995-99, 2001 Evans, Rashaan, LB, Alabama, 2018-20 Evans, Robert, E, Texas A&M, 1965 Evans, Norman, T, Texas Christian, 1965 Eyre, Nick, T, Brigham Young, 1981	55 22 95 26 66 17 7 12 69 35 8 30 59 82 38 73 27 35/26 3 29 13 38 93 88 87 81	Frongillo, John, C, Baylor, 1962-66 Fuller, Vincent, S, Virginia Tech, 2005-10 Fuller, William, DE, North Carolina, 1986-93 Fulton, Kristian, CB, Louisiana State, 2020 Funchess, Tom, T, Jackson State, 1971-73 Furrer, Will, QB, Virginia Tech, 1995 Gabbert, Blaine, QB, Missouri, 2018 Gage, Justin, WR, Missouri, 2007-10 Gallik, Andy, C/G, Boston College, 2015 Ganther, Quinton, RB, Utah, 2006-08 Garcia, Teddy, K, N.E. Louisiana, 1990 Gardner, Rich, CB, Penn State, 2004-05 Gardner, Gilbert, LB, Purdue, 2007 Garrison, Gary, WR, San Diego State, 1977 Gehring, Mark, TE, Eastern Washington*, 1987 Geisinger, Justin, C/G, Vanderbilt, 2006 George, Eddie, RB, Ohio State, 1996-2003 George, Spencer, RB, Rice, 1997-99 Gerela, Roy, K, New Mexico State, 1969-70 Germany, Willie, S, Morgan State, 1975 Gesser, Jason, QB, Washington State, 2003 Ghee, Brandon, CB, Wake Forest, 2014 Gilbert, Reggie, OLB, Arizona, 2019 Giles, Jimmie, TE, Alcorn, 1977 Givens, David, WR, Notre Dame, 2006-07 Givins, Ernest, WR, Louisville, 1986-94
75 21 20/36 87 19 87 98 35/32 79 26 6 85 8 60 96 52 36 32 91 54 86 73 78	Eatman, Irv, T, UCLA, 1995-96 Eaton, Tracey, S, Portland State, 1988-89 Echols, Mike, CB, Wisconsin, 2002-04 Eccles, Scott, TE, E. New Mexico*, 1987 Edison, Dominique, WR, Stephen F. Austin, 2009 Edwards, Emmett, WR, Kansas, 1975 Edwards, Lavar, DE, Louisiana State, 2013 Edwards, Stan, RB, Michigan, 1982-86 Egboh, Pannel, DE, Stanford, 2012 Elkins, Lawrence, WR, Baylor, 1965-68 Elkins, Mike, QB, Wake Forest, 1992 Ellender, Richard, WR, McNeese State, 1979 Elling, Aaron, K, Wyoming, 2004 El-Mashtoub, Hicham, C, Arizona, 1995-96 Embray, Keith, DE, Utah, 2000-01 Ena, Justin, LB, Brigham Young, 2004 Evans, Darren, Virginia Tech, 2012 Evans, Darrynton, Appalachian State, 2020 Evans, Josh, DT, Alabama Birmingham, 1995-99, 2001 Evans, Rashaan, LB, Alabama, 2018-20 Evans, Robert, E, Texas A&M, 1965 Evans, Norman, T, Texas Christian, 1965 Eyre, Nick, T, Brigham Young, 1981	55 22 95 26 66 17 7 12 69 35 8 30 59 82 38 73 27 35/26 3 29 13 38 93 88 87 81 27	Frongillo, John, C, Baylor, 1962-66 Fuller, Vincent, S, Virginia Tech, 2005-10 Fuller, William, DE, North Carolina, 1986-93 Fulton, Kristian, CB, Louisiana State, 2020 Funchess, Tom, T, Jackson State, 1971-73 Furrer, Will, QB, Virginia Tech, 1995 Gabbert, Blaine, QB, Missouri, 2018 Gage, Justin, WR, Missouri, 2007-10 Gallik, Andy, C/G, Boston College, 2015 Ganther, Quinton, RB, Utah, 2006-08 Garcia, Teddy, K, N.E. Louisiana, 1990 Gardner, Rich, CB, Penn State, 2004-05 Gardner, Gilbert, LB, Purdue, 2007 Garrison, Gary, WR, San Diego State, 1977 Gehring, Mark, TE, Eastern Washington*, 1987 Geisinger, Justin, C/G, Vanderbilt, 2006 George, Eddie, RB, Ohio State, 1996-2003 George, Spencer, RB, Rice, 1997-99 Gerela, Roy, K, New Mexico State, 1969-70 Germany, Willie, S, Morgan State, 1975 Gesser, Jason, QB, Washington State, 2003 Ghee, Brandon, CB, Wake Forest, 2014 Gilbert, Reggie, OLB, Arizona, 2019 Giles, Jimmie, TE, Alcorn, 1977 Givens, David, WR, Notre Dame, 2006-07 Givins, Ernest, WR, Louisville, 1986-94 Glick, Freddy, S, Colorado State, 1961-66
75 21 20/36 87 19 87 98 35/32 79 26 6 85 8 60 96 52 36 32 91 54 86 73 78	Eatman, Irv, T, UCLA, 1995-96 Eaton, Tracey, S, Portland State, 1988-89 Echols, Mike, CB, Wisconsin, 2002-04 Eccles, Scott, TE, E. New Mexico*, 1987 Edison, Dominique, WR, Stephen F. Austin, 2009 Edwards, Emmett, WR, Kansas, 1975 Edwards, Lavar, DE, Louisiana State, 2013 Edwards, Stan, RB, Michigan, 1982-86 Egboh, Pannel, DE, Stanford, 2012 Elkins, Lawrence, WR, Baylor, 1965-68 Elkins, Mike, QB, Wake Forest, 1992 Ellender, Richard, WR, McNeese State, 1979 Elling, Aaron, K, Wyoming, 2004 El-Mashtoub, Hicham, C, Arizona, 1995-96 Embray, Keith, DE, Utah, 2000-01 Ena, Justin, LB, Brigham Young, 2004 Evans, Darren, Virginia Tech, 2012 Evans, Darrynton, Appalachian State, 2020 Evans, Josh, DT, Alabama Birmingham, 1995-99, 2001 Evans, Rashaan, LB, Alabama, 2018-20 Evans, Robert, E, Texas A&M, 1965 Evans, Norman, T, Texas Christian, 1965 Eyre, Nick, T, Brigham Young, 1981	55 22 95 26 66 17 7 12 69 35 8 30 59 82 38 73 27 35/26 3 29 13 38 93 88 87 81 27 54	Frongillo, John, C, Baylor, 1962-66 Fuller, Vincent, S, Virginia Tech, 2005-10 Fuller, William, DE, North Carolina, 1986-93 Fulton, Kristian, CB, Louisiana State, 2020 Funchess, Tom, T, Jackson State, 1971-73 Furrer, Will, QB, Virginia Tech, 1995 Gabbert, Blaine, QB, Missouri, 2018 Gage, Justin, WR, Missouri, 2007-10 Gallik, Andy, C/G, Boston College, 2015 Ganther, Quinton, RB, Utah, 2006-08 Garcia, Teddy, K, N.E. Louisiana, 1990 Gardner, Rich, CB, Penn State, 2004-05 Gardner, Gilbert, LB, Purdue, 2007 Garrison, Gary, WR, San Diego State, 1977 Gehring, Mark, TE, Eastern Washington*, 1987 Geisinger, Justin, C/G, Vanderbilt, 2006 George, Eddie, RB, Ohio State, 1996-2003 George, Spencer, RB, Rice, 1997-99 Gerela, Roy, K, New Mexico State, 1969-70 Germany, Willie, S, Morgan State, 1975 Gesser, Jason, QB, Washington State, 2003 Ghee, Brandon, CB, Wake Forest, 2014 Gilbert, Reggie, OLB, Arizona, 2019 Giles, Jimmie, TE, Alcorn, 1977 Givens, David, WR, Notre Dame, 2006-07 Givins, Ernest, WR, Louisville, 1986-94 Glick, Freddy, S, Colorado State, 1961-66 Glover, Phil, LB, Utah, 1999
75 21 20/36 87 19 87 98 35/32 79 26 6 85 8 60 96 52 36 32 91 54 86 73 78	Eatman, Irv, T, UCLA, 1995-96 Eaton, Tracey, S, Portland State, 1988-89 Echols, Mike, CB, Wisconsin, 2002-04 Eccles, Scott, TE, E. New Mexico*, 1987 Edison, Dominique, WR, Stephen F. Austin, 2009 Edwards, Emmett, WR, Kansas, 1975 Edwards, Lavar, DE, Louisiana State, 2013 Edwards, Stan, RB, Michigan, 1982-86 Egboh, Pannel, DE, Stanford, 2012 Elkins, Lawrence, WR, Baylor, 1965-68 Elkins, Mike, QB, Wake Forest, 1992 Ellender, Richard, WR, McNeese State, 1979 Elling, Aaron, K, Wyoming, 2004 El-Mashtoub, Hicham, C, Arizona, 1995-96 Embray, Keith, DE, Utah, 2000-01 Ena, Justin, LB, Brigham Young, 2004 Evans, Darren, Virginia Tech, 2012 Evans, Darrynton, Appalachian State, 2020 Evans, Josh, DT, Alabama Birmingham, 1995-99, 2001 Evans, Rashaan, LB, Alabama, 2018-20 Evans, Robert, E, Texas A&M, 1965 Evans, Norman, T, Texas Christian, 1965 Evans, Norman, T, Texas Christian, 1981 E Fairley, Leonard, S, Alcorn A&M, 1974 Fairs, Eric, LB, Memphis State, 1986-91 Fanning, Stan, DE, Idaho, 1964 Fanucci, Mike, DE, Arizona State, 1973 Farr, Miller, CB, Wichita State, 1967-69	55 22 95 26 66 17 7 12 69 35 8 30 59 82 38 73 27 35/26 3 29 13 38 93 88 87 81 27	Frongillo, John, C, Baylor, 1962-66 Fuller, Vincent, S, Virginia Tech, 2005-10 Fuller, William, DE, North Carolina, 1986-93 Fulton, Kristian, CB, Louisiana State, 2020 Funchess, Tom, T, Jackson State, 1971-73 Furrer, Will, QB, Virginia Tech, 1995 Gabbert, Blaine, QB, Missouri, 2018 Gage, Justin, WR, Missouri, 2007-10 Gallik, Andy, C/G, Boston College, 2015 Ganther, Quinton, RB, Utah, 2006-08 Garcia, Teddy, K, N.E. Louisiana, 1990 Gardner, Rich, CB, Penn State, 2004-05 Gardner, Gilbert, LB, Purdue, 2007 Garrison, Gary, WR, San Diego State, 1977 Gehring, Mark, TE, Eastern Washington*, 1987 Geisinger, Justin, C/G, Vanderbilt, 2006 George, Eddie, RB, Ohio State, 1996-2003 George, Spencer, RB, Rice, 1997-99 Gerela, Roy, K, New Mexico State, 1969-70 Germany, Willie, S, Morgan State, 1975 Gesser, Jason, QB, Washington State, 2003 Ghee, Brandon, CB, Wake Forest, 2014 Gilbert, Reggie, OLB, Arizona, 2019 Giles, Jimmie, TE, Alcorn, 1977 Givens, David, WR, Notre Dame, 2006-07 Givins, Ernest, WR, Louisville, 1986-94 Glick, Freddy, S, Colorado State, 1961-66
75 21 20/36 87 19 87 98 35/32 79 26 6 85 8 60 96 52 36 32 91 54 86 73 78	Eatman, Irv, T, UCLA, 1995-96 Eaton, Tracey, S, Portland State, 1988-89 Echols, Mike, CB, Wisconsin, 2002-04 Eccles, Scott, TE, E. New Mexico*, 1987 Edison, Dominique, WR, Stephen F. Austin, 2009 Edwards, Emmett, WR, Kansas, 1975 Edwards, Lavar, DE, Louisiana State, 2013 Edwards, Stan, RB, Michigan, 1982-86 Egboh, Pannel, DE, Stanford, 2012 Elkins, Lawrence, WR, Baylor, 1965-68 Elkins, Mike, QB, Wake Forest, 1992 Ellender, Richard, WR, McNeese State, 1979 Elling, Aaron, K, Wyoming, 2004 El-Mashtoub, Hicham, C, Arizona, 1995-96 Embray, Keith, DE, Utah, 2000-01 Ena, Justin, LB, Brigham Young, 2004 Evans, Darren, Virginia Tech, 2012 Evans, Darrynton, Appalachian State, 2020 Evans, Josh, DT, Alabama Birmingham, 1995-99, 2001 Evans, Rashaan, LB, Alabama, 2018-20 Evans, Robert, E, Texas A&M, 1965 Evans, Norman, T, Texas Christian, 1965 Eyre, Nick, T, Brigham Young, 1981 E Fairley, Leonard, S, Alcorn A&M, 1974 Fairs, Eric, LB, Memphis State, 1986-91 Fanning, Stan, DE, Idaho, 1964 Fanucci, Mike, DE, Arizona State, 1973 Farr, Miller, CB, Wichita State, 1967-69 Faryniarz, Brett, LB, San Diego State, 1994	55 22 95 26 66 17 7 12 69 35 8 30 59 82 38 73 27 35/26 3 29 13 38 93 88 87 81 27 54	Frongillo, John, C, Baylor, 1962-66 Fuller, Vincent, S, Virginia Tech, 2005-10 Fuller, William, DE, North Carolina, 1986-93 Fulton, Kristian, CB, Louisiana State, 2020 Funchess, Tom, T, Jackson State, 1971-73 Furrer, Will, QB, Virginia Tech, 1995 Gabbert, Blaine, QB, Missouri, 2018 Gage, Justin, WR, Missouri, 2007-10 Gallik, Andy, C/G, Boston College, 2015 Ganther, Quinton, RB, Utah, 2006-08 Garcia, Teddy, K, N.E. Louisiana, 1990 Gardner, Rich, CB, Penn State, 2004-05 Gardner, Gilbert, LB, Purdue, 2007 Garrison, Gary, WR, San Diego State, 1977 Gehring, Mark, TE, Eastern Washington*, 1987 Geisinger, Justin, C/G, Vanderbilt, 2006 George, Eddie, RB, Ohio State, 1996-2003 George, Spencer, RB, Rice, 1997-99 Gerela, Roy, K, New Mexico State, 1969-70 Germany, Willie, S, Morgan State, 1975 Gesser, Jason, QB, Washington State, 2003 Ghee, Brandon, CB, Wake Forest, 2014 Gilbert, Reggie, OLB, Arizona, 2019 Giles, Jimmie, TE, Alcorn, 1977 Givens, David, WR, Notre Dame, 2006-07 Givins, Ernest, WR, Louisville, 1986-94 Glick, Freddy, S, Colorado State, 1961-66 Glover, Phil, LB, Utah, 1999
75 21 20/36 87 19 87 98 35/32 79 26 6 85 8 60 96 52 36 32 91 54 86 73 78	Eatman, Irv, T, UCLA, 1995-96 Eaton, Tracey, S, Portland State, 1988-89 Echols, Mike, CB, Wisconsin, 2002-04 Eccles, Scott, TE, E. New Mexico*, 1987 Edison, Dominique, WR, Stephen F. Austin, 2009 Edwards, Emmett, WR, Kansas, 1975 Edwards, Lavar, DE, Louisiana State, 2013 Edwards, Stan, RB, Michigan, 1982-86 Egboh, Pannel, DE, Stanford, 2012 Elkins, Lawrence, WR, Baylor, 1965-68 Elkins, Mike, QB, Wake Forest, 1992 Ellender, Richard, WR, McNeese State, 1979 Elling, Aaron, K, Wyoming, 2004 El-Mashtoub, Hicham, C, Arizona, 1995-96 Embray, Keith, DE, Utah, 2000-01 Ena, Justin, LB, Brigham Young, 2004 Evans, Darren, Virginia Tech, 2012 Evans, Darrynton, Appalachian State, 2020 Evans, Josh, DT, Alabama Birmingham, 1995-99, 2001 Evans, Rashaan, LB, Alabama, 2018-20 Evans, Robert, E, Texas A&M, 1965 Evans, Norman, T, Texas Christian, 1965 Eyre, Nick, T, Brigham Young, 1981 E Fairley, Leonard, S, Alcorn A&M, 1974 Fairs, Eric, LB, Memphis State, 1986-91 Fanning, Stan, DE, Idaho, 1964 Fanucci, Mike, DE, Arizona State, 1973 Farr, Miller, CB, Wichita State, 1967-69 Faryniarz, Brett, LB, San Diego State, 1994 Fasano, Anthony, TE, Notre Dame, 2015-16	55 22 95 26 66 17 7 12 69 35 8 30 59 82 38 73 27 35/26 3 29 13 38 93 88 87 81 27 54 56 68	Frongillo, John, C, Baylor, 1962-66 Fuller, Vincent, S, Virginia Tech, 2005-10 Fuller, William, DE, North Carolina, 1986-93 Fulton, Kristian, CB, Louisiana State, 2020 Funchess, Tom, T, Jackson State, 1971-73 Furrer, Will, QB, Virginia Tech, 1995 Gabbert, Blaine, QB, Missouri, 2018 Gage, Justin, WR, Missouri, 2007-10 Gallik, Andy, C/G, Boston College, 2015 Ganther, Quinton, RB, Utah, 2006-08 Garcia, Teddy, K, N.E. Louisiana, 1990 Gardner, Rich, CB, Penn State, 2004-05 Gardner, Gilbert, LB, Purdue, 2007 Garrison, Gary, WR, San Diego State, 1977 Gehring, Mark, TE, Eastern Washington*, 1987 Geisinger, Justin, C/G, Vanderbilt, 2006 George, Eddie, RB, Ohio State, 1996-2003 George, Spencer, RB, Rice, 1997-99 Gerela, Roy, K, New Mexico State, 1969-70 Germany, Willie, S, Morgan State, 1975 Gesser, Jason, QB, Washington State, 2003 Ghee, Brandon, CB, Wake Forest, 2014 Gilbert, Reggie, OLB, Arizona, 2019 Giles, Jimmie, TE, Alcorn, 1977 Givens, David, WR, Notre Dame, 2006-07 Givins, Ernest, WR, Louisville, 1986-94 Glick, Freddy, S, Colorado State, 1961-66 Glover, Phil, LB, Utah, 1999 Godfrey, Randall, LB, Georgia, 2000-02 Golic, Mike, DT, Notre Dame, 1985-87
75 21 20/36 87 19 87 98 35/32 79 26 6 85 8 60 96 52 36 32 91 54 86 73 78 29 51 86 67 20 53 80 71	Eatman, Irv, T, UCLA, 1995-96 Eaton, Tracey, S, Portland State, 1988-89 Echols, Mike, CB, Wisconsin, 2002-04 Eccles, Scott, TE, E. New Mexico*, 1987 Edison, Dominique, WR, Stephen F. Austin, 2009 Edwards, Emmett, WR, Kansas, 1975 Edwards, Lavar, DE, Louisiana State, 2013 Edwards, Stan, RB, Michigan, 1982-86 Egboh, Pannel, DE, Stanford, 2012 Elkins, Lawrence, WR, Baylor, 1965-68 Elkins, Mike, QB, Wake Forest, 1992 Ellender, Richard, WR, McNeese State, 1979 Elling, Aaron, K, Wyoming, 2004 El-Mashtoub, Hicham, C, Arizona, 1995-96 Embray, Keith, DE, Utah, 2000-01 Ena, Justin, LB, Brigham Young, 2004 Evans, Darren, Virginia Tech, 2012 Evans, Darrynton, Appalachian State, 2020 Evans, Josh, DT, Alabama Birmingham, 1995-99, 2001 Evans, Rashaan, LB, Alabama, 2018-20 Evans, Robert, E, Texas A&M, 1965 Evans, Norman, T, Texas Christian, 1965 Eyre, Nick, T, Brigham Young, 1981 Fairley, Leonard, S, Alcorn A&M, 1974 Fairs, Eric, LB, Memphis State, 1986-91 Fanning, Stan, DE, Idaho, 1964 Fanucci, Mike, DE, Arizona State, 1973 Farr, Miller, CB, Wichita State, 1967-69 Faryniarz, Brett, LB, San Diego State, 1994 Fasano, Anthony, TE, Notre Dame, 2015-16 Faulkner, Stanley, T, Texas, 1964	55 22 95 26 66 17 7 12 69 35 8 30 59 82 38 73 27 35/26 3 29 13 38 93 88 87 81 27 54 56 68 69/68	Frongillo, John, C, Baylor, 1962-66 Fuller, Vincent, S, Virginia Tech, 2005-10 Fuller, William, DE, North Carolina, 1986-93 Fulton, Kristian, CB, Louisiana State, 2020 Funchess, Tom, T, Jackson State, 1971-73 Furrer, Will, QB, Virginia Tech, 1995 Gabbert, Blaine, QB, Missouri, 2018 Gage, Justin, WR, Missouri, 2007-10 Gallik, Andy, C/G, Boston College, 2015 Ganther, Quinton, RB, Utah, 2006-08 Garcia, Teddy, K, N.E. Louisiana, 1990 Gardner, Rich, CB, Penn State, 2004-05 Gardner, Gilbert, LB, Purdue, 2007 Garrison, Gary, WR, San Diego State, 1977 Gehring, Mark, TE, Eastern Washington*, 1987 Geisinger, Justin, C/G, Vanderbilt, 2006 George, Eddie, RB, Ohio State, 1996-2003 George, Spencer, RB, Rice, 1997-99 Gerela, Roy, K, New Mexico State, 1969-70 Germany, Willie, S, Morgan State, 1975 Gesser, Jason, QB, Washington State, 2003 Ghee, Brandon, CB, Wake Forest, 2014 Gilbert, Reggie, OLB, Arizona, 2019 Giles, Jimmie, TE, Alcorn, 1977 Givens, David, WR, Notre Dame, 2006-07 Givins, Ernest, WR, Louisville, 1986-94 Glick, Freddy, S, Colorado State, 1961-66 Glover, Phil, LB, Utah, 1999 Godfrey, Randall, LB, Georgia, 2000-02 Golic, Mike, DT, Notre Dame, 1985-87 Goode, Tom, C, Mississippi State, 1962-65
75 21 20/36 87 19 87 98 35/32 79 26 6 85 8 60 96 52 36 32 91 54 86 73 78	Eatman, Irv, T, UCLA, 1995-96 Eaton, Tracey, S, Portland State, 1988-89 Echols, Mike, CB, Wisconsin, 2002-04 Eccles, Scott, TE, E. New Mexico*, 1987 Edison, Dominique, WR, Stephen F. Austin, 2009 Edwards, Emmett, WR, Kansas, 1975 Edwards, Lavar, DE, Louisiana State, 2013 Edwards, Stan, RB, Michigan, 1982-86 Egboh, Pannel, DE, Stanford, 2012 Elkins, Lawrence, WR, Baylor, 1965-68 Elkins, Mike, QB, Wake Forest, 1992 Ellender, Richard, WR, McNeese State, 1979 Elling, Aaron, K, Wyoming, 2004 El-Mashtoub, Hicham, C, Arizona, 1995-96 Embray, Keith, DE, Utah, 2000-01 Ena, Justin, LB, Brigham Young, 2004 Evans, Darren, Virginia Tech, 2012 Evans, Darrynton, Appalachian State, 2020 Evans, Josh, DT, Alabama Birmingham, 1995-99, 2001 Evans, Rashaan, LB, Alabama, 2018-20 Evans, Robert, E, Texas A&M, 1965 Evans, Norman, T, Texas Christian, 1965 Eyre, Nick, T, Brigham Young, 1981 Fairley, Leonard, S, Alcorn A&M, 1974 Fairs, Eric, LB, Memphis State, 1986-91 Fanning, Stan, DE, Idaho, 1964 Fanucci, Mike, DE, Arizona State, 1973 Farr, Miller, CB, Wichita State, 1967-69 Faryniarz, Brett, LB, San Diego State, 1994 Fasano, Anthony, TE, Notre Dame, 2015-16 Faulkner, Stanley, T, Texas, 1964	55 22 95 26 66 17 7 12 69 35 8 30 59 82 38 73 27 35/26 3 29 13 38 93 88 87 81 27 54 56 68 69/68 50	Frongillo, John, C, Baylor, 1962-66 Fuller, Vincent, S, Virginia Tech, 2005-10 Fuller, William, DE, North Carolina, 1986-93 Fulton, Kristian, CB, Louisiana State, 2020 Funchess, Tom, T, Jackson State, 1971-73 Furrer, Will, QB, Virginia Tech, 1995 Gabbert, Blaine, QB, Missouri, 2018 Gage, Justin, WR, Missouri, 2007-10 Gallik, Andy, C/G, Boston College, 2015 Ganther, Quinton, RB, Utah, 2006-08 Garcia, Teddy, K, N.E. Louisiana, 1990 Gardner, Rich, CB, Penn State, 2004-05 Gardner, Gilbert, LB, Purdue, 2007 Garrison, Gary, WR, San Diego State, 1977 Gehring, Mark, TE, Eastern Washington*, 1987 Geisinger, Justin, C/G, Vanderbilt, 2006 George, Eddie, RB, Ohio State, 1996-2003 George, Spencer, RB, Rice, 1997-99 Gerela, Roy, K, New Mexico State, 1969-70 Germany, Willie, S, Morgan State, 1975 Gesser, Jason, QB, Washington State, 2003 Ghee, Brandon, CB, Wake Forest, 2014 Gilbert, Reggie, OLB, Arizona, 2019 Gilles, Jimmie, TE, Alcorn, 1977 Givens, David, WR, Notre Dame, 2006-07 Givins, Ernest, WR, Louisville, 1986-94 Glick, Freddy, S, Colorado State, 1961-66 Glover, Phil, LB, Utah, 1999 Godfrey, Randall, LB, Georgia, 2000-02 Golic, Mike, DT, Notre Dame, 1985-87 Goode, Tom, C, Mississippi State, 1962-65 Gooden, Zaviar, LB, Missouri, 2013-14
75 21 20/36 87 19 87 98 35/32 79 26 6 85 8 60 96 52 36 32 91 54 86 73 78 29 51 86 67 20 53 80 71	Eatman, Irv, T, UCLA, 1995-96 Eaton, Tracey, S, Portland State, 1988-89 Echols, Mike, CB, Wisconsin, 2002-04 Eccles, Scott, TE, E. New Mexico*, 1987 Edison, Dominique, WR, Stephen F. Austin, 2009 Edwards, Emmett, WR, Kansas, 1975 Edwards, Lavar, DE, Louisiana State, 2013 Edwards, Stan, RB, Michigan, 1982-86 Egboh, Pannel, DE, Stanford, 2012 Elkins, Lawrence, WR, Baylor, 1965-68 Elkins, Mike, QB, Wake Forest, 1992 Ellender, Richard, WR, McNeese State, 1979 Elling, Aaron, K, Wyoming, 2004 El-Mashtoub, Hicham, C, Arizona, 1995-96 Embray, Keith, DE, Utah, 2000-01 Ena, Justin, LB, Brigham Young, 2004 Evans, Darren, Virginia Tech, 2012 Evans, Darrynton, Appalachian State, 2020 Evans, Josh, DT, Alabama Birmingham, 1995-99, 2001 Evans, Rashaan, LB, Alabama, 2018-20 Evans, Robert, E, Texas A&M, 1965 Evans, Norman, T, Texas Christian, 1965 Eyre, Nick, T, Brigham Young, 1981 E Fairley, Leonard, S, Alcorn A&M, 1974 Fairs, Eric, LB, Memphis State, 1986-91 Fanning, Stan, DE, Idaho, 1964 Fanucci, Mike, DE, Arizona State, 1973 Farr, Miller, CB, Wichita State, 1967-69 Faryniarz, Brett, LB, San Diego State, 1994 Fasano, Anthony, TE, Notre Dame, 2015-16	55 22 95 26 66 17 7 12 69 35 8 30 59 82 38 73 27 35/26 3 29 13 38 93 88 87 81 27 54 56 68 69/68	Frongillo, John, C, Baylor, 1962-66 Fuller, Vincent, S, Virginia Tech, 2005-10 Fuller, William, DE, North Carolina, 1986-93 Fulton, Kristian, CB, Louisiana State, 2020 Funchess, Tom, T, Jackson State, 1971-73 Furrer, Will, QB, Virginia Tech, 1995 Gabbert, Blaine, QB, Missouri, 2018 Gage, Justin, WR, Missouri, 2007-10 Gallik, Andy, C/G, Boston College, 2015 Ganther, Quinton, RB, Utah, 2006-08 Garcia, Teddy, K, N.E. Louisiana, 1990 Gardner, Rich, CB, Penn State, 2004-05 Gardner, Gilbert, LB, Purdue, 2007 Garrison, Gary, WR, San Diego State, 1977 Gehring, Mark, TE, Eastern Washington*, 1987 Geisinger, Justin, C/G, Vanderbilt, 2006 George, Eddie, RB, Ohio State, 1996-2003 George, Spencer, RB, Rice, 1997-99 Gerela, Roy, K, New Mexico State, 1969-70 Germany, Willie, S, Morgan State, 1975 Gesser, Jason, QB, Washington State, 2003 Ghee, Brandon, CB, Wake Forest, 2014 Gilbert, Reggie, OLB, Arizona, 2019 Giles, Jimmie, TE, Alcorn, 1977 Givens, David, WR, Notre Dame, 2006-07 Givins, Ernest, WR, Louisville, 1986-94 Glick, Freddy, S, Colorado State, 1961-66 Glover, Phil, LB, Utah, 1999 Godfrey, Randall, LB, Georgia, 2000-02 Golic, Mike, DT, Notre Dame, 1985-87 Goode, Tom, C, Mississippi State, 1962-65

99/96	Cordon Amon DT Stanford 2009 2010	06	Haudine Net MD Nevede Lee Veges 1075
	Gordon, Amon, DT, Stanford, 2008, 2010	86	Hawkins, Nat, WR, Nevada-Las Vegas, 1975
47	Gordon, Bobby, S, Tennessee, 1960	75	Haye, Jovan, DT, Vanderbilt, 2009-10
89	Gordon, Richard, TE, Miami (Fla.), 2014	49	Hayes, Chad, TE, Maine, 2002
8	Gossett, Jeff, P, Eastern Illinois, 1987	62	Hayes, Jim, DT, Jackson State, 1965-66
3	Gostkowski, Stephen, K, Memphis, 2020	71	Hayes, Melvin, T, Mississippi State, 1996-97
		95	Hayes, William, DE, Winston-Salem State, 2008-11
93	Graf, Rick, LB, Wisconsin, 1991-92		
60	Graham, Aaron, C, Nebraska, 2002	70	Hayman, Conway, G, Delaware, 1975-80
86	Graham, Daniel, TE, Colorado, 2011	13	Haymond, Alvin, S, Southern, 1973
11	Graham, T.J., WR, North Carolina State, 2014	92/91	Haynesworth, Albert, DT, Tennessee, 2002-08
32/30	Granger, Hoyle, RB, Mississippi State, 1966-70, '72	38	Hebert, Jason, S, Rice, 2002
62	Grant, Ken, G, Howard Payne, 1970	72	Helluin, Jerry, DT, Tulane, 1960
			The state of the s
52	Grasu, Hroniss, C, Oregon, 2019	53	Henderson, Thomas, LB, Langston, 1980
21	Gray, Jerry, CB, Texas, 1992	44	Hendrickson, Steve, HB/F, California, 1995
74	Gray, Leon, OT, Jackson State, 1979-81	37/87	Hennigan, Charlie, WR, N.W. Louisiana, 1960-66
21	Gray, Mel, KR/WR, Pudue, 1995-97	42	Henry, Chris, RB, Arizona, 2007-09
65	Greaves, Gary, DE, Miami (Fla.), 1960	22	Henry, Derrick, RB, Alabama, 2016-20
11	Green, Dave, P, Ohio, 1973	20	Henry, Travis, RB, Tennessee, 2005-06
20	Green, Mike, RB, Houston, 2000-02	15	Hentrich, Craig, P/K, Notre Dame, 1998-2009
17	Green-Beckham, Dorial, WR, Oklahoma, 2015	73	Herchman, Bill, DT, Texas Tech, 1962
23	Greene, Shonn, RB, Iowa, 2013-14	41	Herndon, Kelly, CB, Toledo, 2007
36	Gresham, Bob, RB, West Virginia, 1973-74	28	Hicks, Dwone, RB, Middle Tennessee State, 2003
33	Griffin, Michael, S, Texas, 2007-15	42	Hicks, Skip, RB, UCLA, 2001
22	Griffin, Larry, DB, North Carolina, 1986	33	Hicks, W.K., CB, Texas Southern, 1964-69
59	Grimsley, John, LB, Kentucky, 1984-90	32	Highsmith, Alonzo, FB, Miami (Fla.), 1987-89
89	Groman, Bill, WR, Heidelberg, 1960-62, '66	61	Highsmith, Walter, T, Florida A&M, 1972
81	Groth, Jeff, WR, Bowling Green, 1979-80	80	Hill, Darrell, WR, Northern Illinois, 2002-04
53	Groves, Quentin, LB, Auburn, 2014	85	Hill, Drew, WR, Georgia Tech, 1985-91
57	Gruneisen, Sam, C, Villanova, 1973	23	Hill, Greg, CB, Oklahoma State, 1983
		72	
85	Guenther, Gregg, TE, Southern California, 2005		Hill, Kent, G, Georgia Tech, 1986-87
60	Guy, Buzz, G, Duke, 1961	21	Hill, Reynaldo, CB Florida, 2005-08
46	Guidry, Paul, LB, McNeese State, 1973	94	Hill, Sammie, DT/NT, Stillman, 2013-15
33	Guzik, John, LB, Pittsburgh, 1961	78	Hines, Glen Ray, T, Arkansas, 1966-70
		87	Hinton, Eddie, WR, Oklahoma, 1973
	11	27	Hoage, Terry, S, Georgia, 1993
	<u>H</u>	53	Hoaglin, Fred, C, Pittsburgh, 1974-75
70	Haayer, Adam, OT, Minnesota, 2001		<u> </u>
21	Hadl, John, QB, Kansas, 1976-77	3	Hodges, Reggie, P, Ball State, 2009
80	Hagan, Derek, WR, Arizona State, 2014	34	Hoffman, Dalton, RB, Baylor, 1964-65
00	-	35	Holcombe, Robert, RB, Illinois, 2002-04
00	Hagwood, Rickey, DE, South Carolina*, 1987	16	Hollister, Cody, WR, Arkansas, 2019-20
86	Haik, Mac, WR, Mississippi, 1968-71		
		99	Holmes, Kenny, DE, Miami (Fla.), 1997-2000
93	Halapin, Mike, DT, Pittsburgh, 1996-97	99 70	Holmes, Kenny, DE, Miami (Fla.), 1997-2000
93 45	Hall, Ahmard, FB, Texas, 2006-11	79	Holmes, Pat, DE, Texas Tech, 1966-72
45	Hall, Ahmard, FB, Texas, 2006-11	79 39/36	Holmes, Pat, DE, Texas Tech, 1966-72 Holmes, Robert, RB, Southern, 1971-72, 1975
45 61	Hall, Ahmard, FB, Texas, 2006-11 Hall, Barry, OT, Middle Tennessee State, 2001	79 39/36 84	Holmes, Pat, DE, Texas Tech, 1966-72 Holmes, Robert, RB, Southern, 1971-72, 1975 Holston, Mike, WR, Morgan State, 1981-84
45 61 97	Hall, Ahmard, FB, Texas, 2006-11 Hall, Barry, OT, Middle Tennessee State, 2001 Hall, Carlos, DE, Arkansas, 2002-04	79 39/36 84 37	Holmes, Pat, DE, Texas Tech, 1966-72 Holmes, Robert, RB, Southern, 1971-72, 1975 Holston, Mike, WR, Morgan State, 1981-84 Hood, Rod, CB, Auburn, 2009-10
45 61 97 21	Hall, Ahmard, FB, Texas, 2006-11 Hall, Barry, OT, Middle Tennessee State, 2001 Hall, Carlos, DE, Arkansas, 2002-04 Hall, Ken, RB, Texas A&M, 1960-61	79 39/36 84	Holmes, Pat, DE, Texas Tech, 1966-72 Holmes, Robert, RB, Southern, 1971-72, 1975 Holston, Mike, WR, Morgan State, 1981-84
45 61 97 21 51	Hall, Ahmard, FB, Texas, 2006-11 Hall, Barry, OT, Middle Tennessee State, 2001 Hall, Carlos, DE, Arkansas, 2002-04 Hall, Ken, RB, Texas A&M, 1960-61 Hall, Lemanski, LB, Alabama, 1994-97	79 39/36 84 37	Holmes, Pat, DE, Texas Tech, 1966-72 Holmes, Robert, RB, Southern, 1971-72, 1975 Holston, Mike, WR, Morgan State, 1981-84 Hood, Rod, CB, Auburn, 2009-10 Hooker, Amani, DB, Iowa, 2019-20
45 61 97 21 51 90	Hall, Ahmard, FB, Texas, 2006-11 Hall, Barry, OT, Middle Tennessee State, 2001 Hall, Carlos, DE, Arkansas, 2002-04 Hall, Ken, RB, Texas A&M, 1960-61 Hall, Lemanski, LB, Alabama, 1994-97 Hamm, Bob, DE, Nevada-Reno, 1983-84	79 39/36 84 37 37	Holmes, Pat, DE, Texas Tech, 1966-72 Holmes, Robert, RB, Southern, 1971-72, 1975 Holston, Mike, WR, Morgan State, 1981-84 Hood, Rod, CB, Auburn, 2009-10 Hooker, Amani, DB, Iowa, 2019-20 Hooligan, Harry, RB, Bishop College, 1965
45 61 97 21 51 90 82	Hall, Ahmard, FB, Texas, 2006-11 Hall, Barry, OT, Middle Tennessee State, 2001 Hall, Carlos, DE, Arkansas, 2002-04 Hall, Ken, RB, Texas A&M, 1960-61 Hall, Lemanski, LB, Alabama, 1994-97	79 39/36 84 37 37	Holmes, Pat, DE, Texas Tech, 1966-72 Holmes, Robert, RB, Southern, 1971-72, 1975 Holston, Mike, WR, Morgan State, 1981-84 Hood, Rod, CB, Auburn, 2009-10 Hooker, Amani, DB, Iowa, 2019-20 Hooligan, Harry, RB, Bishop College, 1965 Hope, Chris, S, Florida State, 2006-11
45 61 97 21 51 90	Hall, Ahmard, FB, Texas, 2006-11 Hall, Barry, OT, Middle Tennessee State, 2001 Hall, Carlos, DE, Arkansas, 2002-04 Hall, Ken, RB, Texas A&M, 1960-61 Hall, Lemanski, LB, Alabama, 1994-97 Hamm, Bob, DE, Nevada-Reno, 1983-84	79 39/36 84 37 37 24	Holmes, Pat, DE, Texas Tech, 1966-72 Holmes, Robert, RB, Southern, 1971-72, 1975 Holston, Mike, WR, Morgan State, 1981-84 Hood, Rod, CB, Auburn, 2009-10 Hooker, Amani, DB, Iowa, 2019-20 Hooligan, Harry, RB, Bishop College, 1965 Hope, Chris, S, Florida State, 2006-11 Hopkins, Andy, RB, Stephen F. Austin, 1971
45 61 97 21 51 90 82	Hall, Ahmard, FB, Texas, 2006-11 Hall, Barry, OT, Middle Tennessee State, 2001 Hall, Carlos, DE, Arkansas, 2002-04 Hall, Ken, RB, Texas A&M, 1960-61 Hall, Lemanski, LB, Alabama, 1994-97 Hamm, Bob, DE, Nevada-Reno, 1983-84 Hannah, Travis, WR, Southern California, 1993-95	79 39/36 84 37 37 24 28 72	Holmes, Pat, DE, Texas Tech, 1966-72 Holmes, Robert, RB, Southern, 1971-72, 1975 Holston, Mike, WR, Morgan State, 1981-84 Hood, Rod, CB, Auburn, 2009-10 Hooker, Amani, DB, Iowa, 2019-20 Hooligan, Harry, RB, Bishop College, 1965 Hope, Chris, S, Florida State, 2006-11 Hopkins, Andy, RB, Stephen F. Austin, 1971 Hopkins, Brad, T, Illinois, 1993-2005
45 61 97 21 51 90 82 30 33	Hall, Ahmard, FB, Texas, 2006-11 Hall, Barry, OT, Middle Tennessee State, 2001 Hall, Carlos, DE, Arkansas, 2002-04 Hall, Ken, RB, Texas A&M, 1960-61 Hall, Lemanski, LB, Alabama, 1994-97 Hamm, Bob, DE, Nevada-Reno, 1983-84 Hannah, Travis, WR, Southern California, 1993-95 Hardeman, Don, RB, Texas A&I, 1975-77 Harmon, Ronnie, RB, Iowa, 1996-97	79 39/36 84 37 37 24 28 72 36	Holmes, Pat, DE, Texas Tech, 1966-72 Holmes, Robert, RB, Southern, 1971-72, 1975 Holston, Mike, WR, Morgan State, 1981-84 Hood, Rod, CB, Auburn, 2009-10 Hooker, Amani, DB, Iowa, 2019-20 Hooligan, Harry, RB, Bishop College, 1965 Hope, Chris, S, Florida State, 2006-11 Hopkins, Andy, RB, Stephen F. Austin, 1971 Hopkins, Brad, T, Illinois, 1993-2005 Hopkins, Roy, RB, Texas Southern, 1967-71
45 61 97 21 51 90 82 30 33 23	Hall, Ahmard, FB, Texas, 2006-11 Hall, Barry, OT, Middle Tennessee State, 2001 Hall, Carlos, DE, Arkansas, 2002-04 Hall, Ken, RB, Texas A&M, 1960-61 Hall, Lemanski, LB, Alabama, 1994-97 Hamm, Bob, DE, Nevada-Reno, 1983-84 Hannah, Travis, WR, Southern California, 1993-95 Hardeman, Don, RB, Texas A&I, 1975-77 Harmon, Ronnie, RB, Iowa, 1996-97 Harper, Jamie, RB, Clemson, 2011-12	79 39/36 84 37 37 24 28 72 36 29	Holmes, Pat, DE, Texas Tech, 1966-72 Holmes, Robert, RB, Southern, 1971-72, 1975 Holston, Mike, WR, Morgan State, 1981-84 Hood, Rod, CB, Auburn, 2009-10 Hooker, Amani, DB, Iowa, 2019-20 Hooligan, Harry, RB, Bishop College, 1965 Hope, Chris, S, Florida State, 2006-11 Hopkins, Andy, RB, Stephen F. Austin, 1971 Hopkins, Brad, T, Illinois, 1993-2005 Hopkins, Roy, RB, Texas Southern, 1967-71 Houston, Ken, S, Prairie View, 1967-72
45 61 97 21 51 90 82 30 33 23 20	Hall, Ahmard, FB, Texas, 2006-11 Hall, Barry, OT, Middle Tennessee State, 2001 Hall, Carlos, DE, Arkansas, 2002-04 Hall, Ken, RB, Texas A&M, 1960-61 Hall, Lemanski, LB, Alabama, 1994-97 Hamm, Bob, DE, Nevada-Reno, 1983-84 Hannah, Travis, WR, Southern California, 1993-95 Hardeman, Don, RB, Texas A&I, 1975-77 Harmon, Ronnie, RB, Iowa, 1996-97 Harper, Jamie, RB, Clemson, 2011-12 Harper, Nick, CB, Fort Valley State, 2007-09	79 39/36 84 37 37 24 28 72 36	Holmes, Pat, DE, Texas Tech, 1966-72 Holmes, Robert, RB, Southern, 1971-72, 1975 Holston, Mike, WR, Morgan State, 1981-84 Hood, Rod, CB, Auburn, 2009-10 Hooker, Amani, DB, Iowa, 2019-20 Hooligan, Harry, RB, Bishop College, 1965 Hope, Chris, S, Florida State, 2006-11 Hopkins, Andy, RB, Stephen F. Austin, 1971 Hopkins, Brad, T, Illinois, 1993-2005 Hopkins, Roy, RB, Texas Southern, 1967-71
45 61 97 21 51 90 82 30 33 23 20 32	Hall, Ahmard, FB, Texas, 2006-11 Hall, Barry, OT, Middle Tennessee State, 2001 Hall, Carlos, DE, Arkansas, 2002-04 Hall, Ken, RB, Texas A&M, 1960-61 Hall, Lemanski, LB, Alabama, 1994-97 Hamm, Bob, DE, Nevada-Reno, 1983-84 Hannah, Travis, WR, Southern California, 1993-95 Hardeman, Don, RB, Texas A&I, 1975-77 Harmon, Ronnie, RB, Iowa, 1996-97 Harper, Jamie, RB, Clemson, 2011-12 Harper, Nick, CB, Fort Valley State, 2007-09 Harris, Brandon, CB, Miami (Fla.), 2014-15	79 39/36 84 37 37 24 28 72 36 29 90	Holmes, Pat, DE, Texas Tech, 1966-72 Holmes, Robert, RB, Southern, 1971-72, 1975 Holston, Mike, WR, Morgan State, 1981-84 Hood, Rod, CB, Auburn, 2009-10 Hooker, Amani, DB, Iowa, 2019-20 Hooligan, Harry, RB, Bishop College, 1965 Hope, Chris, S, Florida State, 2006-11 Hopkins, Andy, RB, Stephen F. Austin, 1971 Hopkins, Brad, T, Illinois, 1993-2005 Hopkins, Roy, RB, Texas Southern, 1967-71 Houston, Ken, S, Prairie View, 1967-72 Howard, Marcus, DE, Georgia, 2010
45 61 97 21 51 90 82 30 33 23 20 32 86	Hall, Ahmard, FB, Texas, 2006-11 Hall, Barry, OT, Middle Tennessee State, 2001 Hall, Carlos, DE, Arkansas, 2002-04 Hall, Ken, RB, Texas A&M, 1960-61 Hall, Lemanski, LB, Alabama, 1994-97 Hamm, Bob, DE, Nevada-Reno, 1983-84 Hannah, Travis, WR, Southern California, 1993-95 Hardeman, Don, RB, Texas A&I, 1975-77 Harmon, Ronnie, RB, Iowa, 1996-97 Harper, Jamie, RB, Clemson, 2011-12 Harper, Nick, CB, Fort Valley State, 2007-09 Harris, Brandon, CB, Miami (Fla.), 2014-15 Harris, Corey, WR, Vanderbilt, 1992	79 39/36 84 37 37 24 28 72 36 29 90 66	Holmes, Pat, DE, Texas Tech, 1966-72 Holmes, Robert, RB, Southern, 1971-72, 1975 Holston, Mike, WR, Morgan State, 1981-84 Hood, Rod, CB, Auburn, 2009-10 Hooker, Amani, DB, Iowa, 2019-20 Hooligan, Harry, RB, Bishop College, 1965 Hope, Chris, S, Florida State, 2006-11 Hopkins, Andy, RB, Stephen F. Austin, 1971 Hopkins, Brad, T, Illinois, 1993-2005 Hopkins, Roy, RB, Texas Southern, 1967-71 Houston, Ken, S, Prairie View, 1967-72 Howard, Marcus, DE, Georgia, 2010 Howell, Pat, G, Southern California, 1983-85
45 61 97 21 51 90 82 30 33 23 20 32	Hall, Ahmard, FB, Texas, 2006-11 Hall, Barry, OT, Middle Tennessee State, 2001 Hall, Carlos, DE, Arkansas, 2002-04 Hall, Ken, RB, Texas A&M, 1960-61 Hall, Lemanski, LB, Alabama, 1994-97 Hamm, Bob, DE, Nevada-Reno, 1983-84 Hannah, Travis, WR, Southern California, 1993-95 Hardeman, Don, RB, Texas A&I, 1975-77 Harmon, Ronnie, RB, Iowa, 1996-97 Harper, Jamie, RB, Clemson, 2011-12 Harper, Nick, CB, Fort Valley State, 2007-09 Harris, Brandon, CB, Miami (Fla.), 2014-15	79 39/36 84 37 37 24 28 72 36 29 90 66 6	Holmes, Pat, DE, Texas Tech, 1966-72 Holmes, Robert, RB, Southern, 1971-72, 1975 Holston, Mike, WR, Morgan State, 1981-84 Hood, Rod, CB, Auburn, 2009-10 Hooker, Amani, DB, Iowa, 2019-20 Hooligan, Harry, RB, Bishop College, 1965 Hope, Chris, S, Florida State, 2006-11 Hopkins, Andy, RB, Stephen F. Austin, 1971 Hopkins, Brad, T, Illinois, 1993-2005 Hopkins, Roy, RB, Texas Southern, 1967-71 Houston, Ken, S, Prairie View, 1967-72 Howard, Marcus, DE, Georgia, 2010 Howell, Pat, G, Southern California, 1983-85 Howfield, Ian, K, Tennessee, 1991
45 61 97 21 51 90 82 30 33 23 20 32 86 96	Hall, Ahmard, FB, Texas, 2006-11 Hall, Barry, OT, Middle Tennessee State, 2001 Hall, Carlos, DE, Arkansas, 2002-04 Hall, Ken, RB, Texas A&M, 1960-61 Hall, Lemanski, LB, Alabama, 1994-97 Hamm, Bob, DE, Nevada-Reno, 1983-84 Hannah, Travis, WR, Southern California, 1993-95 Hardeman, Don, RB, Texas A&I, 1975-77 Harmon, Ronnie, RB, Iowa, 1996-97 Harper, Jamie, RB, Clemson, 2011-12 Harper, Nick, CB, Fort Valley State, 2007-09 Harris, Brandon, CB, Miami (Fla.), 2014-15 Harris, Corey, WR, Vanderbilt, 1992 Harris, DaJohn, DT, Southern California, 2012	79 39/36 84 37 37 24 28 72 36 29 90 66 6 6	Holmes, Pat, DE, Texas Tech, 1966-72 Holmes, Robert, RB, Southern, 1971-72, 1975 Holston, Mike, WR, Morgan State, 1981-84 Hood, Rod, CB, Auburn, 2009-10 Hooker, Amani, DB, Iowa, 2019-20 Hooligan, Harry, RB, Bishop College, 1965 Hope, Chris, S, Florida State, 2006-11 Hopkins, Andy, RB, Stephen F. Austin, 1971 Hopkins, Brad, T, Illinois, 1993-2005 Hopkins, Roy, RB, Texas Southern, 1967-71 Houston, Ken, S, Prairie View, 1967-72 Howard, Marcus, DE, Georgia, 2010 Howell, Pat, G, Southern California, 1983-85 Howfield, Ian, K, Tennessee, 1991 Huff, Marqueston, DB, Wyoming, 2014-15
45 61 97 21 51 90 82 30 33 23 20 32 86 96 88	Hall, Ahmard, FB, Texas, 2006-11 Hall, Barry, OT, Middle Tennessee State, 2001 Hall, Carlos, DE, Arkansas, 2002-04 Hall, Ken, RB, Texas A&M, 1960-61 Hall, Lemanski, LB, Alabama, 1994-97 Hamm, Bob, DE, Nevada-Reno, 1983-84 Hannah, Travis, WR, Southern California, 1993-95 Hardeman, Don, RB, Texas A&I, 1975-77 Harmon, Ronnie, RB, Iowa, 1996-97 Harper, Jamie, RB, Clemson, 2011-12 Harper, Nick, CB, Fort Valley State, 2007-09 Harris, Brandon, CB, Miami (Fla.), 2014-15 Harris, Corey, WR, Vanderbilt, 1992 Harris, DaJohn, DT, Southern California, 2012 Harris, Jackie, TE, N.E. Louisiana, 1998-99	79 39/36 84 37 37 24 28 72 36 29 90 66 6 6 28 11	Holmes, Pat, DE, Texas Tech, 1966-72 Holmes, Robert, RB, Southern, 1971-72, 1975 Holston, Mike, WR, Morgan State, 1981-84 Hood, Rod, CB, Auburn, 2009-10 Hooker, Amani, DB, Iowa, 2019-20 Hooligan, Harry, RB, Bishop College, 1965 Hope, Chris, S, Florida State, 2006-11 Hopkins, Andy, RB, Stephen F. Austin, 1971 Hopkins, Brad, T, Illinois, 1993-2005 Hopkins, Roy, RB, Texas Southern, 1967-71 Houston, Ken, S, Prairie View, 1967-72 Howard, Marcus, DE, Georgia, 2010 Howell, Pat, G, Southern California, 1983-85 Howfield, Ian, K, Tennessee, 1991 Huff, Marqueston, DB, Wyoming, 2014-15 Humphrey, Buddy, QB, Baylor, 1966
45 61 97 21 51 90 82 30 33 23 20 32 86 96 88 61	Hall, Ahmard, FB, Texas, 2006-11 Hall, Barry, OT, Middle Tennessee State, 2001 Hall, Carlos, DE, Arkansas, 2002-04 Hall, Ken, RB, Texas A&M, 1960-61 Hall, Lemanski, LB, Alabama, 1994-97 Hamm, Bob, DE, Nevada-Reno, 1983-84 Hannah, Travis, WR, Southern California, 1993-95 Hardeman, Don, RB, Texas A&I, 1975-77 Harmon, Ronnie, RB, Iowa, 1996-97 Harper, Jamie, RB, Clemson, 2011-12 Harper, Nick, CB, Fort Valley State, 2007-09 Harris, Brandon, CB, Miami (Fla.), 2014-15 Harris, Corey, WR, Vanderbilt, 1992 Harris, DaJohn, DT, Southern California, 2012 Harris, Jackie, TE, N.E. Louisiana, 1998-99 Harris, Larry, G, Oklahoma State, 1978	79 39/36 84 37 37 24 28 72 36 29 90 66 6 6 28 11	Holmes, Pat, DE, Texas Tech, 1966-72 Holmes, Robert, RB, Southern, 1971-72, 1975 Holston, Mike, WR, Morgan State, 1981-84 Hood, Rod, CB, Auburn, 2009-10 Hooker, Amani, DB, Iowa, 2019-20 Hooligan, Harry, RB, Bishop College, 1965 Hope, Chris, S, Florida State, 2006-11 Hopkins, Andy, RB, Stephen F. Austin, 1971 Hopkins, Brad, T, Illinois, 1993-2005 Hopkins, Roy, RB, Texas Southern, 1967-71 Houston, Ken, S, Prairie View, 1967-72 Howard, Marcus, DE, Georgia, 2010 Howell, Pat, G, Southern California, 1983-85 Howfield, Ian, K, Tennessee, 1991 Huff, Marqueston, DB, Wyoming, 2014-15 Humphrey, Buddy, QB, Baylor, 1966 Humphries, Adam, WR, Clemson, 2019-20
45 61 97 21 51 90 82 30 33 23 20 32 86 96 88 61 80/83	Hall, Ahmard, FB, Texas, 2006-11 Hall, Barry, OT, Middle Tennessee State, 2001 Hall, Carlos, DE, Arkansas, 2002-04 Hall, Ken, RB, Texas A&M, 1960-61 Hall, Lemanski, LB, Alabama, 1994-97 Hamm, Bob, DE, Nevada-Reno, 1983-84 Hannah, Travis, WR, Southern California, 1993-95 Hardeman, Don, RB, Texas A&I, 1975-77 Harmon, Ronnie, RB, Iowa, 1996-97 Harper, Jamie, RB, Clemson, 2011-12 Harper, Nick, CB, Fort Valley State, 2007-09 Harris, Brandon, CB, Miami (Fla.), 2014-15 Harris, Corey, WR, Vanderbilt, 1992 Harris, DaJohn, DT, Southern California, 2012 Harris, Jackie, TE, N.E. Louisiana, 1998-99 Harris, Larry, G, Oklahoma State, 1978 Harris, Leonard, WR, Texas Tech, 1987-93	79 39/36 84 37 37 24 28 72 36 29 90 66 6 6 28 11	Holmes, Pat, DE, Texas Tech, 1966-72 Holmes, Robert, RB, Southern, 1971-72, 1975 Holston, Mike, WR, Morgan State, 1981-84 Hood, Rod, CB, Auburn, 2009-10 Hooker, Amani, DB, Iowa, 2019-20 Hooligan, Harry, RB, Bishop College, 1965 Hope, Chris, S, Florida State, 2006-11 Hopkins, Andy, RB, Stephen F. Austin, 1971 Hopkins, Brad, T, Illinois, 1993-2005 Hopkins, Roy, RB, Texas Southern, 1967-71 Houston, Ken, S, Prairie View, 1967-72 Howard, Marcus, DE, Georgia, 2010 Howell, Pat, G, Southern California, 1983-85 Howfield, Ian, K, Tennessee, 1991 Huff, Marqueston, DB, Wyoming, 2014-15 Humphrey, Buddy, QB, Baylor, 1966
45 61 97 21 51 90 82 30 33 23 20 32 86 96 88 61 80/83 64	Hall, Ahmard, FB, Texas, 2006-11 Hall, Barry, OT, Middle Tennessee State, 2001 Hall, Carlos, DE, Arkansas, 2002-04 Hall, Ken, RB, Texas A&M, 1960-61 Hall, Lemanski, LB, Alabama, 1994-97 Hamm, Bob, DE, Nevada-Reno, 1983-84 Hannah, Travis, WR, Southern California, 1993-95 Hardeman, Don, RB, Texas A&I, 1975-77 Harmon, Ronnie, RB, Iowa, 1996-97 Harper, Jamie, RB, Clemson, 2011-12 Harper, Nick, CB, Fort Valley State, 2007-09 Harris, Brandon, CB, Miami (Fla.), 2014-15 Harris, Corey, WR, Vanderbilt, 1992 Harris, DaJohn, DT, Southern California, 2012 Harris, Jackie, TE, N.E. Louisiana, 1998-99 Harris, Larry, G, Oklahoma State, 1978 Harris, Leonard, WR, Texas Tech, 1987-93 Harris, Leroy, G/C, N.C. State, 2007-12	79 39/36 84 37 37 24 28 72 36 29 90 66 6 6 28 11	Holmes, Pat, DE, Texas Tech, 1966-72 Holmes, Robert, RB, Southern, 1971-72, 1975 Holston, Mike, WR, Morgan State, 1981-84 Hood, Rod, CB, Auburn, 2009-10 Hooker, Amani, DB, Iowa, 2019-20 Hooligan, Harry, RB, Bishop College, 1965 Hope, Chris, S, Florida State, 2006-11 Hopkins, Andy, RB, Stephen F. Austin, 1971 Hopkins, Brad, T, Illinois, 1993-2005 Hopkins, Roy, RB, Texas Southern, 1967-71 Houston, Ken, S, Prairie View, 1967-72 Howard, Marcus, DE, Georgia, 2010 Howell, Pat, G, Southern California, 1983-85 Howfield, Ian, K, Tennessee, 1991 Huff, Marqueston, DB, Wyoming, 2014-15 Humphrey, Buddy, QB, Baylor, 1966 Humphries, Adam, WR, Clemson, 2019-20 Hunt, Calvin, C, Baylor, 1972-73
45 61 97 21 51 90 82 30 33 23 20 32 86 96 88 61 80/83 64 57	Hall, Ahmard, FB, Texas, 2006-11 Hall, Barry, OT, Middle Tennessee State, 2001 Hall, Carlos, DE, Arkansas, 2002-04 Hall, Ken, RB, Texas A&M, 1960-61 Hall, Lemanski, LB, Alabama, 1994-97 Hamm, Bob, DE, Nevada-Reno, 1983-84 Hannah, Travis, WR, Southern California, 1993-95 Hardeman, Don, RB, Texas A&I, 1975-77 Harmon, Ronnie, RB, Iowa, 1996-97 Harper, Jamie, RB, Clemson, 2011-12 Harper, Nick, CB, Fort Valley State, 2007-09 Harris, Brandon, CB, Miami (Fla.), 2014-15 Harris, Corey, WR, Vanderbilt, 1992 Harris, DaJohn, DT, Southern California, 2012 Harris, Jackie, TE, N.E. Louisiana, 1998-99 Harris, Larry, G, Oklahoma State, 1978 Harris, Leonard, WR, Texas Tech, 1987-93 Harris, Leroy, G/C, N.C. State, 2007-12 Harris, Nigel, LB, South Florida, 2018-19	79 39/36 84 37 37 24 28 72 36 29 90 66 6 6 28 11 10 51/52 50	Holmes, Pat, DE, Texas Tech, 1966-72 Holmes, Robert, RB, Southern, 1971-72, 1975 Holston, Mike, WR, Morgan State, 1981-84 Hood, Rod, CB, Auburn, 2009-10 Hooker, Amani, DB, Iowa, 2019-20 Hooligan, Harry, RB, Bishop College, 1965 Hope, Chris, S, Florida State, 2006-11 Hopkins, Andy, RB, Stephen F. Austin, 1971 Hopkins, Brad, T, Illinois, 1993-2005 Hopkins, Roy, RB, Texas Southern, 1967-71 Houston, Ken, S, Prairie View, 1967-72 Howard, Marcus, DE, Georgia, 2010 Howell, Pat, G, Southern California, 1983-85 Howfield, Ian, K, Tennessee, 1991 Huff, Marqueston, DB, Wyoming, 2014-15 Humphrey, Buddy, QB, Baylor, 1966 Humphries, Adam, WR, Clemson, 2019-20 Hunt, Calvin, C, Baylor, 1972-73 Hunt, Daryl, LB, Oklahoma, 1979-84
45 61 97 21 51 90 82 30 33 23 20 32 86 96 88 61 80/83 64 57 27	Hall, Ahmard, FB, Texas, 2006-11 Hall, Barry, OT, Middle Tennessee State, 2001 Hall, Carlos, DE, Arkansas, 2002-04 Hall, Ken, RB, Texas A&M, 1960-61 Hall, Lemanski, LB, Alabama, 1994-97 Hamm, Bob, DE, Nevada-Reno, 1983-84 Hannah, Travis, WR, Southern California, 1993-95 Hardeman, Don, RB, Texas A&I, 1975-77 Harmon, Ronnie, RB, Iowa, 1996-97 Harper, Jamie, RB, Clemson, 2011-12 Harper, Nick, CB, Fort Valley State, 2007-09 Harris, Brandon, CB, Miami (Fla.), 2014-15 Harris, Corey, WR, Vanderbilt, 1992 Harris, DaJohn, DT, Southern California, 2012 Harris, Jackie, TE, N.E. Louisiana, 1998-99 Harris, Larry, G, Oklahoma State, 1978 Harris, Leonard, WR, Texas Tech, 1987-93 Harris, Leroy, G/C, N.C. State, 2007-12	79 39/36 84 37 37 24 28 72 36 29 90 66 6 6 28 11 10 51/52 50 72	Holmes, Pat, DE, Texas Tech, 1966-72 Holmes, Robert, RB, Southern, 1971-72, 1975 Holston, Mike, WR, Morgan State, 1981-84 Hood, Rod, CB, Auburn, 2009-10 Hooker, Amani, DB, Iowa, 2019-20 Hooligan, Harry, RB, Bishop College, 1965 Hope, Chris, S, Florida State, 2006-11 Hopkins, Andy, RB, Stephen F. Austin, 1971 Hopkins, Brad, T, Illinois, 1993-2005 Hopkins, Roy, RB, Texas Southern, 1967-71 Houston, Ken, S, Prairie View, 1967-72 Howard, Marcus, DE, Georgia, 2010 Howell, Pat, G, Southern California, 1983-85 Howfield, Ian, K, Tennessee, 1991 Huff, Marqueston, DB, Wyoming, 2014-15 Humphrey, Buddy, QB, Baylor, 1966 Humphries, Adam, WR, Clemson, 2019-20 Hunt, Calvin, C, Baylor, 1972-73 Hunt, Daryl, LB, Oklahoma, 1979-84 Hunt, Kevin, T, Doane (Neb.), 1973-77
45 61 97 21 51 90 82 30 33 23 20 32 86 96 88 61 80/83 64 57	Hall, Ahmard, FB, Texas, 2006-11 Hall, Barry, OT, Middle Tennessee State, 2001 Hall, Carlos, DE, Arkansas, 2002-04 Hall, Ken, RB, Texas A&M, 1960-61 Hall, Lemanski, LB, Alabama, 1994-97 Hamm, Bob, DE, Nevada-Reno, 1983-84 Hannah, Travis, WR, Southern California, 1993-95 Hardeman, Don, RB, Texas A&I, 1975-77 Harmon, Ronnie, RB, Iowa, 1996-97 Harper, Jamie, RB, Clemson, 2011-12 Harper, Nick, CB, Fort Valley State, 2007-09 Harris, Brandon, CB, Miami (Fla.), 2014-15 Harris, Corey, WR, Vanderbilt, 1992 Harris, DaJohn, DT, Southern California, 2012 Harris, Jackie, TE, N.E. Louisiana, 1998-99 Harris, Larry, G, Oklahoma State, 1978 Harris, Leonard, WR, Texas Tech, 1987-93 Harris, Leroy, G/C, N.C. State, 2007-12 Harris, Nigel, LB, South Florida, 2018-19	79 39/36 84 37 37 24 28 72 36 29 90 66 6 6 28 11 10 51/52 50 72 61	Holmes, Pat, DE, Texas Tech, 1966-72 Holmes, Robert, RB, Southern, 1971-72, 1975 Holston, Mike, WR, Morgan State, 1981-84 Hood, Rod, CB, Auburn, 2009-10 Hooker, Amani, DB, Iowa, 2019-20 Hooligan, Harry, RB, Bishop College, 1965 Hope, Chris, S, Florida State, 2006-11 Hopkins, Andy, RB, Stephen F. Austin, 1971 Hopkins, Brad, T, Illinois, 1993-2005 Hopkins, Roy, RB, Texas Southern, 1967-71 Houston, Ken, S, Prairie View, 1967-72 Howard, Marcus, DE, Georgia, 2010 Howell, Pat, G, Southern California, 1983-85 Howfield, Ian, K, Tennessee, 1991 Huff, Marqueston, DB, Wyoming, 2014-15 Humphrey, Buddy, QB, Baylor, 1966 Humphries, Adam, WR, Clemson, 2019-20 Hunt, Calvin, C, Baylor, 1972-73 Hunt, Daryl, LB, Oklahoma, 1979-84 Hunt, Kevin, T, Doane (Neb.), 1973-77 Hunt, Purvis, G/T, Mississippi State, 1995-96
45 61 97 21 51 90 82 30 33 23 20 32 86 96 88 61 80/83 64 57 27	Hall, Ahmard, FB, Texas, 2006-11 Hall, Barry, OT, Middle Tennessee State, 2001 Hall, Carlos, DE, Arkansas, 2002-04 Hall, Ken, RB, Texas A&M, 1960-61 Hall, Lemanski, LB, Alabama, 1994-97 Hamm, Bob, DE, Nevada-Reno, 1983-84 Hannah, Travis, WR, Southern California, 1993-95 Hardeman, Don, RB, Texas A&I, 1975-77 Harmon, Ronnie, RB, Iowa, 1996-97 Harper, Jamie, RB, Clemson, 2011-12 Harper, Nick, CB, Fort Valley State, 2007-09 Harris, Brandon, CB, Miami (Fla.), 2014-15 Harris, Corey, WR, Vanderbilt, 1992 Harris, DaJohn, DT, Southern California, 2012 Harris, Jackie, TE, N.E. Louisiana, 1998-99 Harris, Larry, G, Oklahoma State, 1978 Harris, Leonard, WR, Texas Tech, 1987-93 Harris, Leroy, G/C, N.C. State, 2007-12 Harris, Nigel, LB, South Florida, 2018-19 Harris, Odie, S/CB, Sam Houston State, 1995 Harris, Tuff, DB, Montana, 2008	79 39/36 84 37 37 24 28 72 36 29 90 66 6 28 11 10 51/52 50 72 61 30	Holmes, Pat, DE, Texas Tech, 1966-72 Holmes, Robert, RB, Southern, 1971-72, 1975 Holston, Mike, WR, Morgan State, 1981-84 Hood, Rod, CB, Auburn, 2009-10 Hooker, Amani, DB, Iowa, 2019-20 Hooligan, Harry, RB, Bishop College, 1965 Hope, Chris, S, Florida State, 2006-11 Hopkins, Andy, RB, Stephen F. Austin, 1971 Hopkins, Brad, T, Illinois, 1993-2005 Hopkins, Roy, RB, Texas Southern, 1967-71 Houston, Ken, S, Prairie View, 1967-72 Howard, Marcus, DE, Georgia, 2010 Howell, Pat, G, Southern California, 1983-85 Howfield, Ian, K, Tennessee, 1991 Huff, Marqueston, DB, Wyoming, 2014-15 Humphrey, Buddy, QB, Baylor, 1966 Humphries, Adam, WR, Clemson, 2019-20 Hunt, Calvin, C, Baylor, 1972-73 Hunt, Daryl, LB, Oklahoma, 1979-84 Hunt, Kevin, T, Doane (Neb.), 1973-77 Hunt, Purvis, G/T, Mississippi State, 1995-96 Hunter, Herman, RB, Tennessee State, 1987
45 61 97 21 51 90 82 30 33 23 20 32 86 96 88 61 80/83 64 57 27 26 88/47	Hall, Ahmard, FB, Texas, 2006-11 Hall, Barry, OT, Middle Tennessee State, 2001 Hall, Carlos, DE, Arkansas, 2002-04 Hall, Ken, RB, Texas A&M, 1960-61 Hall, Lemanski, LB, Alabama, 1994-97 Hamm, Bob, DE, Nevada-Reno, 1983-84 Hannah, Travis, WR, Southern California, 1993-95 Hardeman, Don, RB, Texas A&I, 1975-77 Harmon, Ronnie, RB, Iowa, 1996-97 Harper, Jamie, RB, Clemson, 2011-12 Harper, Nick, CB, Fort Valley State, 2007-09 Harris, Brandon, CB, Miami (Fla.), 2014-15 Harris, Corey, WR, Vanderbilt, 1992 Harris, DaJohn, DT, Southern California, 2012 Harris, Jackie, TE, N.E. Louisiana, 1998-99 Harris, Larry, G, Oklahoma State, 1978 Harris, Leonard, WR, Texas Tech, 1987-93 Harris, Leonard, WR, Texas Tech, 1987-93 Harris, Nigel, LB, South Florida, 2018-19 Harris, Odie, S/CB, Sam Houston State, 1995 Harris, Tuff, DB, Montana, 2008 Hartsock, Ben, TE, Ohio State, 2006-07	79 39/36 84 37 37 24 28 72 36 29 90 66 6 28 11 10 51/52 50 72 61 30 15	Holmes, Pat, DE, Texas Tech, 1966-72 Holmes, Robert, RB, Southern, 1971-72, 1975 Holston, Mike, WR, Morgan State, 1981-84 Hood, Rod, CB, Auburn, 2009-10 Hooker, Amani, DB, Iowa, 2019-20 Hooligan, Harry, RB, Bishop College, 1965 Hope, Chris, S, Florida State, 2006-11 Hopkins, Andy, RB, Stephen F. Austin, 1971 Hopkins, Brad, T, Illinois, 1993-2005 Hopkins, Roy, RB, Texas Southern, 1967-71 Houston, Ken, S, Prairie View, 1967-72 Howard, Marcus, DE, Georgia, 2010 Howell, Pat, G, Southern California, 1983-85 Howfield, Ian, K, Tennessee, 1991 Huff, Marqueston, DB, Wyoming, 2014-15 Humphrey, Buddy, QB, Baylor, 1966 Humphries, Adam, WR, Clemson, 2019-20 Hunt, Calvin, C, Baylor, 1972-73 Hunt, Daryl, LB, Oklahoma, 1979-84 Hunt, Kevin, T, Doane (Neb.), 1973-77 Hunt, Purvis, G/T, Mississippi State, 1995-96 Hunter, Herman, RB, Tennessee, 2013-15
45 61 97 21 51 90 82 30 33 23 20 32 86 96 88 61 80/83 64 57 27 26 88/47 36	Hall, Ahmard, FB, Texas, 2006-11 Hall, Barry, OT, Middle Tennessee State, 2001 Hall, Carlos, DE, Arkansas, 2002-04 Hall, Ken, RB, Texas A&M, 1960-61 Hall, Lemanski, LB, Alabama, 1994-97 Hamm, Bob, DE, Nevada-Reno, 1983-84 Hannah, Travis, WR, Southern California, 1993-95 Hardeman, Don, RB, Texas A&I, 1975-77 Harmon, Ronnie, RB, Iowa, 1996-97 Harper, Jamie, RB, Clemson, 2011-12 Harper, Nick, CB, Fort Valley State, 2007-09 Harris, Brandon, CB, Miami (Fla.), 2014-15 Harris, Corey, WR, Vanderbilt, 1992 Harris, DaJohn, DT, Southern California, 2012 Harris, Jackie, TE, N.E. Louisiana, 1998-99 Harris, Larry, G, Oklahoma State, 1978 Harris, Leonard, WR, Texas Tech, 1987-93 Harris, Leroy, G/C, N.C. State, 2007-12 Harris, Nigel, LB, South Florida, 2018-19 Harris, Odie, S/CB, Sam Houston State, 1995 Harris, Tuff, DB, Montana, 2008 Hartsock, Ben, TE, Ohio State, 2006-07 Hartwig, Carter, DB, Southern California, 1979-84	79 39/36 84 37 37 24 28 72 36 29 90 66 6 28 11 10 51/52 50 72 61 30 15 25	Holmes, Pat, DE, Texas Tech, 1966-72 Holmes, Robert, RB, Southern, 1971-72, 1975 Holston, Mike, WR, Morgan State, 1981-84 Hood, Rod, CB, Auburn, 2009-10 Hooker, Amani, DB, Iowa, 2019-20 Hooligan, Harry, RB, Bishop College, 1965 Hope, Chris, S, Florida State, 2006-11 Hopkins, Andy, RB, Stephen F. Austin, 1971 Hopkins, Brad, T, Illinois, 1993-2005 Hopkins, Roy, RB, Texas Southern, 1967-71 Houston, Ken, S, Prairie View, 1967-72 Howard, Marcus, DE, Georgia, 2010 Howell, Pat, G, Southern California, 1983-85 Howfield, Ian, K, Tennessee, 1991 Huff, Marqueston, DB, Wyoming, 2014-15 Humphrey, Buddy, QB, Baylor, 1966 Humphries, Adam, WR, Clemson, 2019-20 Hunt, Calvin, C, Baylor, 1972-73 Hunt, Daryl, LB, Oklahoma, 1979-84 Hunt, Kevin, T, Doane (Neb.), 1973-77 Hunt, Purvis, G/T, Mississippi State, 1995-96 Hunter, Herman, RB, Tennessee, 2013-15 Hunter, Torey, CB, Washington State, 1995
45 61 97 21 51 90 82 30 33 23 20 32 86 96 88 61 80/83 64 57 27 26 88/47 36 77	Hall, Ahmard, FB, Texas, 2006-11 Hall, Barry, OT, Middle Tennessee State, 2001 Hall, Carlos, DE, Arkansas, 2002-04 Hall, Ken, RB, Texas A&M, 1960-61 Hall, Lemanski, LB, Alabama, 1994-97 Hamm, Bob, DE, Nevada-Reno, 1983-84 Hannah, Travis, WR, Southern California, 1993-95 Hardeman, Don, RB, Texas A&I, 1975-77 Harmon, Ronnie, RB, Iowa, 1996-97 Harper, Jamie, RB, Clemson, 2011-12 Harper, Nick, CB, Fort Valley State, 2007-09 Harris, Brandon, CB, Miami (Fla.), 2014-15 Harris, Corey, WR, Vanderbilt, 1992 Harris, DaJohn, DT, Southern California, 2012 Harris, DaJohn, DT, Southern California, 2012 Harris, Larry, G, Oklahoma State, 1978 Harris, Leonard, WR, Texas Tech, 1987-93 Harris, Leroy, G/C, N.C. State, 2007-12 Harris, Nigel, LB, South Florida, 2018-19 Harris, Odie, S/CB, Sam Houston State, 1995 Harris, Tuff, DB, Montana, 2008 Hartsock, Ben, TE, Ohio State, 2006-07 Hartwig, Carter, DB, Southern California, 1979-84 Hartwig, Justin, G, Kansas, 2002-05	79 39/36 84 37 37 24 28 72 36 29 90 66 6 28 11 10 51/52 50 72 61 30 15	Holmes, Pat, DE, Texas Tech, 1966-72 Holmes, Robert, RB, Southern, 1971-72, 1975 Holston, Mike, WR, Morgan State, 1981-84 Hood, Rod, CB, Auburn, 2009-10 Hooker, Amani, DB, Iowa, 2019-20 Hooligan, Harry, RB, Bishop College, 1965 Hope, Chris, S, Florida State, 2006-11 Hopkins, Andy, RB, Stephen F. Austin, 1971 Hopkins, Brad, T, Illinois, 1993-2005 Hopkins, Roy, RB, Texas Southern, 1967-71 Houston, Ken, S, Prairie View, 1967-72 Howard, Marcus, DE, Georgia, 2010 Howell, Pat, G, Southern California, 1983-85 Howfield, Ian, K, Tennessee, 1991 Huff, Marqueston, DB, Wyoming, 2014-15 Humphrey, Buddy, QB, Baylor, 1966 Humphries, Adam, WR, Clemson, 2019-20 Hunt, Calvin, C, Baylor, 1972-73 Hunt, Daryl, LB, Oklahoma, 1979-84 Hunt, Kevin, T, Doane (Neb.), 1973-77 Hunt, Purvis, G/T, Mississippi State, 1995-96 Hunter, Herman, RB, Tennessee, 2013-15
45 61 97 21 51 90 82 30 33 23 20 32 86 96 88 61 80/83 64 57 27 26 88/47 36 77 54/88	Hall, Ahmard, FB, Texas, 2006-11 Hall, Barry, OT, Middle Tennessee State, 2001 Hall, Carlos, DE, Arkansas, 2002-04 Hall, Ken, RB, Texas A&M, 1960-61 Hall, Lemanski, LB, Alabama, 1994-97 Hamm, Bob, DE, Nevada-Reno, 1983-84 Hannah, Travis, WR, Southern California, 1993-95 Hardeman, Don, RB, Texas A&I, 1975-77 Harmon, Ronnie, RB, Iowa, 1996-97 Harper, Jamie, RB, Clemson, 2011-12 Harper, Nick, CB, Fort Valley State, 2007-09 Harris, Brandon, CB, Miami (Fla.), 2014-15 Harris, Corey, WR, Vanderbilt, 1992 Harris, DaJohn, DT, Southern California, 2012 Harris, Jackie, TE, N.E. Louisiana, 1998-99 Harris, Larry, G, Oklahoma State, 1978 Harris, Leonard, WR, Texas Tech, 1987-93 Harris, Leroy, G/C, N.C. State, 2007-12 Harris, Nigel, LB, South Florida, 2018-19 Harris, Odie, S/CB, Sam Houston State, 1995 Harris, Tuff, DB, Montana, 2008 Hartsock, Ben, TE, Ohio State, 2006-07 Hartwig, Carter, DB, Southern California, 1979-84 Hartwig, Justin, G, Kansas, 2002-05 Harvey, Claude, LB, Prairie View, 1970-71	79 39/36 84 37 37 24 28 72 36 29 90 66 6 28 11 10 51/52 50 72 61 30 15 25	Holmes, Pat, DE, Texas Tech, 1966-72 Holmes, Robert, RB, Southern, 1971-72, 1975 Holston, Mike, WR, Morgan State, 1981-84 Hood, Rod, CB, Auburn, 2009-10 Hooker, Amani, DB, Iowa, 2019-20 Hooligan, Harry, RB, Bishop College, 1965 Hope, Chris, S, Florida State, 2006-11 Hopkins, Andy, RB, Stephen F. Austin, 1971 Hopkins, Brad, T, Illinois, 1993-2005 Hopkins, Roy, RB, Texas Southern, 1967-71 Houston, Ken, S, Prairie View, 1967-72 Howard, Marcus, DE, Georgia, 2010 Howell, Pat, G, Southern California, 1983-85 Howfield, Ian, K, Tennessee, 1991 Huff, Marqueston, DB, Wyoming, 2014-15 Humphrey, Buddy, QB, Baylor, 1966 Humphries, Adam, WR, Clemson, 2019-20 Hunt, Calvin, C, Baylor, 1972-73 Hunt, Daryl, LB, Oklahoma, 1979-84 Hunt, Kevin, T, Doane (Neb.), 1973-77 Hunt, Purvis, G/T, Mississippi State, 1995-96 Hunter, Herman, RB, Tennessee, 2013-15 Hunter, Torey, CB, Washington State, 1995
45 61 97 21 51 90 82 30 33 23 20 32 86 96 88 61 80/83 64 57 27 26 88/47 36 77 54/88 70	Hall, Ahmard, FB, Texas, 2006-11 Hall, Barry, OT, Middle Tennessee State, 2001 Hall, Carlos, DE, Arkansas, 2002-04 Hall, Ken, RB, Texas A&M, 1960-61 Hall, Lemanski, LB, Alabama, 1994-97 Hamm, Bob, DE, Nevada-Reno, 1983-84 Hannah, Travis, WR, Southern California, 1993-95 Hardeman, Don, RB, Texas A&I, 1975-77 Harmon, Ronnie, RB, Iowa, 1996-97 Harper, Jamie, RB, Clemson, 2011-12 Harper, Nick, CB, Fort Valley State, 2007-09 Harris, Brandon, CB, Miami (Fla.), 2014-15 Harris, Corey, WR, Vanderbilt, 1992 Harris, DaJohn, DT, Southern California, 2012 Harris, Jackie, TE, N.E. Louisiana, 1998-99 Harris, Larry, G, Oklahoma State, 1978 Harris, Leroy, G/C, N.C. State, 2007-12 Harris, Nigel, LB, South Florida, 2018-19 Harris, Odie, S/CB, Sam Houston State, 1995 Harris, Tuff, DB, Montana, 2008 Hartsock, Ben, TE, Ohio State, 2006-07 Hartwig, Carter, DB, Southern California, 1979-84 Hartwig, Justin, G, Kansas, 2002-05 Harvey, Claude, LB, Prairie View, 1970-71 Harvey, Jim, G, Mississippi, 1972	79 39/36 84 37 37 24 28 72 36 29 90 66 6 28 11 10 51/52 50 72 61 30 15 25 20 82	Holmes, Pat, DE, Texas Tech, 1966-72 Holmes, Robert, RB, Southern, 1971-72, 1975 Holston, Mike, WR, Morgan State, 1981-84 Hood, Rod, CB, Auburn, 2009-10 Hooker, Amani, DB, Iowa, 2019-20 Hooligan, Harry, RB, Bishop College, 1965 Hope, Chris, S, Florida State, 2006-11 Hopkins, Andy, RB, Stephen F. Austin, 1971 Hopkins, Brad, T, Illinois, 1993-2005 Hopkins, Roy, RB, Texas Southern, 1967-71 Houston, Ken, S, Prairie View, 1967-72 Howard, Marcus, DE, Georgia, 2010 Howell, Pat, G, Southern California, 1983-85 Howfield, Ian, K, Tennessee, 1991 Huff, Marqueston, DB, Wyoming, 2014-15 Humphrey, Buddy, QB, Baylor, 1966 Humphries, Adam, WR, Clemson, 2019-20 Hunt, Calvin, C, Baylor, 1972-73 Hunt, Daryl, LB, Oklahoma, 1979-84 Hunt, Kevin, T, Doane (Neb.), 1973-77 Hunt, Purvis, G/T, Mississippi State, 1995-96 Hunter, Herman, RB, Tennessee State, 1987 Hunter, Justin, WR, Tennessee, 2013-15 Hunter, Torey, CB, Washington State, 1995 Hurst, Demontre, CB, Oklahoma, 2018 Husmann, Ed, DT, Nebraska, 1961-65
45 61 97 21 51 90 82 30 33 23 20 32 86 96 88 61 80/83 64 57 27 26 88/47 36 77 54/88 70 8	Hall, Ahmard, FB, Texas, 2006-11 Hall, Barry, OT, Middle Tennessee State, 2001 Hall, Carlos, DE, Arkansas, 2002-04 Hall, Ken, RB, Texas A&M, 1960-61 Hall, Lemanski, LB, Alabama, 1994-97 Hamm, Bob, DE, Nevada-Reno, 1983-84 Hannah, Travis, WR, Southern California, 1993-95 Hardeman, Don, RB, Texas A&I, 1975-77 Harmon, Ronnie, RB, Iowa, 1996-97 Harper, Jamie, RB, Clemson, 2011-12 Harper, Nick, CB, Fort Valley State, 2007-09 Harris, Brandon, CB, Miami (Fla.), 2014-15 Harris, Corey, WR, Vanderbilt, 1992 Harris, DaJohn, DT, Southern California, 2012 Harris, Jackie, TE, N.E. Louisiana, 1998-99 Harris, Larry, G, Oklahoma State, 1978 Harris, Leonard, WR, Texas Tech, 1987-93 Harris, Leroy, G/C, N.C. State, 2007-12 Harris, Nigel, LB, South Florida, 2018-19 Harris, Odie, S/CB, Sam Houston State, 1995 Harris, Tuff, DB, Montana, 2008 Hartsock, Ben, TE, Ohio State, 2006-07 Hartwig, Carter, DB, Southern California, 1979-84 Hartwig, Justin, G, Kansas, 2002-05 Harvey, Claude, LB, Prairie View, 1970-71 Harvey, Jim, G, Mississippi, 1972 Hasselbeck, Matt, QB, Boston College, 2011-12	79 39/36 84 37 37 24 28 72 36 29 90 66 6 28 11 10 51/52 50 72 61 30 15 25 20	Holmes, Pat, DE, Texas Tech, 1966-72 Holmes, Robert, RB, Southern, 1971-72, 1975 Holston, Mike, WR, Morgan State, 1981-84 Hood, Rod, CB, Auburn, 2009-10 Hooker, Amani, DB, Iowa, 2019-20 Hooligan, Harry, RB, Bishop College, 1965 Hope, Chris, S, Florida State, 2006-11 Hopkins, Andy, RB, Stephen F. Austin, 1971 Hopkins, Brad, T, Illinois, 1993-2005 Hopkins, Roy, RB, Texas Southern, 1967-71 Houston, Ken, S, Prairie View, 1967-72 Howard, Marcus, DE, Georgia, 2010 Howell, Pat, G, Southern California, 1983-85 Howfield, Ian, K, Tennessee, 1991 Huff, Marqueston, DB, Wyoming, 2014-15 Humphrey, Buddy, QB, Baylor, 1966 Humphries, Adam, WR, Clemson, 2019-20 Hunt, Calvin, C, Baylor, 1972-73 Hunt, Daryl, LB, Oklahoma, 1979-84 Hunt, Kevin, T, Doane (Neb.), 1973-77 Hunt, Purvis, G/T, Mississippi State, 1995-96 Hunter, Herman, RB, Tennessee, 2013-15 Hunter, Torey, CB, Washington State, 1995 Hurst, Demontre, CB, Oklahoma, 2018
45 61 97 21 51 90 82 30 33 23 20 32 86 96 88 61 80/83 64 57 27 26 88/47 36 77 54/88 70	Hall, Ahmard, FB, Texas, 2006-11 Hall, Barry, OT, Middle Tennessee State, 2001 Hall, Carlos, DE, Arkansas, 2002-04 Hall, Ken, RB, Texas A&M, 1960-61 Hall, Lemanski, LB, Alabama, 1994-97 Hamm, Bob, DE, Nevada-Reno, 1983-84 Hannah, Travis, WR, Southern California, 1993-95 Hardeman, Don, RB, Texas A&I, 1975-77 Harmon, Ronnie, RB, Iowa, 1996-97 Harper, Jamie, RB, Clemson, 2011-12 Harper, Nick, CB, Fort Valley State, 2007-09 Harris, Brandon, CB, Miami (Fla.), 2014-15 Harris, Corey, WR, Vanderbilt, 1992 Harris, DaJohn, DT, Southern California, 2012 Harris, Jackie, TE, N.E. Louisiana, 1998-99 Harris, Larry, G, Oklahoma State, 1978 Harris, Leroy, G/C, N.C. State, 2007-12 Harris, Nigel, LB, South Florida, 2018-19 Harris, Odie, S/CB, Sam Houston State, 1995 Harris, Tuff, DB, Montana, 2008 Hartsock, Ben, TE, Ohio State, 2006-07 Hartwig, Carter, DB, Southern California, 1979-84 Hartwig, Justin, G, Kansas, 2002-05 Harvey, Claude, LB, Prairie View, 1970-71 Harvey, Jim, G, Mississippi, 1972	79 39/36 84 37 37 24 28 72 36 29 90 66 6 28 11 10 51/52 50 72 61 30 15 25 20 82	Holmes, Pat, DE, Texas Tech, 1966-72 Holmes, Robert, RB, Southern, 1971-72, 1975 Holston, Mike, WR, Morgan State, 1981-84 Hood, Rod, CB, Auburn, 2009-10 Hooker, Amani, DB, Iowa, 2019-20 Hooligan, Harry, RB, Bishop College, 1965 Hope, Chris, S, Florida State, 2006-11 Hopkins, Andy, RB, Stephen F. Austin, 1971 Hopkins, Brad, T, Illinois, 1993-2005 Hopkins, Roy, RB, Texas Southern, 1967-71 Houston, Ken, S, Prairie View, 1967-72 Howard, Marcus, DE, Georgia, 2010 Howell, Pat, G, Southern California, 1983-85 Howfield, Ian, K, Tennessee, 1991 Huff, Marqueston, DB, Wyoming, 2014-15 Humphrey, Buddy, QB, Baylor, 1966 Humphries, Adam, WR, Clemson, 2019-20 Hunt, Calvin, C, Baylor, 1972-73 Hunt, Daryl, LB, Oklahoma, 1979-84 Hunt, Kevin, T, Doane (Neb.), 1973-77 Hunt, Purvis, G/T, Mississippi State, 1995-96 Hunter, Herman, RB, Tennessee State, 1987 Hunter, Justin, WR, Tennessee, 2013-15 Hunter, Torey, CB, Washington State, 1995 Hurst, Demontre, CB, Oklahoma, 2018 Husmann, Ed, DT, Nebraska, 1961-65
45 61 97 21 51 90 82 30 33 23 20 32 86 96 88 61 80/83 64 57 27 26 88/47 36 77 54/88 70 8	Hall, Ahmard, FB, Texas, 2006-11 Hall, Barry, OT, Middle Tennessee State, 2001 Hall, Carlos, DE, Arkansas, 2002-04 Hall, Ken, RB, Texas A&M, 1960-61 Hall, Lemanski, LB, Alabama, 1994-97 Hamm, Bob, DE, Nevada-Reno, 1983-84 Hannah, Travis, WR, Southern California, 1993-95 Hardeman, Don, RB, Texas A&I, 1975-77 Harmon, Ronnie, RB, Iowa, 1996-97 Harper, Jamie, RB, Clemson, 2011-12 Harper, Nick, CB, Fort Valley State, 2007-09 Harris, Brandon, CB, Miami (Fla.), 2014-15 Harris, Corey, WR, Vanderbilt, 1992 Harris, DaJohn, DT, Southern California, 2012 Harris, Jackie, TE, N.E. Louisiana, 1998-99 Harris, Larry, G, Oklahoma State, 1978 Harris, Leonard, WR, Texas Tech, 1987-93 Harris, Leroy, G/C, N.C. State, 2007-12 Harris, Nigel, LB, South Florida, 2018-19 Harris, Odie, S/CB, Sam Houston State, 1995 Harris, Tuff, DB, Montana, 2008 Hartsock, Ben, TE, Ohio State, 2006-07 Hartwig, Carter, DB, Southern California, 1979-84 Hartwig, Justin, G, Kansas, 2002-05 Harvey, Claude, LB, Prairie View, 1970-71 Harvey, Jim, G, Mississippi, 1972 Hasselbeck, Matt, QB, Boston College, 2011-12	79 39/36 84 37 37 24 28 72 36 29 90 66 6 28 11 10 51/52 50 72 61 30 15 25 20 82	Holmes, Pat, DE, Texas Tech, 1966-72 Holmes, Robert, RB, Southern, 1971-72, 1975 Holston, Mike, WR, Morgan State, 1981-84 Hood, Rod, CB, Auburn, 2009-10 Hooker, Amani, DB, Iowa, 2019-20 Hooligan, Harry, RB, Bishop College, 1965 Hope, Chris, S, Florida State, 2006-11 Hopkins, Andy, RB, Stephen F. Austin, 1971 Hopkins, Brad, T, Illinois, 1993-2005 Hopkins, Roy, RB, Texas Southern, 1967-71 Houston, Ken, S, Prairie View, 1967-72 Howard, Marcus, DE, Georgia, 2010 Howell, Pat, G, Southern California, 1983-85 Howfield, Ian, K, Tennessee, 1991 Huff, Marqueston, DB, Wyoming, 2014-15 Humphrey, Buddy, QB, Baylor, 1966 Humphries, Adam, WR, Clemson, 2019-20 Hunt, Calvin, C, Baylor, 1972-73 Hunt, Daryl, LB, Oklahoma, 1979-84 Hunt, Kevin, T, Doane (Neb.), 1973-77 Hunt, Purvis, G/T, Mississippi State, 1995-96 Hunter, Herman, RB, Tennessee State, 1987 Hunter, Justin, WR, Tennessee, 2013-15 Hunter, Torey, CB, Washington State, 1995 Hurst, Demontre, CB, Oklahoma, 2018 Husmann, Ed, DT, Nebraska, 1961-65
45 61 97 21 51 90 82 30 33 23 20 32 86 96 88 61 80/83 64 57 27 26 88/47 36 77 54/88 70 8	Hall, Ahmard, FB, Texas, 2006-11 Hall, Barry, OT, Middle Tennessee State, 2001 Hall, Carlos, DE, Arkansas, 2002-04 Hall, Ken, RB, Texas A&M, 1960-61 Hall, Lemanski, LB, Alabama, 1994-97 Hamm, Bob, DE, Nevada-Reno, 1983-84 Hannah, Travis, WR, Southern California, 1993-95 Hardeman, Don, RB, Texas A&I, 1975-77 Harmon, Ronnie, RB, Iowa, 1996-97 Harper, Jamie, RB, Clemson, 2011-12 Harper, Nick, CB, Fort Valley State, 2007-09 Harris, Brandon, CB, Miami (Fla.), 2014-15 Harris, Corey, WR, Vanderbilt, 1992 Harris, DaJohn, DT, Southern California, 2012 Harris, Jackie, TE, N.E. Louisiana, 1998-99 Harris, Larry, G, Oklahoma State, 1978 Harris, Leonard, WR, Texas Tech, 1987-93 Harris, Leroy, G/C, N.C. State, 2007-12 Harris, Nigel, LB, South Florida, 2018-19 Harris, Odie, S/CB, Sam Houston State, 1995 Harris, Tuff, DB, Montana, 2008 Hartsock, Ben, TE, Ohio State, 2006-07 Hartwig, Carter, DB, Southern California, 1979-84 Hartwig, Justin, G, Kansas, 2002-05 Harvey, Claude, LB, Prairie View, 1970-71 Harvey, Jim, G, Mississippi, 1972 Hasselbeck, Matt, QB, Boston College, 2011-12 Hatchett, Derrick, CB, Texas, 1983 Hatfield, Mark, T, Bishop's (Que.), 1995	79 39/36 84 37 37 24 28 72 36 29 90 66 6 28 11 10 51/52 50 72 61 30 15 25 20 82 73	Holmes, Pat, DE, Texas Tech, 1966-72 Holmes, Robert, RB, Southern, 1971-72, 1975 Holston, Mike, WR, Morgan State, 1981-84 Hood, Rod, CB, Auburn, 2009-10 Hooker, Amani, DB, Iowa, 2019-20 Hooligan, Harry, RB, Bishop College, 1965 Hope, Chris, S, Florida State, 2006-11 Hopkins, Andy, RB, Stephen F. Austin, 1971 Hopkins, Brad, T, Illinois, 1993-2005 Hopkins, Roy, RB, Texas Southern, 1967-71 Houston, Ken, S, Prairie View, 1967-72 Howard, Marcus, DE, Georgia, 2010 Howell, Pat, G, Southern California, 1983-85 Howfield, Ian, K, Tennessee, 1991 Huff, Marqueston, DB, Wyoming, 2014-15 Humphrey, Buddy, QB, Baylor, 1966 Humphries, Adam, WR, Clemson, 2019-20 Hunt, Calvin, C, Baylor, 1972-73 Hunt, Daryl, LB, Oklahoma, 1979-84 Hunt, Kevin, T, Doane (Neb.), 1973-77 Hunt, Purvis, G/T, Mississippi State, 1995-96 Hunter, Herman, RB, Tennessee State, 1987 Hunter, Justin, WR, Tennessee, 2013-15 Hunter, Torey, CB, Washington State, 1995 Hurst, Demontre, CB, Oklahoma, 2018 Husmann, Ed, DT, Nebraska, 1961-65 Hutchinson, Steve, G, Michigan, 2012
45 61 97 21 51 90 82 30 33 23 20 32 86 96 88 61 80/83 64 57 27 26 88/47 36 77 54/88 70 8	Hall, Ahmard, FB, Texas, 2006-11 Hall, Barry, OT, Middle Tennessee State, 2001 Hall, Carlos, DE, Arkansas, 2002-04 Hall, Ken, RB, Texas A&M, 1960-61 Hall, Lemanski, LB, Alabama, 1994-97 Hamm, Bob, DE, Nevada-Reno, 1983-84 Hannah, Travis, WR, Southern California, 1993-95 Hardeman, Don, RB, Texas A&I, 1975-77 Harmon, Ronnie, RB, Iowa, 1996-97 Harper, Jamie, RB, Clemson, 2011-12 Harper, Nick, CB, Fort Valley State, 2007-09 Harris, Brandon, CB, Miami (Fla.), 2014-15 Harris, Corey, WR, Vanderbilt, 1992 Harris, Jackie, TE, N.E. Louisiana, 1998-99 Harris, Larry, G, Oklahoma State, 1978 Harris, Leonard, WR, Texas Tech, 1987-93 Harris, Leroy, G/C, N.C. State, 2007-12 Harris, Nigel, LB, South Florida, 2018-19 Harris, Odie, S/CB, Sam Houston State, 1995 Harris, Tuff, DB, Montana, 2008 Hartsock, Ben, TE, Ohio State, 2006-07 Hartwig, Carter, DB, Southern California, 1979-84 Hartwig, Justin, G, Kansas, 2002-05 Harvey, Claude, LB, Prairie View, 1970-71 Harvey, Jim, G, Mississippi, 1972 Hasselbeck, Matt, QB, Boston College, 2011-12 Hatchett, Derrick, CB, Texas, 1983 Hatfield, Mark, T, Bishop's (Que.), 1995 Havig, Dennis, G, Colorado, 1976	79 39/36 84 37 37 24 28 72 36 29 90 66 6 28 11 10 51/52 50 72 61 30 15 25 20 82 73	Holmes, Pat, DE, Texas Tech, 1966-72 Holmes, Robert, RB, Southern, 1971-72, 1975 Holston, Mike, WR, Morgan State, 1981-84 Hood, Rod, CB, Auburn, 2009-10 Hooker, Amani, DB, Iowa, 2019-20 Hooligan, Harry, RB, Bishop College, 1965 Hope, Chris, S, Florida State, 2006-11 Hopkins, Andy, RB, Stephen F. Austin, 1971 Hopkins, Brad, T, Illinois, 1993-2005 Hopkins, Roy, RB, Texas Southern, 1967-71 Houston, Ken, S, Prairie View, 1967-72 Howard, Marcus, DE, Georgia, 2010 Howell, Pat, G, Southern California, 1983-85 Howfield, Ian, K, Tennessee, 1991 Huff, Marqueston, DB, Wyoming, 2014-15 Humphrey, Buddy, QB, Baylor, 1966 Humphries, Adam, WR, Clemson, 2019-20 Hunt, Calvin, C, Baylor, 1972-73 Hunt, Daryl, LB, Oklahoma, 1979-84 Hunt, Kevin, T, Doane (Neb.), 1973-77 Hunt, Purvis, G/T, Mississippi State, 1995-96 Hunter, Herman, RB, Tennessee State, 1987 Hunter, Justin, WR, Tennessee, 2013-15 Hunter, Torey, CB, Washington State, 1995 Hurst, Demontre, CB, Oklahoma, 2018 Husmann, Ed, DT, Nebraska, 1961-65 Hutchinson, Steve, G, Michigan, 2012
45 61 97 21 51 90 82 30 33 23 20 32 86 96 88 61 80/83 64 57 27 26 88/47 36 77 54/88 70 8	Hall, Ahmard, FB, Texas, 2006-11 Hall, Barry, OT, Middle Tennessee State, 2001 Hall, Carlos, DE, Arkansas, 2002-04 Hall, Ken, RB, Texas A&M, 1960-61 Hall, Lemanski, LB, Alabama, 1994-97 Hamm, Bob, DE, Nevada-Reno, 1983-84 Hannah, Travis, WR, Southern California, 1993-95 Hardeman, Don, RB, Texas A&I, 1975-77 Harmon, Ronnie, RB, Iowa, 1996-97 Harper, Jamie, RB, Clemson, 2011-12 Harper, Nick, CB, Fort Valley State, 2007-09 Harris, Brandon, CB, Miami (Fla.), 2014-15 Harris, Corey, WR, Vanderbilt, 1992 Harris, DaJohn, DT, Southern California, 2012 Harris, Jackie, TE, N.E. Louisiana, 1998-99 Harris, Larry, G, Oklahoma State, 1978 Harris, Leonard, WR, Texas Tech, 1987-93 Harris, Leroy, G/C, N.C. State, 2007-12 Harris, Nigel, LB, South Florida, 2018-19 Harris, Odie, S/CB, Sam Houston State, 1995 Harris, Tuff, DB, Montana, 2008 Hartsock, Ben, TE, Ohio State, 2006-07 Hartwig, Carter, DB, Southern California, 1979-84 Hartwig, Justin, G, Kansas, 2002-05 Harvey, Claude, LB, Prairie View, 1970-71 Harvey, Jim, G, Mississippi, 1972 Hasselbeck, Matt, QB, Boston College, 2011-12 Hatchett, Derrick, CB, Texas, 1983 Hatfield, Mark, T, Bishop's (Que.), 1995	79 39/36 84 37 37 24 28 72 36 29 90 66 6 28 11 10 51/52 50 72 61 30 15 25 20 82 73	Holmes, Pat, DE, Texas Tech, 1966-72 Holmes, Robert, RB, Southern, 1971-72, 1975 Holston, Mike, WR, Morgan State, 1981-84 Hood, Rod, CB, Auburn, 2009-10 Hooker, Amani, DB, Iowa, 2019-20 Hooligan, Harry, RB, Bishop College, 1965 Hope, Chris, S, Florida State, 2006-11 Hopkins, Andy, RB, Stephen F. Austin, 1971 Hopkins, Brad, T, Illinois, 1993-2005 Hopkins, Roy, RB, Texas Southern, 1967-71 Houston, Ken, S, Prairie View, 1967-72 Howard, Marcus, DE, Georgia, 2010 Howell, Pat, G, Southern California, 1983-85 Howfield, Ian, K, Tennessee, 1991 Huff, Marqueston, DB, Wyoming, 2014-15 Humphrey, Buddy, QB, Baylor, 1966 Humphries, Adam, WR, Clemson, 2019-20 Hunt, Calvin, C, Baylor, 1972-73 Hunt, Daryl, LB, Oklahoma, 1979-84 Hunt, Kevin, T, Doane (Neb.), 1973-77 Hunt, Purvis, G/T, Mississippi State, 1995-96 Hunter, Herman, RB, Tennessee State, 1987 Hunter, Justin, WR, Tennessee, 2013-15 Hunter, Torey, CB, Washington State, 1995 Hurst, Demontre, CB, Oklahoma, 2018 Husmann, Ed, DT, Nebraska, 1961-65 Hutchinson, Steve, G, Michigan, 2012

28	Iwuoma, Chidi, CB, California, 2007	7	Joseph, Greg, K, Florida Atlantic, 2019
		33 31	Joseph, Johnathan, CB, South Carolina, 2020
	<u>J</u>	38	Joyner, Larry, S, Minnesota*, 1987 Joyner, Willie, RB, Maryland, 1984
25	Jackson, Adoree', CB, Southern California, 2017-20	00	oynor, mine, 135, maryland, 1554
39	Jackson, Andrew, RB, Iowa State, 1987		K
46 94	Jackson, Bob, RB, New Mexico State, 1964	26	
84 25	Jackson, Chris, WR, Washington State, 2000	26 31	Kaesviharn, Kevin, S, Augustana (S.D.), 2009 Kafentzis, Kurt, S, Hawaii*, 1987
35 86	Jackson, Chris, CB, Marshall, 2020 Jackson, Kenny, WR, Penn State, 1989	46	Kalu, Joshua, DB, Nebraska, 2018-20
33	Jackson, Ray, RB, Cincinnati, 2003	55	Kassell, Brad, LB, N. Texas State, 2002-05
41	Jackson, Rean, RB, Florida State, 1994	22	Kay, Bill, CB, Purdue, 1981-83
24	Jackson, Steve, CB, Purdue, 1991-99	90	Kearse, Jevon, DE, Florida, 1999-2003, 2008-09
84	Jacobs, Ray, DT, Howard Payne, 1963	59	Keglar, Stanford, LB, Purdue, 2008-09
49	James, Arrike, TE, Delta State, 1987	62	Kellemeyer, Doug, G, Brigham Young*, 1987
6	James, John, P, Florida, 1982-84	58	Kelley, Mike, C/G, Notre Dame, 1985-87
70	Jamison, AI, T, Colgate, 1960-62	73/72	Kelly, Bob, DT, New Mexico State, 1961-64
23	Jancik, Bobby, S, Lamar Tech, 1962-67	71	Kelly, Dennis, T, Purdue, 2016-20
47 24	Jaquess, Pete, CB, New Mexico, 1964-65	4 34	Kempf, Florian, K, Pennsylvania, 1982-84
21 53	Jefferson, Charles, DB, McNeese State,1979-80 Jefferson, Thad, LB, Hawaii*, 1987	71	Kendall, Chuck, S, UCLA, 1960 Kennard, Ken, DE, Angelo State, 1977-83
84/80	Jeffires, Haywood, WR, N.C. State, 1987-95	27	Kennedy, Mike, DB, Toledo, 1984
60	Jenkins, Al, G, Morris Brown, 1973	86	Kent, Joey, WR, Tennessee, 1997-99
25	Jenkins, DeRon, CB, Tennessee, 2001	18	Kerbow, Randy, WR, Rice, 1963-64
15	Jennings, Darius, WR, Virginia, 2017-19	6	Kern, Brett, P, Toledo, 2009-20
21	Johns, Pete, S, Tulane, 1967-68	50/52	Kidd, Billy, C, Houston, 1987
81	Johnson, Andre, WR, Miami (Fla.), 2016	97	Kilgo, Darius, NT, Maryland, 2018
15	Johnson, AI, S, Cincinnati, 1972-78	50	Killens, Terry, LB, Penn State, 1996-2000
96/90	Johnson, Antonio, DT, Mississippi State, 2007, 2013	27	Kinard, Terry, S, Clemson, 1990
86	Johnson, Alex, WR, Miami (Fla.), 1991	41	Kinderman, Keith, RB, Florida State, 1965
94 33	Johnson, Austin, DL, Penn State, 2016-19 Johnson, Benny, CB, J.C. Smith, 1970-73	57 46	King Claude PR Houston 1961
33 84	Johnson, Billy, WR/KR, Widener, 1974-80	95	King, Claude, RB, Houston, 1961 King, David, DE, Oklahoma, 2017
57	Johnson, Byron, LB, Baylor*, 1987	33	King II, Desmond, CB, Iowa, 2020
12	Johnson, Charley, QB, New Mexico State, 1970-71	30	King, Eric, CB, Wake Forest, 2006-08
28	Johnson, Chris, RB, East Carolina, 2008-13	30	King, Kenny, RB, Oklahoma, 1979
14	Johnson, Damaris, WR, Tulsa, 2015	88	Kinney, Erron, TE, Florida, 2000-06
12	Johnson, Doug, QB, Florida, 2004	89	Kinney, George, DE, Wylie, 1965
90	Johnson, Ezra, DE, Morris Brown, 1990-91	79	Kirk, Ernest, DE, Howard Payne, 1977
35	Johnson, John H., RB, Arizona State, 1966	64	Kline, Josh, G, Kent State, 2016-18
22	Johnson, Kenny, S, Mississippi State, 1986-89	72	Klotz, Jack, T, Penn State, 1964
11 97	Johnson, Lee, P, Brigham Young, 1985-87 Johnson, Mike, DE, Illinois, 1984-85	97 21	Klug, Karl, DT, Iowa, 2011-17 Knight, Leander, S, Montclair State, 1990
44/45	Johnson, Quinn, FB, Louisiana State, 2011-13	25	Knoff, Kurt, DB, Kansas, 1977-78
25	Johnson, Rashad, S, Alabama, 2016	99	Kocurek, Kris, DT, Texas Tech, 2001-02
38	Johnson, Rich, RB, Illinois, 1969	72	Koncar, Mark, T, Colorado, 1982
23	Johnson, Richard, CB, Wisconsin, 1985-92	56	Kozak, Scott, LB, Oregon, 1989-93
32	Johnson, Robert, S, Utah, 2010-12	57	Kramer, Jordan, LB, Idaho, 2003-04
13	Johnson, Stafon, RB, Southern California, 2010	17	Krieg, Dave, QB, Milton (Wisc.), 1997-98
52	Johnson, Steve, LB, Kansas, 2015	70	Kropog, Troy, OL, Tulane, 2009-10, 2012
45 -7	Johnson, Tracy, FB, Clemson, 1989	37	Kush, Rod, S, Nebraska-Omaha, 1985-86
57 44	Johnson, Walter, LB, Louisiana Tech, 1987-88 Johnston, Mark, CB, Northwestern, 1960-63		_
41 40/18	Joiner, Charlie, WR, Grambling, 1969-72		<u>L</u>
57	Joiner, Tim, LB, Louisiana State, 1983-84	91	LaBoy, Travis, DE, Hawaii, 2004-07
40	Jolley, Lewis, RB, North Carolina, 1972-73	99	Ladd, Ernie, DT, Grambling, 1966
60	Jones, Ben, C, Georgia, 2016-20	58	Landry III, Harold, OLB, Boston College, 2018-20
81	Jones, Brandon, WR, Oklahoma, 2005-08	73/72	Lanphear, Dan, DE, Wisconsin, 1960, 1962
90	Jones, DaQuan, DL, Penn State, 2014-20	34 94	Laraway, Jack, LB, Purdue, 1961 Larkin, Eric, T, Miami (Fla.)*, 1987
25	Jones, Gene, CB, Rice, 1961	57	Lathon, Lamar, LB, Houston, 1990-94
61	Jones, Harris, G, J.C. Smith, 1973-74	66	Layman, Jason, T/G, Tennessee, 1996-99
91	Jones, Jason, DT, Eastern Michigan, 2008-11	83	Leach, Mike, TE, William & Mary, 2000-01
57 94	Jones, Lenoy, LB, Texas Christian, 1996-98	15	Lee, Jacky, QB, Cincinnati, 1960-63, 1966-67
84 96	Jones, Mark, WR, Tennessee, 2009 Jones, Mike, DT/DE, N.C. State, 1999	86	Ledbetter, Monte, WR, N.W. Louisiana, 1967
32	Jones, Pacman, CB, West Virginia, 2005-06	62	LeMoine, Jim, G, Utah State, 1968-69
27/31	Jones, Quintin, S, Pittsburgh, 1988-90	23	LeVias, Jerry, WR, Southern Methodist, 1969-70
96	Jones, Sean, DE, Northeastern, 1988-93	61	Levin, Corey, G/C, Chattanooga, 2017-18
11	Jones, Spike, P, Georgia, 1970	67 77	Levitre, Andy, G. Oregon State, 2013-14
75	Jones, Terren, T, Alabama State, 2014	77 29	Lewan, Taylor, T, Michigan, 2014-20 Lewis, Darryll, CB, Arizona, 1991-98
82/83	Jones, Tony, WR, Texas, 1990-91, 1993	33	Lewis, Dion, RB, Pittsburgh, 2018-19
37/30	Jones, Victor, RB, Louisiana State, 1990-91	37	Lewis, Jess, LB, Oregon State, 1970
71	Jones, Willie, DE, Kansas State, 1967		-, , ,

ALL-TIME PLAYER ROSTER

28 Lewis, Kendrick, S, Mississippi, 2018 McCants, Keith, DE, Alabama, 1993-94 86/19 45 Lewis, LaTroy, OLB, Tennessee, 2018 McCareins, Justin, WR, Northern Illinois, 2001-03, 2008 55 Lewis, Richard, LB, Portland State, 1972 52 McCarthy, Colin, LB, Miami, 2011-14 49 Lewis, Roderick, TE, Arizona, 1994-97 89 McCloskey, Mike, TE, Penn State, 1983-85 80 22 Little, John, DT, Oklahoma State, 1975-76 McCluster, Dexter, RB, Mississippi, 2014-15 71 McCollum, Bubba, DT, Kentucky, 1974 36 Little, Rafael, RB, Kentucky, 2008 10 Locker, Jake, QB, Washington, 2011-14 59 McConnell, Brian, LB, Michigan, 1973 McCourty, Jason, CB, Rutgers, 2009-16 96 Logan, Bennie, DL, Louisiana State, 2018 30 59 Logan, James, LB, Memphis, 1995 28 McCullough, George, CB, Baylor, 1997-99 Long Jr., David, LB, West Virginia, 2019-20 62 McDaniel, Wahoo, LB, Oklahoma, 1960 51 60 Long, Kevin, C, Florida State, 1998-2001 84 McDole, Ron, DE, Nebraska, 1962 99 Long, Rien, DT, Washington State, 2003-06 31 McDonald, Keith, WR, San Jose State*, 1987 78 Looney, Joe, C, Wake Forest, 2015 25 McDowell, Bubba, S, Miami (Fla.), 1989-94 McFadin, Bud, DT, Texas, 1964-65 70 Loper, Daniel, OT, Texas Tech, 2005-08 64 51/53 Lou, Ron, C, Arizona State, 1973, 1976 42 McGarrahan, Scott, S, New Mexico, 2003-04 36 Love, Jamar, CB, Arkansas, 2009 95 McGhee, Kanavis, DE, Colorado, 1995 12 Loveall, Calvin, CB, Idaho, 1988 87 McKeehan, James, TE, Texas A&M, 1995-97 37 Lowry, Calvin, S, Penn State, 2006-07 81 McLeod, Bob, TE, Abilene Christian, 1961-65 10 Luck, Oliver, QB, West Virginia, 1982-86 26 McMillian, Audray, CB, Houston, 1985-87 32 Lumpkin, Ron, CB, Arizona State, 1975 9 McNair, Steve, QB, Alcorn State, 1995-2005 Lundy, Dennis, RB, Northwestern, 1995 37/48 McNair, Todd, RB/FB, Temple, 1994-95 40 72 Lutui, Deuce, G, Southern California, 2012 89 McNeil, Gerald, WR, Baylor, 1990 28 Lyday, Allen, S, Nebraska, 1984-87 86 McNeil, Clifton, WR, Grambling, 1973 93 Lyles, Robert, LB, Texas Christian, 1984-90 30/28 McNichols, Jeremy, RB, Boise State, 2018, 2020 41 Lynch, Corey, S, Appalachian State, 2013 6 McPherson, Don, QB, Syracuse, 1990 98 Lyons, Pratt, DT/DE, Troy State (Ala.), 1997-98 72 McQuistan, Pat, G/T, Weber State, 2013 51 McRath, Gerald, LB, Southern Mississippi, 2009-12 Meadows, Darryl, DB, Toledo, 1983-84 26 Meads, Johnny, LB, Nicholls State, 1984-92 91 84 Meier, Shad, TE, Kansas State, 2001-04 38 Mabin, Greg, CB, Iowa, 2020 74/75 Meredith, Dudley, DT, Lamar Tech, 1963, 1968 97 Mack, Isaiah, DT, Chattanooga, 2019-20 79 Meredith, Jamon, T, South Carolina, 2014-15 98 Madsen, Lynn, DE, Washington, 1986 29/12/19 Merkens, Guido, DB/WR, Sam Houston State, 1978-80 78 Maggs, Don, T/G, Tulane, 1986-92 Mettenberger, Zach, QB, Louisiana State, 2014-15 94 Mahelona, Jesse, DT, Tennessee, 2006-07 54 Meyer, John, LB, Notre Dame, 1966-67 22 Majors, Joe, DB, Florida State, 1960 77 Michael, Rich, T. Ohio State, 1960-66 50 Malast, Kevin, LB, Rutgers, 2011-12 76 Mikolas, Doug, NT, Portland State, 1988 Manning, Archie, QB, Mississippi, 1982-83 8 84 Miller, Bill, DT, New Mexico Highlands, 1962 50 Maples, Bobby, C, Baylor, 1965-70 66 Miller, Clay, T, Michigan*, 1987 5 Marcol, Chester, K, Hillsdale, 1980 71 Miller, Fred, T, Baylor, 2000-04 Marcontell, Ed, G, Lamar Tech, 1967 62 Miller, Josh, P. Arizona, 2007-08 83/87 Mariani, Marc, WR, Montana, 2010-13, 2016 62 Miller, Ralph, G, Alabama State, 1972-73 8 Mariota, Marcus, QB, Oregon, 2015-19 48/35/55 Mills, John Henry, TE/LB, Wake Forest, 1993-96 94 Marks, Sen'Derrick, DT, Auburn, 2009-12 12 Milstead, Charles, QB, Texas A&M, 1960-61 77 Marshall, Rich, DT, Stephen F. Austin, 1967-68 30 Milton, Chris, CB, Georgia Tech, 2019-20 58 Marshall, Wilber, LB, Florida, 1993 Miotke, Frank, WR, Grand Valley State, 1991 89 94 Martin, Charles, DT, Livingston, 1987 30 Mitchell, Donald, CB, Southern Methodist, 1999-2002 20 Martin, Emanuel, CB, Alabama State, 1993 41 Mitchell, Leroy, CB, Texas Southern, 1969-70 31/26 Martin, Markelle, S, Oklahoma State, 2012-13 97 Mix, Bryant, DT, Alcorn State, 1996-97 68 Martin, Matt, T, Kansas State, 2002-03 56 Moch, Dontay, OLB, Nevada, 2014 93 Martin, Mike, DL, Michigan, 2012-15 94 Montgomery, Glenn, DT, Houston, 1989-95 Marts, Lonnie, LB, Tulane, 1997-98 56/51 Montgomery, Greg, P, Michigan State, 1988-93 9 69 Marz, Tyler, T, Wisconsin, 2018 Montgomery, Mike, WR, Kansas State, 1974 24 82/85 Mason, Derrick, WR, Michigan State, 1997-2004 Moon, Warren, QB, Washington, 1984-93 1 47 Maston, Le'Shai, RB, Baylor, 1993-94 42 Mooney, Collin, FB, Army, 2012-13 76 Mathews, Jason, T. Texas A&M, 1998-2004 32 Moore, Ricky, FB, Alabama*, 1987 Matthews, Bruce, G/C/T, Southern California, 1983-2001 74 22 Moore, Zeke, CB, Lincoln, 1967-77 60/61 Matthews, Kevin, C, Texas A&M, 2010-13 76 Moran, Eric, T, Washington, 1984-86 Matthews, Rishard, WR, Nevada, 2016-18 18 90/91 Morgan, Derrick, DE/OLB, Georgia Tech, 2010-18 11 Matthews, Steve, QB, Memphis State, 1998 67 Morgan, Karl, DT, UCLA, 1986 66 Matias, Josue, G/T, Florida State, 2016 30 Moriarty, Larry, FB, Notre Dame, 1983-86 78 Matuszak, John, DT, Tampa, 1973 6 Moroski, Mike, QB, California-Davis, 1985 55 Mauck, Carl, C, Southern Illinois, 1975-81 28 Morris, Aric, S, Michigan State, 2000-02 8 Mauck. Matt. QB. Louisiana State. 2005 50 Morris, Dennit, LB, Oklahoma, 1960-61 68 Mawae, Kevin, C, Louisiana State, 2006-09 78 Morrison, Ron, T, New Mexico, 1960 Maxwell, Tommy, S, Texas A&M, 1974 42 Moseley, Mark, K, Stephen F. Austin, 1971-72 11 77 Mayes, Ben, DT, Drake, 1969 84 Moss, Randy, WR, Marshall, 2010 80 Mayo, Ron, TE, Morgan State, 1973 83 Moulds, Eric, WR, Mississippi State, 2007 Mays, Damon, WR, Missouri, 1992-93 86 53 Mount, Deiontrez, LB, Louisville, 2015 McAddley, Jason, WR, Alabama, 2004 81 29 Mouton, Ryan, CB, Hawaii, 2009-12 16/10 McBride, Tre, WR, William & Mary, 2015-16 Mrosko, Bob, TE, Penn State, 1989 87 23 McCain, Brice, CB. Utah, 2016-17

60

McCanless, Jim, G, Clemson, 1960

28

Muhammad, Khalfani, RB, California, 2017

			IOSTEN
89	Mulligan, Matthew, TE, Maine, 2014	79	Patu, Saul, DT, Oregon, 2001
			, , , ,
80	Mullins, Eric, WR, Stanford, 1984-85	44	Peacock, Johnny, S, Houston, 1969-70
63	Munchak, Mike, G, Penn State, 1982-93	35	Pearman, Alvin, RB, Virginia, 2009
52	Munyer, Daniel, C, Colorado, 2020	10	Pease, Brent, QB, Montana, 1987-88
	Murchison, Larrell, DL, North Carolina State, 2020		
91		72	Peguese, Willis, DE, Miami (Fla.), 1990-92
50	Murdock, Guy, C, Michigan, 1972	32	Pellerin, Micah, DB, Hampton, 2013
15	Murdock, O.J., WR, Fort Hays State, 2011	52	Pennison, Jay, C, Nicholls State, 1986-90
56	Murphy, Mike, LB, S.W. Missouri State, 1979	64	Perkins, Willis, G, Texas Southern, 1961, 1963
	• • •		
29	Murray, DeMarco, RB, Oklahoma, 2016-17	20	Perry, Senorise, RB, Louisville, 2020
77	Musgrove, Spain, DT, Utah State, 1970	32	Perry, Vernon, S, Jackson State, 1979-82
32	Myers, Bobby, S. Wisconsin, 2000-02	56	Perlo, Phil, G, Maryland, 1960
		69	Petersmark, Brett, C, Eastern Michigan*, 1987
			, , , ,
	<u>N</u>	85	Petrowski, Jamie, TE, Indiana State, 2007
57	Nande, Terna, LB, Miami (Ohio), 2006	67	Petrus, Mitch, G, Arkansas, 2012
		77	Pettyjohn, Barry, T, Pittsburgh, 1987
14	Naponic, Bob, QB, Illinois, 1970	35	Phenix, Perry, S, Southern Mississippi, 1998-2001
42	Nash, Damien, RB, Missouri, 2005		
48	Natkin, Brian, TE, Texas El-Paso, 2001	58	Phillips, Shaun, OLB, Purdue, 2014
41	Neal, Lorenzo, FB, Fresno State, 1999-00	61	Phillips, Wes, T, Lenoir Rhyne, 1979
		86	Pickens, Carl, WR, Tennessee, 2000
6	Nedney, Joe, K, San Jose State, 2001-04	61	Pilgrim, Evan, G, Brigham Young, 1998
46	Neighbors, Connor, FB, Louisiana State, 2015		
75	Neil, Kenny, DE, Iowa State*, 1987	69/71	Piller, Zach, G, Florida, 1999-2006
22	Nelson, Benny, S, Alabama, 1964	20	Pinkett, Allen, RB, Notre Dame, 1986-91
		92	Pitoitua, Ropati, DE, Washington State, 2013-15
83	Nery, Ron, DE, Kansas State, 1963	53	Pitts, Hugh, C, Texas Christian, 1960
78	Newhouse, Marshall, T, Texas Christian, 2020		
26/27	Newsom, Tony, CB, Stephen F. Austin, 1987	31	Pollard, Bernard, S, Purdue, 2013-14
46	Nicholson, Oliver, LB, Texas Southern, 1975	88	Poole, Bob, TE, Clemson, 1966-67
		39	Poole, Larry, RB, Kent State, 1978
23	Nickey, Donnie, S, Ohio State, 2003-10	38	Poole, Tyrone, CB, Fort Valley State, 2008
14	Nielsen, Gifford, QB, Brigham Young, 1978-83		
14	Nix, Kent, QB, Texas Christian, 1972	44	Porter, Daryl, S, Boston College, 2001
64		61	Portis, Marico, G, Alabama, 2004
	Norgard, Erik, C/G, Colorado, 1990-98	2	Post, Dickie, RB, Houston, 1971
43	Norton, Jim, S, Idaho, 1960-68	- 73	Poutasi, Jeremiah, G/T, Utah, 2015
93	Nunley, Jeremy, DE, Alabama, 1994-95	ı	
		14	Preston, Michael, WR, Heidelberg, 2012-13
		84	Preston, Roell, WR, Mississippi, 1999
	<u>O</u>	58	Pritchard, Ron, LB, Arizona State, 1969-72
51	Ochi, Victor, OLB, Stony Brook, 2017	85	Pruitt, MyCole, TE, Southern Illinois, 2018-20
98	Odom, Antwan, DE, Alabama, 2004-07		, , , ,
52	Odom, Sammy, LB, N.W. Louisiana, 1964		
14	O'Donnell, Neil, QB, Maryland, 1999-03		Ω
72	Oher, Michael, T, Mississippi, 2014	l	O 1-# TE Manuary Otata 4074
		16	
23	Okotcha, Bennett, CB, Texas-San Antonio, 2016	46	Queen, Jeff, TE, Morgan State, 1974
23 37	Okotcha, Bennett, CB, Texas-San Antonio, 2016	72	Quessenberry, David, San Jose State, 2019-20
37	Olerich, Dave, LB, San Francisco, 1971		
37 39	Olerich, Dave, LB, San Francisco, 1971 Oliver, Hubert, FB, Arizona, 1986	72	Quessenberry, David, San Jose State, 2019-20
37 39 69	Olerich, Dave, LB, San Francisco, 1971	72	Quessenberry, David, San Jose State, 2019-20 Quinn, Steve, C, Notre Dame, 1968
37 39 69	Olerich, Dave, LB, San Francisco, 1971 Oliver, Hubert, FB, Arizona, 1986 Olsen, Eric, G/C, Notre Dame, 2014	72	Quessenberry, David, San Jose State, 2019-20 Quinn, Steve, C, Notre Dame, 1968
37 39 69 75	Olerich, Dave, LB, San Francisco, 1971 Oliver, Hubert, FB, Arizona, 1986 Olsen, Eric, G/C, Notre Dame, 2014 Olson, Benji, G, Washington, 1998-2007	72 54	Quessenberry, David, San Jose State, 2019-20 Quinn, Steve, C, Notre Dame, 1968
37 39 69 75 45	Olerich, Dave, LB, San Francisco, 1971 Oliver, Hubert, FB, Arizona, 1986 Olsen, Eric, G/C, Notre Dame, 2014 Olson, Benji, G, Washington, 1998-2007 Onesti, Larry, LB, Northwestern, 1962-65	72 54 11	Quessenberry, David, San Jose State, 2019-20 Quinn, Steve, C, Notre Dame, 1968 Ramsey, Patrick, QB, Tulane, 2009
37 39 69 75 45 98	Olerich, Dave, LB, San Francisco, 1971 Oliver, Hubert, FB, Arizona, 1986 Olsen, Eric, G/C, Notre Dame, 2014 Olson, Benji, G, Washington, 1998-2007 Onesti, Larry, LB, Northwestern, 1962-65 Orakpo, Brian, OLB, Texas, 2015-18	72 54 11 31	Quessenberry, David, San Jose State, 2019-20 Quinn, Steve, C, Notre Dame, 1968 Ramsey, Patrick, QB, Tulane, 2009 Randall, Marcus, S, Louisiana State, 2005
37 39 69 75 45 98 26	Olerich, Dave, LB, San Francisco, 1971 Oliver, Hubert, FB, Arizona, 1986 Olsen, Eric, G/C, Notre Dame, 2014 Olson, Benji, G, Washington, 1998-2007 Onesti, Larry, LB, Northwestern, 1962-65 Orakpo, Brian, OLB, Texas, 2015-18 Orlando, Bo, S, West Virginia, 1990-94	72 54 11 31 68	Quessenberry, David, San Jose State, 2019-20 Quinn, Steve, C, Notre Dame, 1968 Ramsey, Patrick, QB, Tulane, 2009 Randall, Marcus, S, Louisiana State, 2005 Randall, Tom, G, Iowa State, 1979
37 39 69 75 45 98	Olerich, Dave, LB, San Francisco, 1971 Oliver, Hubert, FB, Arizona, 1986 Olsen, Eric, G/C, Notre Dame, 2014 Olson, Benji, G, Washington, 1998-2007 Onesti, Larry, LB, Northwestern, 1962-65 Orakpo, Brian, OLB, Texas, 2015-18	72 54 11 31	Quessenberry, David, San Jose State, 2019-20 Quinn, Steve, C, Notre Dame, 1968 Ramsey, Patrick, QB, Tulane, 2009 Randall, Marcus, S, Louisiana State, 2005
37 39 69 75 45 98 26 85	Olerich, Dave, LB, San Francisco, 1971 Oliver, Hubert, FB, Arizona, 1986 Olsen, Eric, G/C, Notre Dame, 2014 Olson, Benji, G, Washington, 1998-2007 Onesti, Larry, LB, Northwestern, 1962-65 Orakpo, Brian, OLB, Texas, 2015-18 Orlando, Bo, S, West Virginia, 1990-94 Orr, Jonathan, WR, Wisconsin, 2006	72 54 11 31 68 21	Quessenberry, David, San Jose State, 2019-20 Quinn, Steve, C, Notre Dame, 1968 Ramsey, Patrick, QB, Tulane, 2009 Randall, Marcus, S, Louisiana State, 2005 Randall, Tom, G, Iowa State, 1979 Randle, Tate, DB, Texas Tech, 1982
37 39 69 75 45 98 26 85 20/36	Olerich, Dave, LB, San Francisco, 1971 Oliver, Hubert, FB, Arizona, 1986 Olsen, Eric, G/C, Notre Dame, 2014 Olson, Benji, G, Washington, 1998-2007 Onesti, Larry, LB, Northwestern, 1962-65 Orakpo, Brian, OLB, Texas, 2015-18 Orlando, Bo, S, West Virginia, 1990-94 Orr, Jonathan, WR, Wisconsin, 2006 Orr, Kareem, CB, Chattanooga, 2019-20	72 54 11 31 68 21 12	Quessenberry, David, San Jose State, 2019-20 Quinn, Steve, C, Notre Dame, 1968 Ramsey, Patrick, QB, Tulane, 2009 Randall, Marcus, S, Louisiana State, 2005 Randall, Tom, G, Iowa State, 1979 Randle, Tate, DB, Texas Tech, 1982 Ransom, Brian, QB, Tennessee State, 1983-84
37 39 69 75 45 98 26 85 20/36 44	Olerich, Dave, LB, San Francisco, 1971 Oliver, Hubert, FB, Arizona, 1986 Olsen, Eric, G/C, Notre Dame, 2014 Olson, Benji, G, Washington, 1998-2007 Onesti, Larry, LB, Northwestern, 1962-65 Orakpo, Brian, OLB, Texas, 2015-18 Orlando, Bo, S, West Virginia, 1990-94 Orr, Jonathan, WR, Wisconsin, 2006 Orr, Kareem, CB, Chattanooga, 2019-20 Orzech, Matt, LS, Azusa Pacific, 2020	72 54 11 31 68 21 12 57	Quessenberry, David, San Jose State, 2019-20 Quinn, Steve, C, Notre Dame, 1968 Ramsey, Patrick, QB, Tulane, 2009 Randall, Marcus, S, Louisiana State, 2005 Randall, Tom, G, Iowa State, 1979 Randle, Tate, DB, Texas Tech, 1982 Ransom, Brian, QB, Tennessee State, 1983-84 Ray, Wyatt, OLB, Boston College, 2020
37 39 69 75 45 98 26 85 20/36 44 67	Olerich, Dave, LB, San Francisco, 1971 Oliver, Hubert, FB, Arizona, 1986 Olsen, Eric, G/C, Notre Dame, 2014 Olson, Benji, G, Washington, 1998-2007 Onesti, Larry, LB, Northwestern, 1962-65 Orakpo, Brian, OLB, Texas, 2015-18 Orlando, Bo, S, West Virginia, 1990-94 Orr, Jonathan, WR, Wisconsin, 2006 Orr, Kareem, CB, Chattanooga, 2019-20 Orzech, Matt, LS, Azusa Pacific, 2020 Otto, Bob, DE, Idaho State*, 1987	72 54 11 31 68 21 12 57	Quessenberry, David, San Jose State, 2019-20 Quinn, Steve, C, Notre Dame, 1968 Ramsey, Patrick, QB, Tulane, 2009 Randall, Marcus, S, Louisiana State, 2005 Randall, Tom, G, Iowa State, 1979 Randle, Tate, DB, Texas Tech, 1982 Ransom, Brian, QB, Tennessee State, 1983-84 Ray, Wyatt, OLB, Boston College, 2020 Raymond, Kalif, WR, Holy Cross, 2019-20
37 39 69 75 45 98 26 85 20/36 44	Olerich, Dave, LB, San Francisco, 1971 Oliver, Hubert, FB, Arizona, 1986 Olsen, Eric, G/C, Notre Dame, 2014 Olson, Benji, G, Washington, 1998-2007 Onesti, Larry, LB, Northwestern, 1962-65 Orakpo, Brian, OLB, Texas, 2015-18 Orlando, Bo, S, West Virginia, 1990-94 Orr, Jonathan, WR, Wisconsin, 2006 Orr, Kareem, CB, Chattanooga, 2019-20 Orzech, Matt, LS, Azusa Pacific, 2020	72 54 11 31 68 21 12 57	Quessenberry, David, San Jose State, 2019-20 Quinn, Steve, C, Notre Dame, 1968 Ramsey, Patrick, QB, Tulane, 2009 Randall, Marcus, S, Louisiana State, 2005 Randall, Tom, G, Iowa State, 1979 Randle, Tate, DB, Texas Tech, 1982 Ransom, Brian, QB, Tennessee State, 1983-84 Ray, Wyatt, OLB, Boston College, 2020
37 39 69 75 45 98 26 85 20/36 44 67 66	Olerich, Dave, LB, San Francisco, 1971 Oliver, Hubert, FB, Arizona, 1986 Olsen, Eric, G/C, Notre Dame, 2014 Olson, Benji, G, Washington, 1998-2007 Onesti, Larry, LB, Northwestern, 1962-65 Orakpo, Brian, OLB, Texas, 2015-18 Orlando, Bo, S, West Virginia, 1990-94 Orr, Jonathan, WR, Wisconsin, 2006 Orr, Kareem, CB, Chattanooga, 2019-20 Orzech, Matt, LS, Azusa Pacific, 2020 Otto, Bob, DE, Idaho State*, 1987 Otto, Mike, T, Purdue, 2007-13	72 54 11 31 68 21 12 57 14 8	Quessenberry, David, San Jose State, 2019-20 Quinn, Steve, C, Notre Dame, 1968 Ramsey, Patrick, QB, Tulane, 2009 Randall, Marcus, S, Louisiana State, 2005 Randall, Tom, G, Iowa State, 1979 Randle, Tate, DB, Texas Tech, 1982 Ransom, Brian, QB, Tennessee State, 1983-84 Ray, Wyatt, OLB, Boston College, 2020 Raymond, Kalif, WR, Holy Cross, 2019-20 Reaves, John, QB, Florida, 1981
37 39 69 75 45 98 26 85 20/36 44 67 66 40	Olerich, Dave, LB, San Francisco, 1971 Oliver, Hubert, FB, Arizona, 1986 Olsen, Eric, G/C, Notre Dame, 2014 Olson, Benji, G, Washington, 1998-2007 Onesti, Larry, LB, Northwestern, 1962-65 Orakpo, Brian, OLB, Texas, 2015-18 Orlando, Bo, S, West Virginia, 1990-94 Orr, Jonathan, WR, Wisconsin, 2006 Orr, Kareem, CB, Chattanooga, 2019-20 Orzech, Matt, LS, Azusa Pacific, 2020 Otto, Bob, DE, Idaho State*, 1987 Otto, Mike, T, Purdue, 2007-13 Ours, Wes, FB, West Virginia, 2001	72 54 11 31 68 21 12 57 14 8	Quessenberry, David, San Jose State, 2019-20 Quinn, Steve, C, Notre Dame, 1968 Ramsey, Patrick, QB, Tulane, 2009 Randall, Marcus, S, Louisiana State, 2005 Randall, Tom, G, Iowa State, 1979 Randle, Tate, DB, Texas Tech, 1982 Ransom, Brian, QB, Tennessee State, 1983-84 Ray, Wyatt, OLB, Boston College, 2020 Raymond, Kalif, WR, Holy Cross, 2019-20 Reaves, John, QB, Florida, 1981 Reed, Alvin, TE, Prairie View, 1967-72
37 39 69 75 45 98 26 85 20/36 44 67 66 40 47	Olerich, Dave, LB, San Francisco, 1971 Oliver, Hubert, FB, Arizona, 1986 Olsen, Eric, G/C, Notre Dame, 2014 Olson, Benji, G, Washington, 1998-2007 Onesti, Larry, LB, Northwestern, 1962-65 Orakpo, Brian, OLB, Texas, 2015-18 Orlando, Bo, S, West Virginia, 1990-94 Orr, Jonathan, WR, Wisconsin, 2006 Orr, Kareem, CB, Chattanooga, 2019-20 Orzech, Matt, LS, Azusa Pacific, 2020 Otto, Bob, DE, Idaho State*, 1987 Otto, Mike, T, Purdue, 2007-13 Ours, Wes, FB, West Virginia, 2001 Overton, Matt, LS, Western Washington, 2020	72 54 11 31 68 21 12 57 14 8 89 42	Quessenberry, David, San Jose State, 2019-20 Quinn, Steve, C, Notre Dame, 1968 Ramsey, Patrick, QB, Tulane, 2009 Randall, Marcus, S, Louisiana State, 2005 Randall, Tom, G, Iowa State, 1979 Randle, Tate, DB, Texas Tech, 1982 Ransom, Brian, QB, Tennessee State, 1983-84 Ray, Wyatt, OLB, Boston College, 2020 Raymond, Kalif, WR, Holy Cross, 2019-20 Reaves, John, QB, Florida, 1981 Reed, Alvin, TE, Prairie View, 1967-72 Reed, Brooks, OLB, Arizona, 2020
37 39 69 75 45 98 26 85 20/36 44 67 66 40	Olerich, Dave, LB, San Francisco, 1971 Oliver, Hubert, FB, Arizona, 1986 Olsen, Eric, G/C, Notre Dame, 2014 Olson, Benji, G, Washington, 1998-2007 Onesti, Larry, LB, Northwestern, 1962-65 Orakpo, Brian, OLB, Texas, 2015-18 Orlando, Bo, S, West Virginia, 1990-94 Orr, Jonathan, WR, Wisconsin, 2006 Orr, Kareem, CB, Chattanooga, 2019-20 Orzech, Matt, LS, Azusa Pacific, 2020 Otto, Bob, DE, Idaho State*, 1987 Otto, Mike, T, Purdue, 2007-13 Ours, Wes, FB, West Virginia, 2001	72 54 11 31 68 21 12 57 14 8 89 42 66	Quessenberry, David, San Jose State, 2019-20 Quinn, Steve, C, Notre Dame, 1968 Ramsey, Patrick, QB, Tulane, 2009 Randall, Marcus, S, Louisiana State, 2005 Randall, Tom, G, Iowa State, 1979 Randle, Tate, DB, Texas Tech, 1982 Ransom, Brian, QB, Tennessee State, 1983-84 Ray, Wyatt, OLB, Boston College, 2020 Raymond, Kalif, WR, Holy Cross, 2019-20 Reaves, John, QB, Florida, 1981 Reed, Alvin, TE, Prairie View, 1967-72 Reed, Brooks, OLB, Arizona, 2020 Reed, Leo, G, Colorado State, 1961
37 39 69 75 45 98 26 85 20/36 44 67 66 40 47	Olerich, Dave, LB, San Francisco, 1971 Oliver, Hubert, FB, Arizona, 1986 Olsen, Eric, G/C, Notre Dame, 2014 Olson, Benji, G, Washington, 1998-2007 Onesti, Larry, LB, Northwestern, 1962-65 Orakpo, Brian, OLB, Texas, 2015-18 Orlando, Bo, S, West Virginia, 1990-94 Orr, Jonathan, WR, Wisconsin, 2006 Orr, Kareem, CB, Chattanooga, 2019-20 Orzech, Matt, LS, Azusa Pacific, 2020 Otto, Bob, DE, Idaho State*, 1987 Otto, Mike, T, Purdue, 2007-13 Ours, Wes, FB, West Virginia, 2001 Overton, Matt, LS, Western Washington, 2020	72 54 11 31 68 21 12 57 14 8 89 42	Quessenberry, David, San Jose State, 2019-20 Quinn, Steve, C, Notre Dame, 1968 Ramsey, Patrick, QB, Tulane, 2009 Randall, Marcus, S, Louisiana State, 2005 Randall, Tom, G, Iowa State, 1979 Randle, Tate, DB, Texas Tech, 1982 Ransom, Brian, QB, Tennessee State, 1983-84 Ray, Wyatt, OLB, Boston College, 2020 Raymond, Kalif, WR, Holy Cross, 2019-20 Reaves, John, QB, Florida, 1981 Reed, Alvin, TE, Prairie View, 1967-72 Reed, Brooks, OLB, Arizona, 2020
37 39 69 75 45 98 26 85 20/36 44 67 66 40 47	Olerich, Dave, LB, San Francisco, 1971 Oliver, Hubert, FB, Arizona, 1986 Olsen, Eric, G/C, Notre Dame, 2014 Olson, Benji, G, Washington, 1998-2007 Onesti, Larry, LB, Northwestern, 1962-65 Orakpo, Brian, OLB, Texas, 2015-18 Orlando, Bo, S, West Virginia, 1990-94 Orr, Jonathan, WR, Wisconsin, 2006 Orr, Kareem, CB, Chattanooga, 2019-20 Orzech, Matt, LS, Azusa Pacific, 2020 Otto, Bob, DE, Idaho State*, 1987 Otto, Mike, T, Purdue, 2007-13 Ours, Wes, FB, West Virginia, 2001 Overton, Matt, LS, Western Washington, 2020 Owens, Joe, DE, Alcorn State, 1976	72 54 11 31 68 21 12 57 14 8 89 42 66	Quessenberry, David, San Jose State, 2019-20 Quinn, Steve, C, Notre Dame, 1968 Ramsey, Patrick, QB, Tulane, 2009 Randall, Marcus, S, Louisiana State, 2005 Randall, Tom, G, Iowa State, 1979 Randle, Tate, DB, Texas Tech, 1982 Ransom, Brian, QB, Tennessee State, 1983-84 Ray, Wyatt, OLB, Boston College, 2020 Raymond, Kalif, WR, Holy Cross, 2019-20 Reaves, John, QB, Florida, 1981 Reed, Alvin, TE, Prairie View, 1967-72 Reed, Brooks, OLB, Arizona, 2020 Reed, Leo, G, Colorado State, 1961
37 39 69 75 45 98 26 85 20/36 44 67 66 40 47 71	Olerich, Dave, LB, San Francisco, 1971 Oliver, Hubert, FB, Arizona, 1986 Olsen, Eric, G/C, Notre Dame, 2014 Olson, Benji, G, Washington, 1998-2007 Onesti, Larry, LB, Northwestern, 1962-65 Orakpo, Brian, OLB, Texas, 2015-18 Orlando, Bo, S, West Virginia, 1990-94 Orr, Jonathan, WR, Wisconsin, 2006 Orr, Kareem, CB, Chattanooga, 2019-20 Orzech, Matt, LS, Azusa Pacific, 2020 Otto, Bob, DE, Idaho State*, 1987 Otto, Mike, T, Purdue, 2007-13 Ours, Wes, FB, West Virginia, 2001 Overton, Matt, LS, Western Washington, 2020 Owens, Joe, DE, Alcorn State, 1976	72 54 11 31 68 21 12 57 14 8 89 42 66 37/24	Quessenberry, David, San Jose State, 2019-20 Quinn, Steve, C, Notre Dame, 1968 Ramsey, Patrick, QB, Tulane, 2009 Randall, Marcus, S, Louisiana State, 2005 Randall, Tom, G, Iowa State, 1979 Randle, Tate, DB, Texas Tech, 1982 Ransom, Brian, QB, Tennessee State, 1983-84 Ray, Wyatt, OLB, Boston College, 2020 Raymond, Kalif, WR, Holy Cross, 2019-20 Reaves, John, QB, Florida, 1981 Reed, Alvin, TE, Prairie View, 1967-72 Reed, Brooks, OLB, Arizona, 2020 Reed, Leo, G, Colorado State, 1961 Reed, Kalan, CB, Southern Mississippi, 2016-17 Regner, Tom, G, Notre Dame, 1967-72
37 39 69 75 45 98 26 85 20/36 44 67 66 40 47 71	Olerich, Dave, LB, San Francisco, 1971 Oliver, Hubert, FB, Arizona, 1986 Olsen, Eric, G/C, Notre Dame, 2014 Olson, Benji, G, Washington, 1998-2007 Onesti, Larry, LB, Northwestern, 1962-65 Orakpo, Brian, OLB, Texas, 2015-18 Orlando, Bo, S, West Virginia, 1990-94 Orr, Jonathan, WR, Wisconsin, 2006 Orr, Kareem, CB, Chattanooga, 2019-20 Orzech, Matt, LS, Azusa Pacific, 2020 Otto, Bob, DE, Idaho State*, 1987 Otto, Mike, T, Purdue, 2007-13 Ours, Wes, FB, West Virginia, 2001 Overton, Matt, LS, Western Washington, 2020 Owens, Joe, DE, Alcorn State, 1976 Page, Craig, C, Georgia Tech, 1999	72 54 11 31 68 21 12 57 14 8 89 42 66 37/24 60 67	Quessenberry, David, San Jose State, 2019-20 Quinn, Steve, C, Notre Dame, 1968 Ramsey, Patrick, QB, Tulane, 2009 Randall, Marcus, S, Louisiana State, 2005 Randall, Tom, G, Iowa State, 1979 Randle, Tate, DB, Texas Tech, 1982 Ransom, Brian, QB, Tennessee State, 1983-84 Ray, Wyatt, OLB, Boston College, 2020 Raymond, Kalif, WR, Holy Cross, 2019-20 Reaves, John, QB, Florida, 1981 Reed, Alvin, TE, Prairie View, 1967-72 Reed, Brooks, OLB, Arizona, 2020 Reed, Leo, G, Colorado State, 1961 Reed, Kalan, CB, Southern Mississippi, 2016-17 Regner, Tom, G, Notre Dame, 1967-72 Reid, Jim, T/G, Virginia, 1994-95
37 39 69 75 45 98 26 85 20/36 44 67 66 40 47 71	Olerich, Dave, LB, San Francisco, 1971 Oliver, Hubert, FB, Arizona, 1986 Olsen, Eric, G/C, Notre Dame, 2014 Olson, Benji, G, Washington, 1998-2007 Onesti, Larry, LB, Northwestern, 1962-65 Orakpo, Brian, OLB, Texas, 2015-18 Orlando, Bo, S, West Virginia, 1990-94 Orr, Jonathan, WR, Wisconsin, 2006 Orr, Kareem, CB, Chattanooga, 2019-20 Orzech, Matt, LS, Azusa Pacific, 2020 Otto, Bob, DE, Idaho State*, 1987 Otto, Mike, T, Purdue, 2007-13 Ours, Wes, FB, West Virginia, 2001 Overton, Matt, LS, Western Washington, 2020 Owens, Joe, DE, Alcorn State, 1976 Page, Craig, C, Georgia Tech, 1999 Palmer, Jordan, QB, Texas-El Paso, 2014	72 54 11 31 68 21 12 57 14 8 89 42 66 37/24 60 67 64	Quessenberry, David, San Jose State, 2019-20 Quinn, Steve, C, Notre Dame, 1968 Ramsey, Patrick, QB, Tulane, 2009 Randall, Marcus, S, Louisiana State, 2005 Randall, Tom, G, Iowa State, 1979 Randle, Tate, DB, Texas Tech, 1982 Ransom, Brian, QB, Tennessee State, 1983-84 Ray, Wyatt, OLB, Boston College, 2020 Raymond, Kalif, WR, Holy Cross, 2019-20 Reaves, John, QB, Florida, 1981 Reed, Alvin, TE, Prairie View, 1967-72 Reed, Brooks, OLB, Arizona, 2020 Reed, Leo, G, Colorado State, 1961 Reed, Kalan, CB, Southern Mississippi, 2016-17 Regner, Tom, G, Notre Dame, 1967-72 Reid, Jim, T/G, Virginia, 1994-95 Reihner, George, G, Penn State, 1977-80, '82
37 39 69 75 45 98 26 85 20/36 44 67 66 40 47 71	Olerich, Dave, LB, San Francisco, 1971 Oliver, Hubert, FB, Arizona, 1986 Olsen, Eric, G/C, Notre Dame, 2014 Olson, Benji, G, Washington, 1998-2007 Onesti, Larry, LB, Northwestern, 1962-65 Orakpo, Brian, OLB, Texas, 2015-18 Orlando, Bo, S, West Virginia, 1990-94 Orr, Jonathan, WR, Wisconsin, 2006 Orr, Kareem, CB, Chattanooga, 2019-20 Orzech, Matt, LS, Azusa Pacific, 2020 Otto, Bob, DE, Idaho State*, 1987 Otto, Mike, T, Purdue, 2007-13 Ours, Wes, FB, West Virginia, 2001 Overton, Matt, LS, Western Washington, 2020 Owens, Joe, DE, Alcorn State, 1976 Page, Craig, C, Georgia Tech, 1999 Palmer, Jordan, QB, Texas-El Paso, 2014	72 54 11 31 68 21 12 57 14 8 89 42 66 37/24 60 67 64 37	Quessenberry, David, San Jose State, 2019-20 Quinn, Steve, C, Notre Dame, 1968 Ramsey, Patrick, QB, Tulane, 2009 Randall, Marcus, S, Louisiana State, 2005 Randall, Tom, G, Iowa State, 1979 Randle, Tate, DB, Texas Tech, 1982 Ransom, Brian, QB, Tennessee State, 1983-84 Ray, Wyatt, OLB, Boston College, 2020 Raymond, Kalif, WR, Holy Cross, 2019-20 Reaves, John, QB, Florida, 1981 Reed, Alvin, TE, Prairie View, 1967-72 Reed, Brooks, OLB, Arizona, 2020 Reed, Leo, G, Colorado State, 1961 Reed, Kalan, CB, Southern Mississippi, 2016-17 Regner, Tom, G, Notre Dame, 1967-72 Reid, Jim, T/G, Virginia, 1994-95 Reihner, George, G, Penn State, 1977-80, '82 Reinfeldt, Mike, S, Wisconsin-Milwaukee, 1976-83
37 39 69 75 45 98 26 85 20/36 44 67 66 40 47 71	Olerich, Dave, LB, San Francisco, 1971 Oliver, Hubert, FB, Arizona, 1986 Olsen, Eric, G/C, Notre Dame, 2014 Olson, Benji, G, Washington, 1998-2007 Onesti, Larry, LB, Northwestern, 1962-65 Orakpo, Brian, OLB, Texas, 2015-18 Orlando, Bo, S, West Virginia, 1990-94 Orr, Jonathan, WR, Wisconsin, 2006 Orr, Kareem, CB, Chattanooga, 2019-20 Orzech, Matt, LS, Azusa Pacific, 2020 Otto, Bob, DE, Idaho State*, 1987 Otto, Mike, T, Purdue, 2007-13 Ours, Wes, FB, West Virginia, 2001 Overton, Matt, LS, Western Washington, 2020 Owens, Joe, DE, Alcorn State, 1976 Page, Craig, C, Georgia Tech, 1999 Palmer, Jordan, QB, Texas-El Paso, 2014 Palmer, Nate, LB, Illinois State, 2016-18	72 54 11 31 68 21 12 57 14 8 89 42 66 37/24 60 67 64 37 82	Quessenberry, David, San Jose State, 2019-20 Quinn, Steve, C, Notre Dame, 1968 Ramsey, Patrick, QB, Tulane, 2009 Randall, Marcus, S, Louisiana State, 2005 Randall, Tom, G, Iowa State, 1979 Randle, Tate, DB, Texas Tech, 1982 Ransom, Brian, QB, Tennessee State, 1983-84 Ray, Wyatt, OLB, Boston College, 2020 Raymond, Kalif, WR, Holy Cross, 2019-20 Reaves, John, QB, Florida, 1981 Reed, Alvin, TE, Prairie View, 1967-72 Reed, Brooks, OLB, Arizona, 2020 Reed, Leo, G, Colorado State, 1961 Reed, Kalan, CB, Southern Mississippi, 2016-17 Regner, Tom, G, Notre Dame, 1967-72 Reid, Jim, T/G, Virginia, 1994-95 Reihner, George, G, Penn State, 1977-80, '82 Reinfeldt, Mike, S, Wisconsin-Milwaukee, 1976-83 Renfro, Mike, WR, Texas Christian, 1978-83
37 39 69 75 45 98 26 85 20/36 44 67 66 40 47 71	Olerich, Dave, LB, San Francisco, 1971 Oliver, Hubert, FB, Arizona, 1986 Olsen, Eric, G/C, Notre Dame, 2014 Olson, Benji, G, Washington, 1998-2007 Onesti, Larry, LB, Northwestern, 1962-65 Orakpo, Brian, OLB, Texas, 2015-18 Orlando, Bo, S, West Virginia, 1990-94 Orr, Jonathan, WR, Wisconsin, 2006 Orr, Kareem, CB, Chattanooga, 2019-20 Orzech, Matt, LS, Azusa Pacific, 2020 Otto, Bob, DE, Idaho State*, 1987 Otto, Mike, T, Purdue, 2007-13 Ours, Wes, FB, West Virginia, 2001 Overton, Matt, LS, Western Washington, 2020 Owens, Joe, DE, Alcorn State, 1976 Page, Craig, C, Georgia Tech, 1999 Palmer, Jordan, QB, Texas-El Paso, 2014 Palmer, Nate, LB, Illinois State, 2016-18 Pamphile, Kevin, G/T, Purdue, 2018-19	72 54 11 31 68 21 12 57 14 8 89 42 66 37/24 60 67 64 37	Quessenberry, David, San Jose State, 2019-20 Quinn, Steve, C, Notre Dame, 1968 Ramsey, Patrick, QB, Tulane, 2009 Randall, Marcus, S, Louisiana State, 2005 Randall, Tom, G, Iowa State, 1979 Randle, Tate, DB, Texas Tech, 1982 Ransom, Brian, QB, Tennessee State, 1983-84 Ray, Wyatt, OLB, Boston College, 2020 Raymond, Kalif, WR, Holy Cross, 2019-20 Reaves, John, QB, Florida, 1981 Reed, Alvin, TE, Prairie View, 1967-72 Reed, Brooks, OLB, Arizona, 2020 Reed, Leo, G, Colorado State, 1961 Reed, Kalan, CB, Southern Mississippi, 2016-17 Regner, Tom, G, Notre Dame, 1967-72 Reid, Jim, T/G, Virginia, 1994-95 Reihner, George, G, Penn State, 1977-80, '82 Reinfeldt, Mike, S, Wisconsin-Milwaukee, 1976-83
37 39 69 75 45 98 26 85 20/36 44 67 66 40 47 71	Olerich, Dave, LB, San Francisco, 1971 Oliver, Hubert, FB, Arizona, 1986 Olsen, Eric, G/C, Notre Dame, 2014 Olson, Benji, G, Washington, 1998-2007 Onesti, Larry, LB, Northwestern, 1962-65 Orakpo, Brian, OLB, Texas, 2015-18 Orlando, Bo, S, West Virginia, 1990-94 Orr, Jonathan, WR, Wisconsin, 2006 Orr, Kareem, CB, Chattanooga, 2019-20 Orzech, Matt, LS, Azusa Pacific, 2020 Otto, Bob, DE, Idaho State*, 1987 Otto, Mike, T, Purdue, 2007-13 Ours, Wes, FB, West Virginia, 2001 Overton, Matt, LS, Western Washington, 2020 Owens, Joe, DE, Alcorn State, 1976 Page, Craig, C, Georgia Tech, 1999 Palmer, Jordan, QB, Texas-El Paso, 2014 Palmer, Nate, LB, Illinois State, 2016-18 Pamphile, Kevin, G/T, Purdue, 2018-19 Parker, Willie, DT, Arkansas AM&N, 1967-70	72 54 11 31 68 21 12 57 14 8 89 42 66 37/24 60 67 64 37 82	Quessenberry, David, San Jose State, 2019-20 Quinn, Steve, C, Notre Dame, 1968 Ramsey, Patrick, QB, Tulane, 2009 Randall, Marcus, S, Louisiana State, 2005 Randall, Tom, G, Iowa State, 1979 Randle, Tate, DB, Texas Tech, 1982 Ransom, Brian, QB, Tennessee State, 1983-84 Ray, Wyatt, OLB, Boston College, 2020 Raymond, Kalif, WR, Holy Cross, 2019-20 Reaves, John, QB, Florida, 1981 Reed, Alvin, TE, Prairie View, 1967-72 Reed, Brooks, OLB, Arizona, 2020 Reed, Leo, G, Colorado State, 1961 Reed, Kalan, CB, Southern Mississippi, 2016-17 Regner, Tom, G, Notre Dame, 1967-72 Reid, Jim, T/G, Virginia, 1994-95 Reihner, George, G, Penn State, 1977-80, '82 Reinfeldt, Mike, S, Wisconsin-Milwaukee, 1976-83 Renfro, Mike, WR, Texas Christian, 1978-83 Reynaud, Darius, RB/KR/PR, West Virginia, 2012-13
37 39 69 75 45 98 26 85 20/36 44 67 66 40 47 71	Olerich, Dave, LB, San Francisco, 1971 Oliver, Hubert, FB, Arizona, 1986 Olsen, Eric, G/C, Notre Dame, 2014 Olson, Benji, G, Washington, 1998-2007 Onesti, Larry, LB, Northwestern, 1962-65 Orakpo, Brian, OLB, Texas, 2015-18 Orlando, Bo, S, West Virginia, 1990-94 Orr, Jonathan, WR, Wisconsin, 2006 Orr, Kareem, CB, Chattanooga, 2019-20 Orzech, Matt, LS, Azusa Pacific, 2020 Otto, Bob, DE, Idaho State*, 1987 Otto, Mike, T, Purdue, 2007-13 Ours, Wes, FB, West Virginia, 2001 Overton, Matt, LS, Western Washington, 2020 Owens, Joe, DE, Alcorn State, 1976 Page, Craig, C, Georgia Tech, 1999 Palmer, Jordan, QB, Texas-El Paso, 2014 Palmer, Nate, LB, Illinois State, 2016-18 Pamphile, Kevin, G/T, Purdue, 2018-19 Parker, Willie, DT, Arkansas AM&N, 1967-70 Parkey, Cody, K, Auburn, 2019	72 54 11 31 68 21 12 57 14 8 89 42 66 37/24 60 67 64 37 82 25 51	Quessenberry, David, San Jose State, 2019-20 Quinn, Steve, C, Notre Dame, 1968 Ramsey, Patrick, QB, Tulane, 2009 Randall, Marcus, S, Louisiana State, 2005 Randall, Tom, G, Iowa State, 1979 Randle, Tate, DB, Texas Tech, 1982 Ransom, Brian, QB, Tennessee State, 1983-84 Ray, Wyatt, OLB, Boston College, 2020 Raymond, Kalif, WR, Holy Cross, 2019-20 Reaves, John, QB, Florida, 1981 Reed, Alvin, TE, Prairie View, 1967-72 Reed, Brooks, OLB, Arizona, 2020 Reed, Leo, G, Colorado State, 1961 Reed, Kalan, CB, Southern Mississippi, 2016-17 Regner, Tom, G, Notre Dame, 1967-72 Reid, Jim, T/G, Virginia, 1994-95 Reihner, George, G, Penn State, 1977-80, '82 Reinfeldt, Mike, S, Wisconsin-Milwaukee, 1976-83 Renfro, Mike, WR, Texas Christian, 1978-83 Reynaud, Darius, RB/KR/PR, West Virginia, 2012-13 Reynolds, Robert, LB, Ohio State, 2004-06
37 39 69 75 45 98 26 85 20/36 44 67 66 40 47 71	Olerich, Dave, LB, San Francisco, 1971 Oliver, Hubert, FB, Arizona, 1986 Olsen, Eric, G/C, Notre Dame, 2014 Olson, Benji, G, Washington, 1998-2007 Onesti, Larry, LB, Northwestern, 1962-65 Orakpo, Brian, OLB, Texas, 2015-18 Orlando, Bo, S, West Virginia, 1990-94 Orr, Jonathan, WR, Wisconsin, 2006 Orr, Kareem, CB, Chattanooga, 2019-20 Orzech, Matt, LS, Azusa Pacific, 2020 Otto, Bob, DE, Idaho State*, 1987 Otto, Mike, T, Purdue, 2007-13 Ours, Wes, FB, West Virginia, 2001 Overton, Matt, LS, Western Washington, 2020 Owens, Joe, DE, Alcorn State, 1976 Page, Craig, C, Georgia Tech, 1999 Palmer, Jordan, QB, Texas-El Paso, 2014 Palmer, Nate, LB, Illinois State, 2016-18 Pamphile, Kevin, G/T, Purdue, 2018-19 Parker, Willie, DT, Arkansas AM&N, 1967-70	72 54 11 31 68 21 12 57 14 8 89 42 66 37/24 60 67 64 37 82 25 51 17	Quessenberry, David, San Jose State, 2019-20 Quinn, Steve, C, Notre Dame, 1968 Ramsey, Patrick, QB, Tulane, 2009 Randall, Marcus, S, Louisiana State, 2005 Randall, Tom, G, Iowa State, 1979 Randle, Tate, DB, Texas Tech, 1982 Ransom, Brian, QB, Tennessee State, 1983-84 Ray, Wyatt, OLB, Boston College, 2020 Raymond, Kalif, WR, Holy Cross, 2019-20 Reaves, John, QB, Florida, 1981 Reed, Alvin, TE, Prairie View, 1967-72 Reed, Brooks, OLB, Arizona, 2020 Reed, Leo, G, Colorado State, 1961 Reed, Kalan, CB, Southern Mississippi, 2016-17 Regner, Tom, G, Notre Dame, 1967-72 Reid, Jim, T/G, Virginia, 1994-95 Reihner, George, G, Penn State, 1977-80, '82 Reinfeldt, Mike, S, Wisconsin-Milwaukee, 1976-83 Renfro, Mike, WR, Texas Christian, 1978-83 Reynaud, Darius, RB/KR/PR, West Virginia, 2012-13 Reynolds, Robert, LB, Ohio State, 2004-06 Rhome, Jerry, QB, Tulsa, 1970
37 39 69 75 45 98 26 85 20/36 44 67 66 40 47 71	Olerich, Dave, LB, San Francisco, 1971 Oliver, Hubert, FB, Arizona, 1986 Olsen, Eric, G/C, Notre Dame, 2014 Olson, Benji, G, Washington, 1998-2007 Onesti, Larry, LB, Northwestern, 1962-65 Orakpo, Brian, OLB, Texas, 2015-18 Orlando, Bo, S, West Virginia, 1990-94 Orr, Jonathan, WR, Wisconsin, 2006 Orr, Kareem, CB, Chattanooga, 2019-20 Orzech, Matt, LS, Azusa Pacific, 2020 Otto, Bob, DE, Idaho State*, 1987 Otto, Mike, T, Purdue, 2007-13 Ours, Wes, FB, West Virginia, 2001 Overton, Matt, LS, Western Washington, 2020 Owens, Joe, DE, Alcorn State, 1976 Page, Craig, C, Georgia Tech, 1999 Palmer, Jordan, QB, Texas-El Paso, 2014 Palmer, Nate, LB, Illinois State, 2016-18 Pamphile, Kevin, G/T, Purdue, 2018-19 Parker, Willie, DT, Arkansas AM&N, 1967-70 Parkey, Cody, K, Auburn, 2019	72 54 11 31 68 21 12 57 14 8 89 42 66 37/24 60 67 64 37 82 25 51 17 80	Quessenberry, David, San Jose State, 2019-20 Quinn, Steve, C, Notre Dame, 1968 Ramsey, Patrick, QB, Tulane, 2009 Randall, Marcus, S, Louisiana State, 2005 Randall, Tom, G, Iowa State, 1979 Randle, Tate, DB, Texas Tech, 1982 Ransom, Brian, QB, Tennessee State, 1983-84 Ray, Wyatt, OLB, Boston College, 2020 Raymond, Kalif, WR, Holy Cross, 2019-20 Reaves, John, QB, Florida, 1981 Reed, Alvin, TE, Prairie View, 1967-72 Reed, Brooks, OLB, Arizona, 2020 Reed, Leo, G, Colorado State, 1961 Reed, Kalan, CB, Southern Mississippi, 2016-17 Regner, Tom, G, Notre Dame, 1967-72 Reid, Jim, T/G, Virginia, 1994-95 Reihner, George, G, Penn State, 1977-80, '82 Reinfeldt, Mike, S, Wisconsin-Milwaukee, 1976-83 Reynaud, Darius, RB/KR/PR, West Virginia, 2012-13 Reynolds, Robert, LB, Ohio State, 2004-06 Rhome, Jerry, QB, Tulsa, 1970 Rice, Andy, DT, Texas Southern, 1967
37 39 69 75 45 98 26 85 20/36 44 67 66 40 47 71 62 5 50 66 74 3 20 83	Olerich, Dave, LB, San Francisco, 1971 Oliver, Hubert, FB, Arizona, 1986 Olsen, Eric, G/C, Notre Dame, 2014 Olson, Benji, G, Washington, 1998-2007 Onesti, Larry, LB, Northwestern, 1962-65 Orakpo, Brian, OLB, Texas, 2015-18 Orlando, Bo, S, West Virginia, 1990-94 Orr, Jonathan, WR, Wisconsin, 2006 Orr, Kareem, CB, Chattanooga, 2019-20 Orzech, Matt, LS, Azusa Pacific, 2020 Otto, Bob, DE, Idaho State*, 1987 Otto, Mike, T, Purdue, 2007-13 Ours, Wes, FB, West Virginia, 2001 Overton, Matt, LS, Western Washington, 2020 Owens, Joe, DE, Alcorn State, 1976 Page, Craig, C, Georgia Tech, 1999 Palmer, Jordan, QB, Texas-El Paso, 2014 Palmer, Nate, LB, Illinois State, 2016-18 Pamphile, Kevin, G/T, Purdue, 2018-19 Parker, Willie, DT, Arkansas AM&N, 1967-70 Parkey, Cody, K, Auburn, 2019 Parks, Billy, WR, Cal State-Long Beach, 1973-75 Parks, Dave, WR, Texas Tech, 1973	72 54 11 31 68 21 12 57 14 8 89 42 66 37/24 60 67 64 37 82 25 51 17 80 85	Quessenberry, David, San Jose State, 2019-20 Quinn, Steve, C, Notre Dame, 1968 Ramsey, Patrick, QB, Tulane, 2009 Randall, Marcus, S, Louisiana State, 2005 Randall, Tom, G, Iowa State, 1979 Randle, Tate, DB, Texas Tech, 1982 Ransom, Brian, QB, Tennessee State, 1983-84 Ray, Wyatt, OLB, Boston College, 2020 Raymond, Kalif, WR, Holy Cross, 2019-20 Reaves, John, QB, Florida, 1981 Reed, Alvin, TE, Prairie View, 1967-72 Reed, Brooks, OLB, Arizona, 2020 Reed, Leo, G, Colorado State, 1961 Reed, Kalan, CB, Southern Mississippi, 2016-17 Regner, Tom, G, Notre Dame, 1967-72 Reid, Jim, T/G, Virginia, 1994-95 Reihner, George, G, Penn State, 1977-80, '82 Reinfeldt, Mike, S, Wisconsin-Milwaukee, 1976-83 Reynaud, Darius, RB/KR/PR, West Virginia, 2012-13 Reynolds, Robert, LB, Ohio State, 2004-06 Rhome, Jerry, QB, Tulsa, 1970 Rice, Andy, DT, Texas Southern, 1967 Rice, Floyd, LB, Alcorn A&M, 1971-73
37 39 69 75 45 98 26 85 20/36 44 67 66 40 47 71 62 5 50 66 74 3 20 83 89	Olerich, Dave, LB, San Francisco, 1971 Oliver, Hubert, FB, Arizona, 1986 Olsen, Eric, G/C, Notre Dame, 2014 Olson, Benji, G, Washington, 1998-2007 Onesti, Larry, LB, Northwestern, 1962-65 Orakpo, Brian, OLB, Texas, 2015-18 Orlando, Bo, S, West Virginia, 1990-94 Orr, Jonathan, WR, Wisconsin, 2006 Orr, Kareem, CB, Chattanooga, 2019-20 Orzech, Matt, LS, Azusa Pacific, 2020 Otto, Bob, DE, Idaho State*, 1987 Otto, Mike, T, Purdue, 2007-13 Ours, Wes, FB, West Virginia, 2001 Overton, Matt, LS, Western Washington, 2020 Owens, Joe, DE, Alcorn State, 1976 Page, Craig, C, Georgia Tech, 1999 Palmer, Jordan, QB, Texas-El Paso, 2014 Palmer, Nate, LB, Illinois State, 2016-18 Pamphile, Kevin, G/T, Purdue, 2018-19 Parker, Willie, DT, Arkansas AM&N, 1967-70 Parkey, Cody, K, Auburn, 2019 Parks, Billy, WR, Cal State-Long Beach, 1973-75 Parks, Dave, WR, Texas Tech, 1973 Parks, Jeff, TE, Auburn, 1986-87	72 54 11 31 68 21 12 57 14 8 89 42 66 37/24 60 67 64 37 82 25 51 17 80	Quessenberry, David, San Jose State, 2019-20 Quinn, Steve, C, Notre Dame, 1968 Ramsey, Patrick, QB, Tulane, 2009 Randall, Marcus, S, Louisiana State, 2005 Randall, Tom, G, Iowa State, 1979 Randle, Tate, DB, Texas Tech, 1982 Ransom, Brian, QB, Tennessee State, 1983-84 Ray, Wyatt, OLB, Boston College, 2020 Raymond, Kalif, WR, Holy Cross, 2019-20 Reaves, John, QB, Florida, 1981 Reed, Alvin, TE, Prairie View, 1967-72 Reed, Brooks, OLB, Arizona, 2020 Reed, Leo, G, Colorado State, 1961 Reed, Kalan, CB, Southern Mississippi, 2016-17 Regner, Tom, G, Notre Dame, 1967-72 Reid, Jim, T/G, Virginia, 1994-95 Reihner, George, G, Penn State, 1977-80, '82 Reinfeldt, Mike, S, Wisconsin-Milwaukee, 1976-83 Reynaud, Darius, RB/KR/PR, West Virginia, 2012-13 Reynolds, Robert, LB, Ohio State, 2004-06 Rhome, Jerry, QB, Tulsa, 1970 Rice, Andy, DT, Texas Southern, 1967
37 39 69 75 45 98 26 85 20/36 44 67 66 40 47 71 62 5 50 66 74 3 20 83 89 30	Olerich, Dave, LB, San Francisco, 1971 Oliver, Hubert, FB, Arizona, 1986 Olsen, Eric, G/C, Notre Dame, 2014 Olson, Benji, G, Washington, 1998-2007 Onesti, Larry, LB, Northwestern, 1962-65 Orakpo, Brian, OLB, Texas, 2015-18 Orlando, Bo, S, West Virginia, 1990-94 Orr, Jonathan, WR, Wisconsin, 2006 Orr, Kareem, CB, Chattanooga, 2019-20 Orzech, Matt, LS, Azusa Pacific, 2020 Otto, Bob, DE, Idaho State*, 1987 Otto, Mike, T, Purdue, 2007-13 Ours, Wes, FB, West Virginia, 2001 Overton, Matt, LS, Western Washington, 2020 Owens, Joe, DE, Alcorn State, 1976 Page, Craig, C, Georgia Tech, 1999 Palmer, Jordan, QB, Texas-El Paso, 2014 Palmer, Nate, LB, Illinois State, 2016-18 Pamphile, Kevin, G/T, Purdue, 2018-19 Parker, Willie, DT, Arkansas AM&N, 1967-70 Parkey, Cody, K, Auburn, 2019 Parks, Billy, WR, Cal State-Long Beach, 1973-75 Parks, Dave, WR, Texas Tech, 1973 Parks, Jeff, TE, Auburn, 1986-87 Parrish, Bernie, CB, Florida, 1966	72 54 11 31 68 21 12 57 14 8 89 42 66 37/24 60 67 64 37 82 25 51 17 80 85	Quessenberry, David, San Jose State, 2019-20 Quinn, Steve, C, Notre Dame, 1968 Ramsey, Patrick, QB, Tulane, 2009 Randall, Marcus, S, Louisiana State, 2005 Randall, Tom, G, Iowa State, 1979 Randle, Tate, DB, Texas Tech, 1982 Ransom, Brian, QB, Tennessee State, 1983-84 Ray, Wyatt, OLB, Boston College, 2020 Raymond, Kalif, WR, Holy Cross, 2019-20 Reaves, John, QB, Florida, 1981 Reed, Alvin, TE, Prairie View, 1967-72 Reed, Brooks, OLB, Arizona, 2020 Reed, Leo, G, Colorado State, 1961 Reed, Kalan, CB, Southern Mississippi, 2016-17 Regner, Tom, G, Notre Dame, 1967-72 Reid, Jim, T/G, Virginia, 1994-95 Reihner, George, G, Penn State, 1977-80, '82 Reinfeldt, Mike, S, Wisconsin-Milwaukee, 1976-83 Reynaud, Darius, RB/KR/PR, West Virginia, 2012-13 Reynolds, Robert, LB, Ohio State, 2004-06 Rhome, Jerry, QB, Tulsa, 1970 Rice, Andy, DT, Texas Southern, 1967 Rice, Floyd, LB, Alcorn A&M, 1971-73
37 39 69 75 45 98 26 85 20/36 44 67 66 40 47 71 62 5 50 66 74 3 20 83 89 30 18	Olerich, Dave, LB, San Francisco, 1971 Oliver, Hubert, FB, Arizona, 1986 Olsen, Eric, G/C, Notre Dame, 2014 Olson, Benji, G, Washington, 1998-2007 Onesti, Larry, LB, Northwestern, 1962-65 Orakpo, Brian, OLB, Texas, 2015-18 Orlando, Bo, S, West Virginia, 1990-94 Orr, Jonathan, WR, Wisconsin, 2006 Orr, Kareem, CB, Chattanooga, 2019-20 Orzech, Matt, LS, Azusa Pacific, 2020 Otto, Bob, DE, Idaho State*, 1987 Otto, Mike, T, Purdue, 2007-13 Ours, Wes, FB, West Virginia, 2001 Overton, Matt, LS, Western Washington, 2020 Owens, Joe, DE, Alcorn State, 1976 Page, Craig, C, Georgia Tech, 1999 Palmer, Jordan, QB, Texas-El Paso, 2014 Palmer, Nate, LB, Illinois State, 2016-18 Pamphile, Kevin, G/T, Purdue, 2018-19 Parker, Willie, DT, Arkansas AM&N, 1967-70 Parkey, Cody, K, Auburn, 2019 Parks, Billy, WR, Cal State-Long Beach, 1973-75 Parks, Dave, WR, Texas Tech, 1973 Parks, Jeff, TE, Auburn, 1986-87 Parrish, Bernie, CB, Florida, 1966 Parsley, Cliff, P, Oklahoma State, 1977-82	72 54 11 31 68 21 12 57 14 8 89 42 66 37/24 60 67 64 37 82 25 51 17 80 85 72 7	Quessenberry, David, San Jose State, 2019-20 Quinn, Steve, C, Notre Dame, 1968 Ramsey, Patrick, QB, Tulane, 2009 Randall, Marcus, S, Louisiana State, 2005 Randall, Tom, G, Iowa State, 1979 Randle, Tate, DB, Texas Tech, 1982 Ransom, Brian, QB, Tennessee State, 1983-84 Ray, Wyatt, OLB, Boston College, 2020 Raymond, Kalif, WR, Holy Cross, 2019-20 Reaves, John, QB, Florida, 1981 Reed, Alvin, TE, Prairie View, 1967-72 Reed, Brooks, OLB, Arizona, 2020 Reed, Leo, G, Colorado State, 1961 Reed, Kalan, CB, Southern Mississippi, 2016-17 Regner, Tom, G, Notre Dame, 1967-72 Reid, Jim, T/G, Virginia, 1994-95 Reihner, George, G, Penn State, 1977-80, '82 Reinfeldt, Mike, S, Wisconsin-Milwaukee, 1976-83 Renfro, Mike, WR, Texas Christian, 1978-83 Reynaud, Darius, RB/KR/PR, West Virginia, 2012-13 Reynolds, Robert, LB, Ohio State, 2004-06 Rhome, Jerry, QB, Tulsa, 1970 Rice, Andy, DT, Texas Southern, 1967 Rice, Floyd, LB, Alcorn A&M, 1971-73 Rice, George, DT, Louisiana State, 1966-70 Richardson, Bucky, QB, Texas A&M, 1992-94
37 39 69 75 45 98 26 85 20/36 44 67 66 40 47 71 62 5 50 66 74 3 20 83 89 30 18 7	Olerich, Dave, LB, San Francisco, 1971 Oliver, Hubert, FB, Arizona, 1986 Olsen, Eric, G/C, Notre Dame, 2014 Olson, Benji, G, Washington, 1998-2007 Onesti, Larry, LB, Northwestern, 1962-65 Orakpo, Brian, OLB, Texas, 2015-18 Orlando, Bo, S, West Virginia, 1990-94 Orr, Jonathan, WR, Wisconsin, 2006 Orr, Kareem, CB, Chattanooga, 2019-20 Orzech, Matt, LS, Azusa Pacific, 2020 Otto, Bob, DE, Idaho State*, 1987 Otto, Mike, T, Purdue, 2007-13 Ours, Wes, FB, West Virginia, 2001 Overton, Matt, LS, Western Washington, 2020 Owens, Joe, DE, Alcorn State, 1976 Page, Craig, C, Georgia Tech, 1999 Palmer, Jordan, QB, Texas-El Paso, 2014 Palmer, Nate, LB, Illinois State, 2016-18 Pamphile, Kevin, G/T, Purdue, 2018-19 Parker, Willie, DT, Arkansas AM&N, 1967-70 Parkey, Cody, K, Auburn, 2019 Parks, Billy, WR, Cal State-Long Beach, 1973-75 Parks, Dave, WR, Texas Tech, 1973 Parks, Jeff, TE, Auburn, 1986-87 Parrish, Bernie, CB, Florida, 1966 Parsley, Cliff, P, Oklahoma State, 1977-82 Pastorini, Dan, QB, Santa Clara, 1971-79	72 54 11 31 68 21 12 57 14 8 89 42 66 37/24 60 67 64 37 82 25 51 17 80 85 72 7 24	Quessenberry, David, San Jose State, 2019-20 Quinn, Steve, C, Notre Dame, 1968 Ramsey, Patrick, QB, Tulane, 2009 Randall, Marcus, S, Louisiana State, 2005 Randall, Tom, G, Iowa State, 1979 Randle, Tate, DB, Texas Tech, 1982 Ransom, Brian, QB, Tennessee State, 1983-84 Ray, Wyatt, OLB, Boston College, 2020 Raymond, Kalif, WR, Holy Cross, 2019-20 Reaves, John, QB, Florida, 1981 Reed, Alvin, TE, Prairie View, 1967-72 Reed, Brooks, OLB, Arizona, 2020 Reed, Leo, G, Colorado State, 1961 Reed, Kalan, CB, Southern Mississippi, 2016-17 Regner, Tom, G, Notre Dame, 1967-72 Reid, Jim, T/G, Virginia, 1994-95 Reihner, George, G, Penn State, 1977-80, '82 Reinfeldt, Mike, S, Wisconsin-Milwaukee, 1976-83 Renfro, Mike, WR, Texas Christian, 1978-83 Reynaud, Darius, RB/KR/PR, West Virginia, 2012-13 Reynolds, Robert, LB, Ohio State, 2004-06 Rhome, Jerry, QB, Tulsa, 1970 Rice, Andy, DT, Texas Southern, 1967 Rice, Floyd, LB, Alcorn A&M, 1971-73 Rice, George, DT, Louisiana State, 1966-70 Richardson, Mike, RB, Southern Methodist, 1969-71
37 39 69 75 45 98 26 85 20/36 44 67 66 40 47 71 62 5 50 66 74 3 20 83 89 30 18	Olerich, Dave, LB, San Francisco, 1971 Oliver, Hubert, FB, Arizona, 1986 Olsen, Eric, G/C, Notre Dame, 2014 Olson, Benji, G, Washington, 1998-2007 Onesti, Larry, LB, Northwestern, 1962-65 Orakpo, Brian, OLB, Texas, 2015-18 Orlando, Bo, S, West Virginia, 1990-94 Orr, Jonathan, WR, Wisconsin, 2006 Orr, Kareem, CB, Chattanooga, 2019-20 Orzech, Matt, LS, Azusa Pacific, 2020 Otto, Bob, DE, Idaho State*, 1987 Otto, Mike, T, Purdue, 2007-13 Ours, Wes, FB, West Virginia, 2001 Overton, Matt, LS, Western Washington, 2020 Owens, Joe, DE, Alcorn State, 1976 Page, Craig, C, Georgia Tech, 1999 Palmer, Jordan, QB, Texas-El Paso, 2014 Palmer, Nate, LB, Illinois State, 2016-18 Pamphile, Kevin, G/T, Purdue, 2018-19 Parker, Willie, DT, Arkansas AM&N, 1967-70 Parkey, Cody, K, Auburn, 2019 Parks, Billy, WR, Cal State-Long Beach, 1973-75 Parks, Dave, WR, Texas Tech, 1973 Parks, Jeff, TE, Auburn, 1986-87 Parrish, Bernie, CB, Florida, 1966 Parsley, Cliff, P, Oklahoma State, 1977-82	72 54 11 31 68 21 12 57 14 8 89 42 66 37/24 60 67 64 37 82 25 51 17 80 85 72 7 24 83/81	Quessenberry, David, San Jose State, 2019-20 Quinn, Steve, C, Notre Dame, 1968 Ramsey, Patrick, QB, Tulane, 2009 Randall, Marcus, S, Louisiana State, 2005 Randall, Tom, G, Iowa State, 1979 Randle, Tate, DB, Texas Tech, 1982 Ransom, Brian, QB, Tennessee State, 1983-84 Ray, Wyatt, OLB, Boston College, 2020 Raymond, Kalif, WR, Holy Cross, 2019-20 Reaves, John, QB, Florida, 1981 Reed, Alvin, TE, Prairie View, 1967-72 Reed, Brooks, OLB, Arizona, 2020 Reed, Leo, G, Colorado State, 1961 Reed, Kalan, CB, Southern Mississippi, 2016-17 Regner, Tom, G, Notre Dame, 1967-72 Reid, Jim, T/G, Virginia, 1994-95 Reinner, George, G, Penn State, 1977-80, '82 Reinfeldt, Mike, S, Wisconsin-Milwaukee, 1976-83 Renfro, Mike, WR, Texas Christian, 1978-83 Reynaud, Darius, RB/KR/PR, West Virginia, 2012-13 Reynolds, Robert, LB, Ohio State, 2004-06 Rhome, Jerry, QB, Tulsa, 1970 Rice, Andy, DT, Texas Southern, 1967 Rice, Floyd, LB, Alcorn A&M, 1971-73 Rice, George, DT, Louisiana State, 1966-70 Richardson, Bucky, QB, Texas A&M, 1992-94 Richardson, Rico, WR, Jackson State, 2014-15
37 39 69 75 45 98 26 85 20/36 44 67 66 40 47 71 62 5 50 66 74 3 20 83 89 30 18 7	Olerich, Dave, LB, San Francisco, 1971 Oliver, Hubert, FB, Arizona, 1986 Olsen, Eric, G/C, Notre Dame, 2014 Olson, Benji, G, Washington, 1998-2007 Onesti, Larry, LB, Northwestern, 1962-65 Orakpo, Brian, OLB, Texas, 2015-18 Orlando, Bo, S, West Virginia, 1990-94 Orr, Jonathan, WR, Wisconsin, 2006 Orr, Kareem, CB, Chattanooga, 2019-20 Orzech, Matt, LS, Azusa Pacific, 2020 Otto, Bob, DE, Idaho State*, 1987 Otto, Mike, T, Purdue, 2007-13 Ours, Wes, FB, West Virginia, 2001 Overton, Matt, LS, Western Washington, 2020 Owens, Joe, DE, Alcorn State, 1976 Page, Craig, C, Georgia Tech, 1999 Palmer, Jordan, QB, Texas-El Paso, 2014 Palmer, Nate, LB, Illinois State, 2016-18 Pamphile, Kevin, G/T, Purdue, 2018-19 Parker, Willie, DT, Arkansas AM&N, 1967-70 Parkey, Cody, K, Auburn, 2019 Parks, Billy, WR, Cal State-Long Beach, 1973-75 Parks, Dave, WR, Texas Tech, 1973 Parks, Jeff, TE, Auburn, 1986-87 Parrish, Bernie, CB, Florida, 1966 Parsley, Cliff, P, Oklahoma State, 1977-82 Pastorini, Dan, QB, Santa Clara, 1971-79	72 54 11 31 68 21 12 57 14 8 89 42 66 37/24 60 67 64 37 82 25 51 17 80 85 72 7 24	Quessenberry, David, San Jose State, 2019-20 Quinn, Steve, C, Notre Dame, 1968 Ramsey, Patrick, QB, Tulane, 2009 Randall, Marcus, S, Louisiana State, 2005 Randall, Tom, G, Iowa State, 1979 Randle, Tate, DB, Texas Tech, 1982 Ransom, Brian, QB, Tennessee State, 1983-84 Ray, Wyatt, OLB, Boston College, 2020 Raymond, Kalif, WR, Holy Cross, 2019-20 Reaves, John, QB, Florida, 1981 Reed, Alvin, TE, Prairie View, 1967-72 Reed, Brooks, OLB, Arizona, 2020 Reed, Leo, G, Colorado State, 1961 Reed, Kalan, CB, Southern Mississippi, 2016-17 Regner, Tom, G, Notre Dame, 1967-72 Reid, Jim, T/G, Virginia, 1994-95 Reihner, George, G, Penn State, 1977-80, '82 Reinfeldt, Mike, S, Wisconsin-Milwaukee, 1976-83 Renfro, Mike, WR, Texas Christian, 1978-83 Reynaud, Darius, RB/KR/PR, West Virginia, 2012-13 Reynolds, Robert, LB, Ohio State, 2004-06 Rhome, Jerry, QB, Tulsa, 1970 Rice, Andy, DT, Texas Southern, 1967 Rice, Floyd, LB, Alcorn A&M, 1971-73 Rice, George, DT, Louisiana State, 1966-70 Richardson, Mike, RB, Southern Methodist, 1969-71

		ALEK N	
37/28	Riggs, Cody, CB, Notre Dame, 2015-16	98	Simmons, Jeffery, DT, Mississippi State, 2019-20
53		8/7	
	Riley, Avon, LB, UCLA, 1981-86		Simms, Chris, QB, Texas, 2008, 2010
46/35	Riley, Curtis, CB, Fresno State, 2015-17	96	Simon, Corey, DT, Florida State, 2007
21	Ringer, Javon, RB, Michigan State, 2009-12	45	Simon, John, RB, Louisiana Tech, 2002
16	Ritchey, James, QB, Stephen F. Austin, 1996	71	Simonsen, Todd, T, South Dakota State, 1976
85	Roaches, Carl, KR, Texas A&M, 1980-84	36	Sims, LeShaun, CB, Southern Utah, 2016-19
46/80	Roan, Michael, TE, Wisconsin, 1995-99	59	Sirmon, Peter, LB, Oregon, 2000-06
			The state of the s
50	Roberson, Derick, OLB, Sam Houston State, 2019-20	90	Skaugstad, Daryle, DT, California-Berkeley, 1981-82
90	Roberson, James, DE, Florida State, 1996-98	8	Skelton, John, QB, Fordham, 2013
56	Roberts, Guy, LB, Maryland, 1972-75	59	Skipper, Tuzar, OLB, Toledo, 2020
68	Roberts, Tim, DT, Southern Mississippi, 1992-94	10	Slack, Reggie, QB, Auburn, 1990-91
73	Robertson, Bob, T, Illinois, 1968	89/84	Slaughter, Webster, WR, San Diego State, 1992-94
31	Robertson, Marcus, S, Iowa State, 1991-2000	41	Sledge, Leroy, RB, Bakersfield J.C., 1971
		1	
50/55	Robinson, Eddie, LB, Alabama State, 1992-95, 1998-2001	2	Sloman, Sam, K, Miami (Ohio), 2020
18	Robinson, Paul, RB, Arizona, 1972-73	27	Small, Donovan, S, Minnesota*, 1987
37	Robinson, Rafael, S, Wisconsin, 1996	18	Small, O.J., WR, Florida, 2005
82	Roby, Courtney, WR, Indiana, 2005-06	39	Smiley, Tom, RB, Lamar Tech, 1970
7	Roby, Reggie, P, Iowa, 1996-97	54	Smith, AI, LB, Utah State, 1987-96
34	Rodgers, Willie, RB, Kentucky State, 1972-75	25	Smith, Anthony, S, Syracuse, 2011
	•		
61	Rodriguez, Joel, C, Miami (Fla.), 2005	32	Smith, Antowain, RB, Houston, 2004
21	Rolle, Samari, CB, Florida State, 1998-2004	23	Smith, Bob, S, Miami (Ohio), 1968
55	Romano, Jim, C, Penn State, 1984-86	77	Smith, Bubba, DE, Michigan State, 1975-76
71	Roos, Michael, T, Eastern Washington, 2005-14	32	Smith, Dave, RB, Ripon, 1960-64
58	Rossovich, Tim, LB, Southern California, 1976	87	Smith, Dave, WR, Indiana (Pa.), 1972
33/30	Rozier, Mike, RB, Nebraska, 1985-90	20	Smith, D'Joun, CB, Florida Atlantic, 2016
87	Rucker, Conrad, TE, Southern, 1978-79	99	Smith, Doug, DT, Auburn, 1985-92
77	Rudolph, Council, DE, Kentucky State, 1972	81	Smith, Jonnu, TE, Florida International, 2017-20
69	Runyan, Jon, T, Michigan, 1996-99	54	Smith, Larry, LB, Kentucky*, 1987
55	Rushing, Marion, LB, Southern Illinois, 1968	98/96	Smith, Robaire, DT, Michigan State, 2000-03, 2006
86/85	Russell, Derek, WR, Arkansas, 1995-97	45	Smith, Rod, RB, Ohio State, 2019
55		11	Smith, Rusty, QB, Florida Atlantic, 2010-13
	Ruud, Barrett, LB, Nebraska, 2011		
26	Ryan, Logan, CB, Rutgers, 2017-19	93	Smith, Shaun, DT, South Carolina, 2011
		77	Smith, Sid, C, Southern California, 1974
	S	83	Smith, Tim, WR, Nebraska, 1980-86
	_	70/85	Smith, Tody, DE, Southern California, 1973-76
76	Saffold III, Rodger, G, Indiana, 2019-20	33/23	Smith, Tye, CB, Towson, 2017-20
95	Salave'a, Joe, DT, Arizona, 1998-2001	72	
00			
	Salem, Harvey, T. Cal-Berkeley, 1983-86		Sochia, Brian, DT, N.W. Oklahoma, 1983-85
73	Salem, Harvey, T, Cal-Berkeley, 1983-86 Sambrailo, Tv. T. Colorado State, 2020	90	Solomon, Scott, DE, Rice, 2012
73 70	Sambrailo, Ty, T, Colorado State, 2020		
73 70 91/73	Sambrailo, Ty, T, Colorado State, 2020 Sampson, Greg, DE/T, Stanford, 1972-78	90	Solomon, Scott, DE, Rice, 2012
73 70 91/73 81/18	Sambrailo, Ty, T, Colorado State, 2020 Sampson, Greg, DE/T, Stanford, 1972-78 Sanders, Chris, WR, Ohio State, 1995-2002	90 29 60/67	Solomon, Scott, DE, Rice, 2012 Sowells, Rich, DB, Alcorn State, 1977 Spain, Quinton, G, West Virginia, 2015-18
73 70 91/73 81/18 73	Sambrailo, Ty, T, Colorado State, 2020 Sampson, Greg, DE/T, Stanford, 1972-78 Sanders, Chris, WR, Ohio State, 1995-2002 Sanderson, Scott, T, Washington State, 1997-2000	90 29 60/67 92	Solomon, Scott, DE, Rice, 2012 Sowells, Rich, DB, Alcorn State, 1977 Spain, Quinton, G, West Virginia, 2015-18 Spears, Anthony, DE, Portland State, 1989
73 70 91/73 81/18	Sambrailo, Ty, T, Colorado State, 2020 Sampson, Greg, DE/T, Stanford, 1972-78 Sanders, Chris, WR, Ohio State, 1995-2002	90 29 60/67 92 24	Solomon, Scott, DE, Rice, 2012 Sowells, Rich, DB, Alcorn State, 1977 Spain, Quinton, G, West Virginia, 2015-18 Spears, Anthony, DE, Portland State, 1989 Spence, Julian, S, Huston-Tillotson, 1960-61
73 70 91/73 81/18 73	Sambrailo, Ty, T, Colorado State, 2020 Sampson, Greg, DE/T, Stanford, 1972-78 Sanders, Chris, WR, Ohio State, 1995-2002 Sanderson, Scott, T, Washington State, 1997-2000	90 29 60/67 92 24 55	Solomon, Scott, DE, Rice, 2012 Sowells, Rich, DB, Alcorn State, 1977 Spain, Quinton, G, West Virginia, 2015-18 Spears, Anthony, DE, Portland State, 1989 Spence, Julian, S, Huston-Tillotson, 1960-61 Spence, Sean, LB, Miami (Fla.), 2016
73 70 91/73 81/18 73 40 20	Sambrailo, Ty, T, Colorado State, 2020 Sampson, Greg, DE/T, Stanford, 1972-78 Sanders, Chris, WR, Ohio State, 1995-2002 Sanderson, Scott, T, Washington State, 1997-2000 Sandy, Justin, S, Northern Iowa, 2004-05 Sankey, Bishop, RB, Washington, 2014-15	90 29 60/67 92 24 55 60	Solomon, Scott, DE, Rice, 2012 Sowells, Rich, DB, Alcorn State, 1977 Spain, Quinton, G, West Virginia, 2015-18 Spears, Anthony, DE, Portland State, 1989 Spence, Julian, S, Huston-Tillotson, 1960-61 Spence, Sean, LB, Miami (Fla.), 2016 Spencer, Chris, G/C, Mississippi, 2013-14
73 70 91/73 81/18 73 40 20 7	Sambrailo, Ty, T, Colorado State, 2020 Sampson, Greg, DE/T, Stanford, 1972-78 Sanders, Chris, WR, Ohio State, 1995-2002 Sanderson, Scott, T, Washington State, 1997-2000 Sandy, Justin, S, Northern Iowa, 2004-05 Sankey, Bishop, RB, Washington, 2014-15 Santos, Cairo, K, Tulane, 2019	90 29 60/67 92 24 55 60 56	Solomon, Scott, DE, Rice, 2012 Sowells, Rich, DB, Alcorn State, 1977 Spain, Quinton, G, West Virginia, 2015-18 Spears, Anthony, DE, Portland State, 1989 Spence, Julian, S, Huston-Tillotson, 1960-61 Spence, Sean, LB, Miami (Fla.), 2016 Spencer, Chris, G/C, Mississippi, 2013-14 Spencer, Cody, LB, North Texas, 2004-05
73 70 91/73 81/18 73 40 20 7	Sambrailo, Ty, T, Colorado State, 2020 Sampson, Greg, DE/T, Stanford, 1972-78 Sanders, Chris, WR, Ohio State, 1995-2002 Sanderson, Scott, T, Washington State, 1997-2000 Sandy, Justin, S, Northern Iowa, 2004-05 Sankey, Bishop, RB, Washington, 2014-15 Santos, Cairo, K, Tulane, 2019 Santoso, Ryan, K, Minnesota, 2019	90 29 60/67 92 24 55 60	Solomon, Scott, DE, Rice, 2012 Sowells, Rich, DB, Alcorn State, 1977 Spain, Quinton, G, West Virginia, 2015-18 Spears, Anthony, DE, Portland State, 1989 Spence, Julian, S, Huston-Tillotson, 1960-61 Spence, Sean, LB, Miami (Fla.), 2016 Spencer, Chris, G/C, Mississippi, 2013-14
73 70 91/73 81/18 73 40 20 7 3 64	Sambrailo, Ty, T, Colorado State, 2020 Sampson, Greg, DE/T, Stanford, 1972-78 Sanders, Chris, WR, Ohio State, 1995-2002 Sanderson, Scott, T, Washington State, 1997-2000 Sandy, Justin, S, Northern Iowa, 2004-05 Sankey, Bishop, RB, Washington, 2014-15 Santos, Cairo, K, Tulane, 2019 Santoso, Ryan, K, Minnesota, 2019 Saul, Ron, G, Michigan State, 1970-75	90 29 60/67 92 24 55 60 56 32	Solomon, Scott, DE, Rice, 2012 Sowells, Rich, DB, Alcorn State, 1977 Spain, Quinton, G, West Virginia, 2015-18 Spears, Anthony, DE, Portland State, 1989 Spence, Julian, S, Huston-Tillotson, 1960-61 Spence, Sean, LB, Miami (Fla.), 2016 Spencer, Chris, G/C, Mississippi, 2013-14 Spencer, Cody, LB, North Texas, 2004-05 Spikes, Jack, RB/K, Texas Christian, 1965
73 70 91/73 81/18 73 40 20 7 3 64 95	Sambrailo, Ty, T, Colorado State, 2020 Sampson, Greg, DE/T, Stanford, 1972-78 Sanders, Chris, WR, Ohio State, 1995-2002 Sanderson, Scott, T, Washington State, 1997-2000 Sandy, Justin, S, Northern Iowa, 2004-05 Sankey, Bishop, RB, Washington, 2014-15 Santos, Cairo, K, Tulane, 2019 Santoso, Ryan, K, Minnesota, 2019 Saul, Ron, G, Michigan State, 1970-75 Savage, Josh, DE, Utah, 2006	90 29 60/67 92 24 55 60 56 32	Solomon, Scott, DE, Rice, 2012 Sowells, Rich, DB, Alcorn State, 1977 Spain, Quinton, G, West Virginia, 2015-18 Spears, Anthony, DE, Portland State, 1989 Spence, Julian, S, Huston-Tillotson, 1960-61 Spence, Sean, LB, Miami (Fla.), 2016 Spencer, Chris, G/C, Mississippi, 2013-14 Spencer, Cody, LB, North Texas, 2004-05 Spikes, Jack, RB/K, Texas Christian, 1965 Spillane, Robert, LB, Western Michigan, 2018
73 70 91/73 81/18 73 40 20 7 3 64 95 81	Sambrailo, Ty, T, Colorado State, 2020 Sampson, Greg, DE/T, Stanford, 1972-78 Sanders, Chris, WR, Ohio State, 1995-2002 Sanderson, Scott, T, Washington State, 1997-2000 Sandy, Justin, S, Northern Iowa, 2004-05 Sankey, Bishop, RB, Washington, 2014-15 Santos, Cairo, K, Tulane, 2019 Santoso, Ryan, K, Minnesota, 2019 Saul, Ron, G, Michigan State, 1970-75	90 29 60/67 92 24 55 60 56 32 42	Solomon, Scott, DE, Rice, 2012 Sowells, Rich, DB, Alcorn State, 1977 Spain, Quinton, G, West Virginia, 2015-18 Spears, Anthony, DE, Portland State, 1989 Spence, Julian, S, Huston-Tillotson, 1960-61 Spence, Sean, LB, Miami (Fla.), 2016 Spencer, Chris, G/C, Mississippi, 2013-14 Spencer, Cody, LB, North Texas, 2004-05 Spikes, Jack, RB/K, Texas Christian, 1965 Spillane, Robert, LB, Western Michigan, 2018 Stabler, Ken, QB, Alabama, 1980-81
73 70 91/73 81/18 73 40 20 7 3 64 95	Sambrailo, Ty, T, Colorado State, 2020 Sampson, Greg, DE/T, Stanford, 1972-78 Sanders, Chris, WR, Ohio State, 1995-2002 Sanderson, Scott, T, Washington State, 1997-2000 Sandy, Justin, S, Northern Iowa, 2004-05 Sankey, Bishop, RB, Washington, 2014-15 Santos, Cairo, K, Tulane, 2019 Santoso, Ryan, K, Minnesota, 2019 Saul, Ron, G, Michigan State, 1970-75 Savage, Josh, DE, Utah, 2006	90 29 60/67 92 24 55 60 56 32 42 12 39/24	Solomon, Scott, DE, Rice, 2012 Sowells, Rich, DB, Alcorn State, 1977 Spain, Quinton, G, West Virginia, 2015-18 Spears, Anthony, DE, Portland State, 1989 Spence, Julian, S, Huston-Tillotson, 1960-61 Spence, Sean, LB, Miami (Fla.), 2016 Spencer, Chris, G/C, Mississippi, 2013-14 Spencer, Cody, LB, North Texas, 2004-05 Spikes, Jack, RB/K, Texas Christian, 1965 Spillane, Robert, LB, Western Michigan, 2018 Stabler, Ken, QB, Alabama, 1980-81 Stafford, Daimion, S, Nebraska, 2013-16
73 70 91/73 81/18 73 40 20 7 3 64 95 81	Sambrailo, Ty, T, Colorado State, 2020 Sampson, Greg, DE/T, Stanford, 1972-78 Sanders, Chris, WR, Ohio State, 1995-2002 Sanderson, Scott, T, Washington State, 1997-2000 Sandy, Justin, S, Northern Iowa, 2004-05 Sankey, Bishop, RB, Washington, 2014-15 Santos, Cairo, K, Tulane, 2019 Santoso, Ryan, K, Minnesota, 2019 Saul, Ron, G, Michigan State, 1970-75 Savage, Josh, DE, Utah, 2006 Sawyer, John, TE, Southern Mississippi, 1975-76	90 29 60/67 92 24 55 60 56 32 42 12 39/24 59	Solomon, Scott, DE, Rice, 2012 Sowells, Rich, DB, Alcorn State, 1977 Spain, Quinton, G, West Virginia, 2015-18 Spears, Anthony, DE, Portland State, 1989 Spence, Julian, S, Huston-Tillotson, 1960-61 Spence, Sean, LB, Miami (Fla.), 2016 Spencer, Chris, G/C, Mississippi, 2013-14 Spencer, Cody, LB, North Texas, 2004-05 Spikes, Jack, RB/K, Texas Christian, 1965 Spillane, Robert, LB, Western Michigan, 2018 Stabler, Ken, QB, Alabama, 1980-81 Stafford, Daimion, S, Nebraska, 2013-16 Stallings, Dennis, LB, Illinois, 1997-98
73 70 91/73 81/18 73 40 20 7 3 64 95 81 80 57	Sambrailo, Ty, T, Colorado State, 2020 Sampson, Greg, DE/T, Stanford, 1972-78 Sanders, Chris, WR, Ohio State, 1995-2002 Sanderson, Scott, T, Washington State, 1997-2000 Sandy, Justin, S, Northern Iowa, 2004-05 Sankey, Bishop, RB, Washington, 2014-15 Santos, Cairo, K, Tulane, 2019 Santoso, Ryan, K, Minnesota, 2019 Saul, Ron, G, Michigan State, 1970-75 Savage, Josh, DE, Utah, 2006 Sawyer, John, TE, Southern Mississippi, 1975-76 Scaife, Bo, TE, Texas, 2005-10 Scanlon, Rich, LB, Syracuse, 2007	90 29 60/67 92 24 55 60 56 32 42 12 39/24 59 57	Solomon, Scott, DE, Rice, 2012 Sowells, Rich, DB, Alcorn State, 1977 Spain, Quinton, G, West Virginia, 2015-18 Spears, Anthony, DE, Portland State, 1989 Spence, Julian, S, Huston-Tillotson, 1960-61 Spence, Sean, LB, Miami (Fla.), 2016 Spencer, Chris, G/C, Mississippi, 2013-14 Spencer, Cody, LB, North Texas, 2004-05 Spikes, Jack, RB/K, Texas Christian, 1965 Spillane, Robert, LB, Western Michigan, 2018 Stabler, Ken, QB, Alabama, 1980-81 Stafford, Daimion, S, Nebraska, 2013-16 Stallings, Dennis, LB, Illinois, 1997-98 Stamer, Josh, LB, South Dakota, 2008
73 70 91/73 81/18 73 40 20 7 3 64 95 81 80 57 81	Sambrailo, Ty, T, Colorado State, 2020 Sampson, Greg, DE/T, Stanford, 1972-78 Sanders, Chris, WR, Ohio State, 1995-2002 Sanderson, Scott, T, Washington State, 1997-2000 Sandy, Justin, S, Northern Iowa, 2004-05 Sankey, Bishop, RB, Washington, 2014-15 Santos, Cairo, K, Tulane, 2019 Santoso, Ryan, K, Minnesota, 2019 Saul, Ron, G, Michigan State, 1970-75 Savage, Josh, DE, Utah, 2006 Sawyer, John, TE, Southern Mississippi, 1975-76 Scaife, Bo, TE, Texas, 2005-10 Scanlon, Rich, LB, Syracuse, 2007 Schifino, Jake, WR, Akron, 2002-04	90 29 60/67 92 24 55 60 56 32 42 12 39/24 59 57	Solomon, Scott, DE, Rice, 2012 Sowells, Rich, DB, Alcorn State, 1977 Spain, Quinton, G, West Virginia, 2015-18 Spears, Anthony, DE, Portland State, 1989 Spence, Julian, S, Huston-Tillotson, 1960-61 Spence, Sean, LB, Miami (Fla.), 2016 Spencer, Chris, G/C, Mississippi, 2013-14 Spencer, Cody, LB, North Texas, 2004-05 Spikes, Jack, RB/K, Texas Christian, 1965 Spillane, Robert, LB, Western Michigan, 2018 Stabler, Ken, QB, Alabama, 1980-81 Stafford, Daimion, S, Nebraska, 2013-16 Stallings, Dennis, LB, Illinois, 1997-98 Stamer, Josh, LB, South Dakota, 2008 Staples, Justin, LB, Illinois, 2014-16
73 70 91/73 81/18 73 40 20 7 3 64 95 81 80 57 81 35	Sambrailo, Ty, T, Colorado State, 2020 Sampson, Greg, DE/T, Stanford, 1972-78 Sanders, Chris, WR, Ohio State, 1995-2002 Sanderson, Scott, T, Washington State, 1997-2000 Sandy, Justin, S, Northern Iowa, 2004-05 Sankey, Bishop, RB, Washington, 2014-15 Santos, Cairo, K, Tulane, 2019 Santoso, Ryan, K, Minnesota, 2019 Saul, Ron, G, Michigan State, 1970-75 Savage, Josh, DE, Utah, 2006 Sawyer, John, TE, Southern Mississippi, 1975-76 Scaife, Bo, TE, Texas, 2005-10 Scanlon, Rich, LB, Syracuse, 2007 Schifino, Jake, WR, Akron, 2002-04 Schillinger, Shann, S, Montana, 2013	90 29 60/67 92 24 55 60 56 32 42 12 39/24 59 57 57	Solomon, Scott, DE, Rice, 2012 Sowells, Rich, DB, Alcorn State, 1977 Spain, Quinton, G, West Virginia, 2015-18 Spears, Anthony, DE, Portland State, 1989 Spence, Julian, S, Huston-Tillotson, 1960-61 Spence, Sean, LB, Miami (Fla.), 2016 Spencer, Chris, G/C, Mississippi, 2013-14 Spencer, Cody, LB, North Texas, 2004-05 Spikes, Jack, RB/K, Texas Christian, 1965 Spillane, Robert, LB, Western Michigan, 2018 Stabler, Ken, QB, Alabama, 1980-81 Stafford, Daimion, S, Nebraska, 2013-16 Stallings, Dennis, LB, Illinois, 1997-98 Stamer, Josh, LB, South Dakota, 2008 Staples, Justin, LB, Illinois, 2014-16 Starks, Randy, DT, Maryland, 2004-07
73 70 91/73 81/18 73 40 20 7 3 64 95 81 80 57 81 35 52	Sambrailo, Ty, T, Colorado State, 2020 Sampson, Greg, DE/T, Stanford, 1972-78 Sanders, Chris, WR, Ohio State, 1995-2002 Sanderson, Scott, T, Washington State, 1997-2000 Sandy, Justin, S, Northern Iowa, 2004-05 Sankey, Bishop, RB, Washington, 2014-15 Santos, Cairo, K, Tulane, 2019 Santoso, Ryan, K, Minnesota, 2019 Saul, Ron, G, Michigan State, 1970-75 Savage, Josh, DE, Utah, 2006 Sawyer, John, TE, Southern Mississippi, 1975-76 Scaife, Bo, TE, Texas, 2005-10 Scanlon, Rich, LB, Syracuse, 2007 Schiffino, Jake, WR, Akron, 2002-04 Schillinger, Shann, S, Montana, 2013 Schmidt, Bob, C, Minnesota, 1961-63	90 29 60/67 92 24 55 60 56 32 42 12 39/24 59 57	Solomon, Scott, DE, Rice, 2012 Sowells, Rich, DB, Alcorn State, 1977 Spain, Quinton, G, West Virginia, 2015-18 Spears, Anthony, DE, Portland State, 1989 Spence, Julian, S, Huston-Tillotson, 1960-61 Spence, Sean, LB, Miami (Fla.), 2016 Spencer, Chris, G/C, Mississippi, 2013-14 Spencer, Cody, LB, North Texas, 2004-05 Spikes, Jack, RB/K, Texas Christian, 1965 Spillane, Robert, LB, Western Michigan, 2018 Stabler, Ken, QB, Alabama, 1980-81 Stafford, Daimion, S, Nebraska, 2013-16 Stallings, Dennis, LB, Illinois, 1997-98 Stamer, Josh, LB, South Dakota, 2008 Staples, Justin, LB, Illinois, 2014-16
73 70 91/73 81/18 73 40 20 7 3 64 95 81 80 57 81 35 52 95	Sambrailo, Ty, T, Colorado State, 2020 Sampson, Greg, DE/T, Stanford, 1972-78 Sanders, Chris, WR, Ohio State, 1995-2002 Sanderson, Scott, T, Washington State, 1997-2000 Sandy, Justin, S, Northern Iowa, 2004-05 Sankey, Bishop, RB, Washington, 2014-15 Santos, Cairo, K, Tulane, 2019 Santoso, Ryan, K, Minnesota, 2019 Saul, Ron, G, Michigan State, 1970-75 Savage, Josh, DE, Utah, 2006 Sawyer, John, TE, Southern Mississippi, 1975-76 Scaife, Bo, TE, Texas, 2005-10 Scanlon, Rich, LB, Syracuse, 2007 Schiffino, Jake, WR, Akron, 2002-04 Schillinger, Shann, S, Montana, 2013 Schmidt, Bob, C, Minnesota, 1961-63 Schobel, Bo, DE, Texas Christian, 2004-05	90 29 60/67 92 24 55 60 56 32 42 12 39/24 59 57 57 57 90 69	Solomon, Scott, DE, Rice, 2012 Sowells, Rich, DB, Alcorn State, 1977 Spain, Quinton, G, West Virginia, 2015-18 Spears, Anthony, DE, Portland State, 1989 Spence, Julian, S, Huston-Tillotson, 1960-61 Spence, Sean, LB, Miami (Fla.), 2016 Spencer, Chris, G/C, Mississippi, 2013-14 Spencer, Cody, LB, North Texas, 2004-05 Spikes, Jack, RB/K, Texas Christian, 1965 Spillane, Robert, LB, Western Michigan, 2018 Stabler, Ken, QB, Alabama, 1980-81 Stafford, Daimion, S, Nebraska, 2013-16 Stallings, Dennis, LB, Illinois, 1997-98 Stamer, Josh, LB, South Dakota, 2008 Staples, Justin, LB, Illinois, 2014-16 Starks, Randy, DT, Maryland, 2004-07 Steinfeld, AI, G/T, C.W. Post, 1983
73 70 91/73 81/18 73 40 20 7 3 64 95 81 80 57 81 35 52	Sambrailo, Ty, T, Colorado State, 2020 Sampson, Greg, DE/T, Stanford, 1972-78 Sanders, Chris, WR, Ohio State, 1995-2002 Sanderson, Scott, T, Washington State, 1997-2000 Sandy, Justin, S, Northern Iowa, 2004-05 Sankey, Bishop, RB, Washington, 2014-15 Santos, Cairo, K, Tulane, 2019 Santoso, Ryan, K, Minnesota, 2019 Saul, Ron, G, Michigan State, 1970-75 Savage, Josh, DE, Utah, 2006 Sawyer, John, TE, Southern Mississippi, 1975-76 Scaife, Bo, TE, Texas, 2005-10 Scanlon, Rich, LB, Syracuse, 2007 Schiffino, Jake, WR, Akron, 2002-04 Schillinger, Shann, S, Montana, 2013 Schmidt, Bob, C, Minnesota, 1961-63	90 29 60/67 92 24 55 60 56 32 42 12 39/24 59 57 57 90 69 70	Solomon, Scott, DE, Rice, 2012 Sowells, Rich, DB, Alcorn State, 1977 Spain, Quinton, G, West Virginia, 2015-18 Spears, Anthony, DE, Portland State, 1989 Spence, Julian, S, Huston-Tillotson, 1960-61 Spence, Sean, LB, Miami (Fla.), 2016 Spencer, Chris, G/C, Mississippi, 2013-14 Spencer, Cody, LB, North Texas, 2004-05 Spikes, Jack, RB/K, Texas Christian, 1965 Spillane, Robert, LB, Western Michigan, 2018 Stabler, Ken, QB, Alabama, 1980-81 Stafford, Daimion, S, Nebraska, 2013-16 Stallings, Dennis, LB, Illinois, 1997-98 Stamer, Josh, LB, South Dakota, 2008 Staples, Justin, LB, Illinois, 2014-16 Starks, Randy, DT, Maryland, 2004-07 Steinfeld, AI, G/T, C.W. Post, 1983 Steinkuhler, Dean, G/T, Nebraska, 1984-91
73 70 91/73 81/18 73 40 20 7 3 64 95 81 80 57 81 35 52 95	Sambrailo, Ty, T, Colorado State, 2020 Sampson, Greg, DE/T, Stanford, 1972-78 Sanders, Chris, WR, Ohio State, 1995-2002 Sanderson, Scott, T, Washington State, 1997-2000 Sandy, Justin, S, Northern Iowa, 2004-05 Sankey, Bishop, RB, Washington, 2014-15 Santos, Cairo, K, Tulane, 2019 Santoso, Ryan, K, Minnesota, 2019 Saul, Ron, G, Michigan State, 1970-75 Savage, Josh, DE, Utah, 2006 Sawyer, John, TE, Southern Mississippi, 1975-76 Scaife, Bo, TE, Texas, 2005-10 Scanlon, Rich, LB, Syracuse, 2007 Schiffino, Jake, WR, Akron, 2002-04 Schillinger, Shann, S, Montana, 2013 Schmidt, Bob, C, Minnesota, 1961-63 Schobel, Bo, DE, Texas Christian, 2004-05	90 29 60/67 92 24 55 60 56 32 42 12 39/24 59 57 57 90 69 70 27	Solomon, Scott, DE, Rice, 2012 Sowells, Rich, DB, Alcorn State, 1977 Spain, Quinton, G, West Virginia, 2015-18 Spears, Anthony, DE, Portland State, 1989 Spence, Julian, S, Huston-Tillotson, 1960-61 Spence, Sean, LB, Miami (Fla.), 2016 Spencer, Chris, G/C, Mississippi, 2013-14 Spencer, Cody, LB, North Texas, 2004-05 Spikes, Jack, RB/K, Texas Christian, 1965 Spillane, Robert, LB, Western Michigan, 2018 Stabler, Ken, QB, Alabama, 1980-81 Stafford, Daimion, S, Nebraska, 2013-16 Stallings, Dennis, LB, Illinois, 1997-98 Stamer, Josh, LB, South Dakota, 2008 Staples, Justin, LB, Illinois, 2014-16 Starks, Randy, DT, Maryland, 2004-07 Steinfeld, AI, G/T, C.W. Post, 1983 Steinkuhler, Dean, G/T, Nebraska, 1984-91 Stemrick, Greg, CB, Colorado State, 1975-82
73 70 91/73 81/18 73 40 20 7 3 64 95 81 80 57 81 35 52 95 39 62	Sambrailo, Ty, T, Colorado State, 2020 Sampson, Greg, DE/T, Stanford, 1972-78 Sanders, Chris, WR, Ohio State, 1995-2002 Sanderson, Scott, T, Washington State, 1997-2000 Sandy, Justin, S, Northern Iowa, 2004-05 Sankey, Bishop, RB, Washington, 2014-15 Santos, Cairo, K, Tulane, 2019 Santoso, Ryan, K, Minnesota, 2019 Saul, Ron, G, Michigan State, 1970-75 Savage, Josh, DE, Utah, 2006 Sawyer, John, TE, Southern Mississippi, 1975-76 Scaife, Bo, TE, Texas, 2005-10 Scanlon, Rich, LB, Syracuse, 2007 Schiffino, Jake, WR, Akron, 2002-04 Schillinger, Shann, S, Montana, 2013 Schmidt, Bob, C, Minnesota, 1961-63 Schobel, Bo, DE, Texas Christian, 2004-05 Schommer, Nick, S, North Dakota State, 2010 Schuhmacher, John, G, Southern California, 78-85	90 29 60/67 92 24 55 60 56 32 42 12 39/24 59 57 57 57 90 69 70 27 67	Solomon, Scott, DE, Rice, 2012 Sowells, Rich, DB, Alcorn State, 1977 Spain, Quinton, G, West Virginia, 2015-18 Spears, Anthony, DE, Portland State, 1989 Spence, Julian, S, Huston-Tillotson, 1960-61 Spence, Sean, LB, Miami (Fla.), 2016 Spencer, Chris, G/C, Mississippi, 2013-14 Spencer, Cody, LB, North Texas, 2004-05 Spikes, Jack, RB/K, Texas Christian, 1965 Spillane, Robert, LB, Western Michigan, 2018 Stabler, Ken, QB, Alabama, 1980-81 Stafford, Daimion, S, Nebraska, 2013-16 Stallings, Dennis, LB, Illinois, 1997-98 Stamer, Josh, LB, South Dakota, 2008 Staples, Justin, LB, Illinois, 2014-16 Starks, Randy, DT, Maryland, 2004-07 Steinfeld, AI, G/T, C.W. Post, 1983 Steinkuhler, Dean, G/T, Nebraska, 1984-91 Stemrick, Greg, CB, Colorado State, 1975-82 Stensrud, Mike, DT, lowa State, 1979-85
73 70 91/73 81/18 73 40 20 7 3 64 95 81 80 57 81 35 52 95 39 62 31	Sambrailo, Ty, T, Colorado State, 2020 Sampson, Greg, DE/T, Stanford, 1972-78 Sanders, Chris, WR, Ohio State, 1995-2002 Sanderson, Scott, T, Washington State, 1997-2000 Sandy, Justin, S, Northern Iowa, 2004-05 Sankey, Bishop, RB, Washington, 2014-15 Santos, Cairo, K, Tulane, 2019 Santoso, Ryan, K, Minnesota, 2019 Saul, Ron, G, Michigan State, 1970-75 Savage, Josh, DE, Utah, 2006 Sawyer, John, TE, Southern Mississippi, 1975-76 Scaife, Bo, TE, Texas, 2005-10 Scanlon, Rich, LB, Syracuse, 2007 Schiffino, Jake, WR, Akron, 2002-04 Schillinger, Shann, S, Montana, 2013 Schmidt, Bob, C, Minnesota, 1961-63 Schobel, Bo, DE, Texas Christian, 2004-05 Schommer, Nick, S, North Dakota State, 2010 Schuhmacher, John, G, Southern California, 78-85 Schulters, Lance, S, Hofstra, 2002-04	90 29 60/67 92 24 55 60 56 32 42 12 39/24 59 57 57 57 90 69 70 27 67 53	Solomon, Scott, DE, Rice, 2012 Sowells, Rich, DB, Alcorn State, 1977 Spain, Quinton, G, West Virginia, 2015-18 Spears, Anthony, DE, Portland State, 1989 Spence, Julian, S, Huston-Tillotson, 1960-61 Spence, Sean, LB, Miami (Fla.), 2016 Spencer, Chris, G/C, Mississippi, 2013-14 Spencer, Cody, LB, North Texas, 2004-05 Spikes, Jack, RB/K, Texas Christian, 1965 Spillane, Robert, LB, Western Michigan, 2018 Stabler, Ken, QB, Alabama, 1980-81 Stafford, Daimion, S, Nebraska, 2013-16 Stallings, Dennis, LB, Illinois, 1997-98 Stamer, Josh, LB, South Dakota, 2008 Staples, Justin, LB, Illinois, 2014-16 Starks, Randy, DT, Maryland, 2004-07 Steinfeld, Al, G/T, C.W. Post, 1983 Steinkuhler, Dean, G/T, Nebraska, 1984-91 Stemrick, Greg, CB, Colorado State, 1975-82 Stensrud, Mike, DT, Iowa State, 1979-85 Stepnoski, Mark, C, Pittsburgh, 1995-98
73 70 91/73 81/18 73 40 20 7 3 64 95 81 80 57 81 35 52 95 39 62 31 75	Sambrailo, Ty, T, Colorado State, 2020 Sampson, Greg, DE/T, Stanford, 1972-78 Sanders, Chris, WR, Ohio State, 1995-2002 Sanderson, Scott, T, Washington State, 1997-2000 Sandy, Justin, S, Northern Iowa, 2004-05 Sankey, Bishop, RB, Washington, 2014-15 Santos, Cairo, K, Tulane, 2019 Santoso, Ryan, K, Minnesota, 2019 Saul, Ron, G, Michigan State, 1970-75 Savage, Josh, DE, Utah, 2006 Sawyer, John, TE, Southern Mississippi, 1975-76 Scaife, Bo, TE, Texas, 2005-10 Scanlon, Rich, LB, Syracuse, 2007 Schiffino, Jake, WR, Akron, 2002-04 Schillinger, Shann, S, Montana, 2013 Schmidt, Bob, C, Minnesota, 1961-63 Schobel, Bo, DE, Texas Christian, 2004-05 Schommer, Nick, S, North Dakota State, 2010 Schuhmacher, John, G, Southern California, 78-85 Schulters, Lance, S, Hofstra, 2002-04 Schultz, Bill, G, Southern California, 1994	90 29 60/67 92 24 55 60 56 32 42 12 39/24 59 57 57 90 69 70 27 67 53 88	Solomon, Scott, DE, Rice, 2012 Sowells, Rich, DB, Alcorn State, 1977 Spain, Quinton, G, West Virginia, 2015-18 Spears, Anthony, DE, Portland State, 1989 Spence, Julian, S, Huston-Tillotson, 1960-61 Spence, Sean, LB, Miami (Fla.), 2016 Spencer, Chris, G/C, Mississippi, 2013-14 Spencer, Cody, LB, North Texas, 2004-05 Spikes, Jack, RB/K, Texas Christian, 1965 Spillane, Robert, LB, Western Michigan, 2018 Stabler, Ken, QB, Alabama, 1980-81 Stafford, Daimion, S, Nebraska, 2013-16 Stallings, Dennis, LB, Illinois, 1997-98 Stamer, Josh, LB, South Dakota, 2008 Staples, Justin, LB, Illinois, 2014-16 Starks, Randy, DT, Maryland, 2004-07 Steinfeld, AI, G/T, C.W. Post, 1983 Steinkuhler, Dean, G/T, Nebraska, 1984-91 Stemrick, Greg, CB, Colorado State, 1975-82 Stensrud, Mike, DT, lowa State, 1979-85
73 70 91/73 81/18 73 40 20 7 3 64 95 81 80 57 81 35 52 95 39 62 31 75 62	Sambrailo, Ty, T, Colorado State, 2020 Sampson, Greg, DE/T, Stanford, 1972-78 Sanders, Chris, WR, Ohio State, 1995-2002 Sanderson, Scott, T, Washington State, 1997-2000 Sandy, Justin, S, Northern Iowa, 2004-05 Sankey, Bishop, RB, Washington, 2014-15 Santos, Cairo, K, Tulane, 2019 Santoso, Ryan, K, Minnesota, 2019 Saul, Ron, G, Michigan State, 1970-75 Savage, Josh, DE, Utah, 2006 Sawyer, John, TE, Southern Mississippi, 1975-76 Scaife, Bo, TE, Texas, 2005-10 Scanlon, Rich, LB, Syracuse, 2007 Schifino, Jake, WR, Akron, 2002-04 Schillinger, Shann, S, Montana, 2013 Schmidt, Bob, C, Minnesota, 1961-63 Schobel, Bo, DE, Texas Christian, 2004-05 Schommer, Nick, S, North Dakota State, 2010 Schuhmacher, John, G, Southern California, 78-85 Schulters, Lance, S, Hofstra, 2002-04 Schultz, Bill, G, Southern California, 1994 Schwenke, Brian, C, California, 2013-17	90 29 60/67 92 24 55 60 56 32 42 12 39/24 59 57 57 57 90 69 70 27 67 53	Solomon, Scott, DE, Rice, 2012 Sowells, Rich, DB, Alcorn State, 1977 Spain, Quinton, G, West Virginia, 2015-18 Spears, Anthony, DE, Portland State, 1989 Spence, Julian, S, Huston-Tillotson, 1960-61 Spence, Sean, LB, Miami (Fla.), 2016 Spencer, Chris, G/C, Mississippi, 2013-14 Spencer, Cody, LB, North Texas, 2004-05 Spikes, Jack, RB/K, Texas Christian, 1965 Spillane, Robert, LB, Western Michigan, 2018 Stabler, Ken, QB, Alabama, 1980-81 Stafford, Daimion, S, Nebraska, 2013-16 Stallings, Dennis, LB, Illinois, 1997-98 Stamer, Josh, LB, South Dakota, 2008 Staples, Justin, LB, Illinois, 2014-16 Starks, Randy, DT, Maryland, 2004-07 Steinfeld, Al, G/T, C.W. Post, 1983 Steinkuhler, Dean, G/T, Nebraska, 1984-91 Stemrick, Greg, CB, Colorado State, 1975-82 Stensrud, Mike, DT, Iowa State, 1979-85 Stepnoski, Mark, C, Pittsburgh, 1995-98
73 70 91/73 81/18 73 40 20 7 3 64 95 81 80 57 81 35 52 95 39 62 31 75 62 78	Sambrailo, Ty, T, Colorado State, 2020 Sampson, Greg, DE/T, Stanford, 1972-78 Sanders, Chris, WR, Ohio State, 1995-2002 Sanderson, Scott, T, Washington State, 1997-2000 Sandy, Justin, S, Northern Iowa, 2004-05 Sankey, Bishop, RB, Washington, 2014-15 Santos, Cairo, K, Tulane, 2019 Santoso, Ryan, K, Minnesota, 2019 Saul, Ron, G, Michigan State, 1970-75 Savage, Josh, DE, Utah, 2006 Sawyer, John, TE, Southern Mississippi, 1975-76 Scaife, Bo, TE, Texas, 2005-10 Scanlon, Rich, LB, Syracuse, 2007 Schifino, Jake, WR, Akron, 2002-04 Schillinger, Shann, S, Montana, 2013 Schobel, Bo, DE, Texas Christian, 2004-05 Schommer, Nick, S, North Dakota State, 2010 Schuhmacher, John, G, Southern California, 78-85 Schulters, Lance, S, Hofstra, 2002-04 Schultz, Bill, G, Southern California, 1994 Schwenke, Brian, C, California, 2013-17 Scott, DeQuincy, DE/DT, Southern Mississippi, 2006	90 29 60/67 92 24 55 60 56 32 42 12 39/24 59 57 57 90 69 70 27 67 53 88	Solomon, Scott, DE, Rice, 2012 Sowells, Rich, DB, Alcorn State, 1977 Spain, Quinton, G, West Virginia, 2015-18 Spears, Anthony, DE, Portland State, 1989 Spence, Julian, S, Huston-Tillotson, 1960-61 Spence, Sean, LB, Miami (Fla.), 2016 Spencer, Chris, G/C, Mississippi, 2013-14 Spencer, Cody, LB, North Texas, 2004-05 Spikes, Jack, RB/K, Texas Christian, 1965 Spillane, Robert, LB, Western Michigan, 2018 Stabler, Ken, QB, Alabama, 1980-81 Stafford, Daimion, S, Nebraska, 2013-16 Stallings, Dennis, LB, Illinois, 1997-98 Stamer, Josh, LB, South Dakota, 2008 Staples, Justin, LB, Illinois, 2014-16 Starks, Randy, DT, Maryland, 2004-07 Steinfeld, Al, G/T, C.W. Post, 1983 Steinkuhler, Dean, G/T, Nebraska, 1984-91 Stemrick, Greg, CB, Colorado State, 1975-82 Stensrud, Mike, DT, Iowa State, 1979-85 Stepnoski, Mark, C, Pittsburgh, 1995-98 Stevens, Craig, TE, California, 2008-15
73 70 91/73 81/18 73 40 20 7 3 64 95 81 80 57 81 35 52 95 39 62 31 75 62 78 73	Sambrailo, Ty, T, Colorado State, 2020 Sampson, Greg, DE/T, Stanford, 1972-78 Sanders, Chris, WR, Ohio State, 1995-2002 Sanderson, Scott, T, Washington State, 1997-2000 Sandy, Justin, S, Northern Iowa, 2004-05 Sankey, Bishop, RB, Washington, 2014-15 Santos, Cairo, K, Tulane, 2019 Santoso, Ryan, K, Minnesota, 2019 Saul, Ron, G, Michigan State, 1970-75 Savage, Josh, DE, Utah, 2006 Sawyer, John, TE, Southern Mississippi, 1975-76 Scaife, Bo, TE, Texas, 2005-10 Scanlon, Rich, LB, Syracuse, 2007 Schifino, Jake, WR, Akron, 2002-04 Schillinger, Shann, S, Montana, 2013 Schmidt, Bob, C, Minnesota, 1961-63 Schobel, Bo, DE, Texas Christian, 2004-05 Schommer, Nick, S, North Dakota State, 2010 Schuhmacher, John, G, Southern California, 78-85 Schulters, Lance, S, Hofstra, 2002-04 Schultz, Bill, G, Southern California, 1994 Schwenke, Brian, C, California, 2013-17 Scott, DeQuincy, DE/DT, Southern Mississippi, 2006 Scott, Jake, G, Idaho, 2008-11	90 29 60/67 92 24 55 60 56 32 42 12 39/24 59 57 57 90 69 70 27 67 53 88 76 81	Solomon, Scott, DE, Rice, 2012 Sowells, Rich, DB, Alcorn State, 1977 Spain, Quinton, G, West Virginia, 2015-18 Spears, Anthony, DE, Portland State, 1989 Spence, Julian, S, Huston-Tillotson, 1960-61 Spence, Sean, LB, Miami (Fla.), 2016 Spencer, Chris, G/C, Mississippi, 2013-14 Spencer, Cody, LB, North Texas, 2004-05 Spikes, Jack, RB/K, Texas Christian, 1965 Spillane, Robert, LB, Western Michigan, 2018 Stabler, Ken, QB, Alabama, 1980-81 Stafford, Daimion, S, Nebraska, 2013-16 Stallings, Dennis, LB, Illinois, 1997-98 Stamer, Josh, LB, South Dakota, 2008 Staples, Justin, LB, Illinois, 2014-16 Starks, Randy, DT, Maryland, 2004-07 Steinfeld, AI, G/T, C.W. Post, 1983 Steinkuhler, Dean, G/T, Nebraska, 1984-91 Stemrick, Greg, CB, Colorado State, 1975-82 Stensrud, Mike, DT, Iowa State, 1979-85 Stepnoski, Mark, C, Pittsburgh, 1995-98 Stevens, Craig, TE, California, 2008-15 Stewart, David, T, Mississippi State, 2005-13 Stewart, Josh, WR, Oklahoma State, 2014
73 70 91/73 81/18 73 40 20 7 3 64 95 81 80 57 81 35 52 95 39 62 31 75 62 78 73 53	Sambrailo, Ty, T, Colorado State, 2020 Sampson, Greg, DE/T, Stanford, 1972-78 Sanders, Chris, WR, Ohio State, 1995-2002 Sanderson, Scott, T, Washington State, 1997-2000 Sandy, Justin, S, Northern Iowa, 2004-05 Sankey, Bishop, RB, Washington, 2014-15 Santos, Cairo, K, Tulane, 2019 Santoso, Ryan, K, Minnesota, 2019 Saul, Ron, G, Michigan State, 1970-75 Savage, Josh, DE, Utah, 2006 Sawyer, John, TE, Southern Mississippi, 1975-76 Scaife, Bo, TE, Texas, 2005-10 Scanlon, Rich, LB, Syracuse, 2007 Schifino, Jake, WR, Akron, 2002-04 Schillinger, Shann, S, Montana, 2013 Schmidt, Bob, C, Minnesota, 1961-63 Schobel, Bo, DE, Texas Christian, 2004-05 Schommer, Nick, S, North Dakota State, 2010 Schuhmacher, John, G, Southern California, 78-85 Schulters, Lance, S, Hofstra, 2002-04 Schultz, Bill, G, Southern California, 1994 Schwenke, Brian, C, California, 2013-17 Scott, DeQuincy, DE/DT, Southern Mississippi, 2006 Scott, Jake, G, Idaho, 2008-11 Seale, Eugene, LB, Lamar, 1987-92	90 29 60/67 92 24 55 60 56 32 42 12 39/24 59 57 57 90 69 70 27 67 53 88 76 81 26	Solomon, Scott, DE, Rice, 2012 Sowells, Rich, DB, Alcorn State, 1977 Spain, Quinton, G, West Virginia, 2015-18 Spears, Anthony, DE, Portland State, 1989 Spence, Julian, S, Huston-Tillotson, 1960-61 Spence, Sean, LB, Miami (Fla.), 2016 Spencer, Chris, G/C, Mississippi, 2013-14 Spencer, Cody, LB, North Texas, 2004-05 Spikes, Jack, RB/K, Texas Christian, 1965 Spillane, Robert, LB, Western Michigan, 2018 Stabler, Ken, QB, Alabama, 1980-81 Stafford, Daimion, S, Nebraska, 2013-16 Stallings, Dennis, LB, Illinois, 1997-98 Stamer, Josh, LB, South Dakota, 2008 Staples, Justin, LB, Illinois, 2014-16 Starks, Randy, DT, Maryland, 2004-07 Steinfeld, AI, G/T, C.W. Post, 1983 Steinkuhler, Dean, G/T, Nebraska, 1984-91 Stemrick, Greg, CB, Colorado State, 1975-82 Stensrud, Mike, DT, Iowa State, 1979-85 Stepnoski, Mark, C, Pittsburgh, 1995-98 Stevens, Craig, TE, California, 2008-15 Stewart, David, T, Mississippi State, 2005-13 Stewart, Josh, WR, Oklahoma State, 2014
73 70 91/73 81/18 73 40 20 7 3 64 95 81 80 57 81 35 52 95 39 62 31 75 62 78 73	Sambrailo, Ty, T, Colorado State, 2020 Sampson, Greg, DE/T, Stanford, 1972-78 Sanders, Chris, WR, Ohio State, 1995-2002 Sanderson, Scott, T, Washington State, 1997-2000 Sandy, Justin, S, Northern Iowa, 2004-05 Sankey, Bishop, RB, Washington, 2014-15 Santos, Cairo, K, Tulane, 2019 Santoso, Ryan, K, Minnesota, 2019 Saul, Ron, G, Michigan State, 1970-75 Savage, Josh, DE, Utah, 2006 Sawyer, John, TE, Southern Mississippi, 1975-76 Scaife, Bo, TE, Texas, 2005-10 Scanlon, Rich, LB, Syracuse, 2007 Schifino, Jake, WR, Akron, 2002-04 Schillinger, Shann, S, Montana, 2013 Schmidt, Bob, C, Minnesota, 1961-63 Schobel, Bo, DE, Texas Christian, 2004-05 Schommer, Nick, S, North Dakota State, 2010 Schuhmacher, John, G, Southern California, 78-85 Schulters, Lance, S, Hofstra, 2002-04 Schultz, Bill, G, Southern California, 1994 Schwenke, Brian, C, California, 2013-17 Scott, DeQuincy, DE/DT, Southern Mississippi, 2006 Scott, Jake, G, Idaho, 2008-11	90 29 60/67 92 24 55 60 56 32 42 12 39/24 59 57 57 90 69 70 27 67 53 88 76 81 26 68	Solomon, Scott, DE, Rice, 2012 Sowells, Rich, DB, Alcorn State, 1977 Spain, Quinton, G, West Virginia, 2015-18 Spears, Anthony, DE, Portland State, 1989 Spence, Julian, S, Huston-Tillotson, 1960-61 Spence, Sean, LB, Miami (Fla.), 2016 Spencer, Chris, G/C, Mississippi, 2013-14 Spencer, Cody, LB, North Texas, 2004-05 Spikes, Jack, RB/K, Texas Christian, 1965 Spillane, Robert, LB, Western Michigan, 2018 Stabler, Ken, QB, Alabama, 1980-81 Stafford, Daimion, S, Nebraska, 2013-16 Stallings, Dennis, LB, Illinois, 1997-98 Stamer, Josh, LB, South Dakota, 2008 Staples, Justin, LB, Illinois, 2014-16 Starks, Randy, DT, Maryland, 2004-07 Steinfeld, AI, G/T, C.W. Post, 1983 Steinkuhler, Dean, G/T, Nebraska, 1984-91 Stemrick, Greg, CB, Colorado State, 1975-82 Stensrud, Mike, DT, Iowa State, 1979-85 Stepnoski, Mark, C, Pittsburgh, 1995-98 Stevens, Craig, TE, California, 2008-15 Stewart, David, T, Mississippi State, 2005-13 Stewart, Josh, WR, Oklahoma State, 2014 Stewart, Rayna, S/CB, Northern Arizona, 1996-97 Stingily, Byron, T, Louisville, 2011-14
73 70 91/73 81/18 73 40 20 7 3 64 95 81 80 57 81 35 52 95 39 62 31 75 62 78 73 53 21	Sambrailo, Ty, T, Colorado State, 2020 Sampson, Greg, DE/T, Stanford, 1972-78 Sanders, Chris, WR, Ohio State, 1995-2002 Sanderson, Scott, T, Washington State, 1997-2000 Sandy, Justin, S, Northern Iowa, 2004-05 Sankey, Bishop, RB, Washington, 2014-15 Santos, Cairo, K, Tulane, 2019 Santoso, Ryan, K, Minnesota, 2019 Saul, Ron, G, Michigan State, 1970-75 Savage, Josh, DE, Utah, 2006 Sawyer, John, TE, Southern Mississippi, 1975-76 Scaife, Bo, TE, Texas, 2005-10 Scanlon, Rich, LB, Syracuse, 2007 Schiffino, Jake, WR, Akron, 2002-04 Schillinger, Shann, S, Montana, 2013 Schmidt, Bob, C, Minnesota, 1961-63 Schobel, Bo, DE, Texas Christian, 2004-05 Schommer, Nick, S, North Dakota State, 2010 Schuhmacher, John, G, Southern California, 78-85 Schulters, Lance, S, Hofstra, 2002-04 Schultz, Bill, G, Southern California, 1994 Schwenke, Brian, C, California, 2013-17 Scott, DeQuincy, DE/DT, Southern Mississippi, 2006 Scott, Jake, G, Idaho, 2008-11 Seale, Eugene, LB, Lamar, 1987-92 Searcy, Da'Norris, S, North Carolina, 2015-17	90 29 60/67 92 24 55 60 56 32 42 12 39/24 59 57 57 90 69 70 27 67 53 88 76 81 26 68 61	Solomon, Scott, DE, Rice, 2012 Sowells, Rich, DB, Alcorn State, 1977 Spain, Quinton, G, West Virginia, 2015-18 Spears, Anthony, DE, Portland State, 1989 Spence, Julian, S, Huston-Tillotson, 1960-61 Spence, Sean, LB, Miami (Fla.), 2016 Spencer, Chris, G/C, Mississippi, 2013-14 Spencer, Cody, LB, North Texas, 2004-05 Spikes, Jack, RB/K, Texas Christian, 1965 Spillane, Robert, LB, Western Michigan, 2018 Stabler, Ken, QB, Alabama, 1980-81 Stafford, Daimion, S, Nebraska, 2013-16 Stallings, Dennis, LB, Illinois, 1997-98 Stamer, Josh, LB, South Dakota, 2008 Staples, Justin, LB, Illinois, 2014-16 Starks, Randy, DT, Maryland, 2004-07 Steinfeld, AI, G/T, C.W. Post, 1983 Steinkuhler, Dean, G/T, Nebraska, 1984-91 Stemrick, Greg, CB, Colorado State, 1975-82 Stensrud, Mike, DT, Iowa State, 1979-85 Stepnoski, Mark, C, Pittsburgh, 1995-98 Stevens, Craig, TE, California, 2008-15 Stewart, David, T, Mississippi State, 2005-13 Stewart, Josh, WR, Oklahoma State, 2014 Stewart, Rayna, S/CB, Northern Arizona, 1996-97 Stingily, Byron, T, Louisville, 2011-14 Stinnie, Aaron, G, James Madison, 2018-19
73 70 91/73 81/18 73 40 20 7 3 64 95 81 80 57 81 35 52 95 39 62 31 75 62 78 73 53 21 24	Sambrailo, Ty, T, Colorado State, 2020 Sampson, Greg, DE/T, Stanford, 1972-78 Sanders, Chris, WR, Ohio State, 1995-2002 Sanderson, Scott, T, Washington State, 1997-2000 Sandy, Justin, S, Northern Iowa, 2004-05 Sankey, Bishop, RB, Washington, 2014-15 Santos, Cairo, K, Tulane, 2019 Santoso, Ryan, K, Minnesota, 2019 Saul, Ron, G, Michigan State, 1970-75 Savage, Josh, DE, Utah, 2006 Sawyer, John, TE, Southern Mississippi, 1975-76 Scaife, Bo, TE, Texas, 2005-10 Scanlon, Rich, LB, Syracuse, 2007 Schiffino, Jake, WR, Akron, 2002-04 Schillinger, Shann, S, Montana, 2013 Schmidt, Bob, C, Minnesota, 1961-63 Schobel, Bo, DE, Texas Christian, 2004-05 Schommer, Nick, S, North Dakota State, 2010 Schuhmacher, John, G, Southern California, 78-85 Schulters, Lance, S, Hofstra, 2002-04 Schultz, Bill, G, Southern California, 1994 Schwenke, Brian, C, California, 2013-17 Scott, DeQuincy, DE/DT, Southern Mississippi, 2006 Scott, Jake, G, Idaho, 2008-11 Seale, Eugene, LB, Lamar, 1987-92 Searcy, Da'Norris, S, North Carolina, 2015-17 Sensabaugh, Coty, CB, Clemson, 2012-15	90 29 60/67 92 24 55 60 56 32 42 12 39/24 59 57 57 90 69 70 27 67 53 88 76 81 26 68 61 70	Solomon, Scott, DE, Rice, 2012 Sowells, Rich, DB, Alcorn State, 1977 Spain, Quinton, G, West Virginia, 2015-18 Spears, Anthony, DE, Portland State, 1989 Spence, Julian, S, Huston-Tillotson, 1960-61 Spence, Sean, LB, Miami (Fla.), 2016 Spencer, Chris, G/C, Mississippi, 2013-14 Spencer, Cody, LB, North Texas, 2004-05 Spikes, Jack, RB/K, Texas Christian, 1965 Spillane, Robert, LB, Western Michigan, 2018 Stabler, Ken, QB, Alabama, 1980-81 Stafford, Daimion, S, Nebraska, 2013-16 Stallings, Dennis, LB, Illinois, 1997-98 Stamer, Josh, LB, South Dakota, 2008 Staples, Justin, LB, Illinois, 2014-16 Starks, Randy, DT, Maryland, 2004-07 Steinfeld, AI, G/T, C.W. Post, 1983 Steinkuhler, Dean, G/T, Nebraska, 1984-91 Stemrick, Greg, CB, Colorado State, 1975-82 Stensrud, Mike, DT, Iowa State, 1979-85 Stepnoski, Mark, C, Pittsburgh, 1995-98 Stevens, Craig, TE, California, 2008-15 Stewart, David, T, Mississippi State, 2005-13 Stewart, Josh, WR, Oklahoma State, 2014 Stewart, Rayna, S/CB, Northern Arizona, 1996-97 Stingily, Byron, T, Louisville, 2011-14 Stinnie, Aaron, G, James Madison, 2018-19 Stith, Carel, DT, Nebraska, 1967-69
73 70 91/73 81/18 73 40 20 7 3 64 95 81 80 57 81 35 52 95 39 62 31 75 62 78 73 53 21 24 37/45	Sambrailo, Ty, T, Colorado State, 2020 Sampson, Greg, DE/T, Stanford, 1972-78 Sanders, Chris, WR, Ohio State, 1995-2002 Sanderson, Scott, T, Washington State, 1997-2000 Sandy, Justin, S, Northern Iowa, 2004-05 Sankey, Bishop, RB, Washington, 2014-15 Santos, Cairo, K, Tulane, 2019 Santoso, Ryan, K, Minnesota, 2019 Saul, Ron, G, Michigan State, 1970-75 Savage, Josh, DE, Utah, 2006 Sawyer, John, TE, Southern Mississippi, 1975-76 Scaife, Bo, TE, Texas, 2005-10 Scanlon, Rich, LB, Syracuse, 2007 Schiffino, Jake, WR, Akron, 2002-04 Schillinger, Shann, S, Montana, 2013 Schmidt, Bob, C, Minnesota, 1961-63 Schobel, Bo, DE, Texas Christian, 2004-05 Schommer, Nick, S, North Dakota State, 2010 Schuhmacher, John, G, Southern California, 78-85 Schulters, Lance, S, Hofstra, 2002-04 Schultz, Bill, G, Southern California, 1994 Schwenke, Brian, C, California, 2013-17 Scott, DeQuincy, DE/DT, Southern Mississippi, 2006 Scott, Jake, G, Idaho, 2008-11 Seale, Eugene, LB, Lamar, 1987-92 Searcy, Da'Norris, S, North Carolina, 2015-17 Sensabaugh, Coty, CB, Clemson, 2012-15 Severson, Jeff, S, Cal State-Long Beach, 1973-74	90 29 60/67 92 24 55 60 56 32 42 12 39/24 59 57 57 57 90 69 70 27 67 63 88 76 81 26 68 61 70 88	Solomon, Scott, DE, Rice, 2012 Sowells, Rich, DB, Alcorn State, 1977 Spain, Quinton, G, West Virginia, 2015-18 Spears, Anthony, DE, Portland State, 1989 Spence, Julian, S, Huston-Tillotson, 1960-61 Spence, Sean, LB, Miami (Fla.), 2016 Spencer, Chris, G/C, Mississippi, 2013-14 Spencer, Cody, LB, North Texas, 2004-05 Spikes, Jack, RB/K, Texas Christian, 1965 Spillane, Robert, LB, Western Michigan, 2018 Stabler, Ken, QB, Alabama, 1980-81 Stafford, Daimion, S, Nebraska, 2013-16 Stallings, Dennis, LB, Illinois, 1997-98 Stamer, Josh, LB, South Dakota, 2008 Staples, Justin, LB, Illinois, 2014-16 Starks, Randy, DT, Maryland, 2004-07 Steinfeld, AI, G/T, C.W. Post, 1983 Steinkuhler, Dean, G/T, Nebraska, 1984-91 Stemrick, Greg, CB, Colorado State, 1975-82 Stensrud, Mike, DT, Iowa State, 1979-85 Stepnoski, Mark, C, Pittsburgh, 1995-98 Stevens, Craig, TE, California, 2008-15 Stewart, David, T, Mississippi State, 2005-13 Stewart, Josh, WR, Oklahoma State, 2014 Stewart, Rayna, S/CB, Northern Arizona, 1996-97 Stingily, Byron, T, Louisville, 2011-14 Stinnie, Aaron, G, James Madison, 2018-19
73 70 91/73 81/18 73 40 20 7 3 64 95 81 80 57 81 35 52 95 39 62 31 75 62 78 73 53 21 24 37/45 19	Sambrailo, Ty, T, Colorado State, 2020 Sampson, Greg, DE/T, Stanford, 1972-78 Sanders, Chris, WR, Ohio State, 1995-2002 Sanderson, Scott, T, Washington State, 1997-2000 Sandy, Justin, S, Northern Iowa, 2004-05 Sankey, Bishop, RB, Washington, 2014-15 Santos, Cairo, K, Tulane, 2019 Santoso, Ryan, K, Minnesota, 2019 Saul, Ron, G, Michigan State, 1970-75 Savage, Josh, DE, Utah, 2006 Sawyer, John, TE, Southern Mississippi, 1975-76 Scaife, Bo, TE, Texas, 2005-10 Scanlon, Rich, LB, Syracuse, 2007 Schiffino, Jake, WR, Akron, 2002-04 Schillinger, Shann, S, Montana, 2013 Schobel, Bo, DE, Texas Christian, 2004-05 Schommer, Nick, S, North Dakota State, 2010 Schuhmacher, John, G, Southern California, 78-85 Schulters, Lance, S, Hofstra, 2002-04 Schultz, Bill, G, Southern California, 1994 Schwenke, Brian, C, California, 2013-17 Scott, DeQuincy, DE/DT, Southern Mississippi, 2006 Scott, Jake, G, Idaho, 2008-11 Seale, Eugene, LB, Lamar, 1987-92 Searcy, Da'Norris, S, North Carolina, 2015-17 Sensabaugh, Coty, CB, Clemson, 2012-15 Severson, Jeff, S, Cal State-Long Beach, 1973-74 Sharpe, Tajaé, WR, Massachusetts, 2016-19	90 29 60/67 92 24 55 60 56 32 42 12 39/24 59 57 57 90 69 70 27 67 53 88 76 81 26 68 61 70	Solomon, Scott, DE, Rice, 2012 Sowells, Rich, DB, Alcorn State, 1977 Spain, Quinton, G, West Virginia, 2015-18 Spears, Anthony, DE, Portland State, 1989 Spence, Julian, S, Huston-Tillotson, 1960-61 Spence, Sean, LB, Miami (Fla.), 2016 Spencer, Chris, G/C, Mississippi, 2013-14 Spencer, Cody, LB, North Texas, 2004-05 Spikes, Jack, RB/K, Texas Christian, 1965 Spillane, Robert, LB, Western Michigan, 2018 Stabler, Ken, QB, Alabama, 1980-81 Stafford, Daimion, S, Nebraska, 2013-16 Stallings, Dennis, LB, Illinois, 1997-98 Stamer, Josh, LB, South Dakota, 2008 Staples, Justin, LB, Illinois, 2014-16 Starks, Randy, DT, Maryland, 2004-07 Steinfeld, AI, G/T, C.W. Post, 1983 Steinkuhler, Dean, G/T, Nebraska, 1984-91 Stemrick, Greg, CB, Colorado State, 1975-82 Stensrud, Mike, DT, Iowa State, 1979-85 Stepnoski, Mark, C, Pittsburgh, 1995-98 Stevens, Craig, TE, California, 2008-15 Stewart, David, T, Mississippi State, 2005-13 Stewart, Josh, WR, Oklahoma State, 2014 Stewart, Rayna, S/CB, Northern Arizona, 1996-97 Stingily, Byron, T, Louisville, 2011-14 Stinnie, Aaron, G, James Madison, 2018-19 Stith, Carel, DT, Nebraska, 1967-69
73 70 91/73 81/18 73 40 20 7 3 64 95 81 80 57 81 35 52 95 39 62 31 75 62 78 73 53 21 24 37/45 19 59	Sambrailo, Ty, T, Colorado State, 2020 Sampson, Greg, DE/T, Stanford, 1972-78 Sanders, Chris, WR, Ohio State, 1995-2002 Sanderson, Scott, T, Washington State, 1997-2000 Sandy, Justin, S, Northern Iowa, 2004-05 Sankey, Bishop, RB, Washington, 2014-15 Santos, Cairo, K, Tulane, 2019 Santoso, Ryan, K, Minnesota, 2019 Saul, Ron, G, Michigan State, 1970-75 Savage, Josh, DE, Utah, 2006 Sawyer, John, TE, Southern Mississippi, 1975-76 Scaife, Bo, TE, Texas, 2005-10 Scanlon, Rich, LB, Syracuse, 2007 Schiffino, Jake, WR, Akron, 2002-04 Schillinger, Shann, S, Montana, 2013 Schmidt, Bob, C, Minnesota, 1961-63 Schobel, Bo, DE, Texas Christian, 2004-05 Schommer, Nick, S, North Dakota State, 2010 Schuhmacher, John, G, Southern California, 78-85 Schulters, Lance, S, Hofstra, 2002-04 Schultz, Bill, G, Southern California, 1994 Schwenke, Brian, C, California, 2013-17 Scott, DeQuincy, DE/DT, Southern Mississippi, 2006 Scott, Jake, G, Idaho, 2008-11 Seale, Eugene, LB, Lamar, 1987-92 Searcy, Da'Norris, S, North Carolina, 2015-17 Sensabaugh, Coty, CB, Clemson, 2012-15 Severson, Jeff, S, Cal State-Long Beach, 1973-74 Sharpe, Tajaé, WR, Massachusetts, 2016-19 Shaw, Tim, LB, Penn State, 2010-12	90 29 60/67 92 24 55 60 56 32 42 12 39/24 59 57 57 57 90 69 70 27 67 63 88 76 81 26 68 61 70 88 69	Solomon, Scott, DE, Rice, 2012 Sowells, Rich, DB, Alcorn State, 1977 Spain, Quinton, G, West Virginia, 2015-18 Spears, Anthony, DE, Portland State, 1989 Spence, Julian, S, Huston-Tillotson, 1960-61 Spence, Sean, LB, Miami (Fla.), 2016 Spencer, Chris, G/C, Mississippi, 2013-14 Spencer, Cody, LB, North Texas, 2004-05 Spikes, Jack, RB/K, Texas Christian, 1965 Spillane, Robert, LB, Western Michigan, 2018 Stabler, Ken, QB, Alabama, 1980-81 Stafford, Daimion, S, Nebraska, 2013-16 Stallings, Dennis, LB, Illinois, 1997-98 Stamer, Josh, LB, South Dakota, 2008 Staples, Justin, LB, Illinois, 2014-16 Starks, Randy, DT, Maryland, 2004-07 Steinfeld, AI, G/T, C.W. Post, 1983 Steinkuhler, Dean, G/T, Nebraska, 1984-91 Stemrick, Greg, CB, Colorado State, 1975-82 Stensrud, Mike, DT, lowa State, 1979-85 Stepnoski, Mark, C, Pittsburgh, 1995-98 Stevens, Craig, TE, California, 2008-15 Stewart, David, T, Mississippi State, 2005-13 Stewart, Josh, WR, Oklahoma State, 2014 Stewart, Rayna, S/CB, Northern Arizona, 1996-97 Stingily, Byron, T, Louisville, 2011-14 Stinnie, Aaron, G, James Madison, 2018-19 Stith, Carel, DT, Nebraska, 1967-69 Stocker, Luke, TE, Tennessee, 2017-18 Stoepel, Terry, T, Tulsa, 1970
73 70 91/73 81/18 73 40 20 7 3 64 95 81 80 57 81 35 52 95 39 62 31 75 62 78 73 53 21 24 37/45 19 59 96	Sambrailo, Ty, T, Colorado State, 2020 Sampson, Greg, DE/T, Stanford, 1972-78 Sanders, Chris, WR, Ohio State, 1995-2002 Sanderson, Scott, T, Washington State, 1997-2000 Sandy, Justin, S, Northern Iowa, 2004-05 Sankey, Bishop, RB, Washington, 2014-15 Santos, Cairo, K, Tulane, 2019 Santoso, Ryan, K, Minnesota, 2019 Saul, Ron, G, Michigan State, 1970-75 Savage, Josh, DE, Utah, 2006 Sawyer, John, TE, Southern Mississippi, 1975-76 Scaife, Bo, TE, Texas, 2005-10 Scanlon, Rich, LB, Syracuse, 2007 Schiffino, Jake, WR, Akron, 2002-04 Schillinger, Shann, S, Montana, 2013 Schobel, Bo, DE, Texas Christian, 2004-05 Schommer, Nick, S, North Dakota State, 2010 Schuhmacher, John, G, Southern California, 78-85 Schulters, Lance, S, Hofstra, 2002-04 Schultz, Bill, G, Southern California, 1994 Schwenke, Brian, C, California, 2013-17 Scott, DeQuincy, DE/DT, Southern Mississippi, 2006 Scott, Jake, G, Idaho, 2008-11 Seale, Eugene, LB, Lamar, 1987-92 Searcy, Da'Norris, S, North Carolina, 2015-17 Sensabaugh, Coty, CB, Clemson, 2012-15 Severson, Jeff, S, Cal State-Long Beach, 1973-74 Sharpe, Tajaé, WR, Massachusetts, 2016-19 Shaw, Tim, LB, Penn State, 2010-12 Sheppard, Malcolm, DT, Arkansas, 2010-11	90 29 60/67 92 24 55 60 56 32 42 12 39/24 59 57 57 57 90 69 70 27 67 53 88 76 81 26 68 61 70 88 69 36	Solomon, Scott, DE, Rice, 2012 Sowells, Rich, DB, Alcorn State, 1977 Spain, Quinton, G, West Virginia, 2015-18 Spears, Anthony, DE, Portland State, 1989 Spence, Julian, S, Huston-Tillotson, 1960-61 Spence, Sean, LB, Miami (Fla.), 2016 Spencer, Chris, G/C, Mississippi, 2013-14 Spencer, Cody, LB, North Texas, 2004-05 Spikes, Jack, RB/K, Texas Christian, 1965 Spillane, Robert, LB, Western Michigan, 2018 Stabler, Ken, QB, Alabama, 1980-81 Stafford, Daimion, S, Nebraska, 2013-16 Stallings, Dennis, LB, Illinois, 1997-98 Stamer, Josh, LB, South Dakota, 2008 Staples, Justin, LB, Illinois, 2014-16 Starks, Randy, DT, Maryland, 2004-07 Steinfeld, AI, G/T, C.W. Post, 1983 Steinkuhler, Dean, G/T, Nebraska, 1984-91 Stemrick, Greg, CB, Colorado State, 1975-82 Stensrud, Mike, DT, Iowa State, 1979-85 Stepnoski, Mark, C, Pittsburgh, 1995-98 Stevens, Craig, TE, California, 2008-15 Stewart, David, T, Mississippi State, 2005-13 Stewart, Josh, WR, Oklahoma State, 2014 Stewart, Rayna, S/CB, Northern Arizona, 1996-97 Stingily, Byron, T, Louisville, 2011-14 Stinnie, Aaron, G, James Madison, 2018-19 Stith, Carel, DT, Nebraska, 1967-69 Stocker, Luke, TE, Tennessee, 2017-18 Stoepel, Terry, T, Tulsa, 1970 Stone, Donnie, RB, Arkansas, 1966
73 70 91/73 81/18 73 40 20 7 3 64 95 81 80 57 81 35 52 95 39 62 31 75 62 78 73 53 21 24 37/45 19 59	Sambrailo, Ty, T, Colorado State, 2020 Sampson, Greg, DE/T, Stanford, 1972-78 Sanders, Chris, WR, Ohio State, 1995-2002 Sanderson, Scott, T, Washington State, 1997-2000 Sandy, Justin, S, Northern Iowa, 2004-05 Sankey, Bishop, RB, Washington, 2014-15 Santos, Cairo, K, Tulane, 2019 Santoso, Ryan, K, Minnesota, 2019 Saul, Ron, G, Michigan State, 1970-75 Savage, Josh, DE, Utah, 2006 Sawyer, John, TE, Southern Mississippi, 1975-76 Scaife, Bo, TE, Texas, 2005-10 Scanlon, Rich, LB, Syracuse, 2007 Schiffino, Jake, WR, Akron, 2002-04 Schillinger, Shann, S, Montana, 2013 Schmidt, Bob, C, Minnesota, 1961-63 Schobel, Bo, DE, Texas Christian, 2004-05 Schommer, Nick, S, North Dakota State, 2010 Schuhmacher, John, G, Southern California, 78-85 Schulters, Lance, S, Hofstra, 2002-04 Schultz, Bill, G, Southern California, 1994 Schwenke, Brian, C, California, 2013-17 Scott, DeQuincy, DE/DT, Southern Mississippi, 2006 Scott, Jake, G, Idaho, 2008-11 Seale, Eugene, LB, Lamar, 1987-92 Searcy, Da'Norris, S, North Carolina, 2015-17 Sensabaugh, Coty, CB, Clemson, 2012-15 Severson, Jeff, S, Cal State-Long Beach, 1973-74 Sharpe, Tajaé, WR, Massachusetts, 2016-19 Shaw, Tim, LB, Penn State, 2010-12	90 29 60/67 92 24 55 60 56 32 42 12 39/24 59 57 57 90 69 70 27 67 53 88 76 81 26 68 61 70 88 69 36 68	Solomon, Scott, DE, Rice, 2012 Sowells, Rich, DB, Alcorn State, 1977 Spain, Quinton, G, West Virginia, 2015-18 Spears, Anthony, DE, Portland State, 1989 Spence, Julian, S, Huston-Tillotson, 1960-61 Spence, Sean, LB, Miami (Fla.), 2016 Spencer, Chris, G/C, Mississippi, 2013-14 Spencer, Cody, LB, North Texas, 2004-05 Spikes, Jack, RB/K, Texas Christian, 1965 Spillane, Robert, LB, Western Michigan, 2018 Stabler, Ken, QB, Alabama, 1980-81 Stafford, Daimion, S, Nebraska, 2013-16 Stallings, Dennis, LB, Illinois, 1997-98 Stamer, Josh, LB, South Dakota, 2008 Staples, Justin, LB, Illinois, 2014-16 Starks, Randy, DT, Maryland, 2004-07 Steinfeld, AI, G/T, C.W. Post, 1983 Steinkuhler, Dean, G/T, Nebraska, 1984-91 Stemrick, Greg, CB, Colorado State, 1975-82 Stensrud, Mike, DT, Iowa State, 1979-85 Stepnoski, Mark, C, Pittsburgh, 1995-98 Stevens, Craig, TE, California, 2008-15 Stewart, David, T, Mississippi State, 2005-13 Stewart, Josh, WR, Oklahoma State, 2014 Stewart, Rayna, S/CB, Northern Arizona, 1996-97 Stingily, Byron, T, Louisville, 2011-14 Stinnie, Aaron, G, James Madison, 2018-19 Stith, Carel, DT, Nebraska, 1967-69 Stocker, Luke, TE, Tennessee, 2017-18 Stoepel, Terry, T, Tulsa, 1970 Stone, Donnie, RB, Arkansas, 1966 Stotter, Rich, LB, Houston, 1968
73 70 91/73 81/18 73 40 20 7 3 64 95 81 80 57 81 35 52 95 39 62 31 75 62 78 73 53 21 24 37/45 19 59 96	Sambrailo, Ty, T, Colorado State, 2020 Sampson, Greg, DE/T, Stanford, 1972-78 Sanders, Chris, WR, Ohio State, 1995-2002 Sanderson, Scott, T, Washington State, 1997-2000 Sandy, Justin, S, Northern Iowa, 2004-05 Sankey, Bishop, RB, Washington, 2014-15 Santos, Cairo, K, Tulane, 2019 Santoso, Ryan, K, Minnesota, 2019 Saul, Ron, G, Michigan State, 1970-75 Savage, Josh, DE, Utah, 2006 Sawyer, John, TE, Southern Mississippi, 1975-76 Scaife, Bo, TE, Texas, 2005-10 Scanlon, Rich, LB, Syracuse, 2007 Schiffino, Jake, WR, Akron, 2002-04 Schillinger, Shann, S, Montana, 2013 Schobel, Bo, DE, Texas Christian, 2004-05 Schommer, Nick, S, North Dakota State, 2010 Schuhmacher, John, G, Southern California, 78-85 Schulters, Lance, S, Hofstra, 2002-04 Schultz, Bill, G, Southern California, 1994 Schwenke, Brian, C, California, 2013-17 Scott, DeQuincy, DE/DT, Southern Mississippi, 2006 Scott, Jake, G, Idaho, 2008-11 Seale, Eugene, LB, Lamar, 1987-92 Searcy, Da'Norris, S, North Carolina, 2015-17 Sensabaugh, Coty, CB, Clemson, 2012-15 Severson, Jeff, S, Cal State-Long Beach, 1973-74 Sharpe, Tajaé, WR, Massachusetts, 2016-19 Shaw, Tim, LB, Penn State, 2010-12 Sheppard, Malcolm, DT, Arkansas, 2010-11	90 29 60/67 92 24 55 60 56 32 42 12 39/24 59 57 57 90 69 70 27 67 53 88 76 81 26 68 61 70 88 69 36 68 74	Solomon, Scott, DE, Rice, 2012 Sowells, Rich, DB, Alcorn State, 1977 Spain, Quinton, G, West Virginia, 2015-18 Spears, Anthony, DE, Portland State, 1989 Spence, Julian, S, Huston-Tillotson, 1960-61 Spence, Sean, LB, Miami (Fla.), 2016 Spencer, Chris, G/C, Mississippi, 2013-14 Spencer, Cody, LB, North Texas, 2004-05 Spikes, Jack, RB/K, Texas Christian, 1965 Spillane, Robert, LB, Western Michigan, 2018 Stabler, Ken, QB, Alabama, 1980-81 Stafford, Daimion, S, Nebraska, 2013-16 Stallings, Dennis, LB, Illinois, 1997-98 Stamer, Josh, LB, South Dakota, 2008 Staples, Justin, LB, Illinois, 2014-16 Starks, Randy, DT, Maryland, 2004-07 Steinfeld, AI, G/T, C.W. Post, 1983 Steinkuhler, Dean, G/T, Nebraska, 1984-91 Stemrick, Greg, CB, Colorado State, 1975-82 Stensrud, Mike, DT, Iowa State, 1979-85 Stepnoski, Mark, C, Pittsburgh, 1995-98 Stevens, Craig, TE, California, 2008-15 Stewart, David, T, Mississippi State, 2005-13 Stewart, Josh, WR, Oklahoma State, 2014 Stewart, Rayna, S/CB, Northern Arizona, 1996-97 Stingily, Byron, T, Louisville, 2011-14 Stinnie, Aaron, G, James Madison, 2018-19 Stith, Carel, DT, Nebraska, 1967-69 Stocker, Luke, TE, Tennessee, 2017-18 Stoepel, Terry, T, Tulsa, 1970 Stone, Donnie, RB, Arkansas, 1966 Stotter, Rich, LB, Houston, 1968 Strahan, Arthur, DE, Texas Southern, 1965
73 70 91/73 81/18 73 40 20 7 3 64 95 81 80 57 81 35 52 95 39 62 31 75 62 78 73 53 21 24 37/45 19 59 96 80 74	Sambrailo, Ty, T, Colorado State, 2020 Sampson, Greg, DE/T, Stanford, 1972-78 Sanders, Chris, WR, Ohio State, 1995-2002 Sanderson, Scott, T, Washington State, 1997-2000 Sandy, Justin, S, Northern lowa, 2004-05 Sankey, Bishop, RB, Washington, 2014-15 Santos, Cairo, K, Tulane, 2019 Santoso, Ryan, K, Minnesota, 2019 Saul, Ron, G, Michigan State, 1970-75 Savage, Josh, DE, Utah, 2006 Sawyer, John, TE, Southern Mississippi, 1975-76 Scaife, Bo, TE, Texas, 2005-10 Scanlon, Rich, LB, Syracuse, 2007 Schiffino, Jake, WR, Akron, 2002-04 Schillinger, Shann, S, Montana, 2013 Schmidt, Bob, C, Minnesota, 1961-63 Schobel, Bo, DE, Texas Christian, 2004-05 Schommer, Nick, S, North Dakota State, 2010 Schulters, Lance, S, Hofstra, 2002-04 Schultz, Bill, G, Southern California, 78-85 Schulters, Lance, S, Hofstra, 2002-04 Schultz, Bill, G, Southern California, 1994 Schwenke, Brian, C, California, 2013-17 Scott, DeQuincy, DE/DT, Southern Mississippi, 2006 Scott, Jake, G, Idaho, 2008-11 Seale, Eugene, LB, Lamar, 1987-92 Searcy, Da'Norris, S, North Carolina, 2015-17 Sensabaugh, Coty, CB, Clemson, 2012-15 Severson, Jeff, S, Cal State-Long Beach, 1973-74 Sharpe, Tajaé, WR, Massachusetts, 2016-19 Shaw, Tim, LB, Penn State, 2010-12 Sheppard, Malcolm, DT, Arkansas, 2010-11 Shiancoe, Visanthe, TE, Morgan State, 2013 Shirkey, George, DT, Stephen F. Austin, 1960-61	90 29 60/67 92 24 55 60 56 32 42 12 39/24 59 57 57 90 69 70 27 67 53 88 76 81 26 68 61 70 88 69 36 68 74 53/56	Solomon, Scott, DE, Rice, 2012 Sowells, Rich, DB, Alcorn State, 1977 Spain, Quinton, G, West Virginia, 2015-18 Spears, Anthony, DE, Portland State, 1989 Spence, Julian, S, Huston-Tillotson, 1960-61 Spence, Sean, LB, Miami (Fla.), 2016 Spencer, Chris, G/C, Mississippi, 2013-14 Spencer, Cody, LB, North Texas, 2004-05 Spikes, Jack, RB/K, Texas Christian, 1965 Spillane, Robert, LB, Western Michigan, 2018 Stabler, Ken, QB, Alabama, 1980-81 Stafford, Daimion, S, Nebraska, 2013-16 Stallings, Dennis, LB, Illinois, 1997-98 Stamer, Josh, LB, South Dakota, 2008 Staples, Justin, LB, Illinois, 2014-16 Starks, Randy, DT, Maryland, 2004-07 Steinfeld, AI, G/T, C.W. Post, 1983 Steinkuhler, Dean, G/T, Nebraska, 1984-91 Stemrick, Greg, CB, Colorado State, 1975-82 Stensrud, Mike, DT, Iowa State, 1979-85 Stepnoski, Mark, C, Pittsburgh, 1995-98 Stevens, Craig, TE, California, 2008-15 Stewart, David, T, Mississippi State, 2005-13 Stewart, Josh, WR, Oklahoma State, 2014 Stewart, Rayna, S/CB, Northern Arizona, 1996-97 Stingily, Byron, T, Louisville, 2011-14 Stinnie, Aaron, G, James Madison, 2018-19 Stith, Carel, DT, Nebraska, 1967-69 Stocker, Luke, TE, Tennessee, 2017-18 Stoepel, Terry, T, Tulsa, 1970 Stone, Donnie, RB, Arkansas, 1966 Stotter, Rich, LB, Houston, 1968 Strahan, Arthur, DE, Texas Southern, 1965 Stringer, Art, LB, Ball State, 1977-81
73 70 91/73 81/18 73 40 20 7 3 64 95 81 80 57 81 35 52 95 39 62 31 75 62 78 73 53 21 24 37/45 19 59 96 80	Sambrailo, Ty, T, Colorado State, 2020 Sampson, Greg, DE/T, Stanford, 1972-78 Sanders, Chris, WR, Ohio State, 1995-2002 Sanderson, Scott, T, Washington State, 1997-2000 Sandy, Justin, S, Northern Iowa, 2004-05 Sankey, Bishop, RB, Washington, 2014-15 Santos, Cairo, K, Tulane, 2019 Santoso, Ryan, K, Minnesota, 2019 Saul, Ron, G, Michigan State, 1970-75 Savage, Josh, DE, Utah, 2006 Sawyer, John, TE, Southern Mississippi, 1975-76 Scaife, Bo, TE, Texas, 2005-10 Scanlon, Rich, LB, Syracuse, 2007 Schiffino, Jake, WR, Akron, 2002-04 Schillinger, Shann, S, Montana, 2013 Schmidt, Bob, C, Minnesota, 1961-63 Schobel, Bo, DE, Texas Christian, 2004-05 Schommer, Nick, S, North Dakota State, 2010 Schuhmacher, John, G, Southern California, 78-85 Schulters, Lance, S, Hofstra, 2002-04 Schultz, Bill, G, Southern California, 1994 Schwenke, Brian, C, California, 2013-17 Scott, DeQuincy, DE/DT, Southern Mississippi, 2006 Scott, Jake, G, Idaho, 2008-11 Seale, Eugene, LB, Lamar, 1987-92 Searcy, Da'Norris, S, North Carolina, 2015-17 Sensabaugh, Coty, CB, Clemson, 2012-15 Severson, Jeff, S, Cal State-Long Beach, 1973-74 Sharpe, Tajaé, WR, Massachusetts, 2016-19 Shaw, Tim, LB, Penn State, 2010-12 Sheppard, Malcolm, DT, Arkansas, 2010-11 Shiancoe, Visanthe, TE, Morgan State, 2013	90 29 60/67 92 24 55 60 56 32 42 12 39/24 59 57 57 90 69 70 27 67 53 88 76 81 26 68 61 70 88 69 36 68 74	Solomon, Scott, DE, Rice, 2012 Sowells, Rich, DB, Alcorn State, 1977 Spain, Quinton, G, West Virginia, 2015-18 Spears, Anthony, DE, Portland State, 1989 Spence, Julian, S, Huston-Tillotson, 1960-61 Spence, Sean, LB, Miami (Fla.), 2016 Spencer, Chris, G/C, Mississippi, 2013-14 Spencer, Cody, LB, North Texas, 2004-05 Spikes, Jack, RB/K, Texas Christian, 1965 Spillane, Robert, LB, Western Michigan, 2018 Stabler, Ken, QB, Alabama, 1980-81 Stafford, Daimion, S, Nebraska, 2013-16 Stallings, Dennis, LB, Illinois, 1997-98 Stamer, Josh, LB, South Dakota, 2008 Staples, Justin, LB, Illinois, 2014-16 Starks, Randy, DT, Maryland, 2004-07 Steinfeld, AI, G/T, C.W. Post, 1983 Steinkuhler, Dean, G/T, Nebraska, 1984-91 Stemrick, Greg, CB, Colorado State, 1975-82 Stensrud, Mike, DT, Iowa State, 1979-85 Stepnoski, Mark, C, Pittsburgh, 1995-98 Stevens, Craig, TE, California, 2008-15 Stewart, David, T, Mississippi State, 2005-13 Stewart, Josh, WR, Oklahoma State, 2014 Stewart, Rayna, S/CB, Northern Arizona, 1996-97 Stingily, Byron, T, Louisville, 2011-14 Stinnie, Aaron, G, James Madison, 2018-19 Stith, Carel, DT, Nebraska, 1967-69 Stocker, Luke, TE, Tennessee, 2017-18 Stoepel, Terry, T, Tulsa, 1970 Stone, Donnie, RB, Arkansas, 1966 Stotter, Rich, LB, Houston, 1968 Strahan, Arthur, DE, Texas Southern, 1965

68/76/75 98	Stroth, Vince, G, Brigham Young, 1987-88 Studaway, Mark, DE, Tennessee, 1984	56 96	Underwood, Olen, LB, Texas, 1966-70 Urban, Brent, DE, Virginia, 2019
68 62	Studdard, Les, C, Texas, 1983 Sturm, Jerry, C, Illinois, 1971		V
8/4	Succop, Ryan, K, South Carolina, 2014-19	24	Vaccaro, Kenny, S, Texas, 2018-20
22	Suci, Bob, S, Michigan State, 1962	45	Valentine, Ira, RB, Texas A&M, 1987
76 7/8	Suggs, Walt, T, Mississippi State, 1962-71 Sullivan, Kent, P, California-Lutheran, 1991, 1993	93	Vanden Bosch, Kyle, DE, Nebraska, 2005-09
8	Superick, Steve, P, West Virginia*, 1987	73	Vanoy, Vernon, DT, Kansas, 1973
89	Supernaw, Phillip, TE, Ouachita Baptist, 2015-17	99	Veal, Demetrin, DT, Tennessee, 2007
40	Sutton, Mickey, S, Auburn, 1966	71/75 61	Veasey, Craig, DT/DE, Houston, 1992-93, 1995 Velasco, Fernando, C/G, Georgia, 2009-12
93	Sutton, Mike, DE, Louisiana State, 1998	88	Verhulst, Chris, TE, Chico State, 1988-89
76 07	Svitek, Will, T, Stanford, 2014	20	Verner, Alterraun, CB, UCLA, 2010-13
87 64	Swaim, Geoff, TE, Texas, 2020 Swatland, Dick, G, Notre Dame, 1968	96	Vickerson, Kevin, DT, Michigan State, 2007-09
0-1	Chanana, Blor, C, None Bame, 1000	34	Viltz, Theo, CB, Southern California, 1966
	Т	50 31	Vogel, Paul, LB, South Carolina*, 1987 Voight, Mike, RB, North Carolina, 1977
61	Talamini, Bob, G, Kentucky, 1960-67	12/7	Volek, Billy, QB, Fresno State, 2000-06
17	Tannehill, Ryan, QB, Texas A&M, 2019-20	12,1	Tolon, Diny, QB, 1 rooms state, 2000 00
11	Tanney, Alex, QB, Monmouth, 2015-17		W
93	Tart, Teair, DT, Florida International, 2020	36	Waddell, Michael, CB, North Carolina, 2004-06
80	Tasker, Steve, WR, Northwestern, 1985-86	19	Wade, Bobby, WR, Arizona, 2005-06
28 41	Tatum, Jack, DB, Ohio State, 1980 Tavai, J.R., LB, Southern California, 2015	53	Wainscott, Lloyd, LB, Texas, 1969-70
42	Taylor, Altie, RB, Utah State, 1976	91	Wake, Cameron, OLB, Penn State, 2019
87	Taylor, Lionel, WR, New Mexico Highlands, 1967-68	93 42	Walker D'Andre OLB Coorgin 2010
70/77	Taylor, Malcolm, DE, Tennessee State, 1982-83, '86	82	Walker, D'Andre, OLB, Georgia, 2019 Walker, Delanie, TE, Central Missouri, 2013-19
13	Taylor, Taywan, WR, Western Kentucky, 2017-18	25	Walker, Denard, CB, Louisiana State, 1997-2000
71 82	Teeter, Mike, DE, Michigan, 1993-94 Thigpen, Yancey, WR, Winston-Salem State, 1998-2000	96	Walker, Gary, DT, Auburn, 1995-98
02 28	Thomas, Bill, RB, Boston College, 1973	29	Walker, Joe, S, Nebraska, 2001
36	Thomas, Dee, CB, Nicholls State, 1990	77 45	Walker, Rod, DT, Troy State, 2000
89	Thomas, Earl, WR/TE, Houston, 1976	15 52	Walker, Wayne, K, N.W. Louisiana, 1968 Wallace, Aaron, OLB, UCLA, 2016-18
35	Thomas, Jemea, DB, Georgia Tech, 2014	89	Wallace, Cooper, TE, Auburn, 2006
94 74	Thomas, Juqua, DE, Oklahoma State, 2001-04	35	Wallace, Ray, FB, Purdue, 1986-87
20	Thomas, Lee, DE, Jackson State, 1975 Thomas, Rodney, RB, Texas A&M, 1995-98	64	Wallner, Fred, G, Notre Dame, 1960
16	Thomas, Sloan, WR, Texas, 2005		Walls, Herkie, WR, Texas, 1983-85
70	Thomas, Stan, T, Texas, 1993-95	32 87	Walsh, Ward, RB, Colorado, 1971-72 Walter, Kevin, WR, Eastern Michigan, 2013
28	Thomaselli, Rich, RB, West Virginia-Wesleyan, 1981-82	83	Walters, Joey, WR, Clemson, 1987
28 28/37	Thompson, Emmuel, CB, Texas A&I*, 1987 Thompson, Lamont, S, Washington State, 2003-06	77	Walton, Sam, T, East Texas State, 1971
26/3 <i>1</i> 84	Thompson, Taylor, TE, Southern Methodist, 2012-14	64	Wand, Seth, T, N.W. Missouri State, 2006
51	Thompson, Ted, LB, Southern Methodist, 1975-84	70	Warmack, Chance, G, Alabama, 2013-16
50	Thornton, David, LB, North Carolina, 2006-10	26/29 85	Washington, Leon, RB, Florida State, 2013-14 Washington, Nate, WR, Tiffin, 2009-14
80	Thornton, James, TE, Cal State-Fullerton, 1995	53/59	Washington, Ted, LB, Mississippi Valley, 1973-82
78 18	Thornton, John, DT, West Virginia, 1999-2002 Thurman, Andrae, WR, Southern Oregon, 2005	23	Washington, Vic, RB, Wyoming, 1974
58	Thweatt, Byron, LB, Virginia, 2001	57	Watson, Ed, LB, Grambling, 1969
78	Tilleman, Mike, DT, Montana, 1971-72	38	Webb, B.W., CB, William & Mary, 2015 Webster, George, LB, Michigan State, 1967-72
33/32	Tillman, Spencer , RB, Oklahoma, 1987-88, 1992-94	90 3	Weeden, Brandon, QB, Oklahoma State, 2017
47	Tobin, Bill, RB, Missouri, 1963	14	Weems, Eric, WR, Bethune-Cookman, 2017
44 42	Tolar, Charles, RB, N.W. Louisiana, 1960-66 Tolbert, Jim, CB, Lincoln, 1972	86	Wegener, Bucky, DT, Missouri, 1962-63
11	Tolliver, Billy Joe, QB, Texas Tech, 1994	28	Weger, Mike, S, Bowling Green, 1976-77
49	Toone, Spencer, LB, Utah, 2006	20 88	Wellman, Gary, W.R. Southern California, 1001,04
76	Towns, Morris, T, Missouri, 1977-83	56	Wellman, Gary, WR, Southern California, 1991-94 Wells, Ray, LB, Arizona, 2003
47 70	Trammell, Allen, S, Florida, 1966	70	Wells, Robert, T, J.C. Smith, 1972
79 41	Trask, Orville, DT, Rice, 1960-61 Trawick, Brynden, S, Troy, 2017-18	41	Wells, Terence, RB, Southern Mississippi, 1974
79	Tretola, Sebastian, G, Arkansas, 2016	35	West, Terrance, RB, Towson, 2015
86/84	Troupe, Ben, TE, Florida, 2004-07	15	Westbrook-Ikhine, Nick, WR, Indiana, 2020
10	Trull, Don, QB, Baylor, 1964-69	63 33	Wharton, Hogan, G, Houston, 1960-63 White, Bob, RB, Ohio State, 1960
98 20	Tuatagaloa, Natu, DT/DE, California, 1995	79	White, Jim, DE, Colorado State, 1974-75
20 55	Tullis, Willie, DB, Troy State, 1981-84 Tulloch, Stephen, LB, N.C. State, 2006-10	86	White, John, TE, Texas Southern, 1960-61
95	Turner, Dwain, DT, Rice*, 1987	25	White, LenDale, RB, Southern California, 2006-09
59	Turner, Rob, C/G, New Mexico, 2013	44 79	White, Lorenzo, RB, Michigan State, 1988-94
86	Turzilli, Andrew, WR, Rutgers, 2015	79 29	White, Marcus, DT, Murray State, 2005 White, Robert, CB, Lamar*, 1987
		12	Whitehurst, Charlie, QB, Clemson, 2014-15
	<u>U</u>	79	Whitley, Wilson, DT, Houston, 1983

ALL-TIME PLAYER ROSTER

38	Whittington, C.L., FS, Prairie View, 1974-78	12	Witkowski, John, QB, Columbia, 1986-87
89	Wick, Cole, TE, Incarnate Word, 2018	67	Wittenborn, John, G, S.E. Missouri, 1964-68
63	Wilkerson, Doug, G, North Carolina Central, 1970	96	Woods, AI, NT, Louisiana State, 2014-16
42	Williams, Armon, S/LB, Arizona, 1997	75	Woods, Antwaun, NT, Southern California, 2016
41	Williams, Cary, CB, Washburn, 2008-09	80	Woods, Glenn, DT, Prairie View, 1969
17	Williams, Damian, WR, Southern California, 2010-13	49	Woods, LeVar, LB, Iowa, 2006-07
73	Williams, David, T, Florida, 1989-95	42	Woods, Robert, WR, Grambling, 1978
69	Williams, Doug, T/G, Texas A&M, 1986-88	5	Woodside, Logan, QB, Toledo, 2020
87	Williams, Jamie, TE, Nebraska, 1984-88	59	Woodyard, Wesley, LB, Kentucky, 2014-19
40	Williams, Jordan, OLB, Tennessee, 2019	26	Woolfolk, Andre, CB, Oklahoma, 2003-06
97	Williams, Lee, DE, Bethune-Cookman, 1991-93	40	Woolfolk, Butch, RB, Michigan, 1985-86
78	Williams, Maxie, G, S.E. Louisiana, 1965	36	Wooten, Khalid, CB, Nevada, 2013-14
18	Williams, Mike, WR, Southern California, 2007	52	Wortham, Barron, LB, Texas El-Paso, 1994-99
14	Williams, Nick, WR, Connecticut, 2018	29/25	Wreh-Wilson, Blidi, CB, Connecticut, 2013-15
86	Williams, Oliver, WR, Illinois*, 1987	17	Wright, Elmo, WR, Houston, 1975
11	Williams, Paul, WR, Fresno State, 2007-08	13	Wright, Kendall, WR, Baylor, 2012-16
68	Williams, Ralph, G, Southern, 1982	37	Wright, Thomas, S, Michigan State, 2003
35	Williams, Richard, RB, Memphis State, 1984	41	Wyatt, Alvin, CB, Bethune-Cookman, 1973
86	Williams, Roydell, WR, Tulane, 2005-07	89	Wycheck, Frank, TE, Maryland, 1995-2003
49	Williams, Sam, CB, New Mexico Highlands, 1976	19	Wylie, Devon, WR, Fresno State, 2013
96	Williams, Sylvester, NT, North Carolina, 2017	79	Wynn, Jarius, DE, Georgia, 2012
25	Williams, Tank, S, Stanford, 2002-05		
78	Williams, Todd, G/T, Florida State, 2003-05		Y
54	Williamson, Avery, LB, Kentucky, 2014-17	84	Yamini, Bashir, WR, Iowa, 2000
10	Williamson, Lee, QB, Presbyterian (SC), 1994	66	Yarno, George, C/G, Washington State, 1989
44	Willis, Fred, RB, Boston College, 1972-77	80	Yeats, James, TE, Florida, 1960
21	Wilson, George, S, Arkansas, 2013-14	68	Young, Almon, G. Bethune-Cookman*, 1987
79	Wilson, Isaiah, T, Georgia, 2020	56/63	Young, Bob, G, Howad Payne, 1971, 1980
33	Wilson, J.C., DB, Pittsburgh, 1978-83	77	Young, James, DE, Texas Southern, 1977-79
82	Wilson, Sheddrick, WR, Louisiana State, 1996	99	Young, Robert, DE, Mississippi State, 1996
45	Wilson, Tim, RB/TE, Maryland, 1977-82	10	Young, Vince, QB, Texas, 2006-10
35	Wilson, Tracy, S, Northern Illinois, 2012		
8	Wilson, Tyler, QB, Arkansas, 2013		7
95	Wimbley, Kamerion, DE/OLB, Florida State, 2012-14	07	Zacaka Paul MD Narth Park 1000 70
52	Winborn, Jamie, LB, Vanderbilt, 2009-10	87	Zaeske, Paul, WR, North Park, 1969-70
79	Winkler, Ulrich, DE, None, 2008	7	Zendejas, Tony, K, Nevada-Reno, 1985-90
22	Wisener, Gary, CB, Baylor, 1961	* Dlayer d	Lin replacement games only
88 92	Witcher, Albert, S, Baylor, 1960	Played	I in replacement games only
92	Witherspoon, Will, LB, Georgia, 2010-12		

ALL-TIME JERSEY NUMBERS

(* Played in replacement games only)

<u>00</u>

Ken Burrough, WR, Texas Southern, 1971-81

1

Warren Moon, QB, Washington, 1984-93 Gary Anderson, K, Syracuse, 2003-04

2

Dickie Post, RB, Houston, 1971 Skip Butler, K, Texas-Arlington, 1972-77 Rob Bironas, K, Georgia Southern, 2005-13 Sam Sloman, K, Miami (Ohio), 2020

<u>3</u>

Roy Gerela, K, New Mexico State, 1969-70 Al Del Greco, K, Auburn, 1991-2000 Reggie Hodges, P, Ball State, 2009 Brandon Weeden, QB, Oklahoma State, 2017 Austin Barnard, K/P, Samford, 2018 Cody Parkey, K, Auburn, 2019 Ryan Santoso, K, Minnesota, 2019 Stephen Gostkowski, K, Memphis, 2020



David Beverly, P, Auburn, 1974 Florian Kempf, K, Pennsylvania, 1982-84 Jasper Strong, WR, Illinois, 1995 Josh Miller, P, Arizona, 2007-08 Ryan Fitzpatrick, QB, Harvard, 2013 Ryan Succop, K, South Carolina, 2015-19



Chester Marcol, K, Hillsdale, 1980 Kerry Collins, QB, Penn State, 2006-10 Jordan Palmer, QB, Texas-El Paso, 2014 Logan Woodside, QB, Toledo, 2020

6

John James, P, Florida, 1982-84 Mike Moroski, QB, California-Davis, 1985 Don McPherson, QB, Syracuse, 1990 Ian Howfield, K, Tennessee, 1991 Mike Elkins, QB, Wake Forest, 1992 Joe Nedney, K, San Jose State, 2001-04 Brett Kern, P, Toledo, 2009-20

7

Dan Pastorini, QB, Santa Clara, 1971-79 Tony Zendejas, K, Nevada-Reno, 1985-90 Kent Sullivan, P, California-Lutheran, 1991 Bucky Richardson, QB, Texas A&M, 1992-94 Reggie Roby, P, Iowa, 1996-97 Billy Volek, QB, Fresno State, 2002-06 Chris Simms, QB, Texas, 2010 Zach Mettenberger, QB, Louisiana State, 2014-15 Blaine Gabbert, QB, Missouri, 2018 Cairo Santos, K, Tulane, 2019 Greg Joseph, K, Florida Atlantic, 2019



Ed Baker, QB, Lafayette, 1972 John Reaves, QB, Florida, 1981 Archie Manning, QB, Mississippi, 1982-83 Joe Cooper, K, Cal-Berkeley, 1984 Jeff Gossett, P, Eastern Illinois, 1987 Steve Superick, P, West Virginia*, 1987 Teddy Garcia, K, N.E. Louisiana, 1990 Kent Sullivan, P, California-Lutheran, 1993 Aaron Elling, K, Wyoming, 2004 Matt Mauck, QB, Louisiana State, 2005 Chris Simms, QB, Texas, 2008 Matt Hasselbeck, QB, Boston College, 2011-12 John Skelton, QB, Fordham, 2013 Tyler Wilson, QB, Arkansas, 2013 Ryan Succop, K, South Carolina, 2014 Marcus Mariota, QB, Oregon, 2015-19 Ryan Allen, P, Louisiana Tech, 2020



John Dietrich, K, Ball State*, 1987 Greg Montgomery, P, Michigan State, 1988-93 Steve McNair, QB, Alcorn State, 1995-2005

ALL-TIME JERSEY NUMBERS

<u>10</u>

Don Trull, QB, Baylor, 1964-69 Lynn Dickey, QB, Kansas State, 1971-75 Craig Bradshaw, QB, Utah State, 1980 Oliver Luck, QB, West Virginia, 1982-86 Brent Pease, QB, Montana, 1987-88 Reggie Slack, QB, Auburn, 1990-91 Lee Williamson, QB, Presbyterian (SC), 1994 Vince Young, QB, Texas, 2006-10 Jake Locker, QB, Washington, 2011-14 Tre McBride, WR, William & Mary, 2016 Adam Humphries, WR, Clemson, 2019-20

<u>11</u>

Buddy Humphrey, QB, Baylor, 1966 Pete Beathard, QB, Southern California, 1967-69 Spike Jones, P. Georgia, 1970 Mark Moseley, K, Stephen F. Austin, 1971-72 Dave Green, P, Ohio, 1973 James Foote, QB, Delaware Valley, 1974 Tom Duniven, QB, Texas Tech, 1977-78 Harold Bailey, WR, Oklahoma State, 1981 Lee Johnson, P, Brigham Young, 1985-87 Billy Joe Tolliver, QB, Texas Tech, 1994 Steve Matthews, QB, Memphis State, 1998 Paul Williams, WR, Fresno State, 2007-08 Patrick Ramsey, QB, Tulane, 2009 Rusty Smith, QB, Florida Atlantic, 2010-13 T.J. Graham, WR, North Carolina State, 2014 Alex Tanney, QB, Monmouth, 2015-17 A.J. Brown, WR, Mississippi, 2019-20

<u>12</u>

Charles Milstead, QB, Texas A&M, 1960-61 Bob Davis, QB, Virginia, 1967-69 Charley Johnson, QB, New Mexico State, 1970-71 George Amundson, RB, Iowa State, 1973-74 Guido Merkens, DB/WR, Sam Houston State, 1979 Ken Stabler, QB, Alabama, 1980-81 Brian Ransom, QB, Tennessee State, 1983-84 John Witkowski, QB, Columbia, 1986-87 Calvin Loveall, CB, Idaho, 1988 Chris Chandler, QB. Washington, 1995-96 Billy Volek, QB, Fresno State, 2000-01 Doug Johnson, QB, Florida, 2004 Justin Gage, WR, Missouri, 2007-10 Charlie Whitehurst, QB, Clemson, 2014-15 Austin Davis, QB, Southern Mississippi, 2018 Rashard Davis, WR, James Madison, 2019 Trevor Daniel, P, Tennessee, 2020

13

Alvin Haymond, S, Southern, 1973
James Foote, QB, Delaware Valley, 1976
Kevin Daft, QB, California-Davis, 1999
Jason Gesser, QB, Washington State, 2003
Stafon Johnson, RB, Southern California, 2010
Kendall Wright, WR, Baylor, 2012-16
Taywan Taylor, WR, Western Kentucky, 2017-18
Cameron Batson, WR, Texas Tech, 2019-2020

14

Billy Anderson, QB, Tulsa, 1967
Bob Naponic, QB, Illinois, 1970
Kent Nix, QB, Texas Christian, 1972
Gifford Nielsen, QB, Brigham Young, 1978-83
Cody Carlson, QB, Baylor, 1987-94
Neil O'Donnell, QB, Maryland, 1999-03
Michael Preston, WR, Heidelberg, 2012-13
Damaris Johnson, WR, Tulsa, 2015
Eric Weems, WR, Bethune-Cookman, 2017

Nick Williams, WR, Connecticut, 2018 Kalif Raymond, WR, Holy Cross, 2019-20

<u>15</u>

Jacky Lee, QB, Cincinnati, 1960-63, 1966-67 Wayne Walker, K, N.W. Louisiana, 1968 Al Johnson, S, Cincinnati, 1972-78 Craig Hentrich, P/K, Notre Dame, 1998-2009 O.J. Murdock, WR, Fort Hays State, 2011 Justin Hunter, WR, Tennessee, 2013-15 Darius Jennings, WR, Virginia, 2017-19 Nick Westbrook-Ikhine, WR, Indiana, 2020

<u>16</u>

George Blanda, QB, Kentucky, 1960-66 Kelly Cochrane, QB, Miami (Fla.), 1972 Toni Fritsch, K, None, 1977-81 Rich Camarillo, P, Washington, 1994-95 James Ritchey, QB, Stephen F. Austin, 1996 Sloan Thomas, WR, Texas, 2005 Tre McBride, WR, William & Mary, 2015 Matt Cassel, QB, Southern California, 2016-17 Cody Hollister, WR, Arkansas, 2019-20

17

Jerry Rhome, QB, Tulsa, 1970
Braden Beck, K, Stanford, 1971
Elmo Wright, WR, Houston, 1975
Reggie Brown, WR, Alabama State, 1993
Will Furrer, QB, Virginia Tech, 1995
Dave Krieg, QB, Milton (Wisc.), 1997-98
Chris Coleman, WR, N.C. State, 2000
Chris Davis, WR, Florida State, 2007-09
Damian Williams, WR, Southern California, 2010-13
Kris Durham, WR, Georgia, 2014
Dorial Green-Beckham, WR, Oklahoma, 2015
Cameron Batson, WR, Texas Tech, 2018
Ryan Tannehill, QB, Texas A&M, 2019-20

<u>18</u>

Randy Kerbow, WR, Rice, 1963-64
Charlie Joiner, WR, Grambling, 1970-72
Paul Robinson, RB, Arizona, 1972-73
Cliff Parsley, P, Oklahoma State, 1977-82
Chris Sanders, WR, Ohio State, 2002
O.J. Small, WR, Florida, 2005
Andrae Thurman, WR, Southern Oregon, 2005
Mike Williams, WR, Southern California, 2007
Kenny Britt, WR, Rutgers, 2009-13
Rishard Matthews, WR, Nevada, 2016-18

19

Willie Alexander, CB, Alcorn A&M, 1971-79 Guido Merkens, DB/WR, Sam Houston State, 1980 Quintin Jones, S, Pittsburgh, 1989-90 Drew Bennett, WR, UCLA, 2001 Bobby Wade, WR, Arizona, 2005-06 Justin McCareins, WR, Northern Illinois, 2008 Dominique Edison, WR, Stephen F. Austin, 2009 Devon Wylie, WR, Fresno State, 2013 Tajaé Sharpe, WR, Massachusetts, 2016-19

20

Billy Cannon, RB, Louisiana State, 1960-63 Sammy Weir, WR, Arkansas State, 1965 Dick Compton, WR, McMurray, 1965 Miller Farr, CB, Wichita State, 1967-69 Rhett Dawson, WR, Florida State, 1972 Billy Parks, WR, Cal State-Long Beach, 1973-75 Bill Currier, DB, South Carolina, 1977-79 Willie Tullis, DB, Troy State, 1981-84 Allen Pinkett, RB, Notre Dame, 1986-91 Emanuel Martin, CB, Alabama State, 1993 Rodney Thomas, RB, Texas A&M, 1995-98 Mike Green, RB, Houston, 2000-02 Mike Echols, CB, Wisconsin, 2003-04 Travis Henry, RB, Tennessee, 2005-06 Nick Harper, CB, Fort Valley State, 2007-09 Alterraun Verner, CB, UCLA, 2010-13 Bishop Sankey, RB, Washington, 2014-15 Perrish Cox. CB Okalahoma State. 2016 D'Joun Smith, CB, Florida Atlantic, 2016 Demontre Hurst, CB, Oklahoma, 2017 Kenneth Durden, CB, Youngstown State, 2018 Kareem Orr, CB, Chattanooga, 2019 Senorise Perry, RB, Louisville, 2020

<u>2</u>1

Ken Hall, RB, Texas A&M, 1960-61 Bobby Brezina, RB, Houston, 1963 Pete Johns, S, Tulane, 1967-68 John Douglas, CB, Texas Southern, 1969 John Hadl, QB, Kansas, 1976-77 Charles Jefferson, DB, McNeese State, 1979-80 Tate Randle, DB, Texas Tech, 1982 Derrick Hatchett, CB, Texas, 1983 Bo Eason, S, California-Davis, 1984-86 Craig Birdsong, S, North Texas State, 1987 Bo Eason, S, California-Davis, 1987 Tracey Eaton, S, Portland State, 1988-89 Leander Knight, S, Montclair State, 1990 Jerry Gray, CB, Texas, 1992 Mel Gray, KR/WR, Pudue, 1995-97 Samari Rolle, CB, Florida State, 1998-2004 Reynaldo Hill, CB Florida, 2005-08 Javon Ringer, RB, Michigan State, 2009-12 George Wilson, S, Arkansas, 2013-14 Da'Norris Searcy, S, North Carolina, 2015-17 Malcolm Butler, CB, West Alabama, 2018-20

22

Don Brown, RB, Houston, 1960 Joe Majors, DB, Florida State, 1960 Gary Wisener, CB, Baylor, 1961 Bob Suci, S, Michigan State, 1962 Benny Nelson, S, Alabama, 1964 B.W. Cheeks, RB, Texas Southern, 1965 Zeke Moore, CB, Lincoln, 1967-77 Bill Kay, CB, Purdue, 1981-83 Larry Griffin, DB, North Carolina, 1986 Kenny Johnson, S, Mississippi State, 1986-89 Herbie Anderson, CB, Texas A&I, 1991 Tony Brown, CB, Fresno State, 1992-93 Tomur Barnes, CB, North Texas, 1994-96 Mike Archie, RB, Penn State, 1997-98 Andre Dyson, CB, Utah, 2001-04 Vincent Fuller, S, Virginia Tech, 2005-10 Jackie Battle, RB, Houston, 2013 Dexter McCluster, RB, Mississippi, 2014-15 Derrick Henry, RB, Alabama, 2016-20

23

Bobby Jancik, S, Lamar Tech, 1962-67 Bob Smith, S, Miami (Ohio), 1968 Jerry LeVias, WR, Southern Methodist, 1969-70 Vic Washington, RB, Wyoming, 1974 Tom Dempsey, K, Palomar J.C., 1977 Greg Hill, CB, Oklahoma State, 1983 Richard Johnson, CB, Wisconsin, 1985-92 Blaine Bishop, S, Ball State, 1993-2001 Donnie Nickey, S, Ohio State, 2003-10

ALL-TIME JERSEY NUMBERS

Jamie Harper, RB, Clemson, 2011-12 Shonn Greene, RB, Iowa, 2013-14 David Cobb, RB, Minnesota, 2015 Brice McCain, CB, Utah, 2016-17 Tye Smith, CB, Towson, 2018-20

24

Julian Spence, S, Huston-Tillotson, 1960-61
Mike Richardson, RB, Southern Methodist, 1969-71
Mike Montgomery, WR, Kansas State, 1974
Steve Brown, CB, Oregon, 1983-87
Charles Clinton, CB, San Jose State*, 1987
Steve Brown, CB, Oregon, 1988-90
Steve Jackson, CB, Purdue, 1991-99
Tony Beckham, CB, Wisconsin-Stout, 2002-05
Chris Hope, S, Florida State, 2006-11
Coty Sensabaugh, CB, Clemson, 2012-15
Daimion Stafford, S, Nebraska, 2016
Kalan Reed, CB, Southern Mississippi, 2017
Kenny Vaccaro, S, Texas, 2018-20

<u>25</u>

Gene Jones, CB, Rice, 1961 Ode Burrell, RB, Mississippi State, 1964-69 John Charles, S, Purdue, 1971-74 Kurt Knoff, DB, Kansas, 1977-78 Keith Bostic, S, Michigan, 1983-88 Bubba McDowell, S, Miami (Fla.), 1989-94 Torey Hunter, CB, Washington State, 1995 Denard Walker, CB, Louisiana State, 1997-2000 DeRon Jenkins, CB, Tennessee, 2001 Tank Williams, S, Stanford, 2002-05 LenDale White, RB, Southern California, 2006-09 Anthony Smith, S, Syracuse, 2011 Darius Reynaud, RB/KR/PR, West Virginia, 2012-13 Blidi Wreh-Wilson, CB, Connecticut, 2014-15 Rashad Johnson, S, Alabama, 2016 Adoree' Jackson, CB, Southern California, 2017-20

26

Lawrence Elkins, WR, Baylor, 1965-68 Larry Eaglin, CB, Stephen F. Austin, 1973 Rob Carpenter, RB, Miami (Ohio), 1977-81 Darryl Meadows, DB, Toledo, 1983-84 Audray McMillian, CB, Houston, 1985-87 Tony Newsom, CB, Stephen F. Austin*, 1987 Bo Orlando, S, West Virginia, 1990-94 Chuck Cecil, S, Arizona, 1995 Rayna Stewart, S/CB, Northern Arizona, 1996-97 Spencer George, RB, Rice, 1998-99 Andre Woolfolk, CB, Oklahoma, 2003-06 Tuff Harris, DB, Montana, 2008 Kevin Kaesviharn, S, Augustana (S.D.), 2009 Jordan Babineaux, S, Southern Arkansas, 2011-12 Markelle Martin, S, Oklahoma State, 2013 Leon Washington, RB, Florida State, 2013 Antonio Andrews, RB, Western Kentucky, 2014-16 Logan Ryan, CB, Rutgers, 2017-19 Kristian Fulton, CB, Louisiana State, 2020

27

Freddy Glick, S, Colorado State, 1961-66 Glen Bass, WR, East Carolina, 1967-68 Joe Blahak, S, Nebraska, 1973 Greg Stemrick, CB, Colorado State, 1975-82 Mike Kennedy, DB, Toledo, 1984 Sonny Brown, S, Oklahoma, 1987 Donovan Small, S, Minnesota*, 1987 Tony Newsom, CB, Stephen F. Austin, 1987 Quintin Jones, S, Pittsburgh, 1988-89 Terry Kinard, S, Clemson, 1990 Terry Hoage, S, Georgia, 1993 Odie Harris, S/CB, Sam Houston State, 1995 Eddie George, RB, Ohio State, 1996-2003

28

Charles Frazier, WR, Texas Southern, 1962-68 Andy Hopkins, RB, Stephen F. Austin, 1971 Bill Thomas, RB, Boston College, 1973 Mike Weger, S, Bowling Green, 1976-77 Jack Tatum, DB, Ohio State, 1980 Rich Thomaselli, RB, West Virginia-Wesleyan, 1981-82

Allen Lyday, S, Nebraska, 1984-87 Emmuel Thompson, CB, Texas A&I*, 1987 Cris Dishman, CB. Purdue, 1988-96 George McCullough, CB, Baylor, 1997-99 Aric Morris, S, Michigan State, 2000-02 Dwone Hicks, RB, Middle Tennessee State, 2003 Lamont Thompson, S, Washington State, 2004-06 Chris Barclay, RB, Wake Forest, 2007 Chidi Iwuoma, CB, California, 2007 Chris Johnson, RB, East Carolina, 2008-13 Marqueston Huff, DB, Wyoming, 2014-15 Cody Riggs, CB, Notre Dame, 2016 Khalfani Muhammad, RB, California, 2017 Kendrick Lewis, S. Mississippi, 2018 Dalyn Dawkins, RB, Colorado State, 2019 Jeremy McNichols, RB, Boise State, 2020

<u>29</u>

Ken Houston, S, Prairie View, 1967-72 Leonard Fairley, S, Alcorn A&M, 1974 Willie Germany, S, Morgan State, 1975 Rich Sowells, DB, Alcorn State, 1977 Guido Merkens, DB/WR, Sam Houston State, 1978 Patrick Allen, CB, Utah State, 1985-87 Robert White, CB, Lamar*, 1987 Patrick Allen, CB, Utah State, 1988-90 Darryll Lewis, CB, Arizona, 1991-98 Joe Walker, S, Nebraska, 2001 Rich Coady, S, Texas A&M, 2002 Chris Brown, RB, Colorado, 2003-07 Chris Carr, DB, Boise State, 2008 Ryan Mouton, CB, Hawaii, 2009-12 Blidi Wreh-Wilson, CB, Connecticut, 2013 Leon Washington, RB, Florida State, 2014 Perrish Cox, CB, Oklahoma State, 2015 DeMarco Murray, RB. Oklahoma, 2016-17 Dane Cruikshank, DB, Arizona, 2018-20

<u>30</u>

Mike Dukes, LB, Clemson, 1960-63 Charles Rieves, LB, Houston, 1964 Bernie Parrish, CB, Florida, 1966 Hoyle Granger, RB, Mississippi State, 1972 Don Hardeman, RB, Texas A&I, 1975-77 Kenny King, RB, Oklahoma, 1979 Larry Moriarty, FB, Notre Dame, 1983-86 Mike Rozier, RB, Nebraska, 1987 Herman Hunter, RB, Tennessee State*, 1987 Mike Rozier, RB, Nebraska, 1988-90 Victor Jones, RB, Louisiana State, 1991 Mike Davis, CB, Cincinnati, 1994 Anthony Dorsett, CB, Pittsburgh, 1996-97 Donald Mitchell, CB, Southern Methodist, 1999-2002 Rich Gardner, CB, Penn State, 2004-05 Eric King, CB, Wake Forest, 2006-08 Jason McCourty, CB, Rutgers, 2009-16 Jeremy McNichols, RB, Boise State, 2018 Chris Milton, CB, Georgia Tech, 2019-20

<u>31</u>

Doug Cline, LB, Clemson, 1960-66 Mike Voight, RB, North Carolina, 1977 Brian Duncan, RB, Southern Methodist, 1978 Gary Allen, RB, Hawaii, 1982 Jeff Donaldson, S, Colorado, 1984-87 Larry Joyner, S, Minnesota*, 1987 Kurt Kafentzis, S, Hawaii*, 1987 Keith McDonald, WR, San Jose State*, 1987 Jeff Donaldson, S, Colorado, 1988-89 Quintin Jones, S, Pittsburgh, 1990 Marcus Robertson, S, Iowa State, 1991-2000 Lance Schulters, S, Hofstra, 2002-04 Marcus Randall, S, Louisiana State, 2005 Cortland Finnegan, CB, Samford, 2006-11 Markelle Martin, S, Oklahoma State, 2012 Bernard Pollard, S, Purdue, 2013-14 Josh Aubrey, S, Stephen F. Austin, 2015 Kevin Byard, S, Middle Tennessee State, 2016-20

<u>32</u>

Dave Smith, RB, Ripon, 1960-64 Jack Spikes, RB/K, Texas Christian, 1965 Hoyle Granger, RB, Mississippi State, 1966-70 Ward Walsh, RB, Colorado, 1971-72 Ron Lumpkin, CB, Arizona State, 1975 Vernon Perry, S, Jackson State, 1979-82 Stan Edwards, RB, Michigan, 1984-86 Alonzo Highsmith, FB, Miami (Fla.), 1987 Ricky Moore, FB, Alabama*, 1987 Alonzo Highsmith, FB, Miami (Fla.), 1988-89 Spencer Tillman, RB, Oklahoma, 1992-94 Mike Archie, RB, Penn State, 1996 Tomur Barnes, CB, North Texas, 1997 Bobby Myers, S, Wisconsin, 2000-02 Antowain Smith, RB, Houston, 2004 Pacman Jones, CB, West Virginia, 2005-06 Robert Johnson, S, Utah, 2010-12 Micah Pellerin, DB. Hampton, 2013 Brandon Harris, CB, Miami (Fla.), 2014-15 David Fluellen, RB, Toledo, 2016-19 Darrynton Evans, RB, Appalachian State, 2020

<u>33</u>

Bob White, RB, Ohio State, 1960 John Guzik, LB, Pittsburgh, 1961 Gene Babb, LB, Austin College, 1962-63 W.K. Hicks, CB, Texas Southern, 1964-69 Benny Johnson, CB, J.C. Smith, 1970-73 Mark Cotney, S, Cameron State, 1975 Joe Dawkins, RB, Wisconsin, 1976 J.C. Wilson, DB, Pittsburgh, 1978-83 Mike Rozier, RB, Nebraska, 1985-86 Spencer Tillman, RB, Oklahoma, 1987-88 Billy Bell, CB, Lamar, 1989 Gary Brown, RB, Penn State, 1991-95 Ronnie Harmon, RB, Iowa, 1996-97 Anthony Dorsett, CB, Pittsburgh, 1998-99 Michael Booker, CB, Nebraska, 2000-01 Greg Comella, FB, Stanford, 2002 Ray Jackson, RB, Cincinnati, 2003 Jarrett Payton, RB, Miami (Fla.), 2005 Michael Griffin, S, Texas, 2007-15 Tye Smith, CB, Towson, 2017 Dion Lewis, RB, Pittsburgh, 2018-19 Johnathan Joseph, CB, South Carolina, 2020 Desmond King II, CB, Iowa, 2020

34

Chuck Kendall, S, UCLA, 1960 Jack Laraway, LB, Purdue, 1961

ALL-TIME JERSEY NUMBERS

Dalton Hoffman, RB, Baylor, 1964-65 Theo Viltz, CB, Southern California, 1966 Joe Dawkins, RB, Wisconsin, 1970-71 Willie Rodgers, RB, Kentucky State, 1972-75 Earl Campbell, RB, Texas, 1978-84

35

Bo Dickenson, RB, Southern Mississippi, 1963 John H. Johnson, RB, Arizona State, 1966 Woody Campbell, RB, Northwestern, 1967-71 Stan Edwards, RB, Michigan, 1982-83 Richard Williams, RB, Memphis State, 1984 Ray Wallace, FB, Purdue, 1986-87 Eric Cobble, RB, S.W. Texas State*, 1987 John Henry Mills, TE/LB, Wake Forest, 1995 Marion Butts, RB, Florida State, 1995 Spencer George, RB, Rice, 1997 Perry Phenix, S, Southern Mississippi, 1998-2001 Robert Holcombe, RB, Illinois, 2002-04 Quinton Ganther, RB, Utah, 2006-08 Alvin Pearman, RB, Virginia, 2009 Chris Hawkins, CB, Louisiana State, 2011 Tracy Wilson, S. Northern Illinois, 2012 Shann Schillinger, S, Montana, 2013 Jemea Thomas, DB, Georgia Tech, 2014 Terrance West, RB, Towson, 2015 Curtis Riley, DB, Fresno State, 2016-17 Tramaine Brock Sr., CB, Belhaven, 2019 Chris Jackson, DB, Marshall, 2020

<u>36</u>

Donnie Stone, RB, Arkansas, 1966 Roy Hopkins, RB, Texas Southern, 1967-71 Bob Gresham, RB, West Virginia, 1973-74 Robert Holmes, RB, Southern, 1975 Carter Hartwig, DB, Southern California, 1979-84 Chuck Banks, FB, West Virginia Tech, 1987 Dee Thomas, CB, Nicholls State, 1990 Melvin Aldridge, S, Murray State, 1993 Mike Echols, CB, Wisconsin, 2002 Michael Waddell, CB, North Carolina, 2004-06 Rafael Little, RB, Kentucky, 2008 Jamar Love, CB, Arkansas, 2009 Darren Evans, Virginia Tech, 2012 Khalid Wooten, CB, Nevada, 2013-14 LeShaun Sims, CB, Southern Utah, 2016-19 Kareem Orr, CB, Chattanooga, 2020

37

Charlie Hennigan, WR, N.W. Louisiana, 1960 Ron Botchan, LB, Occidental, 1961 Jess Lewis, LB, Oregon State, 1970 Dave Olerich, LB, San Francisco, 1971 Jeff Severson, S, Cal State-Long Beach, 1973 Mike Reinfeldt, S, Wisconsin-Milwaukee, 1976-83 Rod Kush. S. Nebraska-Omaha. 1985-86 Victor Jones, RB, Louisiana State, 1990 Todd McNair, RB/FB, Temple, 1994 Rafael Robinson, S, Wisconsin, 1996 Dainon Sidney, CB, Alabama Birmingham, 1998-2002 Thomas Wright, S, Michigan State, 2003 Lamont Thompson, S, Washington State, 2003 Calvin Lowry, S, Penn State, 2006-07 Rod Hood, CB, Auburn, 2009-10 Tommie Campbell, CB, California (Pa.), 2011-13 Cody Riggs, CB, Notre Dame, 2015 Kalan Reed, CB, Southern Mississippi, 2016 Johnathan Cyprien, S, Florida International, 2017-18 Amani Hooker, DB, Iowa, 2019-20

38

Rich Johnson, RB, Illinois, 1969
C.L. Whittington, FS, Prairie View, 1974-78
Willie Joyner, RB, Maryland, 1984
Domingo Bryant, S, Texas A&M, 1987
Mark Gehring, TE, Eastern Washington*, 1987
Domingo Bryant, S, Texas A&M, 1988
Mike Dumas, S, Indiana, 1991-93
Dan Alexander, RB/FB, Nebraska, 2001
Jason Hebert, S, Rice, 2002
Tyrone Poole, CB, Fort Valley State, 2008
Pete Ittersagen, CB, Wheaton, 2010
Al Afalava, S, Oregon State, 2012
Brandon Ghee, CB, Wake Forest, 2014
B.W. Webb, CB, William & Mary, 2015
Greg Mabin, CB, Iowa, 2020

39

Tom Smiley, RB, Lamar Tech, 1970
Robert Holmes, RB, Southern, 1971-72
Larry Poole, RB, Kent State, 1978
Adger Armstrong, RB, Texas A&M, 1980-82
Hubert Oliver, FB, Arizona, 1986
Andrew Jackson, RB, Iowa State, 1987
Lee Cole, CB, Arizona State, 1996
Nick Schommer, S, North Dakota State, 2010
Daimion Stafford, S, Nebraska, 2013-15
Dalyn Dawkins, RB, Colorado State, 2018
Breon Borders, CB, Duke, 2020

40

Tony Banfield, CB, Oklahoma State, 1960-65 Mickey Sutton, S, Auburn, 1966 Charlie Joiner, WR, Grambling, 1969 Lewis Jolley, RB, North Carolina, 1972-73 Donnie Craft, RB, Louisville, 1982-83 Butch Woolfolk, RB, Michigan, 1985-86 Dennis Lundy, RB, Northwestern, 1995 Wes Ours, FB, West Virginia, 2001 Justin Sandy, S, Northern Iowa, 2004-05 Jeremy Cain, FB/LS, Massachusetts, 2007 Yannik Cudjoe-Virgil, LB, Maryland, 2015 Jordan Williams, OLB, Tennessee, 2019 Kamalei Correa, OLB, Boise State, 2020

41

Mark Johnston, CB, Northwestern, 1960-63
Keith Kinderman, RB, Florida State, 1965
Larry Carwell, CB, Iowa State, 1967-68
Leroy Mitchell, CB, Texas Southern, 1969-70
Leroy Sledge, RB, Bakersfield J.C., 1971
Alvin Wyatt, CB, Bethune-Cookman, 1973
Terence Wells, RB, Southern Mississippi, 1974
Sean Jackson, RB, Florida State, 1994
Lorenzo Neal, FB, Fresno State, 1999-2000
Kelly Herndon, CB, Toledo, 2007
Cary Williams, CB, Washburn, 2008-09
Corey Lynch, S, Appalachian State, 2013
J.R. Tavai, LB, Southern California, 2015
Brynden Trawick, S, Troy, 2017-18
Khari Blasingame, FB/RB, Vanderbilt, 2019-20

<u>42</u>

Sid Blanks, RB, Texas A&I, 1964-68
Jim Tolbert, CB, Lincoln, 1972
Tommy Maxwell, S, Texas A&M, 1974
Altie Taylor, RB, Utah State, 1976
Robert Woods, WR, Grambling, 1978
Boobie Clark, RB, Bethune-Cookman, 1979-80
Steve Avery, FB, Northern Michigan, 1989
Armon Williams, S/LB, Arizona, 1997

Skip Hicks, RB, UCLA, 2001 Scott McGarrahan, S, New Mexico, 2003-04 Damien Nash, RB, Missouri, 2005 Chris Henry, RB, Arizona, 2007-09 Collin Mooney, FB, Army, 2012-13 Dorin Dickerson, TE, Pittsburgh, 2015 Robert Spillane, LB, Western Michigan, 2018 D'Andre Walker, OLB, Georgia, 2019 Brooks Reed, OLB, Arizona, 2020

43

Jim Norton, S, Idaho, 1960-68

<u>44</u>

Charles Tolar, RB, N.W. Louisiana, 1960-66 Johnny Peacock, S, Houston, 1969-70 Fred Willis, RB, Boston College, 1972-77 Lorenzo White, RB, Michigan State, 1988-94 Steve Hendrickson, HB/F, California, 1995 Daryl Porter, S, Boston College, 2001 Troy Fleming, FB, Tennessee, 2004-05 Quinn Johnson, FB, Louisiana State, 2011 Jackie Battle, RB, Houston, 2014 Josh Carraway, OLB, Texas Christian, 2017 Kamalei Correa, OLB, Boise State, 2018-19 Vic Beasley Jr., OLB, Clemson, 2020 Matt Orzech, LS, Azusa Pacific, 2020

<u>45</u>

Larry Onesti, LB, Northwestern, 1962-65
Jeff Severson, S, Cal State-Long Beach, 1974
Tim Wilson, RB/TE, Maryland, 1977-82
Ira Valentine, RB, Texas A&M, 1987
Tracy Johnson, FB, Clemson, 1989
John Simon, RB, Louisiana Tech, 2002
Ahmard Hall, FB, Texas, 2006-11
Quinn Johnson, FB, Louisiana State, 2012-13
Jalston Fowler, FB, Alabama, 2015-18
LaTroy Lewis, OLB, Tennessee, 2018
Rod Smith, RB, Ohio State, 2019
D'Onta Foreman, RB, Texas, 2020

46

Claude King, RB, Houston, 1961
Bob Jackson, RB, New Mexico State, 1964
Paul Guidry, LB, McNeese State, 1973
Jeff Queen, TE, Morgan State, 1974
Oliver Nicholson, LB, Texas Southern, 1975
Michael Roan, TE, Wisconsin, 1995
Connor Neighbors, FB, Louisiana State, 2015
Curtis Riley, CB, Fresno State, 2015
Joshua Kalu, DB, Nebraska, 2018-20

47

Bobby Gordon, S, Tennessee, 1960
Bill Tobin, RB, Missouri, 1963
Pete Jaquess, CB, New Mexico, 1964-65
Allen Trammell, S, Florida, 1966
Ronnie Coleman, RB, Alabama A&M, 1974-81
Le'Shai Maston, RB, Baylor, 1993-94
Ben Hartsock, TE, Ohio State, 2006
Valentino Blake, CB, Texas El Paso, 2016
Matt Overton, LS, Western Washington, 2020

<u>48</u>

Bob Atkins, S, Grambling, 1970-75 John Henry Mills, TE/LB, Wake Forest, 1993-94 Todd McNair, RB/FB, Temple, 1995 Brian Natkin, TE, Texas El-Paso, 2001 Casey Cramer, TE, Dartmouth, 2006-08

ALL-TIME JERSEY NUMBERS

Beau Brinkley, LS, Missouri, 2012-20

49

Dick Cunningham, LB, Arkansas, 1973
Mike Barber, TE, Louisiana Tech, 1976
Sam Williams, CB, New Mexico Highlands, 1976
Arrike James, TE, Delta State, 1987
Roderick Lewis, TE, Arizona, 1994-97
Chad Hayes, TE, Maine, 2002
Spencer Toone, LB, Utah, 2006
LeVar Woods, LB, Iowa, 2006-07
Nick Dzubnar, LB, Cal Poly-San Luis Obispo, 2020

50

Dennit Morris, LB, Oklahoma, 1960-61 Bobby Maples, C, Baylor, 1965-70 Guy Murdock, C, Michigan, 1972 Bill Curry, C, Georgia Tech, 1973 Duane Benson, LB, Hamline, 1975-76 Daryl Hunt, LB, Oklahoma, 1979-84 Kirk Dodge, LB, Nevada-Las Vegas, 1986 Billy Kidd, C, Houston, 1987 Paul Vogel, LB, South Carolina*, 1987 Eddie Robinson, LB, Alabama State, 1992-95 Terry Killens, LB, Penn State, 1996-2000 Rocky Boiman, LB, Notre Dame, 2002-05 David Thornton, LB, North Carolina, 2006-10 Kevin Malast, LB, Rutgers, 2011-12 Zaviar Gooden, LB, Missouri, 2013-14 Nate Palmer, LB Illinois State, 2016-18 Derick Roberson, OLB, Sam Houston State, 2019-20

<u>51</u>

John Simerson, G, Purdue, 1960 Ron Caveness, LB, Arkansas, 1966-68 Calvin Hunt, C, Baylor, 1972 Ron Lou, C, Arizona State, 1973 Ted Thompson, LB, Southern Methodist, 1975-84 Eric Fairs, LB, Memphis State, 1986-91 Micheal Barrow, LB, Miami (Fla.), 1993 Lemanski Hall, LB, Alabama, 1994-97 Lonnie Marts, LB, Tulane, 1998 Greg Favors, LB, Mississippi State, 1999-2001 Robert Reynolds, LB, Ohio State, 2004-06 Jorge Cordova, LB, Nevada, 2007 Gerald McRath, LB, Southern Mississippi, 2009-12 David Bass, LB, Missouri Western State, 2015-16 Victor Ochi, OLB, Stony Brook, 2017 Will Compton, LB, Nebraska, 2018 David Long Jr., LB, West Virginia, 2019-20

<u>52</u>

Bob Schmidt, C. Minnesota, 1961-63 Sammy Odom, LB, N.W. Louisiana, 1964 Garland Boyette, LB, Grambling, 1966-72 Calvin Hunt, C, Baylor, 1973 Duane Benson, LB, Hamline, 1974 Robert Brazile, LB, Jackson State, 1975-84 Jay Pennison, C, Nicholls State, 1986 Billy Kidd, C, Houston*, 1987 Jay Pennison, C, Nicholls State, 1987-90 Barron Wortham, LB, Texas El-Paso, 1994-99 Justin Ena, LB, Brigham Young, 2004 Colby Bockwoldt, LB, Brigham Young, 2006 Ryan Fowler, LB, Duke, 2007-08 Jamie Winborn, LB, Vanderbilt, 2009-10 Colin McCarthy, LB, Miami, 2011-14 Steve Johnson, LB, Kansas, 2015 Aaron Wallace, LB, UCLA, 2016-18 Hroniss Grasu, C, Oregon, 2019

Daniel Munyer, C, Colorado, 2020

53

Hugh Pitts, C, Texas Christian, 1960 Jerry Fowler, G, N.W. Louisiana, 1964 John Carrell, LB, Texas Tech, 1966 Lloyd Wainscott, LB, Texas, 1969-70 Ted Washington, LB, Mississippi Valley, 1973 Fred Hoaglin, C, Pittsburgh, 1974-75 Ron Lou, C, Arizona State, 1976 Art Stringer, LB, Ball State, 1977-79 Thomas Henderson, LB, Langston, 1980 Avon Riley, LB, UCLA, 1981-86 Eugene Seale, LB, Lamar, 1987 Thad Jefferson, LB, Hawaii*, 1987 Eugene Seale, LB, Lamar, 1988-92 Brett Faryniarz, LB, San Diego State, 1994 Mark Stepnoski, C, Pittsburgh, 1995-98 Keith Bulluck, LB, Syracuse, 2000-09 Rennie Curran, LB, Georgia, 2010 Zac Diles, LB, Kansas State, 2012 Moise Fokou, LB, Maryland, 2013 Quentin Groves, LB, Auburn, 2014 Deiontrez Mount, LB, Louisville, 2015 Daren Bates, LB, Auburn, 2017-19 Will Compton, LB, Nebraska, 2020

54

John Meyer, LB, Notre Dame, 1966-67 Steve Quinn, C, Notre Dame, 1968 Claude Harvey, LB, Prairie View, 1971 Gregg Bingham, LB, Purdue, 1973-84 Al Smith, LB, Utah State, 1987 Larry Smith, LB, Kentucky*, 1987 Al Smith, LB, Utah State, 1988-96 Phil Glover, LB, Utah, 1999 Rocky Calmus, LB, Oklahoma, 2002-04 Eugene Amano, C/G, S.E. Missouri State, 2005-12 Zac Diles, LB, Kansas State, 2013 Avery Williamson, LB, Kentucky, 2014-17 Rashaan Evans, LB, Alabama, 2018-20

<u>55</u>

John Frongillo, C, Baylor, 1962-66
Marion Rushing, LB, Southern Illinois, 1968
Richard Lewis, LB, Portland State, 1972
Ralph Cindrich, LB, Pittsburgh, 1973-74
Carl Mauck, C, Southern Illinois, 1975-81
Jim Romano, C, Penn State, 1984-86
John Flannery, G/C, Syracuse, 1991-94
John Henry Mills, TE/LB, Wake Forest, 1995-96
Eddie Robinson, LB, Alabama State, 1998-2001
Brad Kassell, LB, N. Texas State, 2002-05
Stephen Tulloch, LB, N.C. State, 2006-10
Barrett Ruud, LB, Nebraska, 2011
Zach Brown, LB, North Carolina, 2012-15
Sean Spence, LB, Miami (Fla.), 2016
Jayon Brown, LB, UCLA, 2017-20

56

Phil Perlo, G, Maryland, 1960
Wayne Frazier, C, Auburn, 1965
Olen Underwood, LB, Texas, 1966-70
Bob Young, G, Howad Payne, 1971
Guy Roberts, LB, Maryland, 1972-75
Dennis Havig, G, Colorado, 1976
Mike Murphy, LB, S.W. Missouri State, 1979
Art Stringer, LB, Ball State, 1980-81
Robert Abraham, LB, N.C. State, 1982-87
Toby Caston, LB, Louisiana State, 1988
Scott Kozak, LB, Oregon, 1989-93

Micheal Barrow, LB, Miami (Fla.), 1994-96 Lonnie Marts, LB, Tulane, 1997 Randall Godfrey, LB, Georgia, 2000-02 Ray Wells, LB, Arizona, 2003 Cody Spencer, LB, North Texas, 2004-05 Jon Dorenbos, LS, Texas El-Paso, 2006 Colin Allred, LB, Baylor, 2007-10 Akeem Ayers, LB, UCLA, 2011-14 Dontay Moch, OLB, Nevada, 2014 Sharif Finch, OLB, Temple, 2018-19 Daren Bates, LB, Auburn, 2020

<u>57</u>

George Belotti, C, Southern California, 1960-61 Ed Watson, LB, Grambling, 1969 Richard Cheek, G, Auburn, 1972 Sam Gruneisen, C, Villanova, 1973 Steve Kiner, LB, Tennessee, 1974-78 John Corker, LB, Oklahoma State, 1980-82 Tim Joiner, LB, Louisiana State, 1983-84 Walter Johnson, LB, Louisiana Tech, 1987 Byron Johnson, LB, Baylor*, 1987 Walter Johnson, LB. Louisiana Tech. 1988 Lenoy Jones, LB, Texas Christian, 1996-98 Frank Chamberlin, LB, Boston College, 2000-02 Jordan Kramer, LB, Idaho, 2003-04 Jon Dorenbos, LS, Texas El-Paso, 2005 Terna Nande, LB, Miami (Ohio), 2006 Rich Scanlon, LB, Syracuse, 2007 Josh Stamer, LB, South Dakota, 2008 Patrick Bailey, LB, Duke, 2010-13 James Anderson, LB, Virginia Tech, 2014 Justin Staples, LB, Illinois, 2014-16 Nigel Harris, LB, South Florida, 2018-19 Wyatt Ray, OLB, Boston College, 2020

58

Pete Barnes, LB, Southern, 1967-68 Ron Pritchard, LB, Arizona State, 1969-72 Marvin Davis, LB, Southern, 1974 Ralph Cindrich, LB, Pittsburgh, 1975 Tim Rossovich, LB, Southern California, 1976 David Carter, C, Western Kentucky, 1977-84 Mike Kelley, C/G, Notre Dame, 1985-87 John Brantley, LB, Georgia, 1989 Joe Bowden, LB, Oklahoma, 1992 Wilber Marshall, LB, Florida, 1993 Joe Bowden, LB, Oklahoma, 1995-99 Byron Thweatt, LB, Virginia, 2001 Ken Amato, LS, Montana State, 2003-11 Xavier Adibi, LB, Virginia Tech, 2012 Shaun Phillips, OLB, Purdue, 2014 Kaelin Burnett, LB, Nevada, 2014 Harold Landry III, OLB, Boston College, 2018-20

59

Phil Croyle, LB, Cal-Berkeley, 1971-73
Brian McConnell, LB, Michigan, 1973
Ted Washington, LB, Mississippi Valley, 1974-82
John Grimsley, LB, Kentucky, 1984-87
Scott Fox, LB, Austin Peay*, 1987
John Grimsley, LB, Kentucky, 1988-90
Joe Bowden, LB, Oklahoma, 1993-94
James Logan, LB, Memphis, 1995
Dennis Stallings, LB, Illinois, 1997-98
Doug Colman, LB, Nebraska, 1999
Peter Sirmon, LB, Oregon, 2000-06
Gilbert Gardner, LB, Purdue, 2007
Stanford Keglar, LB, Purdue, 2008-09
Tim Shaw, LB, Penn State, 2010-12
Rob Turner, C/G, New Mexico, 2013

ALL-TIME JERSEY NUMBERS

Wesley Woodyard, LB, Kentucky, 2014-19 Tuzar Skipper, OLB, Toledo, 2020

<u>60</u>

Jim McCanless, G, Clemson, 1960 Buzz Guy, G, Duke, 1961 Tom Regner, G, Notre Dame, 1967-72 Al Jenkins, G, Morris Brown, 1973 Ed Fisher, G, Arizona State, 1975-82 Hicham El-Mashtoub, C, Arizona, 1995-96 Kevin Long, C, Florida State, 1998-2001 Aaron Graham, C, Nebraska, 2002 Jacob Bell, G/T, Miami (Ohio), 2004-07 Kevin Matthews, C, Texas A&M, 2010-12 Chris Spencer, G/C, Mississippi, 2013-14 Quinton Spain, G, West Virginia, 2015 Ben Jones, C, Georgia, 2016-20

<u>61</u>

Bob Talamini, G, Kentucky, 1960-67 Hank Autry, C, Southern Mississippi, 1969-70 Walter Highsmith, T, Florida A&M, 1972 Harris Jones, G, J.C. Smith, 1973-74 Larry Harris, G, Oklahoma State, 1978 Wes Phillips, T, Lenoir Rhyne, 1979 Purvis Hunt, G/T, Mississippi State, 1995-96 Evan Pilgrim, G, Brigham Young, 1998 Barry Hall, OT, Middle Tennessee State, 2001 Marico Portis, G, Alabama, 2004 Joel Rodriguez, C, Miami (Fla.), 2005 Fernando Velasco, C/G, Georgia, 2009-12 Kevin Matthews, C, Texas A&M, 2013 Gabe Ikard, C, Oklahoma, 2014 Corey Levin, G/C, Chattanooga, 2017 Aaron Stinnie, G, James Madison, 2018-19

62

Wahoo McDaniel, LB, Oklahoma, 1960 Dick Frey, G, Texas A&M, 1961 Jim Hayes, DT, Jackson State, 1965-66 Ed Marcontell, G, Lamar Tech, 1967 Jim LeMoine, G, Utah State, 1968-69 Ken Grant, G, Howard Payne, 1970 Jerry Sturm, C, Illinois, 1971 Ralph Miller, G, Alabama State, 1972-73 John Schuhmacher, G, Southern California, 1978-85 Jerrell Franklin, G, Southern*, 1987 Doug Kellemeyer, G, Brigham Young*, 1987 Craig Page, C, Georgia Tech, 1999 Kyle DeVan, C/G, Oregon State, 2012 Brian Schwenke, C, California, 2013-17 Corey Levin, G/C, Chattanooga, 2018 Aaron Brewer, G/C, Texas State, 2020

63

Hogan Wharton, G, Houston, 1960-63 Doug Wilkerson, G, North Carolina Central, 1970 Levert Carr, T, No. Central State, 1972-73 Ronnie Carroll, G/DT, Sam Houston State, 1974-75 Steve Baumgartner, DE, Purdue, 1977-79 Bob Young, G, Howad Payne, 1980 Mike Munchak, G, Penn State, 1982-93

64

Fred Wallner, G, Notre Dame, 1960
Willis Perkins, G, Texas Southern, 1961, 1963
Bud McFadin, DT, Texas, 1964-65
Dick Swatland, G, Notre Dame, 1968
Ron Saul, G, Michigan State, 1970-75
George Reihner, G, Penn State, 1977-80, 1982
Joe Dixon, DT, Tulsa, 1987

Erik Norgard, C/G, Colorado, 1990-98 Gennaro DiNapoli, G, Virginia Tech, 2002 Eugene Amano, C/G, S.E. Missouri State, 2004 Seth Wand, T, N.W. Missouri State, 2006 Leroy Harris, G/C, N.C. State, 2007-12 Josh Kline, G, Kent State, 2016-18 Nate Davis, G, Charlotte, 2019-20

65

Gary Greaves, DE, Miami (Fla.), 1960 Elvin Bethea, DE, North Carolina A&T, 1968-83

66

Leo Reed, G, Colorado State, 1961
Sonny Bishop, G, Fresno State, 1964-69
Tom Funchess, T, Jackson State, 1971-73
Greg Davidson, C, North Texas, 1980-82
Pat Howell, G, Southern California, 1983-85
Clay Miller, T, Michigan*, 1987
George Yarno, C/G, Washington State, 1989
Doug Dawson, G, Texas, 1990-93
Jason Layman, T/G, Tennessee, 1996-99
Gennaro DiNapoli, G, Virginia Tech, 2000-01
Mike Otto, T, Purdue, 2007-13
Josue Matias, G/T, Florida State, 2016
Kevin Pamphile, G/T, Purdue, 2018-19

67

John Wittenborn, G, S.E. Missouri, 1964-68
Mike Fanucci, DE, Arizona State, 1973
Jimmy Dean, DE, Texas A&M, 1978
Mike Stensrud, DT, Iowa State, 1979-85
Karl Morgan, DT, UCLA, 1986
Bob Otto, DE, Idaho State*, 1987
Jim Reid, T/G, Virginia, 1994-95
Tom Ackerman, G, Eastern Washington, 2002-03
Mitch Petrus, G, Arkansas, 2012
Andy Levitre, G, Oregon State, 2013-14
Quinton Spain, G, West Virginia, 2016-18

<u>68</u>

Tom Goode, C, Mississippi State, 1963-65 Rich Stotter, LB, Houston, 1968 Brian Goodman, G, UCLA, 1973-74 Al Burton, DE, Bethune-Cookman, 1976 Tom Randall, G, Iowa State, 1979 Ralph Williams, G, Southern, 1982 Les Studdard, C, Texas, 1983 Mike Golic, DT, Notre Dame, 1985-87 Vince Stroth, G, Brigham Young, 1987 Almon Young, G, Bethune-Cookman*, 1987 Tim Roberts, DT, Southern Mississippi, 1992-94 Matt Martin, T, Kansas State, 2002-03 Kevin Mawae, C, Louisiana State, 2006-09 Byron Stingily, T, Louisville, 2011-14 Austin Pasztor, OL, Virginia, 2018

<u>69</u>

Tom Goode, C, Mississippi State, 1962
Terry Stoepel, T, Tulsa, 1970
Solomon Freelon, G, Grambling, 1972-74
Andy Dorris, DE, New Mexico State, 1977-81
Al Steinfeld, G/T, C.W. Post, 1983
Doug Williams, T/G, Texas A&M, 1986-87
Brett Petersmark, C, Eastern Michigan*, 1987
Doug Williams, T/G, Texas A&M, 1988
Jon Runyan, T, Michigan, 1996-99
Zach Piller, G, Florida, 2000-2006
Zach Clayton, DT, Auburn, 2011
Eric Olsen, G/C, Notre Dame, 2014
Andy Gallik, C/G, Boston College, 2015

Tyler Marz, T, Wisconsin, 2018

70

Al Jamison, T. Colgate, 1960-62 Scott Appleton, DT, Texas, 1964-66 Carel Stith, DT, Nebraska, 1967-69 Jim Harvey, G. Mississippi, 1972 Robert Wells, T, J.C. Smith, 1972 Tody Smith, DE, Southern California, 1973 Ed Fisher, G, Arizona State, 1974 Conway Hayman, G, Delaware, 1975-80 Malcolm Taylor, DE, Tennessee State, 1982-83 Dean Steinkuhler, G/T, Nebraska, 1984-91 Stan Thomas, T, Texas, 1993-95 Mark Hatfield, T. Bishop's (Que.), 1995 Adam Haayer, OT, Minnesota, 2001 Daniel Loper, OT, Texas Tech, 2005-08 Troy Kropog, OL, Tulane, 2009-10, 2012 Daniel Baldridge, T, Marshall, 2012 Chance Warmack, G, Alabama, 2013-16 Ty Sambrailo, T, Colorado State, 2020

<u>7'</u>

Pete Davidson, WR, Citadel, 1960 Stanley Faulkner, T, Texas, 1964 Willie Jones, DE, Kansas State, 1967 Tom Domres, DT, Wisconsin, 1968-71 Bubba McCollum, DT, Kentucky, 1974 Todd Simonsen, T, South Dakota State, 1976 Joe Owens, DE, Alcorn State, 1976 Ken Kennard, DE, Angelo State, 1977-83 Richard Byrd, DT, Southern Mississippi, 1985-89 Craig Veasey, DT/DE, Houston, 1992 Mike Teeter, DE, Michigan, 1993-94 Craig Veasey, DT/DE, Houston, 1995 Melvin Hayes, T, Mississippi State, 1996-97 Zach Piller, G, Florida, 1999 Fred Miller, T, Baylor, 2000-04 Michael Roos, T, Eastern Washington, 2005-14 Dennis Kelly, T, Purdue, 2016-20

<u>72</u>

Jerry Helluin, DT, Tulane, 1960 Bob Kelly, DT, New Mexico State, 1962 Dan Lanphear, DE, Wisconsin, 1962 Jack Klotz, T, Penn State, 1964 George Rice, DT, Louisiana State, 1966-70 Kevin Hunt, T, Doane (Neb.), 1973-77 Mark Koncar, T, Colorado, 1982 Brian Sochia, DT, N.W. Oklahoma, 1983-85 Kent Hill, G, Georgia Tech, 1986-87 Willis Peguese, DE, Miami (Fla.), 1990-92 Brad Hopkins, T, Illinois, 1993-2005 Hall Davis, DE, Louisiana-Lafayette, 2010 Deuce Lutui, G, Southern California, 2012 Pat McQuistan, G/T, Weber State, 2013 Michael Oher, T, Mississippi, 2014 David Quessenberry, OL, San Jose State, 2019-20

<u>73</u>

Dan Lanphear, DE, Wisconsin, 1960
Bob Kelly, DT, New Mexico State, 1961
Bill Herchman, DT, Texas Tech, 1962
Bob Kelly, DT, New Mexico State, 1963-64
Norman Evans, T, Texas Christian, 1965
George Allen, DT, West Texas State, 1966-67
Bob Robertson, T, Illinois, 1968
Leo Brooks, DT, Texas-Austin, 1970-72
Vernon Vanoy, DT, Kansas, 1973
Greg Sampson, T, Stanford, 1973-78
Harvey Salem, T, Cal-Berkeley, 1983-86

ALL-TIME JERSEY NUMBERS

John Davis, G/C, Georgia Tech, 1987-88 David Williams, T, Florida, 1989-95 Scott Sanderson, T, Washington State, 1997-2000 Justin Geisinger, C/G, Vanderbilt, 2006 Jake Scott, G, Idaho, 2008-11 Steve Hutchinson, G, Michigan, 2012 Jeremiah Poutasi, G/T, Utah, 2015

74

George Shirkey, DT, Stephen F. Austin, 1960-61 Dudley Meredith, DT, Lamar Tech, 1963 Arthur Strahan, DE, Texas Southern, 1965 Willie Parker, DT, Arkansas AM&N, 1967-70 Gene Ferguson, T, Norfolk State, 1971-72 Lee Thomas, DE, Jackson State, 1975 Leon Gray, OT, Jackson State, 1979-81 Bruce Matthews, G/C/T, Southern California, 1983-2001

<u>75</u>

Don Floyd, DE, Texas Christian, 1960-68
Dudley Meredith, DT, Lamar Tech, 1968
Elbert Drungo, T, Tennessee State, 1969-77
Jesse Baker, DE, Jacksonville State (Ala.), 1979-87
Kenny Neil, DE, Iowa State*, 1987
Vince Stroth, G, Brigham Young, 1988
Craig Veasey, DT/DE, Houston, 1993
Bill Schultz, G, Southern California, 1994
Irv Eatman, T, UCLA, 1995-96
Benji Olson, G, Washington, 1998-2007
Jovan Haye, DT, Vanderbilt, 2009-10
Keyunta Dawson, DE, Texas Tech, 2012-13
Terren Jones, T, Alabama State, 2014
Antwaun Woods, NT, Southern California, 2016
Jamil Douglas, G, Arizona State, 2019-20

76

Dalva Allen, DE, Houston, 1960
Walt Suggs, T, Mississippi State, 1962-71
Al Cowlings, LB, Southern California, 1973-74
Morris Towns, T, Missouri, 1977-83
Eric Moran, T, Washington, 1984-86
Vince Stroth, G, Brigham Young, 1987
Doug Mikolas, NT, Portland State, 1988
Jeff Alm, DT, Notre Dame, 1990-93
Jason Mathews, T, Texas A&M, 1998-2004
David Stewart, T, Mississippi State, 2005-13
Will Svitek, T, Stanford, 2014
Byron Bell, OL, New Mexico, 2015-16
Rodger Saffold III, G, Indiana, 2019-20

77

Rich Michael, T, Ohio State, 1960-66 Rich Marshall, DT, Stephen F. Austin, 1967-68 Ben Mayes, DT, Drake, 1969 Spain Musgrove, DT, Utah State, 1970 Sam Walton, T, East Texas State, 1971 Council Rudolph, DE, Kentucky State, 1972 Sid Smith, C, Southern California, 1974 Bubba Smith, DE, Michigan State, 1975-76 James Young, DE, Texas Southern, 1977-79 Angelo Fields, T. Michigan State, 1980-81 Doug France, T, Ohio State, 1983-84 Malcolm Taylor, DE, Tennessee State, 1986 Barry Pettyjohn, T, Pittsburgh, 1987 Scott Boucher, G, N.E. Louisiana*, 1987 Bruce Davis, T, UCLA, 1987-89 Kevin Donnalley, T/G, North Carolina, 1991-97 Rod Walker, DT, Troy State, 2000 Justin Hartwig, G, Kansas, 2002-05 Sean Conover, DE, Bucknell, 2006-07

Ryan Durand, G, Syracuse, 2010, 2012 Taylor Lewan, T, Michigan, 2014-20

<u>78</u>

Ron Morrison, T, New Mexico, 1960
Byron Beams, DT, Notre Dame, 1961
Ed Culpepper, DT, Alabama, 1962-63
Maxie Williams, G, S.E. Louisiana, 1965
Glen Ray Hines, T, Arkansas, 1966-70
Mike Tilleman, DT, Montana, 1971-72
John Matuszak, DT, Tampa, 1973
Curley Culp, DT, Arizona State, 1974-80
Nick Eyre, T, Brigham Young, 1981
Jerome Foster, DE, Ohio State, 1983-84
Don Maggs, T/G, Tulane, 1986-92
Keith McCants, DE, Alabama, 1993-94
Anthony Cook, DE/DT, South Carolina State, 1995-98

John Thornton, DT, West Virginia, 1999-2002 Todd Williams, G/T, Florida State, 2003-05 DeQuincy Scott, DE/DT, Southern Mississippi, 2006 Jacob Ford, DE, Central Arkansas, 2007-10 Leger Douzable, DE, Central Florida, 2012 Joe Looney, C, Wake Forest, 2015 Jack Conklin, T, Michigan State, 2016-19 Marshall Newsome, T, Texas Christian, 2020

79

Orville Trask, DT, Rice, 1960-61 Pat Holmes, DE, Texas Tech, 1966-72 Jim White, DE, Colorado State, 1974-75 Ernest Kirk, DE, Howard Payne, 1977 Wilson Whitley, DT, Houston, 1983 Bryan Caldwell, DE, Arizona State, 1984 Ray Childress, DL, Texas A&M, 1985-95 Saul Patu, DT, Oregon, 2001 Kevin Aldridge, DE/DT, Southern Methodist, 2002 Marcus White, DT. Murray State, 2005 Ulrich Winkler, DE, None, 2008 Kareem Brown, DL, Miami (Fla.), 2010 Pannel Egboh, DE, Stanford, 2012 Jarius Wynn, DE, Georgia, 2012 Jamon Meredith, T, South Carolina, 2014-15 Sebastian Tretola, G, Arkansas, 2016 Isaiah Wilson, T, Georgia, 2020

80

James Yeats, TE, Florida, 1960 Dalva Allen, DE, Houston, 1961 Gary Cutsinger, DE, Oklahoma State, 1962-67 Andy Rice, DT, Texas Southern, 1967 Gary Cutsinger, DE, Oklahoma State, 1968 Glenn Woods, DT, Prairie View, 1969 Ron Mayo, TE, Morgan State, 1973 John Little, DT, Oklahoma State, 1975-76 Harold Bailey, WR, Oklahoma State, 1982-83 Eric Mullins, WR, Stanford, 1984-85 Steve Tasker, WR, Northwestern, 1985-86 Curtis Duncan, WR, Northwestern, 1987 Leonard Harris, WR, Texas Tech*, 1987 Curtis Duncan, WR, Northwestern, 1988-93 Haywood Jeffires, WR, N.C. State, 1994 James Thornton, TE, Cal State-Fullerton, 1995 Michael Roan, TE, Wisconsin, 1996-99 Chris Coleman, WR, N.C. State, 2001 Darrell Hill, WR, Northern Illinois, 2002-04 Bo Scaife, TE, Texas, 2005-10 Visanthe Shiancoe, TE, Morgan State, 2013 Derek Hagan, WR, Arizona State, 2014 Anthony Fasano, TE, Notre Dame, 2015-16

81

Bob McLeod, TE, Abilene Christian, 1961-65 Jim Beirne, WR, Purdue, 1968-73 John Sawyer, TE, Southern Mississippi, 1975-76 Johnnie Dirden, WR, Sam Houston, 1978 Jeff Groth, WR, Bowling Green, 1979-80 Steve Bryant, WR, Purdue, 1982-84 Ernest Givins, WR, Louisville, 1986-94 Chris Sanders, WR, Ohio State, 1995-2001 Jake Schifino, WR, Akron, 2002-04 Jason McAddley, WR, Alabama, 2004 Brandon Jones, WR, Oklahoma, 2005-08 Kevin Curtis, WR, Utah State, 2011 Brandon Barden, TE, Vanderbilt, 2012-13 Josh Stewart, WR, Oklahoma State, 2014 Rico Richardson, WR, Jackson State, 2015 Jonnu Smith, TE, Florida International, 2017-20

<u>82</u>

John Carson, TE, Georgia, 1960
Ed Husmann, DT, Nebraska, 1961-65
Ron Billingsley, DT, Wyoming, 1971-72
Mack Alston, TE, Maryland State, 1974-76
Gary Garrison, WR, San Diego State, 1977
Mike Renfro, WR, Texas Christian, 1978-83
Herkie Walls, WR, Texas, 1984
Willie Drewrey, WR, West Virginia, 1985-88
Tony Jones, WR, Texas, 1990-91
Mario Bailey, WR, Washington, 1992
Travis Hannah, WR, Southern California, 1993-95
Sheddrick Wilson, WR, Louisiana State, 1996
Derrick Mason, WR, Michigan State, 1997
Yancey Thigpen, WR, Winston-Salem State, 1998-2000

Eddie Berlin, WR, Northern Iowa, 2001-04 Courtney Roby, WR, Indiana, 2005-06 Biren Ealy, WR, Houston, 2007 Donnie Avery, WR, Houston, 2011 Delanie Walker, TE, Central Missouri, 2013-19

83

Ron Nery, DE, Kansas State, 1963 Willie Frazier, TE. Arkansas A&M, 1964-65, 1971 Bruce Bergey, DT, UCLA, 1971 Dave Parks, WR, Texas Tech, 1973 Jerry Broadnax, TE, Southern, 1974 Willie Frazier, TE, Arkansas A&M, 1975 Melvin Baker, WR, Texas Southern, 1976 Warren Anderson, WR, West Virginia State, 1978 Tim Smith, WR, Nebraska, 1980-86 Joey Walters, WR, Clemson, 1987 Leonard Harris, WR, Texas Tech, 1988-93 Tony Jones, WR, Texas, 1993 Malcolm Floyd (Seabron), WR, Fresno State, 1994-96 Isaac Byrd, WR, Kansas, 1997-99 Mike Leach, TE, William & Mary, 2000-01 Drew Bennett, WR, UCLA, 2002-06 Eric Moulds, WR, Mississippi State, 2007 Alge Crumpler, TE, North Carolina, 2008-09 Marc Mariani, WR, Montana, 2010-13 Rico Richardson, WR, Jackson State, 2014 Harry Douglas, WR, Louisville, 2015-17

<u>84</u>

Jack Atchason, TE, Western Illinois, 1960 Ron McDole, DE, Nebraska, 1962 Bill Miller, DT, New Mexico Highlands, 1962 Ray Jacobs, DT, Howard Payne, 1963 Johnny Baker, LB, Mississippi State, 1963-66 Donnie Davis, TE, Southern, 1970 Mack Alston, TE, Maryland State, 1973

ALL-TIME JERSEY NUMBERS

Billy Johnson, WR/KR, Widener, 1974-80 Mike Holston, WR, Morgan State, 1981-84 Herkie Walls, WR, Texas, 1985 Haywood Jeffires, WR, N.C. State, 1987-93 Webster Slaughter, WR, San Diego State, 1994 Haywood Jeffires, WR, N.C. State, 1995 Willie Davis, WR, Central Arkansas, 1997-98 Roell Preston, WR, Mississippi, 1999 Larry Brown, TE, Georgia, 1999-2000 Bashir Yamini, WR, Iowa, 2000 Chris Jackson, WR, Washington State, 2000 Shad Meier, TE, Kansas State, 2001-04 Ben Troupe, TE, Florida, 2005-07 Dwayne Blakley, TE, Missouri, 2008 Mark Jones, WR, Tennessee, 2009 Randy Moss, WR, Marshall, 2010 Taylor Thompson, TE, Southern Methodist, 2012-14 Corey Davis, WR, Western Michigan, 2017-20

85

Danny Brabham, LB, Arkansas, 1963-67 Floyd Rice, LB, Alcorn A&M, 1971-73 Tody Smith, DE, Southern California, 1974-76 Richard Ellender, WR, McNeese State, 1979 Carl Roaches, KR, Texas A&M, 1980-84 Drew Hill, WR, Georgia Tech, 1985-87 Chris Darrington, WR, Weber State*, 1987 Drew Hill, WR, Georgia Tech, 1988-91 Willie Drewrey, WR, West Virginia, 1993 Pat Carter, TE, Florida State, 1994 Derek Russell, WR, Arkansas, 1996-97 Derrick Mason, WR, Michigan State, 1998-2004 Gregg Guenther, TE, Southern California, 2005 Jonathan Orr, WR, Wisconsin, 2006 Jamie Petrowski, TE, Indiana State, 2007 Nate Washington, WR, Tiffin, 2009-14 Chase Coffman, TE, Missouri, 2015 MyCole Pruitt, TE, Southern Illinois, 2018-20

<u>86</u>

John White, TE, Texas Southern, 1960-61 Bucky Wegener, DT, Missouri, 1962-63 Stan Fanning, DE, Idaho, 1964 Robert Evans, E, Texas A&M, 1965 Monte Ledbetter, WR, N.W. Louisiana, 1967 Mac Haik, WR, Mississippi, 1968-71 Clifton McNeil, WR, Grambling, 1973 Nat Hawkins, WR, Nevada-Las Vegas, 1975 Mike Barber, TE. Louisiana Tech. 1977-81 Walt Arnold, TE, New Mexico, 1982 Herkie Walls, WR, Texas, 1983 Mike Akiu, WR, Hawaii, 1985-86 Oliver Williams, WR, Illinois*, 1987 Kenny Jackson, WR, Penn State, 1989 Alex Johnson, WR, Miami (Fla.), 1991 Corey Harris, WR, Vanderbilt, 1992 Damon Mays. WR. Missouri. 1992-93 Derek Russell, WR, Arkansas, 1995 Willie Davis, WR, Central Arkansas, 1996 Joey Kent, WR, Tennessee, 1997-99 Carl Pickens, WR, Tennessee, 2000 Justin McCareins, WR, Northern Illinois, 2001-03 Ben Troupe, TE, Florida, 2004 Roydell Williams, WR, Tulane, 2005-07 Daniel Graham, TE, Colorado, 2011 Chase Coffman, TE, Missouri, 2014 Andrew Turzilli, WR, Rutgers, 2015 Anthony Firkser, TE, Harvard, 2018-20

<u>87</u>

Charlie Hennigan, WR, N.W. Louisiana, 1961-66

Lionel Taylor, WR, New Mexico Highlands, 1967-68 Paul Zaeske, WR, North Park, 1969-70 Linzy Cole, WR, Texas Christian, 1971 Jim Butler, TE, Tulsa, 1972 Dave Smith, WR, Indiana (Pa.), 1972 Eddie Hinton, WR, Oklahoma, 1973 Emmett Edwards, WR, Kansas, 1975 Al Darby, WR, Florida, 1976 Conrad Rucker, TE, Southern, 1978-79 Dave Casper, TE, Notre Dame, 1980-83 Walt Arnold, TE. New Mexico, 1983 Jamie Williams, TE, Nebraska, 1984-87 Scott Eccles, TE, E. New Mexico*, 1987 Jamie Williams, TE, Nebraska, 1988 Bob Mrosko, TE, Penn State, 1989 Pat Coleman, WR, Mississippi, 1990-94 James McKeehan, TE, Texas A&M, 1995-97 Kevin Dyson, WR, Utah, 1998-2002 Tyrone Calico, WR, Middle Tennessee State,

David Givens, WR, Notre Dame, 2006-07 Lavelle Hawkins, WR, California, 2008-12 Kevin Walter, WR, Eastern Michigan, 2013 Brett Brackett, TE, Penn State, 2014 Marc Mariani, WR, Montana, 2016 Eric Decker, WR, Minnesota, 2017 Geoff Swaim, TE, Texas, 2020

88

Albert Witcher, S, Baylor, 1960 Willard Dewveall, TE, Southern Methodist, 1961-64 Bob Poole, TE, Clemson, 1966-67 Ed Carrington, TE, Virginia, 1969 Claude Harvey, LB, Prairie View, 1970 Allen Aldridge, DE, Prairie View, 1972 Jim Beirne, WR, Purdue, 1975-76 Jimmie Giles, TE, Alcorn, 1977 Rich Caster, WR, Jackson State, 1978-80 Billy Brooks, WR, Oklahoma, 1981 Chris Dressel, TE, Stanford, 1983-86 Mitch Daum, TE, Wyoming, 1987 Chris Verhulst, TE, Chico State, 1988-89 Bernard Ford, WR, Central Florida, 1990 Gary Wellman, WR, Southern California, 1991-94 Jackie Harris, TE, N.E. Louisiana, 1998-99 Erron Kinney, TE, Florida, 2000-06 Ben Hartsock, TE, Ohio State, 2007 Craig Stevens, TE, California, 2008-15 Jace Amaro, TE, Texas Tech, 2016 Luke Stocker, TE, Tennessee, 2017-18

89

Bill Groman, WR, Heidelberg, 1960-62 Dobie Craig, WR, Howard Payne, 1964 George Kinney, DE, Wylie, 1965 Bill Groman, WR, Heidelberg, 1966 Alvin Reed, TE, Prairie View, 1967-72 Earl Thomas, WR/TE, Houston, 1976 Eddie Foster, WR, Houston 1977-78 Mike McCloskey, TE, Penn State, 1983-85 Jeff Parks, TE, Auburn, 1986-87 Gerald McNeil, WR, Baylor, 1990 Frank Miotke, WR, Grand Valley State, 1991 Webster Slaughter, WR, San Diego State, 1992-93 Reggie Brown, WR, Alabama State, 1994 Frank Wycheck, TE, Maryland, 1995-2003 Cooper Wallace, TE, Auburn, 2006 Jared Cook, TE, South Carolina, 2009-12 Richard Gordon, TE, Miami (Fla.), 2014 Matthew Mulligan, TE, Maine, 2014 Phillip Supernaw, TE, Ouachita Baptist, 2015-17 Cole Wick, TE, Incarnate Word, 2018

90

George Webster, LB, Michigan State, 1967-72
Daryle Skaugstad, DT, California-Berkeley, 1981-82
Bob Hamm, DE, Nevada-Reno, 1983-84
Toby Caston, LB, Louisiana State, 1987
Ezra Johnson, DE, Morris Brown, 1990-91
Kenny Davidson, DE, Louisiana State, 1994-95
James Roberson, DE, Florida State, 1996-98
Jevon Kearse, DE, Florida, 1999-2003
Randy Starks, DT, Maryland, 2004-07
Jevon Kearse, DE, Florida, 2008-09
Marcus Howard, DE, Georgia, 2010
Derrick Morgan, DE/OLB, Georgia Tech, 2010-11
Scott Solomon, DE, Rice, 2012
Antonio Johnson, DT, Mississippi State, 2013
DaQuan Jones, DL, Penn State, 2014-20

<u>91</u>

Greg Sampson, T, Stanford, 1972-73 Johnny Meads, LB, Nicholls State, 1984-92 Josh Evans, DT, Alabama Birmingham, 1995-99, 2001

Albert Haynesworth, DT, Tennessee, 2002 Anthony Dunn, DE, Northern Colorado, 2003 Travis LaBoy, DE, Hawaii, 2004-07 Jason Jones, DT, Eastern Michigan, 2008-11 Derrick Morgan, DE/OLB, Georgia Tech, 2012-18 Cameron Wake, OLB, Penn State, 2019 Larrell Murchison, DL, North Carolina State, 2020

<u>92</u>

Tom Briehl, LB, Stanford, 1985-87 Anthony Spears, DE, Portland State, 1989 Henry Ford, DE, Arkansas, 1994-2002 Albert Haynesworth, DT, Tennessee, 2003-08 Will Witherspoon, LB, Georgia, 2010-12 Ropati Pitoitua, DE, Washington State, 2013-15 Mehdi Abdesmad, DE, Boston College, 2016 Kevin Dodd, OLB, Clemson, 2017 Matt Dickerson, DE, UCLA, 2018-20

93

Robert Lyles, LB, Texas Christian, 1984-90
Rick Graf, LB, Wisconsin, 1991-92
Jeremy Nunley, DE, Alabama, 1994-95
Mike Halapin, DT, Pittsburgh, 1996-97
Mike Sutton, DE, Louisiana State, 1998
Byron Frisch, DE, Brigham Young, 2000
Kevin Carter, DE, Florida, 2001-04
Kyle Vanden Bosch, DE, Nebraska, 2005-09
Jason Babin, DE, Western Michigan, 2010
Shaun Smith, DT, South Carolina, 2011
Mike Martin, DL, Michigan, 2012-15
Kevin Dodd, OLB, Clemson, 2016
Erik Walden, OLB, Middle Tennessee State, 2017
Reggie Gilbert, OLB, Arizona, 2019
Teair Tart, DT, Florida International, 2020

94

Frank Bush, LB, N.C. State, 1985-86 Charles Martin, DT, Livingston, 1987 Eric Larkin, T, Miami (Fla.)*, 1987 Glenn Montgomery, DT, Houston, 1989-95 Kendrick Burton, DE, Alabama, 1996 Mike Frederick, DE, Virginia, 1999 Juqua Thomas, DE, Oklahoma State, 2001-04 Jesse Mahelona, DT, Tennessee, 2006-07 Bryce Fisher, DE, Air Force, 2007 Sen'Derrick Marks, DT, Auburn, 2009-12 Sammie Hill, DT/NT, Stillman, 2013-15

Austin Johnson, DL, Penn State, 2016-19 Jack Crawford, DE, Penn State, 2020

<u>95</u>

Allen Aldridge, DE, Prairie View, 1971
William Fuller, DE, North Carolina, 1986-87
Dwain Turner, DT, Rice*, 1987
William Fuller, DE, North Carolina, 1988-93
Kanavis McGhee, DE, Colorado, 1995
Joe Salave'a, DT, Arizona, 1998-2001
Bo Schobel, DE, Texas Christian, 2004-05
Josh Savage, DE, Utah, 2006
William Hayes, DE, Winston-Salem State, 2008-11
Kamerion Wimbley, DE/OLB, Florida State, 2012-14
Angelo Blackson, DE, Auburn, 2015-16
David King, DE, Oklahoma, 2017

<u>96</u>

Sean Jones, DE, Northeastern, 1988-93
Gary Walker, DT, Auburn, 1995-98
Mike Jones, DT/DE, N.C. State, 1999
Keith Embray, DE, Utah, 2000-01
James Atkins, DT, Virginia Union, 2002-03
Jared Clauss, DT, Iowa, 2004-05
Robaire Smith, DT, Michigan State, 2006
Antonio Johnson, DT, Mississippi State, 2007
Corey Simon, DT, Florida State, 2007
Kevin Vickerson, DT, Michigan State, 2007-09
Amon Gordon, DT, Stanford, 2010
Malcolm Sheppard, DT, Arkansas, 2010-11
DaJohn Harris, DT, Southern California, 2012
Al Woods, NT, Louisiana State, 2014-16
Sylvester Williams, NT, North Carolina, 2017

Bennie Logan, DL, Louisiana State, 2018 Brent Urban, DE, Virginia, 2019 Joey Ivie, DT, Florida, 2019

97

Mike Johnson, DE, Illinois, 1984-85 Robert Banks, DE, Notre Dame, 1988 Lee Williams, DE, Bethune-Cookman, 1991-93 Bryant Mix, DT, Alcorn State, 1996-97 Jason Fisk, DT, Stanford, 1999-2001 Carlos Hall, DE, Arkansas, 2002-04 Tony Brown, DT, Memphis, 2006-10 Karl Klug, DT, Iowa, 2011-17 Darius Kilgo, NT, Maryland, 2018 Isaiah Mack, DT, Chattanooga, 2019-20

98

Mark Studaway, DE, Tennessee, 1984 Lynn Madsen, DE, Washington, 1986 Rayford Cooks, DE, North Texas State*, 1987 Natu Tuatagaloa, DT/DE, California, 1995 Pratt Lyons, DT/DE, Troy State (Ala.), 1997-98 Robaire Smith, DT, Michigan State, 2000-03 Antwan Odom, DE, Alabama, 2004-07 Dave Ball, DE, UCLA, 2008-12 Lavar Edwards, DE, Louisiana State, 2013 Brian Orakpo, LB, Texas, 2015-18 Jeffery Simmons, DT, Mississippi State, 2019-20

99

Ernie Ladd, DT, Grambling, 1966 Doug Smith, DT, Auburn, 1985-92 Robert Young, DE, Mississippi State, 1996 Kenny Holmes, DE, Miami (Fla.), 1997-2000 Kris Kocurek, DT, Texas Tech, 2001-02 Rien Long, DT, Washington State, 2003-06 Demetrin Veal, DT, Tennessee, 2007 Amon Gordon, DT, Stanford, 2008 Eric Bakhtiari, DE, San Diego, 2009 Marques Douglas, DT, Howard, 2010 Jurrell Casey, DT, Southern California, 2011-19 Jadeveon Clowney, OLB

* Played in replacement games only

ALL-TIME PRACTICE SOUAD PLAYERS

	AL	L-IIIIE PRACI	ICE SQUAD PLATE	CA	
(Bold denotes pro	moted to active roster) 1989 CB LB	Gisler, Mike Gray, Terry Green, Anthony Mays, Damon Pharms, Charles	G G WR WR S	Florine, Ron Jones, Lenoy Roberson, James Running, Mitch Sanders, Chris	T LB DE WR TE
Hartlieb, Chuck	QB				
Norgard, Erik Orlando, Bo Rogers, Tracy Spears, Anthony	C S LB DE	Aldridge, Melvin Benton, Gerald Martin, Emanuel Maston, Le'Shai Neal, Jeff	1993 S WR CB RB G/T	Adams, Louis George, Spencer McCullough, George Mustafa, Isaiah Scharf, Tim	LB RB CB WR LB
Banes, Joey Coleman, Pat Friberg, Keith	T WR LB/DE	Truitt, Leroy Williams, James Williamson, Lee	T DB QB	Washington, T.J.	Т
Hough, Scott Lloyd, Doug Muecke, Tom Slack, Reggie Snyder, Brent	T RB QB QB QB	Bailey, Mario Barnes, Tomur Hall, Lemanski Jennings, Willie	1994 WR CB LB	Bradley, Josh George, Spencer Gilbert, Lonnie Jackson, Brad McElmurry, Blaine Priester, Raymond Sprotte, Jimmy	TE RB G LB S RB LB
Anderson, Herbie Johnson, Ezra Rocker, David	1991 CB DE DT		QB 1995	Sutton, Mike Ward, Chris	DE DE
Slack, Reggie Thomas, Scott Wellman, Gary	QB T WR	Brown, Charlie Evans, Josh Harden, Linc Logan, James Lundy, Dennis Richardson, C.J.	RB DT LB LB RB S	1999 Brown, Larry Bryant, Aaron Embray, Keith Gould, Garett	TE TE DE FB
Bailey, Mario Brown, Reggie Campbell, Joe Davis, Anthony	WR WR RB LB	Strong, Jasper Cole, Lee	WR 1996 CB	Jones, Chris Page, Craig Rafferty, Ian Roberts, Cleve Walker, Rod	LB C G T DT

ALL-TIME PRACTICE SQUAD PLAYERS

		ALL THILL I RACTICE	SQUAD I ER	LING	
Ware, Brad	S	Kramer, Jordan	LB	Murphy Jacon	С
wale, blau	3	· · · · · · · · · · · · · · · · · · ·		Murphy, Jason	
		LeJeune, Norman	S	Parsons, Preston	QB
	<u>2000</u>	McCoy, Derek	WR	Petrowski, Jamie	TE
0-1		Payton, Jarrett	RB	Velasco, Fernando	C/G
Coleman, Chris	WR	Portis, Marico	G	Williams, Cary	СВ
Dearth, James	TE		s	Trimanio, cary	0.5
Gavadza, Jason	TE	Sandy, Justin			
Jackson, Chris	WR	Spencer, Cody	LB	<u>2009</u>	
•	G	Swaggert, Brent	Τ	Bakhtiari, Eric	DE
Koch, Aaron				· ·	
Leach, Mike	TE	0005		Ball, Lance	RB
McCullough, Andy	WR	2005		Booty, John David	QB
Page, Craig	С	Anderson, Jason	WR	Brown, Kareem	DL
Rafferty, lan	G	Bergeron, David	LB	Durand, Ryan	G
•	DT		FB		WR
Walker, Rod		Douglas, Robert		Edison, Dominique	
Yamini, Bashir	WR	Harris, Antoine	DB	Ferguson II, Rodney	RB
		Leverette, Otis	DE	King, Mitch	DT
	2004	Mauck, Matt	QB	Morris, Phillip	WR
	<u>2001</u>	Newberry, Jared	LB	Rivera, Mike	LB
Alexander, Dan	RB	**	RB	· · · · · · · · · · · · · · · · · · ·	S
Arp, Donovan	DT	Payton, Jarrett		Schommer, Nick	
Chambers, Derrick		Randall, Marcus	S	Trapasso, A.J.	Р
		Rodriguez, Joel	С	Velasco, Fernando	C/G
Combs, Derek	RB	Sandy, Justin	S	Williams, Cary	СВ
Costa, Dave	G	Small, O.J.	WR	Williams, Paul	WR
Kocurek, Kris	DT			vviillaitis, i aui	VVIX
Natkin, Brian	TE	Thomas, Sloan	WR		
Patu, Saul	DT	Thurman, Andrae	WR	<u>2010</u>	
		White, Marcus	DT		T E
Taylor, Chris	WR	· ·		Butler, Carson	TE
Thomas, Tarlos	T			Corcoran, Jack	FB
Thweatt, Byron	LB	2006		Davis, Hall	DE
White, Reggie	RB	Conover, Sean	DE	Donaldson, Herb	RB
Wille, Reggie	NB	Ganther, Quinton	RB	· ·	G
		· ·		Durand, Ryan	
	<u>2002</u>	Geisinger, Justin	G	Edison, Dominique	WR
Aldridge Kevin	DE	Harris, Antoine	CB	Egboh, Pannel	DE
Aldridge, Kevin		Matua, Fred	G	Gamble, Joel	FB/TE
Atkins, James	DT	Mauck, Matt	QB	Geer, Riar	TE
Branch, Bruce	СВ	· · · · · · · · · · · · · · · · · · ·		*	
Fletcher, Bryan	TE	Nande, Terna	LB	Hansen, Jeff	G
Ford, Willie	DB	Petrowski, Jamie	TE	Hawkins, Chris	CB
·		Ross, Richie	WR	Ittersagen, Pete	CB
Hayes, Chad	TE	Snell, Isaac	G	Matthews, Kevin	С
Hebert, Jason	S	Toone, Spencer	LB	Rolle, Myron	S
Kassell, Brad	LB				
Malano, Mike	С	Wallace, Cooper	TE	Trahan, Patrick	LB
Martin, Matt	Ť				
		2007	•		
Newson, Kendall	WR			<u>2011</u>	
O'Leary, Dan	TE	Allred, Colin	LB	Donaldson, Herb	RB
White, Greg	DE	Birdine, Larry	DE	*	G
Whiting, Teag	G	Cain, Jeremy	LB/FB	Durand, Ryan	
3, 3		Campbell, Kurt	LB	Egboh, Pannel	DE
				Graham, Cameron	TE
	<u>2003</u>	Cole, Marquice	СВ	Johnson, Robert	S
Blakley, Dwayne	TE	Ealy, Biren	WR	Kirkendoll, James	WR
		Ganther, Quinton	RB	The state of the s	
Drumm, Brandon	FB	Martin, Ingle	QB	Kropog, Troy	T
Dunn, Anthony	DT	Matua, Fred	G	Preston, Michael	WR
Franklin, Brad	СВ	Murphy, Jason	C	Wheatley, Terrence	CB
Freeman, Rober'	СВ				
Fryzel, Jimmy	WR	Otto, Mike	Т	0040	
, ,	DT	Pakulak, Glenn	Р	<u>2012</u>	
Harden, Cedric		Petrowski, Jamie	TE	Alexander, Alvester	RB
Jackson, Ray	RB	Snell, Isaac	G	Barden, Brandon	TE
Kramer, Jordan	LB	*	DT		
Lewis, Jermaine	WR	Vickerson, Kevin		Borel, Diondre	WR
Lowe, Omare	DB	Wallace, Cooper	TE	Clayton, Zach	DT
		Winkler, Ulrich	DE	Creer, Lennon	RB
Portis, Marico	G			DeGeare, Chris	G
	СВ	0000		Evans, Darren	RB
Powell, Jamal	TE	<u>2008</u>		*	DE
Reid, Gabe		Bennett, Charles	DE	Gibson, Thaddeus	
Reid, Gabe	СВ	Definett, Orlanes		Hazelton, Vidal	WR
Reid, Gabe Smith, Steve		· · · · · · · · · · · · · · · · · · ·	C/G	The state of the s	
Reid, Gabe	CB WR	Datish, Doug	C/G	Horn, Tyler	С
Reid, Gabe Smith, Steve		Datish, Doug Davis, Tanard	СВ	Horn, Tyler	
Reid, Gabe Smith, Steve	WR	Datish, Doug Davis, Tanard Ealy, Biren	CB WR	Horn, Tyler Mohamed, Mike	LB
Reid, Gabe Smith, Steve Walker, Marquise	wr 2004	Datish, Doug Davis, Tanard	СВ	Horn, Tyler Mohamed, Mike Mooney, Collin	LB FB
Reid, Gabe Smith, Steve Walker, Marquise Cramer, Casey	WR 2004	Datish, Doug Davis, Tanard Ealy, Biren Gordon, Amon	CB WR DT	Horn, Tyler Mohamed, Mike Mooney, Collin Preston, Michael	LB FB WR
Reid, Gabe Smith, Steve Walker, Marquise Cramer, Casey Danielsen, Lane	WR 2004 TE WR	Datish, Doug Davis, Tanard Ealy, Biren Gordon, Amon Harris, Tuff	CB WR DT DB	Horn, Tyler Mohamed, Mike Mooney, Collin Preston, Michael Tuimaunei, Suaesi	LB FB WR S
Reid, Gabe Smith, Steve Walker, Marquise Cramer, Casey	WR 2004	Datish, Doug Davis, Tanard Ealy, Biren Gordon, Amon Harris, Tuff Johnson, Antonio	CB WR DT DB DT	Horn, Tyler Mohamed, Mike Mooney, Collin Preston, Michael	LB FB WR
Reid, Gabe Smith, Steve Walker, Marquise Cramer, Casey Danielsen, Lane Devoe, Todd	WR 2004 TE WR WR WR	Datish, Doug Davis, Tanard Ealy, Biren Gordon, Amon Harris, Tuff Johnson, Antonio Jones, Derrick	CB WR DT DB DT DT	Horn, Tyler Mohamed, Mike Mooney, Collin Preston, Michael Tuimaunei, Suaesi Webb, Martell	LB FB WR S TE
Reid, Gabe Smith, Steve Walker, Marquise Cramer, Casey Danielsen, Lane Devoe, Todd Herring, Isaac	WR 2004 TE WR WR TTE TTE TTE WR TTE	Datish, Doug Davis, Tanard Ealy, Biren Gordon, Amon Harris, Tuff Johnson, Antonio Jones, Derrick Martin, Ingle	CB WR DT DB DT DT QB	Horn, Tyler Mohamed, Mike Mooney, Collin Preston, Michael Tuimaunei, Suaesi	LB FB WR S
Reid, Gabe Smith, Steve Walker, Marquise Cramer, Casey Danielsen, Lane Devoe, Todd	WR 2004 TE WR WR WR	Datish, Doug Davis, Tanard Ealy, Biren Gordon, Amon Harris, Tuff Johnson, Antonio Jones, Derrick	CB WR DT DB DT DT	Horn, Tyler Mohamed, Mike Mooney, Collin Preston, Michael Tuimaunei, Suaesi Webb, Martell	LB FB WR S TE

ALL-TIME PRACTICE SQUAD PLAYERS

<u>2013</u>		Leslie, Jordan	WR	Eligwe, Ukeme	LB
	Т	Marz, Tyler	Т	Harris, Nigel	LB
Adams, Jeff	DT	Maye, K.J.	WR	Hesse, Parker	TE
Anunoby, Chigbo	CB	McBride, Tre	WR	Hollister, Cody	WR
Baker, George	DT	McKinnon, Jeremiah	СВ	lvie, Joey	DT
Charles, Stefan		Patrick, Ronald	C	Johnson, Lyndon	DT
Copeland, Brandon	LB	Reed, Kalan	СВ	Munyer, Daniel	C
Gaskins, Kendall	RB	Riggs, Cody	СВ	Orr, Kareem	СВ
Horn, Tyler	C/G	Riley, Curtis	DB	Pankey, Adam	OL
Johnson, Oscar	G	Smith, D'Joun	СВ	Quessenberry, David	OL
Kearse, Frank	DT	Staples, Justin	LB	Raymond, Kalif	WR
Netter, Al	T	Tanney, Alex	QB	Roberson, Derick	OLB
Ojomo, Adewale	DE	Tavai, J.R.	OLB	Smith, Josh	OLB
Preston, Michael	WR	Woods, Antwaun	NT	Stinnie, Aaron	G
Ross, Rashad	WR	Woods, Antwadii	141	Thompson, Trevion	WR
Schiltz, Adam	TE	004-		White, Papi	WR
Smith, Rusty	QB	<u>2017</u>		Wilson, Shaun	RB
Taufa'Asau, Kurt	DT	Board, C.J.	WR	Woodside, Logan	QB
Willard, Jonathan	LB	Carraway, Josh	OLB	woodside, Logan	QD
Wooten, Khalid	СВ	Cunningham, Jerome	TE		
Wylie, Devon	WR	Durden, Kenneth	CB	<u>2020</u>	
		Ferguson, Tyler	QB	Adams, Paul	Т
<u>2014</u>		Jennings, Darius	WR	Allen, Ryan	Р
Anderson, Ri'Shard	СВ	Johnson, Denzel	S	Bates, Daren	LB
Andrews, Antonio	RB	Marz, Tyler	Т	Batson, Cameron	WR
Anunoby, Chigbo	DL	Maxey, Johnny	DE	Borders, Breon	СВ
Askew, Nate	LB	Moore, Steven	Т	Brown, Miles	DL
Brackett, Brett	TE	Muhammad, Khalfani	RB	Compton, Will	LB
Charles, Orson	TE	Pascal, Zach	WR	Daniel, Trevor	Р
	OLB	Seaton, Brad	Т	Davis II, Jamal	OLB
Copeland, Brandon McCray, Justin	G	Semisch, Tim	TE	Davis, Rashard	WR
-	OLB	Warmsley, Julius	DE	Foreman, D'Onta	RB
Moch, Dontay	WR	Washington Jr., Tony	OLB	Hesse, Parker	TE
Moye, Derek	T	Wichmann, Cody	OL	Hollister, Cody	WR
Poehls, Will		Woods, Antwaun	NT	Hudson, Tommy	TE
Richardson, Rico Seastrunk, Lache	WR RB			Kemp, Brandon	T T
	KD				•
•		2040		Kizer DeShone	QB
Smallwood, Yawin	LB	<u>2018</u>		Kizer, DeShone	QB CB
Smallwood, Yawin Sorensen, Brad	LB QB	Batson, Cameron	WR	Mabin, Greg	СВ
Smallwood, Yawin Sorensen, Brad Staples, Justin	LB QB LB	Batson, Cameron Cunningham, Jerome	TE	Mabin, Greg McCann, Tucker	СВ К
Smallwood, Yawin Sorensen, Brad Staples, Justin Sutton, Chaz	LB QB LB LB	Batson, Cameron Cunningham, Jerome Dawkins, Dalyn	TE RB	Mabin, Greg McCann, Tucker Munyer, Daniel	CB K C
Smallwood, Yawin Sorensen, Brad Staples, Justin	LB QB LB	Batson, Cameron Cunningham, Jerome Dawkins, Dalyn Douglas, Jamil	TE RB G	Mabin, Greg McCann, Tucker Munyer, Daniel Nelson, Picasso	CB K C DB
Smallwood, Yawin Sorensen, Brad Staples, Justin Sutton, Chaz	LB QB LB LB	Batson, Cameron Cunningham, Jerome Dawkins, Dalyn	TE RB G CB	Mabin, Greg McCann, Tucker Munyer, Daniel Nelson, Picasso Newhouse, Marshall	CB K C DB T
Smallwood, Yawin Sorensen, Brad Staples, Justin Sutton, Chaz Tanney, Alex	LB QB LB LB	Batson, Cameron Cunningham, Jerome Dawkins, Dalyn Douglas, Jamil	TE RB G	Mabin, Greg McCann, Tucker Munyer, Daniel Nelson, Picasso Newhouse, Marshall Orchard, Nate	CB K C DB T OLB
Smallwood, Yawin Sorensen, Brad Staples, Justin Sutton, Chaz Tanney, Alex	LB QB LB LB QB	Batson, Cameron Cunningham, Jerome Dawkins, Dalyn Douglas, Jamil Durden, Kenneth	TE RB G CB	Mabin, Greg McCann, Tucker Munyer, Daniel Nelson, Picasso Newhouse, Marshall Orchard, Nate Orr, Kareem	CB K C DB T OLB CB
Smallwood, Yawin Sorensen, Brad Staples, Justin Sutton, Chaz Tanney, Alex 2015 Ankrah, Jason	LB QB LB LB QB	Batson, Cameron Cunningham, Jerome Dawkins, Dalyn Douglas, Jamil Durden, Kenneth Firkser, Anthony	TE RB G CB TE	Mabin, Greg McCann, Tucker Munyer, Daniel Nelson, Picasso Newhouse, Marshall Orchard, Nate Orr, Kareem Orzech, Matt	CB K C DB T OLB CB LS
Smallwood, Yawin Sorensen, Brad Staples, Justin Sutton, Chaz Tanney, Alex 2015 Ankrah, Jason Aubrey, Josh	LB QB LB LB QB OLB	Batson, Cameron Cunningham, Jerome Dawkins, Dalyn Douglas, Jamil Durden, Kenneth Firkser, Anthony Hansen, Chad	TE RB G CB TE WR	Mabin, Greg McCann, Tucker Munyer, Daniel Nelson, Picasso Newhouse, Marshall Orchard, Nate Orr, Kareem Orzech, Matt Overton, Matt	CB K C DB T OLB CB LS LS
Smallwood, Yawin Sorensen, Brad Staples, Justin Sutton, Chaz Tanney, Alex 2015 Ankrah, Jason Aubrey, Josh Cudjoe-Virgill, Yannik	LB QB LB LB QB OLB S OLB	Batson, Cameron Cunningham, Jerome Dawkins, Dalyn Douglas, Jamil Durden, Kenneth Firkser, Anthony Hansen, Chad Harris, Nigel	TE RB G CB TE WR LB	Mabin, Greg McCann, Tucker Munyer, Daniel Nelson, Picasso Newhouse, Marshall Orchard, Nate Orr, Kareem Orzech, Matt Overton, Matt Quessenberry, David	CB K C DB T OLB CB LS LS T
Smallwood, Yawin Sorensen, Brad Staples, Justin Sutton, Chaz Tanney, Alex 2015 Ankrah, Jason Aubrey, Josh Cudjoe-Virgill, Yannik Farrell, Dillon	LB QB LB LB QB OLB S OLB C/G	Batson, Cameron Cunningham, Jerome Dawkins, Dalyn Douglas, Jamil Durden, Kenneth Firkser, Anthony Hansen, Chad Harris, Nigel Jordan, Mike	TE RB G CB TE WR LB DB	Mabin, Greg McCann, Tucker Munyer, Daniel Nelson, Picasso Newhouse, Marshall Orchard, Nate Orr, Kareem Orzech, Matt Overton, Matt Quessenberry, David Ray, Wyatt	CB K C DB T OLB CB LS LS T OLB
Smallwood, Yawin Sorensen, Brad Staples, Justin Sutton, Chaz Tanney, Alex 2015 Ankrah, Jason Aubrey, Josh Cudjoe-Virgill, Yannik Farrell, Dillon Fluellen, David	LB QB LB LB QB OLB S OLB C/G RB	Batson, Cameron Cunningham, Jerome Dawkins, Dalyn Douglas, Jamil Durden, Kenneth Firkser, Anthony Hansen, Chad Harris, Nigel Jordan, Mike Kalu, Joshua	TE RB G CB TE WR LB DB	Mabin, Greg McCann, Tucker Munyer, Daniel Nelson, Picasso Newhouse, Marshall Orchard, Nate Orr, Kareem Orzech, Matt Overton, Matt Quessenberry, David Ray, Wyatt Reed, Brooks	CB K C DB T OLB CB LS LS T OLB OLB
Smallwood, Yawin Sorensen, Brad Staples, Justin Sutton, Chaz Tanney, Alex 2015 Ankrah, Jason Aubrey, Josh Cudjoe-Virgill, Yannik Farrell, Dillon Fluellen, David Greene, Kevin	LB QB LB LB QB OLB S OLB C/G RB TE	Batson, Cameron Cunningham, Jerome Dawkins, Dalyn Douglas, Jamil Durden, Kenneth Firkser, Anthony Hansen, Chad Harris, Nigel Jordan, Mike Kalu, Joshua Kilgo, Darius	TE RB G CB TE WR LB DB DB NT	Mabin, Greg McCann, Tucker Munyer, Daniel Nelson, Picasso Newhouse, Marshall Orchard, Nate Orr, Kareem Orzech, Matt Overton, Matt Quessenberry, David Ray, Wyatt Reed, Brooks Rogers, Chester	CB K C DB T OLB CB LS LS LS T OLB OLB WR
Smallwood, Yawin Sorensen, Brad Staples, Justin Sutton, Chaz Tanney, Alex 2015 Ankrah, Jason Aubrey, Josh Cudjoe-Virgill, Yannik Farrell, Dillon Fluellen, David Greene, Kevin Harwell, Nick	LB QB LB LB QB OLB S OLB C/G RB TE WR	Batson, Cameron Cunningham, Jerome Dawkins, Dalyn Douglas, Jamil Durden, Kenneth Firkser, Anthony Hansen, Chad Harris, Nigel Jordan, Mike Kalu, Joshua Kilgo, Darius Lewis, LaTroy	TE RB G CB TE WR LB DB DB NT LB	Mabin, Greg McCann, Tucker Munyer, Daniel Nelson, Picasso Newhouse, Marshall Orchard, Nate Orr, Kareem Orzech, Matt Overton, Matt Quessenberry, David Ray, Wyatt Reed, Brooks Rogers, Chester Siemian, Trevor	CB K C DB T OLB CB LS LS LS US T OLB OLB WR QB
Smallwood, Yawin Sorensen, Brad Staples, Justin Sutton, Chaz Tanney, Alex 2015 Ankrah, Jason Aubrey, Josh Cudjoe-Virgill, Yannik Farrell, Dillon Fluellen, David Greene, Kevin Harwell, Nick Kafka, Mike	LB QB LB LB QB OLB S OLB C/G RB TE WR QB	Batson, Cameron Cunningham, Jerome Dawkins, Dalyn Douglas, Jamil Durden, Kenneth Firkser, Anthony Hansen, Chad Harris, Nigel Jordan, Mike Kalu, Joshua Kilgo, Darius Lewis, LaTroy Lewis Jr., Roger	TE RB G CB TE WR LB DB DB NT LB WR	Mabin, Greg McCann, Tucker Munyer, Daniel Nelson, Picasso Newhouse, Marshall Orchard, Nate Orr, Kareem Orzech, Matt Overton, Matt Quessenberry, David Ray, Wyatt Reed, Brooks Rogers, Chester Siemian, Trevor Skipper, Tuzar	CB K C DB T OLB CB LS LS T OLB OLB WR QB OLB
Smallwood, Yawin Sorensen, Brad Staples, Justin Sutton, Chaz Tanney, Alex 2015 Ankrah, Jason Aubrey, Josh Cudjoe-Virgill, Yannik Farrell, Dillon Fluellen, David Greene, Kevin Harwell, Nick Kafka, Mike Lutman, Gavin	LB QB LB LB QB OLB S OLB C/G RB TE WR QB WR	Batson, Cameron Cunningham, Jerome Dawkins, Dalyn Douglas, Jamil Durden, Kenneth Firkser, Anthony Hansen, Chad Harris, Nigel Jordan, Mike Kalu, Joshua Kilgo, Darius Lewis, LaTroy Lewis Jr., Roger Marz, Tyler	TE RB G CB TE WR LB DB DB NT LB WR T	Mabin, Greg McCann, Tucker Munyer, Daniel Nelson, Picasso Newhouse, Marshall Orchard, Nate Orr, Kareem Orzech, Matt Overton, Matt Quessenberry, David Ray, Wyatt Reed, Brooks Rogers, Chester Siemian, Trevor Skipper, Tuzar Sloman, Sam	CB K C DB T OLB CB LS LS T OLB OLB WR QB OLB K
Smallwood, Yawin Sorensen, Brad Staples, Justin Sutton, Chaz Tanney, Alex 2015 Ankrah, Jason Aubrey, Josh Cudjoe-Virgill, Yannik Farrell, Dillon Fluellen, David Greene, Kevin Harwell, Nick Kafka, Mike Lutman, Gavin Matias, Josue	LB QB LB LB QB OLB S OLB C/G RB TE WR QB WR G	Batson, Cameron Cunningham, Jerome Dawkins, Dalyn Douglas, Jamil Durden, Kenneth Firkser, Anthony Hansen, Chad Harris, Nigel Jordan, Mike Kalu, Joshua Kilgo, Darius Lewis, LaTroy Lewis Jr., Roger Marz, Tyler Morgan, Jordan	TE RB G CB TE WR LB DB DB NT LB WR T OL	Mabin, Greg McCann, Tucker Munyer, Daniel Nelson, Picasso Newhouse, Marshall Orchard, Nate Orr, Kareem Orzech, Matt Overton, Matt Quessenberry, David Ray, Wyatt Reed, Brooks Rogers, Chester Siemian, Trevor Skipper, Tuzar Sloman, Sam Smith, Kobe	CB K C DB T OLB CB LS LS T OLB OLB WR QB OLB K
Smallwood, Yawin Sorensen, Brad Staples, Justin Sutton, Chaz Tanney, Alex 2015 Ankrah, Jason Aubrey, Josh Cudjoe-Virgill, Yannik Farrell, Dillon Fluellen, David Greene, Kevin Harwell, Nick Kafka, Mike Lutman, Gavin Matias, Josue McBride, Tre	LB QB LB LB QB OLB S OLB C/G RB TE WR QB WR G	Batson, Cameron Cunningham, Jerome Dawkins, Dalyn Douglas, Jamil Durden, Kenneth Firkser, Anthony Hansen, Chad Harris, Nigel Jordan, Mike Kalu, Joshua Kilgo, Darius Lewis, LaTroy Lewis Jr., Roger Marz, Tyler Morgan, Jordan President, Gimel	TE RB G CB TE WR LB DB DB NT LB WR T OL OLB	Mabin, Greg McCann, Tucker Munyer, Daniel Nelson, Picasso Newhouse, Marshall Orchard, Nate Orr, Kareem Orzech, Matt Overton, Matt Quessenberry, David Ray, Wyatt Reed, Brooks Rogers, Chester Siemian, Trevor Skipper, Tuzar Sloman, Sam Smith, Kobe Smith, Maurice	CB K C DB T OLB CB LS LS T OLB WR QB OLB K NT DB
Smallwood, Yawin Sorensen, Brad Staples, Justin Sutton, Chaz Tanney, Alex 2015 Ankrah, Jason Aubrey, Josh Cudjoe-Virgill, Yannik Farrell, Dillon Fluellen, David Greene, Kevin Harwell, Nick Kafka, Mike Lutman, Gavin Matias, Josue McBride, Tre Pierce-Brewster, Markus	LB QB LB LB QB OLB S OLB C/G RB TE WR QB WR G WR LB	Batson, Cameron Cunningham, Jerome Dawkins, Dalyn Douglas, Jamil Durden, Kenneth Firkser, Anthony Hansen, Chad Harris, Nigel Jordan, Mike Kalu, Joshua Kilgo, Darius Lewis, LaTroy Lewis Jr., Roger Marz, Tyler Morgan, Jordan President, Gimel Proehl, Austin	TE RB G CB TE WR LB DB NT LB WR T OL OLB WR	Mabin, Greg McCann, Tucker Munyer, Daniel Nelson, Picasso Newhouse, Marshall Orchard, Nate Orr, Kareem Orzech, Matt Overton, Matt Quessenberry, David Ray, Wyatt Reed, Brooks Rogers, Chester Siemian, Trevor Skipper, Tuzar Sloman, Sam Smith, Kobe Smith, Maurice Tart, Teair	CB K C DB T OLB CB LS LS LS V OLB WR QB OLB K NT DB DT
Smallwood, Yawin Sorensen, Brad Staples, Justin Sutton, Chaz Tanney, Alex 2015 Ankrah, Jason Aubrey, Josh Cudjoe-Virgill, Yannik Farrell, Dillon Fluellen, David Greene, Kevin Harwell, Nick Kafka, Mike Lutman, Gavin Matias, Josue McBride, Tre Pierce-Brewster, Markus Poehls, Will	LB QB LB LB QB OLB S OLB C/G RB TE WR QB WR G WR LB T	Batson, Cameron Cunningham, Jerome Dawkins, Dalyn Douglas, Jamil Durden, Kenneth Firkser, Anthony Hansen, Chad Harris, Nigel Jordan, Mike Kalu, Joshua Kilgo, Darius Lewis, LaTroy Lewis Jr., Roger Marz, Tyler Morgan, Jordan President, Gimel Proehl, Austin Quessenberry, David Raymond, Kalif	TE RB G CB TE WR LB DB DB NT LB WR T OL OLB WR OL WR	Mabin, Greg McCann, Tucker Munyer, Daniel Nelson, Picasso Newhouse, Marshall Orchard, Nate Orr, Kareem Orzech, Matt Overton, Matt Quessenberry, David Ray, Wyatt Reed, Brooks Rogers, Chester Siemian, Trevor Skipper, Tuzar Sloman, Sam Smith, Kobe Smith, Maurice	CB K C DB T OLB CB LS LS T OLB WR QB OLB K NT DB
Smallwood, Yawin Sorensen, Brad Staples, Justin Sutton, Chaz Tanney, Alex 2015 Ankrah, Jason Aubrey, Josh Cudjoe-Virgill, Yannik Farrell, Dillon Fluellen, David Greene, Kevin Harwell, Nick Kafka, Mike Lutman, Gavin Matias, Josue McBride, Tre Pierce-Brewster, Markus Poehls, Will Renner, Bryn	LB QB LB LB QB OLB S OLB C/G RB TE WR QB WR G WR LB T	Batson, Cameron Cunningham, Jerome Dawkins, Dalyn Douglas, Jamil Durden, Kenneth Firkser, Anthony Hansen, Chad Harris, Nigel Jordan, Mike Kalu, Joshua Kilgo, Darius Lewis, LaTroy Lewis Jr., Roger Marz, Tyler Morgan, Jordan President, Gimel Proehl, Austin Quessenberry, David Raymond, Kalif Ross, Devin	TE RB G CB TE WR LB DB DB NT LB WR T OL OLB WR OL WR WR	Mabin, Greg McCann, Tucker Munyer, Daniel Nelson, Picasso Newhouse, Marshall Orchard, Nate Orr, Kareem Orzech, Matt Overton, Matt Quessenberry, David Ray, Wyatt Reed, Brooks Rogers, Chester Siemian, Trevor Skipper, Tuzar Sloman, Sam Smith, Kobe Smith, Maurice Tart, Teair Tavecchio, Gio	CB K C DB T OLB CB LS LS T OLB WR QB OLB K NT DB DT K
Smallwood, Yawin Sorensen, Brad Staples, Justin Sutton, Chaz Tanney, Alex 2015 Ankrah, Jason Aubrey, Josh Cudjoe-Virgill, Yannik Farrell, Dillon Fluellen, David Greene, Kevin Harwell, Nick Kafka, Mike Lutman, Gavin Matias, Josue McBride, Tre Pierce-Brewster, Markus Poehls, Will Renner, Bryn Richardson, Rico	LB QB LB LB QB OLB S OLB C/G RB TE WR QB WR G WR LB T QB	Batson, Cameron Cunningham, Jerome Dawkins, Dalyn Douglas, Jamil Durden, Kenneth Firkser, Anthony Hansen, Chad Harris, Nigel Jordan, Mike Kalu, Joshua Kilgo, Darius Lewis, LaTroy Lewis Jr., Roger Marz, Tyler Morgan, Jordan President, Gimel Proehl, Austin Quessenberry, David Raymond, Kalif Ross, Devin Shelton, Coleman	TE RB G CB TE WR LB DB DB NT LB WR T OL OLB WR OL WR VR C/G	Mabin, Greg McCann, Tucker Munyer, Daniel Nelson, Picasso Newhouse, Marshall Orchard, Nate Orr, Kareem Orzech, Matt Overton, Matt Quessenberry, David Ray, Wyatt Reed, Brooks Rogers, Chester Siemian, Trevor Skipper, Tuzar Sloman, Sam Smith, Kobe Smith, Maurice Tart, Teair	CB K C DB T OLB CB LS LS T OLB WR QB OLB K NT DB DT K
Smallwood, Yawin Sorensen, Brad Staples, Justin Sutton, Chaz Tanney, Alex 2015 Ankrah, Jason Aubrey, Josh Cudjoe-Virgill, Yannik Farrell, Dillon Fluellen, David Greene, Kevin Harwell, Nick Kafka, Mike Lutman, Gavin Matias, Josue McBride, Tre Pierce-Brewster, Markus Poehls, Will Renner, Bryn Richardson, Rico Richardson, Shaquille	LB QB LB LB QB OLB S OLB C/G RB TE WR QB WR G WR LB T QB WR CB	Batson, Cameron Cunningham, Jerome Dawkins, Dalyn Douglas, Jamil Durden, Kenneth Firkser, Anthony Hansen, Chad Harris, Nigel Jordan, Mike Kalu, Joshua Kilgo, Darius Lewis, LaTroy Lewis Jr., Roger Marz, Tyler Morgan, Jordan President, Gimel Proehl, Austin Quessenberry, David Raymond, Kalif Ross, Devin Shelton, Coleman Silberman, Ian	TE RB G CB TE WR LB DB DB NT LB WR T OL OLB WR OL WR OL WR OL WR OL	Mabin, Greg McCann, Tucker Munyer, Daniel Nelson, Picasso Newhouse, Marshall Orchard, Nate Orr, Kareem Orzech, Matt Overton, Matt Quessenberry, David Ray, Wyatt Reed, Brooks Rogers, Chester Siemian, Trevor Skipper, Tuzar Sloman, Sam Smith, Kobe Smith, Maurice Tart, Teair Tavecchio, Gio	CB K C DB T OLB CB LS LS T OLB WR QB OLB K NT DB DT K
Smallwood, Yawin Sorensen, Brad Staples, Justin Sutton, Chaz Tanney, Alex 2015 Ankrah, Jason Aubrey, Josh Cudjoe-Virgill, Yannik Farrell, Dillon Fluellen, David Greene, Kevin Harwell, Nick Kafka, Mike Lutman, Gavin Matias, Josue McBride, Tre Pierce-Brewster, Markus Poehls, Will Renner, Bryn Richardson, Rico Richardson, Shaquille Staples, Justin	LB QB LB LB QB OLB S OLB C/G RB TE WR QB WR G WR LB T QB WR CB LB	Batson, Cameron Cunningham, Jerome Dawkins, Dalyn Douglas, Jamil Durden, Kenneth Firkser, Anthony Hansen, Chad Harris, Nigel Jordan, Mike Kalu, Joshua Kilgo, Darius Lewis, LaTroy Lewis Jr., Roger Marz, Tyler Morgan, Jordan President, Gimel Proehl, Austin Quessenberry, David Raymond, Kalif Ross, Devin Shelton, Coleman Silberman, Ian Simon, Deon	TE RB G CB TE WR LB DB DB NT LB WR T OL OLB WR OL WR OL WR OL DL	Mabin, Greg McCann, Tucker Munyer, Daniel Nelson, Picasso Newhouse, Marshall Orchard, Nate Orr, Kareem Orzech, Matt Overton, Matt Quessenberry, David Ray, Wyatt Reed, Brooks Rogers, Chester Siemian, Trevor Skipper, Tuzar Sloman, Sam Smith, Kobe Smith, Maurice Tart, Teair Tavecchio, Gio	CB K C DB T OLB CB LS LS T OLB WR QB OLB K NT DB DT K
Smallwood, Yawin Sorensen, Brad Staples, Justin Sutton, Chaz Tanney, Alex 2015 Ankrah, Jason Aubrey, Josh Cudjoe-Virgill, Yannik Farrell, Dillon Fluellen, David Greene, Kevin Harwell, Nick Kafka, Mike Lutman, Gavin Matias, Josue McBride, Tre Pierce-Brewster, Markus Poehls, Will Renner, Bryn Richardson, Rico Richardson, Shaquille Staples, Justin Tavai, J.R.	LB QB LB LB QB OLB S OLB C/G RB TE WR QB WR G WR LB T QB WR CB LB OLB	Batson, Cameron Cunningham, Jerome Dawkins, Dalyn Douglas, Jamil Durden, Kenneth Firkser, Anthony Hansen, Chad Harris, Nigel Jordan, Mike Kalu, Joshua Kilgo, Darius Lewis, LaTroy Lewis Jr., Roger Marz, Tyler Morgan, Jordan President, Gimel Proehl, Austin Quessenberry, David Raymond, Kalif Ross, Devin Shelton, Coleman Silberman, Ian Simon, Deon Spillane, Robert	TE RB G CB TE WR LB DB DB NT LB WR T OL OLB WR OL WR OL UR	Mabin, Greg McCann, Tucker Munyer, Daniel Nelson, Picasso Newhouse, Marshall Orchard, Nate Orr, Kareem Orzech, Matt Overton, Matt Quessenberry, David Ray, Wyatt Reed, Brooks Rogers, Chester Siemian, Trevor Skipper, Tuzar Sloman, Sam Smith, Kobe Smith, Maurice Tart, Teair Tavecchio, Gio	CB K C DB T OLB CB LS LS T OLB WR QB OLB K NT DB DT K
Smallwood, Yawin Sorensen, Brad Staples, Justin Sutton, Chaz Tanney, Alex 2015 Ankrah, Jason Aubrey, Josh Cudjoe-Virgill, Yannik Farrell, Dillon Fluellen, David Greene, Kevin Harwell, Nick Kafka, Mike Lutman, Gavin Matias, Josue McBride, Tre Pierce-Brewster, Markus Poehls, Will Renner, Bryn Richardson, Rico Richardson, Rico Richardson, Shaquille Staples, Justin Tavai, J.R. Webb, B.W.	LB QB LB LB QB OLB S OLB C/G RB TE WR QB WR G WR LB T QB WR CB LB OLB CB	Batson, Cameron Cunningham, Jerome Dawkins, Dalyn Douglas, Jamil Durden, Kenneth Firkser, Anthony Hansen, Chad Harris, Nigel Jordan, Mike Kalu, Joshua Kilgo, Darius Lewis, LaTroy Lewis Jr., Roger Marz, Tyler Morgan, Jordan President, Gimel Proehl, Austin Quessenberry, David Raymond, Kalif Ross, Devin Shelton, Coleman Silberman, Ian Simon, Deon Spillane, Robert Stringfellow, Damore'ea	TE RB G CB TE WR LB DB DB NT LB WR T OL OLB WR OL WR OL UR WR WR C/G OL DL LB WR	Mabin, Greg McCann, Tucker Munyer, Daniel Nelson, Picasso Newhouse, Marshall Orchard, Nate Orr, Kareem Orzech, Matt Overton, Matt Quessenberry, David Ray, Wyatt Reed, Brooks Rogers, Chester Siemian, Trevor Skipper, Tuzar Sloman, Sam Smith, Kobe Smith, Maurice Tart, Teair Tavecchio, Gio	CB K C DB T OLB CB LS LS T OLB WR QB OLB K NT DB DT K
Smallwood, Yawin Sorensen, Brad Staples, Justin Sutton, Chaz Tanney, Alex 2015 Ankrah, Jason Aubrey, Josh Cudjoe-Virgill, Yannik Farrell, Dillon Fluellen, David Greene, Kevin Harwell, Nick Kafka, Mike Lutman, Gavin Matias, Josue McBride, Tre Pierce-Brewster, Markus Poehls, Will Renner, Bryn Richardson, Rico Richardson, Shaquille Staples, Justin Tavai, J.R.	LB QB LB LB QB OLB S OLB C/G RB TE WR QB WR G WR LB T QB WR CB LB OLB	Batson, Cameron Cunningham, Jerome Dawkins, Dalyn Douglas, Jamil Durden, Kenneth Firkser, Anthony Hansen, Chad Harris, Nigel Jordan, Mike Kalu, Joshua Kilgo, Darius Lewis, LaTroy Lewis Jr., Roger Marz, Tyler Morgan, Jordan President, Gimel Proehl, Austin Quessenberry, David Raymond, Kalif Ross, Devin Shelton, Coleman Silberman, Ian Simon, Deon Spillane, Robert Stringfellow, Damore'ea Vickers, Kendal	TE RB G CB TE WR LB DB DB NT LB WR T OL OLB WR OL WR OL UR	Mabin, Greg McCann, Tucker Munyer, Daniel Nelson, Picasso Newhouse, Marshall Orchard, Nate Orr, Kareem Orzech, Matt Overton, Matt Quessenberry, David Ray, Wyatt Reed, Brooks Rogers, Chester Siemian, Trevor Skipper, Tuzar Sloman, Sam Smith, Kobe Smith, Maurice Tart, Teair Tavecchio, Gio	CB K C DB T OLB CB LS LS T OLB WR QB OLB K NT DB DT K
Smallwood, Yawin Sorensen, Brad Staples, Justin Sutton, Chaz Tanney, Alex 2015 Ankrah, Jason Aubrey, Josh Cudjoe-Virgill, Yannik Farrell, Dillon Fluellen, David Greene, Kevin Harwell, Nick Kafka, Mike Lutman, Gavin Matias, Josue McBride, Tre Pierce-Brewster, Markus Poehls, Will Renner, Bryn Richardson, Rico Richardson, Rico Richardson, Shaquille Staples, Justin Tavai, J.R. Webb, B.W. Westbrook, Tevin	LB QB LB LB QB OLB S OLB C/G RB TE WR QB WR G WR LB T QB WR CB LB OLB CB	Batson, Cameron Cunningham, Jerome Dawkins, Dalyn Douglas, Jamil Durden, Kenneth Firkser, Anthony Hansen, Chad Harris, Nigel Jordan, Mike Kalu, Joshua Kilgo, Darius Lewis, LaTroy Lewis Jr., Roger Marz, Tyler Morgan, Jordan President, Gimel Proehl, Austin Quessenberry, David Raymond, Kalif Ross, Devin Shelton, Coleman Silberman, Ian Simon, Deon Spillane, Robert Stringfellow, Damore'ea Vickers, Kendal Webb, Damon	TE RB G CB TE WR LB DB DB NT LB WR T OL OLB WR OL WR C/G OL LB WR DE S	Mabin, Greg McCann, Tucker Munyer, Daniel Nelson, Picasso Newhouse, Marshall Orchard, Nate Orr, Kareem Orzech, Matt Overton, Matt Quessenberry, David Ray, Wyatt Reed, Brooks Rogers, Chester Siemian, Trevor Skipper, Tuzar Sloman, Sam Smith, Kobe Smith, Maurice Tart, Teair Tavecchio, Gio	CB K C DB T OLB CB LS LS T OLB WR QB OLB K NT DB DT K
Smallwood, Yawin Sorensen, Brad Staples, Justin Sutton, Chaz Tanney, Alex 2015 Ankrah, Jason Aubrey, Josh Cudjoe-Virgill, Yannik Farrell, Dillon Fluellen, David Greene, Kevin Harwell, Nick Kafka, Mike Lutman, Gavin Matias, Josue McBride, Tre Pierce-Brewster, Markus Poehls, Will Renner, Bryn Richardson, Rico Richardson, Rico Richardson, Shaquille Staples, Justin Tavai, J.R. Webb, B.W.	LB QB LB LB QB OLB S OLB C/G RB TE WR QB WR G WR LB T QB WR CB LB OLB CB	Batson, Cameron Cunningham, Jerome Dawkins, Dalyn Douglas, Jamil Durden, Kenneth Firkser, Anthony Hansen, Chad Harris, Nigel Jordan, Mike Kalu, Joshua Kilgo, Darius Lewis, LaTroy Lewis Jr., Roger Marz, Tyler Morgan, Jordan President, Gimel Proehl, Austin Quessenberry, David Raymond, Kalif Ross, Devin Shelton, Coleman Silberman, Ian Simon, Deon Spillane, Robert Stringfellow, Damore'ea Vickers, Kendal	TE RB G CB TE WR LB DB DB NT LB WR OL OLB WR OL UR	Mabin, Greg McCann, Tucker Munyer, Daniel Nelson, Picasso Newhouse, Marshall Orchard, Nate Orr, Kareem Orzech, Matt Overton, Matt Quessenberry, David Ray, Wyatt Reed, Brooks Rogers, Chester Siemian, Trevor Skipper, Tuzar Sloman, Sam Smith, Kobe Smith, Maurice Tart, Teair Tavecchio, Gio	CB K C DB T OLB CB LS LS T OLB WR QB OLB K NT DB DT K
Smallwood, Yawin Sorensen, Brad Staples, Justin Sutton, Chaz Tanney, Alex 2015 Ankrah, Jason Aubrey, Josh Cudjoe-Virgill, Yannik Farrell, Dillon Fluellen, David Greene, Kevin Harwell, Nick Kafka, Mike Lutman, Gavin Matias, Josue McBride, Tre Pierce-Brewster, Markus Poehls, Will Renner, Bryn Richardson, Rico Richardson, Rico Richardson, Shaquille Staples, Justin Tavai, J.R. Webb, B.W. Westbrook, Tevin	LB QB LB LB QB OLB S OLB C/G RB TE WR QB WR G WR LB T QB WR CB LB OLB CB	Batson, Cameron Cunningham, Jerome Dawkins, Dalyn Douglas, Jamil Durden, Kenneth Firkser, Anthony Hansen, Chad Harris, Nigel Jordan, Mike Kalu, Joshua Kilgo, Darius Lewis, LaTroy Lewis Jr., Roger Marz, Tyler Morgan, Jordan President, Gimel Proehl, Austin Quessenberry, David Raymond, Kalif Ross, Devin Shelton, Coleman Silberman, Ian Simon, Deon Spillane, Robert Stringfellow, Damore'ea Vickers, Kendal Webb, Damon Woodside, Logan	TE RB G CB TE WR LB DB DB NT LB WR T OL OLB WR OL WR C/G OL LB WR DE S	Mabin, Greg McCann, Tucker Munyer, Daniel Nelson, Picasso Newhouse, Marshall Orchard, Nate Orr, Kareem Orzech, Matt Overton, Matt Quessenberry, David Ray, Wyatt Reed, Brooks Rogers, Chester Siemian, Trevor Skipper, Tuzar Sloman, Sam Smith, Kobe Smith, Maurice Tart, Teair Tavecchio, Gio	CB K C DB T OLB CB LS LS T OLB WR QB OLB K NT DB DT K
Smallwood, Yawin Sorensen, Brad Staples, Justin Sutton, Chaz Tanney, Alex 2015 Ankrah, Jason Aubrey, Josh Cudjoe-Virgill, Yannik Farrell, Dillon Fluellen, David Greene, Kevin Harwell, Nick Kafka, Mike Lutman, Gavin Matias, Josue McBride, Tre Pierce-Brewster, Markus Poehls, Will Renner, Bryn Richardson, Rico Richardson, Rico Richardson, Shaquille Staples, Justin Tavai, J.R. Webb, B.W. Westbrook, Tevin	LB QB LB LB QB OLB S OLB C/G RB TE WR QB WR LB T QB WR CB LB OLB CB	Batson, Cameron Cunningham, Jerome Dawkins, Dalyn Douglas, Jamil Durden, Kenneth Firkser, Anthony Hansen, Chad Harris, Nigel Jordan, Mike Kalu, Joshua Kilgo, Darius Lewis, LaTroy Lewis Jr., Roger Marz, Tyler Morgan, Jordan President, Gimel Proehl, Austin Quessenberry, David Raymond, Kalif Ross, Devin Shelton, Coleman Silberman, Ian Simon, Deon Spillane, Robert Stringfellow, Damore'ea Vickers, Kendal Webb, Damon Woodside, Logan	TE RB G CB TE WR LB DB NT LB WR OL OLB WR OL WR C/G OL LB WR DE S QB	Mabin, Greg McCann, Tucker Munyer, Daniel Nelson, Picasso Newhouse, Marshall Orchard, Nate Orr, Kareem Orzech, Matt Overton, Matt Quessenberry, David Ray, Wyatt Reed, Brooks Rogers, Chester Siemian, Trevor Skipper, Tuzar Sloman, Sam Smith, Kobe Smith, Maurice Tart, Teair Tavecchio, Gio	CB K C DB T OLB CB LS LS T OLB WR QB OLB K NT DB DT K
Smallwood, Yawin Sorensen, Brad Staples, Justin Sutton, Chaz Tanney, Alex 2015 Ankrah, Jason Aubrey, Josh Cudjoe-Virgill, Yannik Farrell, Dillon Fluellen, David Greene, Kevin Harwell, Nick Kafka, Mike Lutman, Gavin Matias, Josue McBride, Tre Pierce-Brewster, Markus Poehls, Will Renner, Bryn Richardson, Rico Richardson, Rico Richardson, Shaquille Staples, Justin Tavai, J.R. Webb, B.W. Westbrook, Tevin	LB QB LB LB QB OLB S OLB C/G RB TE WR QB WR LB T QB WR CB LB OLB CB	Batson, Cameron Cunningham, Jerome Dawkins, Dalyn Douglas, Jamil Durden, Kenneth Firkser, Anthony Hansen, Chad Harris, Nigel Jordan, Mike Kalu, Joshua Kilgo, Darius Lewis, LaTroy Lewis Jr., Roger Marz, Tyler Morgan, Jordan President, Gimel Proehl, Austin Quessenberry, David Raymond, Kalif Ross, Devin Shelton, Coleman Silberman, Ian Simon, Deon Spillane, Robert Stringfellow, Damore'ea Vickers, Kendal Webb, Damon Woodside, Logan	TE RB G CB TE WR LB DB NT LB WR OL OLB WR OL WR C/G OL DL LB WR DE S QB	Mabin, Greg McCann, Tucker Munyer, Daniel Nelson, Picasso Newhouse, Marshall Orchard, Nate Orr, Kareem Orzech, Matt Overton, Matt Quessenberry, David Ray, Wyatt Reed, Brooks Rogers, Chester Siemian, Trevor Skipper, Tuzar Sloman, Sam Smith, Kobe Smith, Maurice Tart, Teair Tavecchio, Gio	CB K C DB T OLB CB LS LS T OLB WR QB OLB K NT DB DT K
Smallwood, Yawin Sorensen, Brad Staples, Justin Sutton, Chaz Tanney, Alex 2015 Ankrah, Jason Aubrey, Josh Cudjoe-Virgill, Yannik Farrell, Dillon Fluellen, David Greene, Kevin Harwell, Nick Kafka, Mike Lutman, Gavin Matias, Josue McBride, Tre Pierce-Brewster, Markus Poehls, Will Renner, Bryn Richardson, Rico Richardson, Rico Richardson, Shaquille Staples, Justin Tavai, J.R. Webb, B.W. Westbrook, Tevin 2016 Abdesmad, Mehdi Barton, Karim	LB QB LB LB QB OLB S OLB C/G RB TE WR QB WR LB T QB WR CB LB OLB CB TE	Batson, Cameron Cunningham, Jerome Dawkins, Dalyn Douglas, Jamil Durden, Kenneth Firkser, Anthony Hansen, Chad Harris, Nigel Jordan, Mike Kalu, Joshua Kilgo, Darius Lewis, LaTroy Lewis Jr., Roger Marz, Tyler Morgan, Jordan President, Gimel Proehl, Austin Quessenberry, David Raymond, Kalif Ross, Devin Shelton, Coleman Silberman, Ian Simon, Deon Spillane, Robert Stringfellow, Damore'ea Vickers, Kendal Webb, Damon Woodside, Logan	TE RB G CB TE WR LB DB DB NT LB WR OL OLB WR OL DL LB WR DE S QB DE OLB	Mabin, Greg McCann, Tucker Munyer, Daniel Nelson, Picasso Newhouse, Marshall Orchard, Nate Orr, Kareem Orzech, Matt Overton, Matt Quessenberry, David Ray, Wyatt Reed, Brooks Rogers, Chester Siemian, Trevor Skipper, Tuzar Sloman, Sam Smith, Kobe Smith, Maurice Tart, Teair Tavecchio, Gio	CB K C DB T OLB CB LS LS T OLB WR QB OLB K NT DB DT K
Smallwood, Yawin Sorensen, Brad Staples, Justin Sutton, Chaz Tanney, Alex 2015 Ankrah, Jason Aubrey, Josh Cudjoe-Virgill, Yannik Farrell, Dillon Fluellen, David Greene, Kevin Harwell, Nick Kafka, Mike Lutman, Gavin Matias, Josue McBride, Tre Pierce-Brewster, Markus Poehls, Will Renner, Bryn Richardson, Rico Richardson, Rico Richardson, Shaquille Staples, Justin Tavai, J.R. Webb, B.W. Westbrook, Tevin 2016 Abdesmad, Mehdi Barton, Karim Brown, Kourtnei	LB QB LB LB QB OLB S OLB C/G RB TE WR QB WR LB CB LB OLB CB TE	Batson, Cameron Cunningham, Jerome Dawkins, Dalyn Douglas, Jamil Durden, Kenneth Firkser, Anthony Hansen, Chad Harris, Nigel Jordan, Mike Kalu, Joshua Kilgo, Darius Lewis, LaTroy Lewis Jr., Roger Marz, Tyler Morgan, Jordan President, Gimel Proehl, Austin Quessenberry, David Raymond, Kalif Ross, Devin Shelton, Coleman Silberman, Ian Simon, Deon Spillane, Robert Stringfellow, Damore'ea Vickers, Kendal Webb, Damon Woodside, Logan	TE RB G CB TE WR LB DB NT LB WR OL OLB WR OL WR C/G OL DL LB WR DE S QB	Mabin, Greg McCann, Tucker Munyer, Daniel Nelson, Picasso Newhouse, Marshall Orchard, Nate Orr, Kareem Orzech, Matt Overton, Matt Quessenberry, David Ray, Wyatt Reed, Brooks Rogers, Chester Siemian, Trevor Skipper, Tuzar Sloman, Sam Smith, Kobe Smith, Maurice Tart, Teair Tavecchio, Gio	CB K C DB T OLB CB LS LS T OLB WR QB OLB K NT DB DT K

СВ

Durden, Kenneth

WR

Krause, Jonathan

ALL-TIME NFL EUROPA PLAYERS

(Bold denotes played on Titans active roster) 2002 2005 ΤE Carson, Elliott Scotland Herrell, Ben Amsterdam Cooper, Rafael RB Amsterdam S Amsterdam 1998 LeJeune. Norman QB Daft, Kevin Amsterdam Massey, Sam CB Berlin McCullough, George CB Barcelona Amsterdam Rafferty, Ian G Amsterdam Payton, Jarrett RB Mustafa, Isaiah WR Barcelona Raynock, Chase Τ Amsterdam Smith, Joe RB Rhein Ritchey, James QB Barcelona Snelling, Robbie TE Barcelona DE Rhein Strong, Derrick Williams, Armon S Barcelona Thomas, Mark TE Rhein Т Cologne Swaggert, Brent Witczak, Jason Κ Rhein 1999 2006 Byrd, Israel CB Berlin 2003 Anderson, Jason WR Frankfurt DE Sutton, Mike Rhein Aldridge, Kevin DE Barcelona Erickson, Mike G Berlin Hayes, Chad TE Berlin Newberry, Jared LB Frankfurt 2000 Rodriguez, Joel С Berlin Daft, Kevin QB Scotland Sandy, Justin S **Frankfurt** 2004 Glover, Phil LB Scotland Small, O.J. WR Amsterdam Blakley, Dwayne ΤE Rhein Ware, Brad S Barcelona Branch, Mario Т Amsterdam **2007** Jackson, Ray RB Berlin 2001 Smith, Steve CB Cologne Adibi, Nathaniel DE Hamburg Brown, Demario RΒ Rhein Washburn, Brady Т Amsterdam Douglas, Cody G Cologne Coleman, Chris WR **Amsterdam** Ρ Amsterdam Wright, Thomas Scotland Pakulak, Glenn Davis, Wade CB Berlin Petrowski, Jamie TE Frankfurt RB Green, Mike Barcelona Ross, Richie WR Amsterdam

ALL-TIME STARTING QUARTERBACK SUMMARY (REGULAR SEASON)

Quarterback	Seasons	Wins	Losses	Ties	Pct.
George Blanda	1960-66	44	38	0	.537
Jacky Lee	1960-67	4	5	1	.450
Don Trull	1964-69	4	9	2	.333
Buddy Humphrey	1966	0	1	0	.000
Pete Beathard	1967-69	15	11	0	.577
Bob Davis	1967-69	3	2	1	.583
Charley Johnson	1970-71	3	11	0	.214
Jerry Rhome	1970	0	3	1	.125
Dan Pastorini	1971-79	53	54	0	.495
Lynn Dickey	1971-74	2	7	1	.250
Kent Nix	1972	0	2	0	.000
John Hadl	1976-77	1	5	0	.167
Gifford Nielsen	1978-83	3	11	0	.214
Ken Stabler	1980-81	16	12	0	.571
John Reaves	1981	1	1	0	.500
Archie Manning	1982-83	0	8	0	.000
Oliver Luck	1982-86	3	6	0	.333
Warren Moon	1984-93	70	69	0	.504
Brent Pease	1987-88	2	1	0	.667
Cody Carlson	1987-94	11	8	0	.579

Quarterback	Seasons	Wins	Losses	Ties	Pct.
Billy Joe Tolliver	1994	0	7	0	.000
Bucky Richardson	1992-94	1	3	0	.250
Chris Chandler	1995-96	11	14	0	.440
Steve McNair	1995-05	76	55	0	.580
Neil O'Donnell	1999-03	6	2	0	.750
Billy Volek	2000-06	3	7	0	.300
Matt Mauck	2005	0	1	0	.000
Vince Young	2006-10	30	17	0	.638
Kerry Collins	2006-10	15	17	0	.469
Rusty Smith	2010-11	0	1	0	.000
Matt Hasselbeck	2011-12	11	10	0	.524
Jake Locker	2011-14	9	14	0	.391
Ryan Fitzpatrick	2013	3	6	0	.333
Charlie Whitehurst	2014	1	4	0	.200
Zach Mettenberger	2014-15	0	10	0	.000
Marcus Mariota	2015-19	29	32	0	.475
Matt Cassel	2016-17	1	1	0	.500
Blaine Gabbert	2018	2	1	0	.667
Ryan Tannehill	2019-20	18	8	0	.692



Ryan Tannehill led the Titans to 18 regular season wins and a pair of playoff appearances in his first two seasons with the club.

YEAR-BY-YEAR STARTING QUARTERBACKS

20	20	(1	1-5)
~~			1-01

Date	W-L	Opponent	Starter		
Sept. 14	W	at Denver	Tannehill		
Sept. 20	W	Jacksonville	Tannehill		
Sept. 27	W	at Minnesota	Tannehill		
Oct. 13	W	Buffalo	Tannehill		
Oct. 18	W	Houston	Tannehill		
Oct. 25	L	Pittsburgh	Tannehill		
Nov. 1	L	at Cincinnati	Tannehill		
Nov. 8	W	Chicago	Tannehill		
Nov. 12	L	Indianapolis	Tannehill		
Nov. 22	W	at Baltimore	Tannehill		
Nov. 29	W	at Indianapolis	Tannehill		
Dec. 6	L	Cleveland	Tannehill		
Dec. 13	W	at Jacksonville	Tannehill		
Dec. 20	W	Detroit	Tannehill		
Dec. 27	L	at Green Bay	Tannehill		
Jan. 3	W	at Houston	Tannehill		
Wild Card					
Jan. 10	L	Baltimore	Tannehill		
Tannehill (11-5, 0-1)					

2019 (9-7)

2013 (3-1)					
Date	W-L	Opponent	Starter		
Sept. 8	W	at Cleveland	Mariota		
Sept. 15	L	Indianapolis	Mariota		
Sept. 19	L	at Jacksonville	Mariota		
Sept. 29	W	at Atlanta	Mariota		
Oct. 6	L	Buffalo	Mariota		
Oct. 13	L	at Denver	Mariota		
Oct. 20	W	L.A. Chargers	Tannehill		
Oct. 27	W	Tampa Bay	Tannehill		
Nov. 3	L	at Carolina	Tannehill		
Nov. 10	W	Kansas City	Tannehill		
Nov. 24	W	Jacksonville	Tannehill		
Dec. 1	W	at Indianapolis	Tannehill		
Dec. 8	W	at Oakland	Tannehill		
Dec. 15	L	Houston	Tannehill		
Dec. 22	L	New Orleans	Tannehill		
Dec. 30	W	at Houston	Tannehill		
Wild Car	rd				
Jan. 4	W	at New England	Tannehill		
Division	al				
Jan. 11	W	at Baltimore	Tannehill		
AFC Cha	ampio	nship			
<u>Jan. 19</u>	L	at Kansas City	Tannehill		

2018 (9-7)

2018 (1- ()						
Date	W-L	Opponent	Starter				
Sept. 9	L	at Miami	Mariota				
Sept. 16	W	Houston	Gabbert				
Sept. 23	W	at Jacksonville	Gabbert				
Sept. 30	W	Philadelphia	Mariota				
Oct. 7	L	at Buffalo	Mariota				
Oct. 14	L	Baltimore	Mariota				
Oct. 21	L	at L.A. Chargers	Mariota				
Nov. 5	W	at Dallas	Mariota				
Nov. 11	W	New England	Mariota				
Nov. 18	L	at Indianapolis	Mariota				
Nov. 26	L	at Houston	Mariota				
Dec. 2	W	N.Y. Jets	Mariota				
Dec. 6	W	Jacksonville	Mariota				
Dec. 16	W	at N.Y. Giants	Mariota				
Dec. 22	W	Washington	Mariota				
Dec. 30	L	Indianapolis	Gabbert				
Mariota	Mariota (7-6), Gabbert (2-1)						

Mariota (2-4), Tannehill (7-3, 2-1)

~	Λ.	4	7	/n	_	ч
		1	/	ιч	-/	

Date	W-L	Opponent	Starter
Sept. 10	L	Oakland	Mariota
Sept. 17	W	at Jacksonville	Mariota
Sept. 24	W	Seattle	Mariota
Oct. 1	L	at Houston	Mariota
Oct. 8	L	at Miami	Cassel
Oct. 16	W	Indianapolis	Mariota
Oct. 22	W	at Cleveland	Mariota
Nov. 5	W	Baltimore	Mariota
Nov. 12	W	Cincinnati	Mariota
Nov. 16	L	at Pittsburgh	Mariota
Nov. 26	W	at Indianapolis	Mariota
Dec. 3	W	Houston	Mariota
Dec. 10	L	at Arizona	Mariota
Dec. 17	L	at San Francisco	Mariota
Dec. 24	L	Los Angeles Rams	Mariota
Dec. 31	W	Jacksonville	Mariota
Wild Car	rd		
Jan. 6	W	at Kansas City	Mariota
Division	al		
Jan. 13	L	at New England	Mariota

Mariota (9-6, 1-1), Cassel (0-1)

2016 (9-7)

Date	W-L	Opponent	Starter
Sept. 11	L	Minnesota	Mariota
Sept. 18	W	at Detroit	Mariota
Sept. 25	L	Oakland	Mariota
Oct. 2	L	at Houston	Mariota
Oct. 9	W	at Miami	Mariota
Oct. 16	W	Cleveland	Mariota
Oct. 23	L	Indianapolis	Mariota
Oct. 27	W	Jacksonville	Mariota
Nov. 6	L	at San Diego	Mariota
Nov. 13	W	Green Bay	Mariota
Nov. 20	L	at Indianapolis	Mariota
Nov. 27	W	at Chicago	Mariota
Dec. 11	W	Denver	Mariota
Dec. 18	W	at Kansas City	Mariota
Dec. 24	L	at Jacksonville	Mariota
Jan. 1	W	Houston	Cassel

Mariota (8-7), Cassel (1-0)

2015 (3-13)

Date	W-L	Opponent	Starter
Sept. 13	W	at Tampa Bay	Mariota
Sept. 20	L	at Cleveland	Mariota
Sept. 27	L	Indianapolis	Mariota
Oct. 11	L	Buffalo	Mariota
Oct. 18	L	Miami	Mariota
Oct. 25	L	Atlanta	Mettenberger
Nov. 1	L	at Houston	Mettenberger
Nov. 8	W	at New Orleans	Mariota
Nov. 15	L	Carolina	Mariota
Nov. 19	L	at Jacksonville	Mariota
Nov. 29	L	Oakland	Mariota
Dec. 6	W	Jacksonville	Mariota
Dec. 13	L	at N.Y. Jets	Mariota
Dec. 20	L	at New England	Mariota
Dec. 27	L	Houston	Mettenberger
<u>Jan. 3</u>	L	at Indianapolis	Mettenberger
Mariota	(3-9)	Mettenberger (0-	4)

Mariota (3-9), Mettenberger (0-4)

2014 (2-14)

Date	W-L	Opponent	Starter
Sept. 7	W	at Kansas City	Locker
Sept. 14	L	Dallas	Locker
Sept. 21	L	at Cincinnati	Locker
Sept. 28	L	at Indianapolis	Whitehurst

Oct. 5	1	Cleveland	Locker
	_		
Oct. 12	W	Jacksonville	Whitehurst
Oct. 19	L	at Washington	Whitehurst
Oct. 26	L	Houston	Mettenberger
Nov. 9	L	at Baltimore	Mettenberger
Nov. 17	L	Pittsburgh	Mettenberger
Nov. 23	L	at Philadelphia	Mettenberger
Nov. 30	L	at Houston	Mettenberger
Dec. 7	L	N.Y. Giants	Mettenberger
Dec. 14	L	N.Y. Jets	Locker
Dec. 18	L	at Jacksonville	Whitehurst
Dec. 28	L	Indianapolis	Whitehurst
Locker (1	I-4),	Whitehurst (1-4),	Mettenberger

(0-6)

2013 (7-9)

Date	W-L	Opponent	Starter		
Sept. 8	W	at Pittsburgh	Locker		
Sept. 15	L	at Houston	Locker		
Sept. 22	W	San Diego	Locker		
Sept. 29	W	N.Y. Jets	Locker		
Oct. 6	L	Kansas City	Fitzpatrick		
Oct. 13	L	at Seattle	Fitzpatrick		
Oct. 20	L	San Francisco	Locker		
Nov. 3	W	at St. Louis	Locker		
Nov. 10	L	Jacksonville	Locker		
Nov. 14	L	Indianapolis	Fitzpatrick		
Nov. 24	W	at Oakland	Fitzpatrick		
Dec. 1	L	at Indianapolis	Fitzpatrick		
Dec. 8	L	at Denver	Fitzpatrick		
Dec. 15	L	Arizona	Fitzpatrick		
Dec. 22	W	at Jacksonville	Fitzpatrick		
Dec. 29	W	Houston	Fitzpatrick		
L = -1 (4.0) Fitt-i-1- (0.0)					

Locker (4-3), Fitzpatrick (3-6)

2012 (6-10)

Date	W-L	Opponent	Starter
Sept. 9	L	New England	Locker
Sept. 16	L	at San Diego	Locker
Sept. 23	W	Detroit	Locker
Sept. 30	L	at Houston	Locker
Oct. 7	L	at Minnesota	Hasselbeck
Oct. 11	W	Pittsburgh	Hasselbeck
Oct. 21	W	at Buffalo	Hasselbeck
Oct. 28	L	Indianapolis	Hasselbeck
Nov. 4	L	Chicago	Hasselbeck
Nov. 11	W	at Miami	Locker
Nov. 25	L	at Jacksonville	Locker
Dec. 2	L	Houston	Locker
Dec. 9	L	at Indianapolis	Locker
Dec. 17	W	N.Y. Jets	Locker
Dec. 23	L	at Green Bay	Locker
Dec. 30	W	Jacksonville	Locker
Locker (4 7)	Hassolbock (2.3)	

Locker (4-7), Hasselbeck (2-3)

2011 (9-7)

Date	W-L	Opponent	Starter
Sept. 11	L	at Jacksonville	Hasselbeck
Sept. 18	W	Baltimore	Hasselbeck
Sept. 25	W	Denver	Hasselbeck
Oct. 2	W	at Cleveland	Hasselbeck
Oct. 9	L	at Pittsburgh	Hasselbeck
Oct. 23	L	Houston	Hasselbeck
Oct. 30	W	Indianapolis	Hasselbeck
Nov. 6	L	Cincinnati	Hasselbeck
Nov. 13	W	at Carolina	Hasselbeck
Nov. 20	L	at Atlanta	Hasselbeck
Nov. 27	W	Tampa Bay	Hasselbeck
Dec. 4	W	at Buffalo	Hasselbeck
Dec. 11	L	New Orleans	Hasselbeck
Dec. 18	L	at Indianapolis	Hasselbeck

Dec. 24	W	Jacksonville	Hasselbeck	
Jan. 1	W	at Houston	Hasselbeck	
Hasselbeck (9-7)				

2010 (6-10)

Date	W-L	Opponent	Starter
Sept. 12	W	Oakland	Young
Sept. 19	L	Pittsburgh	Young
Sept. 26	W	at N.Y. Giants	Young
Oct. 3	L	Denver	Young
Oct. 10	W	at Dallas	Young
Oct. 18	W	at Jacksonville	Young
Oct. 24	W	Philadelphia	Collins
Oct. 31	L	at San Diego	Young
Nov. 14	L	at Miami	Collins
Nov. 21	L	Washington	Young
Nov. 28	L	at Houston	Smith
Dec. 5	L	Jacksonville	Collins
Dec. 9	L	Indianapolis	Collins
Dec. 19	W	Houston	Collins
Dec. 26	L	at Kansas City	Collins
Jan. 2	L	at Indianapolis	Collins

Young (4-4), Collins (2-5), Smith (0-1)

2009 (8-8)

Date W-L Opponent Starter Sept. 10 L at Pittsburgh Collins Sept. 20 L Houston Collins Sept. 27 L at N.Y. Jets Collins Oct. 4 L at Jacksonville Collins Oct. 11 L Indianapolis Collins Oct. 18 L at New England Collins Nov. 1 W Jacksonville Young Nov. 8 W at San Francisco Young Nov. 15 W Buffalo Young Nov. 23 W at Houston Young Nov. 29 W Arizona Young Dec. 6 L at Indianapolis Young Dec. 13 W St. Louis Young Dec. 20 W Miami Young Dec. 25 L San Diego Young Jan. 3 W at Seattle Young				
Sept. 20 L Houston Collins Sept. 27 L at N.Y. Jets Collins Oct. 4 L at Jacksonville Collins Oct. 11 L Indianapolis Collins Oct. 18 L at New England Collins Nov. 1 W Jacksonville Young Nov. 8 W at San Francisco Young Nov. 15 W Buffalo Young Nov. 23 W at Houston Young Nov. 29 W Arizona Young Dec. 6 L at Indianapolis Young Dec. 13 W St. Louis Young Dec. 20 W Miami Young Dec. 25 L San Diego Young	Date	W-L	Opponent	Starter
Sept. 27 L at N.Y. Jets Collins Oct. 4 L at Jacksonville Collins Oct. 11 L Indianapolis Collins Oct. 18 L at New England Collins Nov. 1 W Jacksonville Young Nov. 8 W at San Francisco Young Nov. 15 W Buffalo Young Nov. 23 W at Houston Young Nov. 29 W Arizona Young Dec. 6 L at Indianapolis Young Dec. 13 W St. Louis Young Dec. 20 W Miami Young Dec. 25 L San Diego Young	Sept. 10	L	at Pittsburgh	Collins
Oct. 4 L at Jacksonville Collins Oct. 11 L Indianapolis Collins Oct. 18 L at New England Collins Nov. 1 W Jacksonville Young Nov. 8 W at San Francisco Young Nov. 15 W Buffalo Young Nov. 23 W at Houston Young Nov. 29 W Arizona Young Dec. 6 L at Indianapolis Young Dec. 13 W St. Louis Young Dec. 20 W Miami Young Dec. 25 L San Diego Young	Sept. 20	L	Houston	Collins
Oct. 11 L Indianapolis Collins Oct. 18 L at New England Collins Nov. 1 W Jacksonville Young Nov. 8 W at San Francisco Young Nov. 15 W Buffalo Young Nov. 23 W at Houston Young Nov. 29 W Arizona Young Dec. 6 L at Indianapolis Young Dec. 13 W St. Louis Young Dec. 20 W Miami Young Dec. 25 L San Diego Young	Sept. 27	L	at N.Y. Jets	Collins
Oct. 18 L at New England Collins Nov. 1 W Jacksonville Young Nov. 8 W at San Francisco Young Nov. 15 W Buffalo Young Nov. 23 W at Houston Young Nov. 29 W Arizona Young Dec. 6 L at Indianapolis Young Dec. 13 W St. Louis Young Dec. 20 W Miami Young Dec. 25 L San Diego Young	Oct. 4	L	at Jacksonville	Collins
Nov. 1 W Jacksonville Young Nov. 8 W at San Francisco Young Nov. 15 W Buffalo Young Nov. 23 W at Houston Young Nov. 29 W Arizona Young Dec. 6 L at Indianapolis Young Dec. 13 W St. Louis Young Dec. 20 W Miami Young Dec. 25 L San Diego Young	Oct. 11	L	Indianapolis	Collins
Nov. 8 W at San Francisco Young Nov. 15 W Buffalo Young Nov. 23 W at Houston Young Nov. 29 W Arizona Young Dec. 6 L at Indianapolis Young Dec. 13 W St. Louis Young Dec. 20 W Miami Young Dec. 25 L San Diego Young	Oct. 18	L	at New England	Collins
Nov. 15 W Buffalo Young Nov. 23 W at Houston Young Nov. 29 W Arizona Young Dec. 6 L at Indianapolis Young Dec. 13 W St. Louis Young Dec. 20 W Miami Young Dec. 25 L San Diego Young	Nov. 1	W	Jacksonville	Young
Nov. 23 W at Houston Young Nov. 29 W Arizona Young Dec. 6 L at Indianapolis Young Dec. 13 W St. Louis Young Dec. 20 W Miami Young Dec. 25 L San Diego Young	Nov. 8	W	at San Francisco	Young
Nov. 29 W Arizona Young Dec. 6 L at Indianapolis Young Dec. 13 W St. Louis Young Dec. 20 W Miami Young Dec. 25 L San Diego Young	Nov. 15	W	Buffalo	Young
Dec. 6 L at Indianapolis Young Dec. 13 W St. Louis Young Dec. 20 W Miami Young Dec. 25 L San Diego Young	Nov. 23	W	at Houston	Young
Dec. 13 W St. Louis Young Dec. 20 W Miami Young Dec. 25 L San Diego Young	Nov. 29	W	Arizona	Young
Dec. 20 W Miami Young Dec. 25 L San Diego Young	Dec. 6	L	at Indianapolis	Young
Dec. 25 L San Diego Young	Dec. 13	W	St. Louis	Young
3	Dec. 20	W	Miami	Young
Jan. 3 W at Seattle Young	Dec. 25	L	San Diego	Young
	Jan. 3	W	at Seattle	Young

Young (8-2), Collins (0-6)

2008 (13-3)

2000 (2000 (10 0)			
Date	W-L	Opponent	Starter	
Sept. 7	W	Jacksonville	Young	
Sept. 14	W	at Cincinnati	Collins	
Sept. 21	W	Houston	Collins	
Sept. 28	W	Minnesota	Collins	
Oct. 5	W	at Baltimore	Collins	
Oct. 19	W	at Kansas City	Collins	
Oct. 27	W	Indianapolis	Collins	
Nov. 2	W	Green Bay	Collins	
Nov. 9	W	at Chicago	Collins	
Nov. 16	W	at Jacksonville	Collins	
Nov. 23	L	N.Y. Jets	Collins	
Nov. 27	W	at Detroit	Collins	
Dec. 7	W	Cleveland	Collins	
Dec. 14	L	at Houston	Collins	
Dec. 21	W	Pittsburgh	Collins	
Dec. 28	L	at Indianapolis	Collins	
Divisional				
Jan. 10	L(P)	Baltimore	Collins	

2007 (10-6)

Date	W-L	Opponent	Starter
Sept. 9	W	at Jacksonville	Young
Sept. 16	L	Indianapolis	Young
Sept. 24	W	at New Orleans	Young

Young (1-0), Collins (12-3, 0-1)

Oct. 7	W	Atlanta	Young		
Oct. 14	L	at Tampa Bay	Young		
Oct. 21	W	at Houston	Collins		
Oct. 28	W	Oakland	Young		
Nov. 4	W	Carolina	Young		
Nov. 11	L	Jacksonville	Young		
Nov. 19	L	at Denver	Young		
Nov. 25	L	at Cincinnati	Young		
Dec. 2	W	Houston	Young		
Dec. 9	L	San Diego	Young		
Dec. 16	W	at Kansas City	Young		
Dec. 23	W	N.Y. Jets	Young		
Dec. 30	W	at Indianapolis	Young		
Wild Card					
Jan. 6	L (P)	at San Diego	Young		
Vouna /0	6 0	1) Colline (1.0)			

Young (9-6, 0-1), Collins (1-0)

2006 (8-8)

Date	W-L	Opponent	Starter
Sept. 10	L	N.Y. Jets	Collins
Sept. 17	L	at San Diego	Collins
Sept. 24	L	at Miami	Collins
Oct. 1	L	Dallas	Young
Oct. 8	L	at Indianapolis	Young
Oct. 15	W	at Washington	Young
Oct. 29	W	Houston	Young
Nov. 5	L	at Jacksonville	Young
Nov. 12	L	Baltimore	Young
Nov. 19	W	at Philadelphia	Young
Nov. 26	W	N.Y. Giants	Young
Dec. 3	W	Indianapolis	Young
Dec. 10	W	at Houston	Young
Dec. 17	W	Jacksonville	Young
Dec. 24	W	at Buffalo	Young
Dec. 31	L	New England	Young
Young (8	8-5), C	collins (0-3)	

2005 (4-12)

Date	W-L	Opponent	Starter
Sept. 11	L	at Pittsburgh	McNair
Sept. 18	W	Baltimore	McNair
Sept. 25	L	at St. Louis	McNair
Oct. 2	L	Indianapolis	McNair
Oct. 9	W	at Houston	McNair
Oct. 16	L	Cincinnati	McNair
Oct. 23	L	at Arizona	Volek
Oct. 30	L	Oakland	McNair
Nov. 6	L	at Cleveland	McNair
Nov. 20	L	Jacksonville	McNair
Nov. 27	W	San Francisco	McNair
Dec. 4	L	at Indianapolis	McNair
Dec. 11	W	Houston	McNair
Dec. 18	L	Seattle	McNair
Dec. 24	L	at Miami	McNair
<u>Jan. 1</u>	L	at Jacksonville	Mauck

McNair (4-10), Volek (0-1), Mauck (0-1)

2004 (5-11)

Date	W-L	Opponent	Starter
Sept.11	W	at Miami	McNair
Sept.19	L	Indianapolis	McNair
Sept. 26	L	Jacksonville	McNair
Oct. 3	L	at San Diego	Volek
Oct. 11	W	at Green Bay	McNair
Oct. 17	L	Houston	McNair
Oct. 24	L	at Minnesota	McNair
Oct. 31	W	Cincinnati	Volek
Nov. 14	L	Chicago	Volek
Nov. 21	W	at Jacksonville	McNair
Nov. 28	L	at Houston	McNair
Dec. 5	L	at Indianapolis	Volek

Dec. 13	L	Kansas City	Volek
Dec. 19	L	at Oakland	Volek
Dec. 25	L	Denver	Volek
Jan. 2	W	Detroit	Volek

Volek (2-6), McNair (3-5)

2003 (12-4)

Date	W-L	Opponent	Starter
Sept. 7	W	Oakland	McNair
Sept. 14	L	at Indianapolis	McNair
Sept. 21	W	New Orleans	McNair
Sept. 28	W	at Pittsburgh	McNair
Oct. 5	L	at New England	McNair
Oct. 12	W	Houston	McNair
Oct. 19	W	at Carolina	McNair
Oct. 26	W	at Jacksonville	McNair
Nov. 9	W	Miami	McNair
Nov. 16	W	Jacksonville	McNair
Nov. 23	W	at Atlanta	McNair
Dec. 1	L	at N.Y. Jets	McNair
Dec. 7	L	at Indianapolis	McNair
Dec. 14	W	Buffalo	Volek
Dec. 21	W	at Houston	McNair
Dec. 28	W	Tampa Bay	O'Donnell
Wild Car	rd		
Jan. 3	W (P)	at Baltimore	McNair
Division	al		
Jan. 10	L (P)	at New England	McNair
McNair ((10-4,	1-1), Volek (1-0),	O'Donnell (1-0)

2002 (11-5)

Date	W-L	Onnonent	Starter
		Opponent	
Sept. 8	W	Philadelphia	McNair
Sept. 15	L	at Dallas	McNair
Sept. 22	L	Cleveland	McNair
Sept. 28	L	at Oakland	McNair
Oct. 6	L	Washington	McNair
Oct. 13	W	Jacksonville	McNair
Oct. 27	W	at Cincinnati	McNair
Nov. 3	W	at Indianapolis	McNair
Nov. 10	W	Houston	McNair
Nov. 17	W	Pittsburgh	McNair
Nov. 24	L	at Baltimore	McNair
Dec. 1	W	at N.Y. Giants	McNair
Dec. 8	W	Indianapolis	McNair
Dec. 16	W	New England	McNair
Dec. 22	W	at Jacksonville	McNair
Dec. 29	W	at Houston	McNair
Division	al		
Jan. 11	W (P)	Pittsburgh	McNair
AFC Cha	ampio	nship	
Jan. 19	L (P)	at Oakland	McNair
McNair (11-5, 1	I-1)	

2001 (7-9)

Date	W-L	Opponent	Starter
Sept. 9	L	Miami	McNair
Sept. 23	L	at Jacksonville	O'Donnell
Oct. 7	L	at Baltimore	McNair
Oct. 14	W	Tampa Bay	McNair
Oct. 21	W	at Detroit	McNair
Oct. 29	L	at Pittsburgh	McNair
Nov. 4	W	Jacksonville	McNair
Nov. 12	L	Baltimore	McNair
Nov. 18	W	at Cincinnati	McNair
Nov. 25	L	Pittsburgh	McNair
Dec. 2	W	at Cleveland	McNair
Dec. 9	L	at Minnesota	McNair
Dec. 16	W	Green Bay	McNair
Dec. 22	W	at Oakland	McNair
Dec. 30	L	Cleveland	McNair

YEAR-BY-YEAR STARTING QUARTERBACKS

Jan. 6	L	Cincinnati	McNair	
McNair (7-8), (O'Donnell (0-1)		
2000 (1	3-3)			
Date	W-L	Opponent	Starter	
Sept. 3	L	at Buffalo	McNair	
Sept. 10	W	Kansas City	McNair	
Sept. 24	W	at Pittsburgh	O'Donnell	
Oct. 1	W	N.Y. Giants	McNair	
Oct. 8	W	at Cincinnati	McNair	
Oct. 16	W	Jacksonville	McNair	
Oct. 22	W	at Baltimore	McNair	
Oct. 30	W	at Washington	McNair	
Nov. 5	W	Pittsburgh	McNair	
Nov. 12	L	Baltimore	McNair	
Nov. 19	W	Cleveland	McNair	
Nov. 26	L	at Jacksonville	McNair	
Dec. 3	W	at Philadelphia	McNair	
Dec. 10	W	Cincinnati	McNair	
Dec. 17	W	at Cleveland	McNair	
Dec. 25	W	Dallas	McNair	
Division	al			
Jan. 7	L(P)	Baltimore	McNair	
McNair (12-3, 0-1), O'Donnell (1-0)				

1999 (13-3)

1999 (10-0)				
Date	W-L	Opponent	Starter	
Sept. 12	W	Cincinnati	McNair	
Sept. 19	W	Cleveland	O'Donnell	
Sept. 26	W	at Jacksonville	O'Donnell	
Oct. 3	L	at San Francisco	O'Donnell	
Oct. 10	W	Baltimore	O'Donnell	
Oct. 17	W	at New Orleans	O'Donnell	
Oct. 31	W	St. Louis	McNair	
Nov. 7	L	at Miami	McNair	
Nov. 14	W	at Cincinnati	McNair	
Nov. 21	W	Pittsburgh	McNair	
Nov. 28	W	at Cleveland	McNair	
Dec. 5	L	at Baltimore	McNair	
Dec. 9	W	Oakland	McNair	
Dec. 19	W	Atlanta	McNair	
Dec. 26	W	Jacksonville	McNair	
Jan. 2	W	at Pittsburgh	McNair	
Wild Car	ď			
Jan. 8	W (P)	Buffalo	McNair	
Division	al			
		at Indianapolis	McNair	
AFC Cha	ampio	nship		
Jan. 23	W (P)	at Jacksonville	McNair	
Super B				
Jan. 30	L(P)	St. Louis	McNair	
McNair (9-2, 3-	1), O'Donnell (4-	1)	

1998 (8-8)

1330 (0-0)				
Date	W-L	Opponent	Starter	
Sept. 6	W	at Cincinnati	McNair	
Sept. 13	L	San Diego	McNair	
Sept. 20	L	at New England	McNair	
Sept. 27	L	Jacksonville	McNair	
Oct. 11	W	at Baltimore	McNair	
Oct. 18	W	Cincinnati	McNair	
Oct. 25	L	Chicago	McNair	
Nov. 1	W	at Pittsburgh	McNair	
Nov. 8	W	at Tampa Bay	McNair	
Nov. 15	W	Pittsburgh	McNair	
Nov. 22	L	N.Y. Jets	McNair	
Nov. 29	L	at Seattle	McNair	
Dec. 6	W	Baltimore	McNair	
Dec. 13	W	at Jacksonville	McNair	
Dec. 20	L	at Green Bay	McNair	
Dec. 26	- 1	Minnesota	McNair	

McNair	(8-
--------	-----

1997 (8-8)

1337 (0-0)				
Date	W-L	Opponent	Starter	
Aug. 31	W	Oakland	McNair	
Sept. 7	L	at Miami	McNair	
Sept. 21	L	Baltimore	McNair	
Sept. 28	L	at Pittsburgh	McNair	
Oct. 5	L	at Seattle	McNair	
Oct. 12	W	Cincinnati	McNair	
Oct. 19	W	Washington	McNair	
Oct. 26	W	at Arizona	McNair	
Nov. 2	L	Jacksonville	McNair	
Nov. 9	W	N.Y. Giants	McNair	
Nov. 16	L	at Jacksonville	McNair	
Nov. 23	W	Buffalo	McNair	
Nov. 27	W	at Dallas	McNair	
Dec. 4	L	at Cincinnati	McNair	
Dec. 14	L	at Baltimore	McNair	
Dec. 21	W	Pittsburgh	McNair	
McNair (8-8)				

1996 (8-8)

Date	W-L	Opponent	Starter
Sept. 1	L	Kansas City	Chandler
Sept. 8	W	at Jacksonville	Chandler
Sept. 15	W	Baltimore	Chandler
Sept. 29	L	at Pittsburgh	Chandler
Oct. 6	W	at Cincinnati	Chandler
Oct. 13	W	at Atlanta	Chandler
Oct. 20	W	Pittsburgh	Chandler
Oct. 27	L	San Francisco	Chandler
Nov. 3	L	at Seattle	McNair
Nov. 10	W	at New Orleans	Chandler
Nov. 17	L	Miami	Chandler
Nov. 24	L	Carolina	Chandler
Dec. 1	W	N.Y. Jets	McNair
Dec. 8	L	Jacksonville	McNair
Dec. 15	L	Cincinnati	Chandler
Dec. 22	W	at Baltimore	McNair
Chandler (6-6), McNair (2-2)			

1995 (7-9)

Date	W-L	Opponent	Starter
Sept. 3	W	at Jacksonville	Chandler
Sept. 10	L	Pittsburgh	Chandler
Sept. 17	L	Cleveland	Furrer
Sept. 24	W	at Cincinnati	Chandler
Oct. 1	L	Jacksonville	Chandler
Oct. 8	L	at Minnesota	Chandler
Oct. 22	L	at Chicago	Chandler
Oct. 29	W	Tampa Bay	Chandler
Nov. 5	W	at Cleveland	Chandler
Nov. 12	L	Cincinnati	Chandler
Nov. 19	L	at Kansas City	Chandler
Nov. 26	W	Denver	Chandler
Dec. 3	L	at Pittsburgh	Chandler
Dec. 10	L	Detroit	Chandler
Dec. 17	W	N.Y. Jets	McNair
Dec. 24	W	Buffalo	McNair
Chandler (5-8), McNair (2-0), Furrer (0-1)			

1994 (2-14)

Date	W-L	Opponent	Starter
Sept. 4	L	at Indianapolis	Carlson
Sept. 11	L	at Dallas	Richardson
Sept. 18	L	Buffalo	Richardson
Sept. 25	W	Cincinnati	Carlson
Oct. 3	L	at Pittsburgh	Carlson
Oct. 13	L	Cleveland	Richardson
Oct. 24	L	at Philadelphia	Carlson

Oct. 30	L	at L.A. Raiders	Tolliver
Nov. 6	L	Pittsburgh	Carlson
Nov. 13	L	at Cincinnati	Tolliver
Nov. 21	L	N.Y. Giants	Tolliver
Nov. 27	L	at Cleveland	Tolliver
Dec. 4	L	Arizona	Tolliver
Dec. 11	L	Seattle	Tolliver
Dec. 18	L	at Kansas City	Tolliver
Dec. 24	W	N.Y. Jets	Richardson

Tolliver (0-7), Carlson (1-4), Richardson (1-3)

1993 (12-4)

Date	W-L	Opponent	Starter	
Sept. 5	L	at New Orleans	Moon	
Sept. 12	W	Kansas City	Moon	
Sept. 19	L	at San Diego	Moon	
Sept. 26	L	L.A. Rams	Moon	
Oct. 11	L	at Buffalo	Moon	
Oct. 17	W	at New England	Carlson	
Oct. 24	W	Cincinnati	Moon	
Nov. 7	W	Seattle	Moon	
Nov. 14	W	at Cincinnati	Moon	
Nov. 21	W	at Cleveland	Moon	
Nov. 28	W	Pittsburgh	Moon	
Dec. 5	W	Atlanta	Moon	
Dec. 12	W	Cleveland	Moon	
Dec. 19	W	at Pittsburgh	Moon	
Dec. 25	W	at San Francisco	Moon	
Jan. 2	W	N.Y. Jets	Carlson	
Divisional				
Jan. 16	L(P)	Kansas City	Moon	
Moon (10-4, 0-1), Carlson (2-0)				

1992 (10-6)

Date	W-L	Opponent	Starter	
Sept. 6	L	Pittsburgh	Moon	
Sept. 13	W	at Indianapolis	Moon	
Sept. 20	W	Kansas City	Moon	
Sept. 27	W	San Diego	Moon	
Oct. 11	W	at Cincinnati	Moon	
Oct. 18	L	at Denver	Moon	
Oct. 25	W	Cincinnati	Moon	
Nov. 1	L	at Pittsburgh	Moon	
Nov. 8	L	Cleveland	Moon	
Nov. 15	W	at Minnesota	Moon	
Nov. 22	L	at Miami	Carlson	
Nov. 26	W	at Detroit	Carlson	
Dec. 7	W	Chicago	Carlson	
Dec. 13	L	Green Bay	Carlson	
Dec. 20	W	at Cleveland	Carlson	
Dec. 27	W	Buffalo	Carlson	
Wild Card				
Jan. 3	L (P)	at Buffalo	Moon	
Moon (6	-4, 0-1), Carlson (4-2)		

1991 (11-5)

Date	W-L	Opponent	Starter
Sept. 1	W	L.A. Raiders	Moon
Sept. 8	W	at Cincinnati	Moon
Sept. 16	W	Kansas City	Moon
Sept. 22	L	at New England	Moon
Oct. 6	W	Denver	Moon
Oct. 13	W	at N.Y. Jets	Moon
Oct. 20	W	at Miami	Moon
Oct. 27	W	Cincinnati	Moon
Nov. 3	L	at Washington	Moon
Nov. 10	W	Dallas	Moon
Nov. 17	W	Cleveland	Moon
Nov. 24	L	at Pittsburgh	Moon
Dec. 2	L	Philadelphia	Moon
Dec. 8	W	Pittsburgh	Moon

YEAR-BY-YEAR	STARTING OU	IARTERBACKS
lenn bi tenn		

Dec. 15	W	at Cleveland	Moon	
Dec. 21	L	at N.Y. Giants	Moon	
Wild Car	ď			
Dec. 29 \	W (P)	N.Y. Jets	Moon	
Division	al			
Jan. 4	L(P)	at Denver	Moon	
Moon (11-5, 1-1)				

1990 (9-7)

Date	W-L	Opponent	Starter
Sept. 9	L	at Atlanta	Moon
Sept. 16	L	at Pittsburgh	Moon
Sept. 23	W	Indianapolis	Moon
Sept. 30	W	at San Diego	Moon
Oct. 7	L	San Francisco	Moon
Oct. 14	W	Cincinnati	Moon
Oct. 21	W	New Orleans	Moon
Oct. 28	L	N.Y. Jets	Moon
Nov. 4	L	at L.A. Rams	Moon
Nov. 18	W	at Cleveland	Moon
Nov. 25	W	Buffalo	Moon
Dec. 2	L	at Seattle	Moon
Dec. 9	W	Cleveland	Moon
Dec. 16	W	at Kansas City	Moon
Dec. 23	L	at Cincinnati	Moon
Dec. 30	W	Pittsburgh	Carlson
Wild Card			
Jan. 6	L (P)	at Cincinnati	Carlson
Moon (8-7), Carlson (1-0, 0-1)			

1989 (9-7)

1909 (J-1)			
Date	W-L	Opponent	Starter	
Sept. 10	L	at Minnesota	Moon	
Sept. 17	W	at San Diego	Moon	
Sept. 24	L	Buffalo	Moon	
Oct. 1	W	Miami	Moon	
Oct. 8	L	at New England	Moon	
Oct. 15	W	at Chicago	Moon	
Oct. 22	W	Pittsburgh	Moon	
Oct. 29	L	at Cleveland	Moon	
Nov. 5	W	Detroit	Moon	
Nov. 13	W	Cincinnati	Moon	
Nov. 19	W	L.A. Raiders	Moon	
Nov. 26	L	at Kansas City	Moon	
Dec. 3	W	at Pittsburgh	Moon	
Dec. 10	W	Tampa Bay	Moon	
Dec. 17	L	at Cincinnati	Moon	
Dec. 23	L	Cleveland	Moon	
Wild Card				
Dec. 31	L (P)	Pittsburgh	Moon	
Moon (9-7, 0-1)				

1988 (10-6)

Date	W-L	Opponent	Starter		
Sept. 4	W	at Indianapolis	Moon		
Sept. 11	W	L.A. Raiders	Carlson		
Sept. 18	L	at N.Y. Jets	Carlson		
Sept. 25	W	New England	Carlson		
Oct. 2	L	at Philadelphia	Carlson		
Oct. 9	W	Kansas City	Carlson		
Oct. 16	W	at Pittsburgh	Moon		
Oct. 23	L	at Cincinnati	Moon		
Oct. 30	W	Washington	Moon		
Nov. 7	W	Cleveland	Moon		
Nov. 13	L	at Seattle	Moon		
Nov. 20	W	Phoenix	Moon		
Nov. 24	W	at Dallas	Moon		
Dec. 4	L	Pittsburgh	Moon		
Dec. 11	W	Cincinnati	Moon		
Dec. 18	L	at Cleveland	Moon		
Wild Car	Wild Card				
Dec. 24	W (P)	at Cleveland	Moon		

Division	nal			
Jan. 1	L (P)	at Buffalo	Moon	
Moon (7-4, 1-1), Carlson (3-2)				

1987 (9-6)				
Date	W-L	Opponent	Starter	
Sept. 13	W	L.A. Rams	Moon	
Sept. 20	L	at Buffalo	Moon	
Oct. 4	W	at Denver	Pease	
Oct. 11	W	at Cleveland	Pease	
Oct. 18	L	New England	Pease	
Oct. 25	W	Atlanta	Moon	
Nov. 1	W	at Cincinnati	Moon	
Nov. 8	L	at San Francisco	Moon	
Nov. 15	W	at Pittsburgh	Moon	
Nov. 22	L	Cleveland	Moon	
Nov. 29	L	at Indianapolis	Moon	
Dec. 6	W	San Diego	Moon	
Dec. 13	L	at New Orleans	Moon	
Dec. 20	W	Pittsburgh	Moon	
Dec. 27	W	Cincinnati	Moon	
Wild Car	rd			
Jan. 3	W (P)	Seattle	Moon	
Division	al			
<u>Jan. 10</u>	L (P)	at Denver	Moon	
Moon (7-5, 1-1), Pease (2-1)				

1986 (5-11)

Date	W-L	Opponent	Starter	
Sept. 7	W	at Green Bay	Moon	
Sept. 14	L	Cleveland	Moon	
Sept. 21	L	at Kansas City	Moon	
Sept. 28	L	Pittsburgh	Moon	
Oct. 5	L	at Detroit	Moon	
Oct. 12	L	Chicago	Moon	
Oct. 19	L	at Cincinnati	Moon	
Oct. 26	L	L.A. Raiders	Moon	
Nov. 2	L	at Miami	Moon	
Nov. 9	W	Cincinnati	Moon	
Nov. 16	L	at Pittsburgh	Moon	
Nov. 23	W	Indianapolis	Moon	
Nov. 30	L	at Cleveland	Moon	
Dec. 7	L	at San Diego	Luck	
Dec. 14	W	Minnesota	Moon	
Dec. 21	W	Buffalo	Moon	
Moon (5-10), Luck (0-1)				

1985 (5-11)

Date	W-L	Opponent	Starter	
Sept. 8	W	Miami	Moon	
Sept. 15	L	at Washington	Moon	
Sept. 22	L	at Pittsburgh	Moon	
Sept. 29	L	Dallas	Moon	
Oct. 6	L	at Denver	Moon	
Oct. 13	L	Cleveland	Moon	
Oct. 20	W	Cincinnati	Moon	
Oct. 27	W	at St. Louis	Moon	
Nov. 3	W	Kansas City	Moon	
Nov. 10	L	at Buffalo	Moon	
Nov. 17	L	Pittsburgh	Moon	
Nov. 24	W	San Diego	Luck	
Dec. 1	L	at Cincinnati	Luck	
Dec. 8	L	N.Y. Giants	Moon	
Dec. 15	L	at Cleveland	Moon	
Dec. 22	L	at Indianapolis	Moon	
Moon (4-10), Luck (1-1)				

1984 (3-13)

Date	W-L	Opponent	Starter
Sept. 2	L	L.A. Raiders	Moon
Sept. 9	L	Indianapolis	Moon

Sept. 16	L	at San Diego	Moon
Sept. 23	L	at Atlanta	Moon
Sept. 30	L	New Orleans	Moon
Oct. 7	L	at Cincinnati	Moon
Oct. 14	L	at Miami	Moon
Oct. 21	L	San Francisco	Moon
Oct. 28	L	Cincinnati	Moon
Nov. 4	L	at Pittsburgh	Moon
Nov. 11	W	at Kansas City	Moon
Nov. 18	W	N.Y. Jets	Moon
Nov. 25	L	at Cleveland	Moon
Dec. 2	W	Pittsburgh	Moon
Dec. 9	L	at L.A. Rams	Moon
Dec. 16	L	Cleveland	Moon

Moon (3-13)

1983 (2-14)

Date	W-L	Opponent	Starter	
Sept. 4	L	Green Bay	Manning	
Sept. 11	L	at L.A. Raiders	Manning	
Sept. 18	L	Pittsburgh	Manning	
Sept. 25	L	at Buffalo	Nielsen	
Oct. 2	L	at Pittsburgh	Nielsen	
Oct. 9	L	Denver	Nielsen	
Oct. 16	L	at Minnesota	Nielsen	
Oct. 23	L	Kansas City	Nielsen	
Oct. 30	L	at Cleveland	Nielsen	
Nov. 6	L	Cincinnati	Nielsen	
Nov. 13	W	Detroit	Luck	
Nov. 20	L	at Cincinnati	Luck	
Nov. 27	L	at Tampa Bay	Luck	
Dec. 4	L	Miami	Luck	
Dec. 11	W	Cleveland	Luck	
Dec. 18	L	at Baltimore	Luck	
	/A ->		. (6.6)	

Nielsen (0-7), Luck (2-4), Manning (0-3)

1982 (1-8)

D	ate	W-L	Opponent	Starter
Se	ept. 12	L	at Cincinnati	Nielsen
Se	ept. 19	W	Seattle	Nielsen
N	ov. 21	L	Pittsburgh	Nielsen
N	ov. 28	L	at New England	Manning
D	ec. 5	L	at N.Y. Giants	Manning
D	ec. 13	L	Dallas	Manning
D	ec. 19	L	at Philadelphia	Manning
D	ec. 26	L	Cleveland	Manning
.la	n 2	- 1	Cincinnati	Nielsen

Nielsen (1-3), Manning (0-5)

1981 (7-9)

1001 (1 0)			
Date	W-L	Opponent	Starter
Sept. 6	W	at L.A. Rams	Stabler
Sept. 13	W	at Cleveland	Stabler
Sept. 20	L	Miami	Stabler
Sept. 27	L	at N.Y. Jets	Stabler
Oct. 4	W	Cincinnati	Stabler
Oct. 11	W	Seattle	Stabler
Oct. 18	L	at New England	Stabler
Oct. 26	L	at Pittsburgh	Stabler
Nov. 1	L	at Cincinnati	Stabler
Nov. 8	W	Oakland	Reaves
Nov. 15	L	at Kansas City	Reaves
Nov. 22	L	New Orleans	Stabler
Nov. 29	L	Atlanta	Stabler
Dec. 3	W	Cleveland	Stabler
Dec. 13	L	at San Francisco	Nielsen
Dec. 20	W	Pittsburgh	Nielsen
Stabler (5-7).	Reaves (1-1), Nie	Isen (1-1)

Stabler (5-7), Reaves (1-1), Nielsen (1-1)

YEAR-BY-YEAR STARTING QUARTERBACKS

1980 (11-5)

Date	W-L	Opponent	Starter	
Sept. 7	L	at Pittsburgh	Stabler	
Sept.15	W	at Cleveland	Stabler	
Sept. 21	W	Baltimore	Stabler	
Sept. 28	W	at Cincinnati	Stabler	
Oct. 5	L	Seattle	Stabler	
Oct. 12	L	at Kansas City	Stabler	
Oct. 19	W	Tampa Bay	Stabler	
Oct. 26	W	Cincinnati	Stabler	
Nov. 2	W	at Denver	Stabler	
Nov. 10	W	New England	Stabler	
Nov. 16	W	at Chicago	Stabler	
Nov. 23	L	at N.Y. Jets	Stabler	
Nov. 30	L	Cleveland	Stabler	
Dec. 4	W	Pittsburgh	Stabler	
Dec. 14	W	at Green Bay	Stabler	
Dec. 21	W	Minnesota	Stabler	
Wild Card				
Dec. 28	L (P)	at Oakland	Stabler	

Stabler (11-5, 0-1)

1979 (11-5)

Date	W-L	Opponent	Starter	
Sept. 2	W	at Washington	Pastorini	
Sept. 9	L	at Pittsburgh	Pastorini	
Sept. 16	W	Kansas City	Nielsen	
Sept. 23	W	at Cincinnati	Pastorini	
Sept. 30	W	Cleveland	Pastorini	
Oct. 7	L	St. Louis	Pastorini	
Oct. 14	W	at Baltimore	Pastorini	
Oct. 21	L	at Seattle	Pastorini	
Oct. 28	W	N.Y. Jets	Pastorini	
Nov. 5	W	at Miami	Pastorini	
Nov. 11	W	Oakland	Pastorini	
Nov. 18	W	Cincinnati	Pastorini	
Nov. 22	W	at Dallas	Pastorini	
Dec. 2	L	at Cleveland	Pastorini	
Dec. 10	W	Pittsburgh	Pastorini	
Dec. 16	L	Philadelphia	Pastorini	
Wild Cal	rd			
Dec. 23	W (P)	Denver	Pastorini	
Divisional				
Dec. 29	W (P)	at San Diego	Nielsen	
AFC Championship				
Jan. 6	L (P)	at Pittsburgh	Pastorini	
Pastorini (10-5, 1-1), Nielsen (1-0, 1-0)				

1978 (10-6)

1970 (10-0)				
Date	W-L	Opponent	Starter	
Sept. 3	L	at Atlanta	Pastorini	
Sept. 10	W	at Kansas City	Pastorini	
Sept. 17	W	San Francisco	Pastorini	
Sept. 24	L	L.A. Rams	Pastorini	
Oct. 1	W	at Cleveland	Pastorini	
Oct. 8	L	at Oakland	Pastorini	
Oct. 15	W	Buffalo	Pastorini	
Oct. 23	W	at Pittsburgh	Pastorini	
Oct. 29	L	at Cincinnati	Pastorini	
Nov. 5	W	Cleveland	Pastorini	
Nov. 12	W	at New England	Pastorini	
Nov. 20	W	Miami	Pastorini	
Nov. 26	W	Cincinnati	Pastorini	
Dec. 3	L	Pittsburgh	Pastorini	
Dec. 10	W	at New Orleans	Pastorini	
Dec. 17	L	San Diego	Pastorini	
Wild Ca	rd			
Dec. 24	W (P)	at Miami	Pastorini	
Divisional				
Dec. 31	W (P)	at New England	Pastorini	
AFC Championship				
Jan. 7	L (P)	at Pittsburgh	Pastorini	

Pastorini (10-6, 2-1)

1977 (8-6)

Date	W-L	Opponent	Starter
Sept. 18	W	N.Y. Jets	Pastorini
Sept. 25	W	at Green Bay	Pastorini
Oct. 2	L	at Miami	Pastorini
Oct. 9	W	Pittsburgh	Pastorini
Oct. 16	L	Cleveland	Hadl
Oct. 23	L	at Pittsburgh	Pastorini
Oct. 30	L	at Cincinnati	Hadl
Nov. 6	W	Chicago	Pastorini
Nov. 13	L	at Oakland	Pastorini
Nov. 20	W	at Seattle	Pastorini
Nov. 27	W	Kansas City	Pastorini
Dec. 4	L	Denver	Pastorini
Dec. 11	W	at Cleveland	Pastorini
Dec. 18	W	Cincinnati	Pastorini
Dootovin	: /0 4	Hedi (0.3)	

Pastorini (8-4), Hadl (0-2)

1976 (5-9)

Date	W-L	Opponent	Starter
Sept. 12	W	Tampa Bay	Pastorini
Sept. 19	W	at Buffalo	Pastorini
Sept. 26	L	Oakland	Pastorini
Oct. 3	W	at New Orleans	Pastorini
Oct. 10	W	Denver	Pastorini
Oct. 17	L	at San Diego	Pastorini
Oct. 24	L	Cincinnati	Pastorini
Nov. 1	L	at Baltimore	Pastorini
Nov. 7	L	Cleveland	Pastorini
Nov. 14	L	at Cincinnati	Hadl
Nov. 21	L	at Pittsburgh	Hadl
Nov. 28	W	Atlanta	Hadl
Dec. 5	L	at Cleveland	Hadl
Dec. 11	L	Pittsburgh	Pastorini
Dootonia	: /4 ()	11-41/4 2\	

Pastorini (4-6), Hadl (1-3)

1975 (10-4)

Date	W-L	Opponent	Starter
Sept. 21	W	at New England	Pastorini
Sept. 28	W	San Diego	Pastorini
Oct. 5	L	Cincinnati	Pastorini
Oct. 12	W	at Cleveland	Pastorini
Oct. 19	W	Washington	Pastorini
Oct. 26	W	Detroit	Pastorini
Nov. 2	W	at Kansas City	Pastorini
Nov. 9	L	at Pittsburgh	Pastorini
Nov. 16	W	Miami	Pastorini
Nov. 24	L	Pittsburgh	Pastorini
Nov. 30	L	at Cincinnati	Pastorini
Dec. 7	W	at San Francisco	Pastorini
Dec. 14	W	at Oakland	Pastorini
Dec. 21	W	Cleveland	Pastorini

Pastorini (10-4)

1974 (7-7)

Date	W-L	Opponent	Starter
Sept. 15	W	San Diego	Dickey
Sept. 22	L	at Cleveland	Dickey
Sept. 29	L	Kansas City	Dickey
Oct. 6	L	Pittsburgh	Dickey
Oct. 13	L	at Minnesota	Pastorini
Oct. 20	L	St. Louis	Pastorini
Oct. 27	W	at Cincinnati	Pastorini
Nov. 3	W	at N.Y. Jets	Pastorini
Nov. 10	W	at Buffalo	Pastorini
Nov. 17	W	Cincinnati	Pastorini
Nov. 24	L	Dallas	Pastorini
Dec. 1	W	at Pittsburgh	Pastorini
Dec. 8	L	at Denver	Pastorini

Dec. 15 W Cleveland Pastorini

Pastorini (6-4), Dickey (1-3)

1973 (1-13)

Date	W-L	Opponent	Starter
Sept. 16	L	at N.Y. Giants	Pastorini
Sept. 23	L	at Cincinnati	Pastorini
Sept. 30	L	Pittsburgh	Pastorini
Oct. 7	L	L.A. Rams	Pastorini
Oct. 14	L	Denver	Pastorini
Oct. 21	L	at Cleveland	Pastorini
Oct. 28	L	at Chicago	Pastorini
Nov. 4	W	at Baltimore	Dickey
Nov. 11	L	Cleveland	Dickey
Nov. 18	L	at Kansas City	Dickey
Nov. 25	L	New England	Dickey
Dec. 2	L	Oakland	Pastorini
Dec. 9	L	at Pittsburgh	Pastorini
Dec. 16	L	Cincinnati	Pastorini

Pastorini (0-10), Dickey (1-3)

1972 (1-13)

Date	W-L	Opponent	Starter	
Sept. 17	L	at Denver	Pastorini	
Sept. 24	L	at Miami	Pastorini	
Oct. 1	W	N.Y. Jets	Pastorini	
Oct. 9	L	Oakland	Pastorini	
Oct. 15	L	at Pittsburgh	Pastorini	
Oct. 22	L	Cleveland	Pastorini	
Oct. 29	L	at Cincinnati	Pastorini	
Nov. 5	L	at Cleveland	Pastorini	
Nov. 12	L	Philadelphia	Pastorini	
Nov. 19	L	Green Bay	Pastorini	
Nov. 26	L	at San Diego	Pastorini	
Dec. 3	L	at Atlanta	Nix	
Dec. 10	L	Pittsburgh	Pastorini	
Dec. 17	L	Cincinnati	Nix	
Pastorini (1-11), Nix (0-2)				

1971 (4-9-1)

Date	W-L	Opponent	Starter
Sept. 19	L	at Cleveland	Johnson
Sept. 26	L	Kansas City	Johnson
Oct. 3	Т	New Orleans	Dickey
Oct. 10	L	at Washington	Johnson
Oct. 17	L	Detroit	Pastorini
Oct. 24	L	at Pittsburgh	Pastorini
Oct. 31	W	Cincinnati	Pastorini
Nov. 7	L	at New England	Pastorini
Nov. 14	L	at Oakland	Dickey
Nov. 21	L	at Cincinnati	Pastorini
Nov. 28	L	Cleveland	Johnson
Dec. 5	W	Pittsburgh	Pastorini
Dec. 12	W	at Buffalo	Pastorini
Dec. 19	W	San Diego	Pastorini

Johnson (0-4), Pastorini (4-4), Dickey (0-1-1)

1970 (3-10-1)

Date	W-L	Opponent	Starter
Sept. 20	W	at Pittsburgh	Johnson
Sept. 27	L	Miami	Johnson
Oct. 4	W	at Cincinnati	Johnson
Oct. 11	L	Baltimore	Johnson
Oct. 18	L	Pittsburgh	Johnson
Oct. 25	Τ	at San Diego	Rhome
Nov. 1	L	at St. Louis	Rhome
Nov. 8	L	at Kansas City	Johnson
Nov. 15	L	San Francisco	Johnson
Nov. 22	L	at Cleveland	Johnson
Nov. 29	W	Denver	Johnson
Dec. 7	L	Cleveland	Johnson

YEAR-BY-YEAR STARTING QUARTERBACKS

Dec. 13	L	Cincinnati	Rhome
Dec. 20	L	at Dallas	Rhome
Johnson	(3-7)), Rhome (0-3-1)	

1969 (6-6-2)

Date	W-L	Opponent	Starter	
Sept.14	L	at Oakland	Beathard	
Sept. 21	W	at Buffalo	Beathard	
Sept. 28	W	Miami	Beathard	
Oct. 5	W	Buffalo	Beathard	
Oct. 12	L	at Kansas City	Beathard	
Oct. 20	L	at N.Y. Jets	Beathard	
Oct. 26	W	Denver	Beathard	
Nov. 2	L	at Boston	Beathard	
Nov. 9	Τ	Cincinnati	Trull	
Nov. 16	Τ	at Denver	Trull	
Nov. 23	W	at Miami	Beathard	
Nov. 27	L	San Diego	Beathard	
Dec. 6	L	N.Y. Jets	Trull	
Dec. 14	W	Boston	Beathard	
Playoff				
Dec. 21	L(P)	at Oakland	Beathard	
Beathard (6-5, 0-1), Trull (0-1-2)				

1968 (7-7)

1000 (1 1)					
Date	W-L	Opponent	Starter		
Sept. 9	L	Kansas City	Beathard		
Sept. 14	W	at Miami	Beathard		
Sept. 21	L	at San Diego	Beathard		
Sept. 29	L	Oakland	Beathard		
Oct. 6	L	Miami	Davis		
Oct. 13	W	at Boston	Davis		
Oct. 20	L	N.Y. Jets	Davis		
Oct. 27	W	at Buffalo	Trull		
Nov. 3	W	at Cincinnati	Trull		
Nov. 10	L	at N.Y. Jets	Trull		
Nov. 17	W	Denver	Beathard		
Nov. 28	L	at Kansas City	Beathard		
Dec. 7	W	Buffalo	Beathard		
Dec. 15	W	Boston	Trull		
Beathard (3-4), Trull (3-1), Davis (1-2)					

1967 (9-4-1)

Date	W-L	Opponent	Starter					
Sept. 9	L	Kansas City	Lee					
Sept. 17	W	at Buffalo	Lee					
Sept. 24	L	at San Diego	Lee					
Oct. 1	W	Denver	Davis					
Oct. 15	Τ	at N.Y. Jets	Davis					
Oct. 22	W	at Kansas City	Beathard					
Oct.29 W Nov. 5 L Nov. 12 W		Buffalo at Boston at Denver	Beathard Beathard Beathard					
					Nov. 26	W	Boston Miami	Beathard
					Dec. 3	W		Beathard
Dec. 10	L	Oakland	Beathard					
Dec. 16	W	San Diego	Beathard					
Dec. 23	W	at Miami	Beathard					
AFL Championship								
Dec. 31	Dec. 31 L (P) at Oakland Beathard							
Beathard (7-2, 0-1), Lee (1-2), Davis (1-0-1)								

1966 (3-11)

Date	W-L	Opponent	Starter
Sept. 3	W	Denver	Blanda
Sept. 10	W	Oakland	Blanda
Sept. 18	L	at N.Y. Jets	Blanda
Sept. 25	L	at Buffalo	Blanda
Oct. 2	L	at Denver	Blanda
Oct. 16	W	N.Y. Jets	Blanda
Oct. 23	L	Miami	Blanda

Oct. 30	L	at Kansas City	Blanda
Nov. 6	L	at Oakland	Trull
Nov. 13	L	at Boston	Trull
Nov. 20	L	Buffalo	Trull
Dec. 4	L	San Diego	Trull
Dec. 11	L	Boston	Humphrey
Dec. 18	L	at Miami	Trull

Blanda (3-5), Trull (0-5), Humphrey (0-1)

1965 (4-10)

Date	W-L	Opponent	Starter
Sept. 12	W	N.Y. Jets	Blanda
Sept. 19	W	Boston	Blanda
Sept. 26	L	at Oakland	Blanda
Oct. 3	L	at San Diego	Blanda
Oct. 17	L	at Denver	Blanda
Oct. 24	W	Kansas City	Trull
Oct. 31	W	at Buffalo	Trull
Nov. 7	L	Oakland	Blanda
Nov. 14	L	Denver	Blanda
Nov. 21	L	at N.Y. Jets	Blanda
Nov. 28	L	at Kansas City	Blanda
Dec. 5	L	Buffalo	Blanda
Dec. 12	L	San Diego	Trull
Dec. 18	L	at Boston	Blanda

Blanda (2-9), Trull (2-1)

1964 (4-10)

Date	W-L	Opponent	Starter		
Sept. 12	L	at San Diego	Blanda		
Sept. 19	W	Oakland	Blanda		
Sept. 27	W	at Denver	Blanda		
Oct. 4	L	at Kansas City	Blanda		
Oct. 11	L	Buffalo	Blanda		
Oct. 17	L	at N.Y. Jets	Blanda		
Oct. 25	L	San Diego	Blanda		
Nov. 1	L	at Buffalo	Blanda		
Nov. 6	Nov. 6 L at Boston		Blanda		
Nov. 15	L	at Oakland	Blanda		
Nov. 22	L	Kansas City	Trull		
Nov. 29	L	Boston	Blanda		
Dec. 13	W	N.Y. Jets	Blanda		
Dec. 20 W Denver Blanda					
Blanda (4-9), Trull (0-1)					

1963 (6-8)

1000 (0.0)				
Date	W-L	Opponent	Starter	
Sept. 7	L	Oakland	Blanda	
Sept. 14	W	Denver	Blanda	
Sept. 22	L	at N.Y. Jets	Blanda	
Sept. 28	W	Buffalo	Blanda	
Oct. 6	L	Kansas City	Blanda	
Oct. 13	W	Denver	Blanda	
Oct. 20	W	Buffalo	Blanda	
Oct. 27	W	Kansas City	Blanda	
Nov. 1	L	at Boston	Blanda	
Nov. 10	W	N.Y. Jets	Blanda	
Dec. 1	L	at San Diego	Blanda	
Dec. 8	L	Boston	Blanda	
Dec. 15	L	San Diego	Lee	
Dec. 22	L	at Oakland	Blanda	

Blanda (6-7), Lee (0-1)

1962 (11-3)

Date	W-L	Opponent	Starter	
Sept. 9	W	at Buffalo	Blanda	
Sept. 16	L	at Boston	Blanda	
Sept. 23	W	at San Diego	Blanda	
Oct. 7	W	Buffalo	Blanda	
Oct. 14	W	N.Y. Titans	Blanda	
Oct 21	- 1	at Denver	Blanda	

Oct. 28	L	Dallas	Blanda			
Nov. 4	W	at Dallas	Blanda			
Nov. 11	W	at Oakland	Blanda			
Nov. 18	W	Boston	Blanda			
Nov. 25	W	San Diego	Blanda			
Dec. 2	W	Denver	Blanda			
Dec. 9 W Oakland		Blanda				
Dec. 15 W at N.Y. Titans		Blanda				
AFL Cha	AFL Championship					
Dec. 23 L (P) Dallas Blanda						
Blanda (11-3, 0-1)						

1961 (10-3-1)

Date	W-L	Opponent	Starter				
Sept. 9	W	Oakland	Blanda				
Sept. 24	L	at San Diego	Blanda				
Oct. 1	L	at Dallas	Blanda				
Oct. 8	L	Buffalo	Lee				
Oct. 13	Т	at Boston	Lee				
Oct. 22	W	Dallas	Lee				
Oct. 29	W	at Buffalo	Blanda				
Nov. 5	W	at Denver	Blanda				
Nov. 12	W	Boston	Blanda				
Nov. 19	W	N.Y. Titans	Blanda				
Nov. 26	W	Denver	Blanda				
Dec. 3	W	San Diego	Blanda				
Dec. 10	W	at N.Y. Titans	Blanda				
Dec. 17	W	at Oakland	Blanda				
AFL Cha	ampio	nship					
Dec. 24	W (P)	at San Diego	Blanda				
Blanda (Blanda (9-2, 1-0), Lee (1-1-1)						

1960 (10-4)

1000 (10 1)						
	Date	W-L	Opponent	Starter		
	Sept. 11	W	at Oakland	Blanda		
	Sept. 18	W	L.A. Chargers	Blanda		
	Sept. 25	L	Oakland	Blanda		
	Oct. 9	W	N.Y. Titans	Blanda		
	Oct. 16	W	Dallas	Blanda		
	Oct. 23	W	at N.Y. Titans	Blanda		
	Oct. 30	L	at Buffalo	Blanda		
	Nov. 6	W	at Denver	Blanda		
	Nov. 13	L	at L.A. Chargers	Blanda		
	Nov. 20	W	Denver	Lee		
	Nov. 25	W	at Boston	Lee		
	Dec. 4	L	at Dallas	Lee		
	Dec. 11	W	Buffalo	Blanda		
	Dec. 18	W	Boston	Blanda		
	AFL Cha	ampio	nship			
	Jan. 1	W (P)	L.A. Chargers	Blanda		
	Blanda (8-3 1-0) 00 (2-1)					

Blanda (8-3, 1-0), Lee (2-1)

ALL-TIME ALL-PRO SELECTIONS

AFL ALL-PRO

1960 George Blanda, QB (Honorable Mention, UPI)

Billy Cannon, RB (Second Team, UPI, OF)

Mike Dukes, LB (First Team, UPI)

Don Floyd, DE (Honorable Mention, UPI)

Bill Groman, E (First Team, UPI, OF)

Charlie Hennigan, RB (Honorable Mention, UPI)

Al Jamison, T (First Team, AP, Second Team OF) Mark Johnston, S (First Team, AP, Second Team, UPI, OF)

Rich Michael, T (First Team, UPI, OF)

Dennit Morris, LB (Second Team OF, Honorable Mention, UPI)

Jim Norton, S (Honorable Mention, UPI)

Hugh Pitts, LB (Honorable Mention, UPI)

Dave Smith, (First Team, AP, UPI, OF)

Julian Spence, CB (First Team, UPI)

Orville Trask, DT (Second Team, UPI, OF)

Fred Wallner, T (Honorable Mention, UPI) 1961 Tony Banfield, CB (First Team, AP, UPI, OF, SN, Second Team, NY)

George Blanda, QB (First Team, AP, UPI, OF, SN, NY)

Billy Cannon, HB (First Team, AP, UPI, OF, SN, NY)

Don Floyd, DE (First Team, OF)

Bill Groman, E (First Team, AP, SN, Second Team, UPI, NY)

Charlie Hennigan, E (First Team, AP, UPI, OF, SN, NY)

Ed Husmann, DT (Second Team, UPI, NY)

Al Jamison, T (First Team, AP, UPI, OF, SN, NY)

Mark Johnston, S (First Team, NY)

Jim Norton, S (Second Team, UPI, NY)

Bob Schmidt, C (Second Team, OF)

Bob Talamini, G (Second Team, OF, UPI)

Charley Tolar, FB (Second Team, UPI, OF)

1962 Tony Banfield, CB, (First Team, AP, UPI, OF)

George Blanda, QB (Second Team, AP, UPI)

Doug Cline, OLB (Second Team, AP UPI) Don Floyd, DE (First Team, AP, UPI, OF)

Charlie Hennigan, E (First Team, AP, UPI, OF)

Ed Husmann, DT (First Team AP, UPI)

Al Jamison, T (First Team, AP, UPI)

Jim Norton, S (First Team, UPI, Second Team, AP)

Bob Schmidt, C (Second Team, AP, UPI)

Bob Talamini, G (First Team UPI, OF)

Charley Tolar, FB (Second Team, AP, UPI)

1963 Tony Banfield, CB (First Team, AP, UPI, OF, PF)

George Blanda, QB (Second Team, AP, NY)

Doug Cline, OLB (Second Team, AP, NY, UPI)

Don Floyd, DE (Second Team, NY)

Fred Glick, S (First Team, AP, UPI, OF, NEA, NY)

Charlie Hennigan, E (Second Team, NEA, NY, Honorable Mention, AP)

Ed Husmann, DT (Second Team, UPI)

Bobby Jancik, S (Second Team, NY, Honorable Mention, AP, UPI)

Rich Michael, T (Honorable Mention, UPI)

Bob Schmidt, C (Second Team, UPI, NEA)

Bob Talamini, G (First Team, AP, OF, NEA, NY, Second Team, UPI)

Hogan Wharton, G (Honorable Mention, AP)

1964 Sonny Bishop, T (Second Team, UPI)

Sid Blanks, T (Second Team, UPI)

Don Floyd, DE (Second Team, UPI)

Fred Glick, S (First Team, OF, Second Team, NEA)

Charlie Hennigan, E (First Team, AP, UPI, NEA, OF, NY)

Pete Jaquess, CB (Second Team, AP)

Bob Talamini, G (First Team, NEA, OF, Second Team, AP, UPI, NY)

1965 Sonny Bishop, G (Second Team, NY)

Ode Burrell, RB (Second Team, NY)

Willie Frazier, TE (First Team, AP, UPI, OF, NEA, NY)

W.K. Hicks, CB (Second Team, AP, UPI, NY)

Bob Talamini, G (First Team, AP, UPI, OF, NY)

1966 Johnny Baker, OLB (Second Team, NEA)

George Blanda, K (Second Team, NY)

Walter Suggs, T (Second Team, UPI, NEA)

Bob Talamini, G (First Team, OF, Second Team, UPI, NEA, NY)

1967 Miller Farr, CB (First Team, AP, UPI, NEA, SN, FN, NY, DE)

LEGEND

AP -**Associated Press**

CP -College & Pro Football Newsweekly

DMN -**Dallas Morning News**

DB -Dick Butkus Football Network

DE -**Detroit News**

DH -Don Heinrich (Pro Football Scouts)

DP -Diet Pepsi Rookie Rookie of the Year

DZ -Paul Zimmerman (N.Y. Post, 1969 -78; Sports III., 1979-present)

FD -Football Digest

FI -NFL Films

FN -Football News

FO -Gordon Forbes, USA Today

FW -Pro Football Weekly

FX -Larry Fox, N.Y. Daily News

GN -Gannett News Service

HF -Pro Football Hall of Fame

JT -Joe Theismann

NA -The National

NBC -NBC Sports.com

NEA -Newspaper Enterprise Association

NY -New York Daily News

OA -Bob Oates, L.A. Times

OF -Official AFL Team

PF -Pro Football Digest

PK -Peter King, Sports Illust.

RS -Pamela Robbins Scott

SI -Sports Illustrated

SN -The Sporting News

TP -Topps All-Pro Team

UPI -United Press International

USA -**USA Today**

WA -Pro Football Writers of America

Hoyle Granger, RB (Second Team, AP, UPI, NEA)

Pat Holmes, DE (First Team, AP, UPI, NEA, FN, DE, Second Team, SN NY)

Bobby Maples, C (Second Team, AP, UPI, NY)

Jim Norton, S (First Team, FN, DE, Second Team, AP, UPI, NY) Walter Suggs, T (First Team, SN, FN, Second Team, AP, UPI, NEA) Bob Talamini, G (First Team, AP, UPI, NEA, SN, FN, DE)

George Webster, OL (First Team, AP, UPI, NEA, SN, FN, NY, DE) 1968 Miller Farr, CB (First Team, PF, AP, UPI, NEA, SN, FN, NY, FW)

Hoyle Granger, RB (Second Team, FN)

Ken Houston, S (Second Team, SN, NEA)

Alvin Reed, TE (First Team, SN, FN, NY, Second Team, AP, UPI) Walter Suggs, T (First Team, SN, Second Team, AP, UPI, NEA, FN) George Webster, OLB (First Team, PF, WA, AP, UPI, NEA, SN, FN, NY, FW)

1969 Elvin Bethea, DE (Second Team, UPI)

Sonny Bishop, G (Second Team, SN, Honorable Mention, UPI) Garland Boyette, MLB (Honorable Mention, UPI)

Miller Farr, CB (First Team, SN, Second Team, AP, UPI, NEA, NY,

Hoyle Granger, RB (Second Team, SI, Honorable Mention, UPI, PF) Ken Houston, S (First Team, NY, SI, Second Team, AP, UPI, SN,

ALL-TIME ALL-PRO SELECTIONS

FN)

Alvin Reed, TE (First Team, SN, Second Team, AP, UPI, NEA, NY, SI, PF)

Tom Regner, G (Honorable Mention, UPI)

George Webster, OLB (First Team, WA, AP, UPI, NEA, SN, NY, SI, PF, Second Team, HF, NEA)

Walter Suggs, T (Second Team, AP, UPI, NEA, NY)

NFL ALL-PRO

1970 Ken Houston, S (Second Team, NEA)

1971 Ken Houston, S (First Team, DZ, TP, FW, Second Team, WA, NEA, FN)

1972 Ken Houston, S (Second Team, WA, NEA)

1973 Elvin Bethea, DE (Second Team, NEA)

1975 Elvin Bethea, DE (First Team, FN, CP, Second Team, AP, NEA)
Robert Brazile, OLB (First Team, DZ)
Curley Culp, DT (First Team, AP, WA, NEA, NY, FW)
Billy Johnson, KR (First Tean, FW, Second Team, FN)

1976 Robert Brazile, OLB (First Team, WA, FN, NY, Second Team, AP)

1977 Robert Brazile, OLB (First Team, NEA, Second Team, AP)
Ken Burrough, WR (Second Team, AP, NEA)
Curley Culp, DT (Second Team, NEA)
Billy Johnson, KR (First Team, AP, WA, TP, NY, FX, CP, RS, FW)

1978 Elvin Bethea, DE (Second Team, NEA) Robert Brazile, OLB (First Team, AP, WA, NEA, CP, FW) Earl Campbell, RB (First Team, AP, WA, NEA, CP, DZ, NY, FX, FW) Curley Culp, DT (Second Team, AP, NEA)

1979 Elvin Bethea, DE (Second Team, AP)

Robert Brazile, OLB (First Team, AP, FW, NEA, WA) Earl Campbell, RB (First Team, AP, SN, FW, NEA, WA) Curly Culp, DT (Second Team, AP) Toni Fritsch, PK (First Team, AP, WA, NEA, DZ)

Leon Gray, T (First Team, AP, WA, NEA, CP, FW)

Vernon Perry, S (First Team, DZ)

Mike Reinfeldt, S (First Team, AP, WA, NEA, CP, NY, FX, FW)

1980 Gregg Bingham, ILB (First Team, FX)

Robert Brazile, OLB (First Team, WA, NEA, SN, CP, FD, FX, FW, Second Team, AP)

Earl Campbell, RB (First Team, AP, WA, NEA, SN, CP, FD, DZ, NY, FX, FW) $\label{eq:control}$

Leon Gray, T (First Team, AP, WA, SN, FD, FW, Second Team, NEA)

Bob Young, G (First Team, FD)

1981 Gregg Bingham, ILB (Honorable Mention, DH) Robert Brazile, OLB (Second Team, AP, DH) Earl Campbell, RB (First Team, CP, Second Team, DH) Dave Casper, TE (Honorable Mention, DH) Vernon Perry, S (First Team, CP, Honorable Mention, DH)

1982 Earl Campbell, RB (Honorable Mention, DH)
Dave Casper, TE (Honorable Mention, OA)

1983 Earl Campbell, RB (Honorable Mention, DH) Mike Munchak, G (Second Team, NEA)

1984 Mike Munchak, G (Second Team, NEA, DH)

1985 Bo Eason, S (Second Team, NEA)

Bruce Matthews, T (Honorable Mention, DH)

Mike Munchak, T (First Team, FD, Second Team, AP, NEA, DH)

1986 Bruce Matthews, T (Third Team, GN)

1987 Keith Bostic, S (First Team, NEA, FD, FI, Second Team, AP, DH) Ray Childress, DE (Honorable Mention, DH)

Ernest Givins, WR (Honorable Mention, DH)

Warren Moon, QB (Honorable Mention, DH)

Mike Munchak, G (First Team, AP, WA, NEA, SN, FO, FD, TP, DH) Mike Rozier, RB (Honorable Mention, DH)

1988 Patrick Allen, CB (Honorable Mention, AP)

Keith Bostic, S (Honorable Mention, AP)

Ray Childress, DE (Second Team, AP, NEA, CP, FD, Honorable Mention, DH)

Jeff Donaldson, S (Second Team, CP, Honorable Mention, AP, DH) Drew Hill, WR (First Team, DH, Honorable Mention, AP)

Bruce Matthews, G (First Team, AP, WA, SN, FD, FO, DZ, DH, FW, Second Team, NEA, CP)

Warren Moon, QB (Honorable Mention, DH)

Mike Munchak, G (First Team, WA, NEA, FO, FW, Second Team, AP)

1989 Ray Childress, DE (Second Team, AP, Honorable Mention, DH) Bruce Matthews, G (First Team, AP, SN, DZ, FD, FI, FW, Second Team, NEA, CP)

Greg Montgomery, P (First Team, NEA, Honorable Mention, DH) Warren Moon, QB (Honorable Mention, DH)

Mike Munchak, G (First Team, NEA, FO, Second Team, AP) Eugene Seale, ST (First Team, FW)

1990 Ray Childress, DE (First Team, WA, CP, FO, DZ, SN, DH, Second Team, AP, NEA, NA, Honorable Mention, PK)

Ernest Givins, WR (Second Team, AP, Honorable Mention, DH, PK)

Drew Hill, WR (Honorable Mention, AP, DH) Haywood Jeffires, WR (Second Team, CP, NA, Honorable Mention,

Haywood Jeffires, WR (Second Team, CP, NA, Honorable Mention DH)

Richard Johnson, CB (Second Team, CP, Honorable Mention, AP) Terry Kinard, S (Honorable Mention, AP)

Bruce Matthews, G (First Team, AP, WA, NEA, CP, FO, SN, FI, DH, FW, Second Team, PK)

Bubba McDowell, S (Honorable Mention, AP, DH)

Greg Montgomery, P (Honorable Mention, AP, DH)

Warren Moon, QB (First Team, SN, FI, Second Team, AP, DH, Honorable Mention, FD, PK)

Mike Munchak, G (Second Team, AP, DH)

1991 Ray Childress, DT (First Team, NEA, CP, FO, FD, FI, DH, Honorable Mention, AP)

Cris Dishman, CB (First Team, AP, FO, FD, FI, DH, FW, Second Team, CP)

William Fuller, DE (Honorable Mention, AP, DH)

Haywood Jeffires, WR (First Team, AP, WA, FD, FI, Second Team, NEA, CP, DH)

Bruce Matthews, C (First Team, NEA, FD, FI, FW, Second Team, AP, CP)

Bubba McDowell, S (Second Team, AP, CP, DH)

Warren Moon, QB (Honorable Mention, AP, DH)

Mike Munchak, G (First Team, AP, WA, FW, CP, FD, Second

Team, NEA, Honorable Mention, DH)

Bo Orlando, S (Honorable Mention, AP)

Al Smith, MLB (First Team, WA, FW, Second Team, CP, DH, Honorable Mention, AP)

1992 Ray Childress, DT (First Team, AP, WA, NEA, CP, FO, DZ, FI, JT)
Cris Dishman, S (Honorable Mention, AP)

William Fuller, DE (Honorable Mention, AP, JT)

Ernest Givins, WR (Honorable Mention, JT)

Haywood Jeffires, WR (Honorable Mention, AP, JT)

Bruce Matthews, C (First Team, AP, WA, NEA, SN, FD, JT, Second Team, CP)

Bubba McDowell, S (First Team, JT, Honorable Mention, AP)

Greg Montgomery, P (Honorable Mention, AP, JT)

Mike Munchak, G (Second Team, AP, CP, JT)

Al Smith, MLB (First Team, AP, FD, Second Team, NEA, CP, FO, Honorable Mention, JT)

Lorenzo White, RB (Honorable Mention, AP, JT)

1993 Ray Childress, DT (First Team, FO, Second Team, AP, CP, FD, Honorable Mention, JT)

Al Del Greco, K (Second Team, FD, Honorable Mention, AP)

Cris Dishman, CB (Honorable Mention, AP, JT)

Sean Jones, DE (Honorable Mention, AP, JT)

Bruce Matthews, C (First Team, WA, SN, CP, FD, FI, Second Team, AP)

Greg Montgomery, P (First Team, AP, WA, SN, CP, FD, FI, Honorable Mention, JT)

Warren Moon, QB (Honorable Mention, AP, JT)

Mike Munchak, G (First Team, FD, FI, Second Team, AP, CP)

Bo Orlando, S (Honorable Mention, AP)

Marcus Robertson, S (First Team, AP, SN, JT, Second Team, CP) Webster Slaughter, WR (Honorable Mention, AP)

Al Smith, MLB (Honorable Mention, AP)

1994 Rich Camarillo, P (Honorable Mention, AP)

Bruce Matthews, C (Honorable Mention, AP)

1995 Michael Barrow, MLB (First Team, DZ)

ALL-TIME ALL-PRO SELECTIONS

Blaine Bishop, S (First Team, DZ, Second Team, FD, Honorable Mention, AP)

Darryll Lewis, CB (First Team, FD, TJ, Honorable Mention, AP) Bruce Matthews, G (Second Team, BM, Honorable Mention, AP) Mark Stepnoski, C (Honorable Mention, AP)

1996 Blaine Bishop, S (Honorable Mention, AP)

Al Del Greco, K (Honorable Mention, AP)

Cris Dishman, CB (Honorable Mention, AP)

Mel Gray, KR (Honorable Mention, AP)

Bruce Matthews, G, (First Team, DB, Second Team, AP, FD)

John Henry Mills, ST (Second Team, FI)

Mark Stepnoski, C (Second Team, AP, FD)

1997 Blaine Bishop, S (Honorable Mention, AP)

Brad Hopkins, T (First Team, DZ, Honorable Mention, AP)

Bruce Matthews, G (Honorable Mention, AP)

Marcus Robertson, S (First Team, DZ, Honorable Mention, AP) Craig Hentrich, P (First Team, AP, WA, CP, SN, FD, USA)

Bruce Matthews, G (First Team, AP, WA, SN, USA, Second Team,

Frank Wycheck, TE (First Team, DZ, Second Team, CP, FD)

1999 Eddie George, RB (Second Team, AP, CP, FD)

Jevon Kearse, DE (First Team, AP, DZ, CP, SN, FD, FW, WA) Bruce Matthews, G (First Team, AP, FD, FW, WA)

Jon Runyan, T (Second Team, AP, FD)

2000 Blaine Bishop, S (First Team, FD, Second Team, AP)

Keith Bulluck, ST (Second Team, FD)

Eddie George, RB (First Team, AP, CP, FD, FW, WA)

Jevon Kearse, DE (First Team, FO)

Derrick Mason, KR (First Team, AP, CP, DZ, FO, FW, SN, WA, Second Team FD)

Bruce Matthews, G (First Team, AP, FW, SN, FD, WA) Samari Rolle, CB (First Team, AP, CP, FD, FW, SN, WA)

2001 Frank Wycheck, TE (Second Team, AP)

2002 Keith Bulluck, LB (Second Team, AP)

2003 Keith Bulluck, LB (First Team, AP, DZ, FW, WA, PK)

Steve McNair, QB (Second Team, AP, FD, First Team, DZ) Craig Hentrich, P (First Team, PD)

2004 Keith Bulluck, LB (First Team, DZ)

2007 Albert Haynesworth, DT (First Team, AP, DZ, FW, WA) Rob Bironas, K (First Team, AP, SN, SI)

2008 Albert Haynesworth, DT (First Team, AP, SN, SI, NBC, DMN)

Cortland Finnegan, CB (First Team, AP, SN, SI, NBC, DMN) Kevin Mawae, C (First Team, AP, NBC)

Michael Roos, OT (First Team, AP, SN, SI, DMN)

David Stewart, OT (Second Team, AP)

2009 Tony Brown, DT (SI)

Chris Johnson, RB (First Team, AP, SN, SI, FW/WA)

Michael Roos, OT (First Team, DMN, Second Team, AP)

2010 Michael Griffin, S (Second Team, AP)

2011 Michael Roos, OT (First Team, SN)

2013 Jurrell Casey, DT (Second Team, AP)

Alterraun Verner, CB (First Team, SI, Second Team, AP)

2016 Jack Conklin, T (First Team, AP)

2017 Kevin Byard, S (First Team, AP, WA)

Brett Kern, P (First Team, SN, Second Team, AP)

Taylor Lewan, T (First Team, SN)

2018 Kevin Byard, S (Second Team, WA)

2019 Derrick Henry, RB (First Team, WA, Second Team, AP) Derrick Henry, Flex (Second Team, AP)

Brett Kern, P (First Team, AP, WA, SN)

2020 Derrick Henry, RB (First Team, AP, WA, SN)

ALL-AFC

1970 Elvin Bethea, DE (Honorable Mention, UPI) Glen Ray Hines, T (Honorable Mention, UPI) Ken Houston, S (First Team, FW, Second Team, UPI) Jerry LeVias, WR (Honorable Mention, UPI) Zeke Moore, CB (Honorable Mention, UPI)

Ron Pritchard, OLB (Second Team, UPI)

Alvin Reed, TE (First Team, UPI, FW)

Walter Suggs, T (Honorable Mention, UPI)

1971 Elvin Bethea, DE (First Team, FW, Second Team, UPI) Ken Houston, S (First Team, UPI, SN, FW) Ron Pritchard, OLB (Second Team, UPI)

1972 Elvin Bethea, DE (First Team, SN, Second Team, UPI) Ken Houston, S (Second Team, UPI)

Guy Murdock, C (All-Rookie)

Mike Tilleman, DT (Honorable Mention, UPI)

1973 Gregg Bingham, LB (All-Rookie) Elvin Bethea, DE (Second Team, UPI)

John Matuszak, DT (All-Rookie) 1974 Elvin Bethea, DE (First Team, FW, TP, Second Team, UPI)

Gregg Bingham, MLB (Honorable Mention, UPI)

Ken Burrough, WR (Honorable Mention, UPI)

1975 Elvin Bethea, DE (First Team, NY)

Robert Brazile, OLB (Second Team, UPI, All-Rookie)

Curley Culp, DT (First Team, AP, UPI, SN, FW, NY, TP) Billy Johnson, KR (First Team, FW, TP)

1976 Elvin Bethea, DE (Honorable Mention, UPI)

Robert Brazile, OLB (First Team, UPI, SN, FW, NY, TP, PB)

Curley Culp, DT (First Team, SN, FW, TP, PB, Second Team, UPI)

1977 Elvin Bethea, DE (Honorable Mention, UPI) Robert Brazile, OLB (Second Team, UPI)

Ken Burrough, WR (Second Team, UPI)

Rob Carpenter, RB (All-Rookie)

Curley Culp, DT (First Team, FW, Honorable Mention, UPI)

Bill Currier, DB (All-Rookie)

Billy Johnson, KR (First Team, FW, NY)

George Reihner, G (All-Rookie)

1978 Elvin Bethea, DE (First Team, UPI, FW, NY, FX)

Robert Brazile, OLB (First Team, UPI, SN, FW, FX, TP)

Earl Campbell, RB (First Team, UPI, SN, FW, NY, FX, TP, All-Rook-

Curley Culp, DT (Second Team, UPI)

Greg Sampson, T (Second Team, UPI)

1979 Jesse Baker, DE (All-Rookie)

Robert Brazile, OLB (First, UPI, SN, FW)

Earl Campbell, RB (First Team, UPI, SN, FW, NY, FX, TP)

Curley Culp, DT (Second Team, UPI)

Toni Fritsch, PK (First Team, UPI, SN, FW, NY, FX, TP)

Leon Gray, T (First Team, UPI, SN, FW)

Carl Mauck, C (Second Team, UPI)

Vernon Perry, S (All-Rookie)

Mike Reinfeldt, S (First Team, UPI, SN, FW, NY, FX, TP)

1980 Gregg Bingham, ILB (First Team, FX)

Robert Brazile, OLB (First Team, UPI, FW, NY, FX, TP, PB)

Earl Campbell, RB (First Team, UPI, FW, NY, FX, TP, PB)

Leon Gray, T (First Team, UPI, FW, TP)

Carl Mauck, C (First Team, FX, Honorable Mention, UPI)

Vernon Perry, S (Second Team, UPI)

Mike Reinfeldt, S (Second Team, UPI)

Carl Roaches, KR (All-Rookie)

Greg Stemrick, CB (Second Team, UPI)

1981 Robert Brazile, OLB (First Team, TP, Second Team, UPI)

Earl Campbell, RB (First Team, FX, NY, Second Team, UPI) Leon Gray, T (Second Team, UPI)

Vernon Perry, S (First Team, FX)

Carl Roaches, KR (First Team, FW, TP)

1982 Robert Brazile, OLB (First Team, UPI) Steve Brown, CB (All-Rookie)

Bruce Matthews, T (All-Rookie)

Harvey Salem, T (All-Rookie)

Tim Smith, WR (First Team, FW)

Brian Sochia, DT (All-Rookie) 1984 Warren Moon (All-Rookie)

Mike Munchak, G (First Team, FW, Second Team, UPI)

Dean Steinkuhler, T (All-Rookie)

1985 Ray Childress, DE (All-Rookie, WA)

Mike Munchak, G (First Team, FN, Second Team, FN, UPI)

Ray Childress, DE (First Team, FN) Ernest Givins, WR (All-Rookie, FW, WA)

Keith Bostic, S (First Team, UPI, FW)

Mike Munchak, G (First Team, UPI, FW, FN)

ALL-TIME ALL-PRO SELECTIONS

Mike Rozier, RB (Second Team, UPI) 1988 Ray Childress, DE (First Team, UPI, FW) Drew Hill, WR (Second Team, UPI) Bruce Matthews, G (First Team, UPI, FW, FN) Warren Moon, QB (Second Team, UPI)

Mike Munchak, G (First Team, FW, Second Team, UPI)

Eugene Seale, ST (First Team, FW) 1989 Ray Childress, DE (Second Team, UPI) John Grimsley, ILB (Second Team, UPI)

Bruce Matthews, G (First Team, UPI, FW, FN)

Bubba McDowell, CB (All-Rookie, FW, WA)

Greg Montgomery, P (First Team, UPI, FW)

Warren Moon, QB (First Team, UPI, FN)

Mike Munchak, G (First Team, UPI, FW)

Tony Zendejas, K (Second Team, UPI)

1990 Ray Childress, DT (First Team, FN, Second Team, UPI) Ernest Givins, WR (First Team, UPI)

Drew Hill, WR (First Team, FN, Second Team, UPI)

Bruce Matthews, G (First Team, UPI, FW, FN)

Warren Moon, QB (First Team, UPI, FW, FN)

Mike Munchak, G (First Team, FN, Second Team, UPI)

1991 Ray Childress, DT (First Team, UPI, FW)

Cris Dishman, CB (First Team, UPI, FW, FN)

John Flannery, G/C (All-Rookie, FW, WA)

William Fuller, DE (First Team, UPI, FW, FN)

Haywood Jeffires, WR (First Team, UPI, FW, FN)

Bruce Matthews, C (First Team, FW)

Mike Munchak, G (First Team, UPI, FW, FN)

Al Smith, (First Team, UPI, FW, FN)

1992 Ray Childress, DT (First Team, FW)

Haywood Jeffires, WR (First Team, UPI, FW, FN)

Bruce Matthews, C (First Team, UPI, FW, FN)

Greg Montgomery, P (First Team, UPI)

Mike Munchak, G (First Team, UPI, FW, FN)

Eddie Robinson, LB (All-Rookie, FW, WA)

Al Smith, MLB (First Team, FW, FN)

1993 Ray Childress, DT (First Team, UPI, FW, FN)

Brad Hopkins, T (All-Rookie, FW, WA)

Bruce Matthews, C (First Team, UPI, FW, FN)

Greg Montgomery, P (First Team, UPI, FW, FN)

Mike Munchak, G (First Team, UPI, FW, FN)

1995 Blaine Bishop, S (First Team, UPI, FW, FN)

Darryll Lewis, CB (First Team, FN, Second Team, UPI)

Bruce Matthews, G (First Team, UPI, FW, FN) Marcus Robertson, S (First Team, UPI, FW)

Chris Sanders, WR (All-Rookie, FW, WA)

Gary Walker, DT (All-Rookie, FW, WA)

1996 Blaine Bishop, S (Second Team, UPI)

Al Del Greco, K (Second Team, UPI)

Eddie George, RB (Second Team, UPI, All-Rookie, FW, WA)

Bruce Matthews, G (First Team, UPI, FW, FN)

John Henry Mills, ST (First Team, FW) Mark Stepnoski, C (Second Team, UPI)

1997 Kenny Holmes, DE (All-Rookie, FW, WA)

Bruce Matthews, G (First Team, FW, FN)

1998 Craig Hentrich, P (First Team, FW, FN)

Kevin Long, C (All-Rookie, FW, WA)

Bruce Matthews, G (First Team, FW, FN)

1999 Eddie George, RB (First Team, FW)

Jevon Kearse, DE (First Team, FW, FN, All-Rookie, FW, WA)

Bruce Matthews, G (First Team, FW, FN)

John Thornton, DT (All-Rookie, FW, WA)

2000 Blaine Bishop, S (First Team, FN)

Eddie George, RB (First Team, FN, FW)

Brad Hopkins, T (First Team, FW)

Derrick Mason, KR (First Team, FN, FW), PR (First Team, FW)

Bruce Matthews, G (First Team, FN, FW)

Samari Rolle, CB (First Team, FW, FN)

2002 Jeff Fisher (Coach of the Year, FD)

Steve McNair, QB (First Team, SI) (3rd in MVP voting, AP)

Carlos Hall, DE (All-Rookie, FW, WA)

Keith Bulluck, LB (First Team, FW, FD) (Second Team All-Pro, AP)

Lance Schulters, S (First Team, FW)

Kevin Carter, DE (Second Team, FD)

2003 Keith Bulluck, LB (First Team, FW)

Craig Hentrich, P (First Team, FW) 2004 Jacob Bell, G (All-Rookie, FW, WA)

2005 Pacman Jones, CB/PR/KR (All-Rookie, CP, FW, WA)

2006 Vince Young, QB (All-Rookie, PF, WA)

2007 Kevin Mawae, C (First Team, PK)

2008 Cortland Finnegan, CB (First Team, WA)

Chris Johnson, RB (First Team, WA, All-Rookie, FW, WA, SN)

Kevin Mawae, C (First Team, WA)

2009 Chris Johnson, RB (First Team, WA)

2010 Marc Mariani, PR/KR (All-Rookie, FW, WA, SN)

2013 Jurrell Casev. DT (First Team. WA)

2016 DeMarco Murray, RB (First Team, WA)

2017 Kevin Byard, S (First Team, WA)

Brett Kern, P (First Team, WA)

2018 Derrick Henry, RB (First Team, WA) Brett Kern, P (First Team, WA)

Taylor Lewan, T (First Team, WA)

2019 Derrick Henry, RB (First Team, WA)

Brett Kern, P (First Team, WA) 2020 Derrick Henry, RB (First Team, WA)



Punter Brett Kern was named first team Associated Press All-Pro and was selected to his third consecutive Pro Bowl in 2019.

ALL-TIME HONORS

(Number of individual Pro Bowls selected in			Miller Farr, CB (3)		William Fuller, DE (1)
parenthesis)			Glen Ray Hines, T (2)		Haywood Jeffires, WR (1)
AEI AI	LOTADO		Ken Houston, S (2) Jerry LeVias, WR (1)		Bruce Matthews, C (4) Warren Moon, QB (4)
1961	L-STARS		Zeke Moore, CB (1)		Mike Munchak, G (7)
1901	Tony Banfield, CB (1) George Blanda, QB (1)		Alvin Reed, TE (2)		Al Smith, MLB (1)
	Billy Cannon, HB (1)		George Webster, LB (3)	1992	Ray Childress, DT (4)
	Don Floyd, DE (1)				Curtis Duncan, WR (1)
	Charlie Hennigan, E (1)		RO BOWL		Ernest Givins, WR (2)
	Ed Husmann, DT (1)	1970	Ken Houston, S (3)		Haywood Jeffires, WR (2) Bruce Matthews, C (5)
	Al Jamison, T (1) Mark Johnston, S (1)	1971	Zeke Moore, CB (2) Elvin Bethea, DE (2)		Warren Moon, QB (5)
	Bob McLeod, E (1)	1371	Ken Houston, S (4)		Mike Munchak, G (8)
	Dennit Morris, LB (1)	1972	Elvin Bethea, DE (3)		Al Smith, MLB (2)
	Bob Schmidt, C (1)		Ken Houston, S (5)	4000	Lorenzo White, RB (1)
	Charley Tolar, FB (1)	1973	Elvin Bethea, DE (4)	1993	Ray Childress, DT (5)
1962	Tony Banfield, CB (2)	1974	Elvin Bethea, DE (5)		Haywood Jeffires, WR (3) Sean Jones, DE (1)
	George Blanda, QB (2) Willard Dewveall, E (1)	1975	Elvin Bethea, DE (6) Ken Burrough, WR (1)		Bruce Matthews, C (6)
	Don Floyd, DE (2)		Curley Culp, DT (1)		Greg Montgomery, P (1)
	Fred Glick, S (1)		Billy Johnson, KR (1)		Warren Moon, QB (6)
	Charlie Hennigan, E (2)		Dan Pastorini, QB (1)		Mike Munchak, G (9)
	Ed Husmann, DT (2)	1976	Robert Brazile, OLB (1)	1994	Webster Slaughter, WR (2,1) Bruce Matthews, C (7)
	Al Jamison, T (2)	4077	Curley Culp, DT (2)	1995	Blaine Bishop, S (1)
	Rich Michael, T (1) Jim Norton, S (1)	1977	Robert Brazile, OLB (2) Ken Burrough, WR (2)	1000	Darryll Lewis, CB (1)
	Bob Schmidt, C (2)		Curley Culp, DT (3)		Bruce Matthews, C (8)
	Bob Talamini, G (1)		Billy Johnson, KR (2)		Mark Stepnoski, C (4, 1)
	Charley Tolar, FB (2)	1978	Elvin Bethea, DE (7)	1996	Blaine Bishop, S (2)
1963	Tony Banfield, CB (3)		Robert Brazile, OLB (3)		Bruce Matthews, G (9) John Henry Mills, ST (1)
	George Blanda, QB (3)		Earl Campbell, RB (1)		Mark Stepnoski, C (5, 2)
	Fred Glick, S (2) Charlie Hennigan, E (3)	1979	Curley Culp, DT (4) Elvin Bethea, DE (8)	1997	Blaine Bishop, S (3)
	Ed Husmann, DT (3)	1070	Robert Brazile, OLB (4)		Eddie George, RB (1)
	Rich Michael, T (2)		Earl Campbell, RB (2)		Bruce Matthews, G (10)
	Jim Norton, S (2)		Toni Fritsch, K (1)	1998	Eddie George, RB (2)
	Bob Schmidt, C (3)		Leon Gray, T (1)		Craig Hentrich, P (1) Bruce Matthews, G (11)
1964	Bob Talamini, G (2) Sid Blanks, RB (1)	1980	Mike Reinfeldt, S (1) Robert Brazile, OLB (5)		Frank Wycheck, TE (1)
1304	Don Floyd, DE (3)	1300	Dave Casper, TE (1)	1999	Eddie George, RB (3)
	Fred Glick, S (3)		Earl Campbell. RB (3)		Jevon Kearse, DE (1)
	Charlie Hennigan, E (4)		Greg Stemrick, CB (1)		Frank Wycheck, TE (2)
	Pete Jaquess, CB (1)	1981	Robert Brazile, OLB (6)	2000	Bruce Matthews, G (12) Blaine Bishop, S (4)
4005	Bob Talamini, G (3)		Earl Campbell, RB (4)	2000	Eddie George, RB (4)
1965	Ode Burrell, RB (2) Willie Frazier, TE (1)		Leon Gray, T (2) Carl Roaches, KR (1)		Brad Hopkins, T (1)
	Charlie Hennigan, E (5)	1982	Robert Brazile, OLB (7)		Jevon Kearse, DE (2)
	Bob Talamini, G (4)	1983	Earl Campbell, RB (5)		Derrick Mason, KR (1)
1966	Charles Frazier, E (1)	1984	Mike Munchak, G (1)		Bruce Matthews, G (13)
	W.K. Hicks, CB (1)	1985	Mike Munchak, G (2)		Steve McNair, QB (1) Samari Rolle, CB (1)
1067	Bob Talamini, G (5) Woody Campbell, RB (1)	1987	Keith Bostic, S (1)		Frank Wycheck, TE (3)
1967	Miller Farr, CB (1)		Mike Munchak, G (3) Mike Rozier, RB (1)	2001	Bruce Matthews, G (14)
	Hoyle Granger, RB (1)	1988	Keith Bostic, S (2)		Jevon Kearse, DE (3)
	Pat Holmes, DE (1)		Ray Childress, DE (1)	2002	Kevin Carter, DE (2, 1)
	Jim Norton, S (3)		John Grimsley, ILB (1)	2003	Steve McNair, QB (2)
	Walter Suggs, T (1)		Drew Hill, WR (1)		Keith Bulluck, LB (1) Brad Hopkins, OT (2)
	Bob Talamini, G (6)		Bruce Matthews, G (1) Warren Moon, QB (1)		Craig Hentrich, P (2)
1968	George Webster, LB (1) Sonny Bishop, G (1)		Mike Munchak, G (4)		Derrick Mason, WR (2)
1300	Garland Boyette, MLB (1)		Mike Rozier, RB (2)	2005	Steve McNair, QB (3)
	Miller Farr, CB (2)	1989	Bruce Matthews, G (2)		Kyle Vanden Bosch, DE (1)
	Hoyle Granger, RB (2)		Warren Moon, QB (2)	2006	Vince Young, QB (1)
	Glen Ray Hines, T (1)	4000	Mike Munchak, G (5)	2007	Rob Bironas, K (1) Albert Haynesworth, DT (1)
	Pat Holmes, DE (2)	1990	Ray Childress, DT (2)		Kyle Vanden Bosch, DE (2)
	Bobby Maples, C (1) Alvin Reed, TE (1)		Ernest Givins, WR (1) Drew Hill, WR (2)	2008	Cortland Finnegan, CB (1)
	Walter Suggs, T (2)		Bruce Matthews, G (3)		Albert Haynesworth, DT (2)
	George Webster, LB (2)		Warren Moon, QB (3)		Kevin Mawae, C (7, 1)
1969	Jim Beirne, WR (1)		Mike Munchak, G (6)		Chris Hope, S (1)
	Elvin Bethea, DE (1)	1991	Ray Childress, DT (3)		Chris Johnson, RB (1) Michael Roos, OT (1)
	Garland Boyette, MLB (2)		Cris Dishman, CB (1)		WIIGHAGI NOUS, OT (1)

ALL-TIME HONORS

2009	Kerry Collins, QB (2, 1) Michael Griffin, S (1)	2009 Chris Johnson, RB (A 2020 Derrick Henry, RB (AF	
2009	Chris Johnson, RB (2) Kevin Mawae, C (8, 2) Kyle Vanden Bosch, DE (3) Vince Young, QB (2)	NFL DEFENSIVE PLAYE 1975 Curley Culp, DT (NEA 1979 Jesse Baker, DT (FW)	۸)
2010	Jason Babin, DE (1) Michael Griffin, S (2) Chris Johnson, RB (3)	NFL ROOKIE OF YEAR 1978 Earl Campbell, RB (Al	,
2013 2015	Marc Mariani, KR/PR (1) Alterraun Verner, CB (1) Jurrell Casey, DT (1) Delanie Walker, TE (1)	1979 Jesse Baker, DT (FW) 1996 Eddie George, RB (SI 2006 Vince Young, QB (SI,) N, F\
2016	DT Jurrell Casey (2) T Taylor Lewan (1) RB DeMarco Murray (3, 1) OLB Brian Orakpo (4, 1) TE Delanie Walker (2)	NFL OFFENSIVE ROOK 1978 Earl Campbell, RB (FV 1996 Eddie George, RB (AF 2006 Vince Young, QB (AP,	W) P, FV
2017	S Kevin Byard (1) DT Jurrell Casey (3) P Brett Kern (1) T Taylor Lewan (2) ST Brynden Trawick (1)	NFL DEFENSIVE ROOK 1975 Robert Brazile, LB (AF 1979 Jesse Baker, DT (FW) 1999 Jevon Kearse, DE (AP,	IE (P)
2018	TE Delanie Walker (3) DT Jurrell Casey (4) P Brett Kern (2) T Taylor Lewan (3)	AFC PLAYER OF YEAR 1978 Earl Campbell, RB (SI 2000 Eddie George, RB (FI	
2019	DT Jurrell Casey (5) RB Derrick Henry (1) P Brett Kern (3) QB Ryan Tannehill (1)	AFC OFFENSIVE PLAYE 1978 Earl Campbell, RB (U	E R (IPI, K
2020	WR A.J. Brown (1) RB Derrick Henry (2)	1990 Warren Moon, QB (UF AFC DEFENSIVE PLAYE	,
ASSC 1979	OCIATED PRESS NFL MVP Earl Campbell, RB	1975 Robert Brazile, LB (SI 1979 Jesse Baker, DT (FW)	

1979 Earl Campbell, RB 2003 Steve McNair, QB

ASSOCIATED PRESS COMEBACK PLAYER OF THE YEAR

2019 Ryan Tannehill, QB

BERT BELL TROPHY

(NFL Most Valuable Player presented by Philadelphia Maxwell Club)

1979 Earl Campbell, RB

BERT BELL ROOKIE OF YEAR

(NFL Rookie Most Valuable Player presented by Philadelphia Maxwell Club)

1996 Eddie George, RB

AFL PLAYER OF YEAR

1961 George Blanda, QB (UPI, SN) 1967 George Blanda, QB (SN)

AFL DEFENSIVE ROOKIE OF YEAR

George Webster, LB (SN) 1967

NFL PLAYER OF THE YEAR

Earl Campbell, RB (NEA, WA, FD, NY) 1978 1979 Earl Campbell, RB (NEA,WA) Earl Campbell, RB (NEA, NY, CP) 1980 Steve McNair, QB (DZ) 2003

NFL OFFENSIVE PLAYER OF YEAR

1978 Earl Campbell, RB (AP) 1979 Earl Campbell, RB (AP, FW) 1980 Earl Campbell, RB (AP) 1990 Warren Moon, QB (AP)

OF YEAR

W, SI)

OF YEAR

W, FD, CP) , WA)

OF YEAR

FW, CP, FD)

(YV

OF YEAR

KC)

OF YEAR

Mike Reinfeldt, S (KC)

Bob Hamm

DIET PEPSI ROOKIE OF YEAR

2006 Vince Young, QB

1984

ED BLOCK COURAGE AWARD

(nominee from each NFL team for courage in battling injuries)

Pat Howell 1985 1986 Dean Steinkuhler 1987 Kent Hill Alonzo Highsmith 1988 Doug Smith 1989 1990 Mike Munchak 1991 **Bubba McDowell** 1992 Warren Moon 1993 Curtis Duncan 1994 Marcus Robertson 1995 **Barron Wortham** Blaine Bishop 1996 Bruce Matthews 1997 1998 Steve Jackson Steve McNair 1999 2000 Kenny Holmes

Kevin Dyson 2001 2002 Eddie George 2003 **Kevin Carter** 2004 Keith Bulluck 2005 Tank Williams 2006 **Brandon Jones** 2007

David Thornton Chris Hope 2008 2009 Kevin Mawae

Will Witherspoon 2010 2011 Derrick Morgan

2012 Kenny Britt 2013 David Stewart 2014 Michael Griffin 2015 Craig Stevens 2016 Jason McCourty 2017 Karl Klug 2018 Jack Conklin 2019 Jonnu Smith 2020 Jeffery Simmons

TITANS MAN OF THE YEAR

(nominee from each NFL team for Walter Payton NFL Man of the Year) 1996 Marcus Robertson

1997 Al Del Greco 1998 Al Del Greco 1999 **Chris Sanders** 2000 Kenny Holmes 2001 Jason Fisk 2002 Kevin Carter 2003 Kevin Carter 2004 Kevin Carter 2005 Steve McNair Keith Bulluck 2006 2007 Keith Bulluck 2008 David Thornton 2009 Kyle Vanden Bosch 2010 Cortland Finnegan 2011 Cortland Finnegan 2012 Jared Cook 2013 Delanie Walker 2014 Jason McCourty 2015 Delanie Walker 2016 Jurrell Casey Wesley Woodyard 2017 2018 Jurrell Casev 2019 Ben Jones 2020 Kevin Byard

NFL PLAYER OF WEEK

1984 Larry Moriarty, RB, Week 11 (AFC Offensive)

1985 Steve Brown, CB, Week 1 (AFC Defensive) Bo Eason, S, Week 12 (AFC Defensive)

1987 Eugene Seale, LB, Week 4 (AFC Defensive)

1988 Ray Childress, DT, Week 1 (AFC Defensive) Allen Pinkett, RB, Week 4

(AFC Offensive) Drew Hill, WR, Week 9 (AFC Offensive)

1989 Warren Moon, QB, Week 6 (AFC Offensive)

1990 Warren Moon, QB, Week 6 (AFC Offensive)

Johnny Meads, LB, Week 7

(AFC Defensive) Warren Moon, QB, Week 11 (AFC Offensive)

Lorenzo White, RB, Week 12 (AFC Offensive)

Warren Moon, QB, Week 15

(AFC Offensive) Cody Carlson, QB, Week 17

(AFC Offensive) 1991 Lamar Lathon, LB, Week 2

(AFC Defensive)

Ernest Givins, WR, Week 6

(AFC Ofensive)

ALL-TIME HONORS

		_		_	
	Haywood Jeffires, WR, Week 7		(AFC Defensive)	2040	(AFC Defensive)
	(AFC Offensive)		Samari Rolle, CB, Week 9	2010	Chris Johnson, RB, Week 5
	Warren Moon, QB, Week 12 (AFC Offensive)		(AFC Defensive) Al Del Greco, K, Week 14		(AFC Offensive) Marc Mariani, KR/PR, Week 11
	Ray Childress, DT, Week 15		(AFC Special Teams)		(AFC Special Teams)
	(AFC Defensive)		Eddie Robinson, LB, Week 14	2011	Marc Mariani, KR/PR, Week 10
	William Fuller, DE, Week 16		(AFC Defensive)		(AFC Special Teams)
	(AFC Defensive)		Eddie George, RB, Week 16		Chris Johnson, RB, Week 12
1992	Cody Carlson, QB, Week 13		(AFC Offensive)		(AFC Offensive)
	(AFC Offensive)	2001	Joe Nedney, K, Week 5		Colin McCarthy, LB, Week 13
	Lorenzo White, RB, Week 16		(AFC Special Teams)	0040	(AFC Defensive)
	(AFC Offensive)		Joe Nedney, K, Week 6	2012	Darius Reynaud, KR/PR, Week 3 (AFC Special Teams)
	Ray Childress, DT, Week 17 (AFC Defensive)		(AFC Special Teams) Steve McNair, QB, Week 8		Chris Johnson, RB, Week 7
1993	Marcus Robertson, S, Week 2		(AFC Offensive)		(AFC Offensive)
	(AFC Defensive)		Derrick Mason, WR, Week 10		Darius Reynaud, KR/PR, Week 17
	Greg Montgomery, P, Week 7		(AFC Special Teams)		(AFC Special Teams)
	(AFC Special Teams)		Steve McNair, QB, Week 12	2013	Alterraun Verner, CB, Week 4
	Warren Moon, QB, Week 8		(AFC Offensive)		(AFC Defensive)
	(AFC Offensive) Gary Brown, RB, Week 11	2002	Carlos Hall, DE, Week 1 (AFC Defensive)	2014	Jurrell Casey, DT, Week 6
	(AFC Offensive)		Steve McNair, QB, Week 9	2015	(AFC Defensive) Marcus Mariota, QB, Week 1, 9
	Marcus Robertson, S, Week 12		(AFC Offensive)	2010	(AFC Offensive)
	(AFC Defensive)		Frank Wycheck, TE, Divisional	2016	Marcus Mariota, QB, Week 10
	William Fuller, DE, Week 13		(NFL Offensive)		(AFC Offensive)
	(AFC Defensive)	2003	Craig Hentrich, P, Week 1		Ryan Succop, K, Week 15
	Steve Jackson, CB, Week 14		(AFC Special Teams)		(AFC Special Teams)
	(AFC Defensive)		Rocky Boiman, LB, Week 4	2017	Ryan Succop, K, Week 6
	Gary Brown, RB, Week 16 (AFC Offensive)		(AFC Defensive) Jevon Kearse, DE, Week 7		(AFC Special Teams) Kevin Byard, S, Week 7, 17
	Blaine Bishop, S, Week 17		(AFC Defensive)		(AFC Defensive)
	(AFC Defensive)		Justin McCareins, WR, Week 12	2018	Dane Cruikshank, S, Week 2
	Ray Childress, DT, Week 18		(AFC Special Teams)		(AFC Special Teams)
	(AFC Defensive)		Craig Hentrich, P, Week 16		Marcus Mariota, QB, Week 4
1995	Chris Chandler, QB, Week 4		(AFC Special Teams)		(AFC Offensive)
	(AFC Offensive)		Gary Anderson, K, Week 17		Wesley Woodyard, LB, Week 10
	John Henry Mills, LB, Week 4 (AFC Special Teams)		(AFC Special Teams)		(AFC Defensive)
	Cris Dishman, CB, Week 9		Gary Anderson, K, Wild Card (AFC Special Teams)		Derrick Henry, RB, Week 14 (AFC Offensive)
	(AFC Defensive)	2004	Chris Brown, RB, Week 5	2019	Cameron Wake, OLB, Week 1
1996	Eddie George, RB, Week 2		(AFC Offensive)		(AFC Defensive)
	(AFC Offensive)	2005	Pacman Jones, CB, Week 14		Ryan Tannehill, QB, Week 14
	Mel Gray, KR, Week 6		(AFC Special Teams)		(AFC Offensive)
4007	(AFC Defensive)	2006	Vince Young, QB, Week 16		Derrick Henry, RB, Week 17
1997	Eddie George, RB, Week 1 (AFC Offensive)		(AFC Offensive) Casey Cramer, TE, Week 6	2020	(AFC Offensive) Stephen Gostkowski, K, Week 3
	M. Robertson, FS, Week 14		(AFC Special Teams)	2020	(AFC Special Teams)
	(AFC Defensive)		Rob Bironas, K, Week 13		Derrick Henry, RB, Week 6, 17
1998	Blaine Bishop, SS, Week 6		(AFC Special Teams)		(AFC Offensive)
	(AFC Defensive)	2007	Chris Brown, RB, Week 1		Jeffery Simmons, DT, Week 9
	Mike Archie, RB, Week 7		(AFC Offensive)		(AFC Defensive)
	(AFC Special Teams)		Keith Bulluck, LB, Week 3		
	Eddie George, RB, Week 10 (AFC Offensive)		(AFC Defensive) Kyle Vanden Bosch, DE, Week 16		OM ALL-HEART
	Craig Hentrich, P, Week 10		(AFC Defensive)		R OF WEEK
	(AFC Special Teams)		Rob Bironas, K, Week 7	2000	Eddie George, RB, Week 6
1999	Al Del Greco, K, Divisional		(AFC Special Teams)		Bruce Matthews, G, Week 7
	(AFC Special Teams)		Rob Bironas, K, Week 17	NEL D	LAVED OF MONTH
	Steve McNair, QB, Week 8, 16,		(AFC Special Teams)		LAYER OF MONTH
	AFC Champ.	2008	Cortland Finnegan, Week 1	1988	Drew Hill, WR, September (AFC Offensive)
	(AFC Offensive) Derrick Mason, WR/KR,		(AFC Defensive) Keith Bulluck, LB, Week 2	1990	Warren Moon, QB, November
	Week 12, AFC Champ.		(AFC Special Teams)		(AFC Offensive)
	(AFC Special Teams)		Craig Hentrich, P, Week 10	1991	Cris Dishman, CB, October
	Eddie Robinson, LB, Week 14		(AFC Special Teams)		(AFC Defensive)
	(AFC Defensive)		Chris Hope, S, Week 8	1992	Lorenzo White, RB, December
	Kevin Dyson, Frank Wycheck,		(AFC Defensive)	1002	(AFC Offensive)
	Wild Card	2009	Chris Johnson, RB, Week 8	1993	Gary Brown, RB, November (AFC Offensive)
2000	(AFC Special Teams)		(AFC Offensive)		Al Del Greco, K, November
2000	Derrick Mason, KR/PR, Week 4 (AFC Special Teams)		Vince Young, QB, Week 12 (AFC Offensive)		(AFC Special Teams)
	Randall Godfrey, LB, Week 8, 17		Keith Bulluck, LB, Week 14		Cris Dishman, CB, December
		I	, , ,	l	

ALL-TIME HONORS

			ALL TIME HONOKS	
	(AFC Defensive)	NFL	ROOKIE OF MONTH	PI
1996	Al Del Greco, K, October	1996	Eddie George, RB, Sept.	19
	(AFC Special Teams)	1999	Jevon Kearse, DE, Sept., Nov., Dec.	20
1998	Craig Hentrich, P, November	2008	Chris Johnson, RB, Sept.	
	(AFC Special Teams)	2015	Marcus Mariota, QB, Sept.	l N
1999	Jevon Kearse, DE, December	2019	A.J. Brown, WR, Dec.	'*'
	(AFC Defensive)			
2000	Derrick Mason, KR/PR, October	DED	SI NFL ROOKIE OF THE WEEK	
	(AFC Special Teams)	2006	Vince Young, QB, Week 12	A
2002	Steve McNair, QB, December	2000	Vince Young, QB, Week 12 Vince Young, QB, Week 13	~'
	(AFC Offensive)		Vince Young, QB, Week 14	
2003	Steve McNair, QB, October		Vince Young, QB, Week 16	
2007	(AFC Offensive)	2008	Chris Johnson, RB, Week 7	
2007	Rob Bironas, K, October (AFC Special Teams)		Chris Johnson, RB, Week 9	
2008	Albert Haynesworth, DT, September	2011	Colin McCarthy, LB, Week 13	
2000	(AFC Defensive)	2015	Marcus Mariota, QB, Week 1	N
2009	Chris Johnson, RB, November	2019	A.J. Brown, WR, Week 12	19
2000	(AFC Offensive)			19
2010	Michael Griffin, S, October	AFC	OFFENSIVE ROOKIE OF YEAR	
	(AFC Defensive)	1996	Eddie George, RB (PF, FD, CP)	
2012	Darius Reynaud, KR/PR, September	2006	Vince Young, QB (AP, PF, WA)	19
	(AFC Special Teams)		,	
2016	Marcus Mariota, QB, November	AFC	DEFENSIVE ROOKIE OF YEAR	19
	(AFC Offensive)	1999	Jevon Kearse, DE (AP, PFW, FN,	``
2017	Ryan Succop, K, September		CPFW)	
	(AFC Special Teams)		,	20
2018	Derrick Henry, RB, December	AFL	ALL-ROOKIE	
	(AFC Offensive)	1967	George Webster, LB	PI
2019	Ryan Tannehill, QB, December		,	A
0000	(AFC Offensive)	NFL	ALL-ROOKIE	A
2020	Stephen Gostkowski, K, September	1972	Guy Murdock, C	
	(AFC Special Teams)	1973	Gregg Bingham, LB	
	Derrick Henry, RB, October		John Matuszak, DT	
	(AFC Offensive)	1975	Robert Brazile, LB	NI
FEDE	Y AID DI AVED OF WEEK	1977	Rob Carpenter, RB	19
	X AIR PLAYER OF WEEK		Bill Currier, DB	20
2003 2004	Steve McNair, QB, Week 6 Billy Volek, QB, Week 14		George Reihner, G	20
2015	Marcus Mariota, QB, Week 9	1978	Earl Campbell, RB	
2015	Marcus Mariota, QB, Week 9 Marcus Mariota, QB, Week 10	1979	Jesse Baker, DT	TE
2019	Ryan Tannehill, QB, Week 14		Vernon Perry, S	20
2020	Ryan Tannehill, QB, Week 6	1980	Carl Roaches, KR	20
		1983	Steve Brown, CB	
FEDE	X GROUND PLAYER OF WEEK		Bruce Matthews, T	
2004	Chris Brown, RB, Week 5		Harvey Salem, T	
2007	Chris Brown, RB, Week 1	1984	Brian Sochia, DT Warren Moon, QB	20
2009	Chris Johnson, RB, Week 8	1304	Dean Steinkuhler, T	
	Chris Johnson, RB, Week 12	1985	Ray Childress, DT	
2012	Chris Johnson, RB, Week 7	1986	Ernest Givins, WR	
2013	Chris Johnson, RB, Week 9	1989	Bubba McDowell, S	
2016	DeMarco Murray, RB, Week 10	1991	John Flannery, C	20
2018	Derrick Henry, RB, Week 14	1992	Eddie Robinson, LB	
	Derrick Henry, RB, Week 15	1993	Brad Hopkins, T	
2019	Derrick Henry, RB, Week 10	1995	Chris Sanders, WR	
	Derrick Henry, RB, Week 12		Gary Walker, DT	20
	Derrick Henry, RB, Week 13	1996	Eddie George, RB	
	Derrick Henry, RB, Week 14	1997	Kenny Holmes, DE	1
	Derrick Henry, RB, Week 17	1998	Kevin Long, C	
2020	Dorrick Hoppy DR Wook 6	1		20

1999

2002

2004

2005

2006

2008

2010

2014

2016

2019

FEDEX GROUND PLAYER OF YEAR

Derrick Henry, RB, Week 6

Derrick Henry, RB, Week 11

Derrick Henry, RB, Week 12

Derrick Henry, RB, Week 14

Derrick Henry, RB, Week 15

2009 Chris Johnson, RB2019 Derrick Henry, RB2020 Derrick Henry, RB

2020

PRO BOWL PLAYER OF GAME

1976 Billy Johnson, PR

2017 Delanie Walker, TE (Offensive MVP)

NFL 75th ANNIVERSARY TEAM

Ken Houston, S Billy Johnson, PR

AFL ALL-TIME TEAM

George Blanda, K (First Team) Miller Farr, CB (Second Team) Charlie Hennigan, WR (Second Team) Bob Talamini, G (Second Team) George Webster, LB (First Team)

Robert Brazile, LB (Second Team)

NFL ALL-DECADE TEAM

Earl Campbell, RB (Second Team)
Ken Houston, S (First Team)
Billy Johnson, KR (Second Team)

1980s Billy Johnson, PR (First Team)
Mike Munchak, G (Second Team)

1990s Mel Gray, PR & KR (Second Team)
Bruce Matthews, G (First Team)
Mark Stepnoski, C (Second Team)

2000s Kevin Mawae, C (First Team)

PRO FOOTBALL HALL OF FAME ALL-TIME TEAM

Bruce Matthews, G George Blanda, K

NFL ALUMNI

1999 Jevon Kearse, DE (Pass Rusher of the Year) 2000 Bruce Matthews, G

(Offensive Lineman of the Year)

Vince Young, QB (offense)

TEAM CAPTAINS (SINCE 2007)

Kevin Mawae, C (offense) Keith Bulluck, LB (defense) Kyle Vanden Bosch, DE (defense) Craig Hentrich, P (special teams) 800 Vince Young, QB (offense) Kevin Mawae, C (offense) Keith Bulluck, LB (defense) Kyle Vanden Bosch, DE (defense) Craig Hentrich, P (special teams) 009 Kerry Collins, QB (offense) Kyle Vanden Bosch, DE (defense) Craig Hentrich, P (special teams) Donnie Nickey, S (special teams) Vince Young, QB (offense) 010 Ahmard Hall, FB (offense) Stephen Tulloch, LB (defense) Donnie Nickey, S (special teams) 2011 Matt Hasselbeck, QB (offense) Cortland Finnegan, CB (defense) Tim Shaw, LB (special teams) 2012

Steve Hutchinson, G (offense)
Jason McCourty, CB (defense)
Colin McCarthy, LB (defense)
Tim Shaw, LB (special teams)

2013 Jake Locker, QB (offense) Michael Roos, T (offense)

Nate Washington, WR (offense) Jason McCourty, CB (defense) Bernard Pollard, S (defense)

Jevon Kearse, DE

John Thornton, DT

Pacman Jones, CB/PR/KR

Carlos Hall. DE

Vince Young, QB

Taylor Lewan, T

Jack Conklin, T

A.J. Brown, WR

Chris Johnson, RB

Marc Mariani, PR/KR

Jacob Bell, G

ALL-TIME HONORS

	Patrick Bailey, LB (special teams)		Jurrell Casey, DT (defense)	2019	Ben Jones, C (offense)
2014	Jake Locker, QB (offense)		Brian Orakpo, OLB (defense)		Marcus Mariota, QB (offense)
	Nate Washington, WR (offense)		Daimion Stafford, S (special teams)		Kevin Byard, S (defense)
	Jurrell Casey, DT (defense)		Wesley Woodyard, LB (special teams)		Jurrell Casey, DT (defense)
	Wesley Woodyard, LB (defense)	2017	Marcus Mariota, QB (offense)		Wesley Woodyard, LB (special teams)
	George Wilson, S (special teams)		Delanie Walker, TE (offense)	2020	Derrick Henry, RB (offense)
2015	Taylor Lewan, T (offense)		Jurrell Casey, DT (defense)		Ryan Tannehill, QB (offense)
	Delanie Walker, TE (offense)		Brian Orakpo, OLB (defense)		Kevin Byard, S (defense)
	Jurrell Casey, DT (defense)		Tim Shaw, Alumni (special teams)		DaQuan Jones, NT (defense)
	Marcus Mariota, QB (offense)		Wesley Woodyard, LB (special teams)		Brett Kern, P (special teams)
	Dexter McCluster, RB (offense)	2018	Ben Jones, C (offense)		
	Jason McCourty, CB (defense)		Marcus Mariota, QB (offense)		
	Brian Orakpo, OLB (defense)		Delanie Walker, TE (offense)		
	Wesley Woodyard, LB (special teams)		Jurrell Casey, DT (defense)		
2016	Marcus Mariota, QB (offense)		Wesley Woodyard, LB (defense)		

TITANS/OILERS HALL OF FAME

Daren Bates, LB (special teams)

In recognition of the 40th season of the Houston Oilers/Tennessee Titans organization in 1999, the team's late owner K.S. "Bud" Adams, Jr. created an official team Hall of Fame, featuring players and staff from the past, while creating a special place for Titans stars of the future to be recognized. Through 2020, 14 individuals were named to the franchise's Hall of Fame. In 2021, the franchise announced plans to add former head coaches Bum Phillips and Jeff Fisher and former general manager Floyd Reese to the Hall of Fame.

NAME	POSITION	YEARS WITH FRANCHISE	INDUCTED
K.S. "Bud" Adams, Jr.	Team Owner/Founder	1959-2013	Sept. 7, 2008
Elvin Bethea	Defensive End	1968-83	Dec. 9, 1999
George Blanda	Quarterback/Kicker	1960-66	Dec. 9, 1999
Robert Brazile	Linebacker	1975-84	Oct. 14, 2018
Earl Campbell	Running Back	1978-84	Dec. 9, 1999
Jeff Fisher	Head Coach	1994-2010	To be inducted in 2021
Eddie George	Running Back	1996-2003	Oct. 27, 2008
Mike Holovak	General Manager	1981-99	Dec. 9, 1999
Ken Houston	Safety	1967-72	Dec. 9, 1999
Bruce Matthews	Offensive Lineman	1983-2002	Dec. 8, 2002
Steve McNair	Quarterback	1995-2005	Oct. 27, 2008
Warren Moon	Quarterback	1984-93	Oct. 1, 2006
Mike Munchak	Guard	1982-93	Dec. 9, 1999
Jim Norton	Safety/Punter	1960-68	Dec. 9, 1999
Floyd Reese	General Manager	1986-2006	To be inducted in 2021
O.A. "Bum" Phillips	Head Coach	1975-80	To be inducted in 2021
Frank Wycheck	Tight End	1995-2003	Oct. 27, 2008

Delanie Walker, TE (offense)



Eddie George, Steve McNair and Frank Wycheck were inducted into the team's Hall of Fame during the 2008 season.

FRANCHISE PRO FOOTBALL HALL OF FAMERS





GEORGE BLANDA

QUARTERBACK/KICKER • 6'2" • 215 lbs • COLLEGE: KENTUCKY NFL SEASONS: 26 • YEARS WITH OILERS: 7 (1960-66) HOMETOWN: YOUNGWOOD, PA. • BORN: SEPT. 27, 1927 GAMES PLAYED: 340 • HALL OF FAME INDUCTION: 1981



George Blanda, who came out of retirement with the emergence of the American Football League in 1960, was the offensive catalyst for the explosive Oiler squads of the early 1960s. He played quarterback and handled the placekicking chores in Columbia blue for seven of his NFL-record 26 seasons in the league. Blanda was the team's leading passer and scorer in each of those seven seasons and still owns franchise records for most extra points (299), most touchdown passes in a season (36) and most touchdown passes in a game (7). He is also third in points scored with 596. The 36 scoring tosses stood as an NFL record for an astounding 23 years. Blanda's NFL career records included most games

(340), most points (2,002) and most extra points (943). He also passed for 236 touchdowns. Blanda captained the Oilers to two consecutive AFL titles in 1960 and 1961, earning AFL Player of the Year honors in 1961. Blanda's career was divided into three distinct parts, 10 years with the Chicago Bears, seven seasons with the Houston Oilers and nine years with the Oakland Raiders. In 1970, he became the oldest quarterback to play in a title game. He was just a month shy of his 49th birthday when he retired before the 1976 season. Blanda passed away at age 83 on Sept. 27, 2010.





PASSING									RU	SHING		
Year	Team	GP	Att	Cmp	Yds	TD	Int	Rating	Att	Yds	Avg	TD
1949-58	Chicago	116	988	445	5,936	48	70	51.3	91	312	3.4	5
1960-66	Houston	98	2,784	1,347	19,149	165	189	73.8	41	28	-0.6	4
1967-75	Oakland	126	235	119	1,835	23	18	69.4	3	4	1.3	0
Totals		340	4,007	1,911	26,920	236	277	60.6	135	344	2.5	9
			K	ICKING								
Year	Team	GP	FG	FGA	Pct.	PATs	Pts					
1949-58	Chicago	116	82	201	40.8	247	541					
1960-66	Houston	98	91	187	48.6	301	598					
1967-75	Oakland	126	162	249	65.1	395	863					
Totals		340	335	637	52.6	943	2,002					

FRANCHISE PRO FOOTBALL HALL OF FAMERS






KEN HOUSTON

SAFETY • 6'3" • 197 lbs • COLLEGE: PRAIRIE VIEW A&M NFL SEASONS: 14 • YEARS WITH OILERS: 6 (1967-72) HOMETOWN: LUFKIN, TEXAS • BORN: NOV. 12, 1944 GAMES PLAYED: 196 • HALL OF FAME INDUCTION: 1986



Considered one of the best safeties in football history, Ken Houston picked off 49 passes (898 yards), recovered 21 fumbles and scored 12 touchdowns over his 14-season NFL career, earning Pro Bowl honors 12 consecutive times (1968-69 AFL, 1970-79 NFL). Houston returned an NFL-record nine interceptions for a touchdown in his six seasons as an Oiler. Four of those scores came in 1971, tying an NFL record. He returned two in one game against San Diego in the 1971 season finale, which also ties an NFL mark. His other three touchdowns came on a punt return, a fumble return and a blocked field goal return. Houston also holds the Oilers record for most career interception return yards with 650. With a long, fluid stride, Houston had excellent speed and quickness. His 6-3, 197-pound frame made him an ideal pass defender. Yet his lean, muscular body helped him to become a punishing tackler. Originally a ninth-round draft

choice out of Prairie View A&M, Houston earned a starter's role by the third game of his rookie season. Two weeks later in a game against the New York Jets, he scored two touchdowns, one on a 71-yard blocked field goal attempt, and the other on a 43-yard interception return. After excelling for six years with the Oilers, Ken was traded to the Washington for five veteran players in 1973. Washington once referred to Houston as "pro football's most underrated superstar," but his capabilities were widely recognized. He won all-league acclaim with the Oilers in 1969 and 1971, and then was either All-Pro or All-NFC with Washington every year from 1973 to 1979. He was selected for either the AFL All-Star game or the AFC-NFC Pro Bowl 12 straight seasons from 1968 through 1979. He played in 183 consecutive games before suffering a broken arm against the New York Giants Nov. 25, 1979.





	KEN HOUSTON'S CAREER STATISTICS										
Year	Team	G	Int	Yds	Avg	TD	FR	TD			
1967-72	Houston	84	25	650	26.0	9	11	1			
<u>1973-80</u>	Washington	112	24	248	10.3	0	10	0			
Totals		196	49	898	18.3	9	21	1			

Additional Career Statistics: Punt Returns: 51 returns for 333 yards, 1 TD; Kickoff Returns: 3 returns for 80 yards

FRANCHISE PRO FOOTBALL HALL OF FAMERS

34




EARL CAMPBELL


RUNNING BACK • 5'11" • 232 lbs • COLLEGE: TEXAS NFL SEASONS: 8 • YEARS WITH OILERS: 7 (1978-84) HOMETOWN: TYLER, TEXAS • BORN: MARCH 29, 1955 GAMES PLAYED: 115 • HALL OF FAME INDUCTION: 1991



Earl Campbell, a 5-11, 232-pound ball-carrying dynamo from the University of Texas, joined the Houston Oilers as the first player taken in the 1978 National Football League Draft. The first player to earn All-Southwest Conference honors four years, Campbell was a consensus All-America and the Heisman Trophy winner in 1977. Campbell took the NFL by storm from the outset. In 1978, he was named the NFL's Most Valuable Player, All-Pro, and Rookie of the Year. He won the league rushing championship with a club-record 1,450 yards and was named to the AFC Pro Bowl squad. It was more of the same the next two years with NFL rushing titles, MVP honors, and consensus All-Pro acclaim each season. He followed his rookie campaign with 1,697 yards in 1979, but his finest year came in 1980 when he rushed for 1,934 yards, which at the time was second only to 0. J. Simpson's 2,003 yards gained in 1973. That year, Campbell gained over 200 yards in four games. In 1981, he won his fourth straight AFC rushing title with 1.376 vards. A sensational runner. Campbell was picked for the Pro Bowl five of his first six NFL seasons (1978-81, 1983). In his eightyear career, which finished in New Orleans, Campbell rushed 2,187 times

for 9,407 yards, and 74 touchdowns, retiring as the NFL's seventh all-time leading rusher. He also gained 806 yards on 121 receptions to bring his career combined net yards total to 10,213. He set Oilers records for most career yards (8,574), most career attempts (1,979), most touchdown runs (73) and most consecutive games with a rushing touchdown (5). His most famous performance came in a Monday night game against Miami in his rookie season. That night, he rushed for 199 yards and four touchdowns to lead the Oilers to a spectacular 35-30 victory. In spite of the constant pounding he took from opposing defenders, Earl missed only six games out of 115 because of injuries. Midway into his seventh season, he was traded by the Oilers to the New Orleans Saints for a first-round draft pick. He played a season and a half with the Saints before retiring after the 1985 campaign. Campbell is one of just four people officially designated a Texas Legend by the Texas State Legislature. The others are Davy Crockett, Sam Houston and Stephen F. Austin. Campbell was the only designee of the 20th century.





	EARL CAMPBELL'S CAREER STATISTICS										
			R	USHING				RE	CEIVING		
Years	Team	G	Att	Yds	Avg	TD	Rec	Yds	Avg	Lg	TD
1978-84	Houston	91	1,979	8,574	4.3	73	115	718	6.2	66	0
1984-85	New Orleans	24	208	833	4.0	1	6	88	14.7	39	0
Totals		115	2,187	9,407	4.3	74	121	806	6.7	66	0

Additional Career Statistics: Passing: 1 for 3 for 57 yards, 1 TD, 1 Int

FRANCHISE PRO FOOTBALL HALL OF FAMERS

18




CHARLIE JOINER


WIDE RECEIVER • 5'11" • 188 lbs • COLLEGE: GRAMBLING NFL SEASONS: 18 • YEARS WITH OILERS: 4 (1969-72) HOMETOWN: MANY, LA. • BORN: OCT. 14, 1947 GAMES PLAYED: 239 • HALL OF FAME INDUCTION: 1996



Charlie Joiner played 18 seasons in the NFL, including his first four with the Houston Oilers. One of the league's most prolific receivers, he amassed 750 career receptions for 12,146 yards and 65 touchdowns, ranking as the league's leading receiver of all-time when he retired at the age of 39 in 1986. His 18 seasons played were longer than any other wide receiver in history at the time of his retirement. The Oilers originally targeted Joiner for the defensive backfield when they picked the 5-11, 180-pounder from Grambling in the fourth round of the 1969 AFL-NFL Draft. Joiner played briefly on defense and the kickoff return team but soon became established as a premier pass catcher. Joiner caught 82 of his 750 career passes as an Oiler, totaling 1,480 yards and 12 touchdowns. He paced the squad with 681 yards and seven touchdown grabs in 1971. In his fourth season in 1972, Houston sent him to the Cincinnati Bengals in a four-player swap. Four years later in 1976, he was traded to San Diego. With the Chargers, Joiner blossomed into super-stardom. He and quarterback Dan Fouts

formed a lethal pass-catch team that accounted for the preponderance of his 586 receptions as a Charger. During his 11 years in San Diego, Joiner caught 50 or more passes seven times and had 70 or more receptions three seasons. Injuries cut into his playing time at the beginning, but in a 193-game span over his final 13 seasons, Joiner missed only one game. He was an All-NFL pick in 1980 and a Pro Bowl choice three times. In the 1980 AFC title game, he led the Chargers with six receptions for 130 yards and two touchdowns. Blessed with excellent speed and tantalizing moves, Joiner averaged 16.2 yards per catch and accounted for 12,146 yards and 65 touchdowns. When he was inducted into the Pro Football Hall of Fame in 1996, Joiner ranked fifth in receptions and sixth in receiving yardage on the NFL's all-time list. Joiner was once described by San Francisco 49ers coaching great Bill Walsh as "the most intelligent, the smartest, the most calculating receiver the game has ever known."





CHARLIE JOINER'S CAREER STATISTICS

			R	ECEIVING		
Years	Team	G	Rec	Yds	Avg	TD
1969-72	Houston	48	106	1,919	18.1	14
1972-75	Cincinnati	39	82	1,463	17.8	6
1976-86	San Diego	152	562	8,764	15.6	45
Totals		239	750	12,146	16.2	65

Additional Career Statistics: Passing: 0-1; Rushing: 8 rushes for 22 yards; Kickoff Returns: 10 returns for 94 yards

FRANCHISE PRO FOOTBALL HALL OF FAMERS





MIKE MUNCHAK

GUARD • 6'3" • 281 lbs • COLLEGE: PENN STATE

NFL SEASONS: 12 • YEARS WITH OILERS: 12 (1982-93)

HOMETOWN: SCRANTON, PA. • BORN: MARCH 5, 1960

GAMES PLAYED: 159 • HALL OF FAME INDUCTION: 2001



Mike Munchak was the eighth player overall and the first offensive lineman chosen in the 1982 National Football League draft. Selected by the Oilers, the former Penn State standout was an immediate success with the Houston club, earning the starting left guard spot in his first training camp. The 6-3, 281-pound lineman wasted little time establishing himself as one of the premier guards in the NFL. In 1984, in just his third year in the league, he was named to the first of seven All-AFC teams. That same year he received the first of nine Pro Bowl invitations. Not coincidentally, the Oilers' on-the-field successes increased as Munchak's development and experience increased. From their dismal 1-8 record in the strike-shortened 1982 season, the Oilers improved nearly every year that Munchak played. Along the way, the team advanced to the playoffs seven consecutive years (1987-1993) and captured the 1991 and 1993 AFC Central Divisional crowns. Munchak was a devastating blocker and considered the key to an offensive line that kept the Oilers at or near the top of the NFL's offensive statistical categories. In 1988 he led the Oilers' offensive line that gave

up just 24 quarterback sacks which was third in the NFL. It was also the fewest sacks allowed by the team in 10 seasons. The following season the offensive line held opponents to no sacks in six games. In 1991, the Oilers offensive line finished second in the AFC and fourth in the NFL in the fewest quarterback sacks allowed. Behind the Munchak-led line, Houston led the NFL in total offense in 1990 and passing offense in 1990 and 1991. The Oilers finished second in points scored in 1990 and second in total offense in 1991. Equally effective as a run blocker, Munchak led the Oilers offensive charge in 1993 as the team finished fourth in the NFL in both average gain per rushing play (4.4) and average gain per offensive play (5.3). Although he suffered from chronic knee problems, Munchak played in 159 regular season games. His 12 seasons with the Oilers tied him for second longest in the franchise's history at the time of his retirement. He became the first player inducted into the Hall of Fame who played his entire career with the Oilers. Long-time teammate Bruce Matthews presented Munchak for induction.





MIKE MUNCHAK'S CAREER STATISTICS

Career Games Played/Started (Playoffs): 1982: 4/3, 1983: 16/16, 1984: 16/16, 1985: 16/16, 1986: 6/6, 1987: 12/12 (2/2), 1988: 16/16 (2/2), 1989: 16/16 (1/1), 1990: 16/16 (1/1), 1991: 13/13 (2/2), 1992: 15/14 (1/1), 1993: 13/12 (1/1) Totals: 159/156 (10/10)

Additional Statistics: 1 TD (1-yard fumble recovery vs. Cleveland, 9/14/86)

FRANCHISE PRO FOOTBALL HALL OF FAMERS





ELVIN BETHEA

DEFENSIVE END • 6'2" • 260 lbs • COLLEGE: NORTH CAROLINA A&T NFL SEASONS: 16 • YEARS WITH OILERS: 16 (1968-83) HOMETOWN: TRENTON, N.J. • BORN: MARCH 1, 1946 GAMES PLAYED: 210 • HALL OF FAME INDUCTION: 2003



Defensive end Elvin Bethea, an eight-time Pro Bowl selection during his outstanding career with the Houston Oilers, was named to the five-man class of the 2003 Pro Football Hall of Fame that included running back Marcus Allen, guard Joe DeLamielleure, wide receiver James Lofton, and coach Hank Stram. A third-round draft pick in 1968 (77th player overall) Bethea played in 210 games over 16 seasons, never missing a game until breaking his arm on Nov. 13, 1977. He was considered a "steal" in a draft class that produced three future Hall of Fame players in Larry Csonka, Art Shell, and Ron Yary. When he retired, he held three team records relating to career service: most seasons (16), most career regular season games played (210), and most consecutive regular season games played (135). Having led the team in sacks in six seasons, Bethea's unofficial 105-career sack total still ranks first in franchise history, including his team-best 17 sacks in 1973. He recorded four sacks and a fumble recovery in his best single game performance against San Diego in 1976. He played in eight playoff games and posted 691 career tackles. Bethea also played in eight

Pro Bowls (1970, 1972-1976, 1979, 1980) and earned All-Pro second-team honors in 1973, 1975, 1978, and 1979. More than just a pass rusher, Bethea was also effective against the run. Eventhough 1974 was the first year such statistics were compiled by the Oilers, his 691 career tackles, are still among the best in franchise history, even excluding the first six years of his career. "When people ask me who the best guy I ever played against was I always tell them Elvin Bethea and Lyle Alzado because both of them were complete ballplayers," said Art Shell, Hall of Fame member of the Oakland Raiders. "Elvin was one of the quickest guys I've ever been around. We always had to double-team him. There were times when I was supposed to block him when he would get by me so quick. And then Gene Upshaw was supposed to pick him up and he also got by him so quick that we would get back to the huddle and Upshaw would say, 'Did you see that?' and I'd say, 'Yeah, I saw that. He just beat the heck out of me too!' Elvin was just a great player."





		ELVIN BETHEA'S CAREER STATISTICS								
Years	Team	GP	Tackles	Sacks	FR	Int	Yds	TD		
1968-83	Houston	210	691	105.0	16	0	0	1		
Totals		210	691	105.0	16	0	0	1		

Additional Career Statistics: Safeties - 2, Fumble Return for TD - 1

FRANCHISE PRO FOOTBALL HALL OF FAMERS

İ



WARREN MOON

QUARTERBACK • 6'3" • 212 lbs • COLLEGE: WASHINGTON NFL SEASONS: 17 • YEARS WITH OILERS: 10 (1984-93) HOMETOWN: LOS ANGELES, CALIF. • BORN: NOVEMBER 18, 1956 GAMES PLAYED: 208 • HALL OF FAME INDUCTION: 2006



Warren Moon, the fourth leading passer in NFL history, was inducted into the 2006 class of the Pro Football Hall of Fame. Moon played 10 years (1984-93) with the Oilers/Titans organization and holds the franchise records for passing yards (33,685) and touchdowns (196), while leading the Oilers to seven consecutive playoff appearances from 1987-93. During a 17-year NFL career, Moon played for the Houston Oilers, Minnesota Vikings, Seattle Seahawks and Kansas City Chiefs and amassed 49,325 passing yards, 291 touchdowns and 102 wins. He earned nine Pro Bowl invitations (tied for the most by a quarterback with John Elway and Dan Marino), posted nine 3,000 yard seasons, 49 300-yard games and led his team to nine playoff appearances. His eight consecutive playoff berths matched a feat accomplished by Terry Bradshaw and Joe Montana. At the time of his retirement, he held the single-season passing yardage record for three different franchises: Oilers (4,367 in 1991), Vikings (4,364 in 1994) and Seahawks (3,678 in 1997). Moon tallied many accomplishments during his Oiler career. His finest season came in 1990, throwing for 4,689 yards (363 for 584) and 33 touchdowns in only 15 games. He earned AP

NFL Offensive Player of the Year for his efforts and his third of nine Pro Bowl invitations. Against Kansas City in 1990, Moon threw for 527 yards, which ranks as the second highest single-game total in NFL history (Norm Van Brocklin, 554 yards in 1951). In 1991, he surpassed the previous season's yardage total with 4,690 yards and became just the third player (Marino, Fouts) in NFL history to produce consecutive 4,000 yard passing seasons. Moon joined the Oilers and the NFL in 1984, after six seasons in the Canadian Football League, where he led his team to five Grey Cups (League Champions). In the CFL, Moon threw for 21,228 yards and 144 touchdowns. Moon was driven to play in the CFL after drawing little interest from the NFL as a starting quarterback following his senior season at the University of Washington. Moon became the first African-American quarterback to be inducted into the Pro Football Hall of Fame and his legacy as a minority quarterback cannot be underestimated. At the time of his arrival in the NFL only two black quarterbacks had been significant starters for their NFL teams (Shack Harris, Rams; Doug Williams, Tampa Bav).





	WARREN MOON'S CAREER STATISTICS												
PASSING RUSHING													
Year	Team	G	Att	Comp	Yds	TD	Int	Rating	Att	Yds	Avg	TD	
1978-83	Edmonton	96	2,382	1,369	21,228	144	77	93.8	330	1,700	5.2	16	
1984-1993	Houston	141	4,546	2,632	33,685	196	166	80.3	439	1,461	3.3	21	
1994-96	Minnesota	39	1,454	882	10,102	58	42	80.0	69	143	2.1	0	
1997-98	Seattle	25	786	458	5,310	36	24	80.2	33	50	1.5	1	
1999-00	Kansas City	3	37	16	228	1	1	59.8	2	2	1	0	
CFL Totals	,	96	2,382	1,369	21,228	144	77	93.8	330	1,700	5.2	16	
NFL Totals	1	208	6,823	3,988	49,325	291	233	80.9	543	1,736	3.2	22	
Career Total	als	304	9,205	4,157	70,553	435	310	87.4	873	3,436	4.2	38	
								'					

FRANCHISE PRO FOOTBALL HALL OF FAMERS

7/4]



BRUCE MATTHEWS

GUARD/TACKLE/CENTER • 6'5" • 305 lbs • COLLEGE: USC NFL SEASONS: 19 • YEARS WITH OILERS: 19 (1983-2001) HOMETOWN: ARCADIA, CALIF. • BORN: AUGUST 8, 1961 GAMES PLAYED: 296 • HALL OF FAME INDUCTION: 2007



Arguably one of the best offensive linemen to ever play the game, Bruce Matthews became the first Tennessee Titan to be inducted into the Pro Football Hall of Fame. At the time of his retirement, Matthews played in more NFL games (296) than any non-kicker in the league's history. Longevity and durability were his hallmarks, but that coupled with his unparalleled play, earning a league record 14 consecutive Pro Bowl (9 at guard and 6 at center) selections (tied with Merlin Olsen) and seven times named AP All-Pro, made him one of the all-time greats. He rose to the challenges presented to him in starting at every position on the offensive line during his NFL career (87 C, 99 LG, 67 RG, 22 RT, 17 LT). He becomes the first Hall of Fame offensive lineman to play significant time at all five offensive line positions. A constant for the Oilers/Titans franchise, Matthews started in a team record 229 consecutive games (streak started at Indianapolis, Nov. 29, 1987) and never missed a game because of injury. His 19 seasons also are a team record and he ranks second in NFL history for years with one team behind Jackie Slater, who spent 20 seasons with the Rams. Matthews and G Randall McDaniel (Vikings) were the only two NFL players to play in every game during the decade of the 90's. Matthews was a part of nearly one-half of the franchise's first 42-years of history and helped the team win 146 games, make the playoffs

nine times, earn the only three AFC Central titles in team history, earn an AFC Championship and the franchise's only Super Bowl appearance. He blocked for 15 quarterbacks and 27 running backs, including five different 1,000-yard rushers (Earl Campbell, Mike Rozier, Lorenzo White, Gary Brown and Eddie George). During his career, he played in offenses that produced nine 1,000-yard rushing seasons and eight 3,000-yard passers. Additionally, he played in 42 different stadiums during his NFL career. During his career, Matthews blocked on a line that helped produce 65 100-yard rushing performances and 48 300-yard passing performances. Originally drafted by the Houston Oilers in the first round (ninth overall) of the 1983 NFL Draft, Matthews earned All-America honors at the University of Southern California. Matthews and his brother, Clay, each played 19 NFL seasons and the duo set an NFL record for games played by a pair of brothers with 574 games. Clay Matthews played in 278 games during his NFL career. Matthews had his number 74 iersev retired by the team and was inducted into the organization's Hall of Fame during a December, 2002 ceremony. Matthews joined a 2007 Hall of Fame class that included Dallas Cowboys WR Michael Irvin, Buffalo Bills RB Thurman Thomas, Detroit Lions TE Charlie Sanders, Cleveland Browns G Gene Hickerson, and St. Louis CB Roger Wehrli.





BRUCE MATTHEWS' CAREER STATISTICS

Career Games Played/Started (Playoffs): 1983: 16/15, 1984: 16/16, 1985: 16/16, 1986: 16/16, 1987: 8/5 (2/2), 1988: 16/16 (2/2), 1989: 16/16 (1/1), 1990: 16/16 (1/1), 1991: 16/16 (2/2), 1992: 16/16 (1/1), 1993: 16/16 (1/1), 1994:16/16, 1995: 16/16, 1997: 16/16, 1998: 16/16, 1999: 16/16 (4/4), 2000: 16/16 (1/1), 2001: 16/16, **Totals: 296/292 (15/15)**

Career Starts Breakdown by Position: 1983, RG 15; 1984, C 9, RG 1, RT 6; 1985, RT 16; 1986, LT 16; 1987, RG 5; 1988, RG 16; 1989, RG 15, C 1; 1990, RG 15, C 1; 1991, C 16; 1992, C 16; 1993, C 16; 1994, C 15, LT 1; 1995, LG 16; 1996, LG 16; 1997, LG 16; 1998, LG 16; 1999, LG 12, C 4; 2000, LG 16; 2001, LG 7, C 9; Totals: 87 C, 99 LG, 67 RG, 22 RT, 17 LT

FRANCHISE PRO FOOTBALL HALL OF FAMERS

78



CURLEY CULP


DEFENSIVE TACKLE • 6'2" • 265 lbs • COLLEGE: ARIZONA STATE NFL SEASONS: 14 • YEARS WITH OILERS: 7 (1974-1980) HOMETOWN: YUMA, ARIZ. • BORN: MARCH 10, 1946 GAMES PLAYED: 179 • HALL OF FAME INDUCTION: 2013



Curley Culp was voted into the Pro Football Hall of Fame in 2013. A sixtime Pro Bowl selection, Culp played in 179 games during his NFL career with the Kansas City Chiefs (1968-1974), Houston Oilers (1974-1980) and Detroit Lions (1980-81). He was considered the prototypical nose tackle and helped pioneer the 3-4 defense. Hailing from Arizona State, where he was an All-American in both football and wrestling, Culp was selected in the second round of the 1968 NFL Draft by the Denver Broncos, who intended to use him as an offensive guard. However, his brief stint in Denver ended when he was traded to the Chiefs, who inserted him permanently on the defensive side. In 1969, the Chiefs won Super Bowl IV, and Culp was an instrumental member of one of the league's top defenses. He helped the Chiefs defeat the Oakland Raiders in the AFL Championship Game and the Minnesota Vikings in the Super Bowl. In 1974, during his seventh campaign in Kansas City, Culp was traded to the Oilers along with a first-round draft pick (used to select Robert Brazile) in exchange for John Matuszak. The move paid almost immediate dividends for the Oilers, who previously suffered through 1-13 records in both 1972 and 1973. In 1975, Culp's first full season in Houston, he helped the Oilers to a record of 10-4,

the first winning mark for the club in eight years. With Culp anchoring the defense, the Oilers finished with the AFC's top-ranked run defense (third in the NFL). Individually, Culp produced arguably the finest season of his career, recording 11.5 sacks and earning NFL Defensive Player honors by the Newspaper Enterprise Association. Culp continued as a leader of the Oilers defense that culminated in back-to-back appearances in the AFC championship games in 1978 and 1979. He was named to one AFL All-Star Game and five Pro Bowls during his career. Culp also was picked as a first-team All-Pro in 1975 and a second-team selection in 1971, 1977, 1978, and 1979. He was selected first- or second-team All-AFC five times. "Curley Culp was perhaps the strongest man I ever lined up against," said Raiders Hall of Fame center Jim Otto. Culp used his strong wrestling background to create havoc for opposing guards and centers. He was the 1968 NCAA heavyweight wrestling champion and was named to the U.S. Olympic wrestling team that year. Culp joined a 2013 Hall of Fame class that included offensive linemen Larry Allen and Jonathan Ogden, wide receiver Cris Carter, coach Bill Parcells, linebacker Dave Robinson and defensive lineman Warren Sapp.





CURLEY	CULP 3	CAREE	K SIAI	191169

Years	Team	GP
1968-74	Kansas City	82
1974-80	Houston	92
1980-81	Detroit	5
Totals		179

FRANCHISE PRO FOOTBALL HALL OF FAMERS






ROBERT BRAZILE

LINEBACKER • 6'4" • 241 lbs • COLLEGE: JACKSON STATE NFL SEASONS: 10 • YEARS WITH OILERS: 10 (1975-1984) HOMETOWN: MOBILE, ALA. • BORN: FEB. 7, 1953 GAMES PLAYED: 147 • HALL OF FAME INDUCTION: 2018



Robert Brazile was elected into the Pro Football Hall of Fame in 2018. As a rookie in 1975, he made an instant impact as he helped Houston notch the franchise's first winning season in eight years with a 10-4 record. He went on to win Defensive Rookie of the Year in 1975. With his speed, strength, tackling and coverage ability, Brazile helped revolutionize the outside linebacker position in a 3-4 defense. Nicknamed 'Dr. Doom,' Brazile started all 147 regular season games during his career and made seven postseason starts, including back-to-back AFC Championship Games (1978-79). He recorded nine tackles and one fumble recovery in the 1978 AFC Championship game. He was elected to seven career Pro

Bowls and named All-Pro for five consecutive seasons (1976-80). Brazile registered a career-best 185 tackles in 1978 on his way to helping the Oilers secure three consecutive 10-win seasons and three consecutive playoff berths (1987-80). His career statistics include 13 interceptions, 14 fumble recoveries and 6.5 sacks in both 1976 and 1980. Brazile was named to the NFL's All-Decade Team of the 1970s.






ROBERT BRAZILE'S CAREER STATISTICS								
Years	Team	GP	Tackles	Sacks	FR	Int	Yds	TD
1975-84	Houston	147	1,281	48.0	14	13	201	0
Totals		147	1,281	48.0	14	13	201	0

FRANCHISE PRO FOOTBALL HALL OF FAMERS





KEVIN MAWAE

CENTER • 6'4" • 289 lbs • COLLEGE: LOUISIANA STATE NFL SEASONS: 16 • YEARS WITH TITANS: 4 (2006-09) HOMETOWN: LEEVILLE, LA. • BORN: JANUARY 23, 1971 GAMES PLAYED: 241 • HALL OF FAME INDUCTION: 2019



Kevin Mawae was elected to the Pro Football Hall of Fame Class of 2019 and became the first established Titan without connections to the Houston Oilers to receive the honor. He played four seasons (2006-09) in Tennessee. Mawae entered the NFL as a second-round pick of the Seattle Seahawks in the 1994 NFL Draft. He began his career at right guard before being moved to center at the start of the 1996 season and remained at that position for the rest of his NFL career. After four seasons (1994-97) in the Northwest, the Louisiana State product signed a free agent deal with the New York Jets in 1998. In his first season in New York, Mawae helped running back Curtis Martin rush for a Jets franchise record eight 100-yard rushing games en route to 1,287-yard season. In 1999, he was named to his first of eight Pro Bowls and paved the way for Martin's then franchise-record 1,464 rushing yards. The 6-foot-4-inch, 289-pounder played in an astounding 177 consecutive games before a serious triceps

injury ended his 2005 campaign after six games. Mawae signed a free agent deal with the Titans in 2006. In his first season with Tennessee, he made an immediate impact and was a part of an offense that ranked third in the AFC and fifth in the NFL in rushing with 2,214 yards. Three seasons later, he helped Chris Johnson amass a franchise-best 2,006 rushing yards, becoming just the sixth player all-time to accomplish the feat. In 241 career games over 16 seasons, Mawae was extremely durable and known for his toughness in the trenches. He was a first-team, all-decade center for the 2000s and blocked for a 1,000-yard rusher in 13 of his 16 seasons. Running backs Chris Warren (1,545 yards in 1994), Martin (1,697 in 2004), LenDale White (1,110 in 2007) and Johnson (2,006 in 2009) had the highest season rushing totals of their careers with Mawae on the line. He played 90 games in which there was a 100-yard rusher, the most by any offensive lineman in NFL history.





KEVIN MAWAE'S CAREER STATISTICS

Career Games Played/Started (Playoffs): 1994: 14/11, 1995: 16/16, 1996: 16/16, 1997: 16/16, 1998: 16/16 (2/2), 1999: 16/16, 2000: 16/16, 2001: 16/16 (1/1), 2002: 16/16, 2002: 16/16 (2/2), 2003: 16/16, 2004: 16/16 (2/2), 2005: 6/6, 2006: 16/16, 2007: 14/14, 2008: 15/15, 2009: 16/16 Totals: 241/238 (7/7)

RETIRED JERSEY NUMBERS

In the history of the Oilers/Titans franchise, only six players have had the distinction of having their jersey number retired — **Jim Norton** (No. 43), **Elvin Bethea** (No. 65), **Earl Campbell** (No. 34), **Mike Munchak** (No. 63), **Bruce Matthews** (No. 74), and **Warren Moon** (No. 1).

Additionally, the team announced plans in June 2019 to retire **Steve McNair's** jersey No. 9 and **Eddie George's** jersey No. 27 during a ceremony on Sept. 15, 2019.



Jim Norton played nine seasons for the Oilers (1960-68) as a safety and as a punter, establishing team records at both positions. As a rookie from the University of Idaho, Norton was a member of the Oilers' 1960 AFL Championship team. A four-time league all-star, he holds the club record for most interceptions in a career with 45. Also an accomplished punter, Norton was tops in club history with 519 career punts for a 42.3-yard career average and a long kick of 79 yards (11/22/64 vs. Kansas City).



Elvin Bethea joined the Oilers in 1968 after an outstanding career at North Carolina A&T. He started at defensive end in the 1968 season opener and didn't miss a game until breaking his arm in November 1977. That streak of 135 consecutive games played stands third in team history. An eight-time Pro Bowler (1970, 1972-76, 1978-80), Bethea ranks second for most seasons played (16, 1968-83), while his 210 games played (1968-83) also stands second behind Bruce Matthews. Bethea led the team

in sacks six times, including a career-best mark of 17 in 1973. The Oilers honored him with an "Elvin Bethea Appreciation Night" on Aug. 4, 1983. He became the sixth player in franchise history to be inducted into the Pro Football Hall of Fame on Aug. 3, 2003.



Earl Campbell, the franchise's second leading rusher and a member of the Pro Football Hall of Fame, was honored by having his number retired at ceremonies on Aug. 13, 1987. He set a single-season club record with a league-leading 1,450 yards his rookie season. Campbell followed that performance with 1,697 yards in 1979 and an astounding 1,934 yards in 1980. Both those totals led the NFL and the latter was second only to O.J. Simpson's 2,003 yards in 1973. Campbell was selected to five Pro Bowls

(1978-81, 1983) and retired as the NFL's seventh all-time leading rusher (9,407). He ranks second in franchise history in career rushing yards (8,574) and attempts (1,979), first in touchdown runs (73) and first in most consecutive games with a rushing touchdown (5).



Mike Munchak joined the Oilers as a first-round draft pick in 1982 out of Penn State. He was the first offensive lineman selected in the draft and the eighth overall selection. Munchak won the starting left guard position as a rookie and went on to play in 12 campaigns (1982-93) and 159 games (156 starts) for the Oilers. He is tied for third on the team's all-time list for seasons played and ranks fifth in games played. Munchak became a fixture on an offensive line that helped the Oilers to seven consecutive playoff

appearances (1987-93). One of the premier guards in the National Football League, Munchak was selected to NFL's "Team of the Decade" for the 1980s and was chosen in 1989 to Oilers' 30th Anniversary "Dream Team." He ranks second in club annals with nine Pro Bowl selections, seven as a starter. Munchak announced his retirement on July 21, 1994, and on the same day, K.S. "Bud" Adams, Jr., announced that jersey No. 63 would be retired on "Mike Munchak Appreciation Day" on Nov. 6, 1994.



Bruce Matthews played in more games (296) than any non-kicker in NFL history. Longevity and durability were his hallmark. And that, coupled with his unparalleled play, in which he tied a league record with 14 Pro Bowl selections (tied with Merlin Olsen) and earned All-Pro honors six times, made him one of the all-time greats. He rose to the challenges presented to him in playing every position on the offensive line during his NFL career (87 at center, 99 at left guard, 67 at right guard, 22 at right tackle,

and 17 at left tackle). His number was retired during a halftime ceremony in Nashville on Dec. 8, 2002.



Warren Moon, the fourth leading passer in NFL history, played 10 years (1984-93) with the organization and holds the franchise records for passing yards (33,685) and touchdowns (196), while leading the Oilers to seven consecutive playoff appearances from 1987-93. Moon's finest season came in 1990, throwing for 4,689 yards (363-for-584) and 33 touchdowns in only 15 games and becoming the third player in NFL history to produce consecutive 4,000-yard passing seasons. He earned AP NFL Offensive

Player of the Year for his efforts and his third Pro Bowl berth. His jersey was retired in a halftime ceremony in Nashville on Oct. 1, 2006.



Eddie George is the franchise's record holder for career rushing yards (10,009) and is also the organization's all-time scrimmage yards leader (12,153). During his playing days in Tennessee (1996-2003), he never missed a game – a span of 128 starts. George was a 1,000-yard rusher seven times, and a four-time Pro Bowler. George racked up 36 100-yard games, and the Titans recorded a 30-6 record in those games. George helped the Titans reach the playoffs four times in his eight years in Nashville, including a

Super Bowl, and two AFC title games. George went over 1,300 yards in a season four times, and averaged 1,160 rushing yards per season during his nine-year NFL career. His jersey was retired in a halftime ceremony in Nashville on Sept. 15, 2019.




Steve McNair was the third overall draft pick by the Houston Oilers in 1995. In 11 seasons (1995-2005) with the franchise, McNair accumulated the most wins of any quarterback in Titans/Oilers history. He was a four-time Pro Bowler, and was named the NFL's co-MVP with Colts quarterback Peyton Manning in 2003. McNair finished his career with 31,304 yards passing and 174 touchdowns. As a member of the Titans, he was credited with 20 game-winning drives in the regular season and postsea-

son, finishing second all-time behind Warren Moon (23). McNair, who led Tennessee's famous drive that ended up a yard short of forcing overtime in Super Bowl XXXIV, also made a big impact in the Nashville community through the Steve McNair Foundation. He was selected as the 2005 Titans Walter Payton Award Winner, given to the team's Community Man of the Year. His jersey was retired in a halftime ceremony in Nashville on Sept. 15, 2019.

OILERS LOGO HISTORY

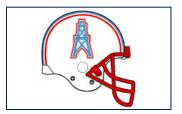
The original Oilers helmet, circa 1960, was blue with a white stripe down the middle. The oil derrick logo was also white. Although the derrick itself remained, many subtle changes were made to the helmets over the years. In 1964, two red stripes were added to the white striping on top of the helmet. Two years later, the helmet color was changed to silver with red and blue striping. The derrick, meanwhile, was changed to blue with a red outline and white background. In 1972, the helmet color was switched back to blue with red and white striping, while the derrick was changed to white with a red outline. Three years later, the helmet color was changed to its familiar white with red and blue striping. The derrick was then switched to blue with a red outline. The helmets boasted a gray facemask. In 1981, the facemask was switched to red. In 1997, the Oilers added the Tennessee logo to the back of their helmet upon their relocation to Nashville. In 1999, the franchise unveiled a new logo as the team was renamed the Tennessee Titans.













The original Houston Oilers helmet from 1960-65 was blue with a white stripe down the middle.















HELMET HISTORY



1960-1965, 1994 Throwback Games (Red stripe added in 1964)



1975-1980



1966-1970



1981-1998



1971 (Additional silver stripe was used for some games; gap between the blue and red stripe pictured)



1999-2017



1972-1974



2018-present

STADIUM HISTORY

JEPPESEN STADIUM — Houston



Years Played . . . 1960-64 **Record** 26-11

First Game. 9/18/60 — Oilers 38, Los Angeles Chargers 28 (20,156)

Last Game 12/20/64 — Oilers 34, Denver 15 (15,839)

Highlights: Oilers capture inaugural AFL Championship with a 24-16 win over the San Diego Chargers at Jeppesen Stadium (1/1/61)...Oilers defend that title the following year with a 10-3 win at San Diego...Jeppesen record crowd of 37,981 watches Dallas nip Oilers 20-17 in overtime in the 1962 AFL Championship Game (12/23/62).

RICE STADIUM — Houston



Years Played 1965-67 **Record** 11-10

First Game. 9/12/65 — Oilers 27, New York Jets 21 (52,680) Last Game 12/16/67 — Oilers 24, San Diego 17 (19,870)

Highlights: Oilers wallop Denver 45-7 (9/3/66), setting an AFL record by not allowing a Broncos first down...after four straight losing seasons, Oilers clinch Eastern Division title with 24-17 win over Chargers (12/17/67)...in 1967, Oilers become first team to go from last in the division to first in one season.

ASTRODOME — Houston



Years Played 1968-96 **Record** 116-105-2

First Game...... 9/9/68 — Kansas City 26, Oilers 21 (45,083) Last Game...... 12/15/96 — Cincinnati 21, Oilers 13 (15,131)

Highlights: Astrodome was the first domed stadium in the NFL...Oilers 3-2 in playoff games at Astrodome...Oilers appeared in 16 "Monday Night Football" telecasts, going 10-6...in 1980 season finale against Minnesota (12/21/80), Earl Campbell sets NFL record with his fourth 200-yard rushing game of the season... Campbell finishes with 1,934 yards, then the second-highest total in league history...Oilers set team record for points in a game with 58-14 drubbing of Cleveland (12/9/90)...Oilers beat Steelers 31-6 to win first-ever undisputed AFC Central Division title (12/8/91)...Oilers win club-record 11th consecutive game with 24-0 win over the New York Jets (1/2/94)...three former Oilers — Elvin Bethea (No. 65), Campbell (No. 34) and Mike Munchak (No. 63) — have their numbers retired.

LIBERTY BOWL — Memphis



Year Played 1997 **Record** 6-2

First Game. 8/31/97 — Oilers 24, Oakland 21, OT (30,171) **Last Game** 12/21/97 — Oilers 16, Pittsburgh 6 (50,677)

Highlights: The Oilers played their first season in Tennessee at the Liberty Bowl in Memphis...Eddie George ties a franchise record with 216 yards rushing as the Tennessee Oilers win their inaugural game in Tennessee, a 24-21 overtime win over Oakland in Memphis...Oilers close out season with 16-6 win over division-winner Pittsburgh.

DUDLEY FIELD (VANDERBILT STADIUM) — Nashville



Year Played.....1998 **Record**......3-5

First Game.......9/13/98 — San Diego 13, Oilers 7 (41,089) Last Game......12/26/98 — Minnesota 26, Oilers 16 (41,121)

Highlights: Frank Wycheck catches pass from Steve McNair to score club's first touchdown in Nashville (9/13)...Oilers pummel Cincinnati 44-14 for first win in Nashville (10/18)...Al Del Greco kicks game-winning field goal to secure season sweep of Pittsburgh (11/15).

NISSAN STADIUM — Nashville



Years Played 1999-Present

Record 100-76 (regular season) 2-3 (playoffs)

First Game. 9/12/99 — Tennessee 36, Cincinnati 35 (65,272)

Highlights: At Nissan Stadium, the Tennessee Titans have recorded a 102-79 home record (combined regular season and playoffs through 2020), including an undefeated 9-0 home mark in 1999. Adelphia Coliseum, as the stadium was first named, opened its doors in the national spotlight with a preseason victory over the Atlanta Falcons on Aug. 27, 1999. Tennessee opened the regular season with a come-from-behind 36-35 victory over Cincinnati. But the most memorable victory of the season came in a 22-16 Wild Card victory over Buffalo on Jan. 8, 2000. In that game, Kevin Dyson fielded a lateral pass from Frank Wycheck with 16 seconds left and raced 75 yards down the sideline for the winning score. That play, which propelled Tennessee into an AFC Divisional showdown at Indianapolis the following week, was immediately dubbed "The Music City Miracle" and will go down as one of the most memorable moments in NFL history. The Titans won 12 consecutive games to open their new stadium, breaking the NFL record. The Coliseum's name was changed to LP Field in 2006. On June 25, 2015, Nissan and the Titans announced a 20-year stadium naming rights agreement.

HISTORICAL HIGHLIGHTS

THE "FOOLISH CLUB"

In 1959, after numerous failed attempts to enter the NFL as owners through expansion or purchase (Chicago Cardinals), Lamar Hunt and K.S. "Bud" Adams, Jr. agree that forming a new league is a viable option to NFL ownership. They would recruit a number of other future owners, who like themselves were looking to enter the world of football ownership, but had been rebuffed. The eight original teams, which would later be dubbed the "Foolish Club" for taking on the NFL were: Dallas (Hunt), Houston (Adams), Denver (Bob Howsam), New York (Harry Wismer), Los Angeles (Barron Hilton), Buffalo (Ralph Wilson), Boston (William Sullivan) and Oakland (Wayne Valley). Minneapolis was set to become one of the original AFL teams, but they were replaced by Oakland when the NFL awarded an expansion franchise to the Minneapolis market in 1960.

All eight teams agreed to contribute \$25,000 to create a league office, which was headed by the first AFL commissioner, Joe Foss. The AFL held their first draft on Nov. 22, 1959 and began play in the fall of 1960 with games televised on ABC.

1959

August 3 - K.S. "Bud" Adams, Jr., announces Houston's entry into the American Football League.

August 15 – AFL formally organized with six cities: Los Angeles, New York, Denver, Dallas, Houston and Minneapolis-St Paul.

 ${\bf October~31}$ – Adams names the team "Oilers" — "for sentimental and social reasons."

November 22 – AFL conducts first player draft. Oilers select Heisman Trophy winner Billy Cannon of LSU.

December 8 – Oilers sign first players, Don Hitt and Tony Banfield, both of Oklahoma State.

1960

January 1 - Oilers sign their first draft choice in LSU's Billy Cannon.

January 3 – Oilers name former Cleveland great Lou Rymkus as first head coach.

February 20 - Oilers sign veteran pro quarterback George Blanda.

March 8 – Houston School Board approves lease of Jeppesen Stadium to K.S. "Bud" Adams, Jr., and gives permission to increase seating capacity from 22,000 to 36,000.

June 21 – Court rules that Billy Cannon will play with the Houston Oilers. **July 15 –** Houston opens first training camp at the University of Houston with daily practices to be held at Busch Field during season.

August 6 - Oilers lose 27-10 to Dallas Texans in first preseason game at Tulsa.

August 20 – Oilers defeat Denver 42-3 before 18,500 in home debut at Jeppesen.

September 11 – Oilers win first regular season contest 37-22 over Oakland at San Francisco. Charles Hennigan scores first Oiler TD on a 43-yard pass from George Blanda. Dave Smith scores first Oiler rushing TD on eight-yard run.

December 11 – Oilers clinch AFL Eastern Division title with 31-23 win over Buffalo at Houston.

December 29 - Lou Rymkus named AFL's first Coach of the Year.

1961

January 1 – Oilers win first AFL Championship by defeating Los Angeles Chargers 24-16 before 32,000 fans at Jeppesen Stadium. Billy Cannon is named game's MVP; Blanda completes 16 of 32 passes for 301 yards and three TDs. Winning players share: \$1,016.42.

September 9 – Oilers open regular season with a 55-0 rout of Oakland at Jeppesen despite threats from Hurricane Carla.

October 16 - Wally Lemm replaces Lou Rymkus as head coach after Oilers open with 1-3-1 record.

October 22 – Oilers defeat Dallas Texans 38-7 in first outing under Wally Lemm. George Blanda comes off the bench to throw three TD passes, make a 53-yard field goal, and kick three PAT's.

October 29 – George Blanda sets AFL passing record with 464 yards on 18-of-32 passing for four TDs as Oilers win 28-16 at Buffalo.

November 19 – George Blanda throws seven touchdown passes against New York in 49-13 win to set AFL record and the all-time pro record.

December 3 – Oilers defeat previously unbeaten San Diego 33-13 before Houston's largest crowd, 37,845. Charles Hennigan catches 10 passes for 214 yards and three TDs. George Blanda hits on 20 of 34 attempts for 351 yards and four TDs and kicks AFL-record 55-yard field goal.

December 17 – Oilers win second consecutive Eastern Division crown by beating Oakland 47-16 in Oakland. Oilers become first pro team in history to score over 500 points in one season with 513 points in 14 games.

December 20 - Wally Lemm is named AFL Coach of the Year.

December 23 - George Blanda is named AFL Player of the Year.

December 24 – Oilers win second consecutive AFL title, defeating Chargers 10-3 at San Diego. Billy Cannon wins MVP award for second consecutive year. Winning players share: \$1,724.00.

1962

February 23 – Wally Lemm resigns to become the head coach of St. Louis Cardinals.

March 5 - Oilers name Frank "Pop" Ivy as head coach.

September 16 – Oilers lose to Boston 34-21 in first pro game in historic Harvard Stadium.

October 14 - Oilers set AFL scoring record with 56-17 win over New York

EARLY DOMINANCE & AFL SUPREMACY

With a mix of cast-off players from other professional leagues (QB George Blanda, C Bob Schmidt, T Al Jamison), pro football rookies (RB Billy Cannon, G Bob Talamini) and local college players who never entered the NFL (WR Charles Hennigan, DT Orville Trask), the Oilers quickly became the dominant team in the newly formed American Football League. In each of the league's first three years, the Oilers advanced to the AFL title game, winning the first two league championships (1960 and 1961). Amazingly, the Oilers reached each of those title games under three different coaches: Lou Rymkus (1960), Wally Lemm (1961) and Frank "Pop" Ivy (1962).

The fiery Rymkus led the inaugural Oilers to the Eastern Division title with a 10-4 mark. They met the Western Division winner Los Angeles Chargers at Jeppesen Stadium in Houston to crown the first AFL champion. The two teams split their two matchups during the regular season. The Oilers took a one-point lead into the fourth quarter and then Blanda hit Cannon for an 88-yard score early in the fourth quarter to end the scoring, 24-16. Blanda tallied 301 passing yards and three touchdowns in the game.

After the Oilers opened the 1961 season 1-3-1, head coach Lou Rymkus was replaced by Wally Lemm, who had been on the 1960 staff but left for private business prior to the 1961 season. The Oilers would win nine consecutive games under Lemm to end the regular season with a 10-3-1 mark and first place in the Eastern Division. The 1961 AFL Championship game was a defensive struggle as the Oilers defeated the San Diego Chargers 10-3 in San Diego.

After leading the Oilers to a second title, the St. Louis Cardinals hired Wally Lemm as their head coach for the 1962 season. The Oilers tabbed Frank "Pop" lvy to lead the team in 1962. The team again won the Eastern Division with an 11-3 record and faced the Dallas Texans at Jeppesen Stadium for the 1962 AFL title. Dallas raced out to a 17-0 halftime lead, but the Oilers mounted a second half rally to knot the scored at 17 with five minutes remaining in the game. The game would go to overtime and was eventually decided in double overtime (6th quarter) with a Dallas 25-yard field goal.

HISTORICAL HIGHLIGHTS

OILERS' AFL SUMMARY

In the 10-year history of the AFL from 1960-69, the Oilers amassed a 70-66-5 record, reached the AFL title game four times (1960, '61, '62, '67) and won two AFL titles (1960 and 1961). They had some of the greats of the game, including QB George Blanda, WR Charlie Hennigan, G Bob Talamini, CB Ken Houston and DE Elvin Bethea. Four decades removed from their playing days, these names still sit atop several catagories throughout the franchise record book: Blanda threw a franchise-best 36 touchdowns in 1961, Hennigan caught a franchise-best 101 balls in 1964, Houston returned nine interceptions for touchdowns during his Oilers career, and Bethea (unofficially) totaled 105 sacks during his career. The Oilers also saw profound popularity growth as they averaged 20,000 fans in their inaugural 1960 season at Jeppesen Stadium all the way to moving into the Astrodome in 1968, and averaging 44,000 fans in their final AFL campaign.

as George Blanda throws six TD passes.

December 15 – Oilers win third consecutive Eastern Division title with 44-10 victory over New York. Charlie Tolar gets 107 yards on 18 carries to become the first Oiler back to gain over 1,000 yards in a season. Oilers compile best regular season record in club's history with 11-3 mark.

December 23 – Oilers lose AFL title to Dallas Texans 20-17 in historic six-quarter game.

1963

December 22 – Oilers lose 52-49 at Oakland in "Pop" Ivy's final game as head coach

1964

March 1 – Oilers announce building of a new training site at Fannin and Braeswood in Houston.

June 2 – Frank "Pop" Ivy relieved of head coach-general manager duties. "Bud" Adams names Sammy Baugh as head coach and Carroll Martin as general manager.

July 15 – Oilers open training camp at new site—Fannin and Braeswood. September 8 – Oilers trade Billy Cannon to Oakland for Bob Jackson, Sonny Bishop and Dobie Craig.

September 13 – Rookie Sid Blanks sets AFL record with 91-yard TD run against New York at Houston.

December 18 - Sammy Baugh resigns as Oiler head coach.

December 20 – Oilers play final game in Jeppesen Stadium, defeating Denver 34-15 to end season with 4-10 record. Charles Hennigan catches 101st pass of season to set new all-time pro record.

December 22 – Hugh "Bones" Taylor named Oiler head coach as Sammy Baugh stays on staff as assistant.

1965

June 5 – Oilers announce they will not play in Harris County Dome Stadium because of "unrealistic lease agreement"; sign five-year lease with Rice University for use of Rice Stadium.

1966

January 13 – K.S. "Bud" Adams, Jr., names Don Klosterman as Oilers' Executive Vice-President and General Manager.

January 29 – Wally Lemm is named Oiler Head Coach by Dan Klosterman. **June 8 –** Oilers sign Ernie Ladd; Commissioner awards Willie Frazier and Pete Jaquess to San Diego in compensation.

June 9 – The AFL and NFL announce plans to merge into one league by 1970. Common draft and championship game are scheduled immediately. **September 3 –** Oilers open regular season play with 45-7 home victory over the Denver Broncos. Denver was held to no first downs, an AFL record.

1967

March 14 - First common draft between AFL and NFL; Oilers take

Michigan State All-America George Webster as their No. 1 choice.

April 2 – Oilers announce they will hold 1967 training camp at Schreiner Institute in Kerrville, Texas. Only third time in history Oilers will have trained outside Houston.

December 17 – Oilers clinch Eastern Division title with 24-17 win over San Diego at Rice Stadium and become first team to go from cellar to division title in one season, a feat accomplished with 15 rookies on the squad.

December 20 – Four Oilers are named to All-AFL team. DE Pat Holmes, CB Miller Farr, G Bob Talamini and rookie LB George Webster named to AFL elite unit.

December 23 – Oiler LB George Webster is unanimous choice as AFL's Defensive Rookie of the Year.

December 31 – Oakland Raiders break open close game in second quarter and defeat Oilers 40-7 in AFL Championship Game. The only Oiler touchdown comes in fourth quarter on pass from Pete Beathard to Charles Frazier.

1968

February 10 – Oiler owner K.S. "Bud" Adams, Jr., announces that the Oilers will move to the Harris County Dome Stadium for the 1968 season. Contract with Rice will be settled.

September 9 – Oilers play their first game in the Astrodome, a 25-21 loss to Kansas City before 45,083 fans, and become the first professional football team to play their home games in a domed stadium.

1969

January 25 – Oiler LB George Webster is one of four AFL players named to Pro Football Writers Association's first combined All-Pro team.

April 15 – Jim Norton, last of the original Houston Oilers, announces his retirement after nine years and Oiler owner K.S. "Bud" Adams, Jr., retires his No. 43 jersey.

December 14 – Oilers need victory over Boston in Astrodome to assure playoff spot as runner-up team in Eastern Division despite 5-6-2 record. Oilers come from behind to take 27-23 triumph.

December 21 – Oilers lose bid for championship in 56-7 loss to Oakland in playoff game. Daryle Lamonica hurls six TD passes for Raiders.

1970

January 15 – Oiler LB George Webster named to Pro Football Hall of Fame's All-Time AFL defensive unit. The three-year Oiler veteran was youngest player named to the team.

June 30 – Oiler veterans join NFL Players Association strike. Owners bar veterans from training camps. Dispute revolved around pension plan.

July 14 – Oilers open training camp at Schreiner Institute in Kerrville, Texas with only rookies reporting.

August 3 – Veterans report to training camp after settlement of NFL-NFLPA pension dispute.

November 1 – Oiler Head Coach Wally Lemm, who led Oilers to AFL title in 1961 and to Eastern Division title in 1967, announces he will retire at the end of 1970 season.

1971

January 21 – Oiler owner K.S. "Bud" Adams, Jr., names Ed Hughes to be the sixth head coach in Oiler history.

January 26 - Oilers trade RB Hoyle Granger, T Terry Stoepel and DE Charles Blossom to New Orleans for DT Dave Rowe and WR Ken Burrough.

January 28 – The Oilers, who pick third behind Boston and New Orleans in the college draft, select QB Dan Pastorini of Santa Clara in the first round and grab QB Lynn Dickey of Kansas State in the third round.

May 5 – Oilers name John W. Breen as general manager, replacing Bob Brodhead. Breen was the first employee hired by Oiler owner K.S. "Bud" Adams, Jr., in 1959 when the American Football League was formed.

December 12 – S Ken Houston ties all-time pro record for touchdowns on interceptions with theft against Buffalo in Oilers' 20-14 victory. Houston tied record of seven set by Erich Barnes and Herb Adderley.

December 19 – Oilers close out season with third straight victory by blasting San Diego 49-33 for highest point production since 1963. S Ken Houston establishes all-time pro record with two touchdowns on interceptions. The five-year veteran intercepted successive John Hadl passes in the third quarter and returned them for touchdowns of 35 and 29 yards to run his

HISTORICAL HIGHLIGHTS

career total to nine. His four returns of interceptions for TDs in one year is also an NFL record.

December 24 – Oiler DE Elvin Bethea and S Ken Houston are named to AFC Pro Bowl squad. It is second straight selection for Houston.

December 30 – Oilers name former Florida State and Rice University coach Bill Peterson as their new head coach.

1972

March 21 - K.S. "Bud" Adams, Jr., spearheads a drive which lands the 1974 Super Bowl game for Houston. The game will be played in Rice Stadium on January 13, 1974.

October 1 - Oilers stun Joe Namath and New York Jets 26-20 in the Astrodome for only victory of 1972 season.

1973

March 2 – Veteran coach and front office executive Sid Gillman accepts position of Executive Vice-President and General Manager of Houston Oilers, replacing John Breen, who retired.

October 16 – Bill Peterson is fired as head coach of Oilers after 48-20 loss to Denver, making Peterson's regular season record in 1 1/2 years 1-18. Sid Gillman assumes dual role of General Manager/Head Coach for the rest of year.

November 5 – Oilers win only game of 1973 season, 31-27, over Baltimore Colts as QB Lynn Dickey completes 22-of-32 passes for 340 yards and three touchdowns.

December 19 – Oiler DE Elvin Bethea named to Pro Bowl team for third straight year.

1974

January 18 – Sid Gillman announces decision to remain as General Manager/Head Coach for at least one more season, ending speculation that a new head coach would be named.

February 8 – Former New Orleans and New York Jets coach Ed Biles joins Oilers as defensive assistant.

March 7 - O.A. "Bum" Phillips, a veteran Texas high school and college coach who was with Sid Gillman at San Diego, is hired by Oilers as defensive coordinator.

August 28 - Oiler T John Matuszak tries to jump his contract and sign with World Football League Houston Texans. Oilers obtain temporary restraining order and present it to Matuszak at Texans' game with New York Stars. Matuszak is put on inactive list until trial.

September 9 – State District Judge Arthur Lesher grants temporary injunction against John Matuszak playing for any other team than Oilers until further court hearings. Matuszak remains on inactive list.

October 22 – Oilers trade John Matuszak and No. 3 draft choice to Kansas City for Curley Culp and draft choice, ending court battle.

BUM PHILLIPS

If ever there was a coach made for a team and a team that embodied their coach, it was the marriage between O.A. "Bum" Phillips and the Houston Oilers. A native of Orange, Texas, Phillips spent the majority of his first 15 years in coaching in the Texas high school ranks before moving up the ladder as a defensive coordinator in the college and pro level. He would join the Oilers as a defensive coordinator in 1974 and was named head coach in 1975, where he would remain through the 1980 season. Known for strolling the sidelines in his cowboy hat and boots, he was the face of the Oilers for six seasons (59-38 record) and saw the birth of the "Luv Ya Blue" era. In 1978, he led the Oilers back to the playoffs for the first time in 11 years with their march to the AFC Championship. The Oilers would again reach the AFC Championship game in 1979 and wild card round in 1980. Phillips was let go by the Oilers following the 1980 season.

LUV YA BLUE!

With Oiler fever in full bloom following the march to the AFC Championship game in the 1978 season, the team looked to tap into the frenzy with a marketing campaign that captured that team spirit. The result was the "Luv Ya Blue!" phrase that would sweep the area and be forever remembered with the 1979 and 1980 seasons. The phrase was trademarked by the team and became as popular as regular Oilers merchandise. The campaign included a song which was written and sung by Mack Hayes, a local musician and was performed before each game at the Astrodome during those seasons.

1975

January 25 – O.A. "Bum" Phillips named Oiler head coach by Sid Gillman, who says he will remain in single role as general manager.

February 14 – Sid Gillman leaves Oilers as general manager by mutual consent with owner "Bud" Adams. Bum Phillips adds title of general manager to head coaching duties.

October 19 – Oilers come from behind to defeat Washington 13-10 in Astrodome for first win ever over NFC team.

November 16 – Oilers get 20-19 win over Miami as Billy Johnson ties all-time pro record for return TDs in one season (4).

December 21 – Oilers close out finest season since 1962 with 21-10 win over Cleveland, giving Bum Phillips a 10-4-0 record in his first year as a head coach. Oilers set a new home attendance record, averaging 48,000 in seven home games.

1976

February 10 – Wade Phillips, son of Head Coach Bum Phillips, named to Oiler coaching staff as LB coach. Phillips had been an assistant at University of Kansas.

April 1 – Oilers lose Fred Hoaglin, Mark Cotney and Jesse O'Neal in NFL expansion draft.

April 2 – Oilers trade QB Lynn Dickey to Green Bay for QB John Hadl, CB Ken Ellis, draft choices and cash.

1977

October 9 – Oilers march into first place in the AFC Central Division after whipping Pittsburgh 27-10 at the Astrodome, but lose Dan Pastorini to an ankle and back injury.

November 13 – Oakland holds off Oilers 34-29 as Houston DE Elvin Bethea suffers a broken arm after playing in 135 consecutive games, a team record.

1978

January 7 – Owner K.S. "Bud" Adams, Jr., announces the appointment of Ladd K. Herzeg as Senior Vice-President and Chief Administrative Officer of the Houston Oilers.

January 24 – Curley Culp, Ken Burrough, Billy Johnson and Robert Brazile play for AFC on Pro Bowl team.

April 24 – Oilers trade three draft picks and TE Jimmie Giles to Tampa Bay for rights to 1978 number one draft selection in order to choose Texas All-America and Heisman Trophy winner Earl Campbell.

October 23 – Houston ends Pittsburgh's seven-game win streak with Monday night victory over the Steelers, 21-17. It marks Houston's first win ever on Monday Night Football.

November 12 – Houston comes from 23-0 deficit to capture 26-23 win over New England Patriots.

November 20 – Earl Campbell rushes for four touchdowns against Miami Dolphins in Oilers' 35-30 victory. Campbell's two Monday night appearances net him 7 of his 13 season TDs.

November 26 – Earl Campbell gains 100 yards rushing vs. Cincinnati before home crowd to tie NFL record for most 100-yard games by a rookie – 7 (ties Franco Harris and Don Woods). Also breaks Oiler single season records for most yards rushing (Hoyle Granger, 1,194 yards in 1967) and most rushing attempts (Charlie Tolar, 224 yards in 1962).

December 10 – Houston captures 17-12 decision over New Orleans Saints

HISTORICAL HIGHLIGHTS

EARL CAMPBELL

Tabbed the "Tyler Rose", Earl Campbell was a Texas high school legend who would go on to the University of Texas and earn the 1977 Heisman Trophy. The Oilers pulled off a draft blockbuster to acquire Campbell, trading four picks and TE Jimmie Giles to acquire the first pick in the 1978 draft from the Tampa Bay Buccaneers. Campbell made an immediate impact as a rookie, gaining 1,450 yards and scoring 13 touchdowns in his initial campaign and earning NFL Rookie of the Year and NFL Offensive Player of the Year honors. In one of the most famous performances in Monday Night Football history, Campbell gained 199 yards and scored four touchdowns on 28 carries against the Miami Dolphins in November of 1978. From 1978 to 1984 Campbell led the Oilers to three playoff appearances, gained 8,547 yards and earned five Pro Bowl invitations. During the 1984 season, Campbell was traded to New Orleans to be reunited with Bum Phillips for a first round draft choice. He was inducted into the Pro Football Hall of Fame in 1991.

to clinch berth in AFC Wild Card game versus Miami.

December 24 – Houston wins first playoff game since 1961 by defeating Miami 17-9 in the Orange Bowl.

December 31 – Oilers continue playoff march with 31-14 win against New England before 61,297 chilled fans in Foxboro, Mass.

1979

January 7 – Houston playoff dreams end as Pittsburgh takes 34-5 victory in AFC Championship Game. Oilers welcomed by 50,000 loyal fans in the Astrodome as radio station KILT sponsors homecoming.

January 30 – Earl Campbell, Elvin Bethea, Robert Brazile and Curley Culp represent Houston in the Pro Bowl in Los Angeles.

August 3 – Oiler T Greg Sampson undergoes brain surgery which signals the end to a promising career.

December 10 – Before national television audience, Houston defeats division nemesis Pittsburgh 20-17, giving Oilers spot in 1979 playoffs.

December 17 – Several Oilers lock up individual titles: Earl Campbell is NFL rushing champion for the second consecutive year; Mike Reinfeldt captures the crown for most interceptions in NFL with 12; Toni Fritsch is the most accurate field goal kicker, connecting on 21-25 attempts; and Jesse Baker leads the AFC in QB sacks with 15 1/2.

December 23 – In first playoff game played in Houston since 1962, Oilers defeat Denver Broncos 13-7. Key offensive players Earl Campbell, Dan Pastorini and Ken Burrough are all injured in the contest.

December 29 – Oilers defeat San Diego 17-14 without injured Earl Campbell, Dan Pastorini and Ken Burrough. Backup QB Gifford Nielsen plays conservative offense as Rob Carpenter, who was injured earlier in the week and was on crutches the night before the game, gains 67 yards rushing in his best effort of the season. The big star of the game is S Vernon Perry, as he intercepts an NFL-record four passes in a playoff game.

1980

January 6 - In a rematch of the 1978 AFC Championship Game, the Steelers win 27-13 in a game that saw a controversial call keep Mike Renfro from scoring what would have been the tying score late in third quarter.

January 7 – In the wee hours of the morning, the Oilers return from Pittsburgh to an excited throng of 70,000 people at the Astrodome.

January 28 – Six Oilers represent Houston in the Pro Bowl: RB Earl Campbell, T Leon Gray, PK Toni Fritsch, LB Robert Brazile, S Mike Reinfeldt and DE Elvin Bethea.

September 15 – Before the largest stadium crowd to ever witness an Oilers' game (80,243), Houston defeats the Browns in Cleveland Stadium 16-7. The game was also televised before a national audience on Monday Night Football.

October 14 - Oilers acquire All-Pro TE Dave Casper from Oakland for undisclosed draft picks.

October 19 – Earl Campbell becomes only the second RB in the history of the Oiler franchise to rush for over 200 yards in a single game when he leads the Oilers to a 21-14 triumph over Tampa Bay with 206 yards. Club rushing record for single game is 216 yards by Billy Cannon (Dec. 10, 1961 vs. New York Titans).

October 26 – Earl Campbell ties NFL record for most consecutive 200-yard games rushing (two) with 202 yards vs. Cincinnati in the Astrodome. Campbell now shares record with O.J. Simpson (Buffalo, 1973, 1976). Oilers defeat Bengals 23-3.

December 4 – Houston's defense shuts out the Pittsburgh Steelers 6-0. Toni Fritsch provides all the points the Oilers need with two field goals. This marked the third evening prime-time win of the season for the Oilers as the game was played in the Astrodome before a sellout crowd and a national television audience. It marked the first shutout registered by the Oilers since a 47-0 win over the Chicago Bears. (November 6, 1977).

December 21 – Oilers clinch third playoff spot in as many years with 20-16 victory over the Minnesota Vikings in the Astrodome. Earl Campbell sets NFL record by rushing for over 200 yards in single game four times in one season. He finishes season with 1,934 yards, second highest total in NFL history behind O.J. Simpson's 2,003 yards in 1973. The Oilers must wait until the final game of the season to see who their playoff opponent will be, as their 11-5 record equals that of division foe Cleveland, but Oilers become Wild Card participant due to tie-breaker procedures.

December 28 – Oilers season comes to an end with disappointing AFC Wild Card loss at the hands of the eventual Super Bowl champion Oakland Raiders. The loss marks the third consecutive year that the Oilers have been eliminated from the playoff picture by the eventual Super Bowl champions (Pittsburgh Steelers in both 1978 and 1979).

December 31 – K.S. "Bud" Adams Jr., relieves Bum Phillips of his duties as Head Coach and General Manager. Ladd K. Herzeg is promoted from post of Senior Vice-President/Chief Administrative Officer to the position of Executive Vice-President and General Manager of the Oilers.

1981

January 3 – announce the selection of Ed Biles as their new head coach. Biles had been Oilers' defensive coordinator since 1975.

February 8 – Dick Nolan, former Head Coach for the New Orleans Saints and the San Francisco 49ers. is named defensive coordinator.

February 15 - Mike Holovak is named as Assistant General Manager by the Oilers.

September 6 – Oilers defeat Rams at season opener at Los Angeles 27-20 as rookie Willie Tullis returns kickoff 95 yards for score in final minute of game. Win gives Ed Biles his first as head coach of NFL club.

1982

January 19 – Former All-Pro S Ken Houston returns to Oilers as defensive assistant assigned to work with the DBs. Houston had been All-Pro performer before being traded to Washington where he retired following 1980 season.

January 31 – Oilers open 2.5 million dollar training facility less than two miles from Astrodome. Owner-President K.S. "Bud" Adams, Jr., provides funds for what is considered one of top facilities in the NFL.

February 3 – Oilers announce new three-year contract with Mutual Broadcasting System for radio rights to Houston's games. KTRH-AM in Houston will serve as flagship station.

March 18 - Oilers announce that head coach Ed Biles has been given a contract extension.

April 28 – Oilers select Penn State G Mike Munchak in first round of NFL draft. It is the first number one choice in the draft that Oilers have had since Earl Campbell was selected in first round in 1978.

May 3 – Computer added to Oilers offices to assist club with player personnel, college scouting, ticket and business operations as well as many other functions within the organization.

September 17 – Oilers acquire QB Archie Manning from New Orleans Saints in one-for-one swap for T Leon Gray.

September 20 - NFL Players Association strike announced.

November 16 – Settlement of 57-day player strike announced by NFL Management Council and NFL Players Association.

1983

January 2 - Oilers fall to Cincinnati Bengals 35-27 to conclude 1982

HISTORICAL HIGHLIGHTS

regular season play in a game that was re-scheduled from November 14 (canceled due to players' strike).

January 25 – Chuck Studley joins Oilers as defensive coordinator after successful stints with San Francisco 49ers (Super Bowl champs following '81 season) and Cincinnati Bengals.

February 1 – Oilers perennial All-Pro DE Elvin Bethea decides not to retire following 1982 season and will return for his 16th year in the NFL, all with the Oilers.

February 2 – Oilers announce promotion of Mike Holovak from Assistant General Manager to VP/Player Personnel.

April 23 – The Oilers announce trade of their second pick in first round to Los Angeles Rams for the third pick overall in draft. Oilers receive Rams' fourth-round choice in 1983 and fourth-round choice in 1984 for moving down one notch in first round.

April 24 – The Oilers announce their second trade in as many days involving Oilers' first-round draft pick. Oilers trade third choice overall in first round to Seattle for ninth choice overall in first round plus Seahawks' second- and third-round picks in 1983 (combining trades of April 24-25, Oilers moved from second position in first round to ninth and acquired Seahawks' second- and third-round choice in 1983 and Rams' fourth round choice in 1983 and 1984, a total of four additional picks).

April 26 – Oilers select T Bruce Matthews from USC in round one of NFL draft with the ninth choice in the round. Also, for first time since 1969, the Oilers had each of their choices through the first nine rounds.

August 4 – In preseason opener, ceremonies honoring Elvin Bethea's 16 years with the club occur at halftime. Bethea's jersey, No. 65, will be retired at the conclusion of the season.

October 10 - Head Coach Ed Biles resigns after two and one-half years as head coach.

October 11 – The Oilers appoint Defensive Coordinator Chuck Studley as interim head coach.

October 20 – Oilers trade QB Archie Manning and TE Dave Casper to Minnesota for second- and fourth-round picks in 1984 draft.

December 18 – Oilers close season with 20-10 loss at Baltimore in what would be the Colts' final game played in Baltimore before moving to Indianapolis.

1984

January 3 - The Oilers name Hugh Campbell as new head coach.

January 30 – Announcement is made that Kay Dalton will remain as offensive coordinator and also that Jerry Glanville will become new defensive coordinator.

February 3 – The Oilers announce that they win the "recruiting war" for free agent QB Warren Moon.

February 10 – Entire organization loses tremendous friend with the passing of radio talk-show host John Breen. Breen was first employee hired by the Oilers in 1959 and served in numerous front office capacities, including General Manager and Director of Player Personnel.

May 1 – Oilers draft Dean Steinkuhler among a total of 14 players during the one-day marathon. Of the 14 players selected, 10 were defensive players.

September 6 – Oilers and City of Houston celebrate 25th season of professional football at "Silver Salute," which is held on the floor of the Astrodome. The black-tie gala consists of dinner, dancing and an auction with all proceeds benefiting the Ronald McDonald House. This date is also proclaimed "Houston Oilers Day" by Mayor Kathryn J. Whitmire.

October 9 – Oilers trade RB Earl Campbell to New Orleans Saints for first round choice in 1985 draft. The Oilers also obtain C Jim Romano from Raiders for Houston's third- and sixth-round picks in 1985.

October 26 – Oilers announce that KODA-FM will be new flagship station for Oilers' radio broadcasts beginning in 1985. The Oilers and KODA-FM sign a multi-year contract.

November 11 – Oilers defeat Chiefs 17-16 in Kansas City after losing opening 10 games of the season, as Hugh Campbell gets first win as NFL head coach.

December 2 – Houston defeats Steelers in overtime thriller 23-20 for third win in four weeks before home crowd. Joe Cooper kicks winning field goal with 5:53 elapsed in extra period. It is the first overtime loss in Steeler history.

December 12 – G Mike Munchak is selected to play in the AFC-NFC Pro Bowl game in Honolulu.

December 17 – Warren Moon completes his first NFL season with 3,338 yards passing, breaking the team record set by George Blanda in 1961 (3,330). Tim Smith's 1,141 yards receiving enabled him to become third player in Oilers' history to post consecutive 1,000-yard receiving seasons after gaining 1,176 in 1983. Bill Groman (1960-61) and Charlie Hennigan (1963-64) were the others.

1985

July 1 – The Oilers sign 1983 Heisman Trophy winner Mike Rozier. Rozier was selected by the Oilers in the first round of the 1984 Supplemental Draft of USFL players.

July 2 - WR Drew Hill is acquired by the Oilers in a trade with the Los Angeles Rams.

August 3 – The Oilers battle the New York Giants in the annual NFL Hall of Fame Game in Canton, Ohio, with the Giants winning 21-20. The game also makes radio history as the first stereo broadcast of an NFL game on KODA-FM.

December 9 – Hugh Campbell is relieved of his duties as head coach. The club names Defensive Coordinator Jerry Glanville as interim head coach for the season's remaining two games.

1986

January 2 – The Oilers release seven assistant coaches from their employment contracts: John Devlin, Joe Faragalli, Gene Gaines, Ken Houston, Bruce Lemmerman, Bob Padilla and Al Roberts.

January 20 – Jerry Glanville signs a five-year contract as Head Coach of the Oilers.

February 2 – G Mike Munchak starts for the AFC in the annual Pro Bowl in Honolulu, Hawaii.

April 29 – The Oilers select Purdue QB Jim Everett with their first selection in the 1986 NFL Draft. The team follows by selecting Louisville WR Ernest Givins in the second round and RB Allen Pinkett of Notre Dame in the third round

September 18 – The Oilers trade QB Jim Everett, the third player selected in the 1986 draft, to the Los Angeles Rams in exchange for G Kent Hill, DE William Fuller, the Rams' number one draft choices in 1987 and '88 and L.A.'s fifth rounder in 1987.

December 21 – Houston concludes the 1986 season on a positive note, defeating the Buffalo Bills 16-7. WR Drew Hill catches five passes for 114 yards giving him 1,112 yards for the season as he joins rookie Ernest Givins (1,062 yards) to form the 19th tandem in NFL history to each surpass the 1,000-yard receiving mark. In addition, QB Warren Moon throws for 208 yards to finish the year with 3,489 yards and break his own single-season club record. PK Tony Zendejas connects on all three of his field goal attempts and his 22 three-pointers establishes a new Oiler high.

1987

July 1 – The Oilers announce plans to retire the No. 34 jersey of former RB Earl Campbell, the leading rusher in club history. The ceremony is scheduled for August 13.

October 4 – The Oilers win their first "replacement" game in Denver 40-10 as QB Brent Pease throws for 260 yards and a TD and LB Eugene Seale returns an interception 73 yards for a touchdown.

October 25 – With the players' strike over, the Oiler "regulars" return to action with a 37-33 win over the Falcons as RB Mike Rozier rushes for 144 yards while rookie WR Curtis Duncan catches two TD passes including the game-winner.

October 28 – First-round draftee FB Alonzo Highsmith ends his holdout by agreeing to a multi-year contract.

November 3 – The Oilers acquire veteran T Bruce Davis from the Raiders for what later becomes a 1988 second-round draft choice.

November 4 – T/G Bruce Matthews ends his holdout by agreeing to terms with the Oilers.

December 15 – Along with several prominent Houston business leaders, K.S. "Bud" Adams, Jr., holds a press conference to announce that the goal of marketing 75% of the new Columbia Suites by December 15 has been met

December 23 – The Oilers place three players on the AFC Pro Bowl roster, their largest contingent since 1981. Chosen to play in the Honolulu all-star game are S Keith Bostic, G Mike Munchak and RB Mike Rozier.

December 27 – The Oilers clinch their first playoff berth since 1980 as they

HISTORICAL HIGHLIGHTS

defeat the Bengals 21-17 before an SRO crowd at the Astrodome. Rookie FB Alonzo Highsmith scores two TDs and QB Warren Moon throws his 21st scoring pass of the season. That marks the most TD passes by an Oiler since George Blanda tossed 24 in 1963.

1988

January 3 – In an AFC Wild Card Playoff, the Oilers defeat the Seahawks 23-20 in overtime on Tony Zendejas' 42-yard field goal.

January 10 – The Oilers' season ends as the Broncos defeat them 34-10 in an AFC Divisional Playoff before 75,968 fans in Mile High Stadium.

April 21 – The Oilers acquire DE Sean Jones from Raiders along with L.A.'s second-round draft choice. Houston gives up one of its first-round draft picks, a fourth-round selection and changes places with Raiders in the third round.

May 6 – The Oilers announce that they will hold training camp at Southwest Texas State University in San Marcos. SWTSU thus becomes the Oilers' eighth training camp site since the team's inception in 1960.

May 17 – Oilers re-assign Mike Holovak as Assistant to the General Manager.

November 7 – The Oilers appear on Monday Night Football for the first time since 1982 and defeat the Cleveland Browns 24-17.

December 14 – The rosters for the AFC-NFC Pro Bowl are released and feature eight Oilers: DE Ray Childress, WR Drew Hill, G Bruce Matthews, QB Warren Moon, G Mike Munchak and RB Mike Rozier.

December 24 – The Oilers beat the Cleveland Browns 24-23 in an AFC Wild Card Playoff Game as RB Allen Pinkett scores two touchdowns.

1989

January 1 – In an AFC Divisional Playoff Game, the Oilers drop a 17-10 decision to the Bills before 79,532 fans at Rich Stadium in Buffalo.

February 1 – Executive Vice-President/General Manager Ladd K. Herzeg announces his resignation.

February 2 – The Oilers announce the promotion of Mike Holovak to General Manager, replacing Ladd Herzeg. Also, under NFL's new "Plan B" free agency, 21 Oilers are left unprotected while 37 are protected.

February 22 – The Oilers name Kevin Gilbride to the post of Quarterbacks Coach. He joins the club after serving as Offensive Coordinator at East Carolina.

April 1 – The Oilers end up losing 15 players and signing seven under the NFL's first "Plan B" free agency system.

April 7 – The Oilers sign QB Warren Moon to a new long-term contract. **September 24 –** Despite a sellout crowd in the first game in the newly-expanded Astrodome, the Oilers lose to the Buffalo Bills, 47-41 in OT.

October 1 – The Oilers defeat the Miami Dolphins 39-7 as QB Warren Moon completes a career-best 82.6% of his passes (19/23). In addition, Houston's defense holds Dolphin QB Dan Marino to his worst game as a starter (11/29, 103 yds.).

October 22 – The Oilers record the ninth shutout in club history and their first in nine years (spanning 132 games) with a 27-0 whitewash of the Pittsburgh Steelers. Pittsburgh manages just 132 total yards, the fewest yards allowed by Houston in 12 seasons.

December 3 – The Oilers win at Pittsburgh 23-16 despite a blizzard and windchill temperatures of -20 degrees. RB Lorenzo White's one-yard run with 21 seconds remaining wins it as the Oilers claim sole possession of first place after the season's 13th game, the latest the team has been in first place in a season since 1967.

December 10 – The Oilers honor their 30th Anniversary "Dream Team" while defeating the T.B. Buccaneers 20-17.

December 20 – G Bruce Matthews, QB Warren Moon and G Mike Munchak are named starters for the February 4 Pro Bowl.

December 23 – In a regular season finale battle for the AFC Central Division title, the Oilers lose to the Cleveland Browns 24-20 on RB Kevin Mack's TD with 39 seconds left. The Oilers fall short after battling back from a 17-0 deficit as QB Warren Moon establishes personal bests for attempts (51), completions (32) and yards (414, most since George Blanda's 418 in 1961). Oilers set all-time single season attendance record with 451,027 fans, eclipsing 411,652 in 1978.

December 31 – In an AFC Wild Card playoff game, the Oilers lose a 26-23 OT decision to the Pittsburgh Steelers as PK Gary Anderson kicks a 50-yard field goal. Houston WR Ernest Givins catches 11 passes for 136 yards and two TDs.

MOON ERA

In February of 1984, the Oilers won a recruiting battle for a fivetime Canadian Football League champion quarterback named Warren Moon and by doing so, changed the future of the franchise. Houston had a leg up on the competition with the hiring of Hugh Campbell, who coached Moon for five seasons in Canada, just a month earlier. Moon would play 10 seasons for the Oilers and lead them to the playoffs in each of his final seven seasons (1987-93) with the team and earn six Pro Bowl invitations. Moon established many of the franchise's passing records, including career passing yards (33,685), career touchdowns (196), single season passing yards (4,690 in 1991), passing yards in a game (527 at KC in 1990) and career 300-yard passing games (38). His quick release, decision-making and mobility made him a perfect fit for the Oilers high-octane passing offense. Moon's reign at quarterback for the Oilers came to end with the advent of the salary cap prior to the 1994 season. Most of the Oilers' high-priced talent was released or traded away to comply with the new NFL structure, including Moon, who was traded to Minnesota in April 1994. In 2006, Moon became the first African-American quarterback to be inducted into the Pro Football Hall of Fame.

1990

January 6 – Jerry Glanville leaves his position as Oilers' head coach by "mutual agreement."

January 9 – Jack Pardee signs a five-year contract to become the 14th head coach in Houston Oiler history. Pardee joins the Oilers after enjoying a successful three seasons as the head coach at the University of Houston. January 30 – The Oilers extend the contract of Executive Vice President/ General Manager Mike Holovak. In addition, the team names former LBs Coach Floyd Reese to the newly-created position of Assistant General Manager and promotes Quarterbacks Coach Kevin Gilbride to Offensive Coordinator. Also, the team announces the signing of a multi-year contract that allows KTRH-AM/KLOL-FM to broadcast all Oiler football games beginning in 1990.

September 23 – The Oilers win their 1990 home opener 24-10 over the Indianapolis Colts as QB Warren Moon becomes the all-time leading passer in club history. Moon throws for 308 yards (plus three TDs) to surpass George Blanda's team record of 19,149 yards. The record fell on a third quarter seven-yard pass to WR Haywood Jeffires. WR Drew Hill catches ten passes for 123 yards to help key the victory.

October 14 – QB Warren Moon passes for 369 yards and a career-best five TDs as the Oilers hammer the Cincinnati Bengals 48-17. Moon thus becomes the first player in pro football history to throw for over 20,000 yards in two different leagues (21,228 in Canadian Football League).

December 9 – The Oilers shatter several team records while drubbing Cleveland 58-14. Included among the records set are most points in a game, in a quarter (31) and in a half (45). RB Lorenzo White ties a club mark with four rushing touchdowns, the first time that has been accomplished in the NFL in two years.

December 16 – The Oilers win a key road game, beating Kansas City 27-10 at Arrowhead Stadium. QB Warren Moon again supplies the big news, completing 27-of-45 passes for 527 yards. That represents the second-best single-game passing performance in NFL history. The record belongs to the Rams' Norm Van Brocklin, who threw for 554 yards against the New York Yanks on September 28, 1951. Moon had an opportunity to break the record but declined to do so based on the Oilers' comfortable lead. Almost overshadowed by Moon's effort was WR Haywood Jeffires catching nine balls for 245 yards (including an 87-yard TD), which marked the second best receiving day in Oiler history. Charles Hennigan had 272 receiving yards versus the Patriots on October 13, 1961.

December 19 – Six Oilers are named to the AFC squad for the Feb. 3 Pro Bowl. The six include starters G Bruce Matthews, QB Warren Moon and G Mike Munchak, plus reserves DT Ray Childress, WR Ernest Givins and WR Drew Hill.

HISTORICAL HIGHLIGHTS

RUN 'N SHOOT

Born in the 1970's under the offensive master "Mouse" Davis, the "Run 'N Shoot" offense and its concepts started to enter the NFL in the late 1980's. The Houston Oilers were one of the first teams to run the pass oriented offense that featured one running back and four wide receivers. The Oilers hired June Jones, a Mouse Davis disciple, in 1987 as quarterback coach and he integrated some of the "Run 'N Shoot" concepts into offense. Jones left following the 1988 season to join Wayne Fontes in Detroit. Kevin Gilbride, who also had worked with Davis, took over in 1989 and continued to mold the offense. With Jack Pardee's arrival as head coach in 1990, the Oilers offense became a full-time "Run 'N Shoot" offense, where in previous years it was only used in passing situations. During a three-year stretch (1990-92), the Oilers ranked first in the NFL in passing yards (avg. 4,485 passing yards per season) and second in total yards (avg. 5,954 yards per season). They set a then-franchise record for points scored in 1990 with 405. Warren Moon drove the offense and under his leadership the offense took flight and his receiving corps of Drew Hill, Haywood Jeffires, Ernest Givens and Curtis Duncan totaled unbelievable numbers as they tortured NFL defenses. Head coach Jack Pardee was relieved of his duties 10 games into the 1994 season and with that came the death of the "Run 'N Shoot" offense. New head coach Jeff Fisher moved the offense back to a conventional approach in 1995.

December 30 – Led by backup QB Cody Carlson, who played for the injured Warren Moon (dislocated thumb), the Oilers earn a Wild Card playoff berth by defeating the Pittsburgh Steelers 34-14 in the Astrodome. Carlson completes 22 of 29 passes for 247 yards and three TDs. With the victory, the Oilers end up in a three-way tie for first place with Cincinnati and Pittsburgh in the AFC Central.

1991

January 6 – The Oilers' 1990 season comes to a close as they are eliminated from the playoffs by the Cincinnati Bengals. Houston loses at Riverfront Stadium 41-14 in an AFC Wild Card game.

January 26 – It is announced that Earl Campbell has been voted into the Pro Football Hall of Fame. The announcement is made in Tampa, Florida. Campbell is to be enshrined on July 27.

May 17 – The Oilers and the City of San Antonio formally sign six-year contract which will allow the Oilers to hold training camp there. Trinity University is chosen as the host school.

September 16 – In a pre-game ceremony, Earl Campbell receives his Hall of Fame ring from Hall Executive Director Pete Elliott. In the game that follows, the Oilers defeat Kansas City 17-7 to signal the first 3-0 start in franchise history.

October 13 – In a 23-20 victory over the Jets at Giants Stadium, WR Haywood Jeffires ties Charlie Hennigan's 30-year-old team record for receptions in a game with 13 (186 yards). QB Warren Moon completes 35-of-50 passes for 423 yards, which is the fifth-best total in team annals. Also, WR Drew Hill surpasses Hennigan's 410 catches to become the all-time leading receiver in Oiler history.

November 3 – Despite a 16-13 OT loss at Washington, WR Drew Hill moves past WR Ken Burrough's 6,907 receiving yards to become the Oilers' all-time leader in that category.

November 10 – QB Warren Moon establishes career highs for completions (41) and attempts (56) as he throws for 432 yards, which is fourth best in team history, in Oilers' 26-23 OT victory over Dallas. Moon also passes Fran Tarkenton's 47,003 yards and moves into second place behind Ron Lancaster on all-time professional passing yards chart.

December 8 – The Oilers defeat the Steelers 31-6 in the Astrodome as Houston captures its first-ever undisputed AFC Central Division championship. QB Warren Moon throws for 254 yards and becomes just the third QB in NFL history (Miami's Dan Marino, San Diego's Dan Fouts) to have back-to-back 4,000-yard seasons.

December 15 - QB Warren Moon surpasses Dan Marino's NFL record

(378 in 1986) for completions in a season as the Oilers beat the Browns 17-14

December 18 – Eight Oilers (tied NFL-best), including a league-high six starters are named to the AFC team for the February 2 Pro Bowl. The six starters include CB Cris Dishman, DE William Fuller, WR Haywood Jeffires, C Bruce Matthews, G Mike Munchak and LB Al Smith. DT Ray Childress and QB Warren Moon are also named to the squad although Childress was eventually unable to play because of a back/rib injury.

December 21 – WR Haywood Jeffires becomes just the fifth player in NFL history to record 100 receptions in a single season despite the Oilers' 24-20 road loss to the Giants. Coupled with Drew Hill's 90 catches, that pair's 190 represents the most receptions by two teammates in one season in league annals. In addition, QB Warren Moon eclipses Dan Marino's NFL record (623 in 1986) for attempts in a season. DE William Fuller registers his 15th sack of the season and thus becomes the first Oiler ever to lead the conference in that category.

December 29 – The Oilers defeat the New York Jets 17-10 in an AFC Wild Card playoff game before 61,485 fans in the Astrodome. S Bubba McDowell intercepts two key passes inside the Oiler five-yard line to preserve the win.

1992

January 4 – After leading for most of the game, the Oilers end up losing a 26-24 decision to the Denver Broncos in an AFC Divisional Playoff game in front of 75,301 fans at Mile High Stadium. PK David Treadwell's 28-yard field goal with 16 seconds left in the game proves to be the deciding points. The loss mars a great performance by Oiler QB Warren Moon, who completes 75% of his passes (27 of 36) for 325 yards and three touchdowns.

March 6 – The Oilers name Steve Underwood as General Counsel. Underwood joins the Oilers from the Houston firm of Caldwell and Hurst where he has handled most of the team's legal work since 1977.

August 1 – The Oilers defeat the Dallas Cowboys 34-23 in the American Bowl in Tokyo, Japan, which marks Houston's first game outside of the United States

August 31 – The Oilers and QB Warren Moon reach agreement on a new multi-year contract that includes a settlement of a controversial escalator clause.

September 29 – The Oilers sign free agent WR Webster Slaughter to a two-year contract. Slaughter had been one of four players who were declared free agents by a Minneapolis judge on September 24.

October 11 – In a 38-24 win at Cincinnati, QB Warren Moon ties a personal best with five TD passes to eclipse George Blanda's team record for career touchdown passes (165, Moon now has 169). Also, WR Haywood Jeffires catches three TD passes to tie the franchise record, and RB Lorenzo White rushes for a career-best 149 yards.

October 18 – QB Warren Moon becomes the leading passer in professional football history by surpassing Ron Lancaster's 50,535 yards (in 19 years). After the Oilers' heartbreaking 27-21 loss at Denver, Moon now has 50,589 yards. Moon's total, accumulated in less than 15 seasons, includes 21,228 yards in the CFL and 29,361 yards in the NFL.

November 15 – In Houston's 17-13 win at Minnesota, QB Warren Moon suffers a fractured upper left arm on a fourth quarter hit by Viking S Vencie Glenn and misses the next five games. Despite the injury, Moon becomes just the 14th NFL QB to surpass 30,000 passing yards as he accomplishes that faster (125 games) than any player in league history except for Miami's Dan Marino (114 games).

November 26 – Subbing for the injured Warren Moon, QB Cody Carlson throws for a career-high 338 yards as the Oilers defeat the Lions 24-21 on Thanksgiving Day in Detroit.

December 11 – After being diagnosed with kidney cancer, Offensive Coordinator Kevin Gilbride undergoes surgery for the removal of his cancerous kidney. He misses two games as Receivers Coach Chris Palmer and injured QB Warren Moon help to handle Gilbride's game day responsibilities.

December 23 – An NFL-best nine Oilers earn Pro Bowl honors with four players designated as starters for the February 7 game. The starters include WR Haywood Jeffires, C Bruce Matthews, G Mike Munchak and LB Al Smith. The Houston reserves feature DT Ray Childress, WR Curtis Duncan, WR Ernest Givins, QB Warren Moon and RB Lorenzo White. The inclusion of Jeffires, Givins and Duncan represents the first time ever that

HISTORICAL HIGHLIGHTS

three receivers from the same team have been designated as Pro Bowlers. **December 20 –** Shortly after their exciting, come-from-behind 17-14 win at Cleveland, the Oilers learn that they have clinched a playoff berth for the sixth straight season. That represents the longest current post-season streak in the NFL.

December 27 – As Houston routs Buffalo 27-3 in the regular season finale, WR Haywood Jeffires catches six passes to finish with 90 receptions. He thus leads the AFC in that category for the third straight season, becoming only the second player since the 1970 AFL-NFL merger to accomplish that feat.

1993

January 3 – The Oilers lose a 41-38 OT decision at Buffalo in an AFC Wild Card playoff game. QB Warren Moon completes 36 of 50 passes for 371 yards and four first-half touchdowns.

January 29 - The Oilers name Buddy Ryan as the team's defensive coordinator.

July 2 – NFL Commissioner Paul Tagliabue rules in a dispute between the Oilers and Washington. Tagliabue completes a trade which sends Washington LB Wilber Marshall to Houston in exchange for the Oilers' thirdround draft choice in 1994 and their fifth-round selection in 1995.

November 21 – RB Gary Brown explodes for 194 rushing yards to lead Houston to its fifth consecutive win, a 27-20 victory at Cleveland. Brown's rushing total is the highest by any AFC back in three years and the most by an Oiler in 13 years. His back-to-back running sum of 360 yards is also the team's best in 13 seasons. Brown becomes the first NFL back in ten years to gain over 100 yards in his first two career starts.

November 28 – In the Oilers' 23-3 Astrodome victory over the Steelers, WR Ernest Givins passes Drew Hill's 480 catches to become Houston's all-time leading receiver.

December 5 – As Houston captures its seventh straight win with a 33-17 home decision over Atlanta, the Oilers' defense forces seven turnovers (including a team record-tying six interceptions) for its highest such total in 16 years.

December 14 – Oilers DT Jeff Alm commits suicide following the death of his best friend in a traffic accident. The Oilers hold a memorial service for their teammate the following day.

December 19 – The Oilers clinch their second outright AFC Central Division championship with a 26-17 win over the Steelers at Three Rivers Stadium. Houston thus cements a playoff berth for the seventh consecutive season, the longest current streak in the NFL. The Oilers also become just the second team since the 1970 AFL-NFL merger to go undefeated within the AFC's Central Division (also 1975 Steelers). Against Pittsburgh, PK Al Del Greco surpasses the team record of 115 points in a single season. **December 28 –** G Mike Munchak establishes an Oiler record by being named to the Pro Bowl for the ninth time (Elvin Bethea had eight appearances).

1994

January 2 – The Oilers close the regular season with their club record 11th consecutive win, a 24-0 shutout of the Jets in the Astrodome. The winning streak is the longest in the NFL in nine years as the Oilers become just the fifth team in league history to close a season with 11 straight victories. The Oilers also set a franchise record with 12 wins for the season and go undefeated in both November and December for just the third time ever. Amazingly, RB Gary Brown finished with 1,002 yards in just eight starts.

January 27 – The Oilers promote Assistant General Manager Floyd Reese to the position of Executive Vice-President/General Manager. Reese succeeds Mike Holovak, who assumes the title of Vice-President/Player Personnel and Scouting.

February 9 – Houston names Jeff Fisher as its new Defensive Coordinator, replacing Buddy Ryan, who left the Oilers to become General Manager/Head Coach of the Arizona Cardinals.

April 13 – The Minnesota Vikings announce that they have reached an agreement to acquire QB Warren Moon from the Oilers in exchange for draft choices.

August 15 – The Oilers defeat the Dallas Cowboys 6-0 before 112,376 fans at Azteca Stadium in Mexico City. The in-house attendance is the largest ever for an NFL game.

September 4 – WR Ernest Givins becomes Oilers' all-time receiving yardage leader, surpassing Drew Hill's mark of 7,477. Givins would end the

season with 7,935 yards on 542 career receptions.

November 6 – G Mike Munchak, who announced his retirement on July 21, 1994 to join the Oilers under the title of Assistant to Football Operations, is honored by Oiler Owner/President K.S. "Bud" Adams, Jr., by having his No. 63 jersey retired at halftime ceremonies of Oilers-Steelers game.

November 14 – After a 1-9 start, Head Coach Jack Pardee and Assistant Head Coach/Offense Kevin Gilbride are relieved of their duties. Jeff Fisher is elevated to title of Head Coach/Defensive Coordinator.

December 24 – Houston closes out season with 24-10 victory over the N.Y. Jets for Fisher's first win as a head coach.

1995

January 5 – Oilers announce that Jeff Fisher will remain as head coach, officially becoming the 15th head coach in franchise history.

January 17 – As his first hire, Fisher brings in Jerry Rhome under the title of Offensive Coordinator.

March 3 – The Oilers jump into the free-agent pool and sign the NFL's all-time leading kickoff returner, Mel Gray. Gray joins the Oilers after successful stints with the Detroit Lions and New Orleans Saints.

March 7 – The team announces five-year contract with KHTV/Channel 39 to broadcast Oilers' preseason games. The pact reunites the team and KHTV, which carried Oilers preseason action in '89.

March 23 – Houston lures in one of the most coveted unrestricted free agents by signing C Mark Stepnoski from the Dallas Cowboys.

March 28 - The Oilers sign veteran QB Chris Chandler from the Rams.

April 22 – With the third overall choice in the draft, Houston selects Alcorn State QB Steve McNair.

July 25 - QB Steve McNair signs contract at press conference held at Oilers' training camp.

August 11 – Tennessee newspaper reports that Nashville Mayor Phil Bredesen is meeting with Oiler officials. Nashville is willing to build new stadium if it will attract a professional team. K.S. "Bud" Adams, Jr. and Bredesen execute an agreement that gives the City of Nashville a 70-day exclusive negotiating period with the Houston Oilers to build a stadium and relocate the team.

August 19 – Oilers-Chargers preseason game is canceled by NFL after field is deemed unplayable for safety reasons.

September 3 – The Oilers travel to Jacksonville and defeat the Jaguars 10-3 in the expansion team's inaugural game.

September 24 – QB Chris Chandler connects on 23 of 26 passes for 352 yards and four touchdowns, leading Oilers to a 38-28 win over the Bengals at Riverfront Stadium. Chandler's 88.46 completion percentage misses the NFL record by one completion. Chandler, who hooked up with rookie WR Chris Sanders on touchdown passes of 58 and 46 yards, is named AFC Offensive Player of the Week.

November 2 – Oilers' long-time equipment assistant Bill "Mojo" Lackey passes away after a massive stroke.

November 5 – Oilers win 37-10 over Browns and dedicate game to "Mojo" and his family. The win marks the Oilers' largest margin of victory at Cleveland since a 40-10 decision on Oct. 12, 1975.

November 12 – K.S. "Bud" Adams, Jr. and the Oilers announce the establishment of the Bill "Mojo" Lackey Memorial Award, which would be given to the player, coach or front office staff member that best exemplifies the qualities of the former equipment assistant. A \$10,000 check is given to the winner to be awarded to charity in his or her name.

November 16 – K.S. "Bud" Adams, Jr. and Nashville Mayor Phil Bredesen sign a relocation agreement to move the Oilers to Tennessee.

December 14 – G Bruce Matthews, S Blaine Bishop, CB Darryll Lewis and C Mark Stepnoski are selected to the Pro Bowl. Matthews sets the Oiler mark for consecutive selections with his eighth consecutive Pro Bowl honor.

December 17 – Paul "Hoss" Noska, equipment assistant, is honored with the first Bill "Mojo" Lackey Memorial Award.

1996

March 26 - Oilers sign veteran WR Willie Davis from the Kansas City Chiefs.

April 20 – After trading down in the first round (from 9th to 17th) to acquire extra picks from Oakland, General Manager Floyd Reese and Head Coach

HISTORICAL HIGHLIGHTS

McNAIR AND GEORGE

First round draft picks in consecutive years, QB Steve McNair (drafted in 1995) and RB Eddie George (drafted in 1996) became the centerpieces of a team that advanced to the playoffs in four of five years (1999, 2000, 2002, 2003). From 1997, McNair's first season as a starter, until Eddie George's final season as a Titan in 2003, the two combined to pull the franchise to new heights, including the team's first Super Bowl appearance (XXXIV).

The duo started in the same backfield 107 times during their seven seasons together and posted a 67-40 record (.626 winning percentage) in those games, and 5-4 in postseason. The 2003 season would be memorable for both as McNair was named Co-MVP of the NFL, becoming only the franchise's second player to garner the honor (Campbell in 1979) and George became the franchise's all-time leading rusher, passing Earl Campbell and becoming only the 17th running back to reach 10,000 career rushing yards.

Each player personified toughness with legendary stories told of McNair returning from injuries to lead his team to victory and George never missing a start in his eight year franchise career - 128 games - which represented the most consecutive starts in NFL history for a running back to start a career.

On June 12, 2019, Titans controlling owner Amy Adams Strunk announced that McNair's No. 9 jersey and George's No. 27 jersey would be retired by the club.

Jeff Fisher execute a trade with the Seattle Seahawks to move back up to the 14th spot in the 1996 draft to select Heisman Trophy winner Eddie George from Ohio State. Sent to the Seahawks in the trade was DT Glenn Montgomery.

April 30 – The National Football League approves the team's relocation to Nashville in a special owners' meeting held in Atlanta, Ga.

May 3 – Adding more weapons to the offense, the Oilers agree to terms with RB Ronnie Harmon from the San Diego Chargers.

May 7 – Voters of Davidson County in Nashville, Tenn., overwhelmingly approve a referendum held to decide on the use of public funding for a new downtown stadium.

October 20 – With a 22-yard field goal, K Al Del Greco sets the club record for most career field goals, surpassing K Tony Zendejas (117).

October 27 – Del Greco kicks the longest field goal in team history with a 56-yarder at the end of the first half versus the 49ers.

November 17 – In a clash with the Miami Dolphins, G Bruce Matthews becomes the Oilers' all-time leader in games played with his 211th contest, breaking Elvin Bethea's mark of 210. Matthews would go on to also set the team marks for most consecutive games played and started.

December 12 – G Bruce Matthews, S Blaine Bishop, C Mark Stepnoski and ST player John Henry Mills are selected to the Pro Bowl. Matthews extends the Oiler mark for consecutive selections (9) and ties G Mike Munchak for most overall selections (9).

December 15 – Oilers play their final game in Houston with a 21-13 loss to the Cincinnati Bengals in the Astrodome.

December 22 – RB Eddie George finishes the 1996 season with 1,368 yards rushing en route to Rookie of the Year accolades. In addition, George's ground totals were only 82 yards shy of RB Earl Campbell's rookie record of 1,450. On this day, George would also help the Oilers to a 24-21 win over the Baltimore Ravens for a franchise-best 6-2 road record.

1997

January 1 – The team promotes linebackers coach Gregg Williams to defensive coordinator.

January 3 – After relieving Jerry Rhome of his duties, the Oilers make wide receivers coach Les Steckel the team's offensive coordinator/quarterbacks

coach.

February 24 – Oilers trade QB Chris Chandler to the Atlanta Falcons for two 1997 draft choices (4th and 6th).

May 3 – City of Nashville holds ground-breaking ceremonies for the team's downtown stadium.

May 8 – After formulating an agreement earlier with Harris County (Houston), K.S. "Bud" Adams, Jr. and Astrodome USA owner Drayton McLane, Jr. reach a settlement for the final year of Oilers' lease at the Astrodome. Under appointed mediator Alice Oliver Parrott, the two sides clear the biggest step in the team's ability to play games in Tennessee for the 1997 season.

June 5 – Oilers reach agreement with Memphis Sports Authority, clearing the way for the team to play its games in the Liberty Bowl.

June 12 – Oilers hold press conference in Nashville to formally announce the club's intention to play the 1997 season in Tennessee, and introduce an inaugural patch and logo which merges the Oilers traditional "Oil derrick" with the Tennessee state flag.

July 18 – Oilers players report to Tennessee State University for their first training camp in the state of Tennessee. Also, Oilers sign DE Kenny Holmes, 1997 first-round selection, to a four-year contract.

July 19 - Oilers sign GM Floyd Reese to a four-year extension running through 2001 season.

August 2 – Oilers play first preseason game of 1997 season at Liberty Bowl in Memphis, falling to the New Orleans Saints 21-12.

August 9 – Oilers play their first ever game at Vanderbilt Stadium, an 18-12 preseason loss to Washington.

August 15 - Oilers move into their temporary training facility in Bellevue.

August 23 – Oilers promote Don MacLachlan to Executive Vice President of Marketing, Broadcasting, and Ticketing.

August 27 - Oilers sign free agent SS Blaine Bishop.

August 31 – Oilers open their inaugural season in the state of Tennessee with a 24-21 overtime win over the Oakland Raiders at Liberty Bowl. RB Eddie George ties Billy Cannon's franchise record for rushing yards in a game with 216 yards on 35 carries. With the game-winning field goal in overtime, K Al Del Greco becomes the Oilers all-time points leader, surpassing George Blanda's total of 596 points.

October 27 - In their first-ever trip to Arizona, the Oilers defeat the Cardinals 41-14.

November 27 – Oilers defeat Dallas 27-14 on Thanksgiving Day in front of a national-television audience. It marked the first regular season game in Texas for the Oilers since their move to Tennessee.

December 11 – G Bruce Matthews, RB Eddie George, and SS Blaine Bishop are selected to the Pro Bowl. Matthews extends the mark for consecutive selections (10) and surpasses G Mike Munchak for most overall selections (9).

December 14 – Oilers fall to the Baltimore Ravens 21-19 in the final game at Baltimore's Memorial Stadium. It marked the second time the Oilers closed the stadium, because on Dec. 18, 1983, the Oilers played at the Baltimore Colts in what would be their final game in Baltimore.

December 21 – Oilers close their inaugural season in Tennessee with an 8-8 record after a 16-6 win over Pittsburgh in Memphis.

1998

February 14 – Oilers agree to terms with free agent WR Yancey Thigpen from Pittsburgh.

February 19 – Oilers agree to terms with free agent P/K Craig Hentrich from Green Bay.

February 24 – Oilers reach agreement with Shelby County Sports Authority and Memphis Park Commission to be released from the final year of their lease at the Liberty Bowl.

March 4 – Oilers and Vanderbilt University reach tentative agreement for the Oilers to play at Vanderbilt Stadium for the 1998 season.

March 11 – Oilers agree to terms with free agent TE Jackie Harris from Tampa Bay.

April 16 – A tornado rips through Nashville, damaging three cranes and 10 portable trailers at the Oilers East Bank Stadium construction site.

April 18 - In the franchise's first draft as the Tennessee Oilers, the club selects WR Kevin Dyson from Utah with its first-round selection (16th

HISTORICAL HIGHLIGHTS

HOUSTON OILERS TO TENNESSEE TITANS

After trying unsuccessfully for many years to construct a deal with the city of Houston for a new football or multi-use stadium, Oilers owner K.S. "Bud" Adams, Jr. decided that moving his franchise to another city might be the only solution left to keep the team financially competitive. In the spring of 1995, research was completed and several cities were identified as desirable for relocation and at the top of the list was Nashville, Tenn.


In the summer of 1995, Adams contacted Nashville's mayor, Phil Bredesen, to see if the city would be interested in having the team relocate to the region. A 70-day exclusive negotiating period was agreed to and in November the two had signed a relocation agreement that would bring the Oilers to Nashville. In April of 1996, the NFL approved the team's relocation and on May 7th, the voters of Davidson County approved a referendum on using public funding for the new downtown stadium.

Dec. 15, 1996 would mark the Oilers final home game at the Astrodome in Houston – a 21-13 loss to Cincinnati in front of 15, 131 fans. In May of 1997, the team reached a settlement with the Astrodome that let them escape the final year of the contract and allowing the team to play the 1997 season in Tennessee.

With the new stadium in Nashville still two years from completion, the team decided to play at Memphis' Liberty Bowl until the stadium was complete. The Tennessee Oilers opened their inaugural season in the state of Tennessee with a 24-21 overtime win over the Oakland Raiders at the Liberty Bowl in front only 30,000 fans.

The Oilers struggled with low attendance throughout the 1997 season and by March of 1998, the Oilers reached an agreement to play the 1998 season at Vanderbilt Stadium in Nashville. Crowds at Vanderbilt Stadium were an improvement from the previous year, but the team could only muster a 3-5 home mark. During the 1998 season, Adams announced the Oilers name would be retired and the team would be renamed the Titans as they entered their new stadium for the 1999 season.

In April of 1999, the team unveiled their new Titans uniforms and in August the team played its first game at Nissan Stadium (named Adelphia Coliseum at the time. The 1999 season ended with the franchise's first Super Bowl berth in the team's 40-year history. A total of 20 players endured the entire odyssey of playing in Houston in 1996, Memphis in 1997, Vanderbilt in 1998 and LP Field in 1999.



Bud Adams presents Nashville Mayor Phil Bredesen with an official team jersey.

overall) in the NFL Draft.

April 23 – Oilers finalize deal to play at Vanderbilt Stadium for the 1998 season

May 15 – Oilers finalize deal to acquire land in MetroCenter for a permanent practice facility to be finished in the summer of 1999.

May 28 – Oilers reach agreement with Tennessee State University to hold the Oilers 1998 Training Camp on TSU's campus. It marks the first time in club history that the Oilers have had consecutive training camps outside the state of Texas.

July 29 – Owner K.S. "Bud" Adams, Jr., listens to the Tennesssee fans and announces that he will change the name of the team. An advisory council is later formed to research names and a "Guess the Name" contest is introduced to fans to gain additional feedback.

Oct. 18 - Oilers win first home game in Nashville, a 44-14 victory over Cincinnati.

Oct. 29 – Former Oiler and nine-time Pro Bowl Guard Mike Munchak is announced among 76 nominees for the Pro Football Hall of Fame.

Sept. 12 – Oilers play first regular season home game in Nashville vs. San Diego Chargers.

Nov. 4 - First Oilers coach, Lou Rymkus, passes away at 78.

Nov. 14 – Oilers owner K.S. "Bud" Adams, Jr., announces that the Oilers will become the "Tennessee Titans" beginning in 1999. "We wanted a new nickname to reflect strength, leadership and other heroic qualities," Adams said.

Dec. 22 – Oilers owner K.S. "Bud" Adams, Jr., unveils new Tennessee Titans logo and colors, featuring the fire of the Titans and exemplifying power, strength, knowledge and excellence. "I feel we have developed a logo that fans throughout the state of Tennessee and around the country will embrace for years to come," Adams said.

Dec. 26 - Oilers era comes to end against Minnesota Vikings.

1999

January 1 – G Bruce Matthews and P Craig Hentrich earn All-Pro honors. **February 8 –** G Bruce Matthews, P Craig Hentrich, RB Eddie George & TE Frank Wycheck represent AFC in Pro Bowl.

February 26 - Steve Walters (WR's) and Jim Washburn (DL) added to coaching staff.

April 13 – Titans unveil new uniforms and helmets before packed crowd at the new stadium.

April 17 – Titans make Florida DE Jevon Kearse their first selection in the 1999 NFL Draft.

May 3 – Veteran players tour stadium and practice facilty. Mr. Adams presents pair of tickets to each stadium worker in appreciation of their hard work

May 3 – George Henshaw promoted to Assistant Head Coach/Running game. Jim Schwartz added to staff as Defensive Assistant/Quality Control Coach

May 8 - Final auditions determine first ever Titans cheerleading squad.

May 13 - 11-time Pro Bowl offensive lineman Bruce Matthews re-signs with team.

May 14 - Stadium lights turned on for 100-hour test.

May 17 - Titans announce that 1999 training camp will be held at Baptist



Eddie George, Frank Wycheck, Craig Hentrich and Blaine Bishop model the Titans' new uniforms in 1999.

HISTORICAL HIGHLIGHTS

HOME SWEET HOME

The newly-named Tennessee Titans opened their new stadium, Adelphia Coliseum (eventually to be named Nissan Stadium) with the regular season opener on Sept. 12, 1999 against the Cincinnati Bengals. The back and forth game would end with the Titans hanging on for a 36-35 win. The win would start a historic streak of 12 consecutive wins to open the new stadium. The 12 consecutive wins were the most in the modern era for a new stadium (Texas Stadium, 9 wins in 1971) and one short of the all-time record by the Buffalo Americans in 1920. The Titans first loss in their new home would come against the Baltimore Ravens on Nov. 12, 2000. The winning streak actually began in the spring of 1998, when a devastating tornado ripped through Nashville, but only gave a glancing blow to the under construction stadium and sparing it from destruction.

Sports Park in Bellevue.

May 18 - Stadium sod is laid down.

July 8 - Adelphia Coliseum name and logo are unveiled at a downtown ceremony.

July 23 - Titans name former Minnesota Senior Vice President Jeff Diamond President and Chief Operating Officer, and agree to terms with former Pittsburgh Pro Bowl guarterback Neil O'Donnell.

July 27 - The Titans sign their first-round draft selection, Florida DE Jevon Kearse, to a multi-year contract.

August 15 - The Tennessee franchise plays its first preseason game under the name Titans, a 22-20 loss at Kansas City. The game is the first in franchise history played in a uniform other than the Oilers.

August 27 - Titans defeat Atlanta, 17-3, in the first preseason game at Adelphia

September 2 - Owner K.S. "Bud" Adams, Jr. and his wife, Nancy, announce the creation of the Tennessee Titans Foundation, an organization established to serve the charitable interests of the state of Tennessee by providing financial Faith Hill sings at inaugural game support and other resources to non-profit of the new stadium. organizations, enriching and strengthening



communities throughout the state. Adams donates \$500,000 to start the foundation.

September 5 - Cornerback Darryll Lewis, the team leader in interceptions in each of the past five seasons, is released.

September 12 - Al Del Greco kicks a 33-yard field goal to lift the Titans to a 36-35 win over Cincinnati in the first regular season game and victory at Adelphia Coliseum. The win, in front of 65,272 fans, is the team's first as the Titans, and quarterback Steve McNair passes for a career-high 341 vards in the victory.

September 26 - The team wins its first road contest as the Titans, a 20-19 victory at Jacksonville sealed by a Samari Rolle interception in the end zone with under a minute remaining.

October 31 - Steve McNair returns after missing five games because of a back injury to lead the Titans to defeat the previously-unbeaten St. Louis Rams, 24-21 at Adelphia Coliseum. McNair is named Miller Lite NFL Player of the Week for his performance in the victory.

December 19 - Tennessee clinches the franchise's first playoff berth since 1993 with a 30-17 win over Atlanta at Adelphia Coliseum.

December 22 - G Bruce Matthews, RB Eddie George, DE Jevon Kearse and TE Frank Wycheck are named to the AFC team for the Pro Bowl. Matthews extends his franchise records for consecutive and overall selections (12), and Kearse becomes the first rookie defensive end selected to the Pro Bowl in AFC history and the first in the NFL since 1978. December 26 - Tennessee defeats Jacksonville for the fourth consecutive time, a 41-14 victory in which Steve McNair throws five touchdown passes. McNair earns his first AFC Offensive Player of the Week and his second Miller Lite NFL Player of the Week honor this season for his efforts. The win completes the first unbeaten home regular season in club history.

2000

January 8 - In a play known as the "Music City Miracle," Kevin Dyson returns a Frank Wycheck lateral on a kickoff return 75 yards for a touchdown, lifting the Titans to a 22-16 victory in the AFC Wild Card playoff game over the Buffalo Bills. The improbable play, which occurred with just 16 seconds remaining in the game, gives the franchise its first playoff win in Tennessee in addition to its first since 1993.

January 16 - Eddie George rushes for 162 yards, including a 68-yard touchdown run, as the Titans defeat the Indianapolis Colts, 19-16, in an AFC Divisional Playoff game at the RCA Dome.



Kevin Dyson races down the sideline in the Music City Miracle.

January 23 - The Titans beat Jacksonville for the third time of the season and fifth consecutive time, using 23 second-half points en route to a 33-14 win at Alltel Stadium in Jacksonville. Steve McNair runs for two touchdowns and Derrick Mason returns a kickoff 80 yards in the win. The win sends Tennessee to its first Super Bowl in franchise history and its first AFC/AFL Championship since 1961.

January 30 - The Titans fall short in their quest to win Super Bowl XXXIV. as Kevin Dyson is stopped one yard short of the end zone on the final play of the game in a 23-16 St. Louis Rams victory.



The Titans battle the Rams at Super Bowl XXXIV in Atlanta.

February 16 - The Titans sign unrestricted free agents LB Randall Godfrey (Dallas) and T Fred Miller (St. Louis).

March 7 - Mike Heimerdinger is named offensive coordinator, replacing Les Steckel.

March 13 - Craig Johnson (quality control/offense) and Ronnie Vinklarek (quality control/defense) are added to the coaching staff, while Jim Schwartz is promoted to linebackers coach.

June 15 - The Titans extend the contract of Head Coach Jeff Fisher and expand his title to Executive Vice President.

July 19 - The Titans extend the contract of RB Eddie George.

August 14 - The Titans host Monday Night Football for the first time since moving to Tennessee. A sell-out crowd of 68,072 at Adelphia Coliseum watch the Titans defeat St. Louis, 30-3, in a preseason Super Bowl XXXIV rematch.

October 16 - The Titans host their first regular season Monday Night Football game at Adelphia Coliseum, a 27-13 victory over the Jacksonville

November 12 - Tennessee's NFL record of 12 consecutive victories to

HISTORICAL HIGHLIGHTS

open a new stadium ends in a 24-23 loss to the Baltimore Ravens.

December 14 – S Blaine Bishop, RB Eddie George, T Brad Hopkins, DE Jevon Kearse, KR Derrick Mason, G Bruce Matthews, CB Samari Rolle and TE Frank Wycheck are named to the AFC team for the Pro Bowl. QB Steve McNair is added as an alternate, giving the Titans nine players on the Pro Bowl roster, the most for the franchise since nine players were selected in 1992.

December 17 – At Cleveland, Bruce Matthews passes brother Clay on NFL games played list at 279 games. Both are honored in pre-game ceremony. **December 25 –** The Titans clinch the AFC Central Division Championship with a 31-0 victory against the Dallas Cowboys, earning a 13-3 record for the second-consecutive season and home-field advantage throughout the playoffs. The defensive unit finishes the season ranked first overall in the NFL.

2001

January 7 – Baltimore defeats the Titans, 24-10, in an AFC Divisional Playoff game at Adelphia Coliseum.

February 1 – Defensive coordinator Gregg Williams is hired as head coach of the Buffalo Bills.

February 2 - Jim Schwartz is promoted to defensive coordinator.

February 6 – Gunther Cunningham, former Kansas City Chiefs head coach, is named assistant head coach defense/linebackers.

February 22 - Everett Withers is named defensive backs coach.

March 2 - The Titans re-sign unrestricted free agent WR/KR Derrick Mason, who set an NFL record in 2000 with 2,690 all-purpose yards.

March 7 – The Titans agree to terms with unrestricted free agent K Joe Nedney from the Carolina Panthers.

March 8 – Former Pro Bowl safety Chuck Cecil is hired as defensive quality control coach.

March 28 – The Titans agree to trade their first pick (29th overall) in the 2001 NFL Draft to the St. Louis Rams for defensive end Kevin Carter.

April 21 – The Titans select DB Andre Dyson with their first selection (2nd round/60th overall) in the 2001 NFL Draft.

May 22 – The NFL announces its plans to realign divisions beginning in 2002, placing the Titans in the new AFC South with the Jacksonville Jaguars, Indianapolis Colts and expansion Houston Texans.

August 4 – Mike Munchak, Titans offensive line coach and former Houston Oilers guard, is inducted in the Pro Football Hall of Fame after being selected for enshrinement on Jan. 27.

September 25 – Former Nashville Kats (Arena Football League) Head Coach Pat Sperduto is hired as director of arena football league operations. **October 7 –** Starting at center in Baltimore, Bruce Matthews plays in his 283rd NFL game and surpasses Jim Marshall for first place on league's all-time list for games played among non-kickers.

December 30 – Eddie George records a season-high 130 yards rushing against Cleveland, marking the 30th 100-yard game of his career. Additionally, George becomes the first RB in franchise history to post 200 career pass receptions.

2002

January 2 – Bruce Matthews is named to his 14th consecutive Pro Bowl, tying him with Merlin Olsen for the most Pro Bowl selections in league history. Jevon Kearse also is selected for the third consecutive year.

April 5 – The team begins its fifth annual Tennessee Titans Caravan. With 16 players plus staff participating, Titans Caravan V goes on to make 64 stops, including 27 schools, in Tennessee, Kentucky and Alabama over a two-week period.

April 20 – The Titans select DT Albert Haynesworth with their first pick (15th overall) in the 2002 NFL Draft.

April 30 – Titans owner K.S. "Bud" Adams announces that he has purchased an expansion Arena Football League team that will begin play in Nashville in 2004. The team will keep the name of the previous AFL team that played in Nashville, the Nashville Kats.

May 15 – The Titans reach an agreement with Citadel Communications to move the Titans' flagship radio station to Nashville's 103 WKDF (103.3 FM).

May 30 - Craig Johnson is promoted to quarterbacks coach. Ned James

is hired as offensive assistant.

June 4 – The Titans reach a tentative agreement with Adelphia Business Solutions to have Adelphia's name removed from the coliseum, pending court approval.

July 15 – Offensive lineman Bruce Matthews officially announces his NFL retirement from the offices of Titans owner K.S. "Bud" Adams, Jr., in Houston, Texas

September 7 – Titans owner Bud Adams unveils his team's PSL Founder's Club display at Coliseum.

December 1 – RB Eddie George becomes franchise's all-time leading rusher, passing Earl Campbell, in victory at New York Giants.

December 8 – Former Titans/Oilers offensive lineman Bruce Matthews is inducted into Titans' Hall of Fame and has his jersey retired during special halftime ceremony during Colts game.

December 22 – Titans clinch inaugural AFC South Division with 28-10 victory at Jacksonville.

December 29 – Titans go undefeated in inaugural AFC South division with 13-3 victory at Houston, securing a first-round bye in playoffs. The Titans become NFL's third team to advance to playoffs after starting their season 1-4.

2003

January 1 – QB Steve McNair finishes third in league MVP voting behind Rich Gannon and Brett Favre.

January 11 – Titans defeat Steelers 34-31 in bruising AFC Divisional Playoff Game.

January 19 – Titans play in franchise's fourth AFC Championship Game, but fall short at Oakland, 41-24.

January 25 – Former Houston Oilers DE Elvin Bethea named to the Pro Football Hall of Fame's 2003 class.

February 3 – Head coach Jeff Fisher coaches the AFC to a 45-20 victory in Pro Bowl.

February 7 – Titans president Jeff Diamond signs a new one-year contract.

April 26 – Titans select CB Andre Woolfolk with their first pick (28th overall) in the 2003 NFL Draft.

Joe Nedney's field goal beats Steelers.

June 25 – Head coach Jeff Fisher agrees to terms on a long-term contract extension.

December 7 – Frank Wycheck becomes the fourth tight end in NFL history to record 500 career receptions in Tennessee's 29-27 loss at home to Indianapolis.

December 7 – WR Derrick Mason catches six passes for 64 yards at home vs. Indianapolis to record his third consecutive 1,000-yard receiving

December 18 – The NFL announces that four Titans are going to the 2004 Pro Bowl – QB Steve McNair (named the starter), along with LB Keith Bulluck, WR Derrick Mason, and P Craig Hentrich. OT Brad Hopkins would later be named to the Pro Bowl as a reserve.

December 21 – QB Steve McNair leads a miraculous comeback at Houston, throwing the game-winning touchdown to Drew Bennett with 17 seconds left in Tennessee's 27-24 victory on the road. In the process, McNair surpasses 3,000 passing yards for the season, joining Warren Moon as only the second QB in franchise history to do so four times.

December 28 – Recently re-signed QB Neil O'Donnell starts following injuries to Steve McNair and Billy Volek. He threw for 232 yards and a pair of touchdowns in Tennessee's season-ending 33-13 victory over the defending Super Bowl Champion Tampa Bay Buccaneers. It marked O'Donnell's last NFL game as he would announce his retirement following the season. Eddie George becomes the 17th running back in NFL history to record 10,000 rushing yards in the team's victory over the Bucs. George rushes for 87 yards to push him over the 1,000-yard rushing mark for the seventh time in his eight NFL seasons. It marked the final regular season game and the final home game for George as a Titan.

HISTORICAL HIGHLIGHTS



Eddie George salutes the fans following his final home game as a Titan.

2004

January 2 – QB Steve McNair named NFL's co-MVP along with Colts QB Peyton Manning. Each player receives 16 votes from a national panel of 50 journalists.

January 3 – Titans defeat Ravens 20-17 in AFC Wild Card Playoff Game in Baltimore. January 10 – Titans fall at New England in AFC Divisional Playoff Game, the coldest playoff game in franchise history (four degrees, minus 10 wind chill).

January 11 – K Gary Anderson, the NFL's all-time leading scorer (2,346 points), announces his retirement after 22 seasons. January 20 – Titans owner K.S. "Bud" Adams re-assumes team president role after Jeff Diamond's contract expires.

January 23 – TE Frank Wycheck announces his retirement from the NFL after 11 seasons in the league.

April 24 – Titans select a league-high 13 players in the 2004 NFL Draft, including three players in the second round (the team



Steve McNair is named NFL co-MVP at the conclusion of the 2003 season.

traded its first-round pick) – TE Ben Troupe, DE Travis LaBoy and DE Antwan Odom.

July 22 - Titans release RB Eddie George.

September 11 – The Titans season opener at Miami is played on Saturday instead of Sunday due to impending Hurricane Ivan. Titans running back Chris Brown rushes for 100 yards in his first NFL start en route to the team's 17-7 victory.

October 11 – On Monday Night Football, Steve McNair quarterbacks the Titans to a 48-27 victory over Green Bay to give him 71 career wins as a starter, surpassing Warren Moon's previous franchise record of 70 victories. The 48 points set a Lambeau Field record for a visiting team. Also in the game, running back Chris Brown carries 27 times for 148 yards and two touchdowns, joining Stump Mitchell (St. Louis Cardinals) and Don Calhoun (New England Patriots) to become the third player in NFL history to gain 100 or more rushing yards in four of his first five NFL starts.

December 13 – Running back Chris Brown totals 91 yards against Kansas City to become the franchise's eighth player to eclipse 1,000 season rushing yards. He finishes the season with 1,067 yards on 220 carries.

December 19 – Titans quarterback Billy Volek becomes fourth quarterback in NFL history to pass for 400 or more yards in two consecutive games after passing for 426 yards against Kansas City (12/13) and 492 yards at Oakland (12/19). The 918-yard total is the second-best two-game total in NFL history behind Phil Simms' record of 945 yards (1985).

2005

January 28 – The Arena Football League's Nashville Kats begin play under owner K.S. "Bud" Adams, Jr., winning 47-38 at the Columbus Destroyers. February 9 – University of Southern California assistant Norm Chow is hired as Titans offensive coordinator after a 32-year career in college football.

February 21 – Titans part ways with six veterans – K Joe Nedney, DE Kevin Carter, CB Samari Rolle, RB/FB Robert Holcombe, T Fred Miller and WR Derrick Mason – due to salary cap concerns.

April 23 – Titans select West Virginia cornerback Adam "Pacman" Jones with the sixth overall pick in the 2005 NFL Draft.

May 6 – Titans owner K.S. "Bud" Adams, Jr. pledges \$600,000 over three years for scholarship program that provides money for college for one student-athlete from every high school in Tennessee.

September 6 – Through his foundation, quarterback Steve McNair organizes a relief drive for victims of Hurricane Katrina. Titans fans respond in droves, arriving at LP Field to fill over 20 tractor trailers worth of goods to be sent to the Gulf Coast region.

September 18 – Titans General Manager Floyd Reese becomes the first GM in team history to record 100 wins as the Titans defeat the Ravens by a score of 25-10.

October 9 – Head Coach Jeff Fisher becomes the 34th coach in NFL history and the first in franchise history to notch 100 wins as the Titans win at Houston by a score of 34-20. Also in the game, quarterback Steve McNair became the 49th player in NFL history and second player in franchise history to reach 25,000 career passing yards.

2006

February 12 – Titans defensive end Kyle Vanden Bosch plays in his first career Pro Bowl. In his first season with the Titans, Vanden Bosch finished fourth in the NFL with 12.5 sacks, the most by a team member since 1999. **February 24 –** K.S. "Bud" Adams, Jr. is inducted into the Tennessee Sports Hall of Fame.

March 13-15 – After a delay to the start of the NFL year due to collective bargaining talks between the league and the NFL Players Association, the Titans strike quickly in the initial days of free agency. They agree to terms with four veteran unrestricted free agents – linebacker David Thornton (Indianapolis), wide receiver David Givens (New England), center Kevin Mawae (N.Y. Jets) and safety Chris Hope (Pittsburgh) – within a three day span.

April 29 – Titans select quarterback Vince Young out of the University of Texas with the third overall pick in the 2006 NFL Draft.

June 6 – Titans and Louisiana Pacific Corporation reach an agreement on a new naming rights sponsorship that calls for the team's home stadium to be named LP Field. LP obtains the naming rights for 10 years.

June 9 – Titans trade quarterback Steve McNair to the Baltimore Ravens in exchange for a fourth-round draft choice in 2007.

June 14 – Offensive tackle Brad Hopkins announces his retirement from the NFL. Hopkins retires after playing in 194 games, the third-most in franchise history at the time (Matthews, Bethea). His 188 starts were the second-most in team history for an offensive lineman (Matthews).

July 29 - Titans sign first-round pick, QB Vince Young.

August 26 – Steve Underwood promoted to Senior Executive Vice President/Chief Operating Officer.

September 3 – Titans bring back Robaire Smith after the defensive tackle was waived by Houston.

August 5 – Former Houston Oilers QB Warren Moon is inducted into the Pro Football Hall of Fame.

November 26 – Trailing 21-0 entering the fourth quarter, Vince Young leads the Titans to 24 unanswered points, posting the largest comeback by a rookie QB in NFL history. Rob Bironas' 49-yard field goal caps the stunning victory over the Giants at LP Field.

December 3 – Rob Bironas kicks franchise-long 60-yard field goal to beat the Colts, 20-17, at LP Field. The 60-yarder tied Steve Cox and Morten Andersen for the fourth-longest field goal in NFL history.

December 10 – Vince Young returns to his hometown and runs for a 39-yard touchdown in overtime to defeat the Texans, 26-20, at Reliant Stadium.

December 31 – Titans exercise 2007 option on head coach Jeff Fisher's contract.

2007

January 3 – Vince Young named the Associated Press Offensive Rookie of the Year.

HISTORICAL HIGHLIGHTS

January 5 – After 13 seasons at the helm, Floyd Reese resigns as general manager of the Titans.

February 1 - Vince Young named Diet Pepsi NFL Rookie of the Year.

February 3 – Former offensive lineman Bruce Matthews becomes the first franchise player that wore the Titans uniform to be voted into the Pro Football Hall of Fame.

February 10 – Vince Young becomes the first rookie quarterback in NFL history to play in the Pro Bowl.

February 12 – Titans name former Oilers safety Mike Reinfeldt the team's new General Manager.

February 28 – Vincent Marino hired from NFL office as Senior Director of Football Administration.

April 10 - NFL suspends Adam "Pacman" Jones for 2007 season.

April 23 - Titans hire Lake Dawson as Director of Pro Personnel.

April 28 – Titans select Texas DB Michael Griffin with the 19th overall pick in the NFL Draft.

May 3 – Titans announce they will conduct 2007 training camp at Baptist Sports Park.

August 4 - Bruce Matthews inducted into Pro Football Hall of Fame.

August 4 – NFL Commissioner Roger Goodell visits Titans training camp. **September 24** – Keith Bulluck intercepts a career-high three passes as the Titans cruise to a 31-14 victory at New Orleans on Monday Night Football. **October 21** – Rob Bironas kicks an NFL-record eight field goals, including a game-winning 29-yarder, as the Titans defeat the Houston Texans 38-36 at Reliant Stadium.

December 30 – Titans win last three regular season games, including a 16-10 victory at Indianapolis in the season finale to clinch the AFC's final playoff spot and the team's first postseason berth since 2003.

2008

January 6 – Vince Young becomes the youngest quarterback in franchise history to start in playoffs as the Titans fall 17-6 at San Diego in an AFC Wild Card game.

January 15 - Titans release offensive coordinator Norm Chow of his duties.

January 17 - Titans hire Mike Heimerdinger as offensive coordinator.

February 10 – Albert Haynesworth, Kyle Vanden Bosch and Rob Bironas play in Pro Bowl.

February 20 – Titans use franchise tag on DT Albert Haynesworth.

February 27 – Titans agree to terms with WR Justin Gage to long-term contract.

March 6 – Titans sign former Eagles DE Jevon Kearse as unrestricted free agent.

March 12 – Titans sign former Jets WR Justin McCareins as an unrestricted free agent.

March 27 – Veteran guard Benji Olson announces retirement after 10 NFL seasons.

April 5 - Titans unveil new logo to celebrate team's 10th anniversary.

April 17 - Titans hold press conference honoring retirement of former franchise QB Steve McNair.

April 26 – Titans select East Carolina RB Chris Johnson with first pick (24th overall) in NFL Draft.

April 26 – Titans trade CB Pacman Jones to Dallas Cowboys for fourth-round draft pick and additional considerations (resulted in 4th-round pick in 2009 from Titans to Cowboys).

July 25 – The Titans reach a one-year contract agreement with franchised free agent defensive tackle Albert Haynesworth.

September 7 – On the same day Titans owner K.S. "Bud" Adams, Jr. is added to the Titans/Oilers Hall of Fame, he unveils a Titans/Oilers Ring of Honor at LP Field during the season opener against Jacksonville. The initial members of the Ring of Honor include Adams, Elvin Bethea, George Blanda, Earl Campbell, Mike Holovak, Ken Houston, Mike Munchak, Jim Norton, Warren Moon and Bruce Matthews.

September 21 – Cornerback Cortland Finnegan sets a club record with a 99-yard INT return for a TD in a win against the Houston Texans.

September 28 – A 30-17 victory over the Minnesota Vikings at LP Field gives the Titans four consecutive wins to open the season for the first time in franchise history.

October 19 – In a 34-10 victory at Kansas City, the Titans set a franchise rushing record with 332 rushing yards, including 168 yards by Chris Johnson and 149 yards by LenDale White.

October 27 – At halftime of a Monday night game against the Colts at LP Field, the Titans induct Steve McNair, Eddie George and Frank Wycheck to the Titans/Oilers Hall of Fame and the Ring of Honor.

November 2 – On a day in which the Titans win in overtime against the Green Bay Packers, the club celebrates its 100th consecutive sellout at LP Field, including every preseason, regular season and playoff game from the time the stadium opened in 1999.



Jevon Kearse celebrates the Titans' 10-0 start in 2008.

November 16 - With a 24-14 win at

Jacksonville, the Titans win their 10th consecutive game to open the 2008 season and their 13th consecutive regular season game dating back to the last three regular season games of 2007.

November 27 – At Detroit on Thanksgiving, the Titans defeat the Lions 47-10, the team's seventh-highest margin of victory of all-time and Detroit's highest margin of defeat on Thanksgiving.

December 7 – The Titans clinch the AFC South title with a 28-9 victory over the Cleveland Browns at LP Field. It is the ninth division crown in club history.

December 16 – Six Titans are selected to the Pro Bowl – center Kevin Mawae, left tackle Michael Roos, running back Chris Johnson, defensive tackle Albert Haynesworth, safety Chris Hope and cornerback Cortland Finnegan. Additionally, quarterback Kerry Collins and safety Michael Griffin are named to the roster at a later date as alternates.

December 31 – The Titans defeat the Pittsburgh Steelers 31-14 to secure home-field advantage throughout the AFC Playoffs and tie the franchise record for most regular season wins (13).

2009

February 1 – Nancy Adams, co-owner, vice chairman of the board and wife of K.S. "Bud" Adams, Jr., passes away in Houston at the age of 84.

February 12 – Chuck Cecil is elevated from secondary coach to defensive coordinator, replacing Jim Schwartz, who was hired as head coach by the Detroit Lions.

February 27 – The Titans re-sign unrestricted free agent quarterback Kerry Collins.

April 1 – The Titans unveil a new logo to celebrate the club's 50th season, incorporating the Oilers' oil derrick logo with the fireball logo and the number 50.

 ${\bf March\ 2}$ – The Titans sign unrestricted free agent wide receiver Nate Washington from the Pittsburgh Steelers.

April 25 – The Titans select Rutgers WR Kenny Britt with the 24th overall selection in the 2009 NFL Draft, the first of 11 Titans draft choices.

July 4 – Former Titans quarterback Steve McNair is shot and killed in Nashville.

July 8-9 – The Titans open LP Field to the public for fans to pay their respects to Steve McNair. On July 9, a memorial service is held at Mt. Zion Baptist Church in Whites Creek, Tenn.

July 11 – After a funeral service at Reed Green Coliseum in Hattiesburg, Miss., Steve McNair's body is laid to rest at Griffith Cemetery, approximately 20 miles from his home in Mt. Olive, Miss.

August 3 – The Titans celebrate the 50th anniversary (Aug. 3, 1959) of K.S. "Bud" Adams, Jr.'s announcement of Houston's entry in the American Football League.

August 6 – The Titans announce that they will wear a "9" helmet sticker during the season to honor the late Steve McNair. The sticker appears on the back of the helmet and remains in place throughout the entire 2009 season.

August 9 - In a 21-18 Hall of Fame Game victory over the Buffalo Bills in Canton, Ohio, the Titans debut their 50th anniversary "legacy" uniforms.

HISTORICAL HIGHLIGHTS

They wear the uniforms a total of four times in 2009.

September 10 – The Titans open the season with a 13-10 overtime loss at Pittsburgh in the NFL's Thursday night season opener.

October 18 – The Titans suffer the worst loss in franchise history at New England, losing 59-0 in their sixth consecutive loss to open the season. After a bye the next week, they win five consecutive games and finish at 8-8, becoming the only team in NFL history to win more than six games after starting the season at 0-6.

November 1 – At LP Field, Chris Johnson rushes for 228 yards in a victory over the Jacksonville Jaguars to set a new franchise single-game rushing record.

November 29 – Quarterback Vince Young leads a 99-yard drive in the final minutes of a game against the Arizona Cardinals to give the Titans a 20-17 win at LP Field. Young connects with rookie wide receiver Kenny Britt on a 10-yard touchdown pass as time expires.

2010

January 3 – With a 134-yard rushing performance in the season finale at Seattle, running back Chris Johnson becomes the sixth player in NFL history to reach 2,000 rushing yards in a season. Totaling 2,006 yards on 358 carries, he joined Eric Dickerson, Jamal Lewis, Barry Sanders, Terrell Davis and O.J. Simpson as the only players to accomplish the feat. He also set a new team single-season rushing record (Earl Campbell), and he became the NFL's new single-season leader in total yards from scrimmage (2,509), surpassing Marshall Faulk's former record. The Titans defeat the Seahawks 17-13.



Johnson poses with offensive players and coaches after becoming just the sixth player in NFL history to reach 2,000 yards rushing in a season.

January 13 – Running back Chris Johnson is named Associated Press NFL Offensive Player of the Year.

February 18 – The Titans' all-time leading punter, Craig Hentrich, announces his NFL retirement.

April 22 – The Titans select Georgia Tech defensive end Derrick Morgan with the 16th overall pick in the NFL Draft.

October 24 – The Titans open the season with a 5-2 start after defeating the Philadelphia Eagles 37-19. Wide receiver Kenny Britt amasses the fifthmost receiving yards in franchise history with 225 yards on a career-high seven receptions with three touchdowns.

November 21 – Marc Mariani returns a punt 87 yards for a touchdown against Washington becoming just the second Titans/Oilers player to record a punt return and a kickoff return for touchdowns in the same regular season

2011

January 21 – The Titans release defensive coordinator Chuck Cecil of his

January 28 – The Titans and head coach Jeff Fisher agree to part ways. **February 7** – The Titans name Mike Munchak the 16th head coach in franchise history.

February 8 – The Titans release offensive coordinator Mike Heimerdinger of his duties.

February 12 - The Titans hire Jerry Gray as defensive coordinator.

February 15 - The Titans hire Chris Palmer as offensive coordinator.

March 4 – The Collective Bargaining Agreement between the NFL and the Players Association expires.

March 11 – NFL players are locked out of team facilities due to the collective bargaining stalemate between the clubs and NFL Players Association.

April 28 – The Titans select Washington quarterback Jake Locker with the eighth overall pick in the NFL Draft.

July 25 - The lockout ends after a new CBA is reached.

July 28 - The Titans terminate quarterback Vince Young's contract.

July 29 – On the day players report to training camp, the Titans sign unrestricted free agent quarterback Matt Hasselbeck. In total, within a week of the lockout ending, the Titans sign contracts with nine draft choices, 14 rookie free agents, three restricted free agents and eight unrestricted free agents.

September 1 – The Titans and Chris Johnson agree to terms on a new, multi-year contract, ending the running back's holdout.

September 18 – Mike Munchak notches his first victory as a head coach as the Titans defeat the Baltimore Ravens 26-13 at LP Field.

October 19 – The Titans and Nashville Mayor Karl Dean announce proposed renovation plans for LP Field, including much larger and sharper video screens, a greatly enhanced sound system, elevators to provide service for upper deck seat holders, and general improvements to LP Field infrastructure. The team announces that the improvements would not require new revenues, but instead will be covered by user fees already being collected.

December 7 – Metro Council approves a bond issuance of up to \$28 million to finance renovations at LP Field.

2012

January 1 – With a 23-22 victory in the season finale at Houston, the franchise records its 400th all-time win in the regular season and playoffs, all under the ownership of K.S. "Bud" Adams, Jr. In the victory, Matt Hasselbeck eclipses 3,500 passing yards on the season and Nate Washington reaches the 1,000-yard receiving mark. Additionally, Chris Johnson records 1,000 rushing yards for the fourth consecutive season.

January 18 – The Titans elevate Mike Reinfeldt to senior executive vice president/chief operating officer and Ruston Webster to executive vice president/general manager. Lake Dawson is promoted to vice president of player personnel.

February 4 – Titans Owner K.S. "Bud" Adams, Jr. is named the first winner of the NFL's Salute To Service Award. Adams is recognized at the NFL Honors event for his outstanding efforts in supporting U.S. service members and veterans.

March 5 – The Titans use the franchise tag on safety Michael Griffin, who was scheduled to become an unrestricted free agent on March 13.

April 26 – The Titans select Baylor wide receiver Kendall Wright with the 20th overall pick in the 2012 NFL Draft.

June 19 – The Titans reach an agreement with franchise player Michael Griffin on a long-term contract.

July 30 – Wide receiver O.J. Murdock is found dead in Tampa, Fla., of a self-inflicted wound.

August 3 – Former Titans linebacker Keith Bulluck announces his retirement from the NFL during a press conference at Baptist Sports Park. **September 9 –** Quarterback Jake Locker records his first career NFL start, as the Titans fall to the Patriots 34-13 in the season opener.

September 23 – In a 44-41 overtime victory over the Detroit Lions, the Titans become the first team in NFL history to score five touchdowns of 60 yards or longer in a game, reaching the end zone on a punt return by Tommie Campbell, a kickoff return by Darius Reynaud, a fumble return by Alterraun Verner and touchdown receptions by Jared Cook and Nate Washington. Locker passes for 378 yards in his first career win as a starter. November 26 – The Titans dismiss offensive coordinator Chris Palmer and name quarterbacks coach Dowell Loggains as the new offensive coordinator.

December 17 – In a 14-10 victory over the New York Jets on *Monday Night Football*, Chris Johnson sets a franchise record with a 94-yard touchdown run.

HISTORICAL HIGHLIGHTS

December 30 – The Titans defeat the Jacksonville Jaguars 38-20 and become the first team in NFL history with two punt return touchdowns (both by Darius Reynaud) and two interception return touchdowns (both by Zach Brown) in the same game. They also become only the second team in NFL history with four total return touchdowns in a game.

December 31 – Mike Reinfeldt is dismissed as senior executive vice president/chief operating officer.

2013

February 2 – Former Oilers defensive tackle Curley Culp is selected for enshrinement in the Pro Football Hall of Fame.

February 7 – The Titans add Gregg Williams to the coaching staff as senior assistant/defense.

March 14 – The Titans sign tight end Delanie Walker as an unrestricted free agent from the San Francisco 49ers.

April 1 - Former Oilers head coach Jack Pardee passes away.

April 25 – The Titans select Alabama guard Chance Warmack with the 10th overall pick in the 2013 NFL Draft.

July 11 – Titans team headquarters is renamed Saint Thomas Sports Park after Saint Thomas Hospital announces it is renaming its Baptist Hospital properties

October 18 - Former Oilers head coach Bum Phillips passes away.

October 21 – At his home in Houston, Titans Founder, Owner, Chariman of the Board, President and CEO K.S. "Bud" Adams, Jr. passes away from natural causes at the age of 90. Called a "pioneer and innovator" by NFL Commissioner Roger Goodell upon his death, Adams was in his 54th year leading the organization.

October 28 - K.S. "Bud" Adams, Jr. is entombed at Forest Park Westheimer Cemetery in Houston.

October 29 – The Titans announce Tommy Smith will be team president and chief executive officer; Susie Adams Smith and Amy Adams Hunt will serve as co-chairpersons; and Kenneth Adams IV will join the Titans board as a director.

2014

January 4 – The Titans and head coach Mike Munchak agree to part ways. January 13 – San Diego Chargers offensive coordinator and former Arizona Cardinals head coach Ken Whisenhunt is hired as the 17th head coach in Titans/Oilers history.

April 4 - The Titans release running back Chris Johnson.

May 8 - The Titans select Michigan tackle Taylor Lewan with the 11th overall pick in the 2014 NFL Draft.

2015

March 20 – President and CEO Tommy Smith announces he is retiring from that role. The Titans begin the search process for a new team CEO/ president and install Steve Underwood as interim president.

April 30 – The Titans select Oregon quarterback Marcus Mariota with the second overall pick in the 2015 NFL Draft.

June 25 – The Titans and Nissan announce a 20-year agreement to rename the team's home venue Nissan Stadium.

September 1 – Following a bout with cancer, 85-year-old Titans scout C.O. Brocato dies. Brocato spent 40 years with the organization after joining the club in 1975.

September 13 – Quarterback Marcus Mariota makes his regular season debut, completing 13 of 15 passes for 209 yards with four touchdowns and no interceptions (158.3 passer rating). He becomes the second rookie in NFL history to throw four touchdown passes in a season opener, joining Fran Tarkenton (1961).

November 3 – The Titans relieve head coach Ken Whisenhunt of his duties and name assistant head coach/tight ends Mike Mularkey as interim head coach for the remainder of the season.

2016

January 4 – The Titans relieve general manager Ruston Webster of his duties. Steve Underwood is named as the team's president and chief executive officer on a permanent basis, with the interim tag removed from his title.

January 14 – The Titans hire Tampa Bay Buccaneers director of player personnel Jon Robinson as general manager.

January 16 – Mike Mularkey is named as the 18th head coach in franchise history, taking over the role after serving the final nine games of 2015 as the interim head coach.

April 14 – Two weeks prior to the 2016 NFL Draft, the Titans trade the first overall pick to the Los Angeles Rams. The Titans also deal a fourth-round pick and a sixth-round pick in the deal. In exchange, the Titans receive a first-round pick (15th overall), a pair of second-round picks and a third-round pick in 2016, plus the Rams' 2017 first- and third-rounders.

December 20 – Running back DeMarco Murray, tight end Delanie Walker, tackle Taylor Lewan, outside linebacker Brian Orakpo and defensive tackle Jurrell Casey are named to the Pro Bowl, giving the Titans five or more Pro Bowl selections for the first time since 2008.

2017

January 5 – Jon Robinson is promoted to executive vice president/general manager.

April 27 – The Titans select wide receiver Corey Davis (fifth overall) and cornerback Adoree' Jackson (18th overall) in the first round of the 2017 NFL Draft, marking the first time the team makes two picks in the first round since 1987.

December 19 – Defensive tackle Jurrell Casey, punter Brett Kern and tackle Taylor Lewan are named to the Pro Bowl. Safety Kevin Byard, special teamer Brynden Trawick and tight end Delanie Walker are later named to the squad, giving the Titans five or more Pro Bowl selections in consecutive seasons.

December 31 – The Titans clinch their 22nd playoff berth in franchise history with a 15-10 victory over the Jacksonville Jaguars in the regular season finale at Nissan Stadium.

2018

January 6 – The Titans open the NFL postseason with a 22-21 win over the Kansas City Chiefs at Arrowhead Stadium, giving the franchise its first postseason win since Jan. 3, 2004. After the Titans trailed 21-3 at the start of the second half, their victory tied for the second-largest comeback by a road team in NFL playoff history.

January 15 – The Titans and head coach Mike Mularkey agree to part ways.

January 20 – Houston Texans defensive coordinator Mike Vrabel is hired as the 19th head coach in Titans/Oilers history.

February 3 – Former Oilers outside linebacker Robert Brazile is elected to the Pro Football Hall of Fame (inducted Aug. 4, 2018).

April 4 – In downtown Nashville, the Titans unveil new uniforms in front of an estimated audience of 15,000-20,000 fans. The event marked the first significant uniform alterations for the club since 1999.



April 26 – The Titans select Alabama linebacker Rashaan Evans with the 22nd overall pick in the 2018 NFL Draft.

May 23 - In Atlanta at the annual Spring League Meeting, the NFL announces that the 2019 NFL Draft will take place in Nashville.

HISTORICAL HIGHLIGHTS

September 9 – The Titans and Dolphins open the 2018 season with a seven-hour, 10-minute contest, the longest NFL game since the 1970 merger. The game features two seperate lightning delays that totaled three hours and 59 minutes.

October 21 – The Titans travel to London to face the Los Angeles Chargers at Wembley Stadium. The contest marks the franchise's first regular season game at an overseas location.

December 6 – Running back Derrick Henry sets a franchise record with 238 rushing yards and ties a franchise mark with four rushing touchdowns, including an NFL-record-tying 99-yard rushing score against Jacksonville. **December 20 –** Defensive tackle Jurrell Casey, punter Brett Kern and

tackle Taylor Lewan are named to the Pro Bowl.

2019

February 2 – Former Titans center Kevin Mawae is elected to the Pro Football Hall of Fame (inducted Aug. 3, 2019).

April 25-27 – The 2019 NFL Draft is held in downtown Nashville. Nashville shatters a draft record with more than 600,000 fans attending during the three-day event and sets another draft record with more than 47.5 million television viewers. For the city of Nashville, the event generated a record \$133 million in direct spending, a 79 percent increase over the previous draft in Dallas (\$74 million). The economic impact was another record-breaker at \$224 million, also a 79 percent increase over the \$125 million in 2018.



April 25 – The Titans select Mississippi State defensive lineman Jeffery Simmons with the 19th overall pick in the first round of the 2019 NFL Draft. **June 12 –** Titans controlling owner Amy Adams Strunk announces that the franchise will retire Steve McNair's No. 9 jersey and Eddie George's No. 27 jersey.

July 30 – Titans controlling owner Amy Adams Strunk announces \$450,000 in grant funding to 10 local non-profit organizations in the spaces of education, African American history and culture, social justice, diversionary and re-entry programs, immigrant outreach and domestic violence and sexual assault. The National Museum of African American Music and the NAACP Freedom Fund each receive \$100,000 grants.

September 15 – During a halftime ceremony in a game against the Indianapolis Colts, the Titans retire Steve McNair's No. 9 jersey and Eddie George's No. 27 jersey.

November 13 – The Titans announce plans to begin a 60,000-square-foot expansion of Saint Thomas Sports Park, nearly doubling the footprint of the team's headquarters in Nashville.

December 13 – The Titans hold a groundbreaking ceremony for the expansion of Saint Thomas Sports Park. Controlling owner Amy Adams Strunk is joined by Tennessee Governor Bill Lee and U.S. Senators Lamar Alexander and Marsha Blackburn.

December 29 – The Titans conclude the 2019 season with a 35-14 victory at Houston. They finish the regular season 9-7 and clinch a wild card playoff berth. Derrick Henry rushes for 211 yards (fifth-most in franchise history) and three touchdowns, and in the process, he captures the 2019 NFL rushing title with 1,540 rushing yards. A.J. Brown's 124 yards in the game

make him the franchise's third 1,000-yard rookie receiver (Bill Groman and Ernest Givins).

2020

January 4 – The Titans defeat the New England Patriots 20-13 in a wild card game. Derrick Henry rushes for 182 yards to set a new franchise postseason record.

January 11 – The Titans defeat the Baltimore Ravens 28-12 in a divisional playoff game. Derrick Henry rushes for 195 yards to establish a franchise postseason record for the second consecutive week.



January 19 – The Titans play at Kansas City in their first AFC Championship Game since Jan. 19, 2003. Their playoff run comes to an end with a 35-24 loss to the Chiefs.

March 4 – The Titans Foundation and controlling owner Amy Adams Strunk announce a donation of \$1 million to The Community Foundation of Middle Tennessee following the devastation of an EF-3 tornado that swept through the region on the night of March 2-3. The NFL Foundation also contributes \$250,000. On March 6, Titans players and staff members volunteer with the cleanup and relief effort in Nashville.

March 15 – A new collective bargaining between the NFL and NFL Players Association is ratified. The agreement runs through the 2030 season.

March 15 – The Titans announce a multi-year contract extension with quarterback Ryan Tannehill.

March 16 – The NFL announces the postponement of all in-person offseason programs in response to the coronavirus pandemic. Teams are later given the option of conducting virtual offseason programs but are prohibited from gathering at team facilities for the duration of the offseason. **March 16 –** The Titans place the franchise tag on running back Derrick Henry and later come to terms on a long-term contract agreement.

April 23 – The 2020 NFL Draft is held in a virtual setting with all team personnel and draftees at their own homes due to the COVID-19 pandemic. **May 8 –** The Titans elevate Burke Nihill to team president/CEO after Steve Underwood announces his retirement from a full-time role.

June 11 – Titans controlling owner Amy Adams Strunk adds her voice and the voice of the organization to support the peaceful protests calling for equality and denouncing racism in the wake of the death of George Floyd. "Hearts, minds and institutions need to change throughout our country," she says. "Those who face racism need to be heard, and more importantly, understood by those who haven't listened before ... Hearing our players and coaches speak over the last two weeks has been constructive to this vital discussion. I support our players using peaceful protests and their platforms to advance us as a nation. I would encourage those who haven't thought about these issues before to understand the pain, anger and frustration of the black community. Black lives matter. We should all agree on that."

July 25 - The NFL cancels all 2020 preseason contests and modifies all team's training camps because of safety protocols involving the COVID-19 pandemic. However, the 2020 regular season starts as scheduled.

October 13 - The Titans defeat the Buffalo Bills 42-16 at Nissan Stadium in the NFL's second Tuesday game since 1946. Positive COVID-19 test results force the Titans to close their headquarters on Tuesday, Sept. 29,

HISTORICAL HIGHLIGHTS

and reschedule their game with the Pittsburgh Steelers. The facility does not reopen until Saturday, Oct. 10. Following just three days of in-person activities, the Titans take the field against the previously unbeaten Bills and win convincingly. At the time of the Bills game, the Titans had eight players on their reserve/COVID-19 lists, including five from their active/inactive roster. At the outbreak's peak, there were a total of 14 players on the reserve/COVID-19 lists.

December 18 - The Titans and the City of Nashville announce that they are engaged in formal discussions regarding the future of Nissan Stadium. The discussions aim to secure the Titans' future in Nashville and facilitate the creation of a new Nashville neighborhood surrounding the facility.

2021

January 3 - The Titans clinch the AFC South division crown with a 41-38 victory over the Houston Texans after practice squad call-up kicker Sam Sloman bounces a 37-yard field goal attempt off the right upright and through as time expires in regulation. It gives the Titans their first AFC South championship since 2008. In the victory, Derrick Henry captures his second consecutive NFL rushing title after posting a franchise-record 250 rushing yards. He accumulates 2,027 rushing yards on the 2020 season, making him just the eighth player in NFL history to reach the 2,000-yard rushing mark.



February 6 – Running back Derrick Henry is named Associated Press NFL Offensive Player of the Year.

June 6 – The Titans acquire wide receiver Julio Jones in a trade with the Atlanta Falcons. The Titans send a 2022 second-round pick and a conditional 2023 fourth-round selection to Atlanta in exchange for Jones and a 2023 sixth-round pick.

July 14 – Titans controlling owner Amy Adams Strunk announces that the franchise will add O.A. "Bum" Phillips, Jeff Fisher and Floyd Reese to the team's Ring of Honor during the upcoming season.

HOME/AWAY WIN-LOSS RECORDS

		REGULA	AR SFA	SON	I		REGUL	AR SE	ASON
			RECO					D REC	
Year	w	L	T	Pct.	Year	W	L	T	Pct.
1960	6	1	0	.857	1960	4	3	0	.571
1961	6	1	0	.857	1961	4	2	1	.643
1962	6	1	0	.857	1962	5	2	0	.714
1963	4	3	0	.571	1963	2	5	0	.286
1964	3	4	0	.429	1964	1	6	0	.143
1965	3	4	0	.429	1965	1	6	0	.143
1966	3	4	0	.429	1966	0	7	0	.000
1967	5	2	0	.714	1967	4	2	1	.643
1968	3	4	0	.429	1968	4	3	0	.571
1969	4	2	1	.643	1969	2	4	1	.357
1970	1	6	0	.143	1970	2	4	1	.357
1971	3	3	1	.500	1971	1	6	0	.143
1972	1	6	0	.143	1972	0	7	0	.000
1973	0	7	0	.000	1973	1	6	0	.143
1974		4				4			
	3		0	.429	1974		3	0	.571
1975	5	2	0	.714	1975	5	2	0	.714
1976	3	4	0	.429	1976	2	5	0	.286
1977	5	2	0	.714	1977	3	4	0	.429
1978	5	3	0	.625	1978	5	3	0	.625
1979	6	2	0	.750	1979	5	3	0	.625
1980	6	2	0	.750	1980	5	3	0	.625
1981	5	3	0	.625	1981	2	6	0	.250
1982	1	4	0	.200	1982	0	4	0	.000
1983	2	6	0	.250	1983	0	8	0	.000
1984	2	6	0	.250	1984	1	7	0	.125
1985	4	4	0	.500	1985	1	7	0	.125
1986	4	4	0	.500	1986	1	7	0	.125
1987	5	2	0	.714	1987	4	4	0	.500
1988	7	1	0	.875	1988	3	5	0	.375
1989	6	2	0	.750	1989	3	5	0	.375
1990	6	2	0	.750	1990	3	5	0	.375
1991	7	1	0	.875	1991	4	4	0	.500
1992	5	3	0	.625	1992	5	3	0	.625
1993	7	1	0	.875	1993	5	3	0	.625
1994	2	6	0	.250	1994	0	8	0	.000
1995	3	5	0	.375	1995	4	4	0	.500
1996	2	6	0	.250	1996	6	2	0	.750
1997	6	2	0	.750	1997	2	6	0	.250
1998	3	5	0	.375	1998	5	3	0	.625
1999	8	0	0	1.000	1999	5	3	0	.625
2000	7	1	0	.875	2000	6	2	0	.750
2001	3	5	0	.375	2001	4	4	0	.500
2002	6	2	0	.750	2002	5	3	0	.625
2003	7	1	0	.875	2003	5	3	0	.635
2004	2	6	0	.250	2004	3	5	0	.375
2005	3	5	0	.375	2005	1	7	0	.125
2006	4	4	0	.500	2006	4	4	0	.500
2007	5	3	0	.625	2007	5	3	0	.625
2008	7	1	0	.875	2008	6	2	0	.750
2009	5	3	0	.625	2009	3	5	0	.375
2010	3	5	0	.375	2010	3	5	0	.375
2011	5	3	0	.625	2011	4	4	0	.500
2012	4	4	0	.500	2012	2	6	0	.250
2013	3	5	0	.375	2013	4	4	0	.500
2014	1	7	0	.125	2014	1	7	0	.125
2015	1	7	0	.125	2015	2	6	0	.250
2016	5	3	0	.625	2016	4	4	0	.500
2017	6	2	0	.750	2017	3	5	0	.375
2018	6	2	0	.750	2018	3	5	0	.375
2019	4	4	0	.500	2019	5	3	0	.625
2020	5	3	0	.625	2020	6	2	0	.750
Totals:	258	206	2	.557	Totals:	193	269	4	.415

ALL-TIME FRANCHISE TOTALS (REGULAR SEASON ONLY)

	W	L	Т	Pct.	
Totals:	451	475	6	.487	

MONTH-BY-MONTH WIN-LOSS RECORDS

1961 0-0 1-1 2-2-1 4-0 3-0 0 1962 0-0 2-1 2-2 4-0 3-0 0 1963 0-0 2-2 3-1 1-2 0-3 0 1964 0-0 2-1 0-4 0-5 2-0 0 1965 0-0 2-1 2-2 0-4 0-3 0 1966 0-0 2-2 1-3 0-3 0-3 0 1967 0-0 1-2 3-0-1 2-1 3-1 0 1967 0-0 1-3 2-2 2-2 2-2 0 0 1968 0-0 1-3 2-2 2-2 2-2 1-1 0 1979 0-0 0-1 1-1 1-2-1 1-4 0-3 0 1971 0-0 0-2 1-3 1-4 0-4 0-3 0 1971 0-0 0-2 1-3 3-1 0-4	-0 10-4 -0 10-3-1 -0 11-3 -0 6-8 -0 4-10 -0 3-11 -0 9-4-1 -0 7-7 -0 6-6-2 -0 3-10-1 -0 4-9-1 -0 1-13 -0 7-7 -0 10-4 -0 5-9 -0 8-6 -0 10-6 -0 11-5 -0 7-9 -1 1-8 -0 2-14 -0 3-13 -0 5-11 -0 9-6 -0 10-6
1962 0-0 2-1 2-2 4-0 3-0 0 1963 0-0 2-2 3-1 1-2 0-3 0 1964 0-0 2-1 0-4 0-5 2-0 0 1965 0-0 2-1 2-2 0-4 0-3 0 1966 0-0 2-2 1-3 0-3 0-3 0 1967 0-0 1-2 3-0-1 2-1 3-1 0 1968 0-0 1-3 2-2 2-2 2-2 0 0 1968 0-0 1-1 1-2-1 1-4 0-3 0 1 1969 0-0 2-1 2-2 1-2-2 1-1 0 1970 0-0 0-1 1-1 1-2-1 1-4 0-3 0 1971 0-0 0-2 1-3-1 1-4 0-4 0-3 0 1971 0-0 0-2 1-3-1 1-3 3-1	-0 11-3 -0 6-8 -0 4-10 -0 3-11 -0 9-4-1 -0 7-7 -0 6-6-2 -0 3-10-1 -0 4-9-1 -0 1-13 -0 7-7 -0 10-4 -0 5-9 -0 8-6 -0 10-6 -0 11-5 -0 7-9 -1 1-8 -0 2-14 -0 3-13 -0 5-11 -0 9-6
1963 0-0 2-2 3-1 1-2 0-3 0 1964 0-0 2-1 0-4 0-5 2-0 0 1965 0-0 2-1 2-2 0-4 0-3 0 1966 0-0 2-2 1-3 0-3 0-3 0 1967 0-0 1-2 3-0-1 2-1 3-1 0 1968 0-0 1-3 2-2 2-2 2-2 1-1 0 1970 0-0 1-1 1-2-1 1-4 0-3 0 0 1970 0-0 1-1 1-2-1 1-4 0-3 0 0 1971 0-0 0-2 1-3-1 0-4 3-0 0 1971 0-0 0 1-3-1 0-4 3-0 0 1972 0-0 0-2 1-3-1 0-4 3-0 0 1972 0-0 0-2 1-3-1 3-1 2-1 0 0 1972 0-0 <td>-0 6-8 -0 4-10 -0 4-10 -0 3-11 -0 9-4-1 -0 7-7 -0 6-6-2 -0 3-10-1 -0 4-9-1 -0 1-13 -0 1-13 -0 7-7 -0 10-4 -0 5-9 -0 8-6 -0 10-6 -0 11-5 -0 7-9 -1 1-8 -0 2-14 -0 3-13 -0 5-11 -0 9-6</td>	-0 6-8 -0 4-10 -0 4-10 -0 3-11 -0 9-4-1 -0 7-7 -0 6-6-2 -0 3-10-1 -0 4-9-1 -0 1-13 -0 1-13 -0 7-7 -0 10-4 -0 5-9 -0 8-6 -0 10-6 -0 11-5 -0 7-9 -1 1-8 -0 2-14 -0 3-13 -0 5-11 -0 9-6
1964 0-0 2-1 0-4 0-5 2-0 0 1965 0-0 2-1 2-2 0-4 0-3 0 1966 0-0 2-2 1-3 0-3 0-3 0 1967 0-0 1-2 3-0-1 2-1 3-1 0 1968 0-0 1-3 2-2 2-2 2-0 0 1969 0-0 2-1 2-2 1-2-2 1-1 0 1970 0-0 1-1 1-2-1 1-4 0-3 0 1971 0-0 0-2 1-3-1 0-4 3-0 0 1971 0-0 0-2 1-4 0-4 0-3 0 1972 0-0 0-2 1-4 0-4 0-3 0 1973 0-0 0-2 3-1 1-3 3-1 2-1 0 1973 0-0 0-2 3-1 2-3 3-0 0 0	-0 4-10 -0 3-11 -0 9-4-1 -0 7-7 -0 6-6-2 -0 3-10-1 -0 4-9-1 -0 1-13 -0 7-7 -0 10-4 -0 5-9 -0 8-6 -0 10-6 -0 11-5 -0 7-9 -1 1-8 -0 2-14 -0 3-13 -0 5-11 -0 9-6
1965 0-0 2-1 2-2 0-4 0-3 0 1966 0-0 2-2 1-3 0-3 0-3 0 1967 0-0 1-2 3-0-1 2-1 3-1 0 1968 0-0 1-3 2-2 2-2 2-2 2-0 0 1969 0-0 2-1 2-2 1-2-2 1-1 0 1970 0-0 1-1 1-2-1 1-4 0-3 0 1971 0-0 0-2 1-3-1 0-4 3-0 0 1972 0-0 0-2 1-4 0-4 0-3 0 1973 0-0 0-2 1-4 0-4 0-3 0 1974 0-0 1-2 1-3 3-1 2-1 0 1975 0-0 2-0 3-1 2-3 3-0 0 1975 0-0 2-1 2-2 1-4 0-2 0 1977	-0 4-10 -0 3-11 -0 9-4-1 -0 7-7 -0 6-6-2 -0 3-10-1 -0 4-9-1 -0 1-13 -0 7-7 -0 10-4 -0 5-9 -0 8-6 -0 10-6 -0 11-5 -0 7-9 -1 1-8 -0 2-14 -0 3-13 -0 5-11 -0 9-6
1966 0-0 2-2 1-3 0-3 0-3 0 1967 0-0 1-2 3-0-1 2-1 3-1 0 1968 0-0 1-3 2-2 2-2 2-0 0 1969 0-0 2-1 2-2 1-2-2 1-1 0 1970 0-0 1-1 1-2-1 1-4 0-3 0 1971 0-0 0-2 1-3-1 0-4 3-0 0 1972 0-0 0-2 1-4 0-4 0-3 0 1973 0-0 0-3 0-4 1-3 0-3 0 1974 0-0 1-2 1-3 3-1 2-1 0 1975 0-0 2-0 3-1 2-3 3-0 0 1976 0-0 2-1 2-2 1-4 0-2 0 1977 0-0 2-0 1-4 3-1 2-1 0 1978 0-0	-0 3-11 -0 9-4-1 -0 7-7 -0 6-6-2 -0 3-10-1 -0 4-9-1 -0 1-13 -0 1-13 -0 7-7 -0 10-4 -0 5-9 -0 8-6 -0 10-6 -0 11-5 -0 7-9 -1 1-8 -0 2-14 -0 3-13 -0 5-11 -0 9-6
1967 0-0 1-2 3-0-1 2-1 3-1 0 1968 0-0 1-3 2-2 2-2 2-2 2-0 0 1969 0-0 2-1 2-2 1-2-2 1-1 0 1970 0-0 1-1 1-2-1 1-4 0-3 0 1971 0-0 0-2 1-3-1 0-4 3-0 0 1972 0-0 0-2 1-4 0-4 0-3 0 1973 0-0 0-3 0-4 1-3 0-3 0 1974 0-0 1-2 1-3 3-1 2-1 0 1975 0-0 2-0 3-1 2-3 3-0 0 1976 0-0 2-1 2-2 1-4 0-2 0 1977 0-0 2-0 1-4 3-1 2-1 0 1977 0-0 2-0 1-4 3-1 2-1 0 1978	-0 9-4-1 -0 7-7 -0 6-6-2 -0 3-10-1 -0 4-9-1 -0 1-13 -0 1-13 -0 7-7 -0 10-4 -0 5-9 -0 8-6 -0 10-6 -0 11-5 -0 7-9 -1 1-8 -0 2-14 -0 3-13 -0 5-11 -0 9-6
1968 0-0 1-3 2-2 2-2 1-2-2 1-1 0 1970 0-0 1-1 1-2-1 1-4 0-3 0 1971 0-0 0-2 1-3-1 0-4 3-0 0 1972 0-0 0-2 1-4 0-4 0-3 0 1973 0-0 0-3 0-4 1-3 0-3 0 1974 0-0 1-2 1-3 3-1 2-1 0 1975 0-0 2-0 3-1 2-3 3-0 0 1976 0-0 2-1 2-2 1-4 0-2 0 1977 0-0 2-0 1-4 3-1 2-1 0 1978 0-0 2-2 3-2 4-0 1-2 0 1978 0-0 2-2 3-2 3-0 0 0 1979 0-0 4-1 2-2 3-2 3-0 0 1980	-0 7-7 -0 6-6-2 -0 3-10-1 -0 4-9-1 -0 1-13 -0 1-13 -0 7-7 -0 10-4 -0 5-9 -0 8-6 -0 10-6 -0 11-5 -0 7-9 -1 1-8 -0 2-14 -0 3-13 -0 5-11 -0 9-6
1969 0-0 2-1 2-2 1-2-2 1-1 0 1970 0-0 1-1 1-2-1 1-4 0-3 0 1971 0-0 0-2 1-3-1 0-4 3-0 0 1972 0-0 0-2 1-4 0-4 0-3 0 1973 0-0 0-3 0-4 1-3 0-3 0 1974 0-0 1-2 1-3 3-1 2-1 0 1975 0-0 2-0 3-1 2-3 3-0 0 1976 0-0 2-1 2-2 1-4 0-2 0 1977 0-0 2-0 1-4 3-1 2-1 0 1978 0-0 2-2 3-2 4-0 1-2 0 1979 0-0 4-1 2-2 4-0 1-2 0 1980 0-0 3-1 2-2 3-2 3-0 0 1981 0-0	-0 6-6-2 -0 3-10-1 -0 4-9-1 -0 1-13 -0 7-7 -0 10-4 -0 5-9 -0 8-6 -0 10-6 -0 11-5 -0 7-9 -1 1-8 -0 2-14 -0 3-13 -0 5-11 -0 9-6
1970 0-0 1-1 1-2-1 1-4 0-3 0 1971 0-0 0-2 1-3-1 0-4 3-0 0 1972 0-0 0-2 1-4 0-4 0-3 0 1973 0-0 0-3 0-4 1-3 0-3 0 1974 0-0 1-2 1-3 3-1 2-1 0 1975 0-0 2-0 3-1 2-3 3-0 0 1976 0-0 2-1 2-2 1-4 0-2 0 1976 0-0 2-1 2-2 1-4 0-2 0 1977 0-0 2-0 1-4 3-1 2-1 0 1978 0-0 2-2 3-2 3-2 4-0 1-2 0 1978 0-0 4-1 2-2 3-2 3-0 0 0 1980 0-0 3-1 2-2 3-2 3-0 0 0	-0 3-10-1 -0 4-9-1 -0 1-13 -0 1-13 -0 7-7 -0 10-4 -0 5-9 -0 8-6 -0 10-6 -0 11-5 -0 7-9 -1 1-8 -0 2-14 -0 3-13 -0 5-11 -0 9-6
1971 0-0 0-2 1-3-1 0-4 3-0 0 1972 0-0 0-2 1-4 0-4 0-3 0 1973 0-0 0-3 0-4 1-3 0-3 0 1974 0-0 1-2 1-3 3-1 2-1 0 1975 0-0 2-0 3-1 2-3 3-0 0 1976 0-0 2-1 2-2 1-4 0-2 0 1976 0-0 2-1 2-2 1-4 0-2 0 1977 0-0 2-0 1-4 3-1 2-1 0 1978 0-0 2-2 3-2 4-0 1-2 0 1979 0-0 4-1 2-2 3-2 4-0 1-2 0 1980 0-0 3-1 2-2 3-2 3-0 0 0 1981 0-0 2-2 2-2 1-4 2-1 0 0	-0 4-9-1 -0 1-13 -0 1-13 -0 7-7 -0 10-4 -0 5-9 -0 8-6 -0 10-6 -0 11-5 -0 7-9 -1 1-8 -0 2-14 -0 3-13 -0 5-11 -0 9-6
1972 0-0 0-2 1-4 0-4 0-3 0 1973 0-0 0-3 0-4 1-3 0-3 0 1974 0-0 1-2 1-3 3-1 2-1 0 1975 0-0 2-0 3-1 2-3 3-0 0 1976 0-0 2-1 2-2 1-4 0-2 0 1977 0-0 2-0 1-4 3-1 2-1 0 1978 0-0 2-2 3-2 4-0 1-2 0 1978 0-0 2-2 3-2 4-0 1-2 0 1979 0-0 4-1 2-2 4-0 1-2 0 1980 0-0 3-1 2-2 3-2 4-0 1-2 0 1981 0-0 2-2 2-2 1-4 2-1 0 1982 0-0 1-1 0-0 0-2 0-4 0 1983	-0 1-13 -0 7-7 -0 10-4 -0 5-9 -0 8-6 -0 10-6 -0 11-5 -0 7-9 -1 1-8 -0 2-14 -0 3-13 -0 5-11 -0 9-6
1973 0-0 0-3 0-4 1-3 0-3 0 1974 0-0 1-2 1-3 3-1 2-1 0 1975 0-0 2-0 3-1 2-3 3-0 0 1976 0-0 2-1 2-2 1-4 0-2 0 1977 0-0 2-0 1-4 3-1 2-1 0 1978 0-0 2-2 3-2 4-0 1-2 0 1979 0-0 4-1 2-2 4-0 1-2 0 1979 0-0 4-1 2-2 3-2 3-0 0 1980 0-0 3-1 2-2 3-2 3-0 0 1981 0-0 2-2 2-2 1-4 2-1 0 1982 0-0 1-1 0-0 0-2 0-4 0 1983 0-0 0-4 0-5 1-3 1-2 0 1984 0-0	-0 1-13 -0 7-7 -0 10-4 -0 5-9 -0 8-6 -0 10-6 -0 11-5 -0 7-9 -1 1-8 -0 2-14 -0 3-13 -0 5-11 -0 9-6
1974 0-0 1-2 1-3 3-1 2-1 0 1975 0-0 2-0 3-1 2-3 3-0 0 1976 0-0 2-1 2-2 1-4 0-2 0 1977 0-0 2-0 1-4 3-1 2-1 0 1978 0-0 2-2 3-2 4-0 1-2 0 1979 0-0 4-1 2-2 4-0 1-2 0 1980 0-0 3-1 2-2 3-2 3-0 0 1981 0-0 2-2 2-2 1-4 2-1 0 1982 0-0 1-1 0-0 0-2 0-4 0 1983 0-0 0-4 0-5 1-3 1-2 0 1984 0-0 0-5 0-4 2-2 1-2 0 1985 0-0 1-3 2-2 2-2 0-4 0 1986 0-0	-0 7-7 -0 10-4 -0 5-9 -0 8-6 -0 10-6 -0 11-5 -0 7-9 -1 1-8 -0 2-14 -0 3-13 -0 5-11 -0 9-6
1975 0-0 2-0 3-1 2-3 3-0 0 1976 0-0 2-1 2-2 1-4 0-2 0 1977 0-0 2-0 1-4 3-1 2-1 0 1978 0-0 2-2 3-2 4-0 1-2 0 1979 0-0 4-1 2-2 4-0 1-2 0 1980 0-0 3-1 2-2 3-2 3-0 0 1981 0-0 2-2 2-2 1-4 2-1 0 1982 0-0 1-1 0-0 0-2 0-4 0 1983 0-0 0-4 0-5 1-3 1-2 0 1984 0-0 0-5 0-4 2-2 1-2 0 1985 0-0 1-3 2-2 2-2 0-4 0 1986 0-0 1-3 3-1 2-3 3-1 1-2 0 1988	-0 10-4 -0 5-9 -0 8-6 -0 10-6 -0 11-5 -0 7-9 -1 1-8 -0 2-14 -0 3-13 -0 5-11 -0 9-6
1976 0-0 2-1 2-2 1-4 0-2 0 1977 0-0 2-0 1-4 3-1 2-1 0 1978 0-0 2-2 3-2 4-0 1-2 0 1979 0-0 4-1 2-2 4-0 1-2 0 1980 0-0 3-1 2-2 3-2 3-0 0 1981 0-0 2-2 2-2 1-4 2-1 0 1982 0-0 1-1 0-0 0-2 0-4 0 1983 0-0 0-4 0-5 1-3 1-2 0 1984 0-0 0-5 0-4 2-2 1-2 0 1985 0-0 1-3 2-2 2-2 0-4 0 1986 0-0 1-3 0-4 2-3 2-1 0 1987 0-0 1-1 3-1 2-3 3-1 1-2 1988 0-0 <t< td=""><td>-0 5-9 -0 8-6 -0 10-6 -0 11-5 -0 7-9 -1 1-8 -0 2-14 -0 3-13 -0 5-11 -0 9-6</td></t<>	-0 5-9 -0 8-6 -0 10-6 -0 11-5 -0 7-9 -1 1-8 -0 2-14 -0 3-13 -0 5-11 -0 9-6
1977 0-0 2-0 1-4 3-1 2-1 0 1978 0-0 2-2 3-2 4-0 1-2 0 1979 0-0 4-1 2-2 4-0 1-2 0 1980 0-0 3-1 2-2 3-2 3-0 0 1981 0-0 2-2 2-2 1-4 2-1 0 1982 0-0 1-1 0-0 0-2 0-4 0 1983 0-0 0-4 0-5 1-3 1-2 0 1984 0-0 0-5 0-4 2-2 1-2 0 1985 0-0 1-3 2-2 2-2 0-4 0 1986 0-0 1-3 0-4 2-3 2-1 0 1987 0-0 1-1 3-1 2-3 3-1 1-2 1989 0-0 1-2 3-2 3-1 1-2 0 1999 0-0 <t< td=""><td>-0 8-6 -0 10-6 -0 11-5 -0 7-9 -1 1-8 -0 2-14 -0 3-13 -0 5-11 -0 9-6</td></t<>	-0 8-6 -0 10-6 -0 11-5 -0 7-9 -1 1-8 -0 2-14 -0 3-13 -0 5-11 -0 9-6
1978 0-0 2-2 3-2 4-0 1-2 0 1979 0-0 4-1 2-2 4-0 1-2 0 1980 0-0 3-1 2-2 3-2 3-0 0 1981 0-0 2-2 2-2 1-4 2-1 0 1982 0-0 1-1 0-0 0-2 0-4 0 1983 0-0 0-4 0-5 1-3 1-2 0 1984 0-0 0-5 0-4 2-2 1-2 0 1985 0-0 1-3 2-2 2-2 0-4 0 1986 0-0 1-3 0-4 2-3 2-1 0 1987 0-0 1-1 3-1 2-3 3-1 1-2 1989 0-0 1-2 3-2 3-1 1-2 0 1999 0-0 2-2 2-2 2-1 3-2 0 1991 0-0 <t< td=""><td>-0 10-6 -0 11-5 -0 11-5 -0 7-9 -1 1-8 -0 2-14 -0 3-13 -0 5-11 -0 9-6</td></t<>	-0 10-6 -0 11-5 -0 11-5 -0 7-9 -1 1-8 -0 2-14 -0 3-13 -0 5-11 -0 9-6
1979 0-0 4-1 2-2 4-0 1-2 0 1980 0-0 3-1 2-2 3-2 3-0 0 1981 0-0 2-2 2-2 1-4 2-1 0 1982 0-0 1-1 0-0 0-2 0-4 0 1983 0-0 0-4 0-5 1-3 1-2 0 1984 0-0 0-5 0-4 2-2 1-2 0 1985 0-0 1-3 2-2 2-2 0-4 0 1986 0-0 1-3 0-4 2-3 2-1 0 1987 0-0 1-1 3-1 2-3 3-1 1-2 1988 0-0 3-1 3-2 3-1 1-2 0 1989 0-0 1-2 3-2 3-1 2-2 0 1990 0-0 2-2 2-2 2-1 3-2 0 1991 0-0 <t< td=""><td>-0 11-5 -0 11-5 -0 7-9 -1 1-8 -0 2-14 -0 3-13 -0 5-11 -0 9-6</td></t<>	-0 11-5 -0 11-5 -0 7-9 -1 1-8 -0 2-14 -0 3-13 -0 5-11 -0 9-6
1980 0-0 3-1 2-2 3-2 3-0 0 1981 0-0 2-2 2-2 1-4 2-1 0 1982 0-0 1-1 0-0 0-2 0-4 0 1983 0-0 0-4 0-5 1-3 1-2 0 1984 0-0 0-5 0-4 2-2 1-2 0 1985 0-0 1-3 2-2 2-2 0-4 0 1986 0-0 1-3 0-4 2-3 2-1 0 1987 0-0 1-1 3-1 2-3 3-1 1-2 1988 0-0 3-1 3-2 3-1 1-2 0 1989 0-0 1-2 3-2 3-1 2-2 0 1990 0-0 2-2 2-2 2-1 3-2 0 1991 0-0 3-1 4-0 2-2 2-2 0 1992 0-0 <t< td=""><td>-0 11-5 -0 7-9 -1 1-8 -0 2-14 -0 3-13 -0 5-11 -0 5-11 -0 9-6</td></t<>	-0 11-5 -0 7-9 -1 1-8 -0 2-14 -0 3-13 -0 5-11 -0 5-11 -0 9-6
1981 0-0 2-2 2-2 1-4 2-1 0 1982 0-0 1-1 0-0 0-2 0-4 0 1983 0-0 0-4 0-5 1-3 1-2 0 1984 0-0 0-5 0-4 2-2 1-2 0 1985 0-0 1-3 2-2 2-2 0-4 0 1986 0-0 1-3 0-4 2-3 2-1 0 1987 0-0 1-1 3-1 2-3 3-1 0 1988 0-0 3-1 3-2 3-1 1-2 0 1989 0-0 1-2 3-2 3-1 2-2 0 1990 0-0 2-2 2-2 2-1 3-2 0 1991 0-0 3-1 4-0 2-2 2-2 0 1992 0-0 3-1 2-1 2-3 3-1 0 1993 0-0	-0 7-9 -1 1-8 -0 2-14 -0 3-13 -0 5-11 -0 5-11 -0 9-6
1982 0-0 1-1 0-0 0-2 0-4 0 1983 0-0 0-4 0-5 1-3 1-2 0 1984 0-0 0-5 0-4 2-2 1-2 0 1985 0-0 1-3 2-2 2-2 0-4 0 1986 0-0 1-3 0-4 2-3 2-1 0 1987 0-0 1-1 3-1 2-3 3-1 0-2 1988 0-0 3-1 3-2 3-1 1-2 0 1989 0-0 1-2 3-2 3-1 2-2 0 1990 0-0 2-2 2-2 2-1 3-2 0 1991 0-0 3-1 4-0 2-2 2-2 0 1992 0-0 3-1 2-1 2-3 3-1 0 1993 0-0 1-3 2-1 4-0 4-0 1 1994 0-0 <t< td=""><td>-1 1-8 -0 2-14 -0 3-13 -0 5-11 -0 5-11 -0 9-6</td></t<>	-1 1-8 -0 2-14 -0 3-13 -0 5-11 -0 5-11 -0 9-6
1983 0-0 0-4 0-5 1-3 1-2 0 1984 0-0 0-5 0-4 2-2 1-2 0 1985 0-0 1-3 2-2 2-2 0-4 0 1986 0-0 1-3 0-4 2-3 2-1 0 1987 0-0 1-1 3-1 2-3 3-1 0 1988 0-0 3-1 3-2 3-1 1-2 0 1989 0-0 1-2 3-2 3-1 2-2 0 1990 0-0 2-2 2-2 2-1 3-2 0 1991 0-0 3-1 4-0 2-2 2-2 0 1991 0-0 3-1 4-0 2-2 2-2 0 1992 0-0 3-1 2-1 2-3 3-1 0 1993 0-0 1-3 2-1 4-0 4-0 1 1994 0-0	-0 2-14 -0 3-13 -0 5-11 -0 5-11 -0 9-6
1984 0-0 0-5 0-4 2-2 1-2 0 1985 0-0 1-3 2-2 2-2 0-4 0 1986 0-0 1-3 0-4 2-3 2-1 0 1987 0-0 1-1 3-1 2-3 3-1 0 1988 0-0 3-1 3-2 3-1 1-2 0 1989 0-0 1-2 3-2 3-1 2-2 0 1990 0-0 2-2 2-2 2-1 3-2 0 1991 0-0 3-1 4-0 2-2 2-2 0 1992 0-0 3-1 2-1 2-3 3-1 0 1993 0-0 1-3 2-1 4-0 4-0 1 1994 0-0 1-3 2-1 4-0 4-0 1 1995 0-0 2-2 1-3 2-2 2-2 0 1997 1-0	-0 3-13 -0 5-11 -0 5-11 -0 9-6
1985 0-0 1-3 2-2 2-2 0-4 0 1986 0-0 1-3 0-4 2-3 2-1 0 1987 0-0 1-1 3-1 2-3 3-1 0 1988 0-0 3-1 3-2 3-1 1-2 0 1989 0-0 1-2 3-2 3-1 2-2 0 1990 0-0 2-2 2-2 2-1 3-2 0 1991 0-0 3-1 4-0 2-2 2-2 0 1992 0-0 3-1 2-1 2-3 3-1 0 1993 0-0 1-3 2-1 4-0 4-0 1 1994 0-0 1-3 2-1 4-0 4-0 1 1995 0-0 2-2 1-3 2-2 2-2 0 1996 0-0 2-2 3-1 1-3 2-2 2-2 0 1998	-0 5-11 -0 5-11 -0 9-6
1986 0-0 1-3 0-4 2-3 2-1 0 1987 0-0 1-1 3-1 2-3 3-1 0 1988 0-0 3-1 3-2 3-1 1-2 0 1989 0-0 1-2 3-2 3-1 2-2 0 1990 0-0 2-2 2-2 2-1 3-2 0 1991 0-0 3-1 4-0 2-2 2-2 0 1992 0-0 3-1 2-1 2-3 3-1 0 1993 0-0 1-3 2-1 4-0 4-0 1 1994 0-0 1-3 2-1 4-0 4-0 1 1995 0-0 2-2 1-3 2-2 2-2 0 1996 0-0 2-2 3-1 1-3 2-2 2-2 1997 1-0 0-3 3-1 3-2 1-2 0 1998 0-0 <t< td=""><td>-0 5-11 -0 9-6</td></t<>	-0 5-11 -0 9-6
1987 0-0 1-1 3-1 2-3 3-1 0 1988 0-0 3-1 3-2 3-1 1-2 0 1989 0-0 1-2 3-2 3-1 2-2 0 1990 0-0 2-2 2-2 2-1 3-2 0 1991 0-0 3-1 4-0 2-2 2-2 0 1992 0-0 3-1 2-1 2-3 3-1 0 1993 0-0 1-3 2-1 4-0 4-0 1 1994 0-0 1-3 0-4 0-4 1-3 0 1995 0-0 2-2 1-3 2-2 2-2 0 1996 0-0 2-2 3-1 1-3 2-2 2-2 0 1997 1-0 0-3 3-1 3-2 1-2 0 1998 0-0 1-3 2-1 3-2 2-2 0 1999	-0 9-6
1988 0-0 3-1 3-2 3-1 1-2 0 1989 0-0 1-2 3-2 3-1 2-2 0 1990 0-0 2-2 2-2 2-1 3-2 0 1991 0-0 3-1 4-0 2-2 2-2 0 1992 0-0 3-1 2-1 2-3 3-1 0 1993 0-0 1-3 2-1 4-0 4-0 1 1994 0-0 1-3 0-4 0-4 1-3 0 1995 0-0 2-2 1-3 2-2 2-2 0 1996 0-0 2-2 3-1 1-3 2-2 2-2 0 1997 1-0 0-3 3-1 3-2 1-2 0 1998 0-0 1-3 2-1 3-2 2-2 0 1999 0-0 3-0 3-1 3-1 3-1 3-1 2000 <t< td=""><td></td></t<>	
1989 0-0 1-2 3-2 3-1 2-2 0 1990 0-0 2-2 2-2 2-1 3-2 0 1991 0-0 3-1 4-0 2-2 2-2 0 1992 0-0 3-1 2-1 2-3 3-1 0 1993 0-0 1-3 2-1 4-0 4-0 1 1994 0-0 1-3 0-4 0-4 1-3 0 1995 0-0 2-2 1-3 2-2 2-2 0 1996 0-0 2-2 3-1 1-3 2-2 0 1997 1-0 0-3 3-1 3-2 1-2 0 1998 0-0 1-3 2-1 3-2 2-2 0 1999 0-0 3-0 3-1 3-1 3-1 3-1 2000 0-0 2-1 5-0 2-2 4-0 0	-() 111-h
1990 0-0 2-2 2-2 2-1 3-2 0 1991 0-0 3-1 4-0 2-2 2-2 0 1992 0-0 3-1 2-1 2-3 3-1 0 1993 0-0 1-3 2-1 4-0 4-0 1 1994 0-0 1-3 0-4 0-4 1-3 0 1995 0-0 2-2 1-3 2-2 2-2 0 1996 0-0 2-2 3-1 1-3 2-2 0 1997 1-0 0-3 3-1 3-2 1-2 0 1998 0-0 1-3 2-1 3-2 2-2 0 1999 0-0 3-0 3-1 3-1 3-1 1 2000 0-0 2-1 5-0 2-2 4-0 0	
1991 0-0 3-1 4-0 2-2 2-2 0-1 1992 0-0 3-1 2-1 2-3 3-1 0-1 1993 0-0 1-3 2-1 4-0 4-0 1-1 1994 0-0 1-3 0-4 0-4 1-3 0-1 1995 0-0 2-2 1-3 2-2 2-2 0-1 1996 0-0 2-2 3-1 1-3 2-2 0-1 1997 1-0 0-3 3-1 3-2 1-2 0-1 1998 0-0 1-3 2-1 3-2 2-2 0-2 1999 0-0 3-0 3-1 3-1 3-1 1-1 2000 0-0 2-1 5-0 2-2 4-0 0-0	
1992 0-0 3-1 2-1 2-3 3-1 0 1993 0-0 1-3 2-1 4-0 4-0 1 1994 0-0 1-3 0-4 0-4 1-3 0 1995 0-0 2-2 1-3 2-2 2-2 0 1996 0-0 2-2 3-1 1-3 2-2 0 1997 1-0 0-3 3-1 3-2 1-2 0 1998 0-0 1-3 2-1 3-2 2-2 0 1999 0-0 3-0 3-1 3-1 3-1 1-1 2000 0-0 2-1 5-0 2-2 4-0 0	
1993 0-0 1-3 2-1 4-0 4-0 1-1 1994 0-0 1-3 0-4 0-4 1-3 0-0 1995 0-0 2-2 1-3 2-2 2-2 0-1 1996 0-0 2-2 3-1 1-3 2-2 0-1 1997 1-0 0-3 3-1 3-2 1-2 0-1 1998 0-0 1-3 2-1 3-2 2-2 0-1 1999 0-0 3-0 3-1 3-1 3-1 1-1 2000 0-0 2-1 5-0 2-2 4-0 0-1	
1994 0-0 1-3 0-4 0-4 1-3 0 1995 0-0 2-2 1-3 2-2 2-2 0 1996 0-0 2-2 3-1 1-3 2-2 0 1997 1-0 0-3 3-1 3-2 1-2 0 1998 0-0 1-3 2-1 3-2 2-2 0 1999 0-0 3-0 3-1 3-1 3-1 1 2000 0-0 2-1 5-0 2-2 4-0 0	
1995 0-0 2-2 1-3 2-2 2-2 0 1996 0-0 2-2 3-1 1-3 2-2 0 1997 1-0 0-3 3-1 3-2 1-2 0 1998 0-0 1-3 2-1 3-2 2-2 0 1999 0-0 3-0 3-1 3-1 3-1 1 2000 0-0 2-1 5-0 2-2 4-0 0	
1996 0-0 2-2 3-1 1-3 2-2 0 1997 1-0 0-3 3-1 3-2 1-2 0 1998 0-0 1-3 2-1 3-2 2-2 0 1999 0-0 3-0 3-1 3-1 3-1 1 2000 0-0 2-1 5-0 2-2 4-0 0	
1997 1-0 0-3 3-1 3-2 1-2 0 1998 0-0 1-3 2-1 3-2 2-2 0 1999 0-0 3-0 3-1 3-1 3-1 1 2000 0-0 2-1 5-0 2-2 4-0 0	
1998 0-0 1-3 2-1 3-2 2-2 0-1 1999 0-0 3-0 3-1 3-1 3-1 1-2 2000 0-0 2-1 5-0 2-2 4-0 0-0	
1999 0-0 3-0 3-1 3-1 3-1 1- 2000 0-0 2-1 5-0 2-2 4-0 0-	-0 8-8
2000 0-0 2-1 5-0 2-2 4-0 0	-0 13-3
	-0 13-3
	-1 7-9
	-0 11-5
	-0 12-4
	-0 5-11
	-1 4-12
	-0 8-8
	-0 10-6
	-0 13-3
<u>2009</u>	-0 8-8
	-1 6-10
	-0 9-7
	-0 6-10
	-0 7-9
	-0 2-14
	-1 3-13
	-0 9-7
	-0 9-7
	-0 9-7
	-0 9-7
	-0 11-5
TOTALS 1-0 97-107 112-127-4 119-127-2 115-109 7	-5 451-475-6

SITUATIONAL REGULAR SEASON WIN-LOSS RECORD

VS. AFC TEAMS

Total: 351-382-5 Home: 209-161-1 Away: 142-221-4

VS. AFC SOUTH TEAMS

Total: 55-59-0 Home: 30-27-0 Away 25-32-0

VS. AFC NORTH/CENTRAL TEAMS

Total: 121-131-1 Home: 65-61-1 Away: 56-70-0

VS. AFC EAST TEAMS

Total: 91-87-2 Home: 54-32-0 Away: 37-55-2

VS. AFC WEST TEAMS

Total: 86-105-2 Home: 58-42-0 Away: 28-63-2

VS. NFC TEAMS

Total: 98-94-1 Home: 51-46-1 Away: 47-48-0

VS. NFC SOUTH TEAMS

Total: 13-7-0 Home: 6-4-0 Away: 7-3-0

VS. NFC NORTH/CENTRAL TEAMS

Total: 35-25-0 Home: 20-11-0 Away: 15-14-0

VS. NFC EAST TEAMS

Total: 28-31-0 Home: 13-16-0 Away: 15-15-0

VS. NFC WEST TEAMS

Total: 22-31-1 Home: 12-15-1 Away: 10-16-0

MONDAY NIGHT FOOTBALL

Total: 24-18-0 Home: 14-9-0 Away: 10-9-0

WEEK AFTER MNF

Total: 20-22-0 Home: 14-8-0 Away: 6-14-0

SUNDAY NIGHT FOOTBALL

Total: 11-11-0 (ESPN 8-6; TNT 2-2; NBC 1-3) Home: 8-5-0

Away: 3-6-0

TUESDAY FOOTBALL

Total: 1-0-0 (CBS 1-0) Home: 1-0-0 Away: 0-0-0

THURSDAY NIGHT FOOTBALL

Total: 6-10-0 (ABC 2-0; ESPN 1-1; TNT 0-1; NBC 0-2*; NFLN 3-7*^; FOX 1-1^; Amazon 1-1^)

Home: 6-4-0 Away: 0-6-0

*11/16/17 at Pittsburgh was broadcasted on both

NBC and NFLN.

^12/6/18 vs. Jacksonville and 11/12/20 vs. Indianapolis were broadcasted on NFLN, FOX

and Amazon.

FRIDAY FOOTBALL

Total: 0-1-0 (NFLN 0-1)

Home: 0-1-0 Away: 0-0-0

SATURDAY FOOTBALL

Total: 2-2-0 (ABC 1-0, ESPN 0-2, FOX/NFLN

Home: 1-2-0 Away 1-0-0

OVERTIME

Total: 20-21-0 Home: 13-11-0 Away 7-10-0

SEASON OPENERS

Total: 31-29-0 Home: 15-12-0 Away: 16-17-0

LONDON GAMES SERIES

Total: 0-1-0 Home: 0-0-0 Away: 0-1-0

DOMES

Total: 141-142-2

Astrodome (Houston): 113-103-2 AT&T Stadium (Dallas): 2-0-0 Edward Jones Dome (St. Louis): 0-1-0 Ford Field (Detroit): 2-0-0

Georgia Dome (Atlanta): 2-1-0 Kingdome (Seattle): 1-6-0

Lucas Oil Stadium (closed) (Indianapolis): 2-9-0 Mercedes-Benz Stadium (closed) (Atlanta): 1-0

Metrodome (Minneapolis): 1-6-0 NRG Stadium (closed) (Houston): 6-6-0

RCA Dome (Indianapolis): 4-7-0 Silverdome (Detroit): 2-1-0 Superdome (New Orleans): 6-2-0 U.S. Bank Stadium (Minnesota): 1-0

PRIMETIME RESULTS

1982

FRANCHISE RECORD IN PRIMETIME GAMES

Day	Overall	Pct.	Home	Road	
Monday Night	24-18	.571	14-9	10-9	
Tuesday Night	1-0	1.000	1-0	0-0	
Thursday Night	6-10	.375	6-4	0-6	
Friday Night	0-1	.000	0-1	0-0	
Saturday Night	1-2	.333	0-2	1-0	
Sunday Night	11-11	.500	8-5	3-6	
Totals	43-42	.506	29-21	14-21	

PRIMETIME GAMES BY DATE

Year	Date	Opponent	Score	W/L
1970	Mon., Dec. 7	CLEVELAND (ABC)	10-21	L
1972	Mon., Oct. 9	OAKLAND (ABC)	0-34	L
1975	Mon., Nov. 24	PITTSBURGH (ABC)	9-32	L
1976	Mon., Nov. 1	at Baltimore (ABC)	14-38	L
1978	Mon., Oct. 23	at Pittsburgh (ABC)	24-17	W
1978	Mon., Nov. 20	MIAMI (ABC)	35-30	W
1979	Mon., Nov. 5	at Miami (ABC)	9-6	W
1979	Mon., Dec. 10	PITTSBURGH (ABC)	20-17	W
1980	Mon., Sept. 15	at Cleveland (ABC)	16-7	W
1980	Mon., Nov. 10	NEW ENGLAND (ABC)	38-34	W
1980	Thur., Dec. 4	PITTSBURGH (ABC)	6-0	W
1981	Mon., Oct. 26	at Pittsburgh (ABC)	13-26	L
1981	Thur., Dec. 3	CLEVELAND (ABC)	17-13	W

	, 2 000
1988	Sun., Oct. 30
1988	Mon., Nov. 7
1988	Sun., Dec. 4
1989	Mon., Nov. 13
1989	Sat., Dec. 23
1990	Sun., Sept. 16
1990	Mon., Nov. 26
1990	Sun., Dec. 30
1991	Sun., Sept. 8
1991	Mon., Sept. 16
1991	Sun., Nov. 17
1991	Mon., Dec. 2
1992	Mon., Dec. 7
1992	Sun., Dec. 13
1992	Sun., Dec. 27
1993	Sun., Sept. 5
1993	Mon., Oct. 11
1993	Sun., Nov. 28
1994	Sun., Jan. 2
1994	Mon., Oct. 3
1994	Thurs., Oct. 13
1994	Mon., Oct. 24
1994	Mon., Nov. 21
1995	Sun., Nov. 19

Sun., Oct. 6

Mon., Dec. 13

DALLAS (ABC)	7-37	L
WASHINGTON (ESPN)	41-17	W
CLEVELAND (ABC)	24-17	W
PITTSBURGH (ESPN)	34-37	Ĭ
CINCINNATI (ABC)	26-24	w
CLEVELAND (ESPN)	20-24	L
at Pittsburgh (TNT)	9-20	Ĺ
BUFFALO (ABC)	27-24	w
PITTSBURGH (ESPN)	34-14	W
at Cincinnati (TNT)	30-7	W
KANSAS CITY (ABC)	17-7	W
	28-24	W
CLEVELAND (ESPN)		
PHILADELPHIA (ABC)	6-13	L
CHICAGO (ABC)	24-7	W
GREEN BAY (ESPN)	14-16	L
BUFFALO (ESPN)	27-3	W
at New Orleans (TNT)	21-33	L
at Buffalo (ABC)	7-35	L
PITTSBURGH (ESPN)	23-3	W
N.Y. JETS (ESPN)	24-0	W
at Pittsburgh (ABC)	14-30	L
CLEVELAND (TNT)	8-11	L
at Philadelphia (ABC)	6-21	L
N.Y. GIANTS (ABC)	10-13	L
at Kansas City (ESPN)	13-20	L

at Cincinnati (TNT)

W*

30-27

1996

PRI	M	М	3	Q	F۷	П	Т 7	7
		 			, -,- ,			

ļ.			FKI	VI-TUIVI		OFIZ			
1997	Thurs., Dec. 4	at Cincinnati (ESPN)	14-41	L	Sunday	/ Night Games (1	1-11)		
1998	Sun., Nov. 8	at Tampa Bay (ESPN)	31-22	W	1988	Oct. 30	WASHINGTON (ESPN)	41-17	W
1999	Sun., Nov. 7	at Miami (ESPN)	0-17	L	1988	Dec. 4	PITTSBURGH (ESPN)	34-37	L
1999	Thurs., Dec. 9	OAKLAND (ESPN)	21-14	W	1990	Sept. 16	at Pittsburgh (TNT)	9-20	L
2000	Sun., Sept. 3	at Buffalo (ESPN)	13-16	L	1990	Dec. 30	PITTSBURGH (ESPN)	34-14	W
2000	Mon., Oct. 16	JACKSONVILLE (ABC)	27-13	W	1991	Sept. 8	at Cincinnati (TNT)	30-7	W
2000	Mon., Oct. 30	at Washington (ABC)	27-21	W	1991	Nov. 17	CLEVELAND (ESPN)	28-24	W
2000 2001	Mon, Dec. 25	DALLAS (ABC)	31-0 23-31	W L	1992 1992	Dec. 13 Dec. 27	GREEN BAY (ESPN)	14-16 27-3	L W
2001	Sun, Sept. 9 Mon., Oct. 29	MIAMI (ESPN) at Pittsburgh (ABC)	7-34	L	1992	Sept. 5	BUFFALO (ESPN) at New Orleans (TNT)	21-33	VV L
2001	Mon., Nov. 12	BALTIMORE (ABC)	10-16	L	1993	Nov. 28	PITTSBURGH (ESPN)	23-3	w
2001	Sat., Dec. 22	at Oakland (ABC)	13-10	W	1994	Jan. 2	N.Y. JETS (ESPN)	24-0	W
2002	Mon., Dec. 16	NEW ENGLAND (ABC)	24-7	W	1995	Nov. 19	at Kansas Čity (ESPN)	13-20	L
2003	Sun., Sept. 7	OAKLAND (ESPN)	25-20	W	1996	Oct. 6	at Cincinnati (TNT)	30-27	W*
2003	Mon., Dec. 1	at New York Jets (ABC)	17-24	L	1998	Nov. 8	at Tampa Bay (ESPN)	31-22	W
2004	Mon., Oct. 11	at Green Bay (ABC)	48-27	W	1999	Nov. 7	at Miami (ESPN)	0-17	L
2004 2004	Mon., Dec. 13 Sat., Dec. 25	KANSAS CITY (ABC) DENVER (ESPN)	38-49 16-37	L L	2000 2001	Sept. 3 Sept. 9	at Buffalo (ESPN) MIAMI (ESPN)	13-16 23-31	L L
2004	Mon., Sept. 24	at New Orleans (ESPN)	31-14	W	2001	Sept. 9 Sept. 7	OAKLAND (ESPN)	25-20	W
2007	Mon., Nov. 19	at Denver (ESPN)	20-34	L	2007	Dec. 30	at Indianapolis (NBC)	16-10	W
2007	Sun., Dec. 30	at Indianapolis (NBC)	16-10	W	2009	Oct. 11	INDIANAPOLIS (NBC)	9-31	Ĺ
2008	Mon., Oct. 27	INDIANAPOLIS (ESPN)	31-21	W	2018	Dec. 30	INDIANAPOLIS (NBC)	17-33	L
2009	Thurs., Sept. 10	at Pittsburgh (NBC)	10-13	L*	2020	Dec. 27	at Green Bay (NBC)	14-40	L
2009	Sun., Oct. 11	INDIANAPOLIS (NBC)	9-31	L					
2009	Mon., Nov. 23	at Houston (ESPN)	20-17	W		y Night Football	•	40.04	
2009 2010	Fri., Dec. 25 Mon., Oct. 18	SAN DIEGO (NFLN) at Jacksonville (ESPN)	17-42 30-3	L W	1970 1972	Dec. 7 Oct. 9	CLEVELAND (ABC) OAKLAND (ABC)	10-21 0-34	L
2010	Thurs., Dec. 9	INDIANAPOLIS (NFLN)	28-30	VV L	1972	Nov. 24	PITTSBURGH (ABC)	9-32	L L
2012	Thurs., Oct. 11	PITTSBURGH (NFLN)	26-23	W	1976	Nov. 1	at Baltimore (ABC)	14-38	Ĺ
2012	Mon., Dec. 17	N.Y. JETS (ESPN)	14-10	W	1978	Oct. 23	at Pittsburgh (ABC)	24-17	w
2013	Thurs., Nov. 14	INDIANAPÒLIS (ŃFLN)	27-30	L	1978	Nov. 20	MIAMI (ABC)	35-30	W
2014	Mon., Nov. 17	PITTSBURGH (ESPN)	24-27	L	1979	Nov. 5	at Miami (ABC)	9-6	W
2014	Thurs., Dec. 18	at Jacksonville (NFLN)	13-21	L	1979	Dec. 10	PITTSBURGH (ABC)	20-17	W
2015	Thurs., Nov. 19	at Jacksonville (NFLN)	13-19	L	1980	Sept. 15	at Cleveland (ABC)	16-7	W
2016	Thurs., Oct. 27	JACKSONVILLE (NFLN)	36-22 36-22	W	1980	Nov. 10	NEW ENGLAND (ABC)	38-34	W
2017 2017	Mon., Oct. 16 Thurs., Nov. 16	INDIANAPOLIS (ESPN) at Pittsburgh (NBC/NFLN)	30-22 17-40	W L	1981 1982	Oct. 26 Dec. 13	at Pittsburgh (ABC) DALLAS (ABC)	13-26 7-37	L L
2018	Mon., Nov. 5	at Dallas (ESPN)	28-14	W	1988	Nov. 7	CLEVELAND (ABC)	24-17	w
2018	Mon., Nov. 26	at Houston (ESPN)	17-34	L	1989	Nov. 13	CINCINNATI (ABC)	26-24	W
2018	Thurs., Dec.6	JACKSONVILLE (FÓX/NFLN)	30-9	W	1990	Nov. 26	BUFFALO (ABC)	27-24	W
2018	Sun., Dec. 30	INDIANAPOLIS (NBC)	17-33	L	1991	Sept. 16	KANSAS CITY (ABC)	17-7	W
2019	Thur., Sept. 19	at Jacksonville (NFLN)	7-20	L	1991	Dec. 2	PHILADELPHIA (ABC)	6-13	L
2020	Mon., Sept. 14	at Denver (ESPN)	16-14	W	1992	Dec. 7	CHICAGO (ABC)	24-7	W
2020 2020	Tues., Oct. 13 Thurs., Nov. 12	BUFFALO (CBS) INDIANAPOLIS (FOX/NFLN)	42-16 17-34	W L	1993 1994	Oct. 11 Oct. 3	at Buffalo (ABC)	7-35 14-30	L L
2020	Mon., Dec. 27	at Green Bay (NBC)	14-40	L	1994	Oct. 24	at Pittsburgh (ABC) at Philadelphia (ABC)	6-21	L
2020	Wort., DCC. 27	at Orcert Day (INDO)	14-40	_	1994	Nov. 21	N.Y. GIANTS (ABC)	10-13	Ĺ
	D	Y DAY OF WEEK			2000	Oct. 16	JACKSONVILLE (ABC)	27-13	W
Tuocday	Night Games (1-0)				2000	Oct. 30	at Washington (ABC)	27-21	W
2020	Oct. 13	BUFFALO (CBS)	42-16	W	2000	Dec. 25	DALLAS (ABC)	31-0	W
2020	001. 10	BOT 17/20 (OBO)	72 10	**	2001	Oct. 29	at Pittsburgh (ABC)	7-34	L
Thursday	y Night Games (6-1	10)			2001	Nov. 12	BALTIMORE (ABC)	10-16	L
1980	Dec. 4	PITTSBURGH (ABC)	6-0	W	2002 2003	Dec. 16 Dec. 1	NEW ENGLAND (ABC) at New York Jets (ABC)	24-7 17-24	W L
1981	Dec. 3	CLEVELAND (ABC)	17-13	W	2003	Oct. 11	at Green Bay (ABC)	48-27	W
1994	Oct. 13	CLEVELAND (TNT)	8-11	L	2004	Dec. 13	KANSAS CITY (ABC)	38-49	Ľ
1997 1999	Dec. 4	at Cincinnati (ESPN)	14-41	L	2007	Sept. 24	at New Orleans (ESPN)	31-14	W
2009	Dec. 9 Sept. 10	OAKLAND (ESPN) at Pittsburgh (NBC)	21-14 10-13	W L*	2007	Nov. 19	at Denver (ESPN)	20-34	L
2010	Dec. 9	INDIANAPOLIS (NFLN)	28-30	L	2008	Oct. 27	INDIANAPOLIS (ESPN)	31-21	W
2012	Oct. 11	PITTSBURGH (NFLN)	26-23	W	2009	Nov. 23	at Houston (ESPN)	20-17	W
2013	Nov. 14	INDIANAPOLIS (NFLŃ)	27-30	L	2010	Oct. 18	at Jacksonville (ESPN)	30-3	W
2014	Dec. 18	at Jacksonville (NFLN)	13-21	L	2012 2014	Dec. 17 Nov. 17	N.Y. JETS (ESPN) PITTSBURGH (ESPN)	14-10 24-27	W
2015	Nov. 19	at Jacksonville (NFLN)	13-19	L	2014	Oct. 16	INDIANAPOLIS (ESPN)	36-22	W
2016	Oct. 27	JACKSONVILLE (NFLN)	36-22	W	2017	Nov. 5	at Dallas (ESPN)	28-14	W
2017	Nov. 16	at Pittsburgh (NBC/NFLN)	17-40	L	2018	Nov. 26	at Houston (ESPN)	17-34	Ĺ
2018 2019	Dec. 6 Sept. 19	JACKSONVILLE (FOX/NFLN) at Jacksonville (NFLN)	30-9 7-20	W L	2020	Sept. 14	at Denver (ÈSPN)	16-14	W
2019	Nov. 12	INDIANAPOLIS (FOX/NFLN)	17-34	L					
			🕶	_	* Overti	me			
Friday N	ight Games (0-1)								
2009	Dec. 25	SAN DIEGO (NFLN)	17-42	L					

L

W

20-24

13-10

16-37

Saturday Night Games (1-2) 1989 Dec. 23

Dec. 22

Dec. 25

2001

2004

CLEVELAND (ESPN) at Oakland (ABC) DENVER (ESPN)

OVERTIME HISTORY

OVERTIME WIN-LOSS TOTALS

Won/Loss Record: 22-24 (14-13 home, 8-11 road) **Coin Toss Record:** 19-27 (13-15 home, 6-12 road)

Record when winning coin toss: 12-7 Record when losing coin toss: 10-17

From 1960–1969, the Oilers were members of the American Football League, which did not have overtime in regular season games. The National Football League did not institute overtime in regular season games until 1974.

In 2010, overtime rules were amended for the postseason to a modified sudden death format, guaranteeing at least one possession for each club if the receiving team fails to score a touchdown on its first overtime possession. In 2012, the format was adopted for regular season games as well.

OVERTIME CAPSULES

*December 23, 1962 - DALLAS 20, at Houston 17: Texans win the toss but elect to kick. Each team gets three cracks at winning the game in the first overtime before K Tommy Brooker's championship-winning 25-yard field goal at 12:06 of the second OT.

October 30, 1977 - at CINCINNATI 13, Houston 10: Bengals win the toss. QB Ken Anderson's 17-yard completion to WR Billy Brooks is the long play prior to K Chris Bahr's winning 22-yard field goal at 5:51 of OT.

September 23, 1979 - HOUSTON 30, at Cincinnati 27: Oilers win the toss. On opening series, Bengals force Cliff Parsley punt. Cincinnati drives to Oilers' 14-yard line, but K Chris Bahr misses a 32-yard field goal attempt. Houston again has to punt on its ensuing series. The Oiler defense then forces a punt by the Bengals' Pat McInally. Houston takes over on the Cincinnati 42. RB Earl Campbell's I5-yard run is the long play prior to K Toni Fritsch's winning 29-yard field goal at 14:28 of OT.

October 28, 1979 - at HOUSTON 27, N.Y. Jets 24: Oilers win the toss. QB Dan Pastorini's 22-yard completion to FB Rob Carpenter is the long play as Oilers drive 58 yards. K Toni Fritsch kicks the winning 35-yard field goal at 5:10 of OT.

November 23, 1980 - at N.Y. JETS 31, Houston 28: Jets win the toss. A personal foul on Houston's Guido Merkens on the kickoff gives New York possession at the Jets' 40-yard line. QB Richard Todd's 17-yard screen pass to RB Bobby Harper is the long play prior to K Pat Leahy's winning 38-yard field goal at 3:58 of OT.

September 4, 1983 - GREEN BAY 41, at Houston 38: Packers win the toss. RB Eddie Lee Ivery's 12-yard run is the long play as Packers drive 59 yards. K Jan Stenerud kicks the winning 42-yard field goal at 5:55 of OT.

October 23, 1983 - KANSAS CITY 13, at Houston 10: Chiefs win the toss. QB Bill Kenney's 20-yard completion to WR Stephone Paige is the long play as Chiefs drive 60 yards. K Nick Lowery kicks the winning 41-yard field goal at 7:41 of OT.

October 30, 1983 - at CLEVELAND 25, Houston 19: Oilers win the toss. Browns' defense forces a John James punt. Houston defense does the same to Cleveland as Jeff Gossett punts on ensuing series. Oiler QB Gifford Nielsen's pass is intercepted by Cleveland S Mike Whitwell and returned 15 yards to the Houston 20-yard line. On the next play, RB Boyce Green scores a touchdown on a 20-yard run at 6:34 of OT.

December 2, 1984 - at HOUSTON 23, Pittsburgh 20: Oilers win the toss. QB Warren Moon's 19-yard completion to WR Steve Bryant is the long play as Oilers drive 63 yards. K Joe Cooper kicks the winning 30-yard field goal at 5:53 of OT.

September 28, 1986 - PITTSBURGH 22, at Houston 16: Oilers win the toss. Steelers' defense forces a Lee Johnson punt that is returned 41 yards to the Oilers' 15-yard line by Pittsburgh's Rick Woods. Two plays later, RB Walter Abercrombie runs three yards for winning touchdown at 2:35 of OT.

November 30, 1986 - at CLEVELAND I3, Houston 10: Oilers win the toss but elect to kickoff (18-25 MPH winds). Oilers' defense forces a Jeff Gossett punt. QB Oliver Luck, replacing an injured Warren Moon, leads the Oilers to the Cleveland 31-yard line, but then is intercepted by CB Frank Minnifield at the Browns' 21. Again Houston's defense puts the Browns in a punting situation. Once again, Minnifield picks off a Luck pass, returning it to the Oilers' 37. FB Kevin Mack's

seven-yard run and QB Bernie Kosar's seven-yard pass to WR Brian Brennan are the long plays prior to K Mark Moseley's winning 29-yard field goal at 14:44 of OT.

**January 3, 1988 - at HOUSTON 23, Seattle 20: Seahawks win the toss. Oilers' defense forces a Ruben Rodriguez punt. QB Warren Moon's 15-yard pass to WR Drew Hill is the long play as the Oilers drive 61 yards. K Tony Zendejas kicks the winning 42-yard field goal at 8:05 of OT.

September 4, 1988 - HOUSTON 17, at Indianapolis 14: Colts win the toss. On the opening series, QB Gary Hogeboom completes a screen pass to RB Eric Dickerson, but Oiler LB John Grimsley forces a fumble which is recovered by LB Robert Lyles on the Colts' 42-yard line. QB Cody Carlson, subbing for injured Warren Moon, completes a 21-yard pass to WR Ernest Givins for the long play prior to K Tony Zendejas' 35-yard field goal at 3:51 of OT.

September 24, 1989 - BUFFALO 47, at Houston 41: Oilers win the toss. Houston takes over on its own 19-yard line and advances to the Buffalo 20 thanks to QB Warren Moon's 32-yard completion to FB Alonzo Highsmith, plus a 17-yard run by Moon and an 11-yarder by Highsmith. K Tony Zendejas attempts a 37-yard field goal, but it is wide left. The Bills assume possession on their own 20 and move 80 yards in seven plays. A 21-yard QB Jim Kelly-to-TE Pete Metzelaars pass precedes the game-winning 28-yard TD catch by WR Andre Reed at 8:42 of OT.

**December 31, 1989 - PITTSBURGH 26, at Houston 23: Steelers win the toss. Oilers' defense forces a Harry Newsome punt as Houston takes over on its own 45-yard line. Oiler RB Lorenzo White fumbles on the first play as CB Rod Woodson recovers for the Steelers on the Houston 46. RB Merril Hoge's 11-yard run helps Pittsburgh advance to the Oiler 33 before Gary Anderson kicks a 50-yard field goal (his 4th of the game) to win the game at 3:26 of OT.

December 2, 1990 - at SEATTLE 13, Houston 10: Seahawks win the toss. Oilers' defense forces a Rick Donnelly punt as Houston takes over on its own 23-yard line. Oiler WR Bernard Ford fumbles on the first play as LB David Wyman recovers for the Seahawks on the Houston 27. Seattle FB John L. Williams rushes twice for a total of three yards before Norm Johnson kicks a 42-yard field goal to win the game at 4:25 of OT.

November 3, 1991 - at WASHINGTON 16, Houston 13: Washington wins the toss. Oilers' defense forces a Kelly Goodburn punt as Houston takes over on its own 31-yard line. Oiler QB Warren Moon is intercepted on the second play by CB Darrell Green with Washington taking over on Houston's 33. RB Earnest Byner carries three times for a total of nine yards before Chip Lohmiller kicks a 41-yard field goal to win the game at 4:01 of OT.

November 10, 1991 - at HOUSTON 26, Dallas 23: Oilers win the toss. Cowboys' defense forces a Greg Montgomery punt as Dallas takes over on its own 24-yard line. The Cowboys move to the Oiler 24-yard line where they have a first down following a Houston holding penalty. Dallas RB Emmitt Smith gains seven yards but fumbles after a hit by LB Lamar Lathon, with Oiler S Bo Orlando recovering at the Houston 15. The Oilers then embark on an 11-play, 80-yard drive in which QB Warren Moon completes all seven of his passes for 70 yards. On second down, K Al Del Greco kicks a 23-yard field goal at 14:31 of OT.

September 20, 1992 - at HOUSTON 23, Kansas City 20: Chiefs win the toss. On the third play of OT, Kansas City WR J.J. Birden fumbles after a hit by Houston CB Cris Dishman with DT Doug Smith recovering the ball at the Chief's 23-yard line. Oiler RB Lorenzo White runs once for two yards before K Al Del Greco boots the game-winning 39-yard field goal at 1:55 of OT.

**January 3, 1993 - at BUFFALO 41, Houston 38: Oilers win the toss. On third-and-three from Houston's 27-yard line, QB Warren Moon is intercepted by Buffalo CB Nate Odomes, who returns the ball to the Oiler 35. On the return, Houston WR Haywood Jeffires is penalized for a face mask infraction, which moves the ball to the Oilers' 20. After a pair of Kenneth Davis runs net six yards, K Steve Christie kicks a 32-yard field goal to win the game at 3:06 of OT.

November 6, 1994 - PITTSBURGH 12, at Houston 9: Steelers win the toss. Both teams exchange five punts before the Oilers gain possession on their 12-yard line with 4:30 left in the extra period. On the first play from scrimmage, RB Gary Brown scoots up the middle for 8 yards before being hit by CB Rod Woodson. He fumbles and the Steelers take over at the Oilers 22-yard line. Two plays later, K Gary Anderson hits from 40 yards out for the winning score at 3:36 of OT.

OVERTIME HISTORY

October 8, 1995 - at MINNESOTA 23, Houston 17: Vikings win the toss. The Vikings move the ball to their 38-yard line but are forced to punt. Minnesota P Mike Saxon then pins the Oilers in at their 8-yard line with a 54-yard boot. On his third carry of overtime, RB Rodney Thomas scampers 27 yards to give the Oilers a first down at their 35. QB Will Furrer, who replaced Chris Chandler after he injured his shoulder while being sacked on the Oilers' last offensive series in the fourth quarter, is intercepted on his second pass attempt by CB Dewayne Washington (25-yard return). RB Robert Smith takes his third consecutive carry of OT 20 yards for the winning score with 7:10 gone in the extra stanza.

October 6, 1996 - HOUSTON 30, at Cincinnati 27: Bengals win the toss. The Bengals go three-and-out and are forced to punt, giving the Oilers the ball inside their own 20-yard line. On second down at the Oilers' 16-yard line, QB Chris Chandler connects with WR Willie Davis on a 37-yard pass to move into Cincinnati territory. Six plays later, K Al Del Greco hits from 49 yards out for the winning score at 4:22 of OT.

August 31, 1997 - at TENNESSEE 24, Oakland 21: Oilers win the toss. Oilers go three-and-out and are forced to punt, giving the Raiders the ball at their own 33-yard line. The Raiders also go three-and-out and punt the ball to the Oilers. Tennessee takes over the ball at its own 35-yard line. On second-and-eight, QB Steve McNair connects with Frank Wycheck for 21 yards to the Raiders 42-yard line. Again on second down, McNair finds Wycheck, this time for 10 yards to the Raiders 32-yard line. On the next play, McNair scrambles for an 11-yard gain. RB Eddie George gains six yards before Al Del Greco hits the game-winner from 33 yards away with 8:03 left on the clock in overtime. The win is the Oilers first since relocating to Tennessee from Houston.

September 7, 1997 - at MIAMI 16, Tennessee 13: Dolphins win the toss. The Oilers kick to Dolphin return man Irving Spikes, who returns the kickoff 48 yards to the Oilers 45-yard line. On second down, Dan Marino hits RB Bernie Parmalee for a 16-yard gain. Again on second down, Marino connects with Fred Barnett for a 9-yard gain. On the play, Oiler DB Tomur Barnes was flagged for an unnecessary roughness penalty which moved the ball to the Oilers 11-yard line. On the next play, Oilndo Mare knocks home a 29-yard field goal with 12:45 remaining in overtime.

September 10, 2000 - at TENNESSEE 17, Kansas City 14: Titans win the toss. The Chiefs kick to Derrick Mason, who returns the kick 28 yards to the Tennessee 29-yard line. A face mask penalty moves the ball to the 34-yard line. On third-and-eight, QB Neil O'Donnell passes to Kevin Dyson for 27 yards. A 26-yard pass to Frank Wycheck on the next play is negated by a holding penalty. Eddie George then rushes 29 yards to the Kansas City 18-yard line. On the next play, Al Del Greco kicks a 36-yard field goal with 12:02 remaining in overtime.

October 14, 2001 - at TENNESSEE 31, Tampa Bay 28: Buccaneers win the toss. Tennessee's defense forces a punt. Tampa Bay kicks to Joe Walker, who returns the kick eight yards to Tampa Bay's 46. Steve McNair passes to Drew Bennett for 14 yards. Eddie George rushes for one yard. McNair pass is incomplete to Kevin Dyson. George rushes up middle for minus one yard. Joe Nedney kicks a 49-yard field goal with 13:08 remaining in overtime.

September 22, 2002 - CLEVELAND 31, at Tennessee 28: Browns win the toss. Joe Nedney kicks ball into end zone for touchback. Jamel White rushes for six yards to Cleveland 26. Tim Couch passes to Jamel White for -1 yard to Cleveland 25. Couch passes for 10 yards to Quincy Morgan to Cleveland 35. White rushes off-tackle for 12 yards to Cleveland 47. Couch passes to Andre Davis for 31 yards to Tennessee 22. White rushes off tackle for five yards, then off left guard for two yards to Tennessee 15. Phil Dawson kicks a 33-yard field goal with 10:51 remaining in overtime.

December 1, 2002 - TENNESSEE 32, at N.Y. Giants 29: Giants win toss. Joe Nedney kicks off to Delvin Joyce, who returns the kickoff 38 yards to the New York 40. Kerry Collins passes to Ron Dixon for 14 yards to Tennessee 46. Tiki Barber rushes around the left side for two yards to Tennessee 44. Collins passes for 12 yards to Tennessee 32, but offensive pass interference is called on Amani Toomer, placing ball at New York 46. Collins passes incomplete to Barber. Collins sacked by Carlos Hall at New York 46. Matt Allen punts 34 yards to Tennessee 20. Steve McNair passes for 12 yards to Drew Bennett to Tennessee 32. McNair passes incomplete to Derrick Mason. McNair passes 23 yards to John Simon to New York 45. McNair passes 12 yards to Mason to New York 33. Robert Holcombe runs off right guard for 14 yards to New York 19. Holcombe rushes off left guard for minus 1 yard. Joe Nedney kicks 38-yard field goal with 10:00 remaining in overtime.

***January 11, 2003 - at TENNESSEE 34, Pittsburgh 31: Titans win the toss. Jeff Reed kicks off to John Simon, who returns kickoff 21 yards to Tennessee 31. Steve McNair passes incomplete to Robert Holcombe. McNair passes for 31 yards to Justin McCareins to Pittsburgh 38. McNair passes for 22 yards to Justin McCareins to Pittsburgh 16. Holcombe rushes up the middle for three yards to Pittsburgh 13. Joe Nedney connects on 31-yard field goal, but Pittsburgh calls timeout just before ball is snapped, so play does not count. Nedney then misses 31-yard field goal wide-right, but Dewayne Washington is flagged for roughing the kicker. Nedney makes good on 26-yard field goal with 12:49 remaining in overtime.

November 14, 2004 - CHICAGO 19, at Tennessee 17: Bears win the toss and control the ball at their own 26-yard line. They advance to the Chicago 48 before punting to the Tennessee 9. Billy Volek, who started at quarterback for an injured Steve McNair (sternum), throws an incomplete pass and then is sacked for a four-yard loss. On third down, Volek is sacked in the end zone by Adewale Ogunleye and fumbles. The ball is recovered in the end zone by Titans right tackle Fred Miller, who is tackled in the end zone for a safety. It is the first overtime game to end in a safety since Nov. 5, 1989, when Minnesota beat the L.A. Rams, 23-21.

December 10, 2006 - TENNESSEE 26, at Houston 20: Titans win the toss. Kris Brown kicks off to Pacman Jones, who returns it 36 yards to Tennessee's 43. Travis Henry rushes for one yard to Tennessee 44. Vince Young passes incomplete to Drew Bennett, but Houston is penalized for defensive holding, giving Titans a first down at the Tennessee 49. Chris Brown rushes up the middle for 16 yards to Houston's 35-yard line. Chris Brown is stopped for no gain, but Tennessee is penalized for offensive holding, moving ball to Houston's 45. Chris Brown rushes for five yards to Houston's 40. Vince Young passes to Ahmard Hall for one yard to Houston's 39. On 3rd-and-14, Vince Young drops back, then scrambles up the middle 39 yards for the game-winning touchdown with 11:24 remaining in overtime.

December 9, 2007 – SAN DIEGO 23, at Tennessee 17: Chargers win the toss. Rob Bironas kicks off into end zone for touchback. Chargers drive to their own 47-yard line. M. Scifres punts 51 yards to Tennessee 2. LenDale White carries for 3 and 5 yards, but an incompletion on third down forces a punt. Craig Hentrich punts 57 yards to San Diego 38. After consecutive Tomlinson carries, Rivers passes for 11 yards to Antonio Gates to Tennessee 31. Tomlinson runs three yards to Tennessee 28. Rivers passes for 12 yards to Vincent Jackson to Tennessee 16. Tomlinson runs for game-winning 16-yard touchdown with 7:35 remaining in overtime.

November 2, 2008 – at TENNESSEE 19, Green Bay 16: Tennessee wins the toss. Mason Crosby kicks off to Chris Carr, who returns the kickoff 23 yards to the Tennessee 22. On third-and-six from the Tennessee 26, Kerry Collins passes to Chris Johnson for 16 yards. Johnson then gains 14 yards on a carry. On third-and-four from the Green Bay 38, LenDale White rushes for seven yards. After consecutive rushes by Johnson of five and three yards to the Green Bay 23, Rob Bironas kicks a game-winning 41-yard field goal on third down.

September 9, 2009 – at PITTSBURGH 13, Tennessee 10: Pittsburgh wins the toss. Rob Bironas kicks off to Stefan Logan, who returns the kick to the 24-yard line. The Steelers pick up first downs on an 11-yard reception by Hines Ward and a two-yard run by Mewelde Moore. On third-and-one at the Tennessee 48-yard line, quarterback Ben Roethlisberger completes an 11-yard pass to Santonio Holmes. From the Tennessee 37, Roethlisberger finds Mike Wallace for a 22-yard reception. Jeff Reed makes a 33-yard field goal to win the game with 10:28 on the clock.

December 20, 2009 – at TENNESSEE 27, Miami 24: Miami wins the toss. After a 23-yard kickoff return by Ted Ginn, quarterback Chad Henne finds fullback Lousaka Polite for a four-yard completion. A pass attempt on second down falls incomplete. On third-and-six from the Miami 27, Henne's pass intended for Davone Bess is intercepted by Titans safety Michael Griffin at the Miami 45. A three-yard return is followed by a 15-yard unnecessary roughness penalty on Miami receiver Greg Camarillo. After three running plays by the Titans netting minus-one yard, Rob Bironas kicks a 46-yard field goal to win the game.

November 21, 2010 – WASHINGTON 19, at Tennessee 16: Tennessee wins the toss. Graham Gano kicks off to Marc Mariani, who returns the ball 30 yards to the 33-yard line. After a 15-yard run by Chris Johnson, Johnson is stopped for no gain, and Rusty Smith throws two incomplete passes. Brett Kern punts to Brandon Banks, who calls for fair catch at the 13-yard line. Donovan McNabb completes a 26-yard pass to Chris Cooley. On second-and-22 from the 27, McNabb is intercepted by Alterraun Verner. However, the pass is ruled incomplete after a replay review, and an unnecessary roughness penalty on Tennessee's

OVERTIME HISTORY

Jason Babin is enforced, providing a first down at the 42. A roughing the passer penalty is called on Will Witherspoon. McNabb completes a 10-yard pass to Santana Moss. On second-and-nine from the Tennessee 30, Verner is called for illegal contact. Four plays later, Gano wins the game on a 43-yard field goal with 8:17 remaining in overtime.

September 23, 2012 – at TENNESSEE 44, Detroit 41: Tennessee wins the coin toss in the franchise's first overtime under the modified overtime format. From the 20-yard line, Jake Locker completes a 24-yard pass to tight end Craig Stevens. On third-and-16 from the Tennessee 38-yard line, a defensive holding penalty gives the Titans another first down. Another 24-yard reception by Stevens was reversed upon replay review, but an unnecessary roughness penalty against Detroit on the same play put the ball at Detroit's 29-yard line. After receptions of 13 and seven yards by Damian Williams, Rob Bironas makes a 26-yard field goal. On Detroit's ensuing possession, Shaun Hill completes passes of 17 yards to tight end Brandon Pettigrew and 26 yards to receiver Calvin Johnson. A nine-yard run by Joique Bell resulted in a first down at the Tennessee 16-yard line. But on fourth-and-one from the seven-yard line, Hill was stuffed for a one-yard loss on a quarterback sneak.

October 28, 2012 – INDIANAPOLIS 19, at Tennessee 13: Indianapolis wins the toss. After a touchback on Rob Bironas' kickoff, Colts running back Donald Brown takes a handoff on six consecutive plays (first carry nullified by a Titans penalty), gaining 35 total yards. Andrew Luck then completes a 20-yard pass to wide receiver Reggie Wayne. Finally, on second-and-10 from the Tennessee 16-yard line, Luck completes a short pass to running back Vick Ballard, who dives to the front left pylon for a touchdown. A replay review upholds the ruling on the field.

September 15, 2013 – at HOUSTON 30, Tennessee 24: Houston wins the toss. Keshawn Martin returns Rob Bironas' kickoff to the Houston 22-yardline, followed by an 18-yard completion from Matt Schaub to tight end Garrett Graham. Arian Foster rushes for five yards and 16 yards on consecutive carries, and Ben Tate carries for 13 yards on the following play. Three plays later, Schaub finds rookie receiver DeAndre Hopkins for a 26-yard pass, setting up first-and-goal on the one-yard line. On third down, Schaub and Hopkins connect again, this time for the game-winning, three-yard touchdown pass. A replay review upholds the touchdown call.

December 15, 2013 – ARIZONA 37, at Tennessee 34: After the Titans score 17 points in the final four minutes of regulation to force overtime, they win the coin toss to begin overtime. On the second play from scrimmage in the extra period, Ryan Fitzpatrick completes a 33-yard pass to receiver Nate Washington. However, on the next play, Fitzpatrick's pass is intercepted by cornerback Antoine Cason at the Arizona 30-yard line. The Cardinals then drive 31 yards, including 22 total rushing yards by Rashard Mendenhall and a nine-yard pass from Carson Palmer to tight end Jim Dray. On third-and-12 from the 33-yard line, Jay Feely makes the game-winning, 41-yard field goal.

November 8, 2015 – TENNESSEE 34, at New Orleans 28: Tennessee wins the coin toss. From the 20-yard line, Marcus Mariota completes a 14-yard pass to Dorial Green-Beckham, which is followed by a 15-yard run by Antonio Andrews. Mariota connects with tight end Craig Stevens for a 24-yard gain, and then, on third-and-two from the 17-yard line, Green-Beckham records a nine-yard catch.

On second-and-goal from the five-yard line, Mariota finds tight end Anthony Fasano in the end zone for the franchise's first game-winning touchdown pass in overtime.

October 22, 2017 – TENNESSEE 12, at Cleveland 9: The Browns win the coin toss and Cleveland goes three-and-out on their first possesssion. The Titans take over at their own 36-yard line and pick up a first down before punting. The Tennessee defense forces another three-and-out punctuated by a 12-yard sack of Cody Kessler by Brian Orakpo and Derrick Morgan on third-and-eight. Marcus Mariota connects with Rishard Matthews for an eight-yard gain on third-and-three setting up Ryan Succop's 47-yard game-winning field goal just after the two-minute warning.

September 30, 2018 – at TENNESSEE 26, Philadelphia 23: The Eagles win the coin toss and conducted a nine-play, 56-yard drive that is punctuated by a Jake Elliott 37-yard field goal, giving the visitors a 23-20 lead. The Titans answer with a 16-play, 75-yard march that features three fourth-down conversions. Marcus Mariota finds Taywan Taylor along the sideline for a 19-yard reception on fourth-and-15. Four plays later, Nick Williams draws a pass interference penalty on fourth-and-four. With less than a minute to play in the extra stanza, Mariota connects with Dion Lewis for a 17-yard pass play down to the Philadelphia 15-yard line on fourth-and-two. A Malcolm Jenkins defensive holding call gets the Titans five yards closer. On third-and-10 with 17 seconds on the clock, Mariota finds a leaping Corey Davis in the end zone for the game-winning, 10-yard touchdown strike and a Titans' 26-23 victory.

October 18, 2020 – at TENNESSEE 42, Houston 36: After A.J. Brown hauls in his second touchdown of the day with four seconds remaining in regulation to force overtime, the Titans win the coin toss to begin the extra session. Derrick Henry takes a swing pass from Ryan Tannehill on the second play of overtime and sprints 53 yards down the right sideline to the Houston 27-yard line. On the next snap, backup running back Jeremy McNichols scampers 17 yards up the middle setting up first-and-goal for Tennessee at the Texans' 10-yard line. Three plays later, Henry lines up behind center in the "KingCat" formation and takes the direct snap five yards off left tackle for a touchdown and a Titans' 42-36 victory.

November 22, 2020 – TENNESSEE 30, at Baltimore 24: The Ravens win the coin toss, but the Titans defense forces a three-and-out that includes a Harold Landry III nine-yard sack of Lamar Jackson on second-and-eight. Tennessee takes over at their own 27-yard line following a Sam Koch 46-yard punt. Ryan Tannehill connects with Corey Davis for gains of 14 yards and 11 yards sand-wiched around a Derrick Henry four-yard run. Henry rumbles again for four yards before Tannehill finds A.J. Brown for an 11-yard completion with 5:29 remaining in the extra session. Henry seals the victory on the next play by carrying the ball off left tackle and cutting it back for a 29-yard touchdown run, which caps his 133-yard rushing day and gives the Titans a 30-24 road win.

- * AFL Championship Game
- ** Wild Card Playoff Game
- *** AFC Divisional Playoff Game

HOTTEST/COLDEST GAMES

SIX HOTTEST GAMES

DATE	OPPONENT	SCORE	WEATHER
9/11/83	at L.A. Raiders	6-20 (L)	96°, clear
9/9/90	at Atlanta	27-47 (L)	94°, partly cloudy
10/7/62	BUFFALO	17-14 (W)	93°, showers
9/14/65	N.Y. JETS	27-21 (W)	93°, sunny
9/15/19	INDIANAPOLIS	17-19 (L)	93°, sunny
10/6/63	at Kansas City	7-28 (L)	92°, sunny

14 COLDEST GAMES

DATE	OPPONENT	SCORE	WEATHER
12/18/16	at Kansas City	19-17 (W)	1°, clear (-9° wind chill)
*1/10/04	at New England	14-17 (L)	4°, clear (-10° wind chill)
12/11/77	at Cleveland	19-15 (W)	7°, clear (-7° wind chill)
12/17/89	at Cincinnati	7-61 (L)	9°, overcast (0° wind chill)
*1/19/20	at Kansas City	24-35 (L)	17°, sunny (5° wind chill)
12/8/13	at Denver	28-51 (L)	18°, clear (11° wind chill)
12/26/10	at Kansas City	14-34 (L)	19°, cloudy (10° wind chill)
12/17/00	at Cleveland	24-0 (W)	20°, snow (-10° wind chill)
12/14/80	at Green Bay	22-3 (W)	20°, clear (9° wind chill)
*1/6/80	at Pittsburgh	13-27 (L)	22°, part. cloudy (12° wind chill)
12/15/85	at Cleveland	21-28 (L)	22°, overcast (-7° wind chill)
12/18/88	at Cleveland	23-28 (L)	22°, overcast (0° wind chill)
12/16/07	at Kansas City	26-17 (W)	22°, clear (14° wind chill)
12/31/17	vs. Jacksonville	15-10 (W)	23°, clear, (16° wind chill)

^{*} Playoff game

ALL-TIME OFFENSIVE YARDS AND RANKINGS

	Total	First	Rush	Net Pass	Total	Total
Year	Plays	Downs	Yards (Rank)	Yards (Rank)	Yards (Rank)	Points
1960	930	262	1,565 (3)	3,371 (1)	4,936 (1)	379
1961	964	293	1,896 (2)	4,392 (1)	6,288 (1)	513
1962	943	266	1,742 (4)	3,229 (2)	4,971 (2)	387
1963	870	254	1,210 (7)	3,222 (1)	4,432 (4)	302
1964	942	284	1,347 (7)	3,527 (2)	4,874 (4)	310
1965	905	227	1,178 (7)	2,813 (2)	3,991 (5)	298
1966	926	246	1,515 (5)	2,897 (4)	4,412 (7)	335
1967	828	207	2,122 (1)	1,381 (9)	3,503 (8)	258
1968	905	240	1,804 (4)	2,548 (4)	4,352 (5)	303
1969	965	256	1,706 (5)	2,825 (2)	4,531 (4)	278
1970	922	232	1,556 (19)	2,506 (7)	4,062 (10)	217
1971	815	201	1,106 (26)	2,409 (6)	3,515 (22)	251
1972	817	183	1,518 (23)	1,673 (23)	3,191 (26)	164
1973	840	193	1,388 (26)	1,919 (16)	3,307 (24)	199
1974	817	200	1,361 (26)	1,977 (20)	3,338 (24)	236
1975	900	234	2,068 (12)	1,869 (23)	3,937 (19)	293
1976	878	199	1,498 (27)	2,072 (15)	3,570 (24)	222
1977	879	228	1,989 (14)	1,875 (17)	3,864 (18)	299
1978	993	276	2,476 (6)	2,338 (18)	4,814 (16)	283
1979	1,034	268	2,571 (4)	2,256 (25)	4,827 (22)	362
1980	1,063	329	2,635 (2)	3,007 (17)	5,642 (4)	295
1981	947	241	1,734 (23)	2,777 (23)	4,511 (27)	281
1982	551	138	799 (26)	1,574 (19)	2,373 (28)	136
1983	1,033	295	1,998 (18)	2,902 (23)	4,900 (24)	288
1984	969	284	1,656 (23)	3,228 (17)	4,884 (23)	240
1985	998	270	1,570 (25)	3,082 (19)	4,652 (24)	284
1986	1,089	299	1,700 (19)	3,449 (13)	5,149 (16)	274
1987	998	294	1,923 (14)	3,300 (7)	5,223 (8)	345
1988	1,010	308	2,249 (4t)	2,956 (22)	` '	424
1989	1,010	327	1,928 (12)	3,499 (10)	5,205 (14) 5,427 (9)	
1990	1,026	376		4,805 (1)		365 405
			1,417 (24)		6,222 (1)	
1991 1992	1,022	353	1,366 (23)	4,621 (1)	5,987 (2)	386
	958	339	1,626 (18)	4,029 (1)	5,655 (3)	352
1993	1,066	330	1,792 (12)	3,866 (3)	5,658 (3)	368
1994	1,036	278	1,682 (12)	2,799 (25)	4,481 (26)	226
1995	1,046	295	1,664 (18)	3,241 (19)	4,905 (23)	348
1996	972	287	1,950 (6)	3,098 (21)	5,048 (18)	345
1997	993	288	2,414 (3)	2,505 (29)	4,919 (18)	333
1998	1,016	308	1,970 (9)	3,291 (15)	5,261 (9)	330
1999	1,011	294	1,811 (13)	3,479 (13t)	5,290 (13)	392
2000	1,036	299	2,084 (7)	3,266 (16)	5,350 (14)	346
2001	1,026	288	1,794 (12)	3,558 (8t)	5,352 (8)	336
2002	1,032	312	1,952 (11)	3,320 (20)	5,272 (17)	367
2003	1,013	310	1,623 (26)	3,878 (5)	5,501 (8)	435
2004	1,053	308	1,871 (14)	3,616 (10)	5,487 (11)	344
2005	1,022	279	1,525 (23)	3,597 (9)	5,122 (17)	299
2006	945	261	2,214 (5)	2,596 (30)	4,810 (27)	324
2007	1,037	306	2,109 (5)	2,878 (27)	4,987 (21)	301
2008	973	268	2,199 (7)	2,819 (27)	5,018 (21)	375
2009	990	288	2,592 (2)	3,031 (23)	5,623 (12)	354
2010	907	252	1,727 (17)	3,107 (25)	4,834 (27)	356
2011	984	281	1,438 (31)	3,923 (12)	5,361 (17)	325
2012	957	260	1,687 (21)	3,323 (22)	5,010 (26)	330
2013	1,032	311	1,894 (14)	3,496 (21)	5,390 (22)	362
2014	919	258	1,447 (26)	3,412 (22)	4,859 (29)	254
2015	976	298	1,485 (25)	3,503 (25t)	4,988 (30)	299
2016	1,008	322	2,187 (3)	3,541 (25)	5,728 (11)	381
2017	974	290	1,833 (15)	3,191 (23)	5,024 (23)	334
2018	938	289	2,023 (7)	2,975 (29)	4,998 (25)	310
2019	949	317	2,223 (3)	3,582 (21)	5,805 (12)	402
2020	1,031	381	2,690 (2)	3,653 (23)	6,343 (2t)	491
	1,001	001	_,000 (2)	5,555 (20)	5,515 (21)	

ALL-TIME DEFENSIVE YARDS AND RANKINGS

Year	Total Plays	First Downs	Rush Yards (Rank)	Net Pass Yards (Rank)	Total Yards (Rank)	Total Points
1960	995	282	1,027 (2)	3,874 (8)	4,901 (6)	285
1961	899	235	1,634 (6)	2,391 (2)	4,025 (2)	242
1962	880	217	1,569 (3)	2,561 (2)	4,130 (2)	270
1963	873	256	1,710 (7)	2,606 (3)	4,316 (6)	372
1964	896	267	1,961 (7)	3,280 (6)	5,241 (8)	355
1965	946	271	2,683 (8)	2,470 (2)	5,153 (8)	429
1966	881	244	1,833 (7)	3,162 (8)	4,995 (9)	396
1967	910	233	1,637 (7)	2,418 (3)	4,055 (4)	199
1968	854	198	1,704 (4)	1,671 (1)	3,375 (1)	248
1969	833	183	1,556 (5)	2,217 (2)	3,773 (2)	279
1970	840	227	1,793 (17)	2,605 (24)	4,398 (25)	352
1971	880	237	1,723 (11)	2,072 (10)	3,795 (9)	330
1972	894	263	2,591 (25)	2,143 (11)	4,734 (23)	380
1973	929	274	2,410 (23)	2,237 (20)	4,647 (24)	447
1974	919	268	2,050 (19)	2,375 (20)	4,425 (22)	282
1975	952	264	1,680 (3)	2,457 (17)	4,137 (11)	226
1976	935	226	2,072 (16)	1,915 (8)	3,987 (10)	273
1977	933	247	1,815 (10)	2,142 (20)	3,957 (14)	230
1978	1,021	292	2,072 (9)	2,842 (24)	4,914 (17t)	298
1979	1,038	304	2,225 (17)	2,765 (14)	4,990 (13)	331
1980	932	259	1,811 (8)	2,801 (4)	4,612 (5)	251
1981	1,084	325	2,411 (24)	3,315 (17)	5,726 (24)	355
1982	613	187	1,225 (23)	2,213 (25)	3,438 (28)	245
1983	1,031	332	2,787 (28)	2,845 (4)	5,632 (22)	460
1984	1,075	345	2,789 (28)	3,179 (11)	5,968 (27)	437
1985	1,091	356	2,814 (28)	3,341 (18)	6,155 (27)	412
1986	1,054	285	2,035 (20)	2,999 (8)	5,034 (13)	329
1987	976	287	1,848 (17)	3,145 (17)	4,993 (17)	349
1988	985	304	1,592 (4)	3,266 (13)	4,858 (8)	365
1989	940	314	1,669 (9)	3,542 (17)	5,211 (13)	412
1990	890	279	1,575 (8)	3,060 (14)	4,635 (11)	307
1991	984	280	1,540 (6)	3,208 (14)	4,748 (9)	251
1992	907	254	1,634 (9)	2,577 (3)	4,211 (3)	258
1993	1,003	289	1,273 (1)	3,601 (23)	4,874 (14)	238
1994	971	275	2,120 (28)	2,795 (2)	4,915 (9)	352
1995	983	267	1,526 (8)	3,125 (3)	4,651 (5)	324
1996	956	271	1,385 (2)	3,225 (13)	4,610 (6)	319
1997	992	292	1,573 (4)	3,658 (27)	5,231 (22)	310
1998	955	279	1,610 (9t)	3,511 (20)	5,121 (16)	320
1999	994	300	1,550 (10)	3,695 (25)	5,245 (17)	324
2000	908	215	1,390 (3)	2,423 (1)	3,813 (1)	191
2001	996	300	1,431 (5)	4,084 (31)	5,515 (25)	388
2002	974	297	1,424 (2)	3,540 (25)	4,964 (10)	324
2003	926	275	1,295 (1)	3,606 (30)	4,901 (12)	324
2004	977	318	1,917 (18)	3,807 (26)	5,724 (27)	439
2005	960	294	1,894 (22)	3,216 (17)	5,110 (19)	421
2006	1,062	329	2,313 (30)	3,602 (27)	5,915 (32)	400
2007	978	268	1,478 (5)	3,187 (10)	4,665 (5)	297
2008	1,022	276	1,502 (6)	3,196 (9)	4,698 (7)	234
2009	1,038	323	1,711 (10t)	4,139 (31)	5,850 (28)	402
2010	1,139	356	1,851 (20)	4,032 (29)	5,883 (26)	339
2011	1,080	324	2,053 (24)	3,629 (14)	5,682 (T-18)	317
2012	1,086	358	2,035 (24)	3,964 (26)	5,999 (27)	471
2013	1,027	329	1,795 (20)	3,612 (11)	5,407 (14)	381
2014	1,099	357	2,195 (31)	3,773 (15)	5,968 (27)	438
2015	1,003	317	1,797 (18)	3,678 (7)	5,475 (12)	423
2016	1,031	324	1,413 (2)	4,307 (30)	5,720 (20)	378
2017	1,046	323	1,420 (4)	3,828 (25)	5,248 (13)	356
2018	1,001	298	1,863 (18)	3,471 (6)	5,334 (8)	303
2019	1,056	335	1,672 (12)	4,080 (24)	5,752 (21)	331
2020	1,076	391	1,933 (19)	4,439 (29)	6,372 (28)	439

2020 ATTENDANCE

2020 PRESEASON

Home

No 2020 preseason games

Preseason Home Total: 0

<u>Away</u>

No 2020 preseason games

Preseason Away Total:

2020 REGULAR SEASON

<u>Home</u>	
Jacksonville Jaguars	0
Buffalo Bills	8,403
Houston Texans	10,166
Pittsburgh Steelers	10,355
Chicago Bears	13,871
Indianapolis Colts	13,949
Cleveland Browns	13,986
Detroit Lions	13,797
Regular Season Home Total:	84,527
Regular Season Home Average:	10 566

Awav

<u>Away</u>	
@ Denver Broncos	0
@ Minnesota Vikings	0
@ Cincinnati Bengals	9,712
@ Baltimore Ravens	0
@ Indianapolis Colts	12,464
@ Jacksonville Jaguars	15,896
@ Green Bay Packers	0
@ Houston Texans	12,504
Regular Season Away Total:	50,576
Regular Season Away Average:	6,322

2020 POSTSEASON

Home

Baltimore Ravens 14,029
Postseason Home Total: 14,029
Postseason Home Average: 14,029

Total Attendance (17 games) – 149,132	. Average – 8,772
Regular Season Total (16 games) – 135,103	. Average – 8,444
Nissan Stadium Game Totals (9 games) - 98,556	. Average - 10.951



ATTENDANCE RECORDS

Total Combined Regular Season

1,115,265 (2010 – 16 games)
1,098,921 (2007 – 16 games)
1,097,073 (2006 – 16 games)
1,097,039 (2000 – 16 games)
1,096,866 (2014 – 16 games)
1,092,094 (2018 – 16 games)
1,089,472 (2001 – 16 games)
1,088,061 (2008 – 16 games)
1,087,279 (2003 – 16 games)
1,086,095 (2009 – 16 games)
1,077,697 (2011 – 16 games)
1,077,701 (2012 – 16 games)
1,059,178 (2005 – 16 games)
1,057,807 (2013 – 16 games)
1,050,989 (2002 – 16 games)
1,050,989 (2002 – 16 games)
1,047,496 (2019 – 16 games)
1,045,359 (2015 – 16 games)

Total Home Regular Season

553,192 (2005 – 8 games) 553,192 (2005 – 8 games) 553,144 (2006–2014, 8 games per season) 551,210 (2004 – 8 games) 550,472 (2003 – 8 games) 550,437 (2002 – 8 games) 550,393 (2001 – 8 games) 547,524 (2000 – 8 games) 528,890 (1999 – 8 games) 525,214 (2017 – 8 games) 517,273 (2016 – 8 games) 516,161 (2018 – 8 games) 516,074 (2019 – 8 games)

Regular Season Home Game

69,363 (vs. New England, 2018) 69,149 – eight games in 2005

Away Game

90,616 (at Dallas, 2010) 90,466 (at Dallas, 2018) 88,550 (at Washington, 2006)

Postseason Game

80,023 (at Buffalo, 1989)

Largest Nissan Stadium Attendance

69,363 (vs. New England, 2018)

<u>Largest Vanderbilt Stadium Attendance</u>

41,121 (vs. Minnesota, 1998)

Largest Liberty Bowl Att. (Memphis)

50,677 (vs. Pittsburgh, 1997)

Largest Astrodome Att. (Houston)

64,934 (vs. Pittsburgh, 1992) 64,184 (vs. Kansas City, 1994)**

Largest Rice Stadium Att. (Houston)

52,580 (vs. N.Y. Jets, 1965) 36,375 (vs. Oakland, 1967)

Largest Jeppesen Stadium Att. (Houston)

37,981 (vs. Dallas Texans, 1962)*** 37,854 (vs. San Diego, 1961)

*AFC Wild Card Game
**AFC Divisional Playoff
***AFL Championship Game

ALL-TIME REGULAR SEASON ATTENDANCE TOTALS

.,	YEARLY			,	HOME T			,	AWAY T		
Year 1960	Attendance 272,940	Games 14	Average 19,496	<u>Year</u> 1960	Attendance 140,136	Games 7	20,019	<u>Year</u> 1960	Attendance 132,804	Games 7	18,972
1960	316,379	14	22,599	1960	195,024	7	20,019	1960	121,355	7	17,336
1962	295,108	14	21,079	1962	200,285	7	28,612	1962	94,823	7	13,546
1963	337,235	14	24,088	1963	163,372	7	23,339	1963	173,863	7	24,838
1964	327,284	14	23,377	1964	141,777	7	20,254	1964	185,507	7	26,501
1965	450,249	14	32,161	1965	240,857	7	34,408	1965	209,392	7	29,913
1966	411,555	14	29,397	1966	177,896	7	25,414	1966	233,659	7	33,380
1967	447,385	14	31,956	1967	185,129	7	26,447	1967	262,256	7	37,465
1968	569,255	14	40,661	1968	283,383	7	40,483	1968	285,872	7	40,839
1969	599,862	14	42,847	1969	309,420	7	44,203	1969	290,442	7	41,492
1970	659,432	14	47,102	1970	294,425	7	42,061	1970	365,007	7	52,144
1971	658,611	14	47,044	1971	289,954	7	41,422	1971	368,657	7	52,665
1972	684,790	14	48,914	1972	285,851	7	40,836	1972	398,939	7	56,991
1973	593,244	14	42,375	1973	219,386	7	31,341	1973	373,858	7	53,408
1974	614,609	14	43,901	1974	237,403	7	33,915	1974	377,206	7	53,887
1975	718,775	14	51,341	1975	336,458	7	48,065	1975	382,317	7	54,617
1976	713,217	14	50,944	1976	331,895	7	47,414	1976	381,322	7	54,475
1977	721,334	14	51,524	1977	345,820	7	49,403	1977	375,514	7	53,645
1978	872,727	16	54,545	1978	411,652	8	51,457	1978	461,075	8	57,634
1979	855,514	16	53,470	<u>1979</u>	396,580	8	49,573	<u>1979</u>	458,934	8	57,367
1980	898,625	16	56,164	1980	398,699	8	49,837	1980	499,926	8	62,491
1981	845,112	16	52,280	1981	355,259	8	44,407	1981	489,853	8	61,232
1982	402,513	9	44,724	1982	200,340	5	40,068	1982	202,173	4	50,543
1983	707,215	16	44,201	1983	321,440	8	40,180	1983	385,775	8	48,222
1984	707,644	16	44,228	1984	323,533	8	40,442	1984	384,111	8	48,014
1985	734,041	16	45,878	1985	329,445	8	41,181	1985	404,596	8	50,575
1986	693,294	16	43,331	1986	303,786	8	37,973	1986	389,508	8	48,689
1987	685,703	15	45,714	1987	259,875	7	37,125	1987	425,828	8	53,229
1988	845,396	16	52,838	1988	365,981	8	45,748	1988	479,415	8	59,927
1989	889,424	16	55,589	<u>1989</u>	451,027	8	56,378	<u>1989</u>	438,397	8	54,800
1990	917,819	16 16	57,364	1990	449,275	8	56,159	1990	468,544	8	58,568
1991	921,346	16	57,584 60,335	1991 1992	482,726	8	60,341	1991 1992	438,620	8	54,828 60,743
1992 1993	965,366 944,071	16	59,004	1992	479,428 452,522	8 8	59,928 56,565	1992	485,938 491,549	8 8	61,444
1993	822,738	16	51,421	1993	353,514	8	44,189	1993	491,349	8	58,653
1995	764,253	16	47,766	1994	288,860	8	36,108	1994	475,393	8	59,424
1996	604,633	16	37,790	1996	254,600	8	31,825	1996	350,033	8	43,754
1997	683,765	16	42,735	1997	224,757	8	28,095	1997	459,008	8	57,376
1998	791,806	16	49,487	1998	299,555	8	37,444	1998	492,251	8	61,531
1999	1,017,727	16	63,608	1999	528,890	8	66,111	1999	488,837	8	61,105
2000	1,097,039	16	68,565	2000	547,524	8	68,441	2000	549,515	8	68,689
2001	1,089,472	16	68,092	2001	550,393	8	68,799	2001	539,079	8	67,385
2002	1,050,989	16	65,687	2002	550,437	8	68,805	2002	500,552	8	62,569
2003	1,087,279	16	67,955	2003	550,472	8	68,809	2003	536,807	8	67,101
2004	1,051,730	16	65,733	2004	551,210	8	68,901	2004	500,520	8	62,565
2005	1,059,178	16	66,199	2005	553,192	8	69,149	2005	505,986	8	63,248
2006	1,097,073	16	68,567	2006	553,144	8	69,143	2006	543,929	8	67,991
2007	1,098,921	16	68,683	2007	553,144	8	69,143	2007	545,777	8	68,222
2008	1,088,061	16	68,004	2008	553,144	8	69,143	2008	534,917	8	66,865
2009	1,086,095	16	67,881	2009	553,144	8	69,143	2009	532,951	8	66,619
2010	1,115,265	16	69,704	2010	553,144	8	69,143	2010	562,121	8	70,265
2011	1,077,697	16	67,356	2011	553,144	8	69,143	2011	524,553	8	65,569
2012	1,070,701	16	66,919	2012	553,144	8	69,143	2012	517,557	8	64,695
2013	1,057,807	16	66,113	2013	553,144	8	69,143	2013	504,663	8	63,083
2014	1,096,866	16	68,554	2014	553,144	8	69,143	2014	543,722	8	67,965
2015	1,045,359	16	65,335	2015	498,435	8	62,304	2015	546,924	8	68,366
2016	1,016,507	16	63,532	2016	517,273	8	63,532	2016	499,234	8	62,404
2017	1,040,119	16 16	65,007	2017	525,214	8	65,652	2017	514,905	8	64,363
2018	1,092,094	16 16	68,256	2018	516,161 516,074	8	64,520	2018	575,933	8	71,992
2019 2020	1,047,496 135,103	16 16	65,469 8 444	2019 2020	516,074 84,527	8	64,509 10,566	2019 2020	531,422 50,576	8	66,428 6,322
Totals	48,662,847	932	8,444 52,213	Totals	23,349,423	8 466	50,106	Totals	50,576 25,313,424	8 466	54,321
iotais	70,002,047	302	02,£10	Iotais	20,040,420	700	55, 100	iotais	20,010,424	-50	∪ -, ,∪∠ i
				-				•			



PLAYOFF HISTORY AND RECORDS

FRANCHISE PLAYOFF GAME HISTORY

SEASON/DATE	4 16 nm) 0 3
1910 1/01/61 Sunday AFL Championship LA CHARGERS Houston (Jeppesen Stadium) W 2 1911 10-3-1 regular season, 6-1 home, 4-2-1 road, First Place AFL East, Head Coaches - 5 games Lou Rymkus, 9 games Wally Ler 12/24/61 Sunday AFL Championship at San Diego San Diego (Balboa Stadium) W 1 1962 11-3 regular season, 6-1 home, 4-2 road, First Place AFL East, Head Coach - Frank "Pop" lvy) 12/23/62 Sunday AFL Championship DALLAS TEXANS Houston (Jeppesen Stadium) L (2 OT) 1 1967 Sunday AFL Championship at Oakland Coach - Wally Lemm) L 2/31/67 Sunday AFL Championship at Oakland Oakland (Alameda County Coliseum) L 7 1996 6-6-2 regular season, 4-2-1 home, 2-4-1 road, Second Place AFL East, Head Coach - Wally Lemm) 12/21/69 Sunday AFL Divisional at Oakland Oakland (Alameda County Coliseum) L 7 1978 10-6 regular season, 4-2-1 home, 2-4-1 road, Second Place AFC Central, Head Coach - Wally Lemm) 12/24/78 Sunday Wild Card at Miami Miami (Orange Bowl) W 1 12/24/78 Sunday Divisional at New England New England (Schaefer Stadium) W 3 12/24/78 Sunday Divisional at New England New England (Schaefer Stadium) L 5 15 15 15 15 15 15	nm) 0 3 7 20
1961 (10-3-1 regular season, 6-1 home, 4-2-1 road, First Place AFL East, Head Coaches 5 games Lou Rymkus, 9 games Wally Let 12/24/61 Sunday AFL Championship at San Diego San Diego (Balboa Stadium) W 1 1 1962 (11-3 regular season, 6-1 home, 4-2 road, First Place AFL East, Head Coach Frank "Pop" lvy) 12/23/62 Sunday AFL Championship DALLAS TEXANS Houston (Jeppesen Stadium) L (2 OT) 1 1 1967 (9-4-1 regular season, 5-2 home, 4-2-1 road, First Place AFL East, Head Coach Wally Lemm) 12/23/167 Sunday AFL Championship at Oakland Oakland (Alameda County Coliseum) L 7 1 1969 (6-6-2 regular season, 4-2-1 home, 2-4-1 road, Second Place AFL East, Head Coach Wally Lemm) 12/21/169 Sunday AFL Divisional at Oakland Oakland (Alameda County Coliseum) L 7 1 1978 (10-6 regular season, 4-2-1 home, 2-4-1 road, Second Place AFC Central, Head Coach O.A. "Bum" Phillips) 12/24/78 Sunday Wild Card at Miami Miami (Orange Bowl) W 1 1 12/31/78 Sunday Divisional at New England New England (Schaefer Stadium) W 3 1 12/31/78 Sunday Divisional at New England Philtsburgh (Three Rivers Stadium) L 5 1 1 1 1 1 1 1 1 1 1 1 1 1 1 1 1 1 1	nm) 0 3 7 20
1962 (11-3 regular season, 6-1 home, 4-2 road, First Place AFL East, Head Coach — Frank "Pop" Ivy) 12/23/62 Sunday AFL Championship DALLAS TEXANS Houston (Jeppesen Stadium) L (2 OT) 1 1967 (9-4-1 regular season, 5-2 home, 4-2-1 road, First Place AFL East, Head Coach — Wally Lemm) 12/31/67 Sunday AFL Championship at Oakland Oakland (Alameda County Coliseum) L 7 1969 (6-6-2 regular season, 4-2-1 home, 2-4-1 road, Second Place AFL East, Head Coach — Wally Lemm) 12/21/69 Sunday AFL Divisional at Oakland Oakland (Alameda County Coliseum) L 7 1978 (10-6 regular season, 5-3 home, 5-3 road, Second Place AFL East, Head Coach — Wally Lemm) 12/24/78 Sunday AFL Divisional at Oakland Oakland (Alameda County Coliseum) L 7 12/24/78 Sunday Wild Card at Miami Miami (Orange Bowl) W 1 12/31/78 Sunday Divisional at New England New England (Schaefer Stadium) W 3 12/31/78 Sunday Divisional at New England New England (Schaefer Stadium) L 5 1979 (11-5 regular season, 6-2 home, 5-3 road, Second Place AFC Central, Head Coach — O.A. "Bum" Phillips) 12/23/79 Sunday Wild Card DENVER Houston (Astrodome) W 1 12/29/79 Saturday Divisional at San Diego San Diego (San Diego Stadium) W 1 1980 (11-5 regular season, 6-2 home, 5-3 road, Tied First Place AFC Central, Head Coach — O.A. "Bum" Phillips) 12/28/80 Sunday Wild Card at Oakland Oakland (Alameda County Coliseum) L 1 1987 (9-6 regular season, 5-2 home, 4-4 road, Second Place AFC Central, Head Coach — Denver (Mile High Stadium) L 1 1988 (10-6 regular season, 7-1 home, 3-5 road, Tied Second Place AFC Central, Head Coach — Jerry Glanville) 1998 (9-7 regular season, 6-2 home, 3-5 road, Tied Second Place AFC Central, Head Coach — Jerry Glanville) 1999 (9-7 regular season, 6-2 home, 3-5 road, Tied Second Place AFC Central, Head Coach — Jerry Glanville) 1990 (9-7 regular season, 6-2 home, 3-5 road, Tied Second Place AFC Central, Head Coa	3 7 20
1962 (11-3 regular season, 6-1 home, 4-2 road, First Place AFL East, Head Coach Frank "Pop" lvy) 12/23/62 Sunday AFL Championship DALLAS TEXANS Houston (Jeppesen Stadium) L (2 OT) 1 1967 (9-4-1 regular season, 5-2 home, 4-2-1 road, First Place AFL East, Head Coach Wally Lemm) 12/21/67 Sunday AFL Championship at Oakland Oakland (Alameda County Coliseum) L 7 1969 (6-6-2 regular season, 4-2-1 home, 2-4-1 road, Second Place AFL East, Head Coach Wally Lemm) 12/21/69 Sunday AFL Divisional at Oakland Oakland (Alameda County Coliseum) L 7 1978 (10-6 regular season, 5-3 home, 5-3 road, Second Place AFC Central, Head Coach O.A. "Bum" Phillips) 12/24/78 Sunday Wild Card at Miami Miami (Orange Bowl) W 1 12/31/78 Sunday Divisional at New England New England (Schaefer Stadium) W 3 01/07/79 Sunday Conference at Pittsburgh Pittsburgh (Three Rivers Stadium) W 1 12/23/79 Sunday Wild Card DENVER Houston (Astrodome) W 1 12/29/79 Saturday Divisional at San Diego San Diego (San Diego Stadium) W 1 1980 (11-5 regular season, 6-2 home, 5-3 road, Tied First Place AFC Central, Head Coach O.A. "Bum" Phillips) 12/28/80 Sunday Wild Card DENVER Houston (Astrodome) W 1 1980 (19-5 regular season, 5-2 home, 4-4 road, Second Place AFC Central, Head Coach O.A. "Bum" Phillips) 1980 (19-6 regular season, 5-2 home, 4-5 road, Tied First Place AFC Central, Head Coach Jerry Glanville) U Oakland (Alameda County Coliseum) L 1 1988 (19-6 regular season, 5-2 home, 3-5 road, Tied Second Place AFC Central, Head Coach Jerry Glanville) L 1 1988 (19-6 regular season, 5-2 home, 3-5 road, Tied Second Place AFC Central, Head Coach Jerry Glanville) L 1 1989 (9-7 regular season, 6-2 home, 3-5 road, Tied Second Place AFC Central, Head Coach Jerry Glanville) L 1 1989 (9-7 regular season, 6-2 home, 3-5 road, Tied Second Place AFC Central, Head Coach Jerry Glanvi	
1967 (9-4-1 regular season, 5-2 home, 4-2-1 road, First Place AFL East, Head Coach - Wally Lemm) 12/31/67 Sunday AFL Championship at Oakland Oakland (Alameda County Coliseum) 1969 (6-6-2 regular season, 4-2-1 home, 2-4-1 road, Second Place AFL East, Head Coach - Wally Lemm) 12/21/69 Sunday AFL Divisional at Oakland Oakland (Alameda County Coliseum) 1978 (10-6 regular season, 5-3 home, 5-3 road, Second Place AFC Central, Head Coach - O.A. "Bum" Phillips) 12/24/78 Sunday Wild Card at Miami Miami (Orange Bowl) W 1 12/31/78 Sunday Divisional at New England New England (Schaefer Stadium) W 3 01/07/79 Sunday Conference at Pittsburgh Pittsburgh (Three Rivers Stadium) L 5 1979 (11-5 regular season, 6-2 home, 5-3 road, Second Place AFC Central, Head Coach - O.A. "Bum" Phillips) 12/23/79 Sunday Wild Card DENVER Houston (Astrodome) W 1 12/29/79 Saturday Divisional at San Diego San Diego (San Diego Stadium) W 1 1980 (11-5 regular season, 6-2 home, 5-3 road, Tied First Place AFC Central, Head Coach - O.A. "Bum" Phillips) 12/28/80 Sunday Wild Card at Oakland Oakland (Alameda County Coliseum) L 7 1987 (9-6 regular season, 5-2 home, 4-4 road, Second Place AFC Central, Head Coach - O.A. "Bum" Phillips) 1988 (10-6 regular season, 5-2 home, 4-4 road, Second Place AFC Central, Head Coach - O.A. "Bum" Phillips) 11/28/80 Sunday Wild Card SEATTLE Houston (Astrodome) W (OT) 2 1988 (10-6 regular season, 7-1 home, 3-5 road, Tied Second Place AFC Central, Head Coach - Jerry Glanville) 1988 (10-6 regular season, 7-1 home, 3-5 road, Tied Second Place AFC Central, Head Coach - Jerry Glanville) 1989 (9-7 regular season, 6-2 home, 3-5 road, Tied Second Place AFC Central, Head Coach - Jerry Glanville) 192/31/89 Sunday Wild Card at Cleveland Cleveland Cleveland Stadium) L 1 1990 (9-7 regular season, 6-2 home, 3-5 road, Tied Second Place AFC Central, Head Coach - Jerry Glanville) 1920 (9-7 regular season, 6-2 home, 3-5 road, Tied Second Place AFC Central, Head Coach - Jerry Glanville)	
12/31/67 Sunday AFL Championship at Oakland (Alameda County Coliseum) 1969 (6-6-2 regular season, 4-2-1 home, 2-4-1 road, Second Place AFL East, Head Coach Wally Lemm) 12/21/69 Sunday AFL Divisional at Oakland Oakland (Alameda County Coliseum) L 7978 (10-6 regular season, 5-3 home, 5-3 road, Second Place AFC Central, Head Coach O.A. "Bum" Phillips) 12/24/78 Sunday Wild Card at Miami Miami (Orange Bowl) W 1 12/31/78 Sunday Divisional at New England New England (Schaefer Stadium) W 3 01/07/79 Sunday Conference at Pittsburgh Pittsburgh (Three Rivers Stadium) L 8 1979 (11-5 regular season, 6-2 home, 5-3 road, Second Place AFC Central, Head Coach O.A. "Bum" Phillips) 12/23/79 Sunday Wild Card DENVER Houston (Astrodome) W 1 12/29/79 Saturday Divisional at San Diego San Diego (San Diego Stadium) W 1 1980 (11-5 regular season, 6-2 home, 5-3 road, Tied First Place AFC Central, Head Coach O.A. "Bum" Phillips) 12/28/80 Sunday Wild Card at Oakland Oakland (Alameda County Coliseum) L 7 1987 (9-6 regular season, 5-2 home, 4-4 road, Second Place AFC Central, Head Coach O.A. "Bum" Phillips) 1987 (9-6 regular season, 5-2 home, 4-4 road, Second Place AFC Central, Head Coach Jerry Glanville) 01/03/88 Sunday Wild Card SEATTLE Houston (Astrodome) W (OT) 2 01/10/88 Sunday Divisional at Denver Denver (Mile High Stadium) L 1 1988 (10-6 regular season, 7-1 home, 3-5 road, Tied Second Place AFC Central, Head Coach Jerry Glanville) 12/24/88 Saturday Wild Card at Cleveland Cleveland (Cleveland Stadium) W 2 01/01/89 Sunday Divisional at Buffalo Buffalo Rich Stadium) L 1 1989 (9-7 regular season, 6-2 home, 3-5 road, Tied Second Place AFC Central, Head Coach Jerry Glanville) 12/31/89 Sunday Wild Card PITTSBURGH Houston (Astrodome) L (OT) 2 1990 (9-7 regular season, 6-2 home, 3-5 road, Tied First Place AFC Central, Head Coach Jack Pardee)	40
1969 (6-6-2 regular season, 4-2-1 home, 2-4-1 road, Second Place AFL East, Head Coach Wally Lemm) 12/21/69 Sunday AFL Divisional at Oakland Oakland (Alameda County Coliseum) 1978 (10-6 regular season, 5-3 home, 5-3 road, Second Place AFC Central, Head Coach O.A. "Bum" Phillips) 12/24/78 Sunday Wild Card at Miami Miami (Orange Bowl) W 1 12/31/78 Sunday Divisional at New England New England (Schaefer Stadium) W 3 01/07/79 Sunday Conference at Pittsburgh Pittsburgh (Three Rivers Stadium) L 5 1979 (11-5 regular season, 6-2 home, 5-3 road, Second Place AFC Central, Head Coach O.A. "Bum" Phillips) 12/23/79 Sunday Wild Card DENVER Houston (Astrodome) W 1 12/29/79 Saturday Divisional at San Diego San Diego (San Diego Stadium) W 1 01/06/80 Sunday Conference at Pittsburgh Pittsburgh (Three Rivers Stadium) L 1 1980 (11-5 regular season, 6-2 home, 5-3 road, Tied First Place AFC Central, Head Coach O.A. "Bum" Phillips) 12/28/80 Sunday Wild Card at Oakland Oakland (Alameda County Coliseum) L 7 1987 (9-6 regular season, 5-2 home, 4-4 road, Second Place AFC Central, Head Coach Jerry Glanville) 01/03/88 Sunday Wild Card SEATTLE Houston (Astrodome) W (OT) 2 01/10/88 Sunday Divisional at Denver Denver (Mile High Stadium) L 1 1988 (10-6 regular season, 7-1 home, 3-5 road, Tied Second Place AFC Central, Head Coach Jerry Glanville) 12/24/88 Saturday Wild Card at Cleveland Cleveland Cleveland Stadium) W 2 01/01/089 Sunday Divisional at Buffalo Buffalo (Rich Stadium) L 1 1989 (9-7 regular season, 6-2 home, 3-5 road, Tied Second Place AFC Central, Head Coach Jerry Glanville) 12/31/89 Sunday Wild Card PITTSBURCH Houston (Astrodome) L (OT) 2 1990 (9-7 regular season, 6-2 home, 3-5 road, Tied Second Place AFC Central, Head Coach Jerry Glanville)	40
12/21/69 Sunday AFL Divisional at Oakland Oakland (Alameda County Coliseum) 1978 (10-6 regular season, 5-3 home, 5-3 road, Second Place AFC Central, Head Coach O.A. "Bum" Phillips) 12/24/78 Sunday Wild Card at Miami Miami (Orange Bowl) W 1 12/31/78 Sunday Divisional at New England New England (Schaefer Stadium) W 3 01/07/79 Sunday Conference at Pittsburgh Pittsburgh (Three Rivers Stadium) L 5 1979 (11-5 regular season, 6-2 home, 5-3 road, Second Place AFC Central, Head Coach O.A. "Bum" Phillips) 12/23/79 Sunday Wild Card DENVER Houston (Astrodome) W 1 12/29/79 Saturday Divisional at San Diego San Diego (San Diego Stadium) W 1 01/06/80 Sunday Conference at Pittsburgh Pittsburgh (Three Rivers Stadium) L 1 1980 (11-5 regular season, 6-2 home, 5-3 road, Tied First Place AFC Central, Head Coach O.A. "Bum" Phillips) 12/28/80 Sunday Wild Card at Oakland Oakland (Alameda County Coliseum) L 7 1987 (9-6 regular season, 5-2 home, 4-4 road, Second Place AFC Central, Head Coach O.A. "Bum" Phillips) 01/03/88 Sunday Wild Card SEATTLE Houston (Astrodome) W (OT) 2 01/10/88 Sunday Divisional at Denver Denver (Mile High Stadium) L 1 1988 (10-6 regular season, 7-1 home, 3-5 road, Tied Second Place AFC Central, Head Coach Jerry Glanville) 1/224/88 Saturday Wild Card at Cleveland Cleveland Stadium) W 2 01/01/89 Sunday Divisional at Buffalo Buffalo (Rich Stadium) L 1 1989 (9-7 regular season, 6-2 home, 3-5 road, Tied Second Place AFC Central, Head Coach Jerry Glanville) 1/231/89 Sunday Wild Card PITTSBURGH Houston (Astrodome) L (OT) 2 1990 (9-7 regular season, 6-2 home, 3-5 road, Tied Second Place AFC Central, Head Coach Jerry Glanville)	40
1978 (10-6 regular season, 5-3 home, 5-3 road, Second Place AFC Central, Head Coach O.A. "Bum" Phillips) 12/24/78 Sunday Wild Card at Miami Miami (Orange Bowl) W 1 12/31/78 Sunday Divisional at New England New England (Schaefer Stadium) W 33 01/07/79 Sunday Conference at Pittsburgh Pittsburgh (Three Rivers Stadium) L 1979 (11-5 regular season, 6-2 home, 5-3 road, Second Place AFC Central, Head Coach O.A. "Bum" Phillips) 12/23/79 Sunday Wild Card DENVER Houston (Astrodome) W 1 12/29/79 Saturday Divisional at San Diego San Diego (San Diego Stadium) W 1 1980 (11-5 regular season, 6-2 home, 5-3 road, Tied First Place AFC Central, Head Coach O.A. "Bum" Phillips) 12/28/80 Sunday Wild Card at Oakland Oakland (Alameda County Coliseum) L 1987 (9-6 regular season, 5-2 home, 4-4 road, Second Place AFC Central, Head Coach Jerry Glanville) 01/03/88 Sunday Wild Card SEATTLE Houston (Astrodome) W (OT) 2 01/10/88 Sunday Divisional at Denver Denver (Mile High Stadium) L 1988 (10-6 regular season, 7-1 home, 3-5 road, Tied Second Place AFC Central, Head Coach Jerry Glanville) 11/24/88 Saturday Wild Card at Cleveland Cleveland Cleveland Stadium) W 2 11/29/88 Saturday Divisional at Buffalo Buffalo (Rich Stadium) L 11/29/88 Saturday Wild Card at Cleveland Cleveland Cleveland Stadium) L 11/29/89 Sunday Divisional at Buffalo Buffalo (Rich Stadium) L 11/29/89 Sunday Wild Card PITTSBURGH Houston (Astrodome) L (OT) 2 11/29/89 Sunday Wild Card PITTSBURGH Houston (Astrodome) L (OT) 2	
12/24/78 Sunday Wild Card at Miami Miami (Orange Bowl) W 1 12/31/78 Sunday Divisional at New England New England (Schaefer Stadium) W 3 01/07/79 Sunday Conference at Pittsburgh Pittsburgh (Three Rivers Stadium) L 1979 (11-5 regular season, 6-2 home, 5-3 road, Second Place AFC Central, Head Coach O.A. "Bum" Phillips) 12/23/79 Sunday Wild Card DENVER Houston (Astrodome) W 1 12/29/79 Saturday Divisional at San Diego San Diego (San Diego Stadium) W 1 01/06/80 Sunday Conference at Pittsburgh Pittsburgh (Three Rivers Stadium) L 1 1980 (11-5 regular season, 6-2 home, 5-3 road, Tied First Place AFC Central, Head Coach O.A. "Bum" Phillips) 12/28/80 Sunday Wild Card at Oakland Oakland (Alameda County Coliseum) L 7 1987 (9-6 regular season, 5-2 home, 4-4 road, Second Place AFC Central, Head Coach Jerry Glanville) 01/03/88 Sunday Wild Card SEATTLE Houston (Astrodome) W (OT) 2 01/10/88 Sunday Divisional at Denver Denver (Mile High Stadium) L 1 1988 (10-6 regular season, 7-1 home, 3-5 road, Tied Second Place AFC Central, Head Coach Jerry Glanville) 12/24/88 Saturday Wild Card at Cleveland Cleveland (Cleveland Stadium) W 2 01/01/89 Sunday Divisional at Buffalo Buffalo (Rich Stadium) L 1 1989 (9-7 regular season, 6-2 home, 3-5 road, Tied Second Place AFC Central, Head Coach Jerry Glanville) 12/31/89 Sunday Wild Card PITTSBURGH Houston (Astrodome) L (OT) 2 1990 (9-7 regular season, 6-2 home, 3-5 road, Tied First Place AFC Central, Head Coach Jerry Glanville)	56
12/31/78 Sunday Divisional at New England New England (Schaefer Stadium) W 301/07/79 Sunday Conference at Pittsburgh Pittsburgh (Three Rivers Stadium) L 5979 (11-5 regular season, 6-2 home, 5-3 road, Second Place AFC Central, Head Coach O.A. "Bum" Phillips) 12/23/79 Sunday Wild Card DENVER Houston (Astrodome) W 1 12/29/79 Saturday Divisional at San Diego San Diego (San Diego Stadium) W 1 101/06/80 Sunday Conference at Pittsburgh Pittsburgh (Three Rivers Stadium) L 1 1980 (11-5 regular season, 6-2 home, 5-3 road, Tied First Place AFC Central, Head Coach O.A. "Bum" Phillips) 12/28/80 Sunday Wild Card at Oakland Oakland (Alameda County Coliseum) L 7 1987 (9-6 regular season, 5-2 home, 4-4 road, Second Place AFC Central, Head Coach Jerry Glanville) 01/03/88 Sunday Wild Card SEATTLE Houston (Astrodome) W (OT) 2 01/10/88 Sunday Divisional at Denver Denver (Mile High Stadium) L 1 1988 (10-6 regular season, 7-1 home, 3-5 road, Tied Second Place AFC Central, Head Coach Jerry Glanville) 12/24/88 Saturday Wild Card at Cleveland Cleveland Stadium) W 2 01/01/89 Sunday Divisional at Buffalo Buffalo (Rich Stadium) L 1 1989 (9-7 regular season, 6-2 home, 3-5 road, Tied Second Place AFC Central, Head Coach Jerry Glanville) 12/31/89 Sunday Wild Card PITTSBURGH Houston (Astrodome) L (OT) 2 1990 (9-7 regular season, 6-2 home, 3-5 road, Tied First Place AFC Central, Head Coach Jack Pardee)	
01/07/79 Sunday Conference at Pittsburgh Pittsburgh (Three Rivers Stadium) L 1979 (11-5 regular season, 6-2 home, 5-3 road, Second Place AFC Central, Head Coach O.A. "Bum" Phillips) 12/23/79 Sunday Wild Card DENVER Houston (Astrodome) W 1 12/29/79 Saturday Divisional at San Diego San Diego (San Diego Stadium) W 1 01/06/80 Sunday Conference at Pittsburgh Pittsburgh (Three Rivers Stadium) L 1980 (11-5 regular season, 6-2 home, 5-3 road, Tied First Place AFC Central, Head Coach O.A. "Bum" Phillips) 12/28/80 Sunday Wild Card at Oakland Oakland (Alameda County Coliseum) L 1987 (9-6 regular season, 5-2 home, 4-4 road, Second Place AFC Central, Head Coach Jerry Glanville) 01/03/88 Sunday Wild Card SEATTLE Houston (Astrodome) W (OT) 2 01/10/88 Sunday Divisional at Denver Denver (Mile High Stadium) L 1988 (10-6 regular season, 7-1 home, 3-5 road, Tied Second Place AFC Central, Head Coach Jerry Glanville) 12/24/88 Saturday Wild Card at Cleveland Cleveland (Cleveland Stadium) W 2 01/01/89 Sunday Divisional at Buffalo Buffalo (Rich Stadium) L 1989 (9-7 regular season, 6-2 home, 3-5 road, Tied Second Place AFC Central, Head Coach Jerry Glanville) 12/31/89 Sunday Wild Card PITTSBURGH Houston (Astrodome) L (OT) 2 1990 (9-7 regular season, 6-2 home, 3-5 road, Tied First Place AFC Central, Head Coach Jack Pardee)	7 9
1979 (11-5 regular season, 6-2 home, 5-3 road, Second Place AFC Central, Head Coach O.A. "Bum" Phillips) 12/23/79 Sunday Wild Card DENVER Houston (Astrodome) W 1 12/29/79 Saturday Divisional at San Diego San Diego (San Diego Stadium) W 1 01/06/80 Sunday Conference at Pittsburgh Pittsburgh (Three Rivers Stadium) L 1 1980 (11-5 regular season, 6-2 home, 5-3 road, Tied First Place AFC Central, Head Coach O.A. "Bum" Phillips) 12/28/80 Sunday Wild Card at Oakland Oakland (Alameda County Coliseum) L 7 1987 (9-6 regular season, 5-2 home, 4-4 road, Second Place AFC Central, Head Coach Jerry Glanville) 01/03/88 Sunday Wild Card SEATTLE Houston (Astrodome) W (OT) 2 01/10/88 Sunday Divisional at Denver Denver (Mile High Stadium) L 1 1988 (10-6 regular season, 7-1 home, 3-5 road, Tied Second Place AFC Central, Head Coach Jerry Glanville) 12/24/88 Saturday Wild Card at Cleveland Cleveland (Cleveland Stadium) W 2 01/01/89 Sunday Divisional at Buffalo Buffalo (Rich Stadium) L 1 1989 (9-7 regular season, 6-2 home, 3-5 road, Tied Second Place AFC Central, Head Coach Jerry Glanville) 12/31/89 Sunday Wild Card PITTSBURGH Houston (Astrodome) L (OT) 2 1990 (9-7 regular season, 6-2 home, 3-5 road, Tied First Place AFC Central, Head Coach Jack Pardee)	1 14
12/23/79 Sunday Wild Card DENVER Houston (Astrodome) W 1 12/29/79 Saturday Divisional at San Diego San Diego (San Diego Stadium) W 1 01/06/80 Sunday Conference at Pittsburgh Pittsburgh (Three Rivers Stadium) L 1 1980 (11-5 regular season, 6-2 home, 5-3 road, Tied First Place AFC Central, Head Coach O.A. "Bum" Phillips) 12/28/80 Sunday Wild Card at Oakland Oakland (Alameda County Coliseum) L 7 1987 (9-6 regular season, 5-2 home, 4-4 road, Second Place AFC Central, Head Coach Jerry Glanville) 01/03/88 Sunday Wild Card SEATTLE Houston (Astrodome) W (OT) 2 01/10/88 Sunday Divisional at Denver Denver (Mile High Stadium) L 1 1988 (10-6 regular season, 7-1 home, 3-5 road, Tied Second Place AFC Central, Head Coach Jerry Glanville) 12/24/88 Saturday Wild Card at Cleveland Cleveland (Cleveland Stadium) W 2 01/01/89 Sunday Divisional at Buffalo Buffalo (Rich Stadium) L 1 1989 (9-7 regular season, 6-2 home, 3-5 road, Tied Second Place AFC Central, Head Coach Jerry Glanville) 12/31/89 Sunday Wild Card PITTSBURGH Houston (Astrodome) L (OT) 2 1990 (9-7 regular season, 6-2 home, 3-5 road, Tied First Place AFC Central, Head Coach Jack Pardee)	34
12/29/79 Saturday Divisional at San Diego (San Diego (San Diego Stadium) W 1 01/06/80 Sunday Conference at Pittsburgh Pittsburgh (Three Rivers Stadium) L 1 1980 (11-5 regular season, 6-2 home, 5-3 road, Tied First Place AFC Central, Head Coach O.A. "Bum" Phillips)	
01/06/80 Sunday Conference at Pittsburgh Pittsburgh (Three Rivers Stadium) L 1980 (11-5 regular season, 6-2 home, 5-3 road, Tied First Place AFC Central, Head Coach O.A. "Bum" Phillips) 12/28/80 Sunday Wild Card at Oakland Oakland (Alameda County Coliseum) L 1987 (9-6 regular season, 5-2 home, 4-4 road, Second Place AFC Central, Head Coach Jerry Glanville) 01/03/88 Sunday Wild Card SEATTLE Houston (Astrodome) W (OT) 2 01/10/88 Sunday Divisional at Denver Denver (Mile High Stadium) L 1988 (10-6 regular season, 7-1 home, 3-5 road, Tied Second Place AFC Central, Head Coach Jerry Glanville) 12/24/88 Saturday Wild Card at Cleveland Cleveland (Cleveland Stadium) W 01/01/89 Sunday Divisional at Buffalo Buffalo (Rich Stadium) L 1989 (9-7 regular season, 6-2 home, 3-5 road, Tied Second Place AFC Central, Head Coach Jerry Glanville) 12/31/89 Sunday Wild Card PITTSBURGH Houston (Astrodome) L (OT) 2 1990 (9-7 regular season, 6-2 home, 3-5 road, Tied First Place AFC Central, Head Coach Jack Pardee)	3 7
1980 (11-5 regular season, 6-2 home, 5-3 road, Tied First Place AFC Central, Head Coach O.A. "Bum" Phillips) 12/28/80 Sunday Wild Card at Oakland Oakland (Alameda County Coliseum) L 1987 (9-6 regular season, 5-2 home, 4-4 road, Second Place AFC Central, Head Coach Jerry Glanville) 01/03/88 Sunday Wild Card SEATTLE Houston (Astrodome) W (OT) 2 01/10/88 Sunday Divisional at Denver Denver (Mile High Stadium) L 1988 (10-6 regular season, 7-1 home, 3-5 road, Tied Second Place AFC Central, Head Coach Jerry Glanville) 12/24/88 Saturday Wild Card at Cleveland Cleveland (Cleveland Stadium) W 2 01/01/89 Sunday Divisional at Buffalo Buffalo (Rich Stadium) L 1989 (9-7 regular season, 6-2 home, 3-5 road, Tied Second Place AFC Central, Head Coach Jerry Glanville) 12/31/89 Sunday Wild Card PITTSBURGH Houston (Astrodome) L (OT) 2 1990 (9-7 regular season, 6-2 home, 3-5 road, Tied First Place AFC Central, Head Coach Jack Pardee)	7 14
12/28/80 Sunday Wild Card at Oakland (Oakland (Alameda County Coliseum) L 1987 (9-6 regular season, 5-2 home, 4-4 road, Second Place AFC Central, Head Coach Jerry Glanville) 01/03/88 Sunday Wild Card SEATTLE Houston (Astrodome) W (OT) 2 01/10/88 Sunday Divisional at Denver Denver (Mile High Stadium) L 1988 (10-6 regular season, 7-1 home, 3-5 road, Tied Second Place AFC Central, Head Coach Jerry Glanville) 12/24/88 Saturday Wild Card at Cleveland Cleveland (Cleveland Stadium) W 2 01/01/89 Sunday Divisional at Buffalo Buffalo (Rich Stadium) L 1989 (9-7 regular season, 6-2 home, 3-5 road, Tied Second Place AFC Central, Head Coach Jerry Glanville) 12/31/89 Sunday Wild Card PITTSBURGH Houston (Astrodome) L (OT) 2 1990 (9-7 regular season, 6-2 home, 3-5 road, Tied First Place AFC Central, Head Coach Jack Pardee)	3 27
1987 (9-6 regular season, 5-2 home, 4-4 road, Second Place AFC Central, Head Coach Jerry Glanville) 01/03/88 Sunday Wild Card SEATTLE Houston (Astrodome) W (OT) 2 01/10/88 Sunday Divisional at Denver Denver (Mile High Stadium) L 1 1988 (10-6 regular season, 7-1 home, 3-5 road, Tied Second Place AFC Central, Head Coach Jerry Glanville) 12/24/88 Saturday Wild Card at Cleveland Cleveland (Cleveland Stadium) W 2 01/01/89 Sunday Divisional at Buffalo Buffalo (Rich Stadium) L 1 1989 (9-7 regular season, 6-2 home, 3-5 road, Tied Second Place AFC Central, Head Coach Jerry Glanville) 12/31/89 Sunday Wild Card PITTSBURGH Houston (Astrodome) L (OT) 2 1990 (9-7 regular season, 6-2 home, 3-5 road, Tied First Place AFC Central, Head Coach Jack Pardee)	
01/03/88 Sunday Wild Card SEATTLE Houston (Astrodome) W (OT) 2 01/10/88 Sunday Divisional at Denver Denver (Mile High Stadium) L 1 1988 (10-6 regular season, 7-1 home, 3-5 road, Tied Second Place AFC Central, Head Coach Jerry Glanville) 12/24/88 Saturday Wild Card at Cleveland Cleveland (Cleveland Stadium) W 2 01/01/89 Sunday Divisional at Buffalo Buffalo (Rich Stadium) L 1 1989 (9-7 regular season, 6-2 home, 3-5 road, Tied Second Place AFC Central, Head Coach Jerry Glanville) 12/31/89 Sunday Wild Card PITTSBURGH Houston (Astrodome) L (OT) 2 1990 (9-7 regular season, 6-2 home, 3-5 road, Tied First Place AFC Central, Head Coach Jack Pardee)	27
01/10/88 Sunday Divisional at Denver (Mile High Stadium) L 1 1988 (10-6 regular season, 7-1 home, 3-5 road, Tied Second Place AFC Central, Head Coach Jerry Glanville) 12/24/88 Saturday Wild Card at Cleveland Cleveland (Cleveland Stadium) W 2 01/01/89 Sunday Divisional at Buffalo Buffalo (Rich Stadium) L 1 1989 (9-7 regular season, 6-2 home, 3-5 road, Tied Second Place AFC Central, Head Coach Jerry Glanville) 12/31/89 Sunday Wild Card PITTSBURGH Houston (Astrodome) L (OT) 2 1990 (9-7 regular season, 6-2 home, 3-5 road, Tied First Place AFC Central, Head Coach Jack Pardee)	
1988 (10-6 regular season, 7-1 home, 3-5 road, Tied Second Place AFC Central, Head Coach Jerry Glanville) 12/24/88 Saturday Wild Card at Cleveland Cleveland (Cleveland Stadium) W 2 01/01/89 Sunday Divisional at Buffalo Buffalo (Rich Stadium) L 1 1989 (9-7 regular season, 6-2 home, 3-5 road, Tied Second Place AFC Central, Head Coach Jerry Glanville) 12/31/89 Sunday Wild Card PITTSBURGH Houston (Astrodome) L (OT) 2 1990 (9-7 regular season, 6-2 home, 3-5 road, Tied First Place AFC Central, Head Coach Jack Pardee)	3 20
12/24/88 Saturday Wild Card at Cleveland Cleveland (Cleveland Stadium) W 2 01/01/89 Sunday Divisional at Buffalo Buffalo (Rich Stadium) L 1 1989 (9-7 regular season, 6-2 home, 3-5 road, Tied Second Place AFC Central, Head Coach Jerry Glanville) 12/31/89 Sunday Wild Card PITTSBURGH Houston (Astrodome) L (OT) 2 1990 (9-7 regular season, 6-2 home, 3-5 road, Tied First Place AFC Central, Head Coach Jack Pardee)	34
01/01/89 Sunday Divisional at Buffalo Buffalo (Rich Stadium) L 1 1989 (9-7 regular season, 6-2 home, 3-5 road, Tied Second Place AFC Central, Head Coach Jerry Glanville) 12/31/89 Sunday Wild Card PITTSBURGH Houston (Astrodome) L (OT) 2 1990 (9-7 regular season, 6-2 home, 3-5 road, Tied First Place AFC Central, Head Coach Jack Pardee)	
1989 (9-7 regular season, 6-2 home, 3-5 road, Tied Second Place AFC Central, Head Coach Jerry Glanville) 12/31/89 Sunday Wild Card PITTSBURGH Houston (Astrodome) L (OT) 2 1990 (9-7 regular season, 6-2 home, 3-5 road, Tied First Place AFC Central, Head Coach Jack Pardee)	4 23
12/31/89 Sunday Wild Card PITTSBURGH Houston (Astrodome) L (OT) 2 1990 (9-7 regular season, 6-2 home, 3-5 road, Tied First Place AFC Central, Head Coach Jack Pardee)) 17
1990 (9-7 regular season, 6-2 home, 3-5 road, Tied First Place AFC Central, Head Coach Jack Pardee)	
	3 26
04/06/04 Cunday Wild Card at Cincinnati Cincinnati (Divertrent Stadium)	
01/06/91 Sunday Wild Card at Cincinnati Cincinnati (Riverfront Stadium) L 1	4 41
1991 (11-5 regular season, 7-1 home, 4-4 road, First Place AFC Central, Head Coach Jack Pardee)	
12/29/91 Sunday Wild Card NY JETS Houston (Astrodome) W 1	7 10
01/04/92 Saturday Divisional at Denver Denver (Mile High Stadium) L 2	4 26
1992 (10-6 regular season, 5-3 home, 5-3 road, Second Place AFC Central, Head Coach Jack Pardee)	
01/03/93 Sunday Wild Card at Buffalo Buffalo (Rich Stadium) L (OT) 3	3 41
1993 (12-4 regular season, 7-1 home, 5-3 road, First Place AFC Central, Head Coach Jack Pardee)	
01/16/94 Sunday Divisional KANSAS CITY Houston (Astrodome) L 2	28
1999 (13-3 regular season, 8-0 home, 5-3 road, Second Place AFC Central, Head Coach Jeff Fisher)	
01/08/00 Saturday Wild Card BUFFALO Tennessee (LP Field) W 2	2 16
01/16/00 Sunday Divisional at Indianapolis Indianapolis (RCA Dome) W 1	9 16
01/23/00 Sunday Conference at Jacksonville Jacksonville (Alltel Stadium) W 3	3 14
01/30/00 Sunday Super Bowl XXXIV ST. LOUIS Atlanta (Georgia Dome) L 1	3 23
2000 (13-3 regular season, 7-1 home, 6-2 road, First Place AFC Central, Head Coach Jeff Fisher)	
01/07/01 Sunday Divisional BALTIMORE Tennessee (LP Field) L 1	24
2002 (11-5 regular season, 6-2 home, 5-3 road, First Place AFC South, Head Coach Jeff Fisher)	
01/11/03 Saturday Divisional PITTSBURGH Tennessee (LP Field) W (OT) 3	4 31
01/19/03 Sunday Conference at Oakland Oakland (Network Associates Coliseum) L 2	4 41
2003 (12-4 regular season, 7-1 home, 5-3 road, Second Place AFC South, Head Coach Jeff Fisher)	
01/03/04 Saturday Wild Card at Baltimore Baltimore (M&T Bank Stadium) W 2) 17
01/10/04 Saturday Divisional at New England New England (Gillette Stadium) L 1	4 17
2007 (10-6 regular season, 5-3 home, 5-3 road, Third Place AFC South, Head Coach Jeff Fisher)	
01/06/08 Sunday Wild Card at San Diego San Diego (Qualcomm Stadium) L	17
2008 (13-3 regular season, 7-1 home, 6-2 road, First Place AFC South, Head Coach Jeff Fisher)	
01/10/09 Saturday Divisional BALTIMORE Tennessee (LP Field) L 1) 13
2017 (9-7 regular season, 6-2 home, 3-5 road, Second Place AFC South, Head Coach Mike Mularkey)	
01/06/18 Saturday Wild Card at Kansas City Kansas City (Arrowhead Stadium) W 2	2 21
01/13/18 Saturday Divisional at New England New England (Gillette Stadium) L 1	4 35
2019 (9-7 regular season, 4-4 home, 5-3 road, Second Place AFC South, Head Coach Mike Vrabel)	
01/04/20 Saturday Wild Card at New England New England (Gillette Stadium) W 2	
01/11/20 Saturday Divisional at Baltimore Baltimore (M&T Bank Stadium) W 2	3 12
01/19/20 Sunday Conference at Kansas City Kansas City (Arrowhead Stadium) L 2	
2020 (11-5 regular season, 5-3 home, 6-2 road, First Place AFC South, Head Coach Mike Vrabel)	
01/10/22 Sunday Wild Card BALTIMORE Tennessee (Nissan Stadium) L 1	4 35

ALL-TIME PLAYOFF LEADERS

CAREER RUSHING YARDS											
Player	Games	Att	Yds	Avg	TD						
 Eddie George 	9	206	776	3.8	5						
2. Derrick Henry	6	136	670	4.9	3						
Earl Campbell	6	135	420	3.1	4						
Steve McNair	9	54	349	6.5	6						
Lorenzo White	7	76	264	3.5	1						
Allen Pinkett	6	47	219	4.7	1						
Tim Wilson	7	54	174	3.2	0						
8. Alonzo Highsmith	5	26	149	5.7	0						
Mike Rozier	4	48	147	3.1	2						
10. Billy Cannon	3	44	135	3.1	0						
Rob Carpenter	4	39	135	3.5	0						

CAREER RECEPTIONS

Player	Games	No	Yds	Avg	TD
 Ernest Givins 	10	60	774	12.9	8
2. Haywood Jeffires	8	41	513	12.5	3
Drew Hill	8	38	513	13.5	1
Frank Wycheck	9	37	313	8.5	1
Curtis Duncan	9	34	274	8.1	2
Derrick Mason	9	29	312	10.8	1
Tim Wilson	7	24	202	8.4	1
Eddie George	9	23	149	6.5	0
Mike Barber	7	16	329	20.6	2
Rob Carpenter	4	15	98	6.5	0
Corey Davis	6	15	166	11.1	3

CAREER PASSING YARDS

Player	Games	Att	Cmp	Pct	Yds	TD	Int	Rate
1. Warren Moon	9	351	230	65.5	2578	15	12	87.3
2. Steve McNair	9	282	166	58.9	1591	6	9	68.4
3. Dan Pastorini	5	116	71	61.2	954	4	8	70.1
4. George Blanda	a 3	117	57	48.7	722	5	10	47.0
5. Ryan Tanneh	ill 4	86	54	62.8	534	6	2	93.8
Marcus Mariot	a 5	69	42	60.9	463	4	1	94.1
7. Pete Beathard	2	81	33	40.7	351	2	4	41.7
Kerry Collins	1	42	26	61.9	281	0	1	71.6
Ken Stabler	1	26	15	57.7	243	0	2	57.1
10. Cody Carlson	2	33	16	48.5	165	2	1	70.9
Vince Young	1	29	16	55.2	138	0	1	53.5
12. Gifford Nielser	ո 4	24	13	54.2	129	1	2	48.8

CAREER SCORING

Player	Games	TD	PAT	FG	Total
1. Al Del Greco	9	0	21	14	63
Ernest Givins	10	8	0	0	48
Steve McNair	9	6	0	0	36
Tony Zendejas	5	0	9	9	36
Toni Fritsch	7	0	11	8	35
Eddie George	5	5	0	0	30
Earl Campbell	4	4	0	0	24
Haywood Jeffires	8	3	0	0	18
Corey Davis	6	3	0	0	18
Derrick Henry	6	3	0	0	18
George Blanda	3	0	6	3	15
Joe Nedney	2	0	6	3	15

CAREER FIELD GOALS

Pla	ayer	Games	Made	Att	Pct	Lg	
1.	Al Del Greco	9	14	22	63.6	53	
2.	Tony Zendejas	5	9	14	64.3	49	
3.	Toni Fritsch	7	8	10	80.0	35	
4.	Rob Bironas	2	3	5	60.0	44	
	George Blanda	3	3	6	50.0	46	
	Joe Nedney	2	3	4	75.0	42	
7.	Gary Anderson	2	2	3	66.7	46	
	Stephen Gostkows	ki 1	2	2	100.0	45	

CAREER PUNTING AVERAGE

Player		Games	Punt	Yds	Avg	TB	In20	Lg
	1. Brett Kern	6	30	1404	46.8	4	14	63
	Greg Montgomer	y 8	27	1149	42.6	3	4	59
	Ode Burrell	1	11	455	41.4	-	-	57
	Craig Hentrich	11	51	2090	41.0	4	17	66
	Cliff Parsley	7	40	1607	40.2	-	-	56
	Jeff Gossett	2	6	239	39.8	0	1	57
	7. Jim Norton	4	18	707	39.3	-	-	53
	8 Charlie Milstead	1	5	170	34.0	_	_	43

CAREER KICKOFF RETURN YARDS

Player	Games	No	Yds	Avg	TD
 Derrick Mason 	9	17	492	28.9	1
Bobby Jancik	2	9	239	26.6	0
Allen Pinkett	8	13	221	17.0	0
John Simon	2	9	201	22.3	0
Justin McCareins	4	8	148	18.5	0
6. Adoree' Jackson	6	6	126	21.0	0
Johnnie Dirden	2	5	109	21.8	0
Lorenzo White	7	7	108	15.4	0
Robert Woods	3	5	104	20.8	0
10. Ode Burrell	2	4	89	22.3	0
11. Zeke Moore	1	3	87	29.0	0

CAREER INTERCEPTIONS

Player	Games	No	Yds	Avg	TD
 Vernon Perry 	4	6	75	12.5	1
2. Gregg Bingham	5	3	38	12.7	0
Bubba McDowe	ell 6	3	90	30.0	1
Mike Reinfeldt	5	3	35	11.7	0
5. Richard Johnso	n 4	2	25	12.5	0
Samari Rolle	9	2	17	8.5	0
Greg Stemrick	5	2	0	0.0	0
0 (0.4 - 1 1' 1			to a few Posts	Keede Bee	

8. (24 players tied with one interception including **Kevin Byard**, Kenny Vaccaro, Malcolm Butler)

CAREER SACKS (SINCE 1970)

Pla	ayer	No	`
1.	Elvin Bethea	5.0	
	Andy Dorris	5.0	
3.	Jason Fisk	3.5	
4.	William Fuller	3.0	
	Jevon Kearse	3.0	
	Harold Landry III	3.0	

CAREER TACKLES (SINCE 1974)

Pla	ayer	NO
1.	Al Smith	55
2.	Keith Bulluck	48
3.	Gregg Bingham	45
4.	Kevin Byard	41
	John Grimsley	41

INDIVIDUAL PLAYOFF RECORDS: SERVICE

Most Games, Head Coach

- Jeff Fisher, 1999-08 11
- 7 O.A. "Bum" Phillips, 1978-80
- 5 Jerry Glanville, 1987-89
- 5 Jack Pardee, 1990-93

Most Games Won, Head Coach

- 5 Jeff Fisher. 1999-08
- 4 O.A. "Bum" Phillips, 1978-80
- 2 Jerry Glanville, 1987-89 2
 - Mike Vrabel, 2019

Most Games Lost, Head Coach

- Jeff Fisher, 1999-08 6
- 4 Jack Pardee, 1990-93
- 3 Jerry Glanville, 1987-89
- 3 O.A. "Bum" Phillips, 1978-80

INDIVIDUAL PLAYOFF RECORDS: SCORING

POINTS

Most Points, Career

- Al Del Greco, (21 PAT, 14 FG) 63
- Ernest Givins, (8 TD) 48
- Steve McNair, (6 TD) 36
- 35 Toni Fritsch, (11 PAT, 8 FG)
- 33 Tony Zendejas, (9 PAT, 8 FG)

Most Points, Game

- 13 Al Del Greco, @ Indianapolis, 1/16/00
- 12 Mike Barber, @ New England, 12/31/78
- 12 Allen Pinkett, @ Cleveland, 12/24/88
- Ernest Givins, vs. Pittsburgh, 12 12/31/89
- 12 Ernest Givins, @ Cincinnati, 1/6/91
- Ernest Givins, vs. NY Jets, 12/29/91 12
- 12 Haywood Jeffires, @ Buffalo, 1/3/93
- 12 Steve McNair, @ Jacksonville, 1/23/00
- Steve McNair. @ Oakland. 1/19/03 12
- 12 Corey Davis, @ New England 1/13/18

Most Points, Opponent, Game

- 18 Andre Reed, @ Buffalo, 1/3/93
- George Blanda, @ Oakland, 16 12/31/67
- 14 Gary Anderson, vs. Pittsburgh, 12/31/89
- 12 James White, @ New England,
- 12 Tyreek Hill, @ Kansas City, 1/19/20

TOTAL TOUCHDOWNS

Most Touchdowns, Career

- 8 Ernest Givins, (8 receiving)
- 6 Steve McNair, (6 rushing)
- 5 Eddie George, (5 rushing)
- Earl Campbell, (4 rushing) 4
- 3 Haywood Jeffires, (3 receiving)
- 3 Corey Davis, (3 receiving)
- 3 Derrick Henry, (3 rushing)

Most Touchdowns, Game

- Mike Barber, @ New England, 2 12/31/78
- 2 Allen Pinkett, @ Cleveland, 12/24/88
- Ernest Givins, vs. Pittsburgh, 2 12/31/89
- 2 Ernest Givins, @ Cincinnati, 1/6/91
- 2 Ernest Givins, vs. NY Jets, 12/29/93
- 2 Haywood Jeffires, @ Buffalo, 1/3/93

- 2 Steve McNair, @ Jacksonville, 1/23/00
- 2 Eddie George, vs. St. Louis, 1/30/00
- 2 Steve McNair, @ Oakland, 1/19/03
- 2 Corey Davis, @ New England, 1/13/18

Most Touchdowns, Opponent, Game

Andre Reed, @ Buffalo, 1/3/91

Most Consecutive Games Scoring Touchdown

- 3 Ernest Givins, 1989-91
- 3 Eddie George, 1999-02
- 2 6 times, last by Steve McNair, 2002

POINTS AFTER TOUCHDOWN

Most Attempts, Career

- Al Del Greco, 1991-93, 99-00 21
- 11 Toni Fritsch, 1979-80
- 9 Tony Zendejas, 1987-89
- 9 Greg Joseph, 2019

Most Attempts, Game

- Al Del Greco, @ Buffalo, 1/3/93 5
- 4 Toni Fritsch, @ New England, 12/31/78
- 4 Al Del Greco, @ Jacksonville, 1/23/00
- Joe Nedney, vs. Pittsburgh, 1/11/03 4
- 4 Greg Joseph, @ Baltimore 1/11/20

Most Made, Career

- 21 Al Del Greco, 1991-93, 99-00
- 11 Toni Fritsch, 1978-80
- 9 Tony Zendeias, 1987-89
- 9 Greg Joseph, 2019

Most Made, Game

- Al Del Greco, @ Buffalo, 1/3/93 5
- 4 Al Del Greco, @ Indianapolis, 1/16/00
- 4 Toni Fritsch, @ New England, 12/31/78
- 4 Al Del Greco, @ Jacksonville,
- 4 Joe Nedney, vs. Pittsburgh, 1/11/03
- 4 Greg Joseph, @ Baltimore 1/11/20

Most Made, Opponent, Game

- 8 George Blanda, @ Oakland, 12/21/69
- 5 Jim Breech, @ Cincinnati, 1/6/91 5
 - Steve Christie, @ Buffalo, 1/3/93 Sebastian Janikowski, @ Oakland,
 - 1/19/03

5

5 Harrison Butker, @ Kansas City, 1/19/20

Most Made, No Misses, Career

- Al Del Greco, 1991-93, 99-00 21
- Toni Fritsch, 1978-80 11
- 9 Tony Zendejas, 1987-89
- 9 Greg Joseph, 2019

FIELD GOALS

Most Attempted, Career

- Al Del Greco, 1991-93, 99-00 22
- 14 Tony Zendejas, 1987-89
- Toni Fritsch, 1978-80 9

Most Attempted, Game

- Tony Zendejas, vs. Seattle, 1/3/89 5
- 4 Al Del Greco, @ Indianapolis,
- 4 Al Del Greco, vs. Baltimore, 1/7/01
- Tony Zendejas, vs. Pittsburgh, 4 12/31/88
- 4 Jeff Reed, vs. Pittsburgh, 1/11/03

Most Attempted, Opponent, Game

- Jeff Wilkins, vs. St. Louis, 1/30/00
- 4 Roy Gerela, @ Pittsburgh, 1/7/79
- 4 Gary Anderson, vs. Pittsburgh, 12/31/89

Most Made, Career

- Al Del Greco, 1991-93, 99-00 14
- 9 Tony Zendejas, 1987-89
- 7 Toni Fritsch, 1978-80

Most Made. Game

- Al Del Greco, @ Indianapolis, 4 1/16/00
- 3 Al Del Greco, vs. Buffalo, 1/8/00
- 3 Tony Zendejas, vs Seattle, 1/3/88
- 3 Tony Zendejas, vs Pittsburgh, 12/31/89

Most Made, Opponent, Game

- Roy Gerela, @ Pittsburgh, 1/7/79
- Mike Vanderjagt, @ Indianapolis, 3
- 3 Jeff Wilkins, vs. St. Louis, 1/30/00
- 3 Ben Agajanian, vs. LA Chargers,
- Matt Bahr, @ Cleveland, 12/24/88 3
- 3 Jeff Reed, vs. Pittsburgh, 1/11/03

Most Consecutive Games Made

- Al Del Greco. 1991-93. 99-00 9
- 6 Toni Fritsch, 1978-80
- 5 Tony Zendejas, 1987-89

Longest Field Goal

- Al Del Greco, vs. NY Jets, 12/29/91 53
- 49 Al Del Greco, @ Indianapolis,
- 49 Tony Zendejas, vs. Seattle, 1/3/88
- 49 Tony Zendejas, @ Cleveland, 12/24/88
- 49 Al Del Greco, vs. Kansas City, 1/16/94

49 Ryan Succop, @ Kansas City, 1/6/18

Highest Field Goal Percentage (5 attempts)

- 77.8 Toni Fritsch, 6 games (7-9) 64.3 Tony Zendejas, 5 games (9-14)
- 63.6 Al Del Greco, 9 games (14-22)

SAFETIES

Most, Career

Jevon Kearse, 1999 1 1 Ted Washington, 1979

Most, Game

- Jevon Kearse, vs. Buffalo, 1/8/00
- Ted Washington, @ Pittsburgh, 1/7/79

INDIVIDUAL PLAYOFF RECORDS: RUSHING

RUSHING ATTEMPTS

Most Attempts, Career

- Eddie George, 9 games Derrick Henry, 6 games 136 135 Earl Campbell, 8 games 76 Lorenzo White, 7 games 54 Steve McNair, 9 games
- Most Attempts, Game
 - Derrick Henry, @ New England, 34 1/4/20
 - 30 Derrick Henry, @ Baltimore, 1/11/20
 - 29 Eddie George, vs. Buffalo, 1/8/00
 - 28 Eddie George, vs. St. Louis, 1/30/00
 - 27 Earl Campbell, @ New England,
 - 27 Earl Campbell, @ Oakland, 12/23/80
 - 27 Eddie George, vs. Baltimore, 1/7/01
 - Eddie George, @ Baltimore, 1/3/04 25 23 Derrick Henry, @ Kansas City,
 - 1/6/18

RUSHING YARDS

Most Yards Gained, Career

- Eddie George, 9 games 670 Derrick Henry, 6 games 420 Earl Campbell, 8 games Steve McNair, 9 games 349
- 264 Lorenzo White, 7 games
- 219 Allen Pinkett, 6 games

Most Yards Gained, Game

- Derrick Henry, @ Baltimore, 195 1/11/20
- 182 Derrick Henry, @ New England, 1/4/20
- 162 Eddie George, @ Indianapolis,
- 156 Derrick Henry, @ Kansas City,
- 1/6/18 118 Earl Campbell, @ New England, 12/31/78
- 106 Eddie George, vs. Buffalo, 1/8/00

Longest Run From Scrimmage

- Eddie George, @ Indianapolis, 1/16/00
- 66 Derrick Henry, @ Baltimore,
- 51 Steve McNair, @ Jacksonville, 1/23/00
- 35 Earl Campbell, @ New England, 12/31/78
- 35 Derrick Henry, @ Kansas City, 1/6/18

Highest Average Gain, Career (40 carries)

- Steve McNair, 9 games (54-349) 6.46
- 4.93 Derrick Henry, 6 games (136-670)
- 4.66 Allen Pinkett, 6 games (47-219) 3.77 Eddie George, 9 games (206-776)
- 3.47 Lorenzo White, 5 games (76-264)
- 3.11 Earl Campbell, 8 games (135-420)

Highest Average Gain, Game (10 carries)

6.78 Derrick Henry vs. Kansas City, 1/6/18 (23-156)

- Chris Johnson, vs. Baltimore, 1/10/09 (11-72)
- Derrick Henry, @ Baltimore, 6.50 1/11/20 (30-195)
- 6.23 Eddie George, @ Indianapolis, 1/16/00 (26-162)
- 5.35 Derrick Henry, @ New England,
- 1/4/20 (34-182) 4.37 Earl Campbell, @ New England,
- 12/31/78 (27-118)

RUSHING TOUCHDOWNS

Most Touchdowns, Career

- Steve McNair, 9 games
- 5 Eddie George, 9 games
- 4 Earl Campbell, 8 games
- 3 Derrick Henry, 6 games 2 Mike Rozier, 4 games
- Most Touchdowns, Game
 - Eddie George, vs. St. Louis, 1/30/00
 - 2 Steve McNair, @ Jacksonville, 1/23/00
 - 2 Steve McNair, @ Oakland, 1/19/03
 - 21 times, last by Derrick Henry @ Kansas City, 1/19/20

Most Consecutive Games Rushing for TD's

- Eddie George, 1999-02 3
- 2 Chris Brown, 2004
- 2 Steve McNair, 2002
- 2 Earl Campbell, 1978

INDIVIDUAL PLAYOFF RECORDS: PASSING

PASSER RATING

Passer Rating, Career (min. 100 attempts)

- 87.3 Warren Moon, 9 games Dan Pastorini, 5 games 723 68 4 Steve McNair, 9 games
 - PASS ATTEMPTS

Most Passes Attempted, Career

- Warren Moon, 9 games 351 282 Steve McNair, 9 games George Blanda, 3 games 117 Dan Pastorini, 5 games 116
- Most Passes Attempted, Game
 - Warren Moon, @ Buffalo, 1/3/93 50 48 Warren Moon, vs. Pittsburgh,
 - 12/31/89

- 46 George Blanda, vs. Dallas Texans, 12/23/62
- 46 Pete Beathard, @ Oakland, 12/21/69
- 46 Steve McNair, vs. Baltimore, 1/7/01

PASS COMPLETIONS

Most Completions, Career

- Warren Moon, 9 games 230 166 Steve McNair, 9 games 71 Dan Pastorini, 5 games 57 George Blanda, 3 games Ryan Tannehill, 4 games 54
- Most Completions, Game
 - Warren Moon, @ Buffalo, 1/3/93 36 32 Warren Moon, vs. Kansas City,
 - 1/16/94

Warren Moon, vs. Pittsburgh, 12/31/89

COMPLETION PERCENTAGE

Highest Completion Percentage, Career (100 att)

- 65.5 Warren Moon, 9 games
- 61.2 Dan Pastorini, 5 games
- 58.9 Steve McNair, 9 games

Highest Completion Percentage, Game (10 att)

- 0.08 Dan Pastorini, @ New England, 12/31/78 (12-15)
- Warren Moon, @ Denver, 1/4/92 75.0
- 74.4 Warren Moon, vs. Kansas City, 1/16/94 (32-43)

PASSING YARDS

Most Yards Gained, Career

2,578 Warren Moon, 9 games
1,591 Steve McNair, 9 games
954 Dan Pastorini, 5 games
722 George Blanda, 3 games
534 Ryan Tannehill, 4 games

Most Yards Gained, Game

371 Warren Moon, @ Buffalo, 1/3/93 338 Steve McNair, vs. Pittsburgh, 1/11/03 325 Warren Moon, @ Denver, 1/4/92 315 Warren Moon, vs. Pittsburgh, 12/31/89

Most Games, 300 or More Yards Passing, Career

4 Warren Moon, 9 games

Most Consec. Games, 300 or More Yards Passing

3 Warren Moon, 1991-93

Longest Pass Completion

88t George Blanda (to Billy Cannon), vs. LA Chargers, 1/1/61

71t Dan Pastorini (to Ken Burrough), @ N.E., 12/31/78

55 Dan Pastorini (to Mike Barber), @ Miami, 12/24/78

49t Steve McNair (to Justin McCareins), @ Balt., 1/3/04

Highest Average Gain, Career (100 attempts)

8.22 Dan Pastorini, 5 games (116-954)
7.31 Warren Moon, 9 games (351-2578)
6.17 George Blanda, 3 games (117-722)

Highest Average Gain, Game (20 attempts)

10.55 Dan Pastorini, @ New England, 12/31/78

9.03 Warren Moon, @ Denver, 1/4/92 8.53 Warren Moon, vs. Seattle, 1/3/88

TOUCHDOWN PASSES

Most Touchdown Passes, Career

Warren Moon, 9 games

6 Steve McNair, 9 games

6 **Ryan Tannehill**, 4 games

George Blanda, 3 gamesDan Pastorini, 5 games

4 Marcus Mariota, 5 games

Most Touchdown Passes, Game

Warren Moon, @ Buffalo, 1/3/93

3 George Blanda, vs. LA Chargers, 1/1/61

3 Dan Pastorini, @ New England, 12/31/78

3 Warren Moon, @ Denver, 1/4/92

Most Consecutive Games Touchdown Pass

4 Steve McNair, 2002-03

4 Warren Moon, 1991-93

4 Ryan Tannehill, 2019-20

3 George Blanda, 1960-623 Warren Moon, 1987-88

PASSES HAD INTERCEPTED

Lowest Percentage, Passes Had Intercepted, Career (100 attempts)

3.19 Steve McNair, 9 games (282-9)

3.42 Warren Moon, 9 games (351-12)

6.90 Dan Pastorini, 5 games (116-8)

8.54 George Blanda, 3 games (117-10)

Most Attempts Without Interception, Game

Warren Moon, vs. Pittsburgh, 12/31/89

37 Marcus Mariota, @ New England, 1/13/18

36 Steve McNair, vs. St. Louis, 1/30/99

36 Steve McNair, @ Oakland, 1/19/03

31 **Ryan Tannehill**, @ Kansas City, 1/19/20

29 Dan Pastorini, @ Miami, 12/24/78

Most Passes Had Intercepted, Career

12 Warren Moon, 9 games

10 George Blanda, 3 games 9 Steve McNair, 9 games

8 Dan Pastorini, 5 games

Most Passes Had Intercepted, Game

5 George Blanda, @ San Diego, 12/25/61

5 George Blanda, vs. Dallas Texans, 12/23/62

Dan Pastorini, @ Pittsburgh, 1/7/79

INDIVIDUAL PLAYOFF RECORDS: RECEIVING

RECEPTIONS

Most Receptions, Career

60 Ernest Givins, 1987-9341 Haywood Jeffires, 1988-93

38 Drew Hill. 1987-91

29 Derrick Mason, 1997-03

Most Receptions, Game

11 Ernest Givins, vs. Pittsburgh, 12/31/89

10 Frank Wycheck, vs. Pittsburgh, 1/11/03

10 Justin Gage, vs. Baltimore, 1/10/09

9 Drew Hill, vs. NY Jets, 12/29/91

9 Ernest Givins, @ Buffalo, 1/3/93

9 Haywood Jeffires, vs. Kansas City, 1/16/94

Most Consecutive Games, Pass Receptions

8 Haywood Jeffires, 1988-93

7 Frank Wycheck, 1999-2002

6 Ernest Givins, 1989-93

6 Derrick Mason, 1999-2003 **Derrick Henry**, 2017-20 Jonnu Smith, 2017-20

YARDS GAINED

Most Yards Gained, Career

774 Ernest Givins, 8 games

513 Drew Hill, 7 games

513 Haywood Jeffires, 7 games

312 Derrick Mason, 9 games

Most Yards Gained, Game

136 Ernest Givins, vs. Pittsburgh, 12/31/89

135 Justin Gage, vs. Baltimore, 1/10/09

128 Billy Cannon, vs. L.A., 1/1/61

123 Frank Wycheck, vs. Pittsburgh, 1/11/03

117 Ernest Givins, @ Buffalo, 1/3/93

Most Games, 100 or More Receiving Yards, Career

3 Ernest Givins

1 Ken Burrough

Mike Barber

1 Frank Wycheck

Most Consecutive Games, 100 or More Receiving Yards

2 Ernest Givins

Longest Reception

1

88t Billy Cannon, vs. LA Chargers, 1/1/61

71t Ken Burrough, @ Miami, 12/24/78

55 Mike Barber, @ New England,

49t Justin McCareins, @ Baltimore, 1/3/04

AVERAGE GAIN

Highest Average Gain, Career (14 receptions)

22.1 Mike Barber, (14-309)

13.5 Drew Hill, (38-513)

12.9 Ernest Givins, (60-774)

Highest Average Gain, Game (5 receptions)

18.6 Drew Hill, @ Denver, 1/10/88 (5-93) 18.5 Ernest Givins, @ Denver, 1/4/92 (6-

8.5 Ernest Givins, @ Denver, 1/4/92 (6 111)

17.2 Ken Burrough, @ Miami, 12/24/78 (6-103)

14.2 Eric Decker, @ New England, 1/13/18 (6-85)

13.8 **A.J. Brown**, vs. Baltimore, 1/10/21

TOUCHDOWNS

Most Touchdowns, Career

8 Ernest Givins, 8 games

3 Haywood Jeffires, 7 games

3 Corey Davis, 6 games

2 Billy Cannon, 2 games

Mike Barber, 2 gamesCurtis Duncan, 5 games

2 Anthony Firkser, 4 games

Most Touchdowns, Game

2 6 times, last by Corey Davis @ New England, 1/13/18

Most Consecutive Games with Touchdown Reception

3 Ernest Givins, 1989-91

2 Billy Cannon, 1960-612 Curtis Duncan, 1991-92

2 Haywood Jeffires, 1991-92

INDIVIDUAL PLAYOFF RECORDS: INTERCEPTIONS

INTERCEPTIONS

Most Interceptions, Career

- 5 Vernon Perry, 4 games Mike Reinfeldt, 7 games 4
- 3 Bubba McDowell, 6 games
- 2 Samari Rolle, 9 games

Most Interceptions, Game

- 4* Vernon Perry, @ San Diego, 12/29/79
- 2 Mike Reinfeldt, @ New England, 12/31/78
- 2 Bubba McDowell. vs. NY Jets. 12/29/91

INT. RETURN YARDS

Most Yards Gained, Career

Bubba McDowell, 6 games 90 Vernon Perry, 4 games 75 35 Mike Reinfeldt, 7 games

Most Yards Gained, Game

Vernon Perry, @ Pittsburgh, 1/6/80 Bubba McDowell, @ Buffalo, 1/3/93 58t 32 Bubba McDowell, vs. NY Jets,

12/29/92

Longest Return

75t Vernon Perry, @ Pittsburgh, 1/6/80 58t Bubba McDowell, @ Buffalo, 1/3/93 31 Bubba McDowell, vs. NY Jets,

12/29/92

Kevin Byard, @ Baltimore, 1/11/20 31

INTERCEPTIONS FOR TDs

Most Touchdowns, Career

Vernon Perry, 1980 Bubba McDowell, 1993 1 1 Logan Ryan, 2017-19

Most Touchdowns, Game

Vernon Perry, @ Pittsburgh, 1/6/80 Bubba McDowell, @ Buffalo, 1/3/93 Logan Ryan, @ New England, 1

1/4/20

* NFL Record

INDIVIDUAL PLAYOFF RECORDS: PUNTING

PUNTS

Most Punts, Career

- Craig Hentrich, 11 games 51
- 31 Cliff Parsley, 7 games 30 Brett Kern, 6 games
- 27 Greg Montgomery, 8 games

Most Punts, Game

- Jim Norton, @ Oakland, 12/31/67 11
- Ode Burrell, @ Oakland, 12/21/69 11
- 7 Craig Hentrich, vs. Buffalo, 1/8/00
- 7 Brett Kern, @ New England, 1/13/18
- 6 Cliff Parsley, @ New England,
- 12/31/78 Cliff Parsley, @ San Diego, 12/29/79 6
- Greg Montgomery, @ Cincinnati, 6
- Craig Hentrich, @ Baltimore, 1/3/04 6
- 6 Brett Kern, @ New England, 1/4/20

6 Brett Kern, @ Baltimore, 1/11/20

PUNTING YARDS

Longest Punt

- Craig Hentrich, vs. Baltimore, 66
- 63 Craig Hentrich, @ Baltimore, 1/3/04
- Brett Kern, @ New England, 62
- 59 Greg Montgomery, vs. Kansas City, 1/6/94
- 58 Brett Kern, @ New England, 1/4/20
- 57 Ode Burrell, @ Oakland, 12/21/69
- 57 Craig Hentrich, @ Indianapolis,
- 57 Brett Kern @ Kansas City, 1/6/18

Highest Average Yardage, Career (10 punts)

- 46.8 **Brett Kern** (30-1404)
- 42.6 Greg Montgomery (27-1149)

42.3 Ode Burrell (11-465)

Highest Average Yardage, Game (5 punts)

- 52.5 Brett Kern, @ Baltimore, 1/11/20
- 52.0 Craig Hentrich, @ Indianapolis, 1/16/00, (5-260)
- 48.6 Greg Montgomery, vs. Kansas City, 1/16/94 (5-243)
- 45.8 Brett Kern, @ New England, 1/4/20
- Brett Kern, vs. Baltimore, 1/10/21 45.6 (5-228)
- 45.1 Brett Kern, @ New England, 1/13/18 (7-316)
- Craig Hentrich, @ Baltimore, 1/3/04 44 7 (6-268)
- 44.6 Greg Montgomery, @ Buffalo, 1/1/89 (5-223)

INDIVIDUAL PLAYOFF RECORDS: PUNT RETURNS

PUNT RETURNS

Most Punt Returns, Career

- Derrick Mason, 9 games 21 9 Richard Ellender, 3 games
- 5 Kenny Johnson, 2 games
- 5 Robert Woods, 2 games

Most Punt Returns, Game

- Derrick Mason, @ Baltimore, 1/3/04 6
- 5 Derrick Mason, vs. Buffalo, 1/8/00
- 5 Richard Ellender, @ Denver,
- 4 Kenny Johnson, vs. Seattle, 1/3/88

PUNT RETURN YARDS

Most Yards Gained, Career

173 Derrick Mason, 9 games 75 Richard Ellender, 3 games Kenny Johnson, 2 games 27 27 Bobby Gordon, 1 game

Most Yards Gained, Game

- Derrick Mason, @ Baltimore, 1/3/04 70
- 49 Derrick Mason, @ Indianapolis,
- 42 Richard Ellender, @ Denver, 12/23/79
- 27 Bobby Gordon, vs. LA Chargers,
- 27 Kenny Johnson, vs. Seattle, 1/3/88

Longest Return

- Bobby Gordon, vs. LA Chargers, 27 1/1/61
- 25 Richard Ellender, @ San Diego, 12/29/79
- 19 Derrick Mason, @ Indianapolis, 1/16/00
- 19 Gerald McNeil, @ Cincinnati, 1/6/91

- Richard Ellender (9-75) 8.3
- 8.2 Derrick Mason (21-173)
- 5.4 Kenny Johnson (5-27)

Highest Average Gain, Game (3 returns)

- Derrick Mason, @ Indianapolis, 16.3 1/16/00 (3-49)
- 11.7 Derrick Mason, @ Baltimore, 1/3/04 (6-70)
- 8.5 Richard Ellender, @ Denver, 12/23/79 (5-42)
- 6.8 Kenny Johnson, vs. Seattle, 1/3/88 (4-27)

INDIVIDUAL PLAYOFF RECORDS: KICKOFF RETURNS

KICKOFF RETURNS

Most Kickoff Returns. Career

- 17 Derrick Mason, 7 games
- 13 Allen Pinkett, 8 games 9 Bobby Jancik, 3 games
- 9 John Simon, 2 games
- 8
- Justin McCareins, 4 games Lorenzo White, 6 games 7

Most Kickoff Returns, Game

- 5 Derrick Mason, vs. St. Louis, 1/30/00
- 5 Bobby Jancik, vs. Dallas Texans, 12/23/62
- 5 John Simon, @ Oakland, 1/19/03
- Adoree' Jackson, @ New England, 4 1/13/18

KICKOFF RETURN YARDS

Most Yards Gained, Career

492 Derrick Mason, 7 games 239 Bobby Jancik, 2 games 221 Allen Pinkett, 6 games

Most Yards Gained, Game

- Derrick Mason, @ Jacksonville, 1/23/00
- 122 Derrick Mason, vs. St. Louis, 1/30/00
- John Simon, @ Oakland, 1/19/03 115
- 100 Bobby Jancik, @ Oakland, 12/31/67 83 Adoree' Jackson, @ New England,
- 1/13/18

Longest Return

80t Derrick Mason, @ Jacksonville, 1/23/00

48 Bobby Jancik, vs. Dallas Texans, 12/23/62

47 Derrick Mason, @ Indianapolis, 1/16/00

Highest Average Gain, Career (5 returns)

- Derrick Mason, 7 games 28.9
- 26.6 Bobby Jancik, 2 games
- 22.3 John Simon, 2 games
- Adoree' Jackson, 6 games 21.0
- Robert Woods, 3 games 20.8

Highest Average Gain, Game (3 returns)

- Derrick Mason, @ Jacksonville, 43.5 1/23/00 (4-174)
- Derrick Mason, vs. Buffalo, 1/8/2000 31.3
- Zeke Moore @ Oakland 12/31/67 29.0(3-87)

TEAM PLAYOFF RECORDS: SCORING

TEAM POINTS

Most Points in a Game

- 38 @ Buffalo, 1/3/93 (Buffalo 41, Oilers
- 34 vs. Pittsburgh, 1/11/03 (Titans 34, Steelers 31, OT)
- @ Jacksonville, 1/23/00 (Titans 33, 33
- @ New England, 12/31/78 (Oilers 31 31, New England 14)

Most Points in a Game, Opponent

- @ Oakland, 12/21/69 (Oakland 56, 56
- 41 @ Buffalo, 1/3/93 (Buffalo 41, Oilers 38 OT)
- @ Cincinnati, 1/6/91 (Cincinnati 41, 41 Oilers 14)
- 41 @ Oakland, 1/19/03 (Raiders 41, Titans 24)

Fewest Points in a Game

- @ Pittsburgh, 1/7/79 (Pittsburgh 34, Oilers 5)
- 6 @ San Diego, 1/6/08 (SD 17, Titans
- 3 times, last @ Oakland, 12/28/80 7 (Oakland 27, Oilers 7)

Fewest Points in a Game, Opponent

- @ San Diego, 12/24/61 (Oilers 10, 3 San Diego 3)
- 7 vs. Denver, 12/23/79 (Oilers 13, Denver 7)
- 9 @ Miami, 12/24/78 (Oilers 17, Miami

Most Decisive Win

- 19 @ Jacksonville, 1/23/00 (Titans 33, Jacksonville 14)
- 17 @ New England, 12/31/78 (Oilers 31, N.E. 14)
- 16 @ Baltimore, 1/11/20 (Titans 28, Baltimore 12)
- 8 @ Miami, 12/24/78 (Oilers 17, Miami
- 8 vs. LA Chargers, 1/1/61 (Oilers 24, LA Chargers 16)

Most Decisive Loss

- @ Oakland, 12/21/69 (Oakland 56,
- @ Oakland, 12/31/67 (Oakland 40, 33
- @ Pittsburgh, 1/7/79 (Pittsburgh 34, 29 Oilers 5)
- @ New England, 1/13/18 (Patriots 21 35, Titans 14)

Most Points in a Game, Both Teams

- @ Buffalo, 1/3/93 (Buffalo 41, Oilers 79
- 65 @ Oakland, 1/19/03 (Raiders 41, Titans 24)
- vs. Pittsburgh, 1/11/03 (Titans 34, 65 Steelers 31)
- @ Oakland, 12/21/69 (Oakland 56, 63 Oilers 7)
- 55 @ Cincinnati, 1/6/91 (Cincinnati 41, Oilers 14)
- 49 @ New England, 1/13/18 (Patriots 35, Titans 14)

Most Points, Each Half

28, @ Buffalo, 1/3/93 1st 23, @ Jacksonville, 1/23/00 2nd

Most Points, Each Half, Opponent

35, @ Oakland, 12/21/69

2nd 35, @ Buffalo, 1/3/93

Most Points. Each Quarter

- 1st 14, @ Denver, 1/4/92, vs. Pittsburgh, 1/11/03
- 2nd 21, @ Buffalo, 1/3/93
 - 21, @ New England, 12/31/78
- 16, @ Jacksonville, 1/23/00 3rd
- 4th 14, vs Pittsburgh, 12/31/89
- 3, vs. Pittsburgh, 1/11/03 OT

Most Points, Each Quarter, Opponent

- 28 @ Oakland, 12/21/69 1st
- 21, @ New England, 1/13/18 2nd
- 3rd 28, @ Buffalo, 1/3/93
- 4th 21, vs Kansas City, 1/16/94

TEAM TOUCHDOWNS

Most Touchdowns in a Game

5 @ Buffalo, 1/3/93

Most Touchdowns in a Game, Opponent

@ Oakland, 12/21/69

Most Touchdowns in a Game, Both Teams

@ Buffalo, 1/3/93 (Buffalo 5, Oilers 10

Fewest Touchdowns in a Game. Both Teams

@ San Diego, 12/21/61 (Oilers 1, San Diego 0)

TEAM PLAYOFF RECORDS: FIRST DOWNS

Most First Downs in a Game

- vs. Pittsburgh, 1/11/03 29
- 28 @ Oakland, 1/19/03
- 27 vs. St. Louis, 1/30/00
- 27 @ Buffalo, 1/3/93
- 27 vs. Seattle, 1/3/88

Most First Downs in a Game, Opponent

- @ New England, 1/13/18
- 29 @ Baltimore, 1/11/20
- @ Denver, 1/4/92 26
- 25 @ San Diego, 12/29/79
- 25 @ Oakland, 1/19/03
- @ Cincinnati, 1/6/91 24

Most First Downs in a Game, Both Teams

- 53 @ Oakland, 1/19/03 (Titans 28, Raiders 25)
- 50 vs. St. Louis, 1/30/00 (Titans 27, St. Louis 23)
- 50 vs. Pittsburgh, 1/11/03 (Titans 29, Steelers 21)
- 49 @ Denver, 1/4/92 (Denver 26, Oilers
- @ Buffalo, 1/3/93 (Oilers 27, Buffalo 46 19)
- 46 @ New England, 1/13/18 (Patriots 35, Titans 14)

Fewest First Downs in a Game

- @ Pittsburgh, 1/7/79 10
- 11 @ Pittsburgh, 1/6/80 11 @ Oakland, 12/31/67
- 12 vs. Baltimore, 1/10/21

Fewest First Downs in a Game, Opponent

- vs. Baltimore, 1/7/01
- 9 vs. Baltimore, 1/10/09
- 11 vs. Seattle, 1/3/88
- 12 @ Oakland, 12/28/80

Fewest First Downs in a Game, Both Teams

- @ Oakland, 12/31/67 (Oakland 18, 28 Oilers 10)
- 28 @ Baltimore, 1/3/04 (Titans 16,
 - Ravens 12)
- 29 vs. Baltimore, 1/7/01 (Titans 23, Ravens 6)
- 29 vs. Buffalo, 1/8/00 (Titans 16, Bills 13)
- 30 Ravens 9)

17

216

vs. Baltimore, 1/10/09 (Titans 21,

Most First Downs in a Game, Rushing

- 13 @ New England, 1/4/20
- 12 vs. St. Louis, 1/30/00

Most First Downs in a Game, Rushing, Opponent

15 @ Cincinnati. 1/6/91

Most First Downs in a Game, Rushing, Both Teams

- 19 @ Cincinnati, 1/6/91 (Cincinnati 15, Oilers 4)
- @ New England, 1/4/20 (Tennessee 19 13, New England 6)
- @ Baltimore, 1/11/20 (Tennessee 9, 19 Baltimore 10)

Fewest First Downs in a Game, Rushing

- @ Oakland, 12/21/69
 - vs. Baltimore, 1/10/21
 - @ New England, 1/13/18

Fewest First Downs in a Game, Rushing, Opponent

@ Baltimore, 1/3/04

3

- vs. St. Louis, 1/30/00 1
- vs. Seattle, 1/3/88 1

Fewest First Downs in a Game, Rushing, **Both Teams**

6 @ Oakland, 12/21/69 (Oakland 5, Oilers 1)

Most First Downs in a Game, Passing

- 18 @ Buffalo, 1/3/93
- 18 vs. Pittsburgh, 12/31/89
- 18 vs. Seattle, 1/3/88
- vs. Pittsburgh, 1/11/03 18

Most First Downs in a Game, Passing, Opponent

- 20 @ New England, 1/13/18
- 18 vs. St. Louis. 1/30/00
- 18 @ Baltimore, 1/11/20
 - @ San Diego, 12/29/79

Most First Downs in a Game, Passing, Both Teams

vs. St. Louis, 1/30/00 (St. Louis 18, 31 Titans 13)

- 31 @ Buffalo, 1/3/93 (Oilers 18, Buffalo
- 31 @ New England, 1/13/18 (Patriots 20, Titans 11)

Fewest First Downs in a Game, Passing

@ Pittsburgh, 1/7/79

Fewest First Downs in a Game, Passing, Opponent

- vs. Baltimore, 1/7/01 4
- 5 vs. Dallas Texans, 12/23/62
- 5 vs. Baltimore, 1/10/09

Fewest First Downs in a Game, Passing, **Both Teams**

- 11 vs. Buffalo, 1/8/00 (Buffalo 6, Titans
- 11 @ Oakland, 12/31/67 (Oakland 6, Oilers 5)

Most First Downs in a Game, Penalty

- @ Oakland, 1/19/03
- 4 @ San Diego, 12/24/61

Most First Downs in a Game, Penalty, Opponent

- vs. Pittsburgh, 1/11/03 5
- vs. St. Louis, 1/30/00 4
- 4 @ Cleveland, 12/24/88

4

vs. Dallas Texans, 12/23/62

Most First Downs in a Game, Penalty, Both **Teams**

- 10 @ Oakland, 1/19/03 (Titans 7, Raid-
- 6 vs. St. Louis, 1/30/00 (St. Louis 4, Titans 2)
- 6 vs. Pittsburgh, 1/11/03 (Steelers 5, Titans 1)
- 5 @ Buffalo, 1/1/89 (Buffalo 3, Oilers
- 5 @ San Diego, 12/23/61 (Oilers 4, San Diego 1)

Fewest First Downs in a Game, Penalty, Both **Teams**

- 0 vs. Seattle, 1/3/88
- 0 @ Baltimore, 1/3/04

TEAM PLAYOFF RECORDS: NET YARDS GAINED RUSHING AND PASSING

Most Yards Gained in a Game

- vs. Seattle, 1/3/88 437
- 430 vs. Pittsburgh. 1/11/03
- 429 @ Buffalo, 1/3/93
- @ Denver, 1/4/92 422

Most Yards Gained in a Game, Opponent

- 530
- 438 vs. St. Louis, 1/30/00 436
- 418
- 412

Most Yards Gained in a Game, Both Teams

- 840 @ Denver, 1/4/92
- 830 @ Baltimore, 1/11/20 803 vs. St. Louis, 1/30/00
- @ Baltimore, 1/11/20

 - @ New England, 1/13/18
 - @ Denver, 1/4/92
 - @ Oakland, 12/21/69

- 795 @ Buffalo, 1/3/93
- **Fewest Yards Gained in a Game**
 - @ Pittsburgh, 1/7/79 142 @ Oakland, 12/31/67 146
 - 197 @ Oakland, 12/21/69

Fewest Yards Gained in a Game, Opponent

- 134 vs. Baltimore, 1/7/01
- 209 @ Miami, 12/24/78
- 211 vs. Baltimore, 1/10/09

vs. Denver, 12/23/79 Fewest Yards Gained in a Game, Both Teams

- vs. Buffalo, 1/8/00 413
- 451 vs. Baltimore, 1/7/01
- 498 vs. Denver, 12/23/79

@ Oakland, 12/31/67

TEAM PLAYOFF RECORDS: RUSHING

TEAM RUSHING ATTEMPTS

Most Rushing Attempts in a Game

@ New England, 12/31/78

50 vs. Seattle, 1/3/88 45

@ Miami, 12/24/78

Most Rushing Attempts in a Game, Opponent

vs. Dallas Texans, 12/23/62

@ Oakland, 12/31/67 48

47 @ Pittsburgh, 1/7/79

Fewest Rushing Attempts in a Game

13 @ Cincinnati. 1/6/91

@ New England, 1/13/18

@ Denver, 1/4/92 19

16

19

@ Oakland, 12/21/69

Fewest Rushing Attempts in a Game, Opponent

11 vs. Seattle, 1/3/88

13 vs. St. Louis. 1/30/00

16 @ Baltimore, 1/3/04

@ Kansas City, 1/6/18 16

17 @ Oakland, 1/19/03

19 @ San Diego, 12/29/79

@ San Diego, 12/24/61 19

TEAM RUSHING YARDS

Most Yards Gained in a Game Rushing

@ Baltimore, 1/11/20 217

202 @ Kansas City, 1/6/18

201 @ New England, 1/4/20

197 @ Indianapolis, 1/16/00

178 vs. Seattle, 1/3/88 177

165

24

15

@ Jacksonville, 1/23/00

@ Baltimore, 1/3/04

Most Yards Gained in a Game Rushing, Opponent

@ Oakland, 12/31/67 263

236 vs. Baltimore. 1/10/21

199 vs. Dallas Texans, 12/23/62

187 @ Cincinnati, 1/6/91

Most Yards Gained in a Game Rushing, Both Teams

@ Baltimore, 1/11/20 (Titans 217, 402

Ravens 185)

321 @ Jacksonville, 1/23/00 (Titans 177, Jaguars 144)

@ Oakland, 12/31/67 (Oakland 263,

301 Oilers 38)

299 @ New England, 1/4/20 (Tennessee 201, New England 98)

vs. Dallas Texans, 12/23/62 (Dallas 297 199, Oilers 98)

Fewest Yards Gained in a Game Rushing

@ Pittsburgh, 1/6/80

28 @ Oakland, 12/21/69

38 @ Oakland, 12/31/67

51 vs. Baltimore, 1/10/21

@ New England, 1/13/18

Fewest Yards Gained in a Game Rushing, Opponent

29 vs. St. Louis, 1/30/00

29 vs. Seattle, 1/3/88 49 vs. Baltimore, 1/7/01

Oilers 39) 134 @ Denver, 1/10/88 (Oilers 73, Denver 61) 138 @ Oakland, 12/21/69 (Oakland 37, Oilers 19)

vs. Baltimore, 1/10/09

@ Kansas City, 1/6/18

Fewest Yards Gained in a Game Rushing,

vs. Kansas City, 1/16/94 (K.C. 71,

@ Baltimore, 1/3/04

@ Denver, 1/10/88

Highest Average Gain in a Game

50

54

61

69

Both Teams

110

@ Kansas City, 1/6/18 6.5

6.0 @ Indianapolis, 1/16/00 5.9

@ Baltimore, 1/11/20

5.2 @ Cincinnati, 1/6/91

Highest Average Gain in a Game, Opponent

vs. Baltimore, 1/10/21 6.7

6.4 @ Baltimore, 1/11/20

vs. Jacksonville. 1/23/00 6.3

vs. Pittsburgh, 12/31/89 5.9

Lowest Average Gain in a Game

@ Pittsburgh, 1/6/80

Lowest Average Gain in a Game, Opponent

1.7 vs. Baltimore, 1/10/09

vs. Baltimore, 1/7/01 2.1

@ Denver, 1/10/88 2.1

21 @ San Diego, 1/6/08

TEAM PLAYOFF RECORDS: PASSING

TEAM PASSING ATTEMPTS

Most Passes Attempted in a Game

50 @ Buffalo, 1/3/93

47 vs. Baltimore, 1/7/01 @ Oakland, 12/21/69 46

vs. Dallas Texans, 12/23/62 46

Most Passes Attempted in a Game, Opponent

@ Baltimore, 1/11/20 59

53 @ New England, 1/13/18

47 @ San Diego, 12/29/79

vs. St. Louis, 1/30/00 45

43 @ Indianapolis, 1/16/00

Most Passes Attempted in a Game, Both **Teams**

90 @ New England, 1/13/18 (Patriots 53, Titans 37)

87 vs. Pittsburgh, 1/11/03 (Titans 45, Steelers 42)

84 @ Buffalo, 1/3/93 (Oilers 50, Buffalo 34)

vs. St. Louis, 1/30/00 (St. Louis 45, 81 Titans 36)

81 vs. Kansas City, 1/16/94 (Oilers 43,

vs. Pittsburgh, 12/31/89 (Oilers 48, 81 Pitt 33)

Fewest Passes Attempted in a Game

15 @ Baltimore, 1/11/20

@ New England, 12/31/78

@ New England, 1/4/20 16

19 @ San Diego, 12/29/79

22 vs. Denver, 12/23/79 23

@ Baltimore, 1/3/04

Fewest Passes Attempted in a Game, Opponent

14 vs. Dallas Texans, 12/23/62

17 vs. Baltimore, 1/7/01

@ Pittsburgh, 1/7/79 19

@ Oakland, 12/21/69 22

22 vs. Baltimore, 1/10/09

Fewest Passes Attempted in a Game, Both **Teams**

@ Pittsburgh, 1/7/79 (Oilers 26, 45 Pittsburgh 19)

vs. Buffalo. 1/8/00 (Titans 24. Buf-46 falo 22)

vs. Denver, 12/23/79 (Denver 27, 49 Oilers 22)

50 vs. Baltimore, 1/10/21 (Titans 26, Baltimore 24)

TEAM PASS COMPLETIONS

Most Passes Completed in a Game

36 @ Buffalo, 1/3/93

32 vs. Kansas City, 1/16/94

29 vs. Pittsburgh, 12/31/89

Most Passes Completed in a Game, Opponent

@ New England, 1/13/18

35 31 @ Baltimore, 1/11/20

29 @ Oakland, 1/19/03

25 @ San Diego, 12/29/79

vs. St. Louis, 1/30/00 24

24 @ Kansas City, 1/6/18

22 vs. Kansas City, 1/16/94

Most Passes Completed in a Game, Both **Teams**

57 @ Buffalo, 1/3/93 (Oilers 36, Buffalo 21)

@ New England, 1/13/18 (Patriots 57 35, Mariota 22)

vs. Kansas City, 1/16/94 (Oilers 32, 54 K.C. 22)

50 @ Oakland, 1/19/03 (Raiders 29, Titans 21)

Jets 21)

vs. NY Jets, 12/29/91 (Oilers 28, NY

Fewest Passes Completed in a Game

@ Baltimore, 1/11/20

9 @ New England, 1/4/20 10 @ San Diego, 12/29/79

10 vs. Denver, 12/23/79

12 2 times, last @ Pittsburgh, 1/7/79

Fewest Passes Completed in a Game, Opponent 5

49

vs. Baltimore, 1/7/01

8 @ Oakland, 12/28/80 9 vs. Dallas Texans, 12/23/62 10 vs. Buffalo, 1/8/00 @ Oakland, 12/31/67 10

Fewest Passes Completed in a Game, Both Teams

23 vs. Buffalo, 1/8/00 (Titans 13, Buffalo 10)

23 @ Oakland, 12/28/80 (Oilers 15, Oakland 8)

@ Pittsburgh, 1/7/79 (Oilers 12, 23 Pittsburgh 11)

vs. Denver, 12/23/79 (Denver 14, 24 Oilers 10)

Highest Completion Percentage in a Game (20 attempts)

75.0 @ Denver, 1/4/92

Highest Completion Percentage in a Game, Opponent (20 att.)

72.7 @ Kansas City, 1/6/18 70.8 vs. Baltimore, 1/10/21 70.7 @ Oakland, 1/19/03

67.9 @ Cleveland, 12/24/88

Lowest Completion Percentage in a Game (20 attempts)

@ Oakland, 12/21/69 39 1

Lowest Completion Percentage in a Game, Opponent (20 att.)

34.5 @ Oakland, 12/28/80

TEAM PASSING YARDS

Most Yards Gained in a Game, Passing

347 @ Buffalo, 1/3/93 338 @ Pittsburgh, 1/11/03

vs. Denver, 1/4/92 325 315 vs. Pittsburgh, 12/31/89

Most Yards Gained in a Game, Passing, Opponent

407 vs. St. Louis. 1/30/00

349 @ San Diego, 12/29/79

@ Baltimore, 1/11/20 345

337 @ New England, 1/13/18

vs. Denver, 12/23/79 Fewest Yards Gained in a Game, Passing

vs. Buffalo, 1/8/00 55 70 @ Pittsburgh, 1/7/79 71 @ New England, 1/4/20 83 @ Baltimore, 1/11/20 108 @ Oakland, 12/31/67

317

Fewest Yards Gained in a Game, Passing, Opponent

38 vs. Dallas Texans, 12/23/62 96 vs. Buffalo, 1/8/00 101 @ Oakland, 12/31/67

Fewest Yards Gained in a Game, Passing, **Both Teams**

vs. Buffalo, 1/8/00 (Buffalo 96, 151 Titans 55)

209 @ Oakland, 12/31/67 (Oilers 108, Oakland 101)

251 vs. Denver, 12/23/79 (Oilers 147, Denver 104)

TEAM PLAYOFF RECORDS: SACKS

Most Sacks in a Game

6 vs. Denver, 12/23/79

6 vs. Dallas Texans. 12/23/62

6 @ San Diego, 12/24/61

6 vs. Buffalo, 1/8/00

5 vs. Baltimore, 1/10/21

4 (Three times, last at Baltimore, 1/11/20)

Most Sacks in a Game, Opponent

vs. Kansas City, 1/16/94

- @ New England, 1/13/18
 - @ Oakland, 12/28/80
- 6 @ Oakland, 12/21/69

8

7

Most Sacks in a Game, Both Teams

vs. Kansas City, 1/16/94 (Oilers 9, 11 Kansas City 2)

10 @ San Diego, 12/24/61 (Oilers 6, San Diego 4)

7 @ Pittsburgh, 1/7/79 (Oilers 5, Pittsburgh 2)

6 @ Kansas City, 1/6/18 (Titans 4, Kansas City 2)

6 vs. Baltimore, 1/10/21 (Titans 5, Baltimore 1)

Fewest Sacks in a Game, Both Teams

@ Denver, 1/4/92

TEAM PLAYOFF RECORDS: PUNTING

PUNTS

Most Punts in a Game

@ Oakland, 12/21/69 11 11 @ Oakland, 12/31/67 9 @ Oakland, 12/28/80

Most Punts in a Game, Opponent

@ Oakland, 12/28/80 8 vs. Baltimore. 1/10/09

8 @ Baltimore, 1/3/04

8 vs. Baltimore, 1/7/01

vs. Buffalo, 1/8/00 8 8 vs. Dallas Texans, 12/23/62

7 @ Indianapolis, 1/16/00 7 vs. Seattle, 1/3/88

Most Punts in a Game, Both Teams

15

@ Oakland, 12/28/80 (Oilers 9, 18 Oakland 9)

16 @ Oakland, 12/21/69 (Oilers 11, Oakland 5)

vs. Buffalo, 1/8/00 (Buffalo 8, Titans

15 @ Oakland, 12/31/67 (Oilers 11, Oakland 4)

@ Baltimore, 1/3/04 (Titans 6, Ra-14

TEAM PUNTING AVERAGE

Highest Average Distance in a Game (minimum 4 Punts)

53.3 vs. Baltimore, 1/10/09

52.5 @ Baltimore, 1/11/20

52.0 @ Indianapolis, 1/16/00

45.8 @ New England, 1/4/20

vs. Baltimore, 1/10/21 45 6

@ New England, 1/13/18

45.1

44.3 @ Baltimore, 1/3/04 44.0 @ Oakland, 12/28/80

Highest Average Distance in a Game, Opponent (minimum 4 punts)

50.0 @ Kansas City, 1/6/18 48.8 @ Baltimore, 1/3/04

48.6 @ Indianapolis, 1/16/00

46.0 @ New England, 1/4/20 45.3 @ Jacksonville, 1/23/00 vs. Denver, 12/23/79 45.2

TEAM PLAYOFF RECORDS: INTERCEPTIONS

Most Interceptions in a Game

- @ San Diego, 12/24/61 6
- 5 @ Pittsburgh, 1/7/79
- 5 vs. Dallas Texans, 12/23/62

Most Interceptions in a Game, Opponent

- @ San Diego, 12/29/79
- 4 @ San Diego. 12/24/61
- 3 5 times, last @ Baltimore, 1/3/04

Most Interceptions in a Game, Both Teams

- @ San Diego, 12/24/61 (Oilers 6, San Diego 4)
- 7 @ Pittsburgh, 1/7/79 (Oilers 5, Pittsburgh 2)
- 2 times, last @ San Diego, 12/29/79 6 (San Diego 5, Oilers 1)
- 5 @ Baltimore, 1/3/04 (Titans 3, Ravens 2)

Fewest Interceptions in a Game

Eleven times, last @ New England, 0 1/13/18

Fewest Interceptions in a Game, Opponents

11 times, last @ Baltimore, 1/11/20

Fewest Interceptions in a Game, Both Teams

- Five times, last @ New England 1/13/18
- 1 7 times, last @ Kansas City, 1/6/18

TEAM PLAYOFF RECORDS: FUMBLES

TEAM FUMBLES

Most Fumbles in a Game

- vs. Kansas City, 1/16/94 7
- 6 @ Pittsburgh, 1/7/79
- 5 Four times, last vs. Baltimore, 1/10/09

Most Fumbles in a Game, Opponent

- 6 @ Pittsburgh, 1/7/79
- @ Jacksonville, 1/23/00 5
- 3 @ Denver, 1/4/92
- 3 @ Oakland, 12/21/69
- 3 @ Oakland, 1/19/03

Most Fumbles in a Game, Both Teams

12 @ Pittsburgh, 1/7/79 (Oilers 6, Pittsburgh 6)

- @ Jacksonville, 1/23/00 (Titans 5, 10 Jacksonville 5)
- 7 vs. Baltimore, 1/10/09 (Titans 5, Baltimore 2)
- vs. Kansas City, 1/16/94 (Oilers 7, 7 Kansas City 0)
- 7 vs. San Diego, 12/24/61 (Oilers 5, San Diego 2)

TEAM FUMBLES LOST

Most Fumbles Lost in a Game

- @ Pittsburgh, 1/7/79
- 3 @ Jacksonville, 1/23/00
- 2 9 times, last vs. Baltimore, 1/10/09

Most Fumbles Lost in a Game, Opponent

- @ Jacksonville, 1/23/00
- 3 @ Pittsburgh, 1/7/79

2 @ Miami, 12/24/78

2 vs. San Diego, 12/24/61

Most Fumbles Lost in a Game, Both Teams

- @ Pittsburgh, 1/7/79 (Oilers 4, Pitts-7
- 7 @ Jacksonville, 1/23/00 (Jacksonville 4. Titans 3)
- 3 6 times, last @ Oakland, 1/19/03

TEAM PLAYOFF RECORDS: PENALTIES

PENALTIES

Most Penalties in a Game

- @ Denver, 1/4/92 13
- 12 vs. Baltimore, 1/10/09
- 11 @ Cleveland, 12/24/88
- 10 @ New England, 1/13/18

Most Penalties in a Game, Opponent

- @ Oakland, 12/28/80 14
- @ Oakland, 1/19/03 14 10 vs. Buffalo, 1/8/00
- @ San Diego, 12/24/61 10

Most Penalties in a Game, Both Teams

- @ Oakland, 12/28/80 (Oakland 14, 22 Oilers 8)
- 21 @ Oakland, 1/19/03 (Oakland 14, Titans 7)
- @ Cleveland, 12/24/88 (Oilers 11, 20 Cleveland 9)
- 20 vs. Baltimore, 1/10/09 (Titans 12, Baltimore 8)

Fewest Penalties in a Game

- vs. Baltimore, 1/10/21
- 2 vs. Buffalo. 1/8/00
- 2 @ Pittsburgh, 1/6/80
- 2 vs. Denver, 12/23/79
 - @ New England, 12/31/78

Fewest Penalties in a Game, Opponent

- @ Miami, 12/24/78
 - @ New England, 1/10/04
- 2 3 @ New England, 1/4/20
- 3 vs. Seattle, 1/3/88
- 3 vs. LA Chargers, 1/1/61

Fewest Penalties in a Game, Both Teams

- @ Miami, 12/24/78 (Oilers 5, Miami 6
- 7 4 times, last vs. Baltimore, 1/10/21 (Titans 2, Baltimore 5)

YARDS PENALIZED

Most Yards Penalized in a Game

- @ Cleveland, 12/24/88 118
- 92 vs. Pittsburgh, 1/11/03
- 89 vs. Baltimore, 1/10/09
- 85 @ Denver, 1/4/92

Most Yards Penalized in a Game, Opponent

- 127 @ Oakland, 1/19/03
- 106 @ San Diego, 12/24/61
- 100 @ Jacksonville, 1/23/00
- @ New England, 12/24/78 92

Most Yards Penalized in a Game, Both Teams

- @ Cleveland, 12/24/88 (Oilers 118, 193 Cleveland 75)
- 187 @ Oakland, 1/19/03 (Raiders 127, Titans 60)
- 174 @ San Diego, 12/24/61 (San Diego 106, Oilers 68)
- 2 times, last @ Denver, 1/4/92 (Oil-155 ers 85, Den. 70)

Fewest Yards Penalized in a Game

vs. Baltimore, 1/10/21@ Pittsburgh, 1/6/80

12 vs. Buffalo, 1/8/00

19 vs. Denver, 12/23/79

Fewest Yards Penalized in a Game, Opponent

5 @ Miami, 12/24/78

14 @ New England, 1/10/0415 vs. LA Chargers, 1/1/61

20 vs. Seattle, 1/3/88

Fewest Yards Penalized in a Game, Both

Teams

42 @ Miami, 12/24/78 (Oilers 37, Miami

44 @ Pittsburgh, 1/6/80 (Pittsburgh 34,

45 vs. Seattle, 1/3/88 (Oilers 25, Se-

attle 20)

BIG DAYS/PLAYOFFS (300 YDS PASSING, 100 YDS RUSHING, 100 YDS RECEIVING)

106 Eddie George vs. Buffalo Jan. 8, 2000 (29 carries) **PASSING** Jan. 3, 1993 371 Warren Moon @ Buffalo (36 of 50) RECEIVING 338 Steve McNair vs. Pittsburgh Jan. 11, 2003 (27 of 44) (27 of 36) 325 Warren Moon @ Denver Jan. 4, 1992 136 Ernest Givins vs. Pittsburgh Dec. 31, 1989 (11 receptions) 315 Warren Moon vs. Pittsburgh Dec. 31, 1989 (29 of 48) 135 Justin Gage vs. Baltimore Jan. 10, 2009 (10 receptions) 306 Dan Pastorini @ Miami Dec. 24, 1978 (20 of 29) (3 receptions) 128 Billy Cannon vs. Los Angeles Jan. 1, 1961 Warren Moon vs. Kansas City 306 Jan. 16, 1994 (32 of 43) 123 Frank Wycheck vs. Pittsburgh Jan. 11, 2003 (10 receptions) (16 of 32) George Blanda vs. Los Angeles 301 Jan. 1, 1961 117 Ernest Givins @ Buffalo Jan. 3, 1993 (9 receptions) Mike Barber @ Miami (4 receptions) 112 Dec. 24, 1978 RUSHING 111 Ernest Givins @ Denver Jan. 4, 1992 (6 receptions) 103 Ken Burrough @ Miami (6 receptions) Dec. 24, 1978 Derrick Henry @ Baltimore Jan. 11, 2020 195 (30 carries) 182 Derrick Henry @ New England Jan. 4, 2020 (34 carries) 162 Eddie George @ Indianapolis Jan. 16, 2000 (26 carries) (23 carries) 156 Derrick Henry @ Kansas City Jan. 6, 2018 Earl Campbell @ New England Dec. 31, 1978 (27 carries) 118

CAREER 300-YARD PASSING PLAYOFF GAMES

No.	Player	W-L	
4	Warren Moon	0-4	
1	George Blanda	1-0	
1	Dan Pastorini	1-0	
1	Steve McNair	1-0	

CAREER 100-YARD RUSHING PLAYOFF GAMES

No.	Player	W-L	
3	Derrick Henry	3-0	
2	Eddie George	2-0	
1	Earl Campbell	1-0	

CAREER 100-YARD RECEIVING PLAYOFF GAMES

NO.	Player	W-L	
3	Ernest Givins	0-3	
1	Mike Barber	1-0	
1	Ken Burrough	1-0	
1	Billy Cannon	1-0	
1	Justin Gage	0-1	
1	Frank Wycheck	1-0	

PLAYOFF GAME SUMMARIES

AFL CHAMPIONSHIP GAME – 1960 Houston 24, Los Angeles Chargers 16 January 1, 1961 • Jeppesen Stadium

One sensational play by rookie halfback Billy Cannon, the previous season's Heisman Trophy winner, was the difference, as the Houston Oilers defeated the Los Angeles Chargers 24-16 in the first AFL Championship game. The Chargers took the early lead on two field goals by Ben Agajanian, but QB George Blanda brought the Oilers back, throwing a 17-yard touchdown pass to Dave Smith and kicking an 18-yard field goal, which put Houston ahead 10-9 at halftime. The teams exchanged touchdowns in the third quarter, with Blanda throwing a seven-yard scoring pass to Bill Groman and Chargers halfback Paul Lowe pounding over from the 2. Protecting a one-point lead in the fourth quarter and facing a third-and-nine at the Houston 12, Blanda threw a short pass to Cannon, who broke a tackle and outran the Chargers' secondary to complete an 88-yard scoring play. In the final minute of the game, the Chargers drove down the field, reaching the Houston 22. However, the Oilers held on fourth down for the title.

Los Angeles 6 3 7 0 16 **Houston** 0 10 7 7 24

TEAM	SCORING PLAY	QTR-INTO
Chargers	Agajanian 38 yd. field goal	1-10:58
Chargers	Agajanian 22 yd. field goal	1-6:44
Oilers	Smith 17 yd. pass from Blanda (Blanda kick)	2-11:09
Oilers	Blanda 18 yd. field goal	2-5:15
Chargers	Agajanian 27 yd. field goal	2-0:09
Oilers	Groman 7 yd. pass from Blanda (Blanda kick)	3-N/A
Chargers	Lowe 2 yd. run (Agajanian, kick)	3-N/A
Oilers	Cannon 88 yd. pass from Blanda (Blanda kick)	4-N/A

Missed FG: N/A Attendance: 32,183

	Chargers	Oilers
First downs	21	17
Total yards	333	401
Rushing yards	162	100
Passing yards	171	301
Passes-compInt.	41-21-2	32-16-0
Punts-avg.	4-41.0	5-34.0
Punt return yards	2-42	0-0
Kickoff return yards	5-123	5-128
Fumbles-lost	2-0	0-0
Penalties-yards	3-15	4-54

RUSHING									
OILERS	Att	Yds	Lg	TD	CHARGERS	Att	Yds	Lg	TD
Cannon	18	50	NA	0	Lowe	21	165	NA	1
Smith	19	45	NA	0	Kemp	6	19	NA	0
Hall	3	5	NA	0	Ferguson	4	14	NA	0
					Ford	2	5	NA	0
TOTALS	40	100	NA	0	TOTALS	35	162	NA	1
PASSING									

	1 Additio								
OILERS	Att	Cmp	Yds	TD-I	CHARGERS	Att	Cmp	Yds	TD-I
Blanda	31	16	301	3-0	Kemp	41	21	171	0-2
Cannon	1	0	0	0-0					
TOTALS	32	16	301	3-0	TOTALS	41	21	171	0-2

RECEIVING									
OILERS	Rec	Yds	Lg	TD	CHARGERS	Rec	Yds	Lg	TD
Smith	5	52	NĀ	1	Norton	6	55	NĀ	0
Cannon	3	128	NA	1	Lowe	3	35	NA	0
Carson	1	13	NA	0	Womble	6	23	NA	0
Hennigan	4	71	NA	0	Kocourek	3	57	NA	0
Groman	3	37	NA	1	Ferguson	2	29	NA	0
					Flowers	1	6	NA	0
TOTALS	16	301	NA	3	TOTALS	21	171	NA	0

AFL CHAMPIONSHIP GAME – 1961 Houston 10, San Diego Chargers 3 Dec. 24, 1961 • Balboa Stadium

The Houston Oilers defeated the San Diego Chargers 10-3 to win their second consecutive AFL title. In a game marked by turnovers, Houston had seven and San Diego six. The only score of the first half came on a 46-yard field goal by George Blanda, which followed a nine-yard San Diego punt. In the third quarter, the Oilers put together the only sustained drive of the game, moving 80 yards. With a third-and-five at the San Diego 35, Blanda rolled to his right and found Billy Cannon open at the 17. Cannon jumped to make the catch, shrugged off a would-be tackler, and motored into the end zone for a touchdown that put Houston up 10-0. The Chargers scored early in the fourth quarter on a 12-yard field goal by George Blair, but they could not get on the scoreboard again.

San Diego......0 0 0 3 3 **Houston**.....0 3 7 0 10

TEAM	SCORING PLAY	QTR
Oilers	Blanda 46 yd. field goal	2
Oilers	Cannon 35 yd. pass from Blanda (Blanda kick)	3
Chargers	Blair 12 vd. field goal	4

Missed FG: N/A Attendance: 29,556

OII EDS

	Chargers	Oilers
First downs	15	18
Total yards	482	416
Rushing yards	79	96
Passing yards	177	160
Passes-compInt.	31-17-4	41-18-6
Punts-avg.	6-33.3	4-41.5
Punt return yards	1-16	0-0
Kickoff return yards	2-50	0-0
Fumbles-lost	2-2	5-1
Penalties-yards	10-106	5-68
Field goals made-att	1-1	1-1

1	OILERS	Att	Yds	Lg	ID	CHARGERS	Att	Yds	Lg	עו
	Cannon	15	48	22	0	Lincoln	3	7	4	0
	Tolar	16	52	20	0	Lowe	5	30	12	0
١	Blanda	2	4	1	0	Roberson	8	37	23	0
١						Kemp	4	5	17	0
	TOTALS	33	96	22	0	TOTALS	20	79	23	0
١					PAS	SING				
١	OILERS	Att	Cmp	Yds	TD-I	CHARGERS	Att	Cmp	Yds	TD-I
	Blanda	40	18	160	1-5	Kemp	32	17	226	0-4
١	Groman	1	0	0	0-1					
	TOTALS	41	18	160	1-6	TOTALS	32	17	226	0-4
١										
١					RECE	IVING				
	OILERS	Rec	Yds	Lg	TD	CHARGERS	Rec	Yds	Lg	TD
	Cannon	5	53	35	1	Lincoln	1	3	3	0
	Tolar	2	2	8	0	Roberson	1	11	11	0
١	Groman	3	32	19	0	Kocourek	7	123	40	0
	Hennigan	5	43	14	0	Norton	3	48	28	0
١	Dewveall	2	10	11	0	Flowers	2	17	9	0
	McLeod	1	20	20	0	Scarpitto	1	9	9	0
						Hayes	1	5	5	0
	TOTALS	18	160	35	1	TOTALS	17	226	40	0

RUSHING

CHADGEDS

^{*} Some game summaries in this section from Total Football and NFL Record & Fact Book.

PLAYOFF GAME SUMMARIES

AFL CHAMPIONSHIP GAME – 1962 Dallas 20, Houston 17 (2 OT) Dec. 23, 1962 • Jeppesen Stadium

In what was at the time the longest game in the history of professional football, the Dallas Texans dethroned the two-time defending AFL champion Houston Oilers when Tommy Brooker kicked a 25-yard field goal after 2:54 of the sixth quarter, or 17:54 of sudden-death overtime. The Texans led 17-0 after two quarters, but the Oilers, tied it up with 17 second-half points. The overtime started with a potentially damaging gaffe by Dallas captain Abner Haynes, who had already scored twice, but who won the toss and then elected to 'kick to the clock'. What Haynes wanted was the strong wind behind his team, but, by saying kick first, it gave the Oilers the chance to decide which end to take, and they, needless to say, chose to have the wind behind them. As it turned out, it didn't matter. After an interception near the end of the first overtime period, the Texans took over. Two big plays by fullback Jack Spikes put the ball at the Houston 19, and, on fourth-and-nine, Brooker ended the contest.

 Dallas
 3
 14
 0
 0
 0
 3
 20

 Houston
 0
 0
 7
 10
 0
 0
 17

TEAM	SCORING PLAY	QTR-INTO
Dallas	Brooker 16 yd. field goal	1-4:21
Dallas	Haynes 28 yd. pass from Dawson (Brooker kick)	2-14:31
Dallas	Haynes 2 yd. run (Brooker, kick)	2-3:31
Houston	Dewveall 15 yd. pass from Blanda (Blanda kick)	3-11:51
Houston	Blanda 31 yd. field goal	4-11:09
Houston	Tolar 1 yd. run (Blanda kick)	4-5:51
Dallas	Brooker 25 yd. field goal	6-12:05

Attendance: 37,081

	Texans	Oilers
First downs	19	21
Total yards	287	359
Rushing yards	199	98
Passing yards	88	261
Passes-compInt.	14-9-0	46-23-5
Punts-avg.	8-31.2	3-39.3
Punt return yards	1-0	1-0
Kickoff return yards	4-86	5-139
Fumbles-lost	1-1	1-1
Penalties-yards	10-73	5-47
Field goals made-att	2-1	0-0

	RUSHING								
OILERS	Att	Yds	Lg	TD	TEXANS	Att	Yds	Lg	TD
Tolar	17	58	12	1	Spikes	11	77	33	0
Cannon	11	37	7	0	McClinton	24	70	8	0
Smith	2	3	4	0	Dawson	5	26	11	0
					Haynes	14	26	14	0
TOTALS	30	98	12	1	TOTALS	54	199	33	0
				PAS	SING				
OILERS	Att	Cmp	Yds	TD-I	TEXANS	Att	Cmp	Yds	TD-I
Blanda	46	23	261	1-5	Dawson	14	9	88	1-0
TOTALS	46	23	261	1-5	TOTALS	14	9	88	1-0
				RECE	IVING				
OILERS	Rec	Yds	Lg	TD	TEXANS	Rec	Yds	Lg	TD
Hennigan	3	37	19	0	Haynes	3	45	28	1
Tolar	1	8	8	0	Spikes	2	24	14	0
McLeod	5	70	21	0	Arbanas	2	21	12	0
Cannon	6	54	21	0	Bishop	1	0	0	0
Dewveall	6	95	24	1	McClinton	1	4	4	0
Jamison	1	9	9	0					
Smith	1	6	6	0					
TOTALS	23	261	24	1	TOTALS	9	88	28	1

AFL CHAMPIONSHIP GAME – 1967 Oakland 40, Houston 7 Dec. 31, 1967 • Alameda County Coliseum

Big plays before and after halftime broke open a tight game, as the Raiders won their first AFL title with a 40-7 victory against Houston. The Raiders led 10-0 in the final minutes of the half, the big play a 69-yard touchdown run by Hewritt Dixon. The Raiders lined up for a field goal attempt from the Houston 17, but instead quarterback Daryle Lamonica took the snap and threw to a wide open Dave Kocourek for a touchdown with 18 seconds remaining to build the lead to 17-0. The Oilers hoped for a big play to open the second half, and they got it, but it was in favor of the Raiders. Zeke Moore fumbled the kickoff and Oakland recovered deep in Houston territory, leading to Lamonica's one-yard quarterback sneak. In the next two quarters, George Blanda kicked three field goals, to give him 16 points for the day, and Lamonica threw a touchdown pass to Bill Miller.

 Oakland
 ...
 3
 14
 10
 13
 40

 Houston
 ...
 0
 0
 7
 7

TEAM	SCORING PLAY	QTR
Oakland	Blanda 37 yd. field goal	1
Oakland	Dixon 69 yd. run (Blanda kick)	2
Oakland	Kocourek 17 yd. pass from Lamonica (Blanda kick)	2
Oakland	Lamonica 1 yd. run (Blanda kick)	3
Oakland	Blanda 40 yd field goal	3
Oakland	Blanda 42 yd. field goal	4
Houston	Frazier 5 yd. pass from Beathard (Wittenborn kick)	4
Oakland	Blanda 36 yd. field goal	4
Oakland	Miller 12 yd. pass from Lamonica (Blanda kick)	4

Attendance: 53,330

	Raiders	Oilers
First downs	18	11
Total yards	364	146
Rushing yards	263	38
Passing yards	101	108
Passes-compInt.	26-10-0	35-15-1
Punts-avg.	4-44.3	11-38.6
Fumbles-lost	0-0	4-2
Penalties-vards	4-69	7-45

RUSHING									
OILERS	Att	Yds	Lg	TD	RAIDERS	Att	Yds	Lg	TD
Granger	14	19	NA	0	Dixon	21	144	NA	1
Campbell	6	15	NA	0	Banaszak	15	116	NA	0
Blanks	1	6	6	0	Lamonica	5	22	NA	1
Beathard	1	-2	-2	0	Hagberg	2	-1	NA	0
TOTALS	22	38	NA	0	TOTALS	43	281	NA	2
				PAS	SING				
OILERS	Att	Cmp	Yds	TD-I	RAIDERS	Att	Cmp	Yds	TD-I
Beathard	35	15	142	1-1	Lamonica	24	10	111	2-0
					Blanda	2	0	0	0-0
TOTALS	35	15	142	1-1	TOTALS	26	10	111	2-0
					IVING				
OILERS	Rec	Yds	Lg	TD	RAIDERS	Rec	Yds	Lg	TD
Frazier	7	81	NA	1	Miller	3	32	NA	1
Reed	4	60	NA	0	Cannon	2	31	NA	0
Campbell	2	5	NA	0	Biletnikoff	2	19	NA	0
Taylor	1	6	NA	0	Kocourek	1	17	17	1
TOTALS	14	151	NA	1	TOTALS	8	99	17	2

PLAYOFF GAME SUMMARIES

AFL PLAYOFF GAME – 1969 Oakland 56, Houston 7 Dec. 21, 1969 • Alameda County Coliseum

Oakland scored four touchdowns in 4:22 of the first quarter, as the Raiders jumped to a quick 28-0 lead on the way to a 56-7 victory over the Oilers. The key figure was quarterback Daryle Lamonica, who threw six touchdown passes. On their second possession, the Raiders moved 50 yards in five plays, with Lamonica throwing a 13-yard scoring pass to Fred Biletnikoff. On the first play after the kickoff, George Atkinson intercepted Pete Beathard's pass and returned it 57 yards for a score. The Oilers again lost the ball the first play after the kickoff, as Hoyle Granger fumbled and Carleton Oats recovered at the Houston 24. On first down, Lamonica hit Rod Sherman for a touchdown. Following the next kickoff, Houston again fumbled - this time by Beathard on the fourth play - and Tom Keating recovered. Again it took the Raiders one play to score, Lamonica finding Biletnikoff for the touchdown.

 Oakland
 ...
 25
 7
 14
 7
 56

 Houston
 ...
 0
 0
 7
 7

TEAM	SCORING PLAY	QTR-INTO
Raiders	Biletnikoff 13 yd. pass from Lamonica (Blanda kick)	1-6:33
Raiders	Atkinson 57 yd. interception return (Blanda kick)	1-7:26
Raiders	Sherman 24 yd. pass from Lamonica (Blanda kick)	1-8:32
Raiders	Biletnikoff 31yd. pass from Lamonica (Blanda kick)	1-10:55
Raiders	Smith 60 yd. pass from Lamonica (Blanda kick)	2-9:12
Raiders	Sherman 23 yd. pass from Lamonica (Blanda kick)	3-9:49
Raiders	Cannon 3 yd. pass from Lamonica (Blanda kick)	3-14:49
Oilers	Reed 8 yd. pass from Beathard (Gerela kick)	4-6:17
Raiders	Hubbard 4 yd. run (Blanda kick)	4-12:35

Missed FG: None Attendance: 53,539

	Raiders	Oilers
First downs	17	14
Total yards	412	197
Rushing yards	110	28
Passing yards	302	169
Passes-compInt.	22-14-3	46-18-3
Punts-avg.	5-42.0	11-41.4
Punt return yards	3-27	2-4
Kickoff return yards	2-64	7-130
Fumbles-lost	3-1	3-2
Penalties-yards	7-63	3-48

RUSHING									
OILERS	Att	Yds	Lg	TD	RAIDERS	Att	Yds	Lg	TD
Granger	14	29	9	0	Dixon	13	48	17	0
Campbell	1	0	0	0	Smith	8	3	3	0
Levias	1	4	4	0	Hubbard	6	19	5	1
Beathard	3	-5	3	0	Todd	8	31	30	0
					Hagberg	2	9	5	0
TOTALS	19	28	9	0	TOTALS	37	110	30	1

PASSING									
OILERS	Att	Cmp	Yds	TD-I	RAIDERS	Att	Cmp	Yds	TD-I
Beathard	46	18	209	1-3	Lamonica	17	13	276	6-1
					Blanda	5	1	33	0-2
TOTALS	46	18	209	1-3	TOTALS	22	14	309	6-3

DACCINIO

RECEIVING									
OILERS	Rec	Yds	Lg	TD	RAIDERS	Rec	Yds	Lg	TD
Bierne	5	48	12	0	Biletnikoff	3	70	31	2
Reed	7	81	18	1	Sherman	4	60	24	2
Granger	3	31	24	0	Smith	4	103	60	1
Haik	2	42	29	0	Todd	1	40	40	0
Levias	1	7	7	0	Hubbard	1	33	33	0
					Cannon	1	3	3	1
TOTALS	18	209	29	1	TOTALS	14	309	60	6

AFC WILD CARD GAME – 1978 Houston 17, Miami 9 Dec. 24, 1978 • Orange Bowl

The Oilers, making their first postseason appearance since 1969, advanced to the divisional playoffs on a brilliant passing performance by Dan Pastorini, who completed 20 of 29 passes for 306 yards and one touchdown. The two AFC wild card teams were locked in a 7-7 tie until midway through the fourth quarter. But Pastorini then completed all four of his passes in a 53-yard drive that set up Toni Fritsch's 35-yard field goal for a 10-7 lead with 7:25 left. One play after the ensuing kickoff, Gregg Bingham intercepted a Bob Griese pass and the Oilers drove 50 yards in 10 plays (9 on the ground) for Earl Campbell's clinching touchdown from the one-yard line. Griese completed 11 of 28 passes. Campbell, the NFL's leading rusher during regular season with 1,450 yards, gained 84 yards on 26 carries.

 Miami
 7
 0
 0
 2
 9

 Houston
 7
 0
 0
 10
 17

TEAM	SCORING PLAY	QTR-INTO
Dolphins	Tollman 13 yd. pass from Griese (Yepremian kick)	1-9:58
Oilers	Wilson 13 yd. pass from Pastorini (Fritsch kick)	1-14:57
Oilers	Fritsch 27 yd. field goal	4-5:18
Oilers	Campbell 1 yd. run (Fritsch kick)	4-5:10
Dolphins	Safety	4-14:49

Missed FG: Yepremian missed FG, Bokamper FG blocked

Attendance: 70,036

	Dolphins	Oilers
First downs	14	23
3rd-down conversion-att	5-12-42%	8-16-50%
Total yards	209	455
Rushing yards	91	165
Passing yards	118	290
Passes-compInt.	30-12-3	30-20-0
Punts-avg.	5-48.6	5-44.0
Punt return yards	1-24	3-11
Kickoff return yards	5-109	2-55
Fumbles-lost	2-2	3-1
Penalties-yards	1-5	5-37
Field goals made-att	0-1	1-2
Time of possession	24:17	35:43

RUSHING									
OILERS	Att	Yds	Lg	TD	DOLPHINS	Att	Yds	Lg	TD
Campbell	26	84	20	1	Williams	13	41	9	0
Wilson	14	76	21	0	Harris	9	43	9	0
Coleman	1	2	2	0	Bulaich	2	0	0	0
Poole	1	12	12	0	Moore	1	7	7	0
Pastorini	3	-9	-3	0					
TOTALS	45	165	21	1	TOTALS	25	91	9	0

DUCUINO

1 A001110									
OILERS	Att	Cmp	Yds	TD-I	DOLPHINS	Att	Cmp	Yds	TD-I
Pastorini	29	20	306	1-0	Griese	28	1	114	1-2
Barber	1	0	0	0-0	Strock	2	1	23	0-1
TOTALS	30	20	306	1-0	TOTALS	30	12	137	1-3

DASSING

RECEIVING									
OILERS	Rec	Yds	Lg	TD	DOLPHINS	Rec	Yds	Lg	TD
Wilson	5	40	13	1	Harris	4	42	19	0
Caster	1	11	11	0	Williams	1	8	8	0
Barber	4	112	55	0	Tillman	2	24	13	1
Burrough	6	103	53	0	Harris	1	21	21	0
Coleman	1	5	5	0	Bulaich	2	14	9	0
Woods	2	22	16	0	Moore	2	28	23	0
Campbell	1	13	13	0					
TOTALS	20	306	55	1	TOTALS	12	137	23	1

INDIVIDUAL DEFENSE (press box stats)

OILERS – Leading Tackler: Currier 6-2-8, Kiner 5-3-8. Sacks: Washington 1, Bethea 1. Int.: Stemrick 1, Reinfeldt 1, Bingham 1. FR: Washington 1. DOLPHINS – Leading Tackler: Babb 7-4-11, Baumhower 8-3-11. Sacks: Bokamper

2. Int.: None. FR: Rhone 1.

PLAYOFF GAME SUMMARIES

AFC DIVISIONAL PLAYOFF GAME – 1978 Houston 31, New England 14 December 31, 1978 • Schaefer Stadium

Houston captured its second straight postseason road victory and advanced into its first AFC championship game with an impressive win over New England, the AFC East champion. Houston quarterback Dan Pastorini completed 10 of 13 passes for 184 yards and three touchdowns as the Oilers jumped to a 21-0 halftime lead. After a scoreless first period, Pastorini hit wide receiver Ken Burrough on a 71-yard touchdown pass and connected with tight end Mike Barber on 19- and 13-yard touchdown strikes. New England narrowed the gap to 24-14 early in the final quarter on two scoring passes- a 24-yard option toss from running back Andy Johnson to wide receiver Harold Jackson and another 24-yard pass from backup quarterback Tom Owen to tight end Russ Francis. Linebacker Gregg Bingham's 19-yard interception return to New England's 18-yard line with 5:07 remaining stopped the Patriots' rally and set up running back Earl Campbell's two-yard touchdown run three plays later.

New England 0 0 7 7 14 **Houston** 0 21 3 7 31

TEAM	SCORING PLAY	QTR-INTO
Oilers	Burrough 71 yd. pass from Pastorini (Fritsch kick)	2-1:35
Oilers	Barber 19 yd. pass from Pastorini (Fritsch kick)	2-8:12
Oilers	Barber 13 yd. pass from Pastorini (Fritsch kick)	2-14:35
Oilers	Fritsch 30 yd. field goal	3-7:56
Patriots	Jackson 24 yd. pass from Johnson (Posey kick)	3-14:43
Patriots	Francis 24 yd. pass from Owen (Posey kick)	4-5:43
Oilers	Campbell 2 yd. run (Fritsch kick)	4-11:19

Missed FG: Posey 43WR Attendance: 60,881

	Patriots	Oilers
First downs	15	21
3rd-down conversion-att	6-13-46%	11-17-65%
Total yards	263	344
Rushing yards	83	174
Passing yards	180	170
Passes-compInt.	35-16-3	15-12-1
Punts-avg.	4-43.3	5-34.8
Punt return yards	3-6	3-6
Kickoff return yards	5-136	3-53
Fumbles-lost	2-0	1-0
Penalties-yards	8-92	2-25
Field goals made-att	0-1	1-1
Time of possession	26:04	33:06

RUSHING									
OILERS	Att	Yds	Lg	TD	PATRIOTS	Att	Yds	Lg	TD
Campbell	27	118	35	1	Cunningham	10	42	8	0
Wilson	14	26	8	0	Grogan	1	16	16	0
Coleman	7	19	12	0	Johnson	6	14	4	0
Duncan	2	7	5	0	Ivory	3	11	6	0
Poole	3	7	4	0					
Nielson	1	-3	-3	0					
TOTALS	54	174	35	1	TOTALS	20	83	16	0

PASSING OILERS **PATRIOTS** Att Cmp Yds TD-I Att Cmp Yds TD-I 38 Pastorini 15 12 200 3-1 Grogan 12 3 0-2Owen 22 12 144 1-1 Johnson 24 1-0 **TOTALS** 15 12 200 3-1 **TOTALS** 35 16 206 2-3

RECEIVING									
OILERS	Rec	Yds	Lg	TD	PATRIOTS	Rec	Yds	Lg	TD
Barber	5	83	22	2	Francis	8	101	24	1
Burrough	3	91	71	1	Cunningham	3	28	15	0
Carter	2	12	7	0	Morgan	2	37	19	0
Campbell	1	10	10	0	Johnson	2	16	11	0
Woods	1	4	4	0	Jackson	1	24	24	1
TOTALS	12	200	71	3	TOTALS	16	206	24	2

INDIVIDUAL DEFENSE (press box stats)

OILERS – Leading Tackler: Bingham 6-2-8. Sacks: Brazile 1, Washington 1, Bethea 1, Young 1. Int.: Reinfeldt 2, Bingham 1. FR: Pastorini 1.

PATRIOTS – Leading Tackler: Beaudoin 8-7-15. Sacks: Beaudoin 1.0, Bishop 1.0, Zabel 0.5. Int.: Fox 1. FR: Gray 1, Westbrook 1.

AFC CHAMPIONSHIP GAME – 1978 Pittsburgh 34, Houston 5 January 7, 1979 • Three Rivers Stadium

Playing in their first championship game since 1962, the Oilers were unable to unseat a strong Pittsburgh team, dropping a 34-5 contest at Three Rivers Stadium. The Steelers, striking through cold, steady rain for 31 first half points, won their third AFC championship in five years behind their usual solid defense and spectacular performances by Terry Bradshaw and Lynn Swann. Seventeen of the points, came during a 48-second span in the last minute of the half as Pittsburgh capitalized on two fumbles by Ronnie Coleman and one by Johnnie Dirden. Despite the playing conditions that contributed to a postseason record 12 fumbles, Bradshaw completed 11 of 19 passes for 200 yards and touchdowns to John Stallworth and Swann, who caught four passes for 98 yards. Both touchdown passes and one of Roy Gerela's two field goals made up the 17-point burst between 14:08 and 14:56 of the second quarter after Pittsburgh had built a 14-3 lead on scoring runs by Franco Harris and Rocky Bleier.

 Pittsburgh
 14
 17
 3
 0
 34

 Houston
 0
 3
 2
 0
 5

TEAM	SCORING PLAY	QTR-INTO
Steelers	Harris 7 yd. run (Gerela kick)	1-4:58
Steelers	Bleier 17 yd.run (Gerela kick)	1-13:51
Oilers	Fritsch 19 yd. field goal	2-5:21
Steelers	Swan 29 yd. pass from Bradshaw (Gerela kick)	2-14:08
Steelers	Stallworth 17yd. pass from Bradshaw (Gerela kick)	2-14:27
Steelers	Gerela 37 yd. field goal	2-14:56
Steelers	Gerela 22 yd. field goal	3-7:14
Oilers	Washington safety	3-11:10

Missed FG: Gerela 40, 40 Attendance: 49,417

	Steelers	Oilers
First downs	21	10
3rd-down conversion-att	1-9-11%	1-11-9%
Total yards	379	142
Rushing yards	179	72
Passing yards	200	70
Passes-compInt.	19-11-2	26-12-5
Punts-avg.	1-53.0	6-39.5
Punt return yards	6-91	0-0
Kickoff return yards	2-36	8-179
Fumbles-lost	6-3	6-4
Penalties-yards	4-32	5-48
Field goals made-att	2-4	1-1
Time of possession	33:10	18:15

				RUS	HING				
OILERS	Att	Yds	Lg	TD	STEELERS	Att	Yds	Lg	TD
Campbell	22	62	11	0	Harris	20	51	9	1
Woods	1	9	9	0	Bleier	10	45	15	1
Coleman	1	-5	-5	0	Bradshaw	7	29	13	0
Wilson	2	6	4	0	Delophaine	3	28	23	0
					Thornton	3	22	14	0
					Moser	3	7	5	0
					Kruczek	1	-3	-3	0
TOTALS	26	72	11	0	TOTALS	47	179	23	2
				PAS	SING				
OILERS	Att	Стр	Yds	PAS: TD-I	SING STEELERS	Att	Стр	Yds	TD-I
OILERS Pastorini	Att 26	Cmp 12	Yds 96			Att 19	Cmp 11	Yds 200	TD-I 2-2
				TD-I	STEELERS				
				TD-I	STEELERS Bradshaw	19	11	200	2-2
Pastorini	26	12	96	TD-I 0-5	STEELERS Bradshaw Kruczek	19 0	11	200 0	2-2 0-0
Pastorini	26	12	96	TD-I 0-5 0-5	STEELERS Bradshaw Kruczek	19 0	11	200 0	2-2 0-0
Pastorini	26	12	96	TD-I 0-5 0-5	STEELERS Bradshaw Kruczek TOTALS	19 0	11	200 0	2-2 0-0
Pastorini TOTALS	26 26	12 12	96 96	TD-I 0-5 0-5 RECE	STEELERS Bradshaw Kruczek TOTALS	19 0 19	11 0 11	200 0 200	2-2 0-0 2-2
Pastorini TOTALS OILERS	26 26 Rec	12 12 Yds	96 96 Lg	TD-I 0-5 0-5 RECE TD	STEELERS Bradshaw Kruczek TOTALS SIVING STEELERS	19 0 19 Rec	11 0 11 Yds	200 0 200 Lg	2-2 0-0 2-2 TD

INDIVIDUAL DEFENSE (press box stats)

0

0

4 4

12 96 21

Stallworth

TOTALS

17 17

11 200

OILERS – Leading Tackler: Knoff 9-1-10. Sacks: None. Int.: Knoff 1. FR: Pastorini 1. STEELERS – Leading Tackler: Lambert 15-5-20. Sacks: None. Int.: None. FR: Shell 1, Davis 1, Pinney 1.

Campbell

TOTALS

PLAYOFF GAME SUMMARIES

AFC WILD CARD PLAYOFF GAME - 1979 Houston 13, Denver 7 December 23, 1979 • Astrodome

The Oilers, playing a postseason game at home for the first time in 17 years, advanced to the divisional playoffs by shutting out the Broncos over the last three quarters of play. Denver marched 80 yards for a touchdown and a 7-3 lead on its first possession, but Earl Campbell's three-yard scoring run gave Houston a 10-7 halftime margin. Campbell and Oilers quarterback Dan Pastorini both missed second half action with groin injuries but Rob Carpenter and second year quarterback Gifford Nielsen played well in relief during their initial NFL playoff competition. Linebacker Gregg Bingham's 15-yard interception return set up Toni Fritsch's second field goal- a 20-yarder with 4:18 remaining to give Houston a 13-7 edge. The Oilers' defense, which recorded six sacks overall, held the Broncos on the final two series with Curley Culp's third-down sack and Vernon Perry's fourth-down pass deflection the key plays.

0 Denver 7 **Houston** 3 0 3 13

TEAM	SCORING PLAY	QTR-INTO
Oilers	Fritsch 31 yd. field goal	1-4:58
Broncos	Preston 7 yd. pass from Morton (Turner kick)	1-11:33
Oilers	Campbell 3 yd. run (Fritsch kick)	2-14:14
Oilers	Fritsch 20 yd. field goal	4-10:42

Missed FG: Steinfort 50 Attendance: 48.776

Nielsen

TOTALS

	Broncos	Oilers
First downs	17	15
3rd-down conversion-att	4-13-31%	7-17-40%
Total yards	216	282
Rushing yards	112	135
Passing yards	104	147
Passes-compInt.	27-14-1	22-10-2
Punts-avg.	5-45.2	5-43.2
Punt return yards	2-25	5-42
Kickoff return yards	4-83	1-26
Fumbles-lost	1-0	0-0
Penalties-yards	7-70	2-19
Field goals made-att	0-1	2-2
Time of possession	27:38	32:22

2

10 158

22

9 0-1

0-2

RUSHING									
OILERS	Att	Yds	Lg	TD	BRONCOS	Att	Yds	Lg	TD
Campbell	16	50	9	1	Armstrong	12	51	15	0
Wilson	8	21	5	0	Preston	9	24	7	0
Coleman	2	5	4	0	Jensen	4	5	3	0
Carpenter	16	59	9	0	Canada	4	29	13	0
					Upchurch	1	3	3	0
					Morton	2	0	0	0
TOTALS	42	135	9	1	TOTALS	32	112	15	0
				PAS	SING				
OILERS	Att	Cmp	Yds	TD-I	BRONCOS	Att	Cmp	Yds	TD-I
Pastorini	18	8	149	0-1	Morton	27	14	144	1-1

RECEIVING										
OILERS	Rec	Yds	Lg	TD	BRONCOS	Rec	Yds	Lg	TD	
Coleman	1	41	41	0	Armstrong	2	22	13	0	
Carpenter	3	26	13	0	Egloff	1	17	17	0	
Barber	1	31	31	0	Preston	4	40	12	1	
Wilson	4	53	20	0	Moses	3	47	25	0	
Campbell	1	7	7	0	Jensen	1	11	11	0	
					Canada	1	4	4	0	
					Odom	2	3	3	0	
TOTALS	10	158	41	0	TOTALS	14	144	25	0	

TOTALS

14 144

1-1

INDIVIDUAL DEFENSE (press box stats)

OILERS - Leading Tackler: Bingham 7-3-10. Sacks: Dorris 3, Culp 2, Kennard 1. Int.: Bingham 1. FR: None.

BRONCOS - Leading Tackler: Gradishar 12-1-13. Sacks: Chavous 1. Int.: Thompson 1. FR: None.

AFC DIVISIONAL PLAYOFF GAME - 1979 Houston 17, San Diego 14 December 29, 1979 • San Diego Stadium

The Oilers advanced into their second consecutive AFC Championship Game on the strength of an opportunistic defense and a near-flawless performance by the offensive unit. First-year strong safety Vernon Perry set up 10 of the Oilers' 17 points with a postseason game record of four interceptions in addition to a 57-yard blocked field goal return. Second-year quarterback Gifford Nielsen and third-year running back Rob Carpenter started for regulars Dan Pastorini and Earl Campbell, who were sidelined with groin injuries. The Oilers intercepted AFC passing leader Dan Fouts five times. Nielsen, making his first NFL postseason start, completed a 47-yard scoring pass to Mike Renfro with 12:55 elapsed in the third period to provide the winning margin.

San Diego 7 **Houston** 0 10

TEAM	SCORING PLAY	QTR-INTO
Chargers	C. Williams 1 yd. run (Wood kick)	1-10:11
Oilers	Fritsch 26 yd. field goal	2-10:58
Oilers	Clark 1 yd. run (Fritsch kick)	2-14:41
Chargers	Mitchell 8 yd. run (Wood kick)	3-1:52
Oilers	Renfro 47 yd. pass from Nielson (Fritsch kick)	3-12:55

Missed FG: Wood 26 blocked

Attendance: 51,192

	Chargers	Oilers
First downs	25	15
3rd-down conversion-att	7-13-54%	8-16-50%
Total yards	380	259
Rushing yards	19	40
Passing yards	317	111
Passes-compInt.	47-25-5	19-10-1
Punts-avg.	2-32.0	6-40.7
Punt return yards	2-25	1-25
Kickoff return yards	5-88	3-53
Fumbles-lost	0-0	0-0
Penalties-yards	6-30	5-45
Field goals made-att	0-1	1-1
Time of possession	29:54	30:06

				RUS	HING				
OILERS	Att	Yds	Lg	TD	CHARGERS	Att	Yds	Lg	TD
Wilson	11	39	14	0	Mitchell	8	33	8	1
Carpenter	18	67	11	0	Williams	11	30	8	1
Clark	9	30	11	1					
Nielsen	2	12	14	0					
TOTALS	40	148	14	1	TOTALS	19	63	8	2
				PAS	SING				
OILERS	Att	Cmp	Yds	TD-I	CHARGERS	Att	Cmp	Yds	TD-I
Nielsen	19	10	111	1-1	Fouts	47	25	333	0-5
TOTALS	19	10	111	1-1	TOTALS	47	25	333	0-5
				RECE	IVING				
OILERS	Rec	Yds	Lg	TD	CHARGERS	Rec	Yds	Lg	TD
Barber	1	12	12	0	Mitchell	4	26	9	0
Carpenter	4	23	7	0	McCrary	1	34	34	0
Wilson	3	16	10	0	Jefferson	4	70	21	0
Renfro	1	47	47	1	Williams	4	30	12	0
Coleman	1	13	13	0	Joiner	4	81	30	0
					Floyd	3	51	23	0
					Klein	5	41	16	0
TOTALS	10	111	47	1	TOTALS	25	333	34	0

INDIVIDUAL DEFENSE (press box stats)

OILERS - Leading Tackler: Perry 6-2-8. Sacks: Bethea 1, Dorris 1. Int.: Perry 4, Wilson 1. FR: None.

CHARGERS - Leading Tackler: Johnson 4-6-10, Fuller 8-2-10. Sacks: None. Int.: Williams 1. FR: None.

PLAYOFF GAME SUMMARIES

AFC CHAMPIONSHIP GAME – 1979 Pittsburgh 27, Houston 13 January 6, 1980 • Three Rivers Stadium

The Steelers held the Oilers to only 24 rushing yards but were also aided by a controversial non-touchdown call to come away with a 27-13 win. Houston jumped to a 7-0 lead just 2:30 into the game when Vernon Perry returned an interception 75 yards for a touchdown. Then after both teams exchanged field goals, Terry Bradshaw completed two touchdown passes, a 16-yarder to tight end Billy Cunningham and a 20-yard score to wide receiver John Stallworth. With the Steelers leading 17-10, the controversial play occurred during the last seconds of the third quarter. Quarterback Dan Pastorini threw a pass to Mike Renfro at the back of the end zone, and Renfro appeared to have caught it for a touchdown with both feet in bounds before he fell out of the end zone. However, the officials ruled the pass incomplete. Although the Oilers protested, and replays would later show that it was inconclusive, they had to settle for a 23-yard field goal. The Steelers would then score 10 unanswered points in the fourth quarter to clinch the victory.

 Pittsburgh.
 3
 14
 0
 10
 27

 Houston
 7
 3
 0
 3
 13

TEAM	SCORING PLAY	QTR-INTO
Oilers	Perry 75 yd. interception return (Fritsch kick)	1-2:30
Steelers	Bahr 21 yd. field goal	1-11:05
Oilers	Fritsch 27 yd. field goal	2-0:48
Steelers	Cunningham16 yd. pass from Bradshaw (Bahr kick)	2-5:27
Steelers	Stallworth 20 yd. pass from Bradshaw (Bahr kick)	2-12:26
Oilers	Fritsch 23 yd. field goal	4-0:03
Steelers	Bahr 39 yd. field goal	4-5:10
Steelers	Bleier 4 yd. run (Bahr kick)	4-14:06

Missed FG: Bahr 40WL Attendance: 50.475

	Steelers	Oilers
First downs	22	11
3rd-down conversion-att	13-19-68%	3-11-27%
Total yards	358	227
Rushing yards	161	24
Passing yards	197	203
Passes-compInt.	30-18-1	29-20-1
Punts-avg.	3-51	4-30
Punt return yards	3-8	2-8
Kickoff return yards	4-82	6-64
Fumbles-lost	1-1	4-2
Penalties-yards	5-34	2-10
Field goals made-att	2-3	2-2
Time of possession	32:56	27:04

				RUS	HING				
OILERS	Att	Yds	Lg	TD	STEELERS	Att	Yds	Lg	TD
Campbell	17	15	7	0	Harris	21	85	13	0
Wilson	4	9	3	0	Bleier	13	52	8	1
Caster	1	0	0	0	Bradshaw	1	25	25	0
					Thornton	1	-1	-1	0
TOTALS	22	24	7	0	TOTALS	36	161	25	1
				PAS	SING				
OILERS	Att	Cmp	Yds	TD-I	STEELERS	Att	Cmp	Yds	TD-I
Pastorini	28	19	203	0-1	Bradshaw	30	18	219	2-1
Nielsen	1	1	9	0-0					
TOTALS	29	20	212	0-1	TOTALS	30	18	219	2-1
				RECE	IVING				
OILERS	Rec	Yds	La		IVING STEELERS	Rec	Yds	La	TD
OILERS Wilson	Rec 7	Yds 60	Lg	RECE TD 0	IVING STEELERS Stallworth	Rec 3	Yds 52	Lg	TD
		Yds 60 46		TD	STEELERS		Yds 52 64	Lg 20 21	
Wilson	7	60	41	TD 0	STEELERS Stallworth	3	52	20	1
Wilson Coleman	7 2	60 46	41 32	TD 0 0	STEELERS Stallworth Swann	3 4	52 64	20 21	1 0
Wilson Coleman Carpenter	7 2 5	60 46 23	41 32 14	0 0 0	STEELERS Stallworth Swann Harris	3 4	52 64 50	20 21 15	1 0 0
Wilson Coleman Carpenter Renfro	7 2 5 3	60 46 23 52	41 32 14 19	TD 0 0 0 0	STEELERS Stallworth Swann Harris Bleier	3 4 6	52 64 50 39	20 21 15 20	1 0 0 0
Wilson Coleman Carpenter Renfro Campbell	7 2 5 3 1	60 46 23 52 11	41 32 14 19 11	0 0 0 0 0	STEELERS Stallworth Swann Harris Bleier	3 4 6	52 64 50 39	20 21 15 20	1 0 0 0

INDIVIDUAL DEFENSE (press box stats)

OILERS – Leading Tackler: Stringer 11-2-13. Sacks: Bethea 1, Stensrud 1, Dorris 1. Int.: Perry 1. FR: Carter 1, Renfro 1.

STEELERS – Leading Tackler: Lambert 7-4-11. Sacks: Greenwood 1. Int.: Woodruff 1. FR: Shell 1, Blount 1.

AFC WILD CARD GAME – 1980 Oakland 27, Houston 7 December 28, 1980 • Alameda County Coliseum

The Raiders advanced to the divisional playoffs by shutting out the Oilers over the final three quarters. Oakland converted Earl Campbell's fumble on the first play of the game into Chris Bahr's 47-yard field goal, but Campbell came back to score on a one-yard plunge to give Houston a 7-3 lead. Jim Plunkett's one-yard touchdown pass to Todd Christensen early in the second quarter put the Raiders ahead to stay 10-7. Plunkett added another touchdown on a 44-yard pass to Arthur Whittington on the first play of the final period. Kenny King's 31-yard run set up Bahr's 37-yard field goal that gave Oakland a 20-7 edge. Lester Hayes added two interceptions to his NFL-leading 13 during the regular season. He picked off Ken Stabler's pass in the end zone to end a Houston scoring threat in the third period. In the fourth quarter Hayes' 20-yard interception return capped the Raiders' scoring.

 Oakland
3
 7
 0
 17
 27

 Houston
7
 0
 0
 0
 7

TEAM	SCORING PLAY	QTR-INTO
Raiders	Bahr 47 yd. field goal	1-1:45
Oilers	Campbell 1 yd. run (Fritsch kick)	1-13:15
Raiders	Christensen 1 yd. pass from Plunkett (Bahr kick)	2-9:25
Raiders	Whittington 44 yd. pass from Plunkett (Bahr kick)	4-0:07
Raiders	Bahr 37 yd. field goal	4-8:35
Raiders	Hayes 20 yd. interception return (Bahr kick)	4-9:31

Missed FG: Fritsch 45 short, 37 blocked

Attendance: N/A

Campbell

	Raiders	Oilers
First downs	12	18
3rd-down conversion-att	3-15-20%	2-15-13%
Total yards	250	275
Rushing yards	111	97
Passing yards	139	178
Passes-compInt.	23-8-1	21-15-2
Punts-avg.	9-51.1	9-44.0
Punt return yards	6-29	7-84
Kickoff return yards	2-47	6-118
Fumbles-lost	2-0	1-1
Penalties-yards	14-91	8-64
Field goals made-att	2-2	0-2
Time of possession	27:56	32:04

1									
				RUS	HING				
OILERS	Att	Yds	Lg	TD	RAIDERS	Att	Yds	Lg	TD
Campbell	27	91	14	1	King	13	55	27	0
Carpenter	5	9	4	0	Van Eeghen	14	46	9	0
Wilson	1	-3	-3	0	Whittington	5	11	7	0
					Jensen	2	0	0	0
					Plunkett	1	-1	-1	0
TOTALS	29	97	22	0	TOTALS	35	111	27	0
				PAS	SING				
OILERS	Att	Cmp	Yds	TD-I	RAIDERS	Att	Cmp	Yds	TD-I
Stabler	26	15	243	0-2	Plunkett	23	8	168	2-1

0 0

0-0

TOTALS	27	15	243	0-2	TOTALS	23	8	168	2-1
				RECE	IVING				
OILERS	Rec	Yds	Lg	TD	RAIDERS	Rec	Yds	Lg	TD
Barber	4	83	33	0	Whittington	2	64	44	1
Renfro	3	69	39	0	Chester	2	12	10	0
Casper	3	31	12	0	King	1	37	37	0
Carpenter	3	26	14	0	Branch	1	33	33	0
Coleman	1	23	23	0	Van Eeghen	1	21	21	0
B. Johnson	1	11	11	0	Christensen	1	1	1	1
TOTALS	15	243	39	0	TOTALS	8	168	44	2

INDIVIDUAL DEFENSE (press box stats)

OILERS – Leading Tackler: Brazile 9-2-11. Sacks: Bethea 2.0, Bingham 1.0. Int.: Perry 1. FR: None.

RAIDERS – Leading Tackler: Kinlaw 8-2-10. Sacks: Davis 2.0, Hayes 2.0, Browning 1.0, Hendricks 1.0, Jones 1.0. Int.: Hayes 2. FR: McKinney 1, Davis 1.

PLAYOFF GAME SUMMARIES

AFC WILD CARD PLAYOFF GAME – 1987 Houston 23, Seattle 20 (OT) January 3, 1988 • Astrodome

Oilers kicker Tony Zendejas atoned for a fourth-quarter 29-yard field goal miss by converting a 42-yarder 8:05 into overtime to help Houston advance to the divisional playoffs for the first time since 1980. Quarterback Warren Moon completed 21 of 32 passes for 273 yards and one touchdown in his initial NFL playoff game. Drew Hill and Ernest Givins combined for 13 catches for 173 yards, including six for 71 on third downs. Wide receiver Willie Drewrey's first NFL touchdown catch, a 29-yarder, gave the Oilers a 20-13 lead in the third quarter. However, Seattle quarterback Dave Krieg hit wide receiver Steve Largent on a 12-yard scoring pass in the final 1:47 to tie the score and send the game into overtime. Houston held a 47:44 to 20:21 time-of-possession advantage over Seattle and outgained the Seahawks 437 yards to 250.

 Seattle
 ...
 ...
 ...
 ...
 ...
 ...
 ...
 ...
 ...
 ...
 ...
 ...
 ...
 ...
 ...
 ...
 ...
 ...
 ...
 ...
 ...
 ...
 ...
 ...
 ...
 ...
 ...
 ...
 ...
 ...
 ...
 ...
 ...
 ...
 ...
 ...
 ...
 ...
 ...
 ...
 ...
 ...
 ...
 ...
 ...
 ...
 ...
 ...
 ...
 ...
 ...
 ...
 ...
 ...
 ...
 ...
 ...
 ...
 ...
 ...
 ...
 ...
 ...
 ...
 ...
 ...
 ...
 ...
 ...
 ...
 ...
 ...
 ...
 ...
 ...
 ...
 ...
 ...
 ...
 ...
 ...
 ...
 ...
 ...
 ...
 ...
 ...
 ...
 ...
 ...
 ...
 ...
 ...
 ...
 ...
 ...
 ...
 ...
 ...
 ...
 ...
 ...
 ...
 ...
 ...
 <

TEAM	SCORING PLAY	QTR-INTO
Seahawks	Largent 20 yd. pass from Krieg (Johnson kick)	1-3:16
Oilers	Zendejas 47 yd. field goal	1-10:16
Oilers	Rozier 1 yd. run (Zendejas kick)	2-1:43
Oilers	Zendejas 49 yd. field goal	2-8:11
Seahawks	Johnson 33 yd. field goal	2-11:50
Seahawks	Johnson 41 yd. field goal	3-6:37
Oilers	Drewrey 29 yd. pass from Moon (Zendejas kick)	3-12:26
Seahawks	Largent 12 yd. pass from Krieg (Johnson kick)	4-14:34
Oilers	Zendejas 42 yd. field goal	5-8:05

Missed FG: Zendejas 52R, 29L Attendance: 49,622

Penalties-yards

Field goals made-att

Time of possession

Seahawks Oilers First downs 27 3rd-down conversion-att 2-12-16% 10-18-55% 4th-down conversion-att 1-1-100% 0-0-0% Total yards 250 437 Rushing yards 29 178 Passing yards 221 259 Passes-comp.-Int. 39-16-0 32-21-1 Punts-avg. 7-44.3 3-35.0 Punt return yards 2-66 4-27 Kickoff return yards 6-132 4-65 Fumbles-lost 1-1 2-1

			RUS	HING				
Att	Yds	Lg	TD	SEAHAWKS	Att	Yds	Lg	TD
21	66	11	1	Williams	7	27	10	0
12	74	16	0	Morris	4	2	4	0
11	29	5	0					
4	-2	0	0					
2	11	9	0					
50	178	16	1	TOTALS	11	29	10	0
	21 12 11 4 2	21 66 12 74 11 29 4 -2 2 11	21 66 11 12 74 16 11 29 5 4 -2 0 2 11 9	Att Yds Lg TD 21 66 11 1 12 74 16 0 11 29 5 0 4 -2 0 0 2 11 9 0	21 66 11 1 Williams 12 74 16 0 Morris 11 29 5 0 4 -2 0 0 2 11 9 0	Att Yds Lg TD SEAHAWKS Att 21 66 11 1 Williams 7 12 74 16 0 Morris 4 11 29 5 0 0 4 -2 0 0 0 2 11 9 0 0	Att Yds Lg TD SEAHAWKS Att Yds 21 66 11 1 Williams 7 27 12 74 16 0 Morris 4 2 11 29 5 0 4 -2 0 0 -2 11 9 0 0 -2 0 0 -2 0 0 -2 0 </td <td>Att Vds Lg TD SEAHAWKS Att Yds Lg 21 66 11 1 Williams 7 27 10 12 74 16 0 Morris 4 2 4 11 29 5 0</td>	Att Vds Lg TD SEAHAWKS Att Yds Lg 21 66 11 1 Williams 7 27 10 12 74 16 0 Morris 4 2 4 11 29 5 0

4-25

3-5 47:44

3-20

2-2

20:21

				PAS	SING				
OILERS	Att	Cmp	Yds	TD-I	SEAHAWKS	Att	Cmp	Yds	TD-I
Moon	32	21	273	1-1	Krieg	38	16	237	2-0
					Williams	1	0	0	0-0
TOTALS	32	21	273	1-1	TOTALS	30	16	237	2-0

				RECE	IVING				
OILERS	Rec	Yds	Lg	TD	SEAHAWKS	Rec	Yds	Lg	TD
Rozier	1	7	7	0	Largent	7	132	33	2
Hill	6	84	15	0	Butler	3	73	32	0
Givins	7	89	19	0	Williams	2	5	3	0
Pinkett	1	3	3	0	Skansi	2	13	7	0
Highsmith	2	17	11	0	Morris	1	6	6	0
Drewrey	3	62	29	1	Tice	1	8	8	0
Wallace	1	11	11	0					
TOTALS	21	273	29	1	TOTALS	16	237	33	2

INDIVIDUAL DEFENSE (press box stats)

OILERS – Leading Tackler: Bostic 2-3-5. Sacks: Childress 1.0, Meads 0.5, Lyles 0.5. Int.: Brown 1. FR: Bostic 1, Fuller 1.

SEAHAWKS – Leading Tackler: Bosworth 9-8-17. Sacks: Gaines 1, Bryant 1. Int.: Jenkins 1. FR: Young 1.

AFC DIVISIONAL PLAYOFF GAME – 1987 Denver 34, Houston 10 January 10, 1988 • Mile High Stadium

John Elway passed for two touchdowns and ran for a third as the Broncos defeated the Oilers 34-10 to become the first AFC West team since the San Diego Chargers of 1980 and 1981 to play in consecutive AFC Championship Games. Denver capitalized on two Houston turnovers to take a 14-0 first quarter lead. Safety Steve Wilson recovered Warren Moon's lateral to Mike Rozier at the Oilers' 1-yard line to set up Gene Lang's one-yard run. Karl Mecklenburg's interception on Houston's next possession led to Elway's first touchdown pass, a 27-yarder to Clarence Kay. Kay also caught a one-yarder in the second quarter for the first two-touchdown game of his four-year career. Elway, who completed 14 of 25 passes for 259 yards, scored on a three-yard run with 4:23 remaining to seal the win.

TEAM	SCORING PLAY	QTR-INTO
Broncos	Lang 1 yd. run (Karlis kick)	1-6:19
Broncos	Kay 27 yd. pass from Elway (Karlis kick)	1-13:34
Broncos	Karlis 43 yd. field goal	2-3:20
Oilers	Zendejas 46 yd. field goal	2-9:03
Broncos	Kay 1 yd. pass from Elway (Karlis kick)	2-13:08
Broncos	Karlis 23 yd. field goal	3-2:29
Oilers	Givins 19 yd. pass from Moon (Zendejas kick)	4-6:38
Broncos	Elway 3 yd. run (Karlis kick)	4-10:33

Missed FG: None Attendance: 75,968

	Broncos	Oilers
First downs	19	20
3rd-down conversion-att	4-9-44%	8-16-50%
4th-down conversion-att	2-4-50%	1-1-100%
Total yards	316	337
Rushing yards	61	73
Passing yards	255	264
Passes-compInt.	25-14-1	43-24-2
Punts-avg.	2-46.0	3-44.7
Punt return yards	2-15	0-0
Kickoff return yards	2-28	3-62
Fumbles-lost	0-0	2-1
Penalties-yards	4-35	10-73
Field goals made-att	2-2	1-1
Time of possession	27:27	32:33

				RUS	HING				
OILERS	Att	Yds	Lg	TD	BRONCOS	Att	Yds	Lg	TD
Rozier	9	25	8	0	Winder	13	46	8	0
Pinkett	6	20	8	0	Sewell	5	9	5	0
Moon	5	15	7	0	Elway	4	8	4	1
Highsmith	5	13	11	0	Bell	2	7	5	0
Givins	1	0	0	0	Kubiak	2	-3	-1	0
					Lang	3	-6	1	1
TOTALS	26	73	11	0	TOTALS	29	61	8	2

				DAS	SING				
OILERS	Att	Cmp	Yds	TD-I	BRONCOS	Att	Cmp	Yds	TD-I
Moon	43	24	264	1-2	Elway	25	14	259	2-1
TOTALS	43	24	264	1-2	TOTALS	25	14	259	2-1
				DEAL	מאואס				
				RECE	IVING				
OILERS	Rec	Yds	Lg	TD	BRONCOS	Rec	Yds	Lg	TD
OILERS Hill	Rec 5	Yds 93	Lg 24	TD 0	Johnson	Rec 4	Yds 105	Lg 55	TD 0
Hill	5	93	24	0	Johnson	4	105	55	0
Hill Givins	5 6	93 84	24 19	0	Johnson Kay	4	105 57	55 29	0 2
Hill Givins Duncan	5 6 4	93 84 32	24 19 13	0 1 0	Johnson Kay Sewell	4 3 3	105 57 41	55 29 25	0 2 0

INDIVIDUAL DEFENSE (press box stats)

Nattiel

TOTALS

0

2

259

55

OILERS – Leading Tackler: Donaldson 7-1-8. Sacks: Martin 1. Int.: Allen 1. FR: None.

6 0

5 0

24

6

5

24 264

BRONCOS – Leading Tackler: Dennison 6-2-8. Sacks: None. Int.: Haynes 1, Mecklenburg 1. FR: Wilson 1.

Rozier

Pinkett

TOTALS

PLAYOFF GAME SUMMARIES

AFC WILD CARD PLAYOFF GAME – 1988 Houston 24, Cleveland 23 December 24, 1988 • Cleveland Stadium

The Oilers advanced to the AFC divisional round of the playoffs for the second straight year with a 24-23 win over the Browns. Allen Pinkett scored two touchdowns within a 15-second span of the second quarter, and Warren Moon rallied Houston with 10 fourth-quarter points for the win. Moon's 14-yard scoring pass to Pinkett seven seconds into the second quarter capped a 17-play, 91-yard drive and gave Houston a 7-3 lead. Nose tackle Richard Byrd recovered Don Strock's fumble on the Browns' next play from scrimmage, and Pinkett scored one play later on a 16-yard run for a 14-9 halftime lead. Mike Pagel replaced the injured Strock and completed a 14-yard touchdown pass to Webster Slaughter late in the third quarter for Cleveland's last lead of the day 16-14. Moon directed a 76-yard drive capped by Lorenzo White's one-yard run as Houston regained the lead 21-16. Richard Johnson's interception on the Browns' next possession led to Tony Zendejas's game-winning 49-yard field goal with 1:54 to play.

 Cleveland
 3
 6
 7
 7
 23

 Houston
 7
 7
 0
 10
 24

TEAM	SCORING PLAY	QTR-INTO
Browns	Bahr 33 yd. field goal	1-5:17
Oilers	Pinkett 14 yd. pass from Moon (Zendejas kick)	2-0:07
Oilers	Pinkett 16 yd. run (Zendejas kick)	2-0:22
Browns	Bahr 26 yd. field goal	2-6:27
Browns	Bahr 28 yd. field goal	2-11:41
Brwns	Slaughter 14 yd. pass from Pagel (Bahr kick)	3-12:24
Oilers	White 1 yd. run (Zendejas kick)	4-2:35
Oilers	Zendejas 49 yd. field goal	4-13:06
Browns	Slaughter 2 yd. pass from Pagel (Bahr kick)	4-14:29

Missed FG: None Attendance: 74,977

	Browns	Oilers
First downs	19	19
3rd-down conversion-att	5-12-41%	8-14-57%
4th-down conversion-att	0-0-0%	0-0-0%
Total yards	260	334
Rushing yards	68	129
Passing yards	192	205
Passes-compInt.	28-19-1	26-16-3
Punts-avg.	3-35.3	3-37.7
Punt return yards	3-27	0-0
Kickoff return yards	3-75	5-72
Fumbles-lost	1-1	2-0
Penalties-yards	9-75	13-118
Field goals made-att	3-3	1-1
Time of possession	26:36	33:24

RUSHING										
OILERS	Att	Yds	Lg	TD	BROWNS	Att	Yds	Lg	TD	
Pinkett	14	82	27	1	Mack	12	14	7	0	
Highsmith	2	3	3	0	Byner	9	57	16	0	
White	12	30	5	1	Strock	1	0	0	0	
Moon	6	16	12	0	Pagel	1	-1	-1	0	
Givins	1	-2	-2	0	Fonteno	3	-2	5	0	
TOTALS	35	129	27	2	TOTALS	26	68	16	0	

PASSING										
OILERS	Att	Cmp	Yds	TD-I	BROWNS	Att	Cmp	Yds	TD-I	
Moon	26	16	213	1-3	Strock	3	2	13	0-0	
					Pagel	25	17	179	2-1	
TOTALS	26	16	213	1-3	TOTALS	28	19	192	2-1	

RECEIVING										
OILERS	Rec	Yds	Lg	TD	BROWNS	Rec	Yds	Lg	TD	
Pinkett	2	24	14	1	Mack	1	6	6	0	
White	1	1	1	0	Slaughter	5	58	18	2	
Hill	5	73	22	0	Byner	3	10	8	0	
Highsmith	1	8	8	0	Langhorne	6	57	17	0	
Duncan	2	33	18	0	Weathers	2	27	18	0	
Jeffires	3	52	35	0	Brennan	2	34	25	0	
Givins	1	8	8	0						
Williams	1	14	14	0						
TOTALS	16	213	35	1	TOTALS	19	192	25	2	

INDIVIDUAL DEFENSE (press box stats)

OILERS – Leading Tackler: Allen 7-1-8. Sacks: None. Int.: Johnson 1. FR: Byrd 1. **BROWNS** – Leading Tackler: Golic 5-4-9. Sacks: Johnson 1.0. Int.: Wright 2, Harper 1. FR: None.

AFC DIVISIONAL PLAYOFF GAME – 1988 Buffalo 17, Houston 10 January 1, 1989 • Rich Stadium

Buffalo's special teams blocked a punt and a field goal, and the defense registered an interception and a fumble recovery in the fourth quarter, as the Bills advanced to their first-ever AFC Championship Game. Quarterback Jim Kelley completed a teamplayoff record 19 of 33 passes for 244 yards with one interception. Rookie running back Thurman Thomas led all rushers with 75 yards on seven carries, including an 11-yard touchdown run that gave Buffalo a 14-3 lead in the third quarter. Robb Riddick's one-yard scoring run followed a blocked punt by safety Leonard Smith. Safety Mark Kelso intercepted a Warren Moon pass on the Oilers' second play of the fourth quarter. Derrick Burroughs's fumble recovery on Houston's next possession helped Buffalo preserve the win in their first-ever playoff game at Rich Stadium.

Buffalo 0	7	7	3	17
Houston 0	3	0	7	10

TEAM	SCORING PLAY	QTR-INTO
Bills	Riddick 1 yd. run (Norwood kick)	2-4:25
Oilers	Zendejas 35 yd. field goal	2-10:28
Bills	Thomas 11 yd. run (Norwood kick)	3-12:02
Bills	Norwood 27 yd. field goal	4-3:25
Oilers	Rozier 1 yd. run (Zendejas kick)	4-9:48

Missed FG: Zendejas 37 blocked, 31WL, Norwood 50, 36WL

Attendance: 79,532

	Bills	Oilers
First downs	18	20
3rd-down conversion-att	3-14-21%	3-12-25%
4th-down conversion-att	0-2-0%	0-0-0%
Total yards	372	351
Rushing yards	135	125
Passing yards	237	226
Passes-compInt.	33-19-1	33-17-1
Punts-avg.	4-39.3	6-37.2
Punt return yards	4-56	1-6
Kickoff return yards	3-57	4-48
Fumbles-lost	1-0	5-2
Penalties-yards	8-57	8-60
Field goals made-att	1-3	1-3
Time of possession	28:53	31:07

				RUS	HING				
OILERS	Att	Yds	Lg	TD	BILLS	Att	Yds	Lg	TD
Highsmith	5	57	31	0	Thomas	7	75	40	1
Rozier	13	44	8	0	Mueller	7	24	14	0
Moon	5	11	5	0	Kelly	3	18	10	0
Pinkett	3	13	10	0	Riddick	9	12	5	1
					Reed	1	-1	-1	0
					Harmon	1	7	7	0
					Byrum	1	0	0	0
TOTALS	26	125	31	1	TOTALS	29	135	40	2
					SING				
OILERS	Att	Cmp	Yds	TD-I	BILLS	Att	Cmp	Yds	TD-I
Moon	33	17	240	0-1	Kelly	33	19	244	0-1
TOTALS	33	17	240	0-1	TOTALS	33	19	244	0-1
					IVING				
OILERS	Rec	Yds	Lg	TD	BILLS	Rec	Yds	Lg	TD
Hill	4	62	21	0	Reed	6	91	53	0
Highsmith	2	3	7	0	Metzelaars	1	7	7	0
Jeffires	5	78	27	0	Burkett	3	55	26	0
Givins	1	23	23	0	Johnson	3	31	18	0
Duncan	1	9	9	0	Harmon	5	58	17	0
Pinkett	2	21	15	0	Mueller	1	2	2	0
Harris	2	44	29	0					
TOTALS	17	240	29	0	TOTALS	19	244	53	0

INDIVIDUAL DEFENSE (press box stats)

OILERS – Leading Tackler: Brown 8-1-9, Grimsley 9-0-9. Sacks: Childress 1. Int.: Eaton 1. FR: Highsmith 1, Pinkett 1.

BILLS – Leading Tackler: Talley 7-0-7, Still 5-2-7. Sacks: Talley 1, Smith 1. Int.: Kelso 1. FR: Smith 1, Bennett 1.

PLAYOFF GAME SUMMARIES

AFC WILD CARD PLAYOFF GAME – 1989 Pittsburgh 26, Houston 23 (OT) December 31, 1989 • Astrodome

Gary Anderson kicked a 50-yard field goal 3:26 into overtime to cap Pittsburgh's 26-23 comeback win over the Oilers and earn its first playoff victory since 1984. The Steelers, despite being outgained by Houston 380 to 289 total yards, led the game for more than three quarters. Rookie running back Tim Worley converted a fourth-and-one play into a nine-yard touchdown run and Anderson kicked field goals of 25, 30, and 48 yards for a 16-9 fourth-quarter lead. Warren Moon tied the score with an 18-yard touchdown pass to Ernest Givins and gave the Oilers their only lead, 23-16, when he found Givins on a nine-yard scoring pass with six minutes to play. Pittsburgh's Buddy Brister countered with an 82-yard, 11-play drive capped by Merril Hoge's one-yard touchdown plunge with 46 seconds remaining. Anderson's extra point tied the score and sent the game into overtime. Rod Woodson recovered Lorenzo White's fumble on the Oilers' first play in overtime to set up Anderson's decisive field goal.

 Pittsburgh.
 7
 3
 3
 10
 3
 26

 Houston.
 0
 6
 3
 14
 0
 23

TEAM	SCORING PLAY	QTR-INTO
Steelers	Worley 9 yd. run (Anderson kick)	1-12:07
Oilers	Zendejas 26 yd. field goal	2-5:53
Oilers	Zendejas 35 yd. field goal	2-8:50
Steelers	Anderson 25 yd. field goal	2-13:03
Oilers	Zendejas26 yd. field goal	3-3:30
Steelers	Anderson 30 yd. field goal	3-11:55
Steelers	Anderson 48 yd. field goal	4-0:30
Oilers	Givins 18 yd. pass from Moon (Zendejas kick)	4-5:46
Oilers	Givins 9 yd. pass from Moon (Zendejas kick)	4-8:58
Steelers	Hoge 2 yd. run (Anderson kick)	4-14:14
Steelers	Anderson 50 yd. field goal	5-3:26

Missed FG: Zendejas 55 Short Attendance: 58,306

	Steelers	Oilers
First downs	17	22
3rd-down conversion-att	3-14-21%	8-18-44%
4th-down conversion-att	1-1-100%	0-0-0%
Total yards	289	380
Rushing yards	177	65
Passing yards	112	315
Passes-compInt.	33-15-0	48-29-0
Punts-avg.	6-25.3	4-33.0
Punt return yards	2-20	1-0
Kickoff return yards	6-99	2-27
Fumbles-lost	1-1	3-1
Penalties-yards	5-40	8-45
Field goals made-att	4-4	3-4
Time of possession	27:42	35:44

RUSHING										
OILERS	Att	Yds	Lg	TD	STEELERS	Att	Yds	Lg	TD	
Highsmith	2	2	4	0	Hoge	17	100	49	1	
Rozier	5	12	3	0	Worley	11	54	12	1	
White	7	13	5	0	Brister	1	1	1	0	
Pinkett	8	26	6	0	Stone	1	22	22	0	
Moon	3	12	5	0						
TOTALS	25	65	6	0	TOTALS	30	177	49	2	

PASSING											
OILERS	Att	Cmp	Yds	TD-I	STEELERS	Att	Cmp	Yds	TD-I		
Moon	48	29	315	2-0	Brister	33	15	127	0-0		
TOTALS	48	29	315	2-0	TOTALS	33	15	127	0-0		

DACCINIC

RECEIVING												
OILERS	Rec	Yds	Lg	TD	STEELERS	Rec	Yds	Lg	TD			
Givins	11	136	30	2	Mularkey	3	40	20	0			
Hill	6	98	32	0	Stock	1	7	7	0			
Rozier	1	5	5	0	Worley	4	23	10	0			
Jeffires	3	16	7	0	Hoge	3	26	17	0			
Pinkett	3	24	12	0	Lipps	3	24	10	0			
Duncan	2	15	9	0	Hill	1	7	7	0			
Highsmith	3	21	11	0								
TOTALS	29	315	32	2	TOTALS	15	127	20	0			

INDIVIDUAL DEFENSE (press box stats)

OILERS – Leading Tackler: Meads 6-4-10. Sacks: Fairs 1.0. Int.: None. FF: Brown 1. FR: McDowell 1, Moon 1, Pinkett 1.

STEELERS – Leading Tackler: Woodson 6-2-8, Lake 4-4-8. Sacks: None. Int.: None. FF: Woodson 1, Stone 1. FR: Woodson 1.

AFC WILD CARD PLAYOFF GAME – 1990 Cincinnati 41, Houston 14 January 6, 1991 • Riverfront Stadium

Boomer Esiason completed two touchdown passes and ran for a third in the Benglas' victory over the Oilers. Cincinnati built a 20-0 halftime lead as Ickey Woods ran one yard for a touchdown. Esiason flipped a two-yard scoring pass to Harold Green, and Jim Breech kicked two field goals (27 and 30 yards) in the first half. Cincinnati increased its lead to 34-0 in the third quarter when Eric Ball ran three yards for a touchdown and Esiason scored on a 10-yard keeper following James Francis's fumble recovery at Houston's 10-yard line. The Oilers scored on two touchdown passes from Cody Carlson to Ernest Givins (16 and 5 yards). Cincinnati held a 39:45 to 20:15 time-of-possession advantage.

 Cincinnati
 10
 10
 14
 7
 41

 Houston
 0
 0
 7
 7
 14

TEAM	SCORING PLAY	QTR-INTO
Bengals	Woods 1 yd. run (Breech kick)	1-6:24
Bengals	Breech 27 yd. field goal	1-13:50
Bengals	Green 2 yd. pass from Esiason (Breech kick)	2-5:42
Bengals	Breech 30 yd. field goal	2-14:17
Bengals	Ball 3 yd. run (Breech kick)	3-3:26
Bengals	Esiason10 yd. run (Breech kick)	3-3:51
Oilers	Givins 16 yd. pass from Carlson (Garcia kick)	3-9:45
Bengals	Kattus 9 yd. pass from Esiason (Breech kick)	4-0:51
Oilers	Givins 5 yd. pass from Carlson (Garcia kick)	4-8:01

Missed FG: None Attendance: 60,012

	Bengals	Oilers
First downs	24	13
3rd-down conversion-att	4-13-30%	2-9-22%
4th-down conversion-att	2-2-100%	0-0-0%
Total yards	349	226
Rushing yards	187	67
Passing yards	162	165
Passes-compInt.	25-15-1	33-16-1
Punts-avg.	3-45.0	6-42.6
Punt return yards	3-42	1-19
Kickoff return yards	3-58	6-114
Fumbles-lost	1-0	2-1
Penalties-yards	4-40	5-33
Field goals made-att	2-2	0-0
Time of possession	39:45	20:15

RUSHING												
OILERS	Att	Yds	Lg	TD	BENGALS	Att	Yds	Lg	TD			
White	4	2	5	0	Woods	6	11	4	1			
Carlson	4	22	12	0	Brooks	6	17	14	0			
Pinkett	5	43	16	0	Esiason	5	57	14	1			
					Ball	7	33	14	1			
					Green	11	55	12	0			
					Jennings	6	16	10	0			
					Wilhelm	3	-2	0	0			
TOTALS	13	67	16	0	TOTALS	44	187	14	3			

PASSING										
OILERS	Att	Cmp	Yds	TD-I	BENGALS	Att	Cmp	Yds	TD-I	
Carlson	33	16	165	2-1	Esiason	20	14	150	2-0	
					Wilhelm	5	1	12	0-0	
TOTALS	33	16	165	2-1	TOTALS	25	15	162	2-0	

DECEIVING

RECEIVING												
OILERS	Rec	Yds	Lg	TD	BENGALS	Rec	Yds	Lg	TD			
White	1	5	5	0	Jennings	2	15	12	0			
Hill	1	5	5	0	Holman	2	51	46	0			
Jeffires	2	33	23	0	Woods	2	13	9	0			
Duncan	1	15	15	0	McGee	2	23	19	0			
Harris	4	37	17	0	Green	2	15	13	1			
Givins	6	60	16	2	Brown	2	14	9	0			
Pinkett	1	10	10	0	Kattus	2	19	10	1			
					Barber	1	12	12	0			
TOTALS	16	165	23	2	TOTALS	12	152	46	2			

INDIVIDUAL DEFENSE (press box stats)

OILERS – Leading Tackler: Kinard 8-4-12. Sacks: None. Int.: None. FF: None. FR: None.

BENGALS – Leading Tackler: Thomas 6-1-7. Sacks: None. Int.: Fulcher 1. FF: None. FR: Francis 1, Jennings 1.

PLAYOFF GAME SUMMARIES

AFC WILD CARD PLAYOFF GAME – 1991 Houston 17, N.Y. Jets 10 December 29, 1991 • Astrodome

Warren Moon threw a pair of touchdown passes to Ernest Givins and the Oilers' defense stopped the Jets inside Houston's 5-yard line twice in the second half to preserve the victory. The Oilers led 14-10 entering the third quarter, when the Jets took the second-half kickoff and consumed more than eight minutes while driving to the Houston 8-yard line. On third down, Ken O'Brien's pass was intercepted by safety Bubba McDowell at the 2. After Al Del Greco's 53-yard field goal put the Oilers ahead 17-10 early in the fourth quarter, New York drove to the Houston 3. But on third down, Al Smith stopped Brad Baxter for no gain. The Jets had one more chance after recovering Moon's fumble at the Oilers' 26 with 4:59 left in the game, but New York could not convert a first down. For Houston, Moon completed 28 of 40 passes for 271 yards, and Drew Hill had nine catches for 77 yards.

 New York
 ...
 0
 10
 0
 0
 10

 Houston
 ...
 7
 7
 0
 3
 17

TEAM	SCORING PLAY	QTR-INTO
Oilers	E. Givins 5 yd. pass from Moon (Del Greco kick)	1-9:16
Jets	A. Toon 10 yd. pass from O'Brien (Allegre kick)	2-2:44
Oilers	E. Givins 20 yd. pass from Moon (Del Greco kick)	2-11:04
Jets	Allegre 33 yd. field goal	2-14:56
Oilers	Del Greco 53 yd. field goal	4-1:31

Missed FG: Greco 46WR Attendance: 61.485

	Jets	Oilers
First downs	18	21
3rd-down conversion-att	6-12-50%	8-14-57%
4th-down conversion-att	0-2-0%	0-0-0%
Total yards	285	303
Rushing yards	71	71
Passing yards	214	232
Passes-compInt.	31-21-3	40-28-1
Punts-avg.	2-36	2-44.5
Punt return yards	0-0	0-0
Kickoff return yards	3-54	1-0
Fumbles-lost	0-0	3-1
Penalties-yards	5-45	8-55
Field goals made-att	1-1	1-2
Time of possession	26:20	33:40

RUSHING **OILERS** Att Yds **JETS** Att Yds TD Lg Lg L. White 17 65 12 0 J. Hector 11 43 8 0 7 B. Baxter 14 5 0 W. Moon 3 6 0 5 K O'Brien 2 10 8 0 F. McNeil 5 4 5 0 **TOTALS** 20 71 12 **TOTALS** 23 71 8 0 0

PASSING											
OILERS	Att	Cmp	Yds	TD-I	JETS	Att	Cmp	Yds	TD-I		
W. Moon	40	28	271	2-1	K. O'Brien	31	21	221	1-3		
TOTALS	40	28	271	2-1	TOTALS	31	21	221	1-3		

RECEIVING												
OILERS	Rec	Yds	Lg	TD	JETS	Rec	Yds	Lg	TD			
E. Givins	6	83	35	2	A. Toon	8	96	22	1			
D. Hill	9	77	20	0	R. Moore	4	70	31	0			
H. Jeffires	4	49	24	0	F. McNeil	4	23	10	0			
L. White	4	31	17	0	M. Boyer	3	20	11	0			
C. Duncan	4	24	8	0	T. Mathis	2	12	6	0			
L. Harris	1	7	7	0								
TOTALS	28	271	35	2	TOTALS	21	221	31	1			

INDIVIDUAL DEFENSE (press box stats)

OILERS – Leading Tackler: Lathon 4-7-11. Sacks: Williams 1. Int.: McDowell 2, Orlando 1. FF: None. FR: Moon 2.

JETS – Leading Tackler: Clifton 5-6-11, Stargell 8-3-11. Sacks: Lewis 2.0, Lageman 1.0, Young 1.0 . Int.: McMillan 1. FF: Young 1, Lageman 1. FR: Stargell 1.

AFC DIVISIONAL PLAYOFF GAME – 1991 Denver 26, Houston 24 January 4, 1992 • Mile High Stadium

David Treadwell's 28-yard field goal with 16 seconds remaining capped a dramatic 87-yard drive in the closing moments to lift the Broncos over the Oilers. Treadwell's winning kick came shortly after John Elway's 44-yard completion to Vance Johnson on fourth-and-10 from the Denver 35-yard line. Earlier on the drive, Elway scrambled seven yards for a first down on fourth-and-6 from the 28. And it was Elway's 22-yard completion to Michael Young that got the Broncos out of a hole at their own 2-yard line. Denver started the winning drive there with no time outs left after Houston's Greg Montgomery dropped his punt out of bounds with 2:07 left in the game. Warren Moon passed for three touchdowns as Houston built first half leads of 14-0 and 21-6. But the Broncos defense stiffened, allowing only a field goal in the second half.

Denver	6	7	3	10	26
Houston 1	14	7	0	3	24

TEAM	SCORING PLAY	QTR-INTO
Oilers	H. Jeffires 15 yd. pass from Moon (Del Greco kick)	1-1:46
Oilers	D. Hill 9 yd. pass frm Moon (Del Greco kick)	1-9:44
Broncos	V. Johnson 10 yd. pass from Elway (kick no good)	1-13:43
Oilers	C. Duncan 6 yd. pass from Moon (Del Greco kick)	2-4:05
Broncos	G. Lewis 1 yd. run (Treadwell kick)	2-14:21
Broncos	D. Treadwell 49 yd. field goal	3-13:02
Oilers	A. Del Greco 25 yd. field goal	4-1:35
Broncos	G. Lewis 1 yd. run (Treadwell kick)	4-8:07
Broncos	D. Treadwell 28 vd. field goal	4-14:44

Missed FG: Del Greco 33WR Attendance: 75,301

	Broncos	Oilers
First downs	26	23
3rd-down conversion-att	5-11-45%	5-8-63%
4th-down conversion-att	3-3-100%	0-0-0%
Total yards	418	422
Rushing yards	151	97
Passing yards	267	325
Passes-compInt.	34-20-1	36-27-1
Punts-avg.	2-40.5	1-44
Punt return yards	0-0	0-0
Kickoff return yards	4-88	6-82
Fumbles-lost	3-0	0-0
Penalties-yards	6-70	13-85
Field goals made-att	2-2	1-2
Time of possession	29:34	30:26

RUSHING **BRONCOS** OII FRS Δtt Yds TD Δtt Yds TD L. White 17 79 10 0 G. Green 17 59 14 0 W. Moon 2 18 J. Elway 6 39 15 0 15 R. Rivers 1 3 3 0 G. Lewis 3 2 1 2 S. Sewell 0 4 48 19 **TOTALS** 19 97 15 0 **TOTALS** 31 151 19 2 **PASSING OILERS** Att Cmp Yds **BRONCOS** Att Cmp Yds TD-I TD-I W. Moon J. Elway 257 36 27 325 3-1 33 19 1-1 S Sewell 1 1 10 0-0**TOTALS** 36 27 325 3-1 **TOTALS** 20 267 1-1 RECEIVING **OILERS BRONCOS** Rec TD Rec Yds TD Yds H Jeffires 99 49 C. Kay 8 8 0 I White 5 35 10 0 V Johnson 5 78 44 1 E. Givins 6 111 29 0 D. Russell 1 20 20 0 S. Sharpe D. Hill 2 21 12 3 20 0 C. Duncan 6 40 M. Young 4 85 32 0 11 1 R Nattiel 2 27 23 0 T. Jones 19 19 0 S Sewell 3 28 16 0

INDIVIDUAL DEFENSE (press box stats)

G. Green

TOTALS

1

20 267

0

OILERS – Leading Tackler: A. Smith 6-1-7, L. Lathon 6-1-7. Sacks: None. Int.: R. Johnson 1. FF: B. Orlando 1, A. Smith 1. FR: None.

325

49

BRONCOS – Leading Tackler: C. Dimry 9-0-9, M. Brooks 7-2-9. Sacks: None. Int.: S. Atwater 1. FF: None. FR: J. Davidson 1.

TOTALS

PLAYOFF GAME SUMMARIES

AFC WILD CARD PLAYOFF GAME – 1992 Buffalo 41, Houston 38 (OT) January 3, 1993 • Rich Stadium

Warren Moon threw for 220 yards and four touchdowns in the first half as Houston jumped out to a 28-3 lead. Early in the third quarter, Oilers defensive back Bubba McDowell intercepted Frank Reich's first pass of the second half and returned it 58 yards for a touchdown as the Oilers took a commanding 32-point lead, 35-3. Then, Buffalo started the comeback, advancing 50 yards to score on Davis' 1-yard touchdown run to cut the deficit to 35-10. After a recovered onside kick by the Bills which led to a touchdown, and a 26-yard touchdown pass to wide receiver Andre Reed, the lead was trimmed to 35-24. On the Oilers' ensuing possession, Bills safety Henry Jones intercepted a pass from Moon which led to another touchdown pass from Reich to Reed. Kicker Al Del Greco attempted a field goal to increase the Oilers' lead, but the snap was fumbled. The Bills then scored on a 17-yard touchdown pass, taking the lead 38-35 with three minutes remaining in the game. A last minute drive ending in a 26-yard field goal from Del Greco would send the game into overtime. Early in overtime, Bills defensive back Nate Odomes intercepted a pass from Moon, setting up Steve Christie's 32-yard game-winning field goal.

TEAM	SCORING PLAY	QTR-LEFT
Oilers	H. Jeffires 3 pass from W. Moon (A. Del Greco kick)	1-5:51
Bills	S. Christie 36 field goal	1-1:24
Oilers	W. Slaughter 7 pass from W. Moon (A. Del Greco kick)	2-8:59
Oilers	C. Duncan 26 pass from W. Moon (A. Del Greco kick)	2-4:09
Oilers	H. Jeffires 27 pass from W. Moon (A. Del Greco kick)	2-0:14
Oilers	B. McDowell 58 INT return (A. Del Greco kick)	3-13:19
Bills	K. Davis 1 run (D. Christie, kick)	3-8:52
Bills	D. Beebe 38 pass from F. Reich (D. Christie kick)	3-7:56
Bills	A. Reed 26 pass from F. Reich (D. Christie kick)	3-4:21
Bills	A. Reed 18 pass from F. Reich (D. Christie kick)	3-2:00
Bills	A. Reed 17 pass from F. Reich (D. Christie kick)	4-3:08
Oilers	A. Del Greco 26 field goal	4-0:12
Bills	D. Christie 32 field goal	5-11:54

Missed FG: None Attendance: 75,141

	Bills	Oilers
First downs	19	27
3rd-down conversion-att	8-15-53%	6-14-43%
4th-down conversion-att	2-3-67%	2-3-67%
Total yards	366	429
Rushing yards	98	82
Passing yards	268	347
Passes-compInt.	34-21-1	50-36-2
Punts-avg.	2-35	2-24.5
Punt return yards	0-0	1-7
Kickoff return yards	5-55	4-27
Fumbles-lost	0-0	2-0
Penalties-yards	4-30	4-30
Field goals made-att	2-2	1-1
Time of possession	25:27	37:39

RUSHING									
OILERS	Att	Yds	Lg	TD	BILLS	Att	Yds	Lg	TD
W. Moon	2	7	5	0	T. Thomas	11	26	6	0
L. White	19	75	14	0	K. Davis	13	68	35	1
Montgomery	1	0	0	0	C. Gardner	1	5	5	0
					F. Reich	1	-1	-1	0
TOTALS	22	82	14	0	TOTALS	26	98	35	1

				PAS	SING				
OILERS	Att	Cmp	Yds	TD-I	BILLS	Att	Cmp	Yds	TD-I
W. Moon	50	36	371	4-2	F. Reich	34	21	289	4-1
TOTALS	50	36	371	4-2	TOTALS	34	21	289	4-1

RECEIVING									
OILERS	Rec	Yds	Lg	TD	BILLS	Rec	Yds	Lg	TD
C. Duncan	8	57	26	1	P. Metzelaars	3	43	2	0
W. Slaughter	8	73	18	1	A. Reed	8	136	27	3
H. Jeffires	8	98	32	2	T. Thomas	2	-3	1	0
E. Givins	9	117	27	0	D.Beebe	4	64	38	1
L. Harris	2	15	9	0	J. Lofton	2	24	18	0
L. White	1	11	11	0	K. Davis	2	25	19	0
TOTALS	36	371	32	4	TOTALS	21	289	38	4

INDIVIDUAL DEFENSE (press box stats)

OILERS – Leading Tackler: A. Smith 4-3-7. Sacks: W. Fuller 2.0, S. Jones 1.0. Int.: B. McDowell 1. FF: None. FR: None.

BILLS – Leading Tackler: P. Hansen 10-0-10. Sacks: J. Wright 2.0, P. Hansen 1.0, D. Talley 1.0. Int.: H. Jones 1, N. Odomes 1. FF: D. Talley 1. FR: None.

AFC DIVISIONAL PLAYOFF GAME – 1993 Kansas City 28, Houston 20 January 16, 1994 • Astrodome

Joe Montana threw three second-half touchdown passes, including two just 54 seconds apart in the fourth quarter, to rally the Chiefs past the Oilers. Houston, which entered the game with an 11-game winning streak, jumped out to a 10-0 lead in the opening quarter and still led 13-7 after Al Del Greco's 43-yard field goal with 9:37 remaining in the fourth quarter. But Kansas City marched 71 yards in only 59 seconds, the key play a 38-yard pass interference penalty against Oilers cornerback Cris Dishman, to take the lead for the first time on Montana's 11-yard touchdown pass to J.J. Birden. On the next play from scrimmage, Chiefs linebacker Derrick Thomas sacked Warren Moon, forcing a fumble that defensive tackle Dan Saleaumua recovered at the Oilers' 12-yard line. On third down, Montana's 18-yard touchdown pass to Willie Davis put Kansas City ahead 21-13 with 7:44 left. Houston drove 80 yards to a touchdown to pull within one point with 3:45 to go, but Marcus Allen's 21-yard touchdown run at the 1:55 mark sealed the Oilers' fate.

Kansas City 0 0 7 21 28 **Houston** 10 0 0 10 20

TEAM	SCORING PLAY	QTR-LEFT
Oilers	A. Del Greco 49 field goal	1-11:10
Oilers	C. Brown 2 run (A. Del Greco kick)	1-1:59
Chiefs	K. Cash 7 pass from J. Montana (N. Lowery kick)	3-10:19
Oilers	A. Del Greco 43 field goal	4-9:37
Chiefs	J. Birden 11 pass from J. Montana (N. Lowery kick)	4-8:38
Chiefs	W. Davis 18 pass from J. Montana (N. Lowery kick)	4-7:44
Oilers	E. Givins 7 pass from W. Moon (A. Del Greco kick)	4-3:35
Chiefs	M. Allen 21 run (N. Lowery kick)	4-1:55

Missed FG: None Attendance: 64,011

	Chiefs	Oilers
First downs	18	19
3rd-down conversion-att	6-12-50%	7-15-47%
4th-down conversion-att	0-1-0%	0-1-0%
Total yards	354	277
Rushing yards	71	39
Passing yards	283	238
Passes-compInt.	38-22-2	43-32-1
Punts-avg.	3-45	5-48.6
Punt return yards	4-44	1-12
Kickoff return yards	2-38	3-50
Fumbles-lost	0-0	7-2
Penalties-yards	7-51	3-63
Field goals made-att	0-0	2-2
Time of possession	24:18	35:42

RUSHING									
OILERS	Att	Yds	Lg	TD	CHIEFS	Att	Yds	Lg	TD
W. Moon	3	22	17	0	M. Allen	14	74	21	1
G. Brown	11	17	5	1	D. Krieg	2	-2	-1	0
					K. Anders	1	0	0	0
					J. Montana	1	-1	-1	0
TOTALS	14	39	17	1	TOTALS	18	71	21	1
PASSING									

.....

PASSING									
OILERS	Att	Cmp	Yds	TD-I	CHIEFS	Att	Cmp	Yds	TD-I
W. Moon	43	32	306	1-1	J. Montana	38	22	299	3-2
TOTALS	43	32	306	1-1	TOTALS	38	22	299	3-2

DECENTAL O

RECEIVING									
OILERS	Rec	Yds	Lg	TD	CHIEFS	Rec	Yds	Lg	TD
H. Jeffires	9	88	28	0	J. Birden	6	60	14	1
E. Givins	7	63	15	1	W. Davis	5	96	36	1
G. Wellman	6	80	30	0	K. Cash	4	80	41	1
C. Duncan	6	49	14	0	T. Barnett	2	24	14	0
G. Brown	4	26	12	0	T. McNair	2	9	9	0
					M. Allen	1	12	12	0
					J. Hayes	1	9	9	0
					F. Jones	1	9	9	0
TOTALS	32	306	30	1	TOTALS	22	299	41	3

INDIVIDUAL DEFENSE (press box stats)

OILERS – Leading Tackler: B. Orlando 8-2-10. Sacks: W. Fuller 1.0, L. Lathon 1.0 . Int.: S. Jackson 1, T. Hoage 1. FF: None. FR: None.

CHIEFS – Leading Tackler: A. Lewis 8-0-8, M. Bayless 6-2-8, C. Mincy 6-2-8. Sacks: A. Lewis 2.0, D. Thomas 2.0, B. Thompson 2.0, N. Smith 1.0, J. Phillips 1.0. Int.: C. Mincy 1. FF: None. FR: Saleaumua 1.

PLAYOFF GAME SUMMARIES

AFC WILD CARD PLAYOFF GAME – 1999 Tennessee 22, Buffalo 16 January 8, 2000 • Adelphia Coliseum

One of the most memorable finishes in NFL playoff history gave the Titans the frachise's first playoff win since 1991, a 22-16 stunner over the visiting Buffalo Bills. After Steve Christie kicked a 41-yard field goal to give Buffalo a 16-15 lead with 16 seconds remaining, Kevin Dyson returned a Frank Wycheck lateral on the ensuing kickoff 75 yards for a touchdown with three seconds left in the game. The play, quickly dubbed as the "Music City Miracle," gave Tennessee a 22-16 lead that turned into a victory after Buffalo's last-ditch hopes for a matching return touchdown were thwarted. Eddie George paced Tennessee's offense with a 29-carry, 106-yard performance. The victory, in front of a franchise-record crowd at Adelphia Coliseum, allowed the franchise to advance to the AFC Divisional Playoffs for the first time since 1993. The Titans took a 12-0 lead into intermission, but the Bills stormed back behind two touchdowns from Antowain Smith that gave Buffalo a 13-12 lead with 11:08 remaining. Al Del Greco's 36-yard field goal gave the Titans a 15-13 lead with 1:48 remaining, setting up the game's final dramatic moments.

TEAM	SCORING PLAY	QTR-LEFT
Titans	R. Johnson sacked by J. Kearse for safety	2-11:19
Titans	S. McNair 1 run (A. Del Greco kick)	2-7:55
Titans	A. Del Greco 40 field goal	2-0:00
Bills	A. Smith 4 run (S. Christie kick)	3-12:28
Bills	A. Smith 1 run (Two-pt. attempt failed)	4-11:08
Titans	A. Del Greco 36 field goal	4-1:48
Bills	S. Christie 41 field goal	4-0:16
Titans	K. Dyson 75 kickoff return (A. Del Greco kick)	4-0:03

Missed FG: A. Del Greco 43WL

Attendance: 66,782

	Bills	Titans
First downs	13	16
3rd-down conversion-att	5-13-38%	4-16-25%
4th-down conversion-att	0-0-0%	0-0-0%
Total Yards	219	194
Rushing yards	123	139
Passing yards	96	55
Passes-compInt.	22-10-0	24-13-0
Punts-avg.	8-38.5	7-41
Punt return yards	3-10	6-32
Kickoff return yards	4-73	5-192
Fumbles-lost	2-2	2-1
Penalties-yards	10-59	2-12
Field goals made-att	1-2	2-2
Time of possession	24:54	35:06

RUSHING											
TITANS	Att	Yds	Lg	TD	BILLS	Att	Yds	Lg	TD		
E. George	29	106	9	0	A. Smith	14	79	44	2		
S. McNair	6	19	10	1	J. Linton	5	25	12	0		
R. Thomas	4	14	13	0	T. Thomas	5	10	9	0		
					R. Johnson	3	9	4	0		
TOTALS	39	139	13	1	TOTALS	27	123	44	2		

	PASSING												
TITANS	Att	Cmp	Yds	TD-I	BILLS	Att	Cmp	Yds	TD-I				
S. McNair	24	13	76	0-1	R. Johnson	22	10	131	0-0				
TOTALS	24	13	76	0-1	TOTALS	22	10	131	0-0				

	RECEIVING												
TITANS	Rec	Yds	Lg	TD	BILLS	Rec	Yds	Lg	TD				
F. Wycheck	4	29	14	0	P. Price	5	62	15	0				
J. Harris	4	20	10	0	E. Moulds	3	62	37	0				
E. George	2	4	3	0	S. Gash	1	6	6	0				
C. Sanders	1	11	11	0	B. Collins	1	1	1	0				
Y. Thigpen	1	8	8	0									
K. Dyson	1	4	4	0									
TOTALS	13	76	14	0	TOTALS	10	131	37	0				

INDIVIDUAL DEFENSE (press box stats)

TITANS – Leading Tackler: B. Bishop 6-1-7. Sacks: J. Kearse 2.0, J. Fisk 1.0, S. Rolle 1.0, J. Evans 1.0, K. Holmes 1.0. Int.: None. FF: J. Kearse 1. FR: B. Wortham 1. **BILLS** – Leading Tackler: J. Holecek 10-3-13. Sacks: B. Smith 2.5, P. Hansen 0.5. Int.: A. Winfield 1. FF: K. Schulz 1. FR: P. Hansen 1.

AFC DIVISIONAL PLAYOFF GAME – 1999 Tennessee 19, Indianapolis 16 January 16, 2000 • RCA Dome

Eddie George ran for a franchise playoff-record 162 yards and a touchdown as the Tennessee Titans advanced to their first AFC Championship Game since 1979 with a 19-16 victory over the Indianapolis Colts at the RCA Dome. George's 68-yard touchdown run on the first drive of the third quarter gave the Titans the lead for good, and Tennessee's defense held rookie standout Edgerrin James to only 56 yards rushing on 20 carries. Al Del Greco set franchise post-season records for field goals in a game and a career, kicking two of his four field goals in each half to give him 11 for his career. Indiana native Blaine Bishop led the inspired Tennessee defense with 11 tackles and two passes defensed, and the defensive unit as a whole held Peyton Manning in check, with the second-year signal caller completing only 19 of 43 passes for 227 yards in the loss. The Colts pulled within three points with 1:51 remaining on Manning's 15-yard TD run, but Yancey Thigpen sealed Tennessee's victory by recovering Danny Kight's ensuing onside kick.

 Indianapolis
 3
 6
 0
 7
 16

 Tennessee
 ...
 0
 6
 7
 6
 19

TEAM	SCORING PLAY	QTR-LEFT
Colts	M. Vanderjagt 40 field goal	1-7:13
Titans	A. Del Greco 49 field goal	2-14:56
Colts	M. Vanderjagt 40 field goal	2-5:38
Titans	A. De IGreco 37 field goal	2-3:15
Colts	M.Vanderjagt 34 field goal	2-0:01
Titans	E. George 68 run (A. Del Greco kick)	3-13:19
Titans	A. Del Greco 25 field goal	4-12:57
Titans	A. Del Greco 43 fied goal	4-4:19
Colts	P. Manning 15 run (M. Vanderjagt kick)	4-1:51

Missed FG: None Attendance: 57,097

	Colts	Titans
First downs	19	13
3rd-down conversion-att	5-15-33%	3-14-21%
4th-down conversion-att	0-1-0%	0-0-0%
Total yards	305	309
Rushing yards	78	197
Passing yards	227	112
Passes-compInt.	43-19-0	24-13-0
Punts-avg.	7-48.6	5-52
Punt return yards	2-24	3-49
Kickoff return yards	6-87	2-47
Fumbles-lost	1-0	1-1
Penalties-yards	7-60	9-78
Field goals made-att	3-3	4-4
Time of possession	28:55	31:05

RUSHING											
TITANS	Att	Yds	Lg	TD	COLTS	Att	Yds	Lg	TD		
E. George	26	162	68	1	E. James	20	56	14	0		
S. McNair	7	35	29	0	P. Manning	2	22	15	1		
TOTALS	33	197	68	1	TOTALS	22	78	15	1		

	PASSING													
TITANS	Att	Cmp	Yds	TD-I	COLTS	Att	Cmp	Yds	TD-I					
S. McNair	24	13	112	0-0	P. Manning	43	19	227	0-0					
TOTALS	24	13	112	0-0	TOTALS	43	19	227	0-0					
	RECEIVING													
TITANS	Rec	Yds	Lg	TD	COLTS	Rec	Yds	Lg	TD					
V Th:	_	40	7	_	Milleriieee		0.5	0.5						

TITANS	Rec	Yds	Lg	TD	COLTS	Rec	Yds	Lg	TD
Y. Thigpen	3	19	7	0	M. Harrison	5	65	25	0
F. Wycheck	3	16	6	0	J. Pathon	5	44	13	0
E. George	3	14	6	0	T. Wilkins	4	55	23	0
C. Sanders	2	38	26	0	K. Dilger	2	12	7	0
K. Dyson	2	25	15	0	E.G. Green	1	33	33	0
					M. Pollard	1	10	10	0
					E. James	1	8	8	0
TOTALS	13	112	26	0	TOTALS	19	227	33	0

INDIVIDUAL DEFENSE (press box stats)

TITANS – Leading Tackler: B. Bishop 6-1-7. Sacks: None . Int.: None. FF: D. Sidney 1. FR: None.

COLTS- Leading Tackler: M. Barber 9-1-10. Sacks: None. Int.: None. FF: None. FR: M. Thomas 1.

PLAYOFF GAME SUMMARIES

AFC CHAMPIONSHIP GAME – 1999 Tennessee 33, Jacksonville 14 January 23, 2000 • Alltel Stadium

The Titans advanced to the Super Bowl for the first time in franchise history by defeating the Jacksonville Jaguars for the third time in the same season, 33-14, at Alltel Stadium. Steve McNair ran for 91 yards and two second-half touchdowns, combining with Eddie George for 177 yards rushing on the afternoon. The Titans' defense turned in a dominant performance, forcing six Jacksonville turnovers, including two fumbles and two interceptions from Mark Brunell. Jacksonville led 14-7 on a 33-yard TD run by James Stewart. But the Titans then scored 26 unanswered points, including an Al Del Greco 34-yard field goal that cut the Jaguar lead to 14-10 at halftime. McNair scored on a 1-yard run with 9:24 remaining in the third quarter, and after Mark Brunell was dropped for a safety, Derrick Mason ran the ensuing free kick 80 yards for a touchdown. McNair scored his second touchdown of the game with seven minutes remaining, sealing the 33-14 outcome. The win gave the Titans their first AFC Championship since the AFL-NFL merger, and advanced them to Super Bowl XXXIV against St. Louis.

 Jacksonville
 7
 7
 0
 0
 14

 Tennessee
 ...
 7
 3
 16
 7
 33

TEAM	SCORING PLAY	QTR-LEFT
Jaguars	K. Brady 7 pass from M.Brunell(M. Hollis kick)	1-11:20
Titans	Y. Thigpen 9 pass from S. McNair (A. Del Greco kick)	1-5:30
Jaguars	J. Stewart 33 run (M. Hollis kick)	2-4:36
Titans	A. Del Greco 34 field goal	2-0:20
Titans	S. McNair 1 run (A. Del Greco kick)	3-9:24
Titans	M. Brunell sacked by J. Evans & J. Fisk for safety	3-5:13
Titans	D. Mason 80 kickoff return (A. Del Greco kick)	3-4:56
Titans	S. McNair 1 run (A. Del Greco kick)	4-6:59

Missed FG: None Attendance: 75,206

	Jaguars	Titans
First downs	20	17
3rd-down conversion-att	3-10-30%	3-10-30%
4th-down conversion-att	0-2-0%	0-0-0%
Total yards	360	289
Rushing yards	144	177
Passing yards	216	112
Passes-compInt.	38-19-2	23-14-1
Punts-avg.	3-45.3	5-39.8
Punt return yards	3-2	2-14
Kickoff return yards	6-80	4-174
Fumbles-lost	5-4	5-3
Penalties-yards	9-100	5-39
Field goals made-att	0-0	1-1
Time of possession	28:24	31:36

RUSHING									
TITANS	Att	Yds	Lg	TD	JAGUARS	Att	Yds	Lg	TD
S. McNair	9	91	51	2	F. Taylor	19	110	31	0
E. George	25	86	20	0	J. Stewart	3	35	33	1
					M. Brunell	1	-1	-1	0
TOTALS	34	177	51	2	TOTALS	23	144	33	1

PASSING									
TITANS	Att	Cmp	Yds	TD-I	JAGUARS	Att	Cmp	Yds	TD-I
S. McNair	23	14	112	1-1	M. Brunell	38	19	226	1-2
TOTALS	23	14	112	1-1	TOTALS	38	19	226	1-2

				RECE	IVING				
TITANS	Rec	Yds	Lg	TD	JAGUARS	Rec	Yds	Lg	TD
J. Harris	3	33	15	0	K. McCardell	6	67	18	0
E. George	3	19	15	0	J. Smith	5	92	37	0
I. Byrd	2	19	11	0	K. Brady	5	44	17	1
Y. Thigpen	2	16	9	1	F. Taylor	2	16	9	0
F. Wycheck	2	12	8	0	D. Jones	1	7	7	0
K. Dyson	1	12	1	0					
L. Neal	1	1	1	0					
TOTALS	14	112	15	1	TOTALS	19	226	37	1

INDIVIDUAL DEFENSE (press box stats)

TITANS – Leading Tackler: E. Robinson 6-1-7. Sacks: B. Bishop 1.0, K. Holmes 1.0, J. Evans 0.5, J. Fisk 0.5. Int.: M. Robertson 1, D. Mitchell 1. FF: E. Robinson 2, B. Bishop 1, K. Holmes 1. FR: D. Walker 1, J. Kearse 1, J. Fisk 1.

JAGUARS– Leading Tackler: K. Hardy 6-4-10. Sacks: T. Brackens 1.0. Int.: F. Bryant 1. FF: T. Brackens 1, L Marts 1, K. Hardy 1. FR: L. Marts 1, T. Brackens 1.

SUPER BOWL XXXIV – 1999 St. Louis 23, Tennessee 16 January 30, 2000 • Georgia Dome

The Titans' magical season ended at the Georgia Dome, as receiver Kevin Dyson was stopped just short of the goal line on the game's last play by Rams linebacker Mike Jones in a 23-16 St. Louis victory. The play ended an inspired two-minute drive led by Steve McNair, who broke Super Bowl records for rushing yards by a quarterback in both one game and one play for the Titans. The Rams held a 9-0 lead at halftime, extending their lead to 16-0 on a nine yard TD reception by Torry Holt with 7:20 left in the third quarter. The Titans charged back on two touchdown runs by Eddie George, and tied the score at 16 on a 43-yard Al Del Greco field goal with 2:12 remaining. On the first play of the ensuing drive, Isaac Bruce broke free and scored on a 73-yard touchdown pass from Kurt Warner, giving the Rams a seven-point advantage. McNair then led a 12-play, 87-yard drive that culminated in the completion to Dyson. McNair's prolific day included 64 yards rushing. George, meanwhile, rushed for 95 yards to become the Titans' career playoff rushing leader.

ORING PLAY	QTR-LEFT
/ilkins 27 yd. field goal	1-3:00
/ilkins 29 yd. field goal	2-4:16
/ilkins 28 yd. field goal	2-0:15
olt 9 yd. pass from K. Warner (J. Wilkins kick)	3-7:20
George 1 yd. run (two-pt attempt failed)	3-0:14
George 2 yd. run (A. Del Greco kick)	4-7:21
Greco 43 yd. field goal	4-2:12
ruce 73 yd. pass from K. Warner(J. Wilkins kick)	4-1:54
	DRING PLAY Vilkins 27 yd. field goal Vilkins 29 yd. field goal Vilkins 28 yd. field goal Iolt 9 yd. pass from K. Warner (J. Wilkins kick) George 1 yd. run (two-pt attempt failed) George 2 yd. run (A. Del Greco kick) Greco 43 yd. field goal ruce 73 yd. pass from K. Warner(J. Wilkins kick)

Missed FG: J.Wilkins 34WR, A. Del Greco 47WL, 47B

Attendance: 72,625

	Rams	Titans
First downs	23	27
3rd-down conversion-att	5-12-42%	6-13-46%
4th-down conversion-att	0-1-0%	1-1-100%
Total yards	436	367
Rushing yards	29	159
Passing yards	407	208
Passes-compInt.	45-24-0	36-22-0
Punts-avg.	2-38.2	3-43
Punt return yards	2-8	1-1
Kickoff return yards	4-55	5-122
Fumbles-lost	2-0	1-0
Penalties-yards	8-60	7-45
Field goals made-att	3-4	1-3
Time of possession	23:34	36:26

RUSHING									
TITANS	Att	Yds	Lg	TD	RAMS	Att	Yds	Lg	TD
E. George	28	95	13	2	M. Faulk	10	17	4	0
S. McNair	8	64	23	0	R. Holcombe	1	11	11	0
					K. Warner	1	1	1	0
					M. Horan	1	0	0	0
TOTALS	36	159	23	2	TOTALS	13	29	11	0
PASSING									

TITANS	Att	Cmp	Yds	TD-I	RAMS	Att	Cmp	Yds	TD-I
S. McNair	36	22	214	0-0	K. Warner	45	24	414	2-0
TOTALS	36	22	214	0-0	TOTALS	45	24	414	2-0
				RECE	IVING				
TITANS	Rec	Yds	Lg	TD	RAMS	Rec	Yds	Lg	TD
J. Harris	7	64	21	0	T. Holt	7	109	32	1
F Wychack	5	35	13	Λ	I Bruce	6	162	73	1

IIIANS	Rec	ras	Lg	עו	RAIVIS	Rec	ras	Lg	עו
J. Harris	7	64	21	0	T. Holt	7	109	32	1
F. Wycheck	5	35	13	0	I. Bruce	6	162	73	1
K. Dyson	4	41	16	0	M. Faulk	5	90	52	0
E. George	2	35	32	0	A. Hakim	1	17	17	0
I. Byrd	2	21	21	0	E. Conwell	1	16	16	0
D. Mason	2	18	9	0	R. Proehl	1	11	11	0
					R. Williams	1	9	9	0
					R. Holcombe	1	1	1	0
					F. Miller	1	-1	-1	0
TOTALS	22	214	32	0	TOTALS	24	414	73	2

INDIVIDUAL DEFENSE (press box stats)

TITANS – Leading Tackler: B. Bishop 4-1-5, A. Dorsett 1-4-5. Sacks: J. Fisk 1.0. Int.: None. FF: None. FR: None.

RAMS—Leading Tackler: B. Jenkins 9-3-12. Sacks: K. Carter 1.0. Int.: None. FF: B. Jenkins 1. FR: None.

PLAYOFF GAME SUMMARIES

AFC DIVISIONAL PLAYOFF GAME – 2000 Baltimore 24, Tennessee 10 January 7, 2001 • Adelphia Coliseum

The Baltimore Ravens used big plays on defense and special teams to advance to the AFC Championship Game with a 24-10 victory over the Tennessee Titans at Adelphia Coliseum. Anthony Mitchell returned a blocked AI Del Greco field goal attempt 90 yards for a touchdown to break a 10-10 tie, and NFL Defensive Player of the Year Ray Lewis returned an interception 50 yards for a touchdown to seal Baltimore's win with 6:41 remaining in the fourth quarter. The Titans took control of the game early, as Eddie George capped off an opening drive that spanned 11 plays and 58 yards with a two-yard touchdown run. Regardless of the final score, it was a dominant performance by the Tennessee defense, as they held the Ravens to six first downs, 134 total yards, and only five completions by Baltimore quarterback Trent Dilfer. Offensively, the Titans dominated Baltimore in first downs (23 to 6), rushing yards (126 to 49) and passing yards (191 to 85), but Baltimore's big plays were ultimately too much to overcome. The loss ended the Titans' reign as AFC Champions and their season at 13-4.

Baltimore 0 7 3 14 24 **Tennessee** 7 0 3 0 10

TEAM	SCORING PLAY	QTR-LEFT
Titans	E. George 2 run (A. Del Greco kick)	1-7:43
Ravens	Ja. Lewis 1 run (M. Stover kick)	2-9:46
Titans	A. Del Greco 21 field goal	3-8:14
Ravens	M. Stover 38 field goal	3-3:05
Ravens	A. Mitchell 90 field goal return (M. Stover kick)	4-12:12
Ravens	R. Lewis 50 interception return (M. Stover kick)	4-6:41

Missed FG: A. Del Greco 45B, 31LU, 37B

Attendance: 68,527

	Ravens	Titans
First downs	6	23
3rd-down conversion-att	2-11-18%	5-16-31%
4th-down conversion-att	0-0-0%	0-2-0%
Total yards	134	317
Rushing yards	49	126
Passing yards	85	191
Passes-compInt.	17-5-0	47-25-1
Punts-avg.	8-27.6	5-37.8
Punt return yards	1-4	2-5
Kickoff return yards	3-69	4-55
Fumbles-lost	0-0	0-0
Penalties-yards	7-50	6-55
Field goals made-att	1-1	1-4
Time of possession	19:31	40:29

RUSHING										
TITANS	Att	Yds	Lg	TD	RAVENS	Att	Yds	Lg	TD	
E. George	27	91	15	1	Ja. Lewis	17	47	14	1	
S. McNair	5	31	11	0	T. Dilfer	4	1	4	0	
R. Thomas	1	4	4	0	Je. Lewis	1	1	1	0	
					S. Gash	1	0	0	0	
TOTALS	33	126	15	1	TOTALS	23	49	14	1	

PASSING											
TITANS	Att	Cmp	Yds	TD-I	RAVENS	Att	Cmp	Yds	TD-I		
S. McNair	46	24	176	0-1	T. Dilfer	16	5	117	0-0		
N. O'Donnell	1	1	19	0-0	T. Banks	1	0	0	0-0		
TOTALS	47	25	195	0-1	TOTALS	17	5	117	0-0		

RECEIVING										
TITANS	Rec	Yds	Lg	TD	RAVENS	Rec	Yds	Lg	TD	
E. George	8	5	10	0	Q. Ismail	3	53	33	0	
D. Mason	7	88	19	0	S. Sharpe	1	56	56	0	
F. Wycheck	5	31	13	0	B. Stokley	1	8	8	0	
Y. Thigpen	3	25	11	0						
E. Kinney	1	9	9	0						
S. McNair	1	-10	-10	0						
TOTALS	25	195	19	0	TOTALS	5	117	56	0	

INDIVIDUAL DEFENSE (press box stats)

TITANS – Leading Tackler: R. Godfrey 7-2-9. Sacks: R. Godfrey 1.0, J. Fisk 1.0, H. Ford 1.0. Int.: None. FF: None. FR: None.

RAVENS – Leading Tackler: R. Lewis 9-3-12. Sacks: S. Adams 1.0. Int.: R. Lewis 1. FF: None. FR: None.

AFC DIVISIONAL PLAYOFF GAME – 2002 Tennessee 34, Pittsburgh 31 (OT) January 11, 2003 • Adelphia Coliseum

Joe Nedney got a chance for redemption and made a 26-yard field goal 2:15 into overtime that gave the Titans a bruising 34-31 playoff victory over the Pittsburgh Steelers. The kick was the result of a penalty on the previous play by cornerback Dewayne Washington. He drew a 5-yard flag for running into Nedney, giving the kicker another chance after he hooked a 31-yard attempt wide right. Titans quarterback Steve McNair passed for 338 yards and two touchdowns in the game, while tight end Frank Wycheck set a career high with 123 yards on 10 receptions. The Titans scored the game's first 14 points on McNair and Eddie George runs before the Steelers responded with 20 unanswered points. Wycheck and Erron Kinney each caught touchdown passes in the second half. Nedney's game-winner gave the Titans their first victory in four playoff games against Pittsburgh and propelled them into the AFC Championship Game at Oakland.

Pittsburgh0	13	7	11	0	31
Tennessee 14	0	14	3	3	34

TEAM	SCORING PLAY	QTR-LEFT
Titans	S. McNair 8 run (J. Nedney kick)	1-11:01
Titans	E. George 1 run (J. Nedney kick)	1-0:17
Steelers	H. Ward 8 pass from T. Maddox (J. Reed kick)	2-9:29
Steelers	J. Reed 30 field goal	2-6:47
Steelers	J. Reed 39 field goal	2-0:00
Steelers	A. Zereoue 31 run (J. Reed kick)	3-14:37
Titans	F. Wycheck 7 pass from S.McNair (J. Nedney kick)	3-9:37
Titans	E. Kinney 2 pass frpm S. McNair (J. Nedney kick)	3-4:38
Steelers	H. Ward 21 pass from T. Maddox (H. Ward to P. Burress pass	4-10:09
Steelers	J. Reed 40 yd. field goal	4-8:30
Titans	J. Nedney 42 yd. field goal	4-5:40
Titans	J. Nedney 26 yd. field goal	5-12:45

Missed FG: J. Reed 44WL, J. Nedney 48WR

Attendance: 68,809

	Steelers	Titans
First downs	21	29
3rd-down conversion-att	4-14-29%	12-18-67%
4th-down conversion-att	0-0-0%	1-1-100%
Total yards	324	430
Rushing yards	67	99
Passing yards	257	331
Passes-compInt.	42-21-1	45-27-2
Punts-avg.	6-31.8	4-28.8
Punt return yards	2-14	1-9
Kickoff return yards	6-138	7-116
Fumbles-lost	0-0	2-2
Penalties-yards	6-41	8-92
Field goals made-att	3-4	2-3
Time of possession	24:43	37:32

RUSHING **TITANS STEELERS** E. George 15 33 A. Zereoue 14 49 31 S. McNair 8 29 8 A. Randle El 1 11 11 0 D. Mason 2 20 16 0 J. Bettis 3 6 4 0 R. Holcombe 11 17 H. Ward 11 TOTALS 67 36 99 16 **TOTALS** 20

PASSING										
TITANS	Att	Cmp	Yds	TD-I	STEELERS	Att	Cmp	Yds	TD-I	
S. McNair	44	27	338	2-2	T. Maddox	41	21	266	2-1	
N. O'Donnell	1	0	0	0-0	A. Randle El	1	0	0	0-0	
TOTALS	45	27	338	2-0	TOTALS	42	21	266	2-1	

DECEIVING

RECEIVING										
TITANS	Rec	Yds	Lg	TD	STEELERS	Rec	Yds	Lg	TD	
F. Wycheck	10	123	39	1	H. Ward	7	82	21	2	
D. Bennett	7	85	20	0	A. Randle El	4	53	30	0	
D. Mason	5	47	18	0	T. Mathis	3	40	22	0	
J. McCareins	2	53	31	0	P. Burress	2	62	40	0	
E. Kinney	2	20	18	1	D. Kreider	2	14	8	0	
R. Holcombe	1	10	10	0	A. Zereoue	2	10	6	0	
					C. Ma'afala	1	5	5	0	
TOTALS	27	338	39	2	TOTALS	21	266	40	2	

INDIVIDUAL DEFENSE (press box stats)

TITANS – Leading Tackler: K. Bulluck 5-4-9. Sacks: D. Mitchell 1.0 . Int.: S. Rolle 1. FF: None. FR: None.

STEELERS – Leading Tackler: L. Flowers 9-2-11, L. Foote 7-4-11. Sacks: K. Von Oelhoffen 1.0. Int.: D. Townsend 1, C. Scott 1. FF: C. Hampton 1. FR: L. Flowers 1, A. Smith 1.

PLAYOFF GAME SUMMARIES

AFC CHAMPIONSHIP GAME – 2002 Oakland 41, Tennessee 24 January 19, 2003 • Network Associates Stadium

The Raiders scored 14 unanswered points in the fourth quarter, closing out the Titans 41-24 to advance to Super Bowl XXXVII against Tampa Bay. Steve McNair's second rushing touchdown of the game pulled Tennessee within 27-24 at the end of the third quarter, but Rich Gannon scored on a 2-yard run and Zack Crockett added a 7-yard scoring run, ending a drive that consumed 6:29 on the clock late in the contest. The game's momentum changed before halftime when Oakland turned back-to-back fumbles by Tennessee into 10 points to close out the first half, taking a 24-17 lead at intermission. The Titans had scored 10 unanswered points to take their first lead of the game, 17-14, on McNair's 9-yard rushing touchdown. But a fumble by Robert Holcombe turned into a 1-yard touchdown pass from Gannon to Doug Jolley two plays later. Then John Simon fumbled the ensuing kickoff which Sebastian Janikowski turned into a 43-yard field goal as time expired at intermission.

TEAM	SCORING PLAY	QTR-LEFT
Raiders	J. Porter 3 pass from R. Gannon (S. Janikowski kick)	1-10:59
Titans	D. Bennett 33 pass from S. McNair (J. Nedney kick)	1-5:59
Raiders	C. Garner 12 pass from R. Gannon (S. Janikowski kick)	1-2:47
Titans	J. Nedney 29 field goal	2-12:39
Titans	S. McNair 9 run (J. Nedney kick)	2-2:47
Raiders	S. Jolley 1 pass from R. Gannon (S. Janikowski kick)	2-1:00
Raiders	S. Janikowski 43 field goal	2-0:00
Raiders	S. Janikowski 32 field goal	3-4:29
Titans	S. McNair 13 run (C. Hentrich kick)	3-0:31
Raiders	R. Gannon 2 run (S. Janikowski kick)	4-11:27
Raiders	Z. Crockett 7 run (S. Janikowski kick)	4-3:25

Missed FG: None Attendance: 62,544

	Raiders	Titans
First downs	25	28
3rd-down conversion-att	4-9-44%	6-12-50%
4th-down conversion-att	0-0-0%	0-2-0%
Total yards	375	312
Rushing yards	89	138
Passing yards	286	174
Passes-compInt.	41-29-0	36-21-0
Punts-avg.	3-40	3-32.0
Punt return yards	0-0	1-11
Kickoff return yards	5-143	7-131
Fumbles-lost	3-1	2-2
Penalties-yards	14-127	7-60
Field goals made-att	2-2	1-1
Time of possession	26:25	33:35

RUSHING										
TITANS	Att	Yds	Lg	TD	RAIDERS	Att	Yds	Lg	TD	
E. George	15	67	17	0	R. Gannon	8	41	14	1	
S. McNair	5	53	16	2	C. Garner	7	36	18	0	
R. Holcombe	9	24	7	0	Z. Crockett	1	7	7	1	
C. Hentrich	1	-6	-6	0	T. Wheatley	1	5	5	0	
TOTALS	30	138	17	2	TOTALS	17	89	18	2	
				D4.0	01110					

FASSING											
TITANS	Att	Cmp	Yds	TD-I	RAIDERS	Att	Cmp	Yds	TD-I		
S. McNair	36	21	194	1-0	R. Gannon	41	29	286	3-0		
TOTALS	36	21	194	1-0	TOTALS	41	29	286	3-0		

RECEIVING										
TITANS	Rec	Yds	Lg	TD	RAIDERS	Rec	Yds	Lg	TD	
D. Mason	5	41	14	0	T. Brown	9	73	14	0	
R. Holcombe	5	25	9	0	C. Garner	7	55	17	1	
F. Wycheck	4	41	18	0	J. Rice	5	79	29	0	
D. Bennett	3	58	33	1	J. Porter	4	52	31	1	
E. Kinney	2	15	14	0	D. Jolley	3	13	7	1	
E. George	1	9	9	0	J. Ritchie	1	14	14	0	
E. Berlin	1	5	5	0						
TOTALS	21	194	33	1	TOTALS	29	286	31	3	

INDIVIDUAL DEFENSE (press box stats)

TITANS – Leading Tackler: D. Mitchell 7-1-8. Sacks: None. Int.: None. FF: T. Williams 1, K. Carter 1. FR: S. Rolle 1.

RAIDERS – Leading Tackler: E. Barton 7-1-8, C. Woodson 5-3-8. Sacks: N. Harris 1, J. Parrella 1. Int.: None. FF: E. Barton 1. FR: A. Dorsett 1.

AFC WILD CARD PLAYOFF GAME – 2003 Tennessee 20, Baltimore 17 January 3, 2004 – M&T Bank Stadium

NFL career scoring leader Gary Anderson kicked a 46-yard field goal with 29 seconds left after a courageous effort by a limping Steve McNair, giving the Titans a 20-17 victory in the first-round AFC Wild Card playoff game. McNair, named the league's co-MVP just 24 hours before kickoff, engineered an eight-play, 35-yard drive to set up the winning kick, and Eddie George finished with 88 yards on 25 carries, despite playing with a dislocated shoulder in the second half. In the process, Tennessee snapped a five-game losing streak against the Ravens. The Titans held 2003 NFL rushing champion Jamal Lewis to a season-low 35 yards. The Titans got the better of Ravens line-backer Ray Lewis, the AP NFL Defensive Player of the Year. George ran repeatedly at him all game, dispelling any myth that Lewis owned the 1-on-1 battle. The Titans took a 14-10 lead in the third quarter when McNair threw a 49-yard touchdown pass to Justin McCareins. Tennessee took a 7-0 lead in the first quarter on Chris Brown's first career touchdown from six yards out. The Titans held Lewis to 12 yards rushing on seven carries in the first half and outgained Baltimore 108-15 in the first quarter.

Tennessee 7	0	7	6	20
Baltimore	3	0	7	17

TEAM	SCORING PLAY	QTR-LEFT
Titans	C. Brown 6 run (G. Anderson kick)	1-8:54
Ravens	W. Demps 56 interception return (M. Stover kick)	1-6:12
Ravens	M. Stover 43 field goal	2-1:55
Titans	J. McCareins 49 pass from S. McNair (G. Anderson kick)	3-7:59
Titans	G. Anderson 45 field goal	4-9:13
Ravens	T. Heap 35 pass from A. Wright (M. Stover kick)	4-4:30
Titans	G. Anderson 46 field goal	4-0:29

Missed FG: None Attendance: 69,452

	Ravens	Titans
First downs	12	16
3rd-down conversion-att	3-12-25%	6-15-40%
4th-down conversion-att	0-0-0%	0-0-0%
Total yards	255	324
Rushing yards	54	165
Passing yards	201	159
Passes-compInt.	37-20-2	23-14-3
Punts-avg.	8-48,8	6-44.7
Punt return yards	2-2	6-70
Kickoff return yards	4-79	4-61
Fumbles-lost	1-0	0-0
Penalties-yards	8-70	6-55
Field goals made-att	1-1	2-2
Time of possession	24:52	35:08

ı	RUSHING											
	TITANS	Att	Yds	Lg	TD	RAVENS	Att	Yds	Lg	TD		
	E. George	25	88	13	0	J. Lewis	14	35	8	0		
	C. Brown	11	61	16	1	 A. Wright 	2	19	11	0		
	S. McNair	4	16	9	0							
	TOTALS	40	165	16	1	TOTALS	16	54	11	0		
	PASSING											

.....

PASSING											
TITANS	Att	Cmp	Yds	TD-I	RAVENS	Att	Cmp	Yds	TD-I		
S. McNair	23	14	159	1-3	A. Wright	37	20	214	1-2		
TOTALS	23	12	159	1-3	TOTALS	37	20	214	1-2		

RECEIVING											
TITANS	Rec	Yds	Lg	TD	RAVENS	Rec	Yds	Lg	TD		
D. Mason	3	28	12	0	T. Taylor	7	82	30	0		
J. McCareins	2	62	49	1	T. Heap	6	80	35	1		
F. Wycheck	2	17	14	0	C. Taylor	2	19	16	0		
E. Kinney	2	12	6	0	T. Jones	2	16	9	0		
E. George	2	9	6	0	J. Lewis	2	4	6	0		
D. Bennett	1	17	17	0	M. Robinson	1	13	13	0		
T. Calico	1	12	12	0							
C. Brown	1	2	2	0							
TOTALS	14	159	49	1	TOTALS	20	214	35	1		

INDIVIDUAL DEFENSE (press box stats)

TITANS – Leading Tackler: K. Bulluck 8-0-8. Sacks: A. Haynesworth 1.0, K. Carter 1. Int.: S. Rolle 1, A. Dyson 1. FF: None. FR: None.

RAVENS – Leading Tackler: R. Lewis 11-6-17. Sacks: None. Int.: W. Demps 1, C. McAlister 1, E. Reed 1. FF: None. FR: None.

Playoff History Tennessee Titans 2021 Media Guide

PLAYOFF GAME SUMMARIES

AFC DIVISIONAL PLAYOFF GAME - 2003 New England 17, Tennessee 14 January 10, 2004 - Gillette Stadium

NFL co-MVP Steve McNair almost single-handedly took Tennessee downfield in the final minutes. But the man playing with a cracked bone spur in his left ankle saw his final pass fall in and out of the hands of Drew Bennett with 1:45 remaining in a 17-14 playoff loss to the eventual Super Bowl champion New England Patriots. The Titans (13-5) were trying to return to the AFC Championship for the third time in five seasons, and McNair nearly got them there. He tied the game with an 11-yard touchdown pass to Derrick Mason in the third quarter on a drive in which he was a perfect five of five for 59 yards. But the Titans came up just short on the final drive that included a pair of controversial calls against Tennessee. The game-time temperature at kickoff was four degrees with a wind-chill of minus 10. Winds were blowing at 10 mph. It marked the coldest game in both Patriots and Titans history. Rookie running back Chris Brown scored his second career touchdown - and second of the post-season - when he crossed the end zone from five yards out to tie the game at 7 in the first quarter.

Tennessee7 New England 7

TEAM	SCORING PLAY	QTR-LEFT
Patriots	B. Johnson 41pass from T. Brady (A. Vinatieri kick)	1-10:59
Titans	C. Brown 5 run (G. Anderson kick)	1-7:31
Patriots	A. Smith 1 run (A. Vinatieri kick)	2-13:46
Titans	D. Mason 11 pass from S. McNair (G. Anderson kick)	3-4:14
Patriots	A. Vinatieri 46 yd. field goal	4-4:06

Missed FG: G. Anderson 31B, A. Vinatieri 44WL

Attendance: 68,436

	Patriots	Titans
First downs	18	16
3rd-down conversion-att	7-16-44%	7-13-54%
4th-down conversion-att	2-3-67%	0-1-0%
Total yards	297	284
Rushing yards	96	84
Passing yards	201	200
Passes-compInt.	41-21-0	26-18-1
Punts-avg.	4-27.0	4-34.0
Punt return yards	1-9	0-0
Kickoff return yards	3-48	4-92
Fumbles-lost	1-1	0-0
Penalties-yards	2-14	9-55
Field goals made-att	1-2	0-1
Time of possession	28:02	31:58

RUSHING											
TITANS	Att	Yds	Lg	TD	PATRIOTS	Att	Yds	Lg	TD		
E. George	16	48	9	0	A. Smith	16	69	17	1		
C. Brown	7	35	13	1	K. Faulk	5	22	8	0		
S. McNair	2	11	12	0	T. Brady	5	5	5	0		
F. Wycheck	1	-10	-10	0	L. Centers	1	0	0	0		
TOTALS	26	84	13	1	TOTALS	27	96	17	1		

PASSING											
TITANS	Att	Cmp	Yds	TD-I	PATRIOTS	Att	Cmp	Yds	TD-I		
S. McNair	26	18	210	1-1	T. Brady	41	21	201	1-0		
TOTALS	26	18	210	1-1	TOTALS	41	21	201	1-0		

RECEIVING										
TITANS	Rec	Yds	Lg	TD	PATRIOTS	Rec	Yds	Lg	TD	
D. Mason	7	90	28	1	D. Givens	4	26	8	0	
D. Bennett	3	48	24	0	C. Fauria	3	42	19	0	
J. McCareins	2	21	11	0	K. Faulk	3	31	19	0	
F. Wycheck	2	9	6	0	D. Branch	3	10	6	0	
E. George	2	7	4	0	B. Johnson	2	55	41	1	
T. Calico	1	30	30	0	T. Brown	2	11	7	0	
E. Kinney	1	5	5	0	D. Ward	1	22	22	0	
					L. Centers	1	4	4	0	
					A. Smith	1	1	1	0	
					D. Graham	1	-1	-1	0	
TOTALS	18	210	30	1	TOTALS	21	201	41	1	

INDIVIDUAL DEFENSE (press box stats)

TITANS - Leading Tackler: P. Sirmon 9-3-12. Sacks: None. Int.: None. FF: K. Carter 1. FR: C Hall 1

PATRIOTS - Leading Tackler: T. Bruschi 5-4-9. Sacks: W. McGinest 2.0, M. Vrabel 1.0. Int.: R. Harrison 1. FF: None. FR: None.

AFC WILD CARD - 2007 Chargers 17, Titans 6 January 6, 2008 - Qualcomm Stadium

A pair of Rob Bironas field goals and a defense that held San Diego to 94 first-half yards enabled the Titans to take a 6-0 halftime lead in their first playoff game in four years. But San Diego scored 17 unanswered points in the second half, exploding for 256 yards, in a 17-6 victory at Qualcomm Stadium. Running back LaDainian Tomlinson was held to 42 yards, but got to celebrate the first playoff victory in three tries in his brilliant career. The Titans bottled up Tomlinson, the two-time NFL rushing champion, and dared quarterback Philip Rivers to beat them. The second-year starter did just that, throwing a 25-yard touchdown pass to Vincent Jackson late in the third quarter that gave San Diego its first lead at 10-6. Tomlinson finally found the end zone midway through the fourth quarter on a fourth-down leap over the pile from inside the 1-yard line that survived a video replay. Tennessee's defense dominated in the first half, holding San Diego to just 10 total yards and without a first down in the first quarter.

Tennnessee 3 3 0 0 10 San Diego 0

TEAM	SCORING PLAY	QTR-LEFT
Titans	R. Bironas 30 field goal	1- 9:37
Titans	R. Bironas 44 field goal	2- 0:00
Chargers	N. Kaeding 20 field goal	3- 9:41
Chargers	V. Jackson 25 pass from P. Rivers (N. Kaeding kick)	3- 2:35
Chargers	L. Tomlinson 1 run (N. Kaeding kick)	4- 8:45

Missed FG: Kaeding, SD (45WR); Bironas, Tenn. (38WL)

Attendance: 65,640

	Titans	Chargers
First downs	15	17
3rd-down conversion-att	9-16-56%	8-15-53%
4th-down conversion-att	0-0-0%	1-1-100%
Total yards	248	350
Rushing yards	119	68
Passing yards	129	282
Passes-compInt.	29-16-1	30-19-1
Sacked-yards	3-9	1-10
Punts-avg.	5-39.6	4-40.8
Punt return yards	2-15	2-12
Kickoff return yards	4-71	2-40
Fumbles-lost	1-1	1-0
Penalties-yards	6-38	5-53
Field goals made-att	2-3	1-2
Time of possession	27:41	32:19

RUSHING											
TITANS	Att	Yds	Lg	TD	CHARGERS	Att	Yds	Lg	TD		
L. White	19	69	13	0	L. Tomlinson	21	42	12	1		
A. Hall	3	14	11	0	M. Turner	9	28	11	0		
C. Brown	4	13	5	0	P. Rivers	2	-2	-1	0		
V. Young	2	12	9	0							
C. Davis	1	11	11	0							
C. Henry	1	0	0	0							
TOTALS	30	119	13	0	TOTALS	32	68	12	1		

PASSING											
TITANS	Att	Cmp	Yds	TD-I	CHARGERS	Att	Cmp	Yds	TD-I		
V. Young	29	16	138	0-1	P. Rivers	30	19	292	1-1		
TOTALS	29	16	138	0-1 TOTALS		30	19	292	1-1		
RECEIVING											
TITANS	Rec	Yds	Lg	TD	CHARGERS	Rec	Yds	Lg	TD		
				RECE	EIVING						

KEOLIVIIIO											
TITANS	Rec	Yds	Lg	TD	CHARGERS	Rec	Yds	Lg	TD		
B. Troupe	3	44	26	0	C. Chambers	6	121	39	0		
E. Moulds	3	18	10	0	V. Jackson	5	114	34	1		
B. Hartsock	3	16	6	0	L. Tomlinson	3	19	9	0		
B. Ealy	2	17	9	0	B. Manumaleuna	2	18	9	0		
C. Davis	2	11	7	0	A. Gates	2	15	16	0		
J. Gage	1	19	19	0	C. Davis	1	5	5	0		
A. Hall	1	16	16	0							
L. White	1	-3	-3	0							
TOTALS	16	138	26	0	TOTALS	19	292	39	1		

INDIVIDUAL DEFENSE

(Opponents - press box stats; Titans - coaching stats)

TITANS - Leading Tackler: K. Bulluck 10-8-2. Sacks: C. Finnegan 1-10. Int.: C. Finnegan 1. FF: C. Finnegan 1. FR: None.

CHARGERS - Leading Tackler: S. Phillips 10-9-1. Sacks: S. Merriman 1-4, J. Cesaire 1-3, L. Castillo 1-2. Int.: D. Florence 1. FF: S. Merriman 1. FR: S. Phillips 1.

PLAYOFF GAME SUMMARIES

AFC DIVISIONAL GAME - 2008 Titans 10, Ravens 13 Saturday, Jan. 10, 2009 • LP Field

Matt Stover connected on a 43-yard field goal with under a minute to play that proved to the difference as the Ravens defeated the Titans 13-10 in a Divisional Round playoff game at LP Field. Despite being outgained 391-211 in totals yards and gaining nine first downs to Tennessee's 21, Baltimore forced three turnovers, all as the Titans were driving inside the Ravens' 30-yard line. Receiver Justin Gage caught a career-high 10 balls for 135 yards, second in his career only to his 147-yard effort in Jacksonville earlier in the season. The Titans were held without a sack for the first time since Week 8. It marked only the third time all season that the Titans did not force a turnover. Defensively, Tennessee held a Baltimore rushing attack averaging four yards-per-carry to 50 yards on 30 carries. Chris Johnson rushed for 72 yards in the first quarter before leaving the game with an injured ankle.

 Baltimore
 7
 0
 0
 6
 13

 Tennessee
 7
 0
 0
 3
 10

TEAM	SCORING PLAY	QTR-LEFT
Titans	C. Johnson 8 run (R. Bironas kick)	1- 4:38
Ravens	D. Mason 48 pass from J. Flacco (M. Stover kick)	1- 1:20
Ravens	M. Stover 21 field goal	4-14:10
Titans	R. Bironas 27 field goal	4- 4:23
Ravens	M. Stover 43 field goal	4- 0:53

Missed FG: R. Bironas, Tenn. (51WL)

Attendance: 69,143

	Ravens	Titans
First downs	9	21
3rd-down conversion-att	3-13-23%	4-14-29%
4th-down conversion-att	0-0-0%	0-2-0%
Total yards	211	391
Rushing yards	50	116
Passing yards	161	275
Passes-compInt.	22-11-0	42-26-1
Sacked-yards	0-0	1-6
Punts-avg.	8-42.8	4-53.3
Punt return yards	1-29	3-8
Kickoff return yards	1-15	4-104
Fumbles-lost	0-0	5-2
Penalties-yards	8-40	12-89
Field goals made-att	2-2	1-2
Time of possession	25:53	34:07

	RUSHING									
RAVENS	Att	Yds	Lg	TD	TITANS	Att	Yds	Lg	TD	
W. McGahee	12	32	11	0	C. Johnson	11	72	32	1	
L. McClain	12	12	8	0	L. White	15	45	12	0	
J. Flacco	5	5	3	0	K. Collins	1	0	0	0	
L. Neal	1	1	1	0	Q. Ganther	1	-1	-1	0	
TOTALS	30	50	11	0	TOTALS	28	116	32	1	

PASSING										
RAVENS	Att	Cmp	Yd	TD-I	TITANS	Att	Cmp	Yd	TD-I	
J. Flacco	22	11	161	1-0	K. Collins	42	26	281	0-1	
TOTALS	22	11	161	1-0	TOTALS	42	26	281	0-1	

RECEIVING										
RAVENS	Rec	Yds	Lg	TD	TITANS	Rec	Yds	Lg	TD	
D. Mason	5	78	48	1	J. Gage	10	135	24	0	
M. Clayton	2	45	37	0	L. White	4	35	19	0	
T. Heap	1	23	23	0	B. Scaife	4	23	14	0	
L. Neal	1	7	7	0	J. McCareins	2	24	17	0	
D. Wilcox	1	4	4	0	B. Jones	2	16	11	0	
W. McGahee	1	4	4	0	 A. Crumpler 	2	9	7	0	
					C. Johnson	1	28	28	0	
					A. Hall	1	11	11	0	
TOTALS	11	161	48	1	TOTALS	26	281	28	0	

INDIVIDUAL DEFENSE

(Titans - Coaching Stats; Opponents - Press Box Stats)

TITANS – Leading Tacklers: Bulluck 8-5-3. Sacks: None. Int.: None. FF: None. FR: None.

RAVENS – Leading Tacklers: R. Lewis 11-8-3, B. Scott 11-9-2. Sacks: T. Suggs 1. Int.: S. Rolle 1. FF: Johnson 1, Leonhard 1, Lewis 1. FR: Leonhard 1, Washington 1.

PLAYOFF GAME SUMMARIES



Titans 22, Chiefs 21

Wild Card • Saturday, Jan. 6, 2018 • 3:35 p.m. CT • Arrowhead Stadium



GAME RECAP

In Week 1 of the 2017 playoffs, the Titans traveled to Kansas City to face the Chiefs on Wild Card weekend. Tennessee scored 19 unanswered points in the second half and did not allow the Chiefs to score in the third or fourth quarter, as the Titans won by a score of 22-21 and advanced to the Divisional Round.

Both the Chiefs and Titans punted on their opening possessions. On Kansas City's second possession, Chiefs QB Alex Smith drove his offense down the field with help by a 45-yard reception from Chiefs WR Tyreek Hill and a 27-yard reception from Chiefs TE Travis Kelce. On second-and-one from the Tennessee one-yard line, Chiefs RB Kareem Hunt ran up the middle for a one-yard touchdown and a 7-0 Chiefs lead. On the following Kansas City possession, the Chiefs doubled their lead as Smith hit Kelce for a 13-yard touchdown to put Kansas City up, 14-0.

With the Titans offense driving in the second quarter, QB Marcus Mariota had the ball on the Kansas City 21-yard line. On second-and-10, he threw an interception to Chiefs CB Marcus Peters who returned the pick for 28 yards. However, the Tennessee defense came up big as Kansas City couldn't capitalize and was forced to punt. As the Titans regained possession, Mariota connected with TE Delanie Walker for a 22-yard reception and WR Corey Davis for an 11-yard catch. The Titans entered field goal range and got on the board with a 49-yard kick, 14-3 Chiefs. Kansas City took the field and strung together a 79-yard scoring drive that culminated in a 14-yard touchdown pass from Smith to Chiefs WR Demarcus Robinson with three seconds left to play in the second quarter. Kansas City took a 21-3 lead into halftime.

On the Titans' first drive of the second half, Mariota led the offense into the red zone after he rushed for two first downs and RB **Derrick Henry** contributed both a 29-yard receiving and 12-yard rushing first down. On third-and-six from the Kansas City six-yard line, Mariota's pass was deflected by Chiefs CB **Darrelle Revis**, but it bounced back into Mariota's hands and he ran it in for a touchdown. Mariota became the first quarterback to catch a touchdown pass in a playoff game since the 1970 AFC-NFC merger, and he also became the first quarterback in league history to complete a touchdown pass to himself in the playoffs. Tennessee narrowed the Chiefs lead, 21-10.

The Titans had the ball at the Kansas City 35-yard line to start the fourth quarter, and on the second play Henry ran up the middle for a 35-yard touchdown. Tennessee attempted a two-point conversion but failed as they edged closer, 21-16 Kansas City. After forcing the Chiefs to punt, Tennessee regained possession and tacked on another score as Mariota hit WR Eric Decker for a 22-yard touchdown. The two-point conversion failed as Tennessee took the lead, 22-21.

Kansas City couldn't string together a comeback as the Titans came back from the second-largest deficit by a road team in NFL playoff history to win their first postseason contest in 14 years.

SCORING						
	1	2	3	4	Final	
Tennessee	0	3	7	12	22	
Kansas City	14	7	0	0	21	

TEAM	SCORING PLAY	TIME	
Chiefs	K.Hunt 1 yd. run (H.Butker kick)	1-7:37	
Chiefs	T.Kelce 13 yd. pass from A.Smith (H.Butker kick)	1-2:15	
Titans	R.Succop 49 yd. Field Goal	2-1:55	
Chiefs	D.Robinson 14 yd. pass from A.Smith (H.Butker kick)	2-0:03	
Titans	M.Mariota 6 yd. pass from M.Mariota (R.Succop kick)	3-6:31	
Titans	D.Henry 35 yd. run (pass failed)	4-14:08	
Titans	E.Decker 22 yd. pass from M.Mariota (pass failed)	4-6:06	
IIIaiis	L.Decker 22 yd. pass from W.Mariota (pass failed)	4-0.00	

Missed FGs: H. Butker 48LU Attendance: 73,319 Time of Game: 3:14

Weather: 33° F, wind SE 10 mph

Referee: Jeff Triplette



TEAM STATISTICS

	Titans	Chiefs
TOTAL FIRST DOWNS	23	19
THIRD DOWN EFFICIENCY	8-13-62%	4-11-36%
FOURTH DOWN EFFICIENCY	0-0-0%	0-1-0%
TOTAL NET YARDS	397	325
Plays - Avg.	64-6.2	53-6.1
NET YARDS RUSHING	202	69
Rushes - Avg.	31-6.5	16-4.3
NET YARDS PASSING	195	256
Sacks - Yards Lost	2-10	4-8
PASS ATT-COMP-INT	31-19-1	33-24-0
PUNTS - Avg.	3-43.7	5-50.0
PUNT RETURNS - Yards	3-18	2-8
KICKOFF RETURNS - Yards	3-55	4-83
INTERCEPTIONS - Yards	0-0	1-28
PENALTIES Number and Yards	8-50	8-68
FUMBLES - Lost	2-1	0-0
TOUCHDOWNS	3	3
FIELD GOALS Made-Attempts	1-1	0-1
RED ZONE EFFICIENCY	1-2-50%	3-3-100%
GOAL TO GO EFFICIENCY	1-1-100%	1-1-100%
SAFETIES	0	0
GIVEAWAYS	2	0
TAKEAWAYS	0	2
TIME OF POSSESSION	32:28	27:32

TITANS STARTERS			CHIEFS	STARTERS			
OFFENSE	DEFEN	SE	OFFEN	SE	DEFE	NSE	
WR 18 R.Matthews	DE 9	4 A.Johnson	WR 10	T.Hill	LDE	95	C.Jones
TE 82 D.Walker	DT 9	9 J.Casey	LT 72	E.Fisher	NT	96	B.Logan
LT 77 T.Lewan	OLB 9	1 D.Morgan	LG 70	B.Witzmann	RDE	97	A.Bailey
LG 67 Q.Spain	ILB 5	9 W.Woodyard	C 73	Z.Fulton	LOLB	50	J.Houston
C 60 B.Jones	ILB 5	4 A.Williamson	RG 76	L.Duvernay-Tard	if LILB	56	D.Johnson
RG 64 J.Kline	OLB 9	B.Orakpo	RT 71	M.Schwartz	RILB	59	R.Ragland
RT 78 J.Conklin	CB 2	5 A.Jackson	TE 87	T.Kelce	ROLE	351	F.Zombo
TE 81 J.Smith	SS 3	7 J.Cyprien	WR 14	D.Robinson	LCB	22	M.Peters
WR 84 C.Davis	FS 3	1 K.Byard	WR 12	A.Wilson	RCB	20	S.Nelson
QB 8 M.Mariota	CB 20	6 L.Ryan	QB 11	A.Smith	S	38	R.Parker
RB 22 D.Henry	CB 3	3 T.Smith	RB 27	K.Hunt	S	49	D.Sorensen

TITANS	INDIVIDUAL	STATISTICS

Rushing D.Henry		3	Yds 156	Avg 6.8		Lg 35	1 1
M.Mariota		8	46	5.8		17	0
Total	3	1	202	6.5		35	1
Passing	Att (Cmp	Yds	TD	Lg	IN	Rt
M. Mariota	31	19	205	2	29	1	88.8
Total	31	19	205	2	29	1	88.8
Receiving	N	0	Yds	Avg		Lg	TD
D.Walker		6	74	12.3		22	0
C.Davis		4	35	8.8		13	0
D.Henry		2	35	17.5		29	0
E.Decker		2	21	10.5		22	1
J.Smith		2	15	7.5		10	0
R.Matthews		1	15	15.0		15	0
M.Mariota		1	6	6.0		6	1
T.Taylor		1	4	4.0		4	0
Total	1	9	205	10.8		29	2
Interceptions	N	0	Yds	Avg		Lg	TD
Total		0	0	-		-	0

Leading Tacklers (Coaching Totals)

J. Casey 8-4-4; W. Woodyard 8-4-4; D. Morgan 7-5-2

Sacks: B. Orakpo 1.5; D. Morgan 1; S. Williams 1; W. Woodyard 0.5 **FF:** None **FR:** None

CHIEFS INDIVIDUAL STATISTICS

Rushing		Att	Yds	Avg		Lg	TD
K.Hunt		11	42	3.8		16	1
T.Hill		1	14	14.0		14	0
A.Smith		4	13	3.3		11	0
Total		16	69	4.3		16	1
Passing	Att	Cmp	Yds	TD	Lg	IN	Rt
A. Smith	33	24	264	2	45	01	16.2
Total	33	24	264	2	45	01	16.2
Receiving		No	Yds	Avg		Lg	TD
T.Hill		7	87	12.4		45	0
T.Kelce		4	66	16.5		27	1
D.Robinson		4	57	14.3		15	1
K.Hunt		3	5	1.7		7	0
A.Wilson		2	26	13.0		18	0
D.Harris		2	22	11.0		13	0
C.West		2	1	0.5		3	0
Total		24	264	11.0		45	2
Interceptions		No	Yds	Avg		Lg	TD
M. Peters		1	28	28.0		28	0
Total		1	28	28.0		28	0

Leading Tacklers (Press Box Totals)

R. Ragland 9-5-4; D. Johnson 8-6-2; F. Zombo 7-3-4 $\,$

Sacks: J. Houston 1; D. Johnson 1 FF: K. Pierre-Louis 1 FR: None

PLAYOFF GAME SUMMARIES



Titans 14, Patriots 35

Divisional Round • Saturday, Jan. 13, 2018 • 8:15 p.m. ET • Gillette Stadium



GAME RECAP

In the AFC Divisional Playoff round of the 2017 season, the Titans traveled to New England to face the Patriots and were eliminated from postseason contention with a 35-14 loss.

The Titans defense forced New England to punt on both of the Patriots' first quarter possessions. On Tennessee's second possession of the game, the Titans drove efficiently down the field and constructed a 95-yard scoring drive. QB **Marcus Mariota** scrambled for two first downs, and connected with both TE **Delanie Walker** for a 36-yard pass and WR **Rishard Matthews** for an eight-yard third-down conversion pass. The drive resulted in Mariota hitting WR **Corey Davis** for a 15-yard touchdown as the Titans took an early 7-0 Titans lead.

In the second quarter, New England responded with three consecutive touchdown drives. Patriots RB **James White** scored on back-to-back possessions, first on a five-yard touchdown pass from Patriots QB **Tom Brady**, and on the ensuing drive, White rushed into the endzone for a six-yard touchdown. The Patriots got ahead, 14-7. On New England's third possession of the second quarter, Brady led the Patriots on a 91-yard scoring drive that resulted in a four-yard touchdown pass to Patriots WR **Chris Hogan**. New England took a 21-7 lead heading into halftime.

In the third quarter, Patriots RB **Brandon Bolden** rushed in a two-yard touchdown as New England increased its lead, 28-7.

On the Patriots opening drive of the fourth quarter, Brady engineered a 90-yard drive that resulted in a four-yard touchdown pass to Patriots TE **Rob Gronkowski**. New England widened its lead, 35-7. Later in the fourth quarter, Tennessee put up its second score on a 16-play drive. Mariota connected with WR **Eric Decker** for two first downs and Matthews for one first down, before linking with Davis again for an 11-yard touchdown pass. The Titans doubled their points with Davis' second score of the game, 35-14 New England.

The Titans ultimately couldn't construct a comeback and were knocked out of postseason contention with a final score of 35-14.

SCORING						
	1	2	3	4	Final	
Tennessee	7	0	0	7	14	
New England	0	21	7	7	35	

TEAM	SCORING PLAY	TIME
Titans	C.Davis 15 yd. pass from M.Mariota (R.Succop kick)	1-1:14
Patriots	J.White 5 yd. pass from T.Brady (S.Gostkowski kick)	2-13:18
Patriots	J.White 6 yd. run (S.Gostkowski kick)	2-9:20
Patriots	C.Hogan 4 yd. pass from T.Brady (S.Gostkowski kick)	2-1:52
Patriots	B.Bolden 2 yd. run (S.Gostkowski kick)	3-4:02
Patriots	R.Gronkowski 4 yd. pass from T.Brady (S.Gostkowski kick)	4-10:22
Titans	C.Davis 11 yd. pass from M.Mariota (R.Succop kick)	4-1:55

Missed FGs: S. Gostkowski 53WL

Attendance: 65,878 Time of Game: 3:25

Weather: 24° F, wind NW 12 mph Referee: Ronald Torbert



TEAM STATISTICS

	Titans	Patriots
TOTAL FIRST DOWNS	15	31
THIRD DOWN EFFICIENCY	5-15-33%	11-17-65%
FOURTH DOWN EFFICIENCY	2-3-67%	0-0-0%
TOTAL NET YARDS	267	438
Plays - Avg.	61-4.4	80-5.5
NET YARDS RUSHING	65	101
Rushes - Avg.	16-4.1	27-3.7
NET YARDS PASSING	202	337
Sacks - Yards Lost	8-52	0-0
PASS ATT-COMP-INT	37-22-0	53-35-0
PUNTS - Avg.	7-45.1	4-42.3
PUNT RETURNS - Yards	1-0	3-27
KICKOFF RETURNS - Yards	4-83	1-27
INTERCEPTIONS - Yards	0-0	0-0
PENALTIES Number and Yards	10-62	4-37
FUMBLES - Lost	0-0	0-0
TOUCHDOWNS	2	5
FIELD GOALS Made-Attempts	0-0	0-1
RED ZONE EFFICIENCY	2-2-100%	5-5-100%
GOAL TO GO EFFICIENCY	0-0-0%	5-5-100%
SAFETIES	0	0
GIVEAWAYS	0	0
TAKEAWAYS	0	0
TIME OF POSSESSION	27:04	32:56

TITANS STARTERS	F	PATRIOTS STARTERS						
OFFENSE	DEFEN	ISE	(OFFEN	ISE	DEFE	NSE	
WR 18 R.Matthews	DT 9	96 S.Will	iams \	NR 14	B.Cooks	LE	55	E.Lee
TE 82 D.Walker	DT 9	99 J.Cas	ey L	_T 77	7 N.Solder	DT	93	L.Guy
LT 77 T.Lewan	OLB 9	91 D.Mor	gan L	_G 62	2 J.Thuney	DT	90	M.Brown
LG 67 Q.Spain	ILB 5	59 W.Wo	odyard (C 60	D.Andrews	RE	98	T.Flowers
C 60 B.Jones	ILB 5	54 A.Will	amson F	RG 69	9 S.Mason	LB	53	K.Van Noy
RG 64 J.Kline	OLB 9	98 B.Ora	kpo F	RT 68	B L.Waddle	LB	52	E.Roberts
RT 78 J.Conklin	CB 2	25 A.Jacl	kson 7	TE 87	R.Gronkowsl	kiRCB	24	S.Gilmore
WR 84 C.Davis	SS 3	33 T.Smit	:h \	NR 15	5 C.Hogan	LCB	21	M.Butler
WR 87 E.Decker	CB 2	26 L.Rya	n (QB 12	2 T.Brady	DB	25	E.Rowe
QB 8 M.Mariota	FS 3	31 K.Bya	rd F	RB 33	B D.Lewis	S	32	D.McCourty
RB 22 D.Henry	S 3	37 J.Cyp	rien \	NR 80	D.Amendola	S	23	P.Chung

RB 22 D.He	nry	S 3	7 J.	Cyprien					
TITANS INDIVIDUAL STATISTICS									
Rushing	Att	Yds	Avg	Lg	TD				
M.Mariota	4	37	9.3	11	0				
D.Henry	12	28	2.3	4	0				
Total	16	65	4.1	11	Õ				
	Att Cm			Lg IN	Rt				
M. Mariota		22 254	2	36 0	98.3				
Total	37 2	22 254	2	36 0	98.3				
Description	NI-	V-I-	A		TD				
Receiving	No.	Yds	Avg	Lg	TD				
E.Decker	6	85	14.2	22	0				
C.Davis	5	63	12.6	17	2				
D.Walker	3	49	16.3	36	0				
R.Matthews	3	27	9.0	12	0				
D.Henry	3	21	7.0	14	0				
T.Taylor	1	5	5.0	5	0				
J.Smith	1	4	4.0	4	0				
Total	22	254	11.5	36	2				
Interceptions	No	Yds	Avg	Lg	TD				
Total	0	0	-	-	0				
Leading Tackle	ers (Coa	china T	otals)						
L. Ryan 11-9-2;					 i_1				
L. Ryun 11-3-2,	ix. Dyai	u 10-3-1	, 0. 00	abby 0-c	,- ı				

Sacks: None FF: None FR: None

Rushing		Att	Yds	Avg		Lg	TD
D.Lewis		15	62	4.1		10	0
B.Bolden		4	27	6.8		20	1
J.White		4	11	2.8		6	1
T.Brady		1	2	2.0		2	0
B.Hoyer		3	-1	-0.3		0	0
Total		27	101	3.7		20	2
Passing	Att	Cmp	Yds	TD	Lg	IN	Rt
T. Brady	53	35	337	3	31	01	02.5
Total	53	35	337	3	31	01	02.5

PATRIOTS INDIVIDUAL STATISTICS

Receiving	No	Yds	Avg	Lg	TD
D.Amendola	11	112	10.2	25	0
D.Lewis	9	79	8.8	31	0
R.Gronkowski	6	81	13.5	27	1
J.White	4	29	7.3	14	1
B.Cooks	3	32	10.7	13	0
C.Hogan	1	4	4.0	4	1
J.Hollister	1	0	0.0	0	0
Total	35	337	9.6	31	3

Interceptions No Yds Avg Lg TD Total 0 0 - - 0

Leading Tacklers (Press Box Totals)

E. Rowe 5-4-1; M. Flowers 4-4-0; M. Butler 4-4-0

Sacks: G. Grissom 2; D. Wise 2; A. Butler 1; R. Jean Francois 1; M. Flowers 1; T. Flowers 1 FF: None FR: None

PLAYOFF GAME SUMMARIES



Wild Card Weekend: Titans 20, Patriots 13 Saturday, Jan. 4, 2020 • 8:25 p.m. ET • Gillette Stadium



GAME RECAP

During the 2019 playoffs on Wild Card Weekend, the Titans traveled to New England and defeated the defending Super Bowl champion Patriots by a score of 20-13. RB **Derrick Henry** set the franchise's single-game postseason record with 182 rushing yards and one touchdown on 34 carries, while the defense shut out the Patriots in the second half.

New England got on the board on their opening possession as Patriots QB **Tom Brady** led his team on an eight-play, 57-yard scoring drive that included a 21-yard pass to Patriots TE **Ben Watson** and a 29-yard catch by Patriots RB **James White**. The drive culminated in a 36-yard field goal and an early 3-0 lead. The Titans responded on their own opening possesion with a scoring drive to take the lead. QB **Ryan Tannehill** engineered a 12-play, 75-yard drive that featured a combined 49 rushing yards by Henry before Tannehill connected with TE **Anthony Firkser** for a 12-yard touchdown and a 7-3 lead.

On the ensuing New England possession, the Patriots came back with a 10-play scoring drive. Patriots RB **Sony Michel** contributed a 25-yard rush and White added a 14-yard gain to help move the chains, before Patriots WR **Julian Edelman** collected a five-yard touchdown on a jet sweep. New England went ahead, 10-7.

Later in the second quarter with New England in the red zone, the Titans defense orchestrated an impressive goal line stop to force the Patriots to settle for a field goal. On New England's first down at the Tennessee one-yard line, Michel was stopped for a loss of one by LB Rashaan Evans. Next, Patriots RB Rex Burkhead was halted after a gain of one on second down, and on third down, Michel was pushed back for a loss of two yards again by Evans. New England was forced to kick a 21-yard field goal to extend the lead, 13-7. On the following Tennessee possession, the Titans retook the lead on a seven-play scoring drive. Henry accounted for all 75 yards on the drive that culminated in Henry's one-yard rushing score and a 14-13 Titans lead heading into halftime.

In the fourth quarter, with the Titans still leading by one point, New England took possession of the ball at their own one-yard line. With 15 seconds remaining, Brady dropped back to pass but the ball was intercepted by CB **Logan Ryan** and returned for a nine-yard touchdown to seal a Titans victory. Tennessee advanced to the divisional round with a 20-13 win at New England.

SCORING					
	1	2	3	4	Final
Tennessee	7	7	0	6	20
New England	3	10	0	0	13

TEAM	SCORING PLAY	TIME
Patriots	N.Folk 36 yd. Field Goal	1-12:37
Titans	A.Firkser 12 yd. pass from R.Tannehill (G.Joseph kick)	1-5:39
Patriots	J.Edelman 5 yd. run (N.Folk kick)	2-14:57
Patriots	N.Folk 21 yd. Field Goal	2-2:16
Titans	D.Henry 1 yd. run (G.Joseph kick)	2-0:35
Titans	L.Ryan 9 yd. interception return (run failed)	4-0:09
1		

DATRICTS STARTERS

Missed FGs: None Attendance: 65,878 Time of Game: 2:57

Weather: Foggy, 44° F, wind N 4 mph

Referee: John Hussey



TEAM STATISTICS

	Titans	Patriots
TOTAL FIRST DOWNS	19	18
THIRD DOWN EFFICIENCY	6-12-50%	5-13-38%
FOURTH DOWN EFFICIENCY	0-0-0%	0-1-0%
TOTAL NET YARDS	272	307
Plays - Avg.	57-4.8	59-5.2
NET YARDS RUSHING	201	98
Rushes - Avg.	40-5.0	22-4.5
NET YARDS PASSING	71	209
Sacks - Yards Lost	1-5	0-0
PASS ATT-COMP-INT	16-9-1	37-20-1
PUNTS - Avg.	6-45.8	5-46.0
Net Punting Average	42.0	38.0
PUNT RETURNS - Yards	0-0	1-23
KICKOFF RETURNS - Yards	2-40	1-10
INTERCEPTIONS - Yards	1-9	1-0
PENALTIES Number and Yards	5-25	3-28
FUMBLES - Lost	2-0	2-1
TOUCHDOWNS	3	1
EXTRA POINTS Made-Attempts	2-3	1-1
RED ZONE EFFICIENCY	2-2-100%	1-3-33%
GOAL TO GO EFFICIENCY	1-1-100%	1-2-50%
SAFETIES	0	0
GIVEAWAYS	1	2
TAKEAWAYS	2	1
TIME OF POSSESSION	31:09	28:51

IIIANS SIAK	ARTERS PAIRIOTS STARTERS								
OFFENSE	DEF	ENSE		OFFENSE		DEFENSE			
WR 84 C.Da	vis CB	35	T.Brock	WR	13	P.Dorsett II	DT	93	L.Guy
TE 81 J.Sn	ith NT	90	D.Jones	LT	76	I.Wynn	DT	71	D.Shelton
LT 77 T.Le	van DT	99	J.Casey	LG	62	J.Thuney	RE	55	J.Simon
LG 76 R.Sa	ffold OLB	44	K.Correa	С	75	T.Karras	DL	91	D.Wise Jr.
C 60 B.Jo	nes ILB	54	R.Evans	RG	69	S.Mason	LB	54	D.Hightower
RG 64 N.Da			J.Brown	RT	61	M.Cannon	LB	53	K.Van Noy
RT 78 J.Co	nklin OLB	58	H.Landry	WR	14	M.Sanu Sr.	LB	52	E.Roberts
WR 11 A.Br	own CB	26	L.Ryan	WR	11	J.Edelman	RCB	24	S.Gilmore
FB 41 K.Bl	singame SS	24	K.Vaccaro	QB	12	T.Brady	LCB	27	J.Jackson
QB 17 R.Ta	nnehill FS	31	K.Byard	RB	28	J.White	S	23	P.Chung
RB 22 D.He	nry CB	25	A.Jackson	WR	15	N.Harry	S	32	D.McCourty

QB 17 R.Tar RB 22 D.He	nnehill nry			.Byard .Jackso	n				
TITANS INDIVIDUAL STATISTICS									
Rushing	Att	Yds	Avg	Lg	TD				
D.Henry	34	182	5.4	29	1				
R.Tannehill	4	11	2.8	5	0				
D.Lewis	2	8	4.0	6	0				
Total	40	201	5.0	29	1				
Passing	Att Cn	np Yds	TD	Lg IN	Rt				
R.Tannehill	15	8 72	1	22 1	61.0				
M.Mariota	1	1 4	0		83.3				
Total	16	9 76	1	22 1	63.5				
Receiving	No	Yds	Avg	Lg	TD				
A.Firkser	2	23	11.5	12	1				
M.Pruitt	2	4	2.0	4	0				
D.Henry	1	22	22.0	22	0				
J.Smith	1	9	9.0	9	0				
D.Lewis	1	8	8.0	8	0				
T.Sharpe	1	6	6.0	6	0				
A.Brown	1	4	4.0	4	0				
Total	9	76	8.4	22	1				
Interceptions	No	Yds	Avg	Lg	TD				
L. Ryan	1	9	9.0	9	1				
Total	1	9	9.0	9	1				
Leading Tacklers (Coaching Totals) R. Evans 12-8-4; L. Ryan 8-4-4; K. Vaccaro 7-3-4									

Sacks: None

FF: None FR: None

TITANG STADTEDS

PATRIOTS	INDIV	IDUAL	STATIS	TICS
ıshina	Att	Yds	Ava	La

Rushing	Att	Yds	Avg	Lg	TD
S.Michel	14	61	4.4	25	0
J.White	1	14	14.0	14	0
J.Edelman	2	12	6.0	7	1
N.Harry	1	7	7.0	7	0
R.Burkhead	3	4	1.3	4	0
E.Roberts	1	0	0.0	0	0
Total	22	98	4.5	25	1

Passing	Att	Cmp	Yds	Iυ	Lg	IN	Rt
T.Brady	37	20	209	0	29	1	59.4
Total	37	20	209	0	29	1	59.4

Receiving	No	Yds	Avg	Lg	TD
J.White	5	62	12.4	29	0
B.Watson	3	38	12.7	21	0
R.Burkhead	3	32	10.7	12	0
J.Edelman	3	30	10.0	20	0
N.Harry	2	21	10.5	14	0
S.Michel	2	9	4.5	7	0
M.Sanu Sr.	1	11	11.0	11	0
P.Dorsett II	1	6	6.0	6	0
Total	20	209	10.5	29	0

Interceptions	No	Yds	Avg	Lg	TD
D. Harmon	1	0	0.0	0	0
Total	1	0	0.0	0	0

Leading Tacklers (Press Box Totals)

D. Hightower 9-8-1; D. Shelton 7-5-2.

Sacks: K. Van Noy 1 FF: K. Van Noy 1 FR: None

Playoff History Tennessee Titans 2021 Media Guide

PLAYOFF GAME SUMMARIES



Divisional Round: Titans 28, Ravens 12 Saturday, Jan. 11, 2020 • 8:15 p.m. ET • M&T Bank Stadium



In the Divisional Round of the 2019 playoffs, the Titans traveled to Baltimore to face the top-seeded Ravens and won by a score of 28-12. The Titans' 217 rushing yards set a new franchise postseason mark, and the Tennessee defense notched four fourth-down stops and three takeaways.

Tennessee got on the board in the first quarter and never surrendered the lead. On the Ravens' opening possession, Baltimore posted its first turnover of the day as Ravens QB Lamar Jackson threw an interception to S Kevin Byard who returned the ball 31 yards. The Titans took over at the Baltimore 35-yard line. The offense capitalized with an eight-play scoring drive that was capped by a 12-yard touchdown pass from QB Ryan Tannehill to TE Jonnu Smith,

On the following possession, the Titans defense halted Jackson for no gain on fourth-andone at Baltimore's 45-yard line. Tennessee's offense took the field, and Tannehill quickly tossed a 45-yard touchdown to WR Kalif Raymond. Tennessee took a 14-0 lead on an eight-second

In the second quarter, Baltimore got on the board as the Ravens added a pair of field goals. Ravens K Justin Tucker converted 49 and 22-yard attempts to make it a 14-6 game heading

Baltimore opened the second half with possession of the ball. Facing a fourth-and-one in the red zone, Jackson was again stopped for no gain as the Titans defense stood their ground. Tennessee gained possession of the ball and put together an 81-yard scoring drive with help from a 66-yard rush by RB Derrick Henry. At the Baltimore three-yard line, Henry took a direct snap and threw a jump pass-style three-yard touchdown to WR Corey Davis for a 21-6 lead. On the first play of the following Ravens possession, Jackson was strip sacked by DT Jurrell Casey and the ball was recovered by DL Jeffery Simmons at the Baltimore 20-yard line. Henry accounted for 10 yards on the ground, and WR A.J. Brown caught a nine-yard pass, before Tannehill scrambled into the end zone on a one-yard touchdown rush. Tennessee increased the lead, 28-6.

In the fourth quarter, Baltimore tacked on a touchdown with a 10-play, 88-yard scoring drive. Jackson contributed a 27-yard rush to move the chains before connecting with Ravens

TE Hayden Hurst for a 15-yard touchdown. Baltimore's two-point conversion attempt failed, keeping the score at 28-12. The Titans preserved the lead and earned their first AFC Championship appearance since the 2002 playoffs.

	1	2	3	4	Final
Tennessee	7	7	14	0	28
Baltimore	0	6	0	6	12

TEAM	SCORING PLAY	TIME
Titans	J.Smith 12 yd. pass from R.Tannehill (G.Joseph kick)	1-3:36
Titans	K.Raymond 45 yd. pass from R.Tannehill (G.Joseph kick) 2-14:45
Ravens	J.Tucker 49 yd. Field Goal	2-5:52
Ravens	J.Tucker 22 yd. Field Goal	2-0:00
Titans	C.Davis 3 yd. pass from D.Henry (G.Joseph kick)	3-6:54
Titans	R.Tannehill 1 yd. run (G.Joseph kick)	3-4:16
Ravens	H.Hurst 15 yd. pass from L.Jackson (pass failed)	4-11:04

Missed FGs: None Attendance: 71,254 Time of Game: 3:13

Weather: Cloudy, 69° F, wind S 12 mph

Referee: Bill Vinovich



TEAM STATISTICS

	Titans	Ravens
TOTAL FIRST DOWNS	15	29
THIRD DOWN EFFICIENCY	7-13-54%	11-18-61%
FOURTH DOWN EFFICIENCY	0-0-0%	0-4-0%
TOTAL NET YARDS	300	530
Plays - Avg.	53-5.7	92-5.8
NET YARDS RUSHING	217	185
Rushes - Avg.	37-5.9	29-6.4
NET YARDS PASSING	83	345
Sacks - Yards Lost	1-8	4-20
PASS ATT-COMP-INT	15-8-0	59-31-2
PUNTS - Avg.	6-52.5	1-44.0
Net Punting Average	39.2	44.0
PUNT RETURNS - Yards	0-0	0-0
KICKOFF RETURNS - Yards	2-27	3-71
INTERCEPTIONS - Yards	2-34	0-0
PENALTIES Number and Yards	5-20	7-56
FUMBLES - Lost	0-0	1-1
TOUCHDOWNS	4	1
EXTRA POINTS Made-Attempts	4-4	0-1
RED ZONE EFFICIENCY	3-3-100%	1-4-25%
GOAL TO GO EFFICIENCY	3-3-100%	0-1-0%
SAFETIES	0	0
GIVEAWAYS	0	3
TAKEAWAYS	3	0
TIME OF POSSESSION	27:54	32:06

TITANS STARTERS				RAV	/ENS	STARTERS			
OFFENSE	DEFE	NSE		OFF	ENS	E	DEFE	NSE	
WR 84 C.Davis	NT	90	D.Jones	WR	15	M.Brown	DT	98	B.Williams
TE 81 J.Smith	DT	99	J.Casey	WR	83	W.Snead IV	NT	97	M.Pierce
LT 77 T.Lewan	OLB	44	K.Correa	LT	79	R.Stanley	DE	93	C.Wormley
LG 76 R.Saffold	ILB	54	R.Evans	LG	77	B.Bozeman	RUSH	145	J.Ferguson
C 60 B.Jones	ILB	51	D.Long	OC	65	P.Mekari	WLB	58	L.Fort
RG 64 N.Davis	OLB	58	H.Landry	RG	73	M.Yanda	SAM	99	M.Judon
RT 78 J.Conklin	CB	26	L.Ryan	RT	78	O.Brown Jr.	LCB	44	M.Humphrey
TE 85 M.Pruitt	CB	35	T.Brock	TE	81	H.Hurst	RCB	24	M.Peters
WR 11 A.Brown	SS	24	K.Vaccaro	TE	86	N.Boyle	DB	36	C.Clark
QB 17 R.Tannehill	FS	31	K.Byard	QB	8	L.Jackson	SS	29	E.Thomas III
RB 22 D.Henry	CB	25	A.Jackson	RB	21	M.Ingram II	FS	39	B.Carr

TITANS INDIVIDUAL STATISTICS

Rushing		4tt_		/ds	Avg		Lg	<u>TD</u>
D.Henry		30		195	6.5		66	0
R.Tannehill		6		13	2.2		9	1
A.Brown		1		9	9.0		9	0
Total		37	1	217	5.9		66	1
Passing	Att	Cm	р	Yds	TD	Lg	IN	Rt
R.Tannehill	14		7	88	2	45	01	09.5
D.Henry	1		1	3	1	3	01	18.8
Total	15		8	91	3	45	01	11.4
Receiving	1	No	`	/ds	Avg		Lg	TD
Receiving J.Smith		No 2		/ds 12	Avg 6.0		Lg 12	<u>TD</u> 1
J.Smith		2		12	6.0		12	1
J.Smith D.Henry		2		12 7	6.0 3.5		12 8	1
J.Smith D.Henry K.Raymond		2 2 1		12 7 45	6.0 3.5 45.0		12 8 45	1 0 1
J.Smith D.Henry K.Raymond M.Pruitt		2 2 1 1		12 7 45 15	6.0 3.5 45.0 15.0		12 8 45 15	1 0 1 0
J.Smith D.Henry K.Raymond M.Pruitt A.Brown		2 2 1 1		12 7 45 15 9	6.0 3.5 45.0 15.0 9.0		12 8 45 15 9	1 0 1 0 0
J.Smith D.Henry K.Raymond M.Pruitt A.Brown C.Davis		2 2 1 1 1)	12 7 45 15 9 3	6.0 3.5 45.0 15.0 9.0 3.0		12 8 45 15 9	1 0 1 0 0 1
J.Smith D.Henry K.Raymond M.Pruitt A.Brown C.Davis		2 2 1 1 1		12 7 45 15 9 3	6.0 3.5 45.0 15.0 9.0 3.0		12 8 45 15 9	1 0 1 0 0 1

Leading Tacklers (Coaching Totals)

K.Byard

Total

K.Vaccaro

L. Ryan 13-11-2; K. Byard 11-8-3; R. Evans 9-8-1

31

34

31.0

3.0

17.0

Sacks: J. Casey 2; K. Correa 1; H. Landry 1 FF: J. Casey 1 FR: J. Simmons 1

RAVENS INDIVIDUAL STATISTICS

Rushing	Att	Yds	Avg	Lg	TD
L.Jackson	20	143	7.2	30	0
M.Ingram II	6	22	3.7	7	0
G.Edwards	3	20	6.7	19	0
Total	29	185	6.4	30	0

Passing	Att	Cmp	Yds	TD	Lg	IN	Rt
L.Jackson	59	31	365	1	38	2	63.2
Total	59	31	365	1	38	2	63.2

Receiving	No	Yds	Avg	Lg	TD
M.Brown	7	126	18.0	38	0
W.Snead IV	6	56	9.3	26	0
H.Hurst	4	53	13.3	18	1
M.Andrews	4	39	9.8	16	0
J.Hill	4	26	6.5	14	0
M.Boykin	3	26	8.7	13	0
S.Roberts	2	30	15.0	26	0
M.Ingram II	1	9	9.0	9	0
Total	31	365	11.8	38	1

None

Leading Tacklers (Press Box Totals)

E. Thomas III 7-6-1; B. Williams 6-6-0; P. Onwuasor 5-4-1

Interceptions No Yds Avg Lg TD

Sacks: E. Thomas III 1 FF: None FR: None

PLAYOFF GAME SUMMARIES



AFC Championship: Titans 24, Chiefs 35 Sunday, Jan. 19, 2020 • 2:05 p.m. CT • Arrowhead Stadium



GAME RECAP

The Titans traveled to Kansas City to face the Chiefs for the AFC Championship Game and lost by a score of 35-24.

In the first quarter, Tennessee put together consecutive scoring drives to take a 10-0 lead. First, QB Ryan Tannehill led the offense on an eight-play, 58-yard possession with WR A.J. Brown contributing a 37-yard catch. K Greg Joseph converted a 30-yard field goal attempt as Tennessee went up, 3-0. After forcing Kansas City to punt on the Chiefs' opening possession, Tennessee added another 58-yard scoring drive with help from a 22-yard reception from TE Jonnu Smith. At the Kansas City four-yard line, RB Derrick Henry took the direct snap and ran into the end zone for a four-yard score and a 10-0 Titans lead.

Kansas City got on the board in the first quarter. Chiefs QB Patrick Mahomes led his team on a 10-play, 74-yard scoring drive that culminated in an eight-yard touchdown pass to Chiefs WR Tyreek Hill as Kansas City cut the lead, 10-7. On the following possession, the Titans put together a scoring drive that consumed more than nine minutes, the longest scoring drive for the club since the 2000 postseason. WRs Corey Davis, Adam Humphries and Brown all contributed first down catches, and Henry accounted for 37 yards on the ground, before Tannehill tossed a one-yard touchdown to extra tackle Dennis Kelly. The Titans extended the lead, 17-7.

The Chiefs added two touchdowns in the second quarter to take the lead. First, Mahomes connected with Hill for a 20-yard score to make it 17-14. Then, Mahomes scrambled into the end zone on a 27-yard run down the left sideline as Kansas City took a 21-17 lead into the half.

In the fourth quarter, Kansas City added a pair of touchdowns on back-to-back possessions. Chiefs RB **Damien Williams** capped a 13-play scoring drive with a four-yard touchdown run to put Kansas City ahead, 28-17. Next, Mahomes constructed an eight-play scoring drive that culminated in a 60-yard touchdown pass to Chiefs WR **Sammy Watkins**. Kansas City extended the lead, 35-17.

On the following Tennessee possession, the Titans put together an 80-play scoring drive including a fourth-down fake punt that saw P **Brett Kern** toss a 28-yard pass to DB **Amani Hooker**. Davis contributed a 22-yard reception, as Tannehill then connected with TE **Anthony Firkser** for a 22-yard touchdown. Tennessee cut the lead to 35-24, but ultimately could not mount a comeback and fell to the Chiefs.

SCORING					
	1	2	3	4	Final
Tennessee	10	7	0	7	24
Kansas City	7	14	0	14	35

ILAM	SCORING PLAY	IIME
Titans	G.Joseph 30 yd. Field Goal	1-11:29
Titans	D.Henry 4 yd. run (G.Joseph kick)	1-5:52
Chiefs	T.Hill 8 yd. pass from P.Mahomes (H.Butker kick)	1-0:46
Titans	D.Kelly 1 yd. pass from R.Tannehill (G.Joseph kick)	2-6:39
Chiefs	T.Hill 20 yd. pass from P.Mahomes (H.Butker kick)	2-4:03
Chiefs	P.Mahomes 27 yd. run (H.Butker kick)	2-0:11
Chiefs	Dam.Williams 3 yd. run (H.Butker kick)	4-14:50
Chiefs	S.Watkins 60 yd. pass from P.Mahomes (H.Butker kick)	4-7:33
Titans	A.Firkser 22 yd. pass from R.Tannehill (G.Joseph kick)	4-4:18

Missed FGs: None Attendance: 73,656 Time of Game: 3:04

Weather: Sunny, 17° F, wind NW 10 mph

Referee: Tony Corrente



TEAM STATISTICS

	Titans	Chiefs
TOTAL FIRST DOWNS	20	27
THIRD DOWN EFFICIENCY	3-10-30%	6-10-60%
FOURTH DOWN EFFICIENCY	2-3-67%	1-1-100%
TOTAL NET YARDS	295	404
Plays - Avg.	58-5.1	64-6.3
NET YARDS RUSHING	85	112
Rushes - Avg.	23-3.7	27-4.1
NET YARDS PASSING	210	292
Sacks - Yards Lost	3-27	2-2
PASS ATT-COMP-INT	32-22-0	35-23-0
PUNTS - Avg.	3-46.3	3-40.7
Net Punting Average	44.0	31.0
PUNT RETURNS - Yards	1-9	2-7
KICKOFF RETURNS - Yards	4-61	5-105
INTERCEPTIONS - Yards	0-0	0-0
PENALTIES Number and Yards	8-85	9-61
FUMBLES - Lost	0-0	1-0
TOUCHDOWNS	3	5
EXTRA POINTS Made-Attempts	3-3	5-5
RED ZONE EFFICIENCY	2-3-67%	2-3-67%
GOAL TO GO EFFICIENCY	2-2-100%	2-2-100%
SAFETIES	0	0
GIVEAWAYS	0	0
TAKEAWAYS	0	0
TIME OF POSSESSION	30:10	29:50

TITA	NS:	STARTERS				CHII	EFS:	STARTERS			
OFF	ENS	E	DEFE	NSE		OFF	ENS	E	DEFE	NSE	
WR	84	C.Davis	NT	90	D.Jones	WR	10	T.Hill	LDE	55	F.Clark
TE	81	J.Smith	DT	99	J.Casey	LT	72	E.Fisher	LDT	64	M.Pennel
LT	77	T.Lewan	OLB	44	K.Correa	LG	61	S.Wisniewski	RDT	91	D.Nnadi
LG	76	R.Saffold	ILB	54	R.Evans	С	62	A.Reiter	RDE	92	T.Kpassagnon
С	60	B.Jones	ILB	55	J.Brown	RG	76	L.Duvernay-Tardi	fLB	53	A.Hitchens
RG	64	N.Davis	OLB	58	H.Landry	RT	71	M.Schwartz	LB	54	D.Wilson
RT	78	J.Conklin	CB	26	L.Ryan	TE	87	T.Kelce	RCB	35	C.Ward
WR	11	A.Brown	SS	24	K.Vaccaro	WR	14	S.Watkins	LCB	21	B.Breeland
WR	19	T.Sharpe	FS	31	K.Byard	QB	15	P.Mahomes	CB	29	K.Fuller
QB	17	R.Tannehill	CB	25	A.Jackson	RB	26	Dam.Williams	FS	49	D.Sorensen
RB	22	D.Henry	СВ	35	T.Brock	WR	11	D.Robinson	SS	32	T.Mathieu

Rushing

TITANS INDIVIDUAL STATISTICS

Rushing		Att	Yds	Avg		Lg	TD
D.Henry		19	69	3.6		13	1
R.Tannehill		3	11	3.7		6	0
M.Mariota		1	5	5.0		5	0
Total		23	85	3.7		13	1
Passing	Att	Cmp	Yds	TD	Lg	IN	Rt
R.Tannehill	31	21	209	2	37	01	08.1
B.Kern	1	1	28	0	28	01	118.8
Total	32	22	237	2	37	01	11.1
Receiving		No	Yds	Avg		Lg	TD
C.Davis		5	65	13.0		22	0
A.Humphries		4	25	6.3		9	0
A.Brown		3	51	17.0		37	0
J.Smith		3	38	12.7		22	0
D.Henry		2	-8	-4.0		-2	0
A.Hooker		1	28	28.0		28	0
A.Firkser		1	22	22.0		22	1
M.Pruitt		1	9	9.0		9	0
D.Lewis		1	6	6.0		6	0
D.Kelly		1	1	1.0		1	1
Total		22	237	10.8		37	2
Interceptions		No	Yds	Avg		Lg	TD

Leading Tacklers (Coaching Totals)

K. Correa 10-6-4; L. Ryan 6-6-0; J. Brown 5-5-0

Sacks: K. Correa 1; D. Jones 0.5; J. Casey 0.5 FF: None FR: None

CHIEFS INDIVIDUAL STATISTICS

Att Yds Avg Lg TD

P.Mahomes	8	53	6.6	2	7 1
Dam.Williams	17	45	2.6	8	3 1
T.Hill	1	7	7.0	-	7 0
D.Thompson	1	7	7.0	-	7 0
Total	27	112	4.1	2	7 2
Passing	Att Cm	np Yds	TD	Lq II	N Rt
P.Mahomes		23 294	3		0120.4
Total		23 294	3		0120.4
Receiving	No	Yds	Avg	Lg	g TD
S.Watkins	7	114	16.3	60) 1
T.Hill	5	67	13.4	26	3 2
Dam.Williams	5	44	8.8	17	7 0
T.Kelce	3	30	10.0	18	3 0
D.Robinson	2	31	15.5	24	4 0
M.Hardman	1	8	8.0	8	3 0
Total	23	294	12.8	60	3
Interceptions	No	Yds	Avg	Lg	TD F
None				•	

Leading Tacklers (Press Box Totals)

T. Mathieu 9-6-3; D. Sorensen 8-6-2; D. Wilson 7-6-1

Sacks: T. Kpassagnon 2; F. Clark 1

FF: None FR: None

PLAYOFF GAME SUMMARIES



Wild Card Weekend: Titans 13, Ravens 20 Sunday, Jan. 10, 2021 • 12:00 p.m. CT • Nissan Stadium



In the AFC Wild Card Round, the Titans hosted the Baltimore Ravens and fell by a score of 20-13.

Tennessee got on the board first and built a 10-0 lead in the opening quarter. The Titans first touchdown came on a 10-play scoring drive that saw WR A.J. Brown contribute three receptions for 52 yards, including a 10-yard touchdown pass from QB Ryan Tannehill, to put Tennessee ahead 7-0. On the ensuing Baltimore possession, Ravens QB Lamar Jackson threw an interception to CB Malcolm Butler. The Titans took possession at their own 28-yard line and capitalized on the turnover as K Stephen Gostkowski converted a 45-yard field goal to make it a 10-0 game.

In the second quarter, Baltimore got into the red zone, but Jackson was sacked on third down by OLB **Brooks Reed**. The Ravens were forced to settle for a 33-yard field goal to make it a 10-3 contest. Later in the second quarter, facing a third-and-nine at the Tennessee 48-yard line, Jackson broke free for a 48-yard rushing touchdown to even the score 10-10.

Baltimore began the second half with possession of the ball and tacked on a touchdown on a 77-yard scoring drive. Jackson accounted for 34 yards on four carries to move the chains before Ravens RB **J.K. Dobbins** scored on a four-yard rush. Baltimore pulled ahead, 17-10.

In the fourth quarter, Tennessee inched within four points with a 25-yard field goal that made it 17-13, Baltimore. However, the Ravens added a field goal in the fourth quarter as well as Ravens K **Justin Tucker** converted a 51-yard attempt to make it 20-13. As Tennessee took possession down by seven with just over four minutes remaining, the Titans began driving. Tannehill was intercepted by Ravens CB **Marcus Peters**. The Titans ran out of time to mount a comeback and fell to the Ravens at home.

SCORING					
	1	2	3	4	Final
Baltimore	0	10	7	3	20
Tennessee	10	0	0	3	13

IEAM	SCORING PLAY	IIME
Titans	A.Brown 10 yd. pass from R.Tannehill (S.Gostkowski kicl	k)1-5:39
Titans	S.Gostkowski 45 yd. Field Goal	1-1:38
Ravens	J.Tucker 33 yd. Field Goal	2-9:59
Ravens	L.Jackson 48 yd. run (J.Tucker kick)	2-2:32
Ravens	J.Dobbins 4 yd. run (J.Tucker kick)	3-9:01
Titans	S.Gostkowski 25 yd. Field Goal	4-14:56
Ravens	J.Tucker 51 yd. Field Goal	4-4:19

Missed FGs: J. Tucker 52WR Attendance: 14,029 Time of Game: 2:45

Weather: 33°, Cloudy, wind NE 1 mph

Referee: Jerome Boger



TEAM STATISTICS

	Ravens	Titans
TOTAL FIRST DOWNS	22	12
THIRD DOWN EFFICIENCY	7-13-54%	4-12-33%
FOURTH DOWN EFFICIENCY	0-0-0%	1-1-100%
TOTAL NET YARDS	401	209
Plays - Avg.	64-6.3	49-4.3
NET YARDS RUSHING	236	51
Rushes - Avg.	35-6.7	22-2.3
NET YARDS PASSING	165	158
Sacks - Yards Lost	5-14	1-7
PASS ATT-COMP-INT	24-17-1	26-18-1
PUNTS - Avg.	2-50.5	5-45.6
Net Punting Average	46.5	45.6
PUNT RETURNS - Yards	0-0	2-8
KICKOFF RETURNS - Yards	1-20	2-46
INTERCEPTIONS - Yards	1-13	1-0
PENALTIES Number and Yards	5-60	2-10
FUMBLES - Lost	0-0	0-0
TOUCHDOWNS	2	1
EXTRA POINTS Made-Attempts	2-2	1-1
FIELD GOALS Made-Attempts	2-3	2-2
RED ZONE EFFICIENCY	1-3-33%	1-2-50%
GOAL TO GO EFFICIENCY	1-1-100%	1-2-50%
SAFETIES	0	0
GIVEAWAYS	1	1
TAKEAWAYS	1	1
TIME OF POSSESSION	33:38	26:22

RAV	ENS	STARTERS				TITANS STARTERS					
OFFENSE			DEFE	NSE		OFFENSE			DEFENSE		
WR	80	M.Boykin	DT	93	C.Campbell	TE	87	G.Swaim	NT	92	M.Dickerson
LT	78	O.Brown	NT	98	B.Williams	TE	81	J.Smith	DT	90	D.Jones
LG	77	B.Bozeman	DE	95	D.Wolfe	LT	72	D.Quessenberr	yDT	98	J.Simmons
С	65	P.Mekari	OLB	90	P.McPhee	LG	76	R.Saffold III	OLB	49	N.Dzubnar
RG	72	B.Powers	ILB	40	M.Harrison	С	60	B.Jones	ILB	54	R.Evans
RT	74	T.Phillips	WLB	58	L.Fort	RG	64	N.Davis	ILB	51	D.Long Jr.
TE	89	M.Andrews	SAM	99	M.Judon	RT	71	D.Kelly	OLB	58	H.Landry III
TE	85	E.Tomlinson	LCB	24	M.Peters	WR	11	A.Brown	CB	25	A.Jackson
QB	8	L.Jackson	FS	32	D.Elliott	QB	17	R.Tannehill	SS	24	K.Vaccaro
FB	42	P.Ricard	SS	36	C.Clark	FB	41	K.Blasingame	eFS	31	K.Byard
RB	27	J.Dobbins	RCB	44	M.Humphrey	RB	22	D.Henry	CB	21	M.Butler

R.Tannehill

Total

RB 27 J.Do	bbins	RCB	44 M	.Humph	rey					
RAVEN	S INDIV	IDUAL	STATIS	STICS						
Rushing	Att	Yds	Avq	Lq	TD					
L.Jackson	16	136	8.5	48						
J.Dobbins	9	43	4.8	12	1					
G.Edwards	8	38	4.8	8	0					
M.Brown	2	19	9.5	15	0					
Total	35	236	6.7	48	2					
Passing	Att Cn	np Yds	s TD	Lg IN	Rt					
L.Jackson		17 179		28 1	74.8					
Total	24	17 179	0	28 1	74.8					
Receiving	No	Yds	Avg	Lg	TD					
M.Brown	7	109	15.6	28	0					
M.Andrews	4	41	10.3	17	0					
P.Ricard	3	26	8.7	11	0					
W.Snead	2	9	4.5	5	0					
J.Dobbins	1	-6	-6.0	-6	0					
Total	17	179	10.5	28	0					
Interceptions	No	Yds	Avg	Lg	TD					
M.Peters	1	13	13.0	13	0					
Total	1	13	13.0	13	0					
Leading Tackl	Leading Tacklers (Press Box Totals)									
P. McPhee 6-5	-1; D. W	olfe 6-4	-2; M. F	lumphre	ey —					
5-4-1					-					

Sacks: D.Wolfe 1 FF: None FR: None

22	D.Henry	CB	21	M.Butler	
Т	TITANS INDI	/IDUAL	STA	TISTICS	

Rushing	Att	Yds	Avg	Lg	TD
D.Henry	18	40	2.2	8	0
R.Tannehill	2	6	3.0	4	0
J.McNichols	1	4	4.0	4	0
D.Evans	1	1	1.0	1	0
Total	22	51	2.3	8	0
Passing	Att Cmp	Yds	TD	Lg IN	l Rt

18 165

18 165

1 35

1 35

1 83 0

1 83.0

Receiving	No	Yds	Avg	Lg	TD
A.Brown	6	83	13.8	28	1
D.Henry	3	11	3.7	7	0
A.Firkser	2	44	22.0	35	0
N.Westbrook-lkh	ine 2	17	8.5	12	0
J.Smith	2	9	4.5	5	0
C.Batson	1	6	6.0	6	0
G.Swaim	1	5	5.0	5	0
R.Tannehill	1	-10	-10.0	-10	0
Total	18	165	9.2	35	1

Interceptions	No	Yds	Avg	Lg	TD
M.Butler	1	0	0.0	0	0
Total	1	0	0.0	0	0

Leading Tacklers (Press Box Totals)
H. Landry III 10-8-2; K. Vaccaro 9-6-3; R. Evans 9-5-4

Sacks: H. Landry III 2; D. Jones 1; B. Reed 1; M. Dickerson 1 FF: None FR: None



2021 SCHEDULE

*ALL TIMES ARE IN CT. TIMES AND DATES ARE SUBJECT TO CHANGE. HOME



AUG. 13 6:00 PM | PRESEASON



AUG. 21 6:30 PM | PRESEASON



6:00 PM | PRESEASON





SEP. 19 3:25 PM | WEEK 2





OCT. 3 12:00 PM | WEEK 4



OCT. 10 12:00 PM | WEEK 5



























