KATE GUERRA Vice President of Communications & Corporate Affairs | ROBBIE BOHREN Vice President of Football Communications

DWIGHT SPRADLIN Director of Football Communications | JARED PUFFER Associate Director of Football Communications | KAYLEE CONNORS Coordinator of Football Communications

SAVANNA HOWIE Manager of Communications & Corporate Affairs | TRAVIS McDANIEL Football Communications Assistant

ASCENSION SAINT THOMAS SPORTS PARK • 460 GREAT CIRCLE ROAD • NASHVILLE, TN 37228 • 615-565-4100 • TENNESSEETITANS.COM • @TITANS

FOR IMMEDIATE RELEASE

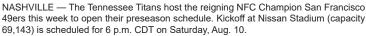
AUGUST 5, 2024



TITANS HOST NFC CHAMPION 49ERS TO OPEN PRESEASON

Tennessee Titans (0-0) vs. San Francisco 49ers (0-0)

Saturday, Aug. 10, 2024 • 6 p.m. CDT • Nissan Stadium • Nashville, Tenn. • TV: WKRN



This week marks the preseason debut of new Titans head coach **Brian Callahan**, who was hired in January as the 20th head coach in franchise history. He spent the past five seasons with the Cincinnati Bengals as offensive coordinator. Callahan, offensive coordinator **Nick Holz**, defensive coordinator **Dennard Wilson** and special teams coordinator **Colt Anderson** are among the 20 new Tennessee coaches.

The last time the Titans battled the 49ers was at Nissan Stadium on Thursday night, Dec. 23, 2021. The Titans won by a final score of 20-17 to improve their record to 6-9 in 15 all-time matchups with the 49ers in the regular season. The last preseason matchup occurred in 2005 at Candlestick Park, resulting in a 16-13 overtime victory for the 49ers.

THE BROADCAST

This week's contest will be televised regionally on the Titans Preseason TV Network, including flagship WKRN-News 2 in Nashville. Play-by-play announcer **Paul Burmeister** and analyst **Charles Davis** will call the action, and **Cory Curtis** will report from the sidelines.

During the preseason, fans in the Nashville market are able to livestream the broadcast on their mobile devices from the Titans Mobile App (iOS and Android), as well as on desktop computers and mobile web at TennesseeTitans.com. Restrictions apply.

Additionally, fans outside of Nashville can access live Titans preseason games with NFL+, which offers access to out-of-market preseason games across all devices, live local and primetime regular season and postseason games (phone and tablet only), live local and national audio for every game, and more.

The Titans Radio Network and Nashville flagship 104.5 The Zone carry all Titans games across the Mid-South with the "Voice of the Titans" **Mike Keith**, analyst **Dave McGinnis**, sideline reporter **Ramon Foster**, executive producer/gameday host **Rhett Bryan** and co-host **Amie Wells**.

FIRST LOOK AT CALLAHAN'S TITANS

In addition to Callahan and the coaching staff, the Titans' 91-man roster includes 35 members playing for the first time in two-tone blue (as of Aug. 4). Executive vice president/general manager Ran Carthon spearheaded the acquisitions of free agents such as cornerback Chidobe Awuzie (formerly with the Bengals), linebacker Kenneth Murray Jr. (Chargers), defensive lineman Sebastian Joseph-Day (49ers), center Lloyd Cushenberry III (Broncos), running back Tony Pollard (Cowboys), safety Jamal Adams (Seahawks), and wide receivers Calvin Ridley (Jaguars) and Tyler Boyd (Bengals). Former Kansas City Chiefs cornerback L'Jarius Sneed was acquired in a trade. In the draft, the team used its first selection (seventh overall) on Alabama tackle JC Latham.

Quarterback **Will Levis** is poised to begin his second preseason and his first as the team's starting signal caller. The 33rd-overall pick in the 2023 NFL Draft stepped into the lineup seven games into his rookie season and eventually totaled nine starts. He completed 149 of 255 passes for 1,808 yards with eight touchdowns and four interceptions.

After facing the 49ers on Saturday, the Titans will play their second home preseason game a week later against the Seattle Seahawks (Aug. 17). Before meeting at Nissan Stadium, the two teams will conduct joint practices at Ascension Saint Thomas Sports Park in Nashville on Aug. 14 and 15. The Titans close the preseason with a trip to play the New Orleans Saints on Aug. 25.

THE 49ERS

In 2023, the 49ers finished the regular season with a 12-5 record to claim their second consecutive NFC West title. They advanced to Super Bowl LVIII, ultimately

2024 TITANS SCHEDULE

	Maria B.	PRESEASON		
Day	Date	Opponent	Kickoff	TV
Sat	8/10	SAN FRANCISCO	6 p.m.	WKRN
Sat	8/17	SEATTLE	6 p.m.	WKRN
Sun	8/25	at New Orleans	1 p.m.	WKRN
		REGULAR SEAS	SON	
Day	Date	Opponent	Kickoff	TV
Sun	9/8	at Chicago	Noon	FOX
Sun	9/15	N.Y. JETS	Noon	CBS
Sun	9/22	GREEN BAY	Noon	FOX
Mon	9/30	at Miami	6:30 p.m.	ESPN
Sun	10/6	BYE		
Sun	10/13	INDIANAPOLIS	Noon*	CBS
Sun	10/20	at Buffalo	Noon*	CBS
Sun	10/27	at Detroit	Noon*	FOX
Sun	11/3	NEW ENGLAND	Noon*	FOX
Sun	11/10	at L.A. Chargers	3:05 p.m.*	FOX
Sun	11/17	MINNESOTA	Noon*	CBS
Sun	11/24	at Houston	Noon*	CBS
Sun	12/1	at Washington	Noon*	CBS
Sun	12/8	JACKSONVILLE	Noon*	CBS
Sun	12/15	CINCINNATI	Noon*	FOX
Sun	12/22	at Indianapolis	Noon*	CBS
Sun	12/29	at Jacksonville	Noon*	CBS
Sat/Sun	1/4-5	HOUSTON	TBD	TBD

All kickoff times Central | All games on Titans Radio
* Time, TV subject to change

falling in overtime to the Kansas City Chiefs. It was their second appearance in a Super Bowl (LIV) under **Kyle Shanahan**, who became the franchise's head coach in 2017.

San Francisco quarterback **Brock Purdy** is entering his third NFL season since he was chosen with the final pick of the 2022 NFL Draft. Since then, he has passed for 5,654 yards and 44 touchdowns with only 15 interceptions. His 111.4 passer rating during the past two seasons leads the league.

Purdy was one of nine 49ers who were selected to the Pro Bowl in 2023, and all returned to the club in 2024. The list also includes defensive end Nick Bosa, defensive tackle Javon Hargrave, fullback Kyle Juszczyk, tight end George Kittle, running back Christian McCaffrey, cornerback Charvarius Ward, inside linebacker Fred Warner and tackle Trent Williams.

GAME INFORMATION

Date of GameSaturday, Aug. 10, 2024Kickoff Time6 p.m. CDT

Venue Nissan Stadium
Location Nashville, Tenn.

Surface Matrix Helix Turf

Capacity 69,143

Home TeamTennessee Titans (0-0)

 Website
 www.TennesseeTitans.com

 Media Guide
 www.tennesseetitans.com/mediaguide

Franchise since 1960 (1960-96 Houston Oilers; 1997-98

Tennessee Oilers)

Ownership Amy Adams Strunk (Controlling Owner/

Co-Chairman, Board of Directors);

Kenneth S. Adams, IV (Board of Directors Co-Chair); Barclay Adams; Susan Lewis

President/CEO Burke Nihill President/Football Operations . . Chad Brinker

EVP/General Manager Ran Carthon (since 2023) **Head Coach** Brian Callahan (since 2024)

Special Teams Coordinator . . . Colt Anderson

Defensive Coordinator Dennard Wilson

Offensive Coordinator. Nick Holz

2023 NFL Offensive Rank 6-11 (4th Place, AFC South) **2023 NFL Offensive Rank** 28 (Total), 17 (Rush), 29 (Pass) **2023 NFL Defensive Rank** 18 (Total), 13 (Rush), 18 (Pass)

Visiting Team.....San Francisco 49ers (0-0)

Website..... <u>www.49ers.com</u>

Franchise since 1950

Co-Chairman Denise DeBartolo York

Co-Chairman John York **Chief Executive Officer** . . . Jed York

General Manager John Lynch (since 2017)

Head Coach Kyle Shanahan (since 2017)

Defensive Coordinator Nick Sorensen **Special Teams Coordinator** . . . Brian Schneider

2023 NFL Offensive Rank 2 (Total), 3 (Rush), 4 (Pass) **2023 NFL Defensive Rank** 8 (Total), 3 (Rush), 14 (Pass)

Referee.....Brad Allen

Television......WKRN News 2

 Play-by-Play
 Paul Burmeister

 Analyst
 Charles Davis

 Sideline Reporter
 Cory Curtis

TITANS PRESEASON TELEVISION AFFILIATES:

Nashville/Flagship..... WKRN Ch. 2 (ABC)

 Bowling Green, Ky.
 WNKY Ch. 40 (NBC 40.1/CBS 40.2)

 Chattanooga, Ten.
 WRCB Ch. 3 (NBC) - Aug. 17 & 25

 Huntsville, Ala.
 WHDF Ch. 15 (CW) - Aug. 10 & 17

WHNT Ch. 19 (CBS) - Aug. 25





SERIES AT A GLANCE

- Overall series (regular & postseason): 49ers lead 9-6
- Regular season series: 49ers lead 9-6
- Postseason series: None
- > Total points: Titans 303, 49ers 338
- Current streak: One win by Titans
- Titans at home vs. 49ers: 3-5
- > Titans on the road vs. 49ers: 3-4
- Longest winning streak by Titans: 2 (twice, last 2005-09)
- Longest losing streak by Titans: 4 (1981-90)
- Titans vs. 49ers at Nissan Stadium: 2-1
- Last time at Nissan Stadium: 49ers 17 at TITANS 20 (12/23/21)
- Titans vs. 49ers at Levi's Stadium: 0-1
- > Last Time at Levi's Stadium: Titans 23 at 49ERS 25 (12/17/17)
- First time: 49ERS 30 at Oilers 20 (1-15-70)
- Brian Callahan's record vs. 49ers: 0-0
- Kyle Shanahan's record vs. Titans: 1-1
- Brian Callahan's record vs. Kyle Shanahan: 0-0

A TITANS VICTORY WOULD ...

- Give Brian Callahan a win in his first preseason outing as a head coach.
- Improve the Titans' all-time preseason record at Nissan Stadium to 31-16.
- Increase the Titans' current preseason winning streak at home to four games.

Radio	. Titans Radio Network
Flagship	. WGFX 104.5 FM-The Zone
Streaming	. <u>Titans Mobile App</u> (Nashville market only), <u>TennesseeTitans.com</u> (Nashville), NFL+ (outside of Nashville)
Satellite Radio	. Sirius 88, XM 88, SXM 88, siriusxm.us/TitansSXM, Internet 830
Play-by-Play	. Mike Keith
Analyst	. Dave McGinnis
Gameday Hosts	. Rhett Bryan, Amie Wells
Reporter	. Ramon Foster

Gameday Promotions & Entertainment (subject to change)

Tailgate Stage Stretta Band
National Anthem Audriix

Halftime Punt, Pass & Kick competition





QUICK CLICKS

Titans Information

Latest News

Most Recent Press Conferences

New Nissan Stadium Information

Titans Media Guide

Titans Tickets

Titans in the Community

Current Nissan Stadium & Game Day Information

Titans Podcasts and Titans Radio

SERIES HISTORY

In total, the Titans and 49ers have met only 15 times since the AFL-NFL merger in 1970. The 49ers lead the series 9-6, although the Titans have taken three of the past five clashes.

Most recently, the Titans hosted the 49ers at Nissan Stadium on Thursday night, Dec. 23, 2021. Kicker **Randy Bullock** provided the gamewinning, 44-yard field goal with four seconds remaining in the fourth quarter, lifting the Titans to a 20-17 win. Wide receiver **A.J. Brown** led Tennessee with 145 yards on a career-high 11 receptions, including a touchdown.

On Dec. 17, 2017, the Titans made their first and only appearance at Levi's Stadium, which opened in 2014. **Ryan Succop** made a 50-yard field goal to provide the Titans a one-point lead with 1:07 remaining in the fourth quarter, but the 49ers responded with a 45-yard field goal by **Robbie Gould** as time expired to give them a 25-23 victory.

The last time the Titans won in San Francisco was at Candlestick Park on Nov. 8, 2009. The Titans tallied 24 points off four turnovers and held on for a 34-27 victory. Running back **Chris Johnson** scored two touchdowns and recorded his third of 12 consecutive 100-yard rushing performances, totaling 135 yards on a then-career-high 25 carries.

The Oilers-49ers series originated in Houston on Nov. 15, 1970. The 49ers won 30-20, one of 10 regular season victories that year for the eventual NFC West Champions.

MOST RECENT MATCHUPS

2009 Week 9 • Nov. 8, 2009 • TITANS 34 at 49ers 27

Chris Johnson rushes for 135 yards and two touchdowns ... Vince Young passes for 172 yards and rushes for a seven-yard score ... The Titans defense intercepts three Alex Smith passes and adds four sacks and a fumble recovery ... The score is tied 17-17 through three quarters before the Titans score 17 points in the fourth quarter ... Cornerback Cortland Finnegan scores and seals the win with a 39-yard interception return for a touchdown with less than three minutes remaining.

2013 Week 7 • Oct. 20, 2013 • 49ERS 31 at Titans 17

The 49ers convert eight of their first 10 third downs and score the game's first 24 points while holding the Titans scoreless until the fourth quarter ... 49ers quarterback Colin Kaepernick passes for 199 yards and adds 68 rushing yards and a rushing touchdown ... Frank Gore scores on a pair of one-yard runs for the 49ers ... The Titans cut the deficit to 24-10 before a muffed punt return results in another 49ers touchdown ... Jake Locker passes for 326 yards, two touchdowns and an interception.

2017 Week 15 • Dec. 17, 2017 • Titans 23 at 49ERS 25

Robbie Gould makes six field goals, including the game-winner from 45 yards as time expires ... Gould's game-winner follows a 50-yarder by Ryan Succop that put the Titans ahead 23-22 with 1:07 remaining ... Jimmy Garoppolo passes for 381 yards and engineers seven scoring drives in nine San Francisco possessions ... 49ers receiver Marquise Goodwin records a game-high 10 receptions for 114 yards ... Marcus Mariota passes for 241 yards and a pair of touchdowns.

2021 Week 16 • Dec. 23, 2021 • 49ers 17 at TITANS 20

In a Thursday night game, the Titans trail 10-0 before scoring 17 unanswered points ... Randy Bullock connects on a game-winning, 44-yard field goal with four seconds remaining ... A.J. Brown returns after missing three games and catches 11 passes for 145 yards, including an 18-yard touchdown pass from Ryan Tannehill ... The Titans offense converts six times on third-and-10-plus ... San Francisco's Deebo Samuel catches nine passes for 159 yards and adds 32 yards on five carries ... Jackrabbit Jenkins intercepts Jimmy Garoppolo in the end zone, and Amani Hooker's interception in 49ers territory sets up a touchdown.

ALL-TIME SERIES RESULTS

TITANS vs. 49ERS 49ers lead 9-6

Date	Site	W/L	Score
11-15-70	Hou	L	20-30
12-7-75	SF	W	27-13
9-17-78	Hou	W	20-19
12-13-81	SF	L	6-28
10-21-84	Hou	L	21-34
11-8-87	SF	L	20-27
10-7-90	Hou	L	21-24
12-25-93	SF	W	10-7
10-27-96	Hou	L	9-10
10-3-99	SF	L	22-24
11-27-05	Ten	W	33-22
11-8-09	SF	W	34-27
10-20-13	Ten	L	17-31
12-17-17	SF	L	23-25
12-23-21	Ten	W	20-17







TITANS-49ERS: THE LAST MEETING



2021 Week 16: Titans 20, 49ers 17 Thursday, Dec. 23, 2021 • 7:20 p.m. CT • Nissan Stadium



In Week 16 of the 2021 season, the Titans hosted the San Francisco 49ers on Thursday Night Football and won by a score of 20-17. WR **A.J. Brown** returned to the lineup and led the team with a career-best 11 receptions for 145 yards and a touchdown, while the defense recorded two takeaways on interceptions.

San Francisco jumped out to an early 10-0 lead in the first half. On their opening possession, 49ers QB **Jimmy Garoppolo** led his team on a nine-play, 75-yard scoring drive that featured first-down receptions by 49ers WRs **Deebo Samuel** and **Brandon Aiyuk**. The drive culminated in a one-yard rushing score by 49ers RB **Jeff Wilson Jr**. for a 7-0 advantage.

In the second quarter San Francisco added an 11-play scoring drive that included 22 total yards by Wilson. However, the Tennessee defense forced the 49ers to settle for a 48-yard field goal to make it 10-0, San Francisco.

The Titans opened up the second half with a 13-play scoring drive to get on the board. On third-and-15, QB **Ryan Tannehill** connected with WR **Nick Westbrook-Ikhine** for a 24-yard first down pass, and Tannehill also hit Brown for two first downs that totaled 31 yards. Ultimately K **Randy Bullock** converted a 38-yard field goal to make it 10-3. On the first play of the ensuing San Francisco possession, S **Amani Hooker** picked off Garoppolo and returned the ball 21 yards to the 49ers 18-yard line. RB **Jeremy McNichols** then moved the ball 15 yards on two carries before RB **D'Onta Foreman** rushed in a three-yard touchdown to tie the game, 10-10.

After forcing San Francisco to turn the ball over on downs at Tennessee's 41-yard line, the Titans strung together another scoring drive that included a 42-yard bomb from Tannehill to Brown on third-and-23. The possession culminated in an 18-yard touchdown by Brown, as the Titans pulled ahead 17-10.

Later in the fourth quarter, the 49ers tied the game on a scoring drive that featured a field-flipping 56-yard pass from Garoppolo to Samuel. With just under three minutes remaining in regulation, Garoppolo connected with Aiyuk for a two-yard score that tied

the game, 17-17.

Tennessee's offense took possession of the ball, beginning the drive at their own 25-yard line and in need of a score. Tannehill contributed a 23-yard rush to help drive the Titans into 49ers territory. With four seconds remaining in regulation, Bullock successfully kicked a 44-yard game-winner as the Titans sealed a 20-17 home primetime victory.

SCORING						
	1	2	3	4	Final	
San Francisco	7	3	0	7	17	
Tennessee	0	0	10	10	20	

TEAM	SCORING PLAY	TIME	
49ers	J.Wilson 1 yd. run (R.Gould kick)	1-9:57	
49ers	R.Gould 48 yd. Field Goal	2-8:31	
Titans	R.Bullock 38 yd. Field Goal	3-8:45	
Titans	D.Foreman 3 yd. run (R.Bullock kick)	3-7:13	
Titans	A.Brown 18 yd. pass from R.Tannehill (R.Bullock kick)	4-13:02	
49ers	B.Aiyuk 2 yd. pass from J.Garoppolo (R.Gould kick)	4-2:20	
Titans	R.Bullock 44 yd. Field Goal	4-0:04	

Missed FGs: None Attendance: 69,361 Time of Game: 3:50

Weather: 54°, Clear, Wind S 6 mph

Referee: Shawn Hochuli

CLICK TO WATCH HIGHLIGHTS



TEAM STATISTICS

	49ers	Titans
TOTAL FIRST DOWNS	22	16
THIRD DOWN EFFICIENCY	3-8-37.5% 9	9-16-56.3%
FOURTH DOWN EFFICIENCY	1-2-50.0%	0-0-0.0%
TOTAL NET YARDS	389	278
Plays - Avg.	58-6.7	58-4.8
NET YARDS RUSHING	83	90
Rushes - Avg.	21-4.0	24-3.8
NET YARDS PASSING	306	188
Sacks - Yards Lost	2-16	4-21
PASS ATT-COMP-INT	35-26-2	30-22-0
PUNTS - Avg.	2-35.0	5-46.0
Net Punting Average	35.0	39.6
PUNT RETURNS - Yards	1-12	0-0
KICKOFF RETURNS - Yards	0-0	2-57
INTERCEPTIONS - Yards	0-0	2-21
PENALTIES Number and Yards	5-41	6-57
FUMBLES Number and Lost	3-0	0-0
TOUCHDOWNS	2	2
EXTRA POINTS Made-Attempts	2-2	2-2
RED ZONE EFFICIENCY	2-4-50%	2-2-100%
GOAL TO GO EFFICIENCY	2-3-67%	1-1-100%
SAFETIES	0	0
GIVEAWAYS	2	0
TAKEAWAYS	0	2
TIME OF POSSESSION	30:31	29:29

49E	RS S	TARTERS				TITA	NS	STARTERS			
OFF	ENS	Ε	DEFE	NSE		OFF	ENS	SE .	DEFE	NSE	
WR	11	B.Aiyuk	LDE	56	S.Ebukam	WR	11	A.Brown	DT	93	T.Tart
TE	85	G.Kittle	LDT	91	A.Armstead	WR	2	J.Jones	NT	90	N.Jones
LT	71	T.Williams	RDT	93	D.Jones	LT	75	D.Radunz	DT	98	J.Simmons
LG	75	L.Tomlinson	RDE	97	N.Bosa	LG	62	A.Brewer	OLB	58	H.Landry
С	50	A.Mack	SAM	51	A.Al-Shaair	С	60	B.Jones	OLB	48	B.Dupree
RG	60	D.Brunskill	MIKE	54	F.Warner	RG	64	N.Davis	ILB	54	R.Evans
RT	66	T.Compton	WILL	36	M.Harris	RT	72	D.Quessenberry	LB	41	Z.Cunningham
WR	19	D.Samuel	LCB	20	A.Thomas	TE	87	G.Swaim	CB	26	K.Fulton
QB	10	J.Garoppolo	RCB	26	J.Norman	TE	85	M.Pruitt	CB	38	B.Skrine
FB	44	K.Juszczyk		1	J.Ward	QB	17	R.Tannehill	S	31	K.Byard
RB	22	J.Wilson	SS	3	J.Tartt	RB	40	D.Hilliard	S	37	A.Hooker

Punking Att Value Aven Lee T								
Rushing	Att	Yds	Avg	Lg	TD			
J.Wilson	14	45	3.2	9	1			
D.Samuel	5	32	6.4	12	0			
J.Hasty	1	3	3.0	3	0			
J.Garoppolo	1	3	3.0	3	0			
Total	21	83	4.0	12	1			
Passing	Att Cm	p Yds	TD	Lg IN	Rt			
J.Garoppolo	35 2	6 322	1	56 2	88.0			
Total	35 2	6 322	1	56 2	88.0			
Receiving	No	Yds	Avg	Lg	TD			
D.Samuel	9	159	17.7	56	0			
B.Aiyuk	4	40	10.0	17	1			
K.Juszczyk	3	45	15.0	26	0			
J.Hasty	3	26	8.7	12	0			
J.Wilson	3	12	4.0	11	0			
G.Kittle	2	21	10.5	16	0			
J.Jennings	2	19	9.5	11	0			
T	26	322	12.4	56	1			
Total								

F. Warner 6-5-1; J. Tartt 6-5-1; A. Al-Shaair 6-1-5
Sacks: S. Ebukam 1.5; K. Street 1; J. Willis 1; A. Al-Shaair 0.5 FF: None FR: None

TITANS IN	NDIVII	DUAL S	TATIS	TIC	S	
Rushing	Att	Yds	Avg		Lg	TD
J.McNichols	7	31	4.4		10	0
R.Tannehill	3	22	7.3		23	0
D.Hilliard	5	20	4.0		9	0
D.Foreman	9	17	1.9		8	1
Total	24	90	3.8		23	1
Passing At	t Cm	p Yds	TD	Lg	IN	Rt
R.Tannehill 29	9 2	209	1	42	0	106.8
A.Brown	1	0 0	0	0	0	39.6
Total 30) 2	2 209	1	42	0	103.3
Receiving	No	Yds	Avg		Lg	TD
A.Brown	11	145	13.2		42	1
00.	2	10	3.3		6	0
G.Swaim	3	10	5.5		U	U
N.Westbrook-lkhine	-	38	19.0		24	0

A.FIFKSEF	1	13	13.0	13	U
J.Jones	1	7	7.0	7	0
C.Rogers	1	3	3.0	3	0
K.Blasingame	1	-1	-1.0	-1	0
Total	22	209	9.5	42	1
Interceptions	No	Yds	Avg	Lg	TD
Interceptions A.Hooker	No	Yds 21	Avg 21.0	Lg 21	TD
A.Hooker		21	21.0	21	0

Leading Tacklers (Press Box Totals)

R. Evans 7-5-2; B. Skrine 7-4-3; K. Byard 6-4-2

Sacks: B. Dupree 1; D. Autry 1 FF: R. Evans 1; K. Byard 1 FR: None





2023 TALE OF THE TAPE

			A VALUE
OFFENSE GAMES (Won-Lost)	Tenn. 6-11	S.F. 12-5	NFL/Avg
FIRST DOWNS	298	383	327.4
Rushing	103	147	109.5
Passing	158	207	188.4
Penalty	37	29	29.5
YDS GAINED (tot)	4913	6773	5636.9
Avg per Game	289.0	398.4	331.6
RUSHING (net)	1846	2389	1915.2
Avg per Game	108.6	140.5	112.7
Rushes	444	499	456.4
Yards per Rush PASSING (net)	4.2 3067	4.8 4384	4.2 3721.7
Avg per Game	180.4	257.9	218.9
Passes Att.	494	491	572.3
Completed	304	336	369.0
Pct Completed	61.5	68.4	64.5
Yards Gained	3512	4577	4017.7
Sacked	64	34	44.1
Yards Lost	445	193	296.0
Had intercepted	11	12	13.4
Yards Opp Ret	101	111	170.2
Opp TDs on Int	350/61/109		1.4
PUNTS	80	52	70.7
Avg Yards	50.1	47.7	47.3
PUNT RETURNS	42	34	30.5
Avg Return Returned for TD	7.9	8.0	9.6
KICKOFF RETURNS	0 18	0 20	0.3 18.3
Avg Return	20.7	21.9	23.0
Returned for TD	0	0	0.1
PENALTIES	110	101	97.1
Yards Penalized	882	933	800.6
FUMBLES BY	19	16	20.3
Fumbles Lost	9	6	9.5
Opp Fumbles	19	16	20.3
Opp Fum Lost	8	6	9.5
POSS. TIME (avg)	29:14	31:08	30:00
TOUCHDOWNS	31	61	40.7
Rushing	16	27	14.7
Passing	. 14	33	23.6
Returns EXTRA-PT KICKS	1 28/30	1 60/61	2.4 96%
2-PT CONVERSIONS	1/1	0/0	55%
FIELD GOALS/FGA	29/30	21/25	28/33
POINTS SCORED	305	491	370.1
100			
DEFENSE	Tenn.	S.F.	NFL/Avg
POINTS ALLOWED	367	298	10 mm
OPP FIRST DOWNS			370.1
	334	319	327.4
Rushing	103	319 97	327.4 109.5
Rushing Passing	103 189	319 97 190	327.4 109.5 188.4
Rushing Passing Penalty	103 189 42	319 97 190 32	327.4 109.5 188.4 29.5
Rushing Passing Penalty OPP YARDS GAINED	103 189 42 5697	319 97 190 32 5167	327.4 109.5 188.4 29.5 5636.9
Rushing Passing Penalty OPP YARDS GAINED Avg per Game	103 189 42 5697 335.1	319 97 190 32 5167 303.9	327.4 109.5 188.4 29.5 5636.9 331.6
Rushing Passing Penalty OPP YARDS GAINED Avg per Game OPP RUSHING(net)	103 189 42 5697 335.1 1831	319 97 190 32 5167 303.9 1525	327.4 109.5 188.4 29.5 5636.9 331.6 1915.2
Rushing Passing Penalty OPP YARDS GAINED Avg per Game OPP RUSHING(net) Avg per Game	103 189 42 5697 335.1 1831 107.7	319 97 190 32 5167 303.9 1525 89.7	327.4 109.5 188.4 29.5 5636.9 331.6 1915.2 112.7
Rushing Passing Penalty OPP YARDS GAINED Avg per Game OPP RUSHING(net) Avg per Game Rushes	103 189 42 5697 335.1 1831 107.7 480	319 97 190 32 5167 303.9 1525 89.7 369	327.4 109.5 188.4 29.5 5636.9 331.6 1915.2 112.7 456.4
Rushing Passing Penalty OPP YARDS GAINED Avg per Game OPP RUSHING(net) Avg per Game	103 189 42 5697 335.1 1831 107.7	319 97 190 32 5167 303.9 1525 89.7	327.4 109.5 188.4 29.5 5636.9 331.6 1915.2 112.7
Rushing Passing Penalty OPP YARDS GAINED Avg per Game OPP RUSHING(net) Avg per Game Rushes Yards per Rush	103 189 42 5697 335.1 1831 107.7 480 3.8	319 97 190 32 5167 303.9 1525 89.7 369 4.1	327.4 109.5 188.4 29.5 5636.9 331.6 1915.2 112.7 456.4 4.2
Rushing Passing Penalty OPP YARDS GAINED Avg per Game OPP RUSHING(net) Avg per Game Rushes Yards per Rush OPP PASSING(net)	103 189 42 5697 335.1 1831 107.7 480 3.8 3866	319 97 190 32 5167 303.9 1525 89.7 369 4.1 3642	327.4 109.5 188.4 29.5 5636.9 331.6 1915.2 112.7 456.4 4.2 3721.7
Rushing Passing Penalty OPP YARDS GAINED Avg per Game OPP RUSHING(net) Avg per Game Rushes Yards per Rush OPP PASSING(net) Avg per Game	103 189 42 5697 335.1 1831 107.7 480 3.8 3866 227.4	319 97 190 32 5167 303.9 1525 89.7 369 4.1 3642 214.2	327.4 109.5 188.4 29.5 5636.9 331.6 1915.2 112.7 456.4 4.2 3721.7 218.9
Rushing Passing Penalty OPP YARDS GAINED Avg per Game OPP RUSHING(net) Avg per Game Rushes Yards per Rush OPP PASSING(net) Avg per Game Passes Att. Completed Pct Completed	103 189 42 5697 335.1 1831 107.7 480 3.8 3866 227.4 571 387 67.8	319 97 190 32 5167 303.9 1525 89.7 369 4.1 3642 214.2 621 410 66.0	327.4 109.5 188.4 29.5 5636.9 331.6 1915.2 112.7 456.4 4.2 3721.7 218.9 572.3 369.0 64.5
Rushing Passing Penalty OPP YARDS GAINED Avg per Game OPP RUSHING(net) Avg per Game Rushes Yards per Rush OPP PASSING(net) Avg per Game Passes Att. Completed Pct Completed Sacked	103 189 42 5697 335.1 1831 107.7 480 3.8 3866 227.4 571 387 67.8 45	319 97 190 32 5167 303.9 1525 89.7 369 4.1 3642 214.2 621 410 66.0 48	327.4 109.5 188.4 29.5 5636.9 331.6 1915.2 112.7 456.4 4.2 3721.7 218.9 572.3 369.0 64.5 44.1
Rushing Passing Penalty OPP YARDS GAINED Avg per Game OPP RUSHING(net) Avg per Game Rushes Yards per Rush OPP PASSING(net) Avg per Game Passes Att. Completed Pct Completed Sacked Yards Lost	103 189 42 5697 335.1 1831 107.7 480 3.8 3866 227.4 571 387 67.8 45 315	319 97 190 32 5167 303.9 1525 89.7 369 4.1 3642 214.2 621 410 66.0 48 307	327.4 109.5 188.4 29.5 5636.9 331.6 1915.2 112.7 456.4 4.2 3721.7 218.9 572.3 369.0 64.5 44.1 296.0
Rushing Passing Penalty OPP YARDS GAINED Avg per Game OPP RUSHING(net) Avg per Game Rushes Yards per Rush OPP PASSING(net) Avg per Game Passes Att. Completed Pct Completed Sacked Yards Lost INTERCEPTED BY	103 189 42 5697 335.1 1831 107.7 480 3.8 3866 227.4 571 387 67.8 45 315 6	319 97 190 32 5167 303.9 1525 89.7 369 4.1 3642 214.2 621 410 66.0 48 307 22	327.4 109.5 188.4 29.5 5636.9 331.6 1915.2 112.7 456.4 4.2 3721.7 218.9 572.3 369.0 64.5 44.1 296.0 13.4
Rushing Passing Penalty OPP YARDS GAINED Avg per Game OPP RUSHING(net) Avg per Game Rushes Yards per Rush OPP PASSING(net) Avg per Game Passes Att. Completed Pct Completed Sacked Yards Lost INTERCEPTED BY Yards Returned	103 189 42 5697 335.1 1831 107.7 480 3.8 3866 227.4 571 387 67.8 45 315 6 86	319 97 190 32 5167 303.9 1525 89.7 369 4.1 3642 214.2 621 410 66.0 48 307 22 309	327.4 109.5 188.4 29.5 5636.9 331.6 1915.2 112.7 456.4 4.2 3721.7 218.9 572.3 369.0 64.5 44.1 296.0 13.4 170.2
Rushing Passing Penalty OPP YARDS GAINED Avg per Game OPP RUSHING(net) Avg per Game Rushes Yards per Rush OPP PASSING(net) Avg per Game Passes Att. Completed Pct Completed Sacked Yards Lost INTERCEPTED BY Yards Returned Returned for TD	103 189 42 5697 335.1 1831 107.7 480 3.8 3866 227.4 571 387 67.8 45 315 6 86 1	319 97 190 32 5167 303.9 1525 89.7 369 4.1 3642 214.2 621 410 66.0 48 307 22 309 1	327.4 109.5 188.4 29.5 5636.9 331.6 1915.2 112.7 456.4 4.2 3721.7 218.9 572.3 369.0 64.5 44.1 296.0 13.4 170.2 1.4
Rushing Passing Penalty OPP YARDS GAINED Avg per Game OPP RUSHING(net) Avg per Game Rushes Yards per Rush OPP PASSING(net) Avg per Game Passes Att. Completed Pct Completed Sacked Yards Lost INTERCEPTED BY Yards Returned Returned for TD OPP PUNT RETURNS	103 189 42 5697 335.1 1831 107.7 480 3.8 3866 227.4 571 387 67.8 45 315 6 86 1	319 97 190 32 5167 303.9 1525 89.7 369 4.1 3642 214.2 621 410 66.0 48 307 22 309 1	327.4 109.5 188.4 29.5 5636.9 331.6 1915.2 112.7 456.4 4.2 3721.7 218.9 572.3 369.0 64.5 44.1 296.0 13.4 170.2 1.4 30.5
Rushing Passing Penalty OPP YARDS GAINED Avg per Game OPP RUSHING(net) Avg per Game Rushes Yards per Rush OPP PASSING(net) Avg per Game Passes Att. Completed Pct Completed Sacked Yards Lost INTERCEPTED BY Yards Returned Returned for TD OPP PUNT RETURNS Avg return	103 189 42 5697 335.1 1831 107.7 480 3.8 3866 227.4 571 387 67.8 45 315 6 86 1	319 97 190 32 5167 303.9 1525 89.7 369 4.1 3642 214.2 621 410 66.0 48 307 22 309 1 22 10.0	327.4 109.5 188.4 29.5 5636.9 331.6 1915.2 112.7 456.4 4.2 3721.7 218.9 572.3 369.0 64.5 44.1 296.0 13.4 170.2 1.4 30.5 9.6
Rushing Passing Penalty OPP YARDS GAINED Avg per Game OPP RUSHING(net) Avg per Game Rushes Yards per Rush OPP PASSING(net) Avg per Game Passes Att. Completed Pct Completed Sacked Yards Lost INTERCEPTED BY Yards Returned Returned for TD OPP PUNT RETURNS Avg return OPP KICKOFF RET	103 189 42 5697 335.1 1831 107.7 480 3.8 3866 227.4 571 387 67.8 45 315 6 86 1 29 11.3 35	319 97 190 32 5167 303.9 1525 89.7 369 4.1 3642 214.2 621 410 66.0 48 307 22 309 1 22 10.0 32	327.4 109.5 188.4 29.5 5636.9 331.6 1915.2 112.7 456.4 4.2 3721.7 218.9 572.3 369.0 64.5 44.1 296.0 13.4 170.2 1.4 30.5 9.6 18.3
Rushing Passing Penalty OPP YARDS GAINED Avg per Game OPP RUSHING(net) Avg per Game Rushes Yards per Rush OPP PASSING(net) Avg per Game Passes Att. Completed Pct Completed Sacked Yards Lost INTERCEPTED BY Yards Returned Returned for TD OPP PUNT RETURNS Avg return OPP KICKOFF RET Avg return	103 189 42 5697 335.1 1831 107.7 480 3.8 3866 227.4 571 387 67.8 45 315 6 86 1 29 11.3 35 23.3	319 97 190 32 5167 303.9 1525 89.7 369 4.1 3642 214.2 621 410 66.0 48 307 22 309 1 22 10.0 32 23.3	327.4 109.5 188.4 29.5 5636.9 331.6 1915.2 112.7 456.4 4.2 3721.7 218.9 572.3 369.0 64.5 44.1 296.0 13.4 170.2 1.4 30.5 9.6 18.3 23.0
Rushing Passing Penalty OPP YARDS GAINED Avg per Game OPP RUSHING(net) Avg per Game Rushes Yards per Rush OPP PASSING(net) Avg per Game Passes Att. Completed Pct Completed Sacked Yards Lost INTERCEPTED BY Yards Returned Returned for TD OPP PUNT RETURNS Avg return OPP KICKOFF RET Avg return OPP TOUCHDOWNS	103 189 42 5697 335.1 1831 107.7 480 3.8 3866 227.4 571 387 67.8 45 315 6 86 1 29 11.3 35	319 97 190 32 5167 303.9 1525 89.7 369 4.1 3642 214.2 621 410 66.0 48 307 22 309 1 22 10.0 32	327.4 109.5 188.4 29.5 5636.9 331.6 1915.2 112.7 456.4 4.2 3721.7 218.9 572.3 369.0 64.5 44.1 296.0 13.4 170.2 1.4 30.5 9.6 18.3 23.0 40.7
Rushing Passing Penalty OPP YARDS GAINED Avg per Game OPP RUSHING(net) Avg per Game Rushes Yards per Rush OPP PASSING(net) Avg per Game Passes Att. Completed Pct Completed Sacked Yards Lost INTERCEPTED BY Yards Returned Returned for TD OPP PUNT RETURNS Avg return OPP KICKOFF RET Avg return OPP TOUCHDOWNS Rushing	103 189 42 5697 335.1 1831 107.7 480 3.8 3866 227.4 571 387 67.8 45 315 6 86 1 29 11.3 35 23.3 33	319 97 190 32 5167 303.9 1525 89.7 369 4.1 3642 214.2 621 410 66.0 48 307 22 309 1 22 10.0 32 23.3 31	327.4 109.5 188.4 29.5 5636.9 331.6 1915.2 112.7 456.4 4.2 3721.7 218.9 572.3 369.0 64.5 44.1 296.0 13.4 170.2 1.4 30.5 9.6 18.3 23.0
Rushing Passing Penalty OPP YARDS GAINED Avg per Game OPP RUSHING(net) Avg per Game Rushes Yards per Rush OPP PASSING(net) Avg per Game Passes Att. Completed Pct Completed Sacked Yards Lost INTERCEPTED BY Yards Returned Returned for TD OPP PUNT RETURNS Avg return OPP KICKOFF RET Avg return OPP TOUCHDOWNS	103 189 42 5697 335.1 1831 107.7 480 3.8 3866 227.4 571 387 67.8 45 315 6 86 1 29 11.3 35 23.3 33 10	319 97 190 32 5167 303.9 1525 89.7 369 4.1 3642 214.2 621 410 66.0 48 307 22 309 1 22 10.0 32 23.3 31 10	327.4 109.5 188.4 29.5 5636.9 331.6 1915.2 112.7 456.4 4.2 3721.7 218.9 572.3 369.0 64.5 44.1 296.0 13.4 170.2 1.4 30.5 9.6 18.3 23.0 40.7 14.7

2024 SCHEDULE & RESULTS



PRESEASON

Opponent	W/L	Score
San Francisco		
Seattle		
at New Orleans		
	San Francisco Seattle	San Francisco Seattle

REGULAR SEASON

Date	Opponent	W/L	Score
09/08	at Chicago		
09/15	N.Y. Jets		
09/22	Green Bay		
09/30	at Miami		
10/13	Indianapolis		
10/20	at Buffalo		
10/27	at Detroit		
11/03	New England		
11/10	at L.A. Chargers		
11/17	Minnesota		
11/24	at Houston		
12/01	at Washington		
12/08	Jacksonville		
12/15	Cincinnati		
12/22	at Indianapolis		
12/29	at Jacksonville		
TBD	Houston		



PRESEASON

Date	Opponent	W/L	Score
08/10	at Tennessee		
08/18	New Orleans		
08/25	at Las Vegas		

	REGULAR SE	EASON	
Date	Opponent	W/L	Score
09/09	N.Y. Jets		
09/15	at Minnesota		
09/22	at L.A. Rams		
09/29	New England		
10/06	Arizona		
10/10	at Seattle		
10/20	Kansas City		
10/27	Dallas		
11/10	at Tampa Bay		
11/17	Seattle		
11/24	at Green Bay		
12/01	at Buffalo		
12/08	Chicago		
12/12	L.A. Rams		
12/22	at Miami		
12/30	Detroit		
TBD	at Arizona		

_					
-1	$\boldsymbol{A}\boldsymbol{A}\boldsymbol{A}$	BEALL			UAL LEADERS
"	11/3		$\Delta R \leq E \Delta \leq C$	N	HALLEALIERS

2	023 REGI	JLAI	R SE	ASO	N IN	DIVI	DU	ALI	LEA	DERS	
Passing	<u> </u>	Att	Cmp	Yds	Pct	Y/Att	TD	Int	Lg	Sack/Lost	Rtg
Titans	W. Levis	255	149	1,808	58.4	7.1	8	4	61t	28/185	84.
	R. Tannehill	230	149	1,616	64.8	7.0	4	7	70	32/230	78.
49ers	B. Purdy	444	308	4,280	69.4	9.6	31	11	76t	28/153	113.0
Rushing		No.	Yds	Avg	Long	TD					
Titans	D. Henry	280	1,167	4.2	69	12					
	T. Spears	100	453	4.5	23	2					
49ers	C. McCaffrey	272	1,459	5.4	72	14					
	E. Mitchell	75	281	3.7	18	2					
Receiving		No.	Yds	Avg	Long	TD					
Titans	D. Hopkins	75	1,057	14.1	61t	7					
	C. Okonkwo	54	528	9.8	39	1					
	T. Spears	52	385	7.4	48	1					
	N. Westbrook-lkh	ine 28	370	13.2	33t	3					
49ers	B. Aiyuk	75	1,342	17.9	76t	7					
	C. McCaffrey	67	564	8.4	41t	7					
	G. Kittle	65	1,020	15.7	66t	6					
	D. Samuel	60	892	14.9	54t	7					
Interceptio	ns	No.	Yds	Avg	Long	TD					
Titans	S. Murphy-Bun	ting 2	12	6.0	10	0					
49ers	C. Ward	5	91	18.2	66t	1					
Punting		No.	Yds	Avg	Net	ТВ	In	Lg	В		
Titans	R. Stonehouse	53	2,812	53.1	43.9	10	28	74	1		
49ers	M. Wishnowsky	/ 52	2,480	47.7	42.7	2	26	67	0		
Punt Retur	ns	No.	FC	Yds	Avg	Lg	TD				
Titans	E. Garror	21	5	159	7.6	15	0				
49ers	R. McCloud	24	9	203	8.5	19	0				
Kickoff Ret	turns	No.	Yds	Avg	Lg	TD					
Titans	T. Spears	13	270	20.8	33	0					
49ers	R. McCloud	10	225	22.5	34	0					
Scoring/Ki	ckers	PAT	FG	Pts							
Titans	N. Folk	28/30	29/30	115							
49ers	J. Moody	60/61	21/25	123							
Sacks		Tot									
Titans	D. Autry	11.5									
49ers	N. Bosa	10.5									
Tackles		Tot	Solo	Asst							
Titans	A. Al-Shaair	163	84	79							
49ers	F. Warner	132	82	50							



2023 INDIVIDUAL NFL RANKINGS

(qualifiers only, where applicable)

Category	Team	Player	Stat	NFL Rank
Passer Rating	Titans	Will Levis	84.2	24
	49ers	Brock Purdy	113.0	1
Passing Yards	Titans	Will Levis	1,808	31
	49ers	Brock Purdy	4,280	5
Passing TDs	Titans	Will Levis	8	31t
	49ers	Brock Purdy	31	3
Rushing Yards	Titans	Derrick Henry	1,167	2
	49ers	Christian McCaffrey	1,459	1
Rushing Average	Titans	Derrick Henry	4.2	21
	49ers	Christian McCaffrey	5.4	3
Rushing TDs	Titans	Derrick Henry	12	7t
	49ers	Christian McCaffrey	14	4
Receptions	Titans	DeAndre Hopkins	75	31t
	49ers	Brandon Aiyuk	75	31t
Receiving Yards	Titans	DeAndre Hopkins	1,057	21
	49ers	Brandon Aiyuk	1,342	7
Receiving TDs	Titans	DeAndre Hopkins	7	18t
	49ers	Brandon Aiyuk	7	18t
Sacks	Titans	Denico Autry	11.5	12t
	49ers	Nick Bosa	10.5	17t
Interceptions	Titans	Sean Murphy-Buntin	g 2	44t
	49ers	Charvarius Ward	5	4t

2023 SITUATIONAL RECORDS

TENNESS	SEE TITANS	SAN FRAN	ICISCO 49ERS
Home	5 - 4	Home	5 - 3
Away	1 - 7	Away	7 - 2
Grass	1 - 4	Grass	10 - 4
Turf	5 - 7	Turf	2 - 1
AFC	4 - 8	AFC	2 - 3
NFC	2 - 3	NFC	10 - 2
In Division	1 - 5	In Division	5 - 1
Out Division	5 - 6	Out Division	7 - 4
Indoor	0 - 2	Indoor	0 - 1
Outdoor	6 - 9	Outdoor	12 - 4
Total	6 - 11	Total	12 - 5
January	1 - 0	January	0 - 1
September	1 - 2	September	3 - 0
October	2 - 2	October	2 - 3
November	1 - 3	November	3 - 0
December	1 - 4	December	4 - 1
Sunday	5 - 10	Sunday	10 - 3
Monday	1 - 0	Monday	0 - 2
Thursday	0 - 1	Thursday	2 - 0
		T.	

NOTABLE PERFORMANCES VS. THE 49ERS

WR TYLER BOYD

On 9/15/19 against San Francisco, Boyd recorded 10 receptions for 122 yards. His 10 receptions and 122 yards led the Cincinnati Bengals.

K NICK FOLK

- In four career games against San Francisco, Folk is nine-of-nine on field goal attempts and three-for-three on extra point attempts.
- On 11/23/08 against San Francisco, Folk set a season-high with 15 points after he went a perfect four-for-four on field goals and three-for-three on extra points attempts in the win for the Dallas Cowboys.

S AMANI HOOKER

On 12/23/21 against San Francisco, Hooker had six tackles and one interception. Intercepted a Jimmy Garoppolo pass intended for Deebo Samuel and returned it 21 yards to the San Francisco 18-yard line to set up the Titans' first touchdown.

WR Deandre Hopkins

- In six career games against the 49ers, Hopkins has recorded 50 receptions for 549 yards and three touchdowns.
- On 12/10/17 against San Francisco, Hopkins recorded 11 receptions for 149 yards and two touchdowns, which led all Houston Texans receivers.
- On 9/13/20 at San Francisco, Hopkins had a career-high 14 receptions for 151 yards. His 14 receptions established an Arizona Cardinals franchise record for the most receptions in a season-opener.

DL SEBASTIAN JOSEPH-DAY

On 11/29/20 against San Francisco, Joseph-Day started along the defensive line and recorded seven tackles and the first forced fumble of his career as a member of the L.A. Rams.

RB TONY POLLARD

On 12/20/20 against San Francisco, Pollard recorded 12 carries for 69 yards and a 40-yard touchdown for the Dallas Cowboys. He also added six receptions for 63 yards.

QB MASON RUDOLPH

On 9/22/19 at San Francisco, Rudolph made his first career start and completed 14 of 27 passes for 174 yards and a career-high tying two touchdowns, including a then career-long 76 yard touchdown while a member of the Pittsburgh Steelers.

CB L'JARIUS SNEED

- On 10/23/22 at San Francisco, Sneed tallied six tackles and half a sack.
- On 2/11/24 against San Francisco in Super Bowl LVIII, Sneed recorded three tackles in the win for the Kansas City Chiefs.

TE NICK VANNETT

On 11/26/17 at San Francisco, Vannett recorded two recpetions for 29 yards, including a 17-yard touchdown for the Seattle Seahawks.

THIS W	VEEK'S NFL SO All Times Central	CHEDULE
Thursday, Aug.	8	
Carolina	at New England	6:00
Detroit	at N.Y. Giants	6:00
Friday, Aug. 9		
Philadelphia	at Baltimore	6:30
Atlanta	at Miami	6:00
Houston	at Pittsburgh	6:00
Saturday, Aug.	<u>10</u>	
New Orleans	at Arizona	7:00
Chicago	at Buffalo	12:00
Tampa Bay	at Cincinnati	6:00
Green Bay	at Cleveland	3:25
Kansas City	at Jacksonville	6:00
Seattle	at L.A. Chargers	6:05
Las Vegas	at Minnesota	3:00
Washington	at N.Y. Jets	11:00
San Francisco	at Tennessee	6:00
Sunday, Aug. 1	1	
Denver	at Indianapolis	12:00
Dallas	at L.A. Rams	3:30





WHERE THE TEAMS RANKED IN 2023

2023 OFFENSIV	<u>'E</u> STATISTICS AND I	NFL RANKING	2023 DEFENSIV	<u>/E</u> STATISTICS AND	NFL RANKING
	TITANS	49ERS		TITANS	49ERS
OFFENSIVE CATEGORY	STAT (RANK)	STAT (RANK)	DEFENSIVE CATEGORY	STAT (RANK)	STAT (RANK)
Yards / Game	289.0 (28)	398.4 (2)	Yards / Game	335.1 (18)	303.9 (8)
Yards / Play	4.90 (26)	6.61 (1)	Yards / Play	5.20 (14)	4.98 (7)
Rushing Yards / Game	108.6 (17)	140.5 (3)	Rushing Yards / Game	107.7 (13)	89.7 (3)
Rushing Yards / Play	4.16 (15)	4.79 (4)	Rushing Yards / Play	3.81 (7)	4.13 (14)
Passing Yards / Game	180.4 (29)	257.9 (4)	Passing Yards / Game	227.4 (18)	214.2 (14)
Passing Yards / Play	6.21 (23)	8.93 (1)	Passing Yards / Play	6.77 (23)	5.86 (5)
Interception Rate	2.23% (15)	2.44% (20)	Interception Rate	1.05% (32)	3.54% (2)
Sacks / Pass Attempt	12.96% (31)	6.92% (12)	Sacks / Pass Attempt	7.88% (16)	7.73% (18)
First Downs / Game	17.5 (26)	22.5 (2)	First Downs / Game	19.6 (20)	18.8 (13)
Punt Return Avg	7.9 (26)	8.0 (24)	Punt Return Avg	11.3 (24)	10.0 (18t)
Kickoff Return Avg	20.7 (25)	21.9 (20)	Kickoff Return Avg	23.3 (16)	23.3 (17)
Field Goals Made	96.67% (1)	84.00% (19)	3rd Down Pct	38.53% (17)	40.93% (24)
3rd Down Pct	33.49% (28)	47.49% (4)	4th Down Pct	57.14% (26)	50.00% (15t)
4th Down Pct	55.00% (13)	53.85% (14)	Red Zone Pct	37.70% (1)	54.55% (16)
Red Zone Pct	47.92% (26)	67.16% (1)	Goal to Go%	42.86% (1)	70.83% (14t)
Goal to Go%	63.64% (28)	82.86% (4)	Points / Game	21.6 (16)	17.5 (3)
Avg Time of Possession	29:14 (24)	31:08 (7)	Point Differential / Game	-3.6 (26)	11.4 (3)
Points / Game	17.9 (27t)	28.9 (3)	Yard Differential / Game	-46.1 (27)	94.5 (1)
Turnover Ratio	-6 (23t)	+10 (5t)			
			•		

49ERS HEAD COACH KYLE SHANAHAN

KYLE SHANAHAN AT A GLANCE

• Regular season record: 64-51

• Postseason record: 8-4

• Overall record: 72-55

• vs. Titans: 1-1

• on the road vs. Titans: 0-1

• at home vs. Titans: 1-0

• vs. Brian Callahan: 0-0

Year as 49ers head coach: 8

• Year as NFL head coach: 8



Kyle Shanahan's Assistant Coaching Staff:

Cameron Brown Defensive Quality Control Daniel Bullocks Defensive Backs

Cameron Clemmons Assistant Offensive Line James Cregg Assistant Offensive Line

Brian Fleury Tight Ends

Chris Foerster Offensive Line/Run Game Coordinator

Joe Graves Assistant Offensive Line
Brian Griese Quarterbacks
Leonard Hankerson Wide Receivers

Matthew Harper Assistant Special Teams
Andrew Hayes-Stoker Assistant Defensive Backs

Jordan Hogan Offensive Assistant
Johnny Holland Linebackers
Kris Kocurek Defensive Line
Klay Kubiak Defensive Line

Mick Lombardi Senior Offensive Assistant

August Mangin Special Teams Quality Control/Game Management Specialist

Miguel Reveles
Asauni Rufus
Offensive Quality Control
Brian Schneider
Deuce Schwartz
Offensive Quality Control
Offensive Quality Control
Defensive Coordinator
Defensive Coordinator
Assistant Head Coach/Defense

Assistant Head Coach/Delens

Robert Turner Jr. Running Backs

Jacob Webster Defensive Quality Control K.J. Wright Defensive Quality Control

Kyle Shanahan was named head coach of the San Francisco 49ers in February 2017. Since then, the 49ers have won 64 regular season games, eight postseason contests, earned three NFC West division titles and qualified for two Super Bowls (LIV, LVIII).

In 2023, the 49ers earned a berth in the NFC Championship game for the fourth time in the last five seasons and their second Super Bowl in the same span after finishing the regular season with a 12-5 record. The team saw four starters earn AP All-Pro honors: linebacker Fred Warner, tackle Trent Williams, tight end George Kittle, fullback Kyle Juszczyk and running back Christian McCaffrey. McCaffrey was also named Associated Press NFL Offensive Player of the Year after registering a league-leading 1,459 rushing yards and 21 touchdowns.

The 2022 season saw the 49ers forced to use three starting quarterbacks during the year, with then-rookie **Brock Purdy** taking the reigns in Week 13 and helping the team to another conference title game. Despite the changes, San Francisco's offense remained explosive, ranking fifth in the NFL in yards per game (365.6). Defensively, the team was also stout boasting the Associated Press NFL Defensive Player of the Year in edge rusher **Nick Bosa**.

In 2019, just his third season as a head coach, Shanahan led the 49ers to their first Super Bowl berth since 2012. For going 13-3 and earning the NFC's top seed, he was named Coach of the Year by Sporting News. Quarterback **Jimmy Garoppolo** recorded 3,978 yards and 27 touchdowns while Kittle earned his first AP First-Team All-Pro honor. The team also ranked second in total yards allowed per game (218.8) as Bosa was named Defensive Rookie of the Year and Warner led the team with 118 tackles.

Before San Francisco, Shanahan enjoyed a successful career as an offensive coordinator, manning offenses that generated an AP Offensive Rookie of the Year (QB **Robert Griffin III**, 2012), an AP NFL MVP (QB **Matt Ryan**, 2016) and a Super Bowl berth (Atlanta, 2016).

Shanahan played wide receiver at Duke University and the University of Texas before beginning his coaching career as a graduate assistant at UCLA in 2003.

His father, Mike, was head coach of the Denver Broncos (1995-2008) and the Washington Commanders (2010-13).

Shanahan was born in Minneapolis, Minn.

KYLE SHANAHAN'S COACHING BACKGROUND

2017-present: San Francisco 49ers - Head Coach
 2015-16: Atlanta Falcons - Offensive Coordinator
 2014: Cleveland Browns - Offensive Coordinator
 2010-13: Washington Commanders - Offensive Coordinator

2008-09: Houston Texans - Offensive Coordinator

2007: Houston Texans - Quarterbacks2006: Houston Texans - Wide Receivers

2004-05: Tampa Bay Buccaneers - Offensive Quality Control

2003: UCLA - Graduate Assistant





TITANS-49ERS CONNECTIONS

TEAM AND LOCAL CONNECTIONS

FORMER TITANS

- 49ers quarterback Joshua Dobbs played for the Titans in 2022. Dobbs started the final two games of the season, throwing for 411 yards and two touchdowns.
- 49ers offensive lineman Chris Hubbard played for the Titans in 2023, starting nine games at right tackle.
- ➤ 49ers defensive end Sam Okuayinonu appeared in six games for the Titans as a rookie in 2022.
- ➤ 49ers offensive assistant Miguel Reveles served as a Bill Walsh Diversity Coaching Fellow with the Titans in 2021.
- 49ers defensive line coach Kris Kocurek spent time as a player with the Titans in 2001 and 2002.

FORMER 49ERS

- ➤ Titans offensive lineman **Daniel Brunskill** played for the 49ers from 2019-2022, starting 42 games for the team.
- Titans defensive lineman Sebastian Joseph-Day played in the final two games of the 2023 regular season with the 49ers. He also played in three postseason games with the team, including Super Bowl LVIII, where he recorded a tackle.
- ➤ Titans outside linebacker **Arden Key** played one season with the 49ers in 2021, recording a career high 6.5 sacks in 17 games played.
- ➤ Titans executive vice president and general manager Ran Carthon joined the Titans in 2023 after spending six seasons (2017-22) with the 49ers, including four as the team's director of pro personnel (2017-20) and the final two as director of player personnel (2021-22). During Carthon's time in San Francisco, the team made two NFC conference title games, qualified for a Super Bowl (2019) and had nine players account for 13 total Pro Bowl selections over his final two seasons with the team.

TITANS WITH SAN FRANCISCO/CALIFORNIA AREA CONNECTIONS

- Titans head coach Brian Callahan attended De La Salle High School in Concord, Calif., where he was a part of the school's national-record 151-game winning streak and No. 1 ranking. He was also a walk-on quarterback at UCLA where he appeared in 13 games as a holder on PATS (2002-05). After serving as a graduate assistant at his alma mater for two seasons (2006-07), Callahan spent two years (2008-09) as the offensive coordinator and quarterbacks coach for Junipero Serra High School in San Mateo, Calif.
- ➤ Titans cornerback Chidobe Awuzie was born in San Jose, Calif., and hails from Oak Grove High School, where he earned PrepStar All-West Region honors and first-team all-area honors.
- ➤ Titans wide receiver **Kyle Philips** is a native of San Marcos, Calif., and attended San Marcos High School, where he was ranked a four-star recruit by ESPN.com and 247 Sports. He then played four seasons at UCLA (2018-21), where he totaled 163 receptions for 1,821 yards and 17 touchdowns in 34 games played.
- Titans punter Ryan Stonehouse was born in San Dimas, Calif., and attended Mater Dei High School in Santa Ana, where he was named the nation's top punter as a senior by 247Sports, averaging 45.2 yards per punt.
- Titans offensive assistant Kylan Butler is a native of Antioch, Calif., and attended De La Salle High School in Concord, Calif.
- Titans assistant to the head coach Tom Jones is from Castro Valley, Calif., and attended Chico State before finishing graduate school at the University of San Francisco.
- Titans assistant strength and conditioning coach Grant Thorpe played college football as a running back, wide receiver and kick returner for two seasons (2004-05) at Long Beach City College in Long Beach, Calif.

49ERS WITH TENNESSEE AREA CONNECTIONS

- ➤ 49ers quarterback Joshua Dobbs attended the University of Tennessee, appearing in 37 games and registering 7,138 passing yards, 2,160 rushing yards and scoring 85 total touchdowns in four seasons as a Volunteer (2013-16).
- ➤ 49ers wide receiver Jauan Jennings is a native of Murfreesboro, Tenn., and attended Blackman High School where he played quarterback. Jennings then played collegiately at the University of Tennessee, where he appeared in 50 games and scored 19 touchdowns from scrimmage in five seasons (2015-19).

- ➤ 49ers running back Patrick Taylor attended the University of Memphis, where he appeared in 45 games (2016-19) and scored 39 touchdowns while compiling 3,322 yards from scrimmage.
- 49ers defensive back Charvarius Ward attended Middle Tennessee State University and played in 25 games over the course of his junior and senior seasons (2016-17). He collected 74 tackles, two interceptions and 19 passes defensed as a Blue Raider.
- 49ers defensive backs coach Daniel Bullocks is a native of Chattanooga, Tenn., and is the founder of the Bullocks Foundation, which mentors and establishes scholarships for student-athletes to further education in his hometown.
- ➤ 49ers assistant offensive line coach Cameron Clemmons is a native of Mt. Juliet, Tenn., and began his coaching career at the University of Tennessee as a graduate assistant/offensive quality control analyst from 2016-19.
- ➤ 49ers assistant head coach/defensive coach Brandon Staley served as a graduate assistant at the University of Tennessee in 2012.
- 49ers offensive quality control coach Asauni Rufus spent the 2021 season as a defensive quality control coach at Vanderbilt University.
- 49ers defensive quality control coach Jacob Wester is a native of Nashville, attended Christ Presbyterian Academy and played tight end at the University of Tennessee-Chattanooga for four seasons (2016-19). His father, Ruston, was the general manager for the Titans from 2012-15 after serving as vice president of player personnel from 2010-11.
- 49ers defensive quality control coach K.J. Wright was born in Memphis, Tenn.

2003 UCLA BRUINS

- 49ers head coach Kyle Shanahan began his coaching career as a graduate assistant at UCLA in 2003. During that season, Titans head coach Brian Callahan was a sophomore quarterback for the Bruins. Also on that staff was 49ers special teams coordinator, Brian Schneider, who served in the same role for UCLA in addition to coaching linebackers and safeties from 2003-05.
- Callahan and Shanahan are the only two active head coaches to be sons of former NFL head coaches. Kyle's father, Mike Shanahan, coached the Denver Broncos (1995-2008) and Washington Commanders (2010-13), and Brian's father and current Titans offensive line coach, Bill Callahan, led the Oakland Raiders (2002-03).

FORMER COLLEGE TEAMMATES

A S	DB Shyheim Carter OL J.C. Latham TE Cameron Latu	(2016-19) (2017-18) (2018-22)
	OLB Harold Landry III DB Isaac Yiadom	(2014-17) (2015-17)
	DB Tay Gowan DL Kalia Davis	(2019-20) (2017-21)
	WR Kearis Jackson LB Otis Reese IV DL Robert Beal Jr.	(2018-22) (2018-19) (2018-22)
	DB Amani Hooker K Brayden Narveson TE Steven Stilianos TE George Kittle	(2016-18) (2019) (2019-23) (2013-17)





(2020-22)

(2020-21)

TITANS-49ERS CONNECTIONS

FORMER COLLEGE TEAMMATES







WR Trent Taylor (2013-16)



DB Jarvis Brownlee Jr. (2022-23)



RB Isaac Guerendo (2023)



TE Chig Okonkwo (2018-21)
OL Jaelyn Duncan (2018-22)



DL Sam Okuayinnonu (2019-21)

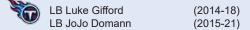


RB Hassan Haskins (2018-21)
OLB Jaylen Harrell (2020-23)



WR Ronnie Bell (2018-23)
K Jake Moody (2018-22)
C Drake Nugent (2023)















LB Garrett Wallow (2017-20)



B Dee Winters (2019-22)

(2020-22)



DB Elijah Molden

B Elijah Molden (2017-20)



LB Ezekiel Turner (2015-17)

FORMER NFL TEAMMATES



WR DeAndre Hopkins (2020-22)
OL Lachavious Simmons (2022-23)



 LB De'Vondre Campbell Sr.
 (2020)

 LB Ezekiel Turner
 (2018-23)

 Jordan Hogan
 (2020-22)

 Robert Turner Jr.
 (2015-16)



LS Morgan Cox (2010-20)

Anthony Levine Sr. (as player) (2013-20)

Dennard Wilson (2023)



FB Kyle Juszczyk (2013-16) CB Rock Ya-Sin (2023)



OL Daniel Brunskill (2017-18)OL Leroy Waston IV' (2022)DL Marlon Davidson (2020-22)WR Calvin Ridlev (2018-21)Justin Outten (2016-18)Frank Bush (2021-23) Steve Jackson (2022-23)Luke Stocker (as player) (2019-20)



LB De'Vondre Campbell Sr. (2016-19)
TE Eric Saubert (2017-18)
WR Frank Darby (2021-23)
Kyle Shanahan (2015-16)



OL Lachavious Simmons (2020-22) Tyke Tolbert (2022-23)



TE Jake Tonges (2022)





QB Brandon Allen



OL Leroy Waston IV (2022)
OL Geron Christian Sr. (2023)
DB Mike Brown (2022)
Bill Callahan (2020-23)



OL Chris Hubbard (2018-22) K Jake Elliot (2020-23)





WR Malik Turner







TE Eric Saubert (2021-22)







LS Taybor Pepper (2017) LB De'Vondre Campbell (2021-23) RB Patrick Taylor Jr. (2021-23)





TITANS-49ERS CONNECTIONS

FORMER NFL TEAMMATES



LB Garrett Wallow (2021-23)P Ty Zentner (2023)OL Geron Christian Sr. (2022)



DL Maliek Collins TE Eric Saubert

(2021-23)

(2023)



QB Mason Rudolph TE Nick Vannett



(2016-19)DL Javon Hargrave

(2018-23)

(2016-19)

(2020-23)

(2019)



TE Nick Vannett S Jamal Adams



WR Malik Turner (2018-19)



OL Saahdiq Charles (2020-23)OL Geron Christian Sr. (2018-20)



TE Logan Thomas (2020-23)



DL Sebastian Joseph-Day (2018-21)



LB Leonard Floyd (2020-22)



Frank Bush (2017-18)Bo Hardegree (2016-18)



OL Jake Brendel







TE Nick Vannett

(2022)



OL Jon Feliciano

(2022)

(2021)

(2021-22)

(2021-23)



CB Tay Gowan Dennard Wilson Tracy Rocker



DL Javon Hargrave (2020-22)

Coach or Personnel Staff



CAREER GAME-BY-GAME STATS VS. THE 49ERS: TITANS OFFENSE

QUARTERBACKS

Will Levis	(Passing)
Date	Opp

Yd/A TD W-L G/S Att Cmp Pct Yds TD% Int Int% Sk Lst Rate None **Totals** 0-0 0/0 0 0 0.0 0 0 0 0 0.0 0

(2015-16)

Will Levis (Rushing)

W-L G/S TD Date Opp Att Yds Avg None **Totals** 0-0 0/0 0 0 0.0 0 0

DL T.Y. McGill

Mason Rudolph (Passing)

Date	Opp	W-L	G/S	Att	Cmp	Pct	Yds	Yd/A	TD	TD%	Int	Int%	Lg	Sk	Lst	Rate
9/22/19	@ SF	L	QB	27	14	51.9	174	6.44	2	7.4	1	3.7	76t	2	14	81.4
Totals		0-1	1/1	27	14	51.9	174	6.44	2	7.4	1	3.7	76t	2	14	81.4





CAREER GAME-BY-GAME STATS VS. THE 49ERS: TITANS OFFENSE

Mason Rudolph (Rushing)													
Date	Орр	W-L	G/S	Att	Yds	Avg	Lg	TD					
9/22/19	@SF	L	QB	4	15	3.8	7	0					
Totals		0-1	1/1	4	15	3.8	7	0					

Malik Willis (Passing)

Date	Opp	W-L	G/S	Att	Cmp	Pct	Yds	Yd/A	TD	TD%	Int	Int%	Lg	Sk	Lst	Rate
None																
Totals		0-0	0/0	0	0	0.0	0	0	0	0	0	0.0	0	0	0	0

Malik Willis (Rushing)

Date	Opp	W-L	G/S	Att	Yds	Avg	Lg	עו
None								
Totals		0-0	0/0	0	0	0.0	0	0

RUNNING BACKS

Julius Che	stnut				R	ushing				R	eceiving		
Date	Орр	W-L	G/S	Att	Yds	Avq	Lg	TD	Rec	Yds	Avq	Lg	TD
None													
Totals		0-0	0/0	0	0	-	-	0	0	0	-	-	0
Hassan Ha	skins				R	ushing				R	eceiving		
Date	Орр	W-L	G/S	Att	Yds	Avg	Lg	TD	Rec	Yds	Avg	Lg	TD
None													
Totals		0-0	0/0	0	0	-	-	0	0	0	-	-	0
Tony Polla	rd		Ru	ıshing				R	eceiving	ı			
Date	Орр	W-L	G/S	Att	Yds	Avg	Lg	TD	Rec	Yds	Avg	Lg	TD
12/20/20	SF	W	RB	12	69	5.8	40t	2	6	63	10.5	30	0
10/8/23	@SF	L	RB	8	29	3.6	10	0	4	35	8.8	26	0
Totals		1-1	2/2	20	98	4.9	40t	2	10	98	9.8	30	0
Playoffs													
1/16/22	SF	L		4	14	3.5	8	0	2	12	6.0	10	0
1/22/23	@SF	L		6	22	3.7	10	0	2	11	5.5	8	0
Totals		0-2	2/0	10	36	3.6	10	0	4	23	5.8	10	0
Jabari Sma	all		Rı	ıshing				R	eceiving	I			
Date	Орр	W-L	G/S	Att	Yds	Avg	Lg	TD	Rec	Yds	Avg	Lg	TD
None													
Totals		0-0	0/0	0	0	-	-	0	0	0	-	-	0
Tyjae Spea	ırs			R	ushing				R	eceiving	ı		
Date	Орр	W-L	G/S	Att	Yds	Avg	Lg	TD	Rec	Yds	Avg	Lg	TD
None							-						
Totals		0-0	0/0	0	0	-	-	0	0	0	-	-	0

CAREER GAME-BY-GAME STATS VS. THE 49ERS: TITANS OFFENSE

WIDE RECEIVERS

Tyler Boyd													
Date	Opp	W-L	G/S	Rec	Yds	Avg	Lg	TD					
9/15/19	SF	L	WR	10	122	12.2	47	0					
12/12/21	SF	L		4	55	13.8	29	0					
10/29/23	@ SF	W	WR	3	40	13.3	22	1					
Totals		1-2	3/2	17	217	12.8	47	1					
Treylon Burks													
Date	Орр	W-L	G/S	Rec	Yds	Avg	Lg	TD					
Date None	Орр	W-L	G/S	Rec	Yds	Avg	Lg	TD					
	Орр	0-0	G/S 0/0	Rec 0	Yds 0	Avg -	Lg -	<u>TD</u> 0					
None						Avg -	<u>Lg</u> -						
None Totals						Avg - Avg	Lg - Lg						
None Totals Colton Dowe	ell	0-0	0/0	0	0	-	-	0					

Harrison							
Орр	W-L	G/S	Rec	Yds	Avg	Lg	TD
	0-0	0/0	0	0	-	-	0
lopkins							
Орр	W-L	G/S	Rec	Yds	Avg	Lg	TD
@ SF	L	WR	2	23	11.5	18	0
SF	L	WR	11	149	13.5	29t	2
@ SF	W	WR	14	151	10.8	33	0
SF	L	WR	8	48	6	9	0
SF	W	WR	6	87	14.5	30	1
SF	L	WR	9	91	10.1	17	0
	2-4	6/6	50	549	11.0	33	3
	Opp Opkins Opp @ SF SF @ SF SF SF	Opp W-L O-0 Oppkins Opp W-L @ SF L SF L @ SF W SF L SF W SF L	Opp W-L G/S 0-0 0/0 lopkins Opp W-L G/S @ SF L WR SF L WR	Opp W-L G/S Rec 0-0 0/0 0 lopkins Opp W-L G/S Rec @ SF L WR 2 SF L WR 11 @ SF W WR 14 SF L WR 8 SF W WR 6 SF L WR 9	Opp W-L G/S Rec Yds 0-0 0/0 0 0 Oppins W-L G/S Rec Yds @ SF L WR 2 23 SF L WR 11 149 @ SF W WR 14 151 SF L WR 8 48 SF W WR 6 87 SF L WR 9 91	Opp W-L G/S Rec Yds Avg lopkins Opp W-L G/S Rec Yds Avg @ SF L WR 2 23 11.5 SF L WR 11 149 13.5 @ SF W WR 14 151 10.8 SF L WR 8 48 6 SF W WR 6 87 14.5 SF L WR 9 91 10.1	Opp W-L G/S Rec Yds Avg Lg lopkins Opp W-L G/S Rec Yds Avg Lg @ SF L WR 2 23 11.5 18 SF L WR 11 149 13.5 29t @ SF W WR 14 151 10.8 33 SF L WR 8 48 6 9 SF W WR 6 87 14.5 30 SF L WR 9 91 10.1 17





Totals

		CAR	EER	GAM	1E-BY	-GAI	ME ST	TATS	VS. THE	49ER	S: TIT	ANS	OFF	ENS	=		
Jha'Quar	n Jackson								Kyle Philip	s							
Date	Орр	W-L	G/S	Rec	Yds	Avg	Lg	TD	Date	Орр	W-L	G/S	Rec	Yds	Avg	Lg	TD
None									None								
Totals		0-0	0/0	0	0	-	-	0	Totals		0-0	0/0	0	0	-	-	0
Kearis Ja	ackson								Calvin Ridl	ev							
Date	Орр	W-L	G/S	Rec	Yds	Avg	Lg	TD	Date	Орр	W-L	G/S	Rec	Yds	Avg	Lg	TD
None									11/12/23	SF	L	WR	2	20	10.0	11	0
Totals		0-0	0/0	0	0	-	-	0	Totals		0-1	1/1	2	20	10.0	11	0
Mason Ki	insey								Sam Schne	ee							
Date	Орр	W-L	G/S	Rec	Yds	Avg	Lg	TD	Date	Орр	W-L	G/S	Rec	Yds	Avg	Lg	TD
None							_		None							_	
Totals		0-0	0/0	0	0	-	-	0	Totals		0-0	0/0	0	0	-	-	0
Bryce Oli	rce Oliver								Nick Westh	orook-lkhi	ne						
Date	Орр	W-L	G/S	Rec	Yds	Avg	Lg	TD	Date	Орр	W-L	G/S	Rec	Yds	Avg	Lg	TD
None									12/23/21	SF	W		2	38	19.0	24	0

TIGHT ENDS

Totals

David Mar	David Martin-Robinson													
Date	Орр	W-L	G/S	Rec	Yds	Avg	Lg	TD						
None														
Totals		0-0	0/0	0	0	-	-	0						
Thomas Odukoya														
Date	Орр	W-L	G/S	Rec	Yds	Avg	Lg	TD						
None														
Totals		0-0	0/0	0	0	-	-	0						
Chig Okon	ıkwo													
Date	Орр	W-L	G/S	Rec	Yds	Avg	Lg	TD						
None														
Totals		0-0	0/0	0	0	-	-	0						

0-0

0/0

0

Steven Stilianos													
Date	Орр	W-L	G/S	Rec	Yds	Avg	Lg	TD					
None													
Totals		0-0	0/0	0	0	-	-	0					
Nick Vannett													
Date	Орр	W-L	G/S	Rec	Yds	Avg	Lg	TD					
9/17/17	SF	W		0	0	-	-	0					
11/26/17	@ SF	W		2	29	14.5	17t	1					
12/2/18	SF	W		1	4	4.0	4	0					
12/16/18	@ SF	L		0	0	-	-	0					
Totals		3-1	4/0	3	33	11.0	17t	1					
Josh Whyl	е												
Date	Орр	W-L	G/S	Rec	Yds	Avg	Lg	TD					
None													
Totals		0-0	0/0	0	0	-	-	0					

1-0

1/0

2

38

19.0

24

0

CAREER GAME-BY-GAME STATS VS. THE 49ERS: TITANS SPECIALISTS

RETURNERS

Jha'Quan	Jackson												
Date	Opp	W-L	PR	FC	Yds	Avg	Lg	TD	KR	Yds	Avg	Lg	TD
None													
Totals		0-0	0	0	0	-	-	0	0	0	-	-	0
Kearis Ja	ckson												
Date	Орр	W-L	PR	FC	Yds	Avg	Lg	TD	KR	Yds	Avg	Lg	TD
None													
Totals		0-0	0	0	0	-	-	0	0	0	-	-	0
Mason Ki	nsey												
Date	Орр	W-L	PR	FC	Yds	Avg	Lg	TD	KR	Yds	Avg	Lg	TD
None													
Totals		0-0	0	0	0	-	-	0	0	0	-	-	0
Kyle Phili	ps												
Date	Орр	W-L	PR	FC	Yds	Avg	Lg	TD	KR	Yds	Avg	Lg	TD
None													
Totals		0-0	0	0	0	-	-	0	0	0	-	-	00
Tyjae Spe	ears												
Date	Орр	W-L	PR	FC	Yds	Avg	Lg	TD	KR	Yds	Avg	Lg	TD
None													
Totals		0-0	0	0	0	-	-	0	0	0	-	-	0





CAREER GAME-BY-GAME STATS VS. THE 49ERS: TITANS SPECIALISTS

KICKERS

Nick Folk															
Date	Орр	W-L	FGM	FGA	Pct	XPM	XPA	1-19	20-29	30-39	40-49	50+	Lg	KO	TB
11/23/08	SF	W	4	4	100.0	3	3	0-0	0-0	0-0	4-4	0-0	48	8	0
9/30/12	SF	L	0	0	-	0	0	0-0	0-0	0-0	0-0	0-0	-	1	0
12/11/16	@ SF	W	3	3	100.0	0	0	0-0	0-0	2-2	0-0	1-1	50	6	5
10/25/20	SF	L	2	2	100.0	0	0	0-0	0-0	0-0	2-2	0-0	41	0	0
Totals		2-2	9	9	100.0	3	3	0-0	0-0	2-2	6-6	1-1	50	15	5

PUNTERS

Ryan Stone	house									
Date	Орр	W-L	Num	Blk	Yds	Avg	Lg	TB	In20 NetA	vg
None										
Totals		0-0	0	0	0	-	0	0	0	-
Ty Zentner										
Date	Орр	W-L	Num	Blk	Yds	Avg	Lg	TB	In20 NetA	vg
None										
Totals		0-0	0	0	0	-	0	0	0	_

		CAR	EER	GAM	E-BY-	-GAN	ME S	TATS	S VS. THE 49ERS: TITANS DEFENS
Jamal Ada	ms (S)								Keondre Coburn (DL)
Date	Opp	W-L	G/S	Tackle	Sack	Int	FF	FR	Date Opp W-L G/S Tackle Sacl
1/3/21	@ SF	W	S	3	0.0	0	0	0	None
10/3/21	@ SF	W	S	6	0.0	0	0	0	Totals 0-0 0/0 0 0.0
12/5/21	SF	W	S	4	0.0	0	0	0	
11/23/23	SF	L	S	6	0.0	0	0	0	Marlon Davidson (DT)
12/10/23	@ SF	L	S	4	0.0	0	0	0	Date Opp W-L G/S Tackle Sack
Totals	© 3.	3-2	5/5	23	0.0	0	0	0	None
Totalo		0 -	0,0		0.0	·	·	ŭ	Totals 0-0 0/0 0 0.0
Tre Avery ((CB)								
Date	Орр	W-L	G/S	Tackle	Sack	Int	FF	FR	JoJo Domann (LB)
None									Date Opp W-L G/S Tackle Sack
Totals		0-0	0/0	0	0.0	0	0	0	None
									Totals 0-0 0/0 0 0.0
	wuzie (CB)								
Date	Орр	W-L	G/S	Tackle	Sack	Int	FF	FR	Khalid Duke (OLB)
12/20/20	SF	W	CB	8	0.0	0	0	0	Date Opp W-L G/S Tackle Sack
12/12/21	SF	L	CB	6	0.0	0	0	0	None
10/29/23	@ SF	W		0	0.0	0	0	0	Totals 0-0 0/0 0 0.0
Totals		2-1	3/2	14	0.0	0	0	0	
									Keaton Ellis (S)
Quinton Bo	ohanna (DL)								Date Opp W-L G/S Tackle Sack
Date	Орр	W-L	G/S	Tackle	Sack	Int	FF	FR	None
None									Totals 0-0 0/0 0 0.0
Totals		0-0	0/0	0	0.0	0	0	0	
									Caleb Farley (CB)
Mike Brow	n (S)								Date Opp W-L G/S Tackle Sack
Date	Орр	W-L	G/S	Tackle	Sack	Int	FF	FR	None
None									Totals 0-0 0/0 0 0.0
Totals		0-0	0/0	0	0.0	0	0	0	
									Eric Garror (CB)
Jarvis Bro	wnlee Jr. (Cl	В)							Date Opp W-L G/S Tackle Sack
Date	Opp	W-L	G/S	Tackle	Sack	Int	FF	FR	None
None									Totals 0-0 0/0 0 0.0
Totals		0-0	0/0	0	0.0	0	0	0	
									Jack Gibbens (LB)
Chance Ca	ımpbell (LB)								Date Opp W-L G/S Tackle Sack
Date	Opp	W-L	G/S	Tackle	Sack	Int	FF	FR	None
None									Totals 0-0 0/0 0 0.0
Totals		0-0	0/0	0	0.0	0	0	0	
									Luke Gifford (LB)
Shyheim C	arter (DB)								Date Opp W-L G/S Tackle Sack
Date	Орр	W-L	G/S	Tackle	Sack	Int	FF	FR	None
None									Totals 0-0 0/0 0 0.0
Totals		0-0	0/0	0	0.0	0	0	0	Playoffs
									1/16/22 SF L 0 0.0

Keondre Co	oburn (DL)							
Date	Орр	W-L	G/S	Tackle	Sack	Int	FF	FR
None	-							
Totals		0-0	0/0	0	0.0	0	0	0
Totalo		• •	0,0	•	0.0	·	·	·
Marlon Dav	idson (DT)							
Date	Opp	W-L	G/S	Tackle	Sack	Int	FF	FR
None	966							
Totals		0-0	0/0	0	0.0	0	0	0
			0, 0	•	0.0	•		
JoJo Doma	nn (LB)							
Date	Opp	W-L	G/S	Tackle	Sack	Int	FF	FR
None	-1-1-							
Totals		0-0	0/0	0	0.0	0	0	0
							-	_
Khalid Duk	e (OLB)							
Date	Орр	W-L	G/S	Tackle	Sack	Int	FF	FR
None	• •							
Totals		0-0	0/0	0	0.0	0	0	0
Keaton Ellis	s (S)							
Date	Орр	W-L	G/S	Tackle	Sack	Int	FF	FR
None								
Totals		0-0	0/0	0	0.0	0	0	0
Caleb Farle	y (CB)							
Date	Орр	W-L	G/S	Tackle	Sack	Int	FF	FR
None								
Totals		0-0	0/0	0	0.0	0	0	0
Eric Garror	(CB)							
Date	Opp	W-L	G/S	Tackle	Sack	Int	FF	FR
None	•••							
Totals		0-0	0/0	0	0.0	0	0	0
Jack Gibbe	ns (LB)							
Date	Орр	W-L	G/S	Tackle	Sack	Int	FF	FR
None								
Totals		0-0	0/0	0	0.0	0	0	0
Luke Giffor	d (LB)							
Date	Орр	W-L	G/S	Tackle	Sack	Int	FF	FR
None								
Totals		0-0	0/0	0	0.0	0	0	0
Playoffs								
1/16/22	SF	L		0	0.0	0	0	0

		CAR	EER	GAM	E-BY-	-GAN	ΛE S	TATS	VS. THE	49ERS	: TIT	ANS	S DEFE	ENSE			
1/22/23	@ SF	L		0	0.0	0	0	0	TK McLend	on Jr. (DE)							
Totals	0	0-2	2/0	0	0.0	0	0	0	Date	Орр	W-L	G/S	Tackle	Sack	Int	FF	FR
									None								
Tay Gowan	` '		0/0						Totals		0-0	0/0	0	0.0	0	0	0
Date	Орр	W-L	G/S	Tackle	Sack	Int	FF	FR	Elijah Mold	on (CP)							
None Totals		0-0	0/0	0	0.0	0	0	0	Date	еп (СБ) Орр	W-L	G/S	Tackle	Sack	Int	FF	FR
Totals		00	0/0	Ū	0.0	·	·	·	None	Орр	** =	0/0	Taoric	Ouck			
Cedric Gray	(LB)								Totals		0-0	0/0	0	0.0	0	0	0
Date	Орр	W-L	G/S	Tackle	Sack	Int	FF	FR									
None										urray Jr. (LB	•						
Totals		0-0	0/0	0	0.0	0	0	0	Date	Opp	W-L	G/S	Tackle	Sack	Int	FF	FR
levien Herr	all (OLB)								11/13/22	@ SF	∟ 0-1	LB 1/1	5 5	0.0 0.0	0 0	0 0	0 0
Jaylen Harre Date	ен (ОСБ) Орр	W-L	G/S	Tackle	Sack	Int	FF	FR	Totals		0-1	1/1	5	0.0	U	U	U
None	Орр		0/0	Tackic	Ouck				Caleb Murp	hv (OLB)							
Totals		0-0	0/0	0	0.0	0	0	0	Date	Opp	W-L	G/S	Tackle	Sack	Int	FF	FR
									None	-							
Amani Hook	ker (S)								Totals		0-0	0/0	0	0.0	0	0	0
Date	Орр	W-L	G/S	Tackle	Sack	Int	FF	FR	_								
12/23/21	SF	W	S	6	0.0	1	0	0	Shane Ray			0/0					
Totals		1-0	1/1	6	0.0	1	0	0	Date 12/9/18	Opp	W-L	G/S	Tackle 1	Sack	Int 0	FF 0	FR
Isaiah Iton ((ומי								Totals	@ SF	∟ 0-1	1/0	1	0.0 0.0	0	0	0 0
Date	Opp	W-L	G/S	Tackle	Sack	Int	FF	FR	Totals		0-1	1/0	'	0.0	U	U	U
None	Орр		0,0	Tuonio	Ouon				Otis Reese	IV (LB)							
Totals		0-0	0/0	0	0.0	0	0	0	Date	Opp	W-L	G/S	Tackle	Sack	Int	FF	FR
									None								
Matthew Jac	ckson (S)								Totals		0-0	0/0	0	0.0	0	0	0
Date	Орр	W-L	G/S	Tackle	Sack	Int	FF	FR									
None		0-0	0/0	0	0.0	0	^	0	Thomas Ru	. ,	1A/ I	0/0	Taalda	Cask	las 4		ED
Totals		0-0	0/0	U	0.0	U	0	U	Date None	Орр	W-L	G/S	Tackle	Sack	Int	FF	FR
Robert Javi	er (CB)								Totals		0-0	0/0	0	0.0	0	0	0
Date	Орр	W-L	G/S	Tackle	Sack	Int	FF	FR	10000							-	
None									Jeffery Sim	mons (DT)							
Totals		0-0	0/0	0	0.0	0	0	0	Date	Орр	W-L	G/S	Tackle	Sack	Int	FF	FR
	(05)								12/23/21	SF	W	DT	2	0.0	0	0	0
Gabe Jeudy Date		W-L	G/S	Tooklo	Cook	ln4	FF	ED	Totals		1-0	1/1	2	0.0	0	0	0
None	Орр	VV-L	G/3	Tackle	Sack	Int	ГГ	FR	L'Jarius Sn	eed (CB)							
Totals		0-0	0/0	0	0.0	0	0	0	Date	Opp	W-L	G/S	Tackle	Sack	Int	FF	FR
									10/23/22	@ SF	W	СВ	6	0.5	0	0	0
Sebastian J	oseph-Day	(DL)							Totals		1-0	1/1	6	0.5	0	0	0
Date	Орр	W-L	G/S	Tackle	Sack	Int	FF	FR	Playoffs								
10/13/19	SF	L	NT	6	0.0	0	0	0	2/11/24	SF	W	CB	3	0.0	0	0	0
12/21/19 10/18/20	@ SF @ SF	L L	NT NT	4 3	0.0	0	0	0 0	Totals		1-0	1/1	3	0.0	0	0	0
11/29/20	SF	L	NT	7	0.0	0	1	0	T'Vondre S	weat (DT)							
11/13/22	@ SF	L	DL	4	0.0	0	0	0	Date	Opp	W-L	G/S	Tackle	Sack	Int	FF	FR
Totals	O	0-5	5/5	4	0.0	0	1	0	None	- 1-1-							
									Totals		0-0	0/0	0	0.0	0	0	0
Anthony Ke	. ,																
Date	Орр	W-L	G/S	Tackle	Sack	Int	FF	FR	Garrett Wal								
None			0/0	•		•	•	•	Date	Opp	W-L	G/S	Tackle	Sack	Int	<u>FF</u>	<u>FR</u>
Totals		0-0	0/0	0	0.0	0	0	0	1/2/22 Totals	@ SF	L 0-1	1/0	0 0	0.0 0.0	0 0	0 0	0 0
Arden Key ((OLB)								Totals		0-1	1/0	U	0.0	U	U	U
Date	Opp	W-L	G/S	Tackle	Sack	Int	FF	FR	Rashad We	aver (OLB)							
11/1/18	@ SF	L		0	0.0	0	0	0	Date	Opp	W-L	G/S	Tackle	Sack	Int	FF	FR
Totals		0-1	1/1	0	0.0	0	0	0	None								
									Totals		0-0	0/0	0	0.0	0	0	0
Harold Land	•																
Date	Opp	W-L	G/S	Tackle	Sack	Int	<u>FF</u>	<u>FR</u>	James Will	. ,	1A/ I	0/0	Taalda	Cask	las 4		ED
12/23/21 Totals	SF	W 1-0	OLB OLB	3 3	0.0 0.0	0 0	0 0	0 0	Date None	Орр	W-L	G/S	Tackle	Sack	Int	FF	FR
iviais		1-0	OLD	3	0.0	U	U	U	Totals		0-0	0/0	0	0.0	0	0	0
Roger McCr	reary (CB)										- 0	5, 0	ŭ	3.0	Ū	ŭ	J
Date	Opp	W-L	G/S	Tackle	Sack	Int	FF	FR									
None																	
Totals		0-0	0/0	0	0.0	0	0	0									





REGULAR TITANS LINEUP

OFFENSIVE STARTERS

WR 0-<u>Calvin Ridley</u> (6-1, 190, 6th Year/1st with Titans, Alabama) - The former first-round pick signed in Tennessee in 2024 after previously playing for Atlanta (2018-21) and Jacksonville (2023). He totaled 324 receptions for 4,358 yards and 36 touchdowns prior to joining the Titans.

	G	GS	Rec	Yds	Avg	Lg	TD
2023	17	17	76	1,016	13.4	59t	8
Career	66	52	324	4,358	13.5	75t	36

TE 85-Chig Okonkwo (6-3, 238, 3rd Year/3rd with Titans, Maryland) - The 2022 fourth-rounder appeared in every game over his first two seasons. He totaled 54 receptions for 528 yards in 2023 after setting the franchise rookie tight end record with 450 receiving yards in 2022.

	G	GS	Rec	Yds	Avg	Lg	TD
2023	17	11	54	528	9.8	39	1
Career	34	19	86	978	11.4	48	4

- LT 55-<u>JC Latham</u> (6-6, 342, Rookie, Alabama) The seventh overall pick played in 41 games with 27 consecutive starts at right tackle for Alabama over three seasons (2021-23). He was a second-team All-American in 2023.
- LG 77-Peter Skoronski (6-4, 313, 2nd Year/2nd with Titans, Northwestern) -The 11th overall pick in 2023 started 14 games at left guard as a rookie. He transitioned from playing left tackle at Northwestern, where he never missed a game or start.

2023 & Career G/GS: 14/14

C 79-<u>Lloyd Cushenberry III</u> (6-4, 315, 5th Year/1st with Titans, Louisiana State) - The former third-round pick played his first four seasons in Denver before signing in Tennessee as an unrestricted free agent in 2024. He totaled 57 starts at center with the Broncos.

2023 G/GS: 17/17, Career G/GS: 57/57

RG 53-<u>Saahdiq Charles</u> (6-4, 322, 5th Year/1st with Titans, Louisiana State) - Originally a 2020 fourth-round draft pick in Washington, he signed in Tennessee in 2024 after starting games for the Commanders at both guard spots and right tackle.

2023 G/GS: 11/10. Career G/GS: 35/18

RT 78-Nicholas Petit-Frere (6-5, 316, 3rd Year/3rd with Titans, Ohio State) - The third-round draft pick started 16 games at right tackle as a rookie but was limited to three games in 2023.

2023 G/GS: 3/2, Career G/GS: 19/18

WR 83-Tyler Boyd (6-2, 203, 9th Year/1st with Titans, Pittsburgh) - Boyd signed in Tennessee in 2024 after spending eight seasons in Cincinnati, where he totaled 6,000 yards and 31 touchdowns on 513 receptions, primarily as the team's slot receiver.

	G	GS	Rec	Yds	Avg	Lg	TD
2023	17	13	67	667	10.0	64	2
Career	120	77	513	6,000	11.7	72	31

WR 10-<u>DeAndre Hopkins</u> (6-1, 212, 12th Year/2nd with Titans, Clemson) - The five-time Pro Bowler played in Houston from 2013-19 and in Arizona from 2020-22. From 2013-23, he led the NFL in receptions (928) and receiving yards (12,355). In 2023, he recorded the seventh season in team history with at least 75 receptions, 1,000 receiving yards and seven receiving touchdowns.

	G	GS	Rec Yds	Avg	Lg	TD
2023	17	16	75 1,057	14.1	61t	7
Career	162	161	928 12,355	13.3	76t	78

QB 8-Will Levis (6-4, 229, 2nd Year/2nd with Titans, Kentucky) - The second-round pick (33rd overall) started nine games as a rookie. He was the third-leading rookie passer in franchise history with 1,808 yards and eight touchdowns. Prior to the NFL, he was 17-7 as a starter in two years at Kentucky after beginning his collegiate career at Penn State.

	G	GS	Att	Cmp	Pct	Yds	TD	Int	Lg	Sk	Rate
'23/Career	9	9	255	149	58.4	1,808	8	4	61t	28	84.2

RB 20-Tony Pollard (6-0, 209, 6th Year/1st with Titans, Memphis) - The Memphis native was a fourth-round pick in 2019 and spent five seasons in Dallas. He posted consecutive 1,000-yard rushing campaigns in 2022 and 2023 and started a career-high 17 contests in 2023.

	G	GS	Att	Yds	Avg	Lg	TD	Rec	Yds	Avg	Lg	TD
2023												
Career	79	23	762	3.621	4.8	58t	23	176	1.319	7.5	68t	5

OFFENSIVE RESERVES

WR 16-Treylon Burks (6-2, 225, 3rd Year/3rd with Titans, Arkansas) - The 18th overall pick in 2022 tied for third on the team in receiving yards (444) and tied for third in receptions (33) as a rookie. In his second year, he appeared in 11 games and contributed 16 catches for 221 yards.

	G	GS	Rec	Yds	Avg	Lg	TD
2023	11	9	16	221	13.8	70	0
Career	22	15	49	665	13.6	70	1

- RT 61-John Ojukwu (6-5, 309, 2nd Year, Boise State) In 2023, the rookie free agent was promoted to the 53-man roster in Week 16 and tallied three starts as a jumbo tight end. At Boise State, he appeared in 56 games in six seasons, totaling 51 starts as a right tackle and left tackle.
 2023 & Career G/GS: 3/3
- WR 18-Kyle Philips (5-11, 189, 3rd Year/3rd with Titans, UCLA) The 2022 fifth-round draft choice appeared in 13 total games during his first two seasons. In 2023, he totaled 15 receptions for 181 yards in nine games.

	G	GS	Rec	Yds	Avg	Lg	TD
2023	9	0	15	181	12.1	29	0
Career	13	0	23	259	11.3	29	0

QB 11-Mason Rudolph (6-5, 235, 7th Year/1st with Titans, Oklahoma State) - Acquired as a free agent in 2024, the former third-round pick spent his first six seasons with the Steelers. He totaled 13 starts in Pittsburgh, including a career-high eight starts in 2019 and three starts in 2023.

	G	GS	Att	Cmp	Pct	Yds	TD	Int	Lg	Sk	Rate
2023	4	3	74	55	74.3	719	3	0	86t	6	118.0
Career	21	13	458	291	63.5	3,085	19	11	86t	22	86.9

RB 2-Tyjae Spears (5-11, 195, 2nd Year/2nd with Titans, Tulane) - The third-round pick was fourth among rookie running backs in 2023 with 838 scrimmage yards and second with 385 receiving yards. At Tulane, he totaled 2,910 yards and 31 touchdowns on 427 carries.

TE 84-Nick Vannett (6-5, 257, 9th Year/1st with Titans, Ohio State) - A third-round pick in 2016, Vannett was with the Seahawks from 2016 to 2019. He later played with the Steelers, Broncos, Saints and Giants before spending 2023 with the Chargers. He signed with the Titans in 2024.

	G	GS	Rec	Yds	Avg	Lg	TD
2023	8	5	1	3	3.0	3	0
Career	94	43	91	877	9.6	32	6

WR 15-Nick Westbrook-Ikhine (6-2, 211, 5th Year/5th with Titans, Indiana)
- The former undrafted free agent emerged as a regular on offense in 2021, contributing at least 25 receptions, 370 yards and three touchdowns every season from 2021 to 2023. He finished the 2023 campaign on injured reserve.

	G	GS	Rec	Yds	Avg	Lg	TD
2023	14	9	28	370	13.2	33t	3
Career	61	30	94	1,276	13.6	63t	10

81-Josh Whyle (6-7, 248, 2nd Year/2nd with Titans, Cincinnati) - The fifth-round pick appeared in 11 games with three starts as a rookie. In college, he participated in 52 games over five seasons, and his 15 career touchdown grabs set the Bearcats' school record among tight ends.

	G	GS	Rec	Yds	Avg	Lg	TD
2023/Career	11	3	9	94	10.4	24	1

QB 7-Malik Willis (6-1, 219, 3nd Year/3nd with Titans, Liberty) - The 2022 third-rounder appeared in 11 games with three starts during his first two seasons. In college, he spent three years at Liberty after transferring from Auburn.

	G	GS	Att	Cmp	Pct	Yds	TD	Int	Lg	Sk Rate	
2023	3	0	5	4	80.0	74	0	0	48	4 118.8	
Career	11	3	66	35	53.0	350	0	3	48	14 49.4	

SPECIALISTS

LS 46-Morgan Cox (6-4, 233, 15th Year/4th with Titans, Tennessee) - The five-time Pro Bowl selection did not miss a game in his first three seasons in Tennessee. He was signed as an unrestricted free agent in 2021 after playing his first 11 seasons in Baltimore.

2023 G/GS: 17/0, Career G/GS: 216/0

K 6-Nick Folk (6-1, 225, 17th Year/2nd with Titans, Arizona) - Folk spent 15 previous seasons with Dallas (2007-09), New York Jets (2010-2016), Tampa Bay (2017) and New England (2019-22) before a 2023 trade sent him from the Patriots to the Titans. In 2023, he led the NFL and set a franchise record with a 96.7 field goal percentage (29 of 30).

	G	FGM	FGA	Pct	Lg	XPM	XPA	Pts
2023	17	29	30	96.7	53	28	30	115
Career	228	382	456	83.8	56	486	503	1,632





REGULAR TITANS LINEUP

4-Ryan Stonehouse (5-10, 193, 3rd Year/3rd with Titans, Colorado State) - As an undrafted rookie in 2022, he was named second-team All-Pro after setting the NFL record for gross punting average (53.1) as well as the rookie record for net average (44.0). He finished 2023 on injured reserve but still led the NFL in gross average for the second consecutive season (53.1).

9	9					()			
	G	Punt	Yds	Avg	TB	In20	Lg	Blk	NetAvg
2023	12	53	2,812	53.1	10	28	74	1	43.8
Career	29	143	7,591	53.1	19	58	74	1	44.0

DEFENSIVE STARTERS

DE 69-Sebastian Joseph-Day (6-4, 310, 6th Year/1st with Titans, Rutgers) - The former sixth-round pick was added as an unrestricted free agent after previous time with the Rams (2018-21), Chargers (2022-23) and 49ers (2023). In 2023, he started 14 games with the Chargers before finishing the campaign with the 49ers

	GP	GS	Tackle	Sack	QBP	TFL	Int	PD	FF	FR
2023	16	14	37	3.0	25	3	0	0	0	0
Career	71	68	230	11 0	77	21	1	5	2	1

- NT 93-T'Vondre Sweat (6-4, 366, Rookie, Texas) Sweat was selected in the second round (38th overall) of the 2024 NFL Draft after winning the 2023 Outland Trophy at Texas. He appeared in 62 games with 17 starts in college, totaling 17.5 tackles for loss and five sacks.
- DT 98-Jeffery Simmons (6-4, 305, 6th Year/6th with Titans, Mississippi State) The 19th overall draft pick in 2019 appeared in 68 games with 66 starts in his first five seasons, totaling 26.5 sacks. He earned Pro Bowl berths in 2021 and 2022. In 2023, he finished the season on injured reserve after participating in 12 games.

	GP	GS	Tackle	Sack	QBP	TFL	Int	PD	FF	<u>FR</u>
2023	12	12	44	5.5	38	11	0	1	1	1
Career	68	66	240	26.5	173	37	0	20	3	4

OLB 49-Arden Key (6-5, 240, 7th Year/2nd with Titans, Louisiana State) - The former third-round pick signed in Tennessee in 2023 following stops in Oakland/ Las Vegas (2018-20), San Francisco (2021) and Jacksonville (2022). He totaled 14 sacks in 71 career games before arriving in Tennessee and added six sacks in his first year with the Titans.

	GP	GS	Tackle	Sack	QBP	TFL	Int	PD	FF	FR
2023	17	9	30	6.0	57	4	0	2	2	0
Career	88	22	128	20.0	175	22	0	7	2	1

LB 56-Kenneth Murray Jr. (6-2, 241, 5th Year/1st with Titans, Oklahoma) - The 2020 first-round pick signed with the Titans in 2024 after appearing in 59 games with 53 starts in four seasons with the Chargers. In 2023, his 107 tackles tied his career high, and his three sacks established a new high.

	GP	GS	Tackle	Sack	QBP	TFL	Int	PD	FF	FR
2023	15	15	107	3.0	13	7	1	4	0	0
Career	59	53	321	5.0	33	21	2	10	1	0

LB 50-Jack Gibbens (6-3, 242, 3rd Year/3rd with Titans, Minnesota) - The 2022 undrafted rookie emerged as a full-time starter in his second season. His 2023 totals included 13 starts and 92 tackles in 14 games. In college, he played one season at Minnesota after four seasons at Abilene Christian.

	GP	GS	Tackle	Sack	QBP	TFL	Int	PD	FF	FR
2023	14	13	92	1.0	7	3	0	3	0	0
Career	19	15	119	1.0	7	3	1	4	0	0

OLB 58-Harold Landry III (6-2, 252, 7th Year/7th with Titans, Boston College) The 41st overall draft pick in 2018 totaled a team-high 41.5 sacks from 2018-23.
After a career-high 12 sacks and a Pro Bowl berth in 2021, he missed the 2022 campaign while on injured reserve. In 2023, he came back to rank second on the team in sacks (10.5) and third in quarterback pressures (48).

	GP	GS	Tackle	Sack	QBP	TFL	Int	PD	FF	FR
2023	17	10	69	10.5	48	14	0	0	0	0
Career	81	62	340	41.5	175	44	2	8	3	2

CB 13-Chidobe Awuzie (6-0, 202, 8th Year/1st with Titans, Colorado) - The 2017 second-rounder spent four seasons in Dallas and three seasons in Cincinnati before signing with the Titans in 2024. He arrived in Tennessee with 74 career starts and six career interceptions.

	GP	GS	Tackle	Sack	QBP	TFL	Int	PD	FF	FR
2023	15	10	57	0.0	1	2	0	6	1	1
Career	86	74	369	0.0	2	7	6	62	4	3

NCB 21-Roger McCreary (5-11, 190, 3rd Year/3rd with Titans, Auburn) - The 2022 second-rounder appeared in 32 games with 28 starts during his first two seasons, playing on the outside and on the inside of the defense. In 2023, he led the team's defensive backs with 86 tackles.

	GP	GS	Tackle	Sack	QBP	TFL	Int	PD	FF	FR
2023	15	11	86	2.0	4	7	1	6	1	0
Career	32	28	170	2.0	5	9	2	14	1	0

S 37-Amani Hooker (5-11, 210, 6th Year/6th with Titans, lowa) - The 2019 fourth-round pick played in 66 games with 37 starts in his first five seasons, and his seven total interceptions from 2020-23 ranked second on the team. He set career highs in 2023 with 13 starts and 80 tackles.

	GP	GS	Tackle	Sack	QBP	TFL	Int	PD	FF	FR
2023	13	13	80	0.0	2	3	1	7	0	0
Career	66	37	245	0.0	6	6	7	22	2	1

S 33-Jamal Adams (6-1, 213, 8th Year/1st with Titans, Louisiana State) - Originally a first-round pick by the Jets in 2017, he spent three seasons with the Jets before playing for the Seahawks from 2020-23. The three-time Pro Bowl selection (2018-20) arrived in Tennessee with four career interceptions and 21.5 sacks

	GP	GS	Tackle	Sack	QBP	TFL	Int	PD	FF	FR
2023	9	9	48	0.0	8	7	0	2	0	0
Career	80	80	494	21.5	78	50	4	36	7	4

CB 38-L'Jarius Sneed (6-1, 192, 5th Year/1st with Titans, Louisiana Tech) -Sneed was acquired in a trade in 2024 after he spent his first four campaigns with the Kansas City Chiefs. The former fourth-round pick tallied 10 interceptions and contributed to two Super Bowl titles in Kansas City.

	GP	GS	Tackle	Sack	QBP	TFL	Int	PD	FF	FR
2023	16	16	78	0.0	4	5	2	14	0	1
Career	57	54	303	6.5	29	19	10	40	4	3

DEFENSIVE RESERVES

CB 23-<u>Tre Avery</u> (5-11, 181, 3rd Year/3rd with Titans, Rutgers) - The former undrafted free agent appeared in 29 games with five starts during his first two seasons, including 15 games and two starts in 2023. As a rookie in 2022, the former Rutgers standout led the team with nine passes defensed.

	GP	GS	Tackle	Sack	QBP	TFL	Int	PD	FF	FR
2023	15	2	31	0.0	0	2	0	2	0	0
Career	29	5	54	0.0	0	3	0	11	0	0

DL 97-Quinton Bohanna (6-4, 360, 4th Year/2nd with Titans, Kentucky) - The former sixth-round pick was signed by the Titans off Detroit's practice squad in Week 15 of 2023. He totaled 27 games and 10 starts with Dallas from 2021-22 and then appeared in three games with two starts for Detroit in 2023.

	GP	GS	Tackle	Sack	QBP	TFL	Int	PD	FF	FR
2023	6	3	10	0.0	1	2	0	0	0	0
Career	33	13	39	0.0	11	3	0	0	0	0

- CB 29-Jarvis Brownlee Jr. (5-10, 194, Rookie, Louisville) The fifth-round draft pick (146th overall) was a two-year starter at Louisville, where he totaled 21 passes defensed, including three interceptions, during his final two collegiate campaigns after transferring from Florida State.
- DL 91-Keondre Coburn (6-2, 322, 2nd Year/2nd with Titans, Texas) Drafted in 2023 by Kansas City in the sixth round, the Titans signed him off the Chiefs' practice squad as a rookie. He also had a stint with Denver in 2023. He appeared in 51 games with 45 starts at Texas.

GP	GS	Tackle	Sack	QBP	TFL	Int	PD	FF	FR
2023/Career 5	0	8	0.0	3	1	0	0	0	0

DT 90-Marlon Davidson (6-3, 303, 4th Year/2nd with Titans, Auburn) - The former second-round draft pick joined the Titans as a free agent on Oct. 25, 2023 after spending most of his career with Atlanta, where he played in 19 games. He also spent time in 2023 with the 49ers.

	GP	GS	Tackle	Sack	QBP	TFL	Int	PD	FF	FR
2023	5	3	10	1.0	4	2	0	0	0	0
Career	24	4	39	2.0	11	3	1	2	0	1

DB 24-<u>Elijah Molden</u> (5-10, 192, 4th Year/4th with Titans, Washington) - The 2021 third-round draft pick (100th overall) appeared in 33 total games with 16 starts during his first three seasons, including 15 games and eight starts in 2023.

	GP	GS	Tackle	Sack	QBP	TFL	Int	PD	FF	FR
2023	15	8	72	0.0	4	1	1	4	1	1
Career	33	16	137	0.0	11	5	2	8	2	2

LB 41-<u>Otis Reese IV</u> (6-3, 214, 2nd Year/2nd with Titans, Mississippi) - The undrafted rookie appeared in seven games with three starts in 2023. In college, he saw action in 29 games with 27 starts at Mississippi after transferring from Georgia.


GP	GS	Tackle	Sack	QBP	TFL	Int	PD	FF	FR
2023/Career 7	3	15	0.0	0	0	0	0	0	0

OLB 99-Rashad Weaver (6-4, 259, 4th Year/4th with Titans, Pittsburgh) - The 2021 fourth-round pick recovered from a season-ending injury in 2021 to appear in 16 games in 2022, when his 5.5 sacks ranked fourth on the team. He registered 15 games played in 2023.

_	GP	GS	Tackle	Sack	QBP	TFL	Int	PD	FF	FR
2023	15	0	16	0.0	6	4	0	1	0	0
Career	33	4	45	5.5	45	11	0	7	2	1







Click to access the 2024Titans Media Guide

TITANS PLAYERS NOT IN THE MEDIA GUIDE

62 - OL COREY LEVIN 6-4, 307, 6th NFL Season, Chattanooga

- ➤ Corey Levin re-signed with the Titans on July 25, 2024. Previously, he was claimed by the Titans off waivers from the New York Jets on Sept. 1, 2021, rejoining the team that selected him in the sixth round (217th overall) of the 2017 NFL Draft.
- ➤ In 2023, he participated in 16 games as a reserve.
- ➤ In 2022, he appeared in all 17 games, including starts at center in the final three games of the season.
- > In 2021, he appeared in 12 games as a reserve. After spending the first four games of the season on the practice squad, he was signed to the 53-man roster on Oct 8
- ➤ He played in 16 games during his previous stint with the Titans (2017-18) before spending time with Denver and Chicago in 2019 and New England in 2020. He signed with the Jets during the 2021 offseason and was there through the 2021 preseason.
- > In 2018, he appeared in all 16 games for the Titans with one start (Oct. 21 vs. the Chargers in London).
- ➤ As a rookie in 2017, Levin spent the entire season on the 53-man roster but did not see game action. He was inactive 14 times and did not play in two other contests.
- > A native of Dacula, Ga., he appeared in 52 career games with 51 starts at Chattanooga, 45 of which were consecutive. He developed versatility over his four-year collegiate career, making starts at left guard, and both tackle spots.

59 - OLB SHANE RAY

6-3, 245, 5th NFL Season, Missouri

- ➤ Shane Ray was signed as a free agent on July 25, 2024. He participated as a tryout player in the Titans' May 2024 rookie minicamp.
- > Ray was originally selected by the Broncos in the first round (23rd overall) of the 2015 NFL Draft and played four seasons in Denver. His totals with the Broncos included 15 starts, 14 sacks, two forced fumbles, two fumble recoveries and two passes defensed in 49 games.
- ➤ In 2016, he achieved career highs with 16 games played, eight starts, eight sacks and two fumble recoveries.
- ➤ Following his career in Denver, he spent time but did not appear in a game with the Baltimore Ravens (2019) and Buffalo Bills (2023). Additionally, Ray was a member of the Canadian Football League's Toronto Argonauts in 2021 and 2022.
- > A native of Shawnee Mission, Kan., Ray played three seasons at the University of Missouri, where he received unanimous Southeastern Conference Defensive Player of the Year honors following his 2014 junior season.

IMPORTANT DATES

August 10 First preseason game vs. San Francisco

August 14-15 Titans and Seattle Seahawks combine for practices at

Ascension Saint Thomas Sports Park

August 17 Second preseason game vs. Seattle Seahawks

August 25 Titans at New Orleans Saints in final preseason game

August 27 Prior to 3 p.m. CT, clubs must reduce rosters to a

maximum of 53 players on the active/inactive list

August 28 Clubs may establish practice squads of up to 17 players,

including one international player

September 8 Titans open regular season at Chicago Bears
September 15 Titans home opener against New York Jets





2024 TITANS SCHEDULE NOTES

SEASON NOTES

- PLAYOFF OPPONENTS: The Titans have six total games against five playoff teams from last season. They have home games against Green Bay and Houston and road contests at Miami, Buffalo, Detroit and Houston. Four of those six games are against 2023 division winners: Houston twice (AFC South), Buffalo (AFC East) and Detroit (NFC North). The six games against reigning playoff clubs are the fewest for the Titans since they had five such games entering the 2020 campaign.
- TV BREAKDOWN: Excluding their Week 18 matchup with the Texans, which has yet to be assigned a broadcasting network, the Titans are currently scheduled for nine contests on CBS, six games on FOX, and one game on ESPN. Due to the NFL's flex scheduling, some contests could be moved to a different network from the one appearing on the initial schedule.
- ➤ TIME (ZONE) TRAVEL: Besides a trip to Los Angeles to face the Chargers in Week 10, the Titans stay in either the central time zone (10 games) or eastern time zone (six) for the duration of 2024, including the preseason. Other than Los Angeles, the farthest west they travel is Houston.
- ➤ HIGH NOON: During the regular season, 14 of the Titans' 16 games prior to Week 18 are scheduled for Sundays at noon CT.
- ➤ FIRST-YEAR COACHES: Brian Callahan is one of eight NFL head coaches in their first season with their current team. He and the Titans face three of the others, all within a five-week span: Jerod Mayo's New England Patriots, Jim Harbaugh's Los Angeles Chargers, and Dan Quinn's Washington Commanders. Additionally, the Titans go against the Seattle Seahawks and new head coach Mike Macdonald in the second week of the preseason.
- QUARTERBACKS 1-2-3: The 2024 NFL Draft featured quarterbacks in the top three selections, beginning with Caleb Williams going first to Chicago, followed by Jayden Daniels to Washington and Drake Maye to New England. The Titans face each of those teams this season, in addition to the Minnesota Vikings, who drafted J.J. McCarthy with the 11th overall selection.
- DIVISIONAL WAITING GAMES: The Titans must wait until Week 6 against Indianapolis to play their first AFC South matchup of 2024. It is their longest wait for a divisional game since 2010 (Week 6 at Jacksonville). However, the Titans conclude 2024 with divisional games in five of the final seven weeks, including three consecutive division battles to conclude the schedule.
- ➤ THREE GAMES BASED UPON 2023 FINISH: Every NFL team has two intraconference games and one interconference matchup based on the previous year's standings. As a result of the Titans' fourth-place finish in 2023, they host the AFC North's fourth-place Bengals, and they visit the fourth-place Chargers from the AFC West and the Washington Commanders from the NFC East. Overall, the Titans' strength of schedule is .491 (142-147) based upon their opponents' combined 2023 record, which is tied for the 21st most difficult schedule out of 32 NFL teams.
- FACING TOP OFFENSES AND DEFENSES: The Titans face four of the NFL's top 10 offenses from last season: Miami (No. 1 overall offense), Buffalo (No. 4), Detroit (No. 3) and Minnesota (No. 10). They also contend with four of the top 10 defenses from 2023: the New York Jets (No. 3 overall defense), Miami (No. 10), Buffalo (No. 9) and New England (No. 7).

WEEK-BY-WEEK NOTES

PRESEASON WEEKS 1-3: The Titans play their first two preseason games at home, beginning with a visit by the reigning NFC Champion San Francisco 49ers. Prior to joining the Titans, executive vice president/ general manager Ran Carthon was with the 49ers for six seasons as director of pro personnel (2017-20) and director of player personnel (2021-22). San Francisco running back Christian McCaffrey is the reigning AP Offensive Player of the Year ... In Week 2 of the preseason, the Titans host the Seattle Seahawks, who are in their first season under current head coach and former Baltimore Ravens defensive coordinator Mike Macdonald ... Finally, the Titans conclude the preseason on the road at New Orleans, where they opened the 2023 campaign and fell by

- a final score of 16-15. The Caesars Superdome in New Orleans is the future site of Super Bowl LIX.
- ➤ WEEK 1 at CHICAGO: The Brian Callahan head coaching era begins for the Titans with a visit to Soldier Field, which opened in 1924 ... FOX is scheduled to televise the game ... It is the first time the Titans and Bears franchises will play on Kickoff Weekend ... The Titans enter 2024 with an all-time record of 32-32 in season openers ... Although the Titans and Bears have clashed in the preseason four times in a seven-year span (2017, 2019, 2021 and 2023), this is the Titans' first appearance at Soldier Field during the regular season since a 27-21 victory on Nov. 27, 2016. Tennessee also took the last regular season meeting at Nissan Stadium on Nov. 8, 2020 by a score of 24-17 ... With a pair of top 10 picks in the 2024 NFL Draft, the Bears selected University of Southern California quarterback Caleb Williams first overall and University of Washington wide receiver Rome Odunze ninth overall ... The Bears fielded the NFL's top-ranked rushing defense in 2023 (86.4 opponent rushing yards per game).
- ➤ WEEK 2 vs. NEW YORK JETS: Tennessee owns a 12-13 record in home openers at Nissan Stadium since the venue opened in 1999 ... The Jets make their first appearance at Nissan Stadium since Dec. 21, 2018, when the Titans won 26-22 ... Jets quarterback Aaron Rodgers, a four-time league MVP, returns for his second season with the team after suffering a season-ending injury in Week 1 of the 2023 campaign.
- ➤ WEEK 3 vs. GREEN BAY: The Packers have not made an appearance at Nissan Stadium since a 47-25 Titans victory on Nov. 13, 2016 ... Green Bay is led by head coach Matt LaFleur, who was the offensive coordinator in Tennessee in 2018 before going to Green Bay the following season ... Packers quarterback Jordan Love enters his second full season as the team's starting quarterback. He passed for 4,159 yards and 32 touchdowns in 2023 ... Titans president of football operations Chad Brinker was employed by the Packers from 2010 through 2022 ... The Titans own an 8-6 all-time record against Green Bay, including a 5-2 mark since 1999.
- ➤ WEEK 4 at MIAMI (MONDAY NIGHT FOOTBALL): The Titans trek to South Florida for a rematch of a 2023 Monday night thriller (Dec. 11), when quarterback Will Levis engineered a comeback victory for Tennessee. The Titans scored 15 points in a span of 51 seconds, erasing a 14-point deficit to win 28-27. They became the first NFL team since the Oakland Raiders in 1976 (vs. Pittsburgh) to win in regulation after trailing by 14 or more points with less than three minutes to go in the fourth quarter ... The Titans own a 26-19 all-time record on Monday Night Football, including nine wins in their past 12 appearances ... Featuring quarterback Tua Tagovailoa and wide receiver Tyreek Hill, the Dolphins produced the NFL's top-ranked overall offense (401.3 total yards per game) and passing offense (265.5) in 2023.
- ➤ WEEK 5 (BYE): The Titans are set for a bye during the first weekend in October, marking their earliest bye since Week 4 in 2020 ... They enter the year with an eight-game winning streak in contests after the bye, sharing the NFL's best current streak with the Buffalo Bills.
- ➤ WEEKS 6 & 16 vs. INDIANAPOLIS: Two second-year quarterbacks— Tennessee's Will Levis and Indianapolis' Anthony Richardson—could meet for the first time in their careers. Richardson's rookie season came to a premature end in a game against the Titans (Oct. 8, 2023), three weeks before Levis made his NFL debut ... Colts second-year head coach Shane Steichen served as the offensive coordinator of the Philadelphia Eagles at the same time that new Titans defensive coordinator Dennard Wilson was on the Eagles staff as defensive backs coach (2021) and defensive backs coach/defensive passing game coordinator (2022), culminating with Philadelphia's appearance in Super Bowl LVII ... First-year Titans general manager Ran Carthon spent the majority of his three NFL seasons as a player (2004-06) with the Colts.
- ➤ WEEK 7 at BUFFALO: Two original AFL rivals meet for the sixth time in a seven-year span ... In 50 previous all-time meetings with the Bills, including playoffs, the Titans own a 30-20 record ... The Titans won consecutive home games against the Bills in 2020 and 2021 before the Bills took the most recent matchup at Highmark Stadium on Sept. 19, 2022 ... Buffalo carries a streak of five consecutive playoff seasons and four straight AFC East titles into 2024 ... Bills quarterback Josh Allen enters his seventh NFL season and is one of only two NFL quarterbacks (Patrick Mahomes) who have passed for more than 4,000 yards in each





2024 TITANS SCHEDULE NOTES

of the past four campaigns.

- WEEK 8 at DETROIT: The Titans make their third all-time appearance at Ford Field, where they are 2-0 with wins in 2008 and 2016 ... The Titans are 10-3 all-time against Detroit, and their current six-game winning streak against the Lions is their longest active winning streak against any opponent. Most recently, the Titans won 46-25 at Nissan Stadium on Dec. 20, 2020 ... New Titans head coach Brian Callahan was the quarterbacks coach for the Lions in 2016 and 2017 ... Led by head coach Dan Campbell and quarterback Jared Goff, the Lions won the NFC North in 2023, marking the organization's first division title since 1993. They advanced to their first NFC Championship game since 1991, ultimately falling to the San Francisco 49ers.
- WEEK 9 vs. NEW ENGLAND: Led by new head coach Jerod Mayo, who attended the University of Tennessee from 2004 through 2007, the Patriots make their first visit to Nissan Stadium in the regular season since Nov. 11, 2018, a game won by the Titans 34-10 ... Mayo takes over the reins in New England after playing and coaching under previous head coach Bill Belichick ... Patriots rookie and former North Carolina Tar Heels quarterback Drake Maye was the third-overall draft pick in 2024 ... Titans quarterback and Madison, Conn., native Will Levis could make his first career appearance against the Patriots.
- ➤ WEEK 10 at LOS ANGELES CHARGERS: The Titans and Chargers meet for the third consecutive season ... In their only previous encounter at SoFi Stadium, the Chargers defeated the Titans 17-14 on Dec. 18, 2022 ... Most recently, Tennessee won 27-24 in overtime at Nissan Stadium on Sept. 17, 2023 ... Head coach Jim Harbaugh is in his first season with the Chargers after leading the University of Michigan to a national title in 2023. Harbaugh was the head coach of the San Francisco 49ers from 2011 to 2014 prior to coaching at Michigan. His father, Jack Harbaugh, was the head coach at Western Kentucky University from 1989 to 2002 ... The Titans look for their first road victory against the Chargers since 1990.
- WEEK 11 vs. MINNESOTA: The Vikings are scheduled to make their third all-time appearance at Nissan Stadium and their first since 2016 ... The most recent Titans-Vikings matchup in the regular season was at Minnesota on Sept. 27, 2020. Then-rookie Vikings wide receiver Justin Jefferson recorded his first career start, touchdown and 100-yard game, but the Titans won 31-30 ... In the 2024 NFL Draft, the Vikings selected Michigan quarterback J.J. McCarthy with the 11th overall pick.
- WEEKS 12 & 18 vs. HOUSTON: The Texans and Titans collectively feature a pair of top quarterbacks from the 2023 rookie class: C.J. Stroud (first round, second overall) and Will Levis (second round, 33rd overall), respectively ... Stroud won the 2023 AP Offensive Rookie of the Year Award, and his teammate, defensive end Will Anderson, was named the AP Defensive Rookie of the Year ... During the 2024 offseason, the Texans signed former Titans defensive end Denico Autry and linebacker Azeez Al-Shaair as unrestricted free agents ... The Titans, who lead the all-time series 23-21 heading into 2024, look to end the Texans' threegame winning streak in the rivalry ... Week 18 marks the fourth time in a six-year span the two rivals conclude the regular season against each other.
- WEEK 13 at WASHINGTON COMMANDERS: The Titans and Commanders clash in 2024 as a result of their respective divisional finishes in 2023 ... The Titans have won the past two contests in the series, including most recently a 21-17 victory at Washington on Oct. 9, 2022 ... During the 2024 offseason, the Commanders hired a new general manager, Adam Peters, and a new head coach, Dan Quinn ... Peters and Titans executive vice president/general manager Ran Carthon previously worked together at the San Francisco 49ers ... Quinn, who was the head coach of the Atlanta Falcons from 2015 to 2020, arrives in Washington following his role as the defensive coordinator of the Dallas Cowboys.
- WEEKS 14 & 17 vs. JACKSONVILLE: The annual Titans-Jaguars series heads into its 30th season since the Jaquars' inaugural 1995 campaign ... The two rivals face each other twice in the month of December ... The Titans won the most recent contest, a 28-20 victory in the 2023 season finale at Nissan Stadium ... During the 2024 offseason, former Jaguars wide receiver Calvin Ridley was signed by the Titans as an unrestricted free agent. In 2023, during his only season with the Jaguars, Ridley started every contest and caught 76 passes for 1,016

- yards and eight touchdowns ... New Titans offensive coordinator Nick Holz also arrives from Jacksonville, where he was the Jaguars' passing
- WEEK 15 vs. CINCINNATI: Early in the 2024 offseason, the Titans made Brian Callahan the 20th head coach in franchise history after he spent the previous five campaigns as Cincinnati's offensive coordinator. During his tenure in Cincinnati, Callahan served under head coach Zac Taylor, helping the Bengals to two AFC North titles, two AFC Championship appearances and a Super Bowl berth ... Wide receiver Tyler Boyd spent the first eight seasons of his career with the Bengals before signing with the Titans as a free agent in 2024 ... This is the fourth consecutive season in which the Bengals have visited Tennessee in either the postseason (2021) or regular season (2022-24) ... The Titans took last year's contest on Oct. 1 by a final score of 27-3.

NEW FACES IN 2024

The following lists include coaches and players who joined the Titans after the 2023 season ended.

Head Coach

Coaching Staff Brian Callahan

Colt Anderson Special Teams Coordinator Nick Holz Offensive Coordinator Dennard Wilson **Defensive Coordinator** Ben Bloom Outside Linebackers Frank Bush Linebackers Bill Callahan Offensive Line Steve Donatell Defensive Assistant Scott Fuchs Assistant Offensive Line Bo Hardegree Quarterbacks Secondary/Safeties Steve Jackson Tom Jones Assistant to the Head Coach

Randy Jordan Running Backs Mark Lovat

Assistant Strength and Conditioning Payton McCollum Assistant Wide Receivers

Tracy Rocker Defensive Line

Assistant Sports Performance - Speed Training John Shaw

Grant Thorne Assistant Strength and Conditioning

Tyke Tolbert Wide Receivers

Zac Woodfin Director of Sports Performance

<u>Veteran Players – One or More Years of Prior Experience</u>

Jamal Adams	S	Tony Pollard	RB
Chidobe Awuzie	CB	Shane Ray	OLB
Tyler Boyd	WR	Calvin Ridley	WR
Saahdiq Charles	OL	Mason Rudolph	QB
Geron Christian Sr.	OL	L'Jarius Sneed	СВ
Lloyd Cushenberry III	С	Nick Vannett	TE
Sebastian Joseph-Day	DL	Leroy Watson IV	T
Kenneth Murray Jr.	LB		

Draft Picks (Round)

JC Latham (1)	Т	Jha'Quan Jackson (6)	WR
T'Vondre Sweat (2)	NT	James Williams (7)	LB
Cedric Gray (4)	LB	Jaylen Harrell (7)	OLB
Jarvis Brownlee Jr. (5)	CB		

Undrafted Rookies (R) and First-Year Free Agents (1)

Brian Dooley (R)	T	Brayden Narveson (R)	K
Khalid Duke (R)	OLB	Bryce Oliver (R)	WR
Keaton Ellis (R)	S	Sam Schnee (R)	WR
Isaiah Iton (R)	DL	Jabari Small (R)	RB
Robert Javier (R)	CB	Cole Spencer (R)	G
Gabe Jeudy-Lally (R)	CB	Steven Stilianos (R)	TE
David Martin-Robinson (R)	TE		

As of Aug. 4, 2024



WHAT TO LOOK FOR IN 2024

WHAT TO LOOK FOR - TEAM

- ➤ The Titans franchise is set to embark on its 65th season—the 26th campaign as the Titans after 39 seasons as the Oilers
- The Titans can earn their fifth playoff berth in an eight-year span.
- The Titans are slated to play the 1,000th regular season game in franchise history in the season finale against Houston (Jan. 4-5).

HEAD COACH BRIAN CALLAHAN

> Begins his tenure as the 20th head coach in franchise history.

S JAMAL ADAMS

Needs 3.5 sacks (21.5 entering 2024) to reach 25 career sacks. He would become the sixth defensive back to reach the mark since individual sacks became an official statistic in 1982, joining Rodney Harrison (30.5), Ronde Barber (28), Brian Dawkins (26), Adrian Wilson (25.5) and Carnell Lake (25).

WR TYLER BOYD

Can record his seventh consecutive season with at least 50 receptions and 500 receiving yards. He is tied for the NFL's seventh-longest such active streak entering 2024.

LS MORGAN COX

- Enters 2024 ranked 10th in the NFL in career games played among active players (216 entering 2024).
- By appearing in all 17 contests in 2024, which would give him 233 career games, Cox would rank fourth in career NFL games among all players from the University of Tennessee. He would trail only Jason Witten (271), Peyton Manning (266) and Dustin Colquitt (255).

K NICK FOLK

- Enters 2024 ranked seventh in the NFL in career games played among active players (228 entering 2024).
- Needs 18 field goals to reach 400 for his career. Entering 2024, only 13 players in NFL history previously reached the mark. His 382 career field goals through 2023 ranked 19th in NFL annals.
- Goes into 2024 with an NFL-record streak of 78 consecutive field goals made from under 40 yards. His last miss in that range was a 31-yarder against New England on Oct. 5, 2017, when he played for the Tampa Bay Buccaneers.

WR Deandre Hopkins

- > Enters 2024 with more receptions (928) and receiving yards (12,355) than any other player since he entered the NFL in 2013.
- Needs 72 receptions to reach 1,000 in his first 12 seasons. Only Jerry Rice (1,050), Marvin Harrison (1,042), Larry Fitzgerald (1,018) and Andre Johnson (1,012) have previously reached the mark in their first 12 seasons. Hopkins recorded 928 receptions in his first 11 seasons. Through 2023, only 14 total players in NFL history had reached the 1,000 career reception plateau.
- Needs 72 receptions, 645 receiving yards and seven touchdown catches in 2024 to become the ninth player in NFL history to total at least 1,000 receptions, 13,000 receiving yards and 85 touchdown catches during his career. Hopkins would join Jerry Rice, Marvin Harrison and Larry Fitzgerald as the only players to reach all three marks within their first 12 NFL seasons.
- Has at least one reception in every game he has played during his career—162 consecutive games entering 2024. With a reception in his first six games of 2024, he will pass **Keyshawn Johnson** (167) for the NFL's second-longest catch streak to begin a career during the Super Bowl era (1966–present). Hopkins' streak of games with a reception to begin his career ranks third behind only Johnson and **Marvin Harrison** (190).

OLB HAROLD LANDRY III

- Enters the 2024 season ranked 11th in franchise history with 41.5 career sacks. With 8.5 more sacks, he would become only the eighth defender in franchise annals to be credited with 50 sacks.
- With 11 sacks in 2024 (41.5 entering the season), Landry will pass Jevon Kearse (52) for the most sacks by a player in the franchise's "Titans era" (1999–present).

QB WILL LEVIS

- Can become the third player in franchise history to start at least nine games in each of his first two NFL seasons, joining Vince Young and Marcus Mariota.
- Can become the third player in franchise history to average at least 12.0 yards per completion in each of his first two NFL seasons, joining Warren Moon and Marcus Mariota.

TE CHIG OKONKWO

- Can join Frank Wycheck (six consecutive seasons) and Delanie Walker (five) as the only tight ends in franchise history to record consecutive seasons with at least 50 receptions and 500 receiving yards.
- Can become the franchise's first tight end to begin his NFL career with three consecutive seasons in which he posted at least 30 receptions and 400 receiving yards.

RB TONY POLLARD

- Needs 60 scrimmage yards to reach 5,000 for his career (3,621 rushing yards and 1,319 receiving yards entering 2024).
- Can notch his third consecutive season with at least 1,000 rushing vards.
- Looks to extend his streak to four consecutive seasons with at least 1,000 scrimmage yards.

WR CALVIN RIDLEY

- Needs 642 receiving yards in 2024 to reach 5,000 for his career (4,358 entering 2024).
- Needs 76 receptions in 2024 to reach 400 for his career (324 entering 2024).

DT JEFFERY SIMMONS

- Needs 3.5 sacks in 2024 to reach 30 career sacks (26.5 entering 2024). He would be the franchise's 10th player to do so since individual sacks became an official NFL statistic in 1982, as well as the organization's sixth player in its "Titans era" (1999–present) to reach 30 sacks.
- Enters 2024 on a streak of three consecutive seasons with at least 5.5 sacks. With 5.5 or more sacks in 2024, he would become the franchise's first player to reach the number in four consecutive seasons since Ray Childress (eight consecutive seasons from 1987–1994).

CB L'JARIUS SNEED

- Can record his fifth consecutive season to begin his career with at least two interceptions.
- Can become the NFL's only player since the beginning of the 2008 season to register three consecutive seasons with at least 11 passes defensed and five tackles for loss. In that span, only Sneed, Chris Harris (2013–2014), Troy Polamalu (2010–2011) and Charles Woodson (2009–2010) have recorded two such consecutive campaigns.

PRYAN STONEHOUSE

- > Can become the first player since the 1970 NFL-AFL merger to lead the league in gross punting average for three consecutive seasons.
- ➤ After averaging an NFL-record 53.1-yards per punt as a rookie in 2022 and then averaging 53.1 yards per attempt in 2023, Stonehouse can become the first player since the 1970 NFL-AFL merger to record three career seasons with an average of 50.0 yards per punt. AJ Cole (Las Vegas) could also accomplish the feat in 2023.





EVP/GENERAL MANAGER RAN CARTHON

Video: Ran Carthon and Anthony Robinson Recap the 2024 NFL Draft

Jim Wyatt: Ran Carthon Discusses Team's Moves in Free Agency

GM Ran Carthon Motivated to Turn Titans Around, and Prove Ownership Right

Video: Ran Carthon Introduced as Titans GM



Ran Carthon was named the 14th general manager in franchise history on Jan. 18, 2023. He joined the Titans after spending six seasons with the San Francisco 49ers, including the last two as the team's director of player personnel.

A year after initially joining the franchise, Carthon was promoted to executive vice president/general manager. His duties expanded to include all areas that impact the football team: roster control, team activities and personnel decisions including draft and free agency acquisitions, oversight of head coach **Brian Callahan** and his coaching staff, scouting, sports medicine, and player engagement.

"Over the past year, Ran has impressed me and our staff with his innovative approach to roster building," said Titans controlling owner Amy Adams Strunk upon Carthon's promotion in 2024. "Ran's exceptional reputation around the league as a talent evaluator and culture builder was a clear competitive advantage during last year's free agency and draft process, as well as our recent search for a head coach. Simply put, Ran Carthon makes the Tennessee Titans a destination for the league's top talent. By expanding his role to include full roster control and oversight of the coaching staff, our organization will now benefit more completely from Ran's unique ability to build and lead a championship-caliber football team."

Shortly after receiving his promotion, Carthon and his staff embarked upon the 2024 offseason. Their efforts resulted in several notable signings in free agency: cornerback **Chidobe Awuzie**, linebacker **Kenneth Murray Jr.**, defensive lineman **Sebastian Joseph-Day**, center **Lloyd Cushenberry III**, running back **Tony Pollard**, quarterback **Mason Rudolph** and wide receiver **Calvin Ridley**. The Titans then used a trade to acquire former Kansas City Chiefs cornerback **L'Jarius Sneed** before circling back in free agency to add wide receiver **Tyler Boyd** and safety **Jamal Adams**.

During the 2024 NFL Draft, Carthon orchestrated the selection of seven total players. With the seventh overall pick in the first round, the Titans chose Alabama tackle **JC Latham**, and at No. 38 in the second round, they took Texas nose tackle **T'Vondre Sweat**.

In his first year with the Titans, Carthon re-worked the roster with several veteran additions who would become key starters for the team in 2023, including wide receiver **DeAndre Hopkins**, outside linebacker **Arden Key**, linebacker **Azeez Al-Shaair**, cornerback **Sean Murphy-Bunting** and offensive lineman **Daniel Brunskill** in free agency. In his first draft, offensive lineman **Peter Skoronski**, quarterback **Will Levis** and running back **Tyjae Spears** were selected in the first three rounds, respectively. Carthon also used a trade to acquire kicker **Nick Folk**.

Carthon arrived in Tennessee with a range of experience from multiple teams. In San Francisco, he was the 49ers director of pro personnel for four seasons (2017-20) and then promoted to director of player personnel in 2021, serving in that capacity until joining the Titans. In his role as director of player personnel, Carthon was responsible for evaluating the top college prospects and assisting in the construction of the pro free agent board and evaluations. He joined the 49ers when head coach **Kyle Shanahan** and general manager **John Lynch** took over in 2017 and played a part in the team's three playoff appearances, two division titles and an NFC championship in 2019. Additionally, the 49ers had nine players account for 13 total Pro Bowl selections from 2021 (seven selections) to 2022 (six selections)—evidence of the talented roster the personnel staff amassed.

Before joining San Francisco, Carthon spent five seasons (2012-16) with the St. Louis/Los Angeles Rams as their director of pro personnel. He entered the NFL scouting world as a pro scout with the Atlanta Falcons for four years (2008-11).

As a player, Carthon spent three seasons in the NFL (2004-06) primarily with the Indianapolis Colts, after entering the league as an undrafted college free agent. At the University of Florida, he tallied 1,353 career rushing yards over four seasons and was part of the Gators' 2000

SEC Championship team.

Carthon was raised in an NFL family with his father, **Maurice Carthon**, having a distinguished playing and coaching career. Maurice Carthon played for the Colts and New York Giants, and he coached for New England, the New York Jets, Detroit, Dallas, Cleveland, Arizona and Kansas City.

Following his playing career, Ran Carthon received his bachelor's degree in sociology from the University of Florida in 2008. As a member of the Rams (2013) and 49ers (2018) he was selected to participate in the NFL Career Development Symposium at the Wharton School of Business, and in 2022, he took part in the inaugural NFL coach and front office accelerator program.

Born Arandic Kornell Carthon in February of 1981, in Osceola, Ark., he attended Key West High School in Key West, Fla.

RAN CARTHON'S BACKGROUND:

2024: Tennessee Titans - Executive Vice President/General Manager

2023: Tennessee Titans - General Manager

2021-22: San Francisco 49ers - Director of Player Personnel 2017-20: San Francisco 49ers - Director of Pro Personnel 2012-16: St. Levis II as Atracka Pares - Director of Pro Pares - Director of Pro Pares - Director of Pro

2012-16: St. Louis/Los Angeles Rams - Director of Pro Personnel

2008-11: Atlanta Falcons - Pro Scout 2004-06: Indianapolis Colts* - Running Back 1999-03: University of Florida - Running Back

* Also spent time with the Green Bay Packers, Seattle Seahawks and Detroit Lions

FRANCHISE GENERAL MANAGER HISTORY

Ran Carthon became the 14th general manager in franchise history when he was hired in 2023. In the "Titans era," which began in 1999, he is the team's fifth general manager.

Franchise general managers (records include postseason):

General Manager	Seasons	W	L	T	Pct
Ran Carthon	2023-2024	6	11	0	.353
Jon Robinson	2016-2022	69	47	0	.595
Ruston Webster	2012-2015	18	46	0	.281
Mike Reinfeldt	2007-2011	46	36	0	.561
Floyd Reese	1994-2006	111	106	0	.512
Mike Holovak	1989-1993	52	34	0	.605
Ladd Herzeg	1981-1988	44	80	0	.355
O.A. "Bum" Phillips	1975-1980	59	38	0	.608
Sid Gillman	1973-1974	8	20	0	.286
John Breen	1971-1972	5	22	1	.196
Don Klosterman	1966-1969	25	30	3	.457
Carroll Martin	1964-1965	8	20	0	.286
Pop Ivy	1963	6	8	0	.429
Don Suman	1961–1962	22	7	1	.750

Note: No general manager title was held in 1960 or 1970.





TITANS PLAYER PERSONNEL

Chad Brinker President of Football Operations

Ran Carthon Executive Vice President/General Manager

Anthony Robinson . Assistant General Manager Brian Gardner Director, Pro Scouting

AJ Highsmith Director, Scouting

Jon Salge Director, College Scouting

Rob Riederer Assistant Director, Football Strategy Dale Thompson Assistant Director, College Scouting

Kevin Turks Assistant Director, Pro Scouting

Mike Boni Senior National Scout

Sam Summerville .. Senior National Scout

Casey Callahan College Scout

Patrick Callaway . . . College Scout

T.J. Earley College Scout

Matt Miller College Scout Wes Slay College Scout

Brandon Taylor College Scout

Max Curtis Player Personnel Coordinator

Mical Johnson Pro Scouting Coordinator

Patrick Woo College Scouting Coordinator

Keenan Agnew Scouting Assistant
Corey Cooper Scouting Assistant
Kalan Reed Personnel Scout

FREE AGENCY UNDER RAN CARTHON

2024

Free Agents Signed	Former Team
S Jamal Adams	Seattle
CB Chidobe Awuzie	Cincinnati
WR Tyler Boyd	Cincinnati
OL Saahdiq Charles	Washington
T Geron Christian Sr.	Cleveland
C Lloyd Cushenberry III	Denver
DL Sebastian Joseph-Day	San Francisco
LB Kenneth Murray Jr.	L.A. Chargers
RB Tony Pollard	Dallas
WR Calvin Ridley	Jacksonville
QB Mason Rudolph	Pittsburgh
TE Nick Vannett	L.A. Chargers

Free Agents Lost	New Team
LB Azeez Al-Shaair	Houston
DL Denico Autry	Houston
C Aaron Brewer	Miami
S Terrell Edmunds	Jacksonville
CB Kristian Fulton	L.A. Chargers
OLB Trevis Gipson	Jacksonville
RB Derrick Henry	Baltimore
T Chris Hubbard	San Francisco
WR Chris Moore	Arizona
CB Sean Murphy-Bunting	Arizona
OL Calvin Throckmorton	Denver
S K'Von Wallace	Seattle

2023

Free Agents Signed Former Team
LB Azeez Al-Shaair San Francisco
OL Daniel Brunskill San Francisco
OL Andre Dillard Philadelphia
LB Luke Gifford Dallas

WR DeAndre Hopkins Arizona
DT Jaleel Johnson Atlanta
OLB Arden Key Jacksonville
WR Chris Moore Houston
CB Sean Murphy-Bunting Tampa Bay
LB Ben Niemann Arizona
TE Trevon Wesco Chicago

Free Agents Lost **New Team OLB Tarell Basham** Cincinnati T Le'Raven Clark Pittsburgh LB Dylan Cole Chicago WR Chris Conley San Francisco T Dennis Daley Arizona **G** Nate Davis Chicago QB Joshua Dobbs Cleveland DE Mario Edwards Jr. Seattle TE Austin Hooper Las Vegas DB Lonnie Johnson Jr. **New Orleans** LB David Long Jr. Miami DT Kevin Strong Arizona DE DeMarcus Walker Chicago

TITANS DRAFTS UNDER RAN CARTHON

2024

Rd.	Pick	Player	Pos.	College
1	7	JC Latham	Т	Alabama
2	38	T'Vondre Sweat	NT	Texas
3	71	(Traded to Arizona)		
4	106	Cedric Gray	LB	North Carolina
5a	142	(Traded to Carolina)		
5b	146	Jarvis Brownlee Jr.	CB	Louisville
6	182	Jha'Quan Jackson	WR	Tulane
7a	221	(Traded to Kansas City)		
7b	227	(Traded to Cleveland)		
7c	242	James Williams	LB	Miami (Fla.)
7d	252	Jaylen Harrell	OLB	Michigan

Draft Notes

General Manager: Ran Carthon

- 3 Pick traded to Arizona in 2023 (see 2023, 2a)
- 5a Pick traded to Carolina in 2022 for 7a and OL Dennis Daley
- 5b, 6 Picks and S Terrell Edmunds acquired (6 reacquired; see 7c) from Philadelphia in 2023 for S Kevin Byard
- 7a Pick and OL Dennis Daley acquired from Carolina in 2022 for 5a; traded to Kansas City in 2024 (see 7d)
- 7b Pick traded to Cleveland in 2024 for T Leroy Watson
- 7c Pick and DB Ugo Amadi acquired from Philadelphia in 2022 for 6 (see 5b)
- \bullet 7d Pick and CB L'Jarius Sneed acquired from Kansas City in 2024 for 7a and a third-round pick in 2025

2023

Rd.	Pick	Player	Pos.	College		
1	11	Peter Skoronski	OL	Northwestern		
2a	33	Will Levis	QB	Kentucky		
2b	41	(Traded to Arizona)	(Traded to Arizona)			
3a	72	(Traded to Arizona)				
3b	81	Tyjae Spears	RB	Tulane		
4	110	(Traded to Atlanta)				
5	147	Josh Whyle	TE	Cincinnati		
6a	186	Jaelyn Duncan	OL	Maryland		
6b	189	(Traded to L.A. Rams)				
7	228	Colton Dowell	WR	Tennessee-Martin		

Draft Notes

General Manager: Ran Carthon

- 2a, 3b Picks acquired from Arizona for 2b, 3a and a third-round pick in 2024
- 4 Pick traded to Atlanta in 2021 (see 2022, 2b)
- 6a Pick acquired from Atlanta in 2021 (see 2022, 2b)
- 6b Pick traded to L.A. Rams in 2022 for WR Robert Woods





RECENT TITANS TRADE HISTORY

2024 TRADES

Trade Date/Teams	Compensation		Overal	I Player Selected	Note
1. March 29, 2024	-			-	
Tennessee Receives:	Player: Draft Choice:	CB L'Jarius Snee Round 7, 2024	ed #252	OLB Jaylen Harrell	
Kansas City Receives:	Draft Choice: Draft Choice:	Round 7, 2024 Round 3, 2025	#221	(T Travis Clayton)	Pick originally from Carolina; traded to Buffalo
2. April 12, 2024					
Tennessee Receives:	Player:	T Leroy Watson			
Cleveland Receives:	Draft Choice:	Round 7, 2024	#227	CB Myles Harden	

2023 TRADES

Trade Date/Teams	Compensation		Overal	I Player Selected	Note
1. April 28, 2023 (Draft D	ay Trade)			-	
Tennessee Receives:	Draft Choice:	Round 2, 2023	#33	QB Will Levis	Pick originally from Houston
	Draft Choice:	Round 3, 2023	#81	RB Tyjae Spears	Pick originally from Detroit
Arizona Receives:	Draft Choice:	Round 2, 2023	#41	OLB B.J. Ojulari	
	Draft Choice:	Round 3, 2023	#72	DB Garrett Williams	
	Draft Choice:	Round 3, 2024	#71	G Isaiah Adams	
2. Aug. 29, 2023					
Tennessee Receives:	Player:	K Nick Folk			
New England Receives:	Draft Choice:	Round 7, 2025			
3. Oct. 23, 2023					
Tennessee Receives:	Player:	S Terrell Edmund	ds		
	Draft Choice:	Round 5, 2024	#146	CB Jarvis Brownlee Jr.	Pick originally from Minnesota
	Draft Choice:	Round 6, 2024	#182	WR Jha'Quan Jackson	Tennessee's original pick reacquired
Philadelphia Receives:	Player:	S Kevin Byard			

2022 TRADES

Trade Date/Teams	Compensation		Overall	Player Selected	Note
1. March 23, 2022	•			-	
Tennessee Receives:	Player:	WR Robert Wood	S		
L.A. Rams Receive:	Draft Choice:	Round 6, 2023	#189	OLB Ochaun Mathis	
2. April 28, 2022 (Draft D	Day Trade)				
Tennessee Receives:	Draft Choice: Draft Choice:	Round 1, 2022 Round 3, 2022	#18 #101	WR Treylon Burks (TE Jeremy Ruckert)	Pick originally from New Orleans Pick originally a New Orleans compensatory selection; traded to NY Jets
Philadelphia Receives:	Player:	WR A.J. Brown			
3. April 28, 2022 (Draft D	Day Trade)				
Tennessee Receives:	Draft Choice: Draft Choice: Draft Choice:	Round 2, 2022 Round 3, 2022 Round 5, 2022	#35 #69 #163	CB Roger McCreary OL Nicholas Petit-Frere WR Kyle Philips	Pick originally from Pittsburgh
N.Y. Jets Receive:	Draft Choice: Draft Choice:	Round 1, 2022 Round 3, 2022	#26 #101	OLB Jermaine Johnson TE Jeremy Ruckert	Pick originally a New Orleans compensatory selection
4. April 29, 2022 (Draft D	Day Trade)				
Tennessee Receives:	Draft Choice:	Round 3, 2022	#86	QB Malik Willis	
Las Vegas Receives:	Draft Choice: Draft Choice:	Round 3, 2022 Round 5, 2022	#90 #169	G Dylan Parham (RB Ty Chandler)	Pick traded to Minnesota
5. Aug. 17, 2022					
Tennessee Receives:	Player:	S Tyree Gillespie			
Las Vegas Receives:	Draft Choice:	Round 7, 2024			Trade conditions not met
6. Aug. 24, 2022					
Tennessee Receives:	Player: Draft Choice:	DB Ugo Amadi Round 7, 2024	#242	LB James Williams	
Philadelphia Receives:	Draft Choice:	Round 6, 2024	#182	(WR Jha'Quan Jackson)	Pick reacquired by Tennessee on Oct. 23, 2023
7. Aug. 29, 2022					
Tennessee Receives:	Player: Draft Choice:	OL Dennis Daley Round 7, 2024	#221	(T Travis Clayton)	Pick traded to Buffalo through Kansas City
Carolina Receives:	Draft Choice:	Round 5, 2024	#142	(WR Anthony Gould)	Pick traded to Indianapolis





HEAD COACH BRIAN CALLAHAN

The OTP with Brian Callahan: Part I | Part II

Jim Wyatt: Callahan Follows in His Father's Footsteps

Jim Wyatt: Callahan Feels Like He Found the Perfect Fit With Titans

<u>Video: Brian Callahan's Introductory Press</u> Conference



Brian Callahan was named head coach of the Titans on Jan. 24, 2024, becoming the 20th head coach in franchise history.

"This is an exciting time for our franchise, and we're thrilled to have Brian as our head coach," said Titans controlling owner **Amy Adams Strunk**. "We went through a thorough candidate search and Brian stood out as the best person to lead our football team. I want to thank the other candidates who were part of this process and wish them well moving forward.

"Brian has a track record of success and a range of experience that has prepared him for this opportunity. His football knowledge and his enthusiasm for the game really stand out, and beyond that, we think his ability to lead will make him the ideal fit for our franchise.

"If you look at his history, Brian has been a part of a Super Bowl winning team (Denver, 2015) and another team that advanced to the Super Bowl (Cincinnati, 2021). He's worked in a variety of dynamic offenses with top-flight quarterbacks. At each step of his career, he's shown the flexibility and intelligence to make an impact.

"During his time with the Bengals, he was trusted with a number of responsibilities—offensive design, quarterback development, a contributor to the free agency and draft processes—and showed the ability to be a resource in all of those areas. As we seek sustained success and pursue a championship, Brian has seen firsthand what that looks like, and he is the right person to lead us there.

"To our fans, thank you for your support and for sticking with us. You deserve a championship team, and we're going to get there. I can't wait for you to get to know Brian and his family."

Callahan arrived in Tennessee with 18 years of coaching experience and 14 years of NFL coaching experience, including the previous five

NFL HEAD COACHING CLASS OF 2024

Head Coach	2024 Team	2023 Team
Brian Callahan	Tennessee Titans	Cincinnati Bengals
Dave Canales	Carolina Panthers	Tampa Bay Buccaneers
Jim Harbaugh	Los Angeles Chargers	University of Michigan
Jerod Mayo	New England Patriots	New England Patriots
Mike Macdonald	Seattle Seahawks	Baltimore Ravens
Raheem Morris	Atlanta Falcons	Los Angeles Rams
Antonio Pierce	Las Vegas Raiders	Las Vegas Raiders
Dan Quinn	Washington Commanders	Dallas Cowboys

seasons as the offensive coordinator for the Cincinnati Bengals.

During his time in Cincinnati, Callahan served under head coach Zac Taylor and was part of two AFC North titles, two AFC Championship appearances and a Super Bowl berth. He also helped guide quarterback Joe Burrow from the No. 1 overall draft pick in 2020 to multiple single-season franchise records by his second year and Pro Bowl honors within three years.

Over Callahan's final three seasons in Cincinnati (2021-23), the Bengals offense ranked in the NFL's top 10 in several categories: sixth in scoring (24.9), seventh in passing (250.8 yards per game), seventh in redzone efficiency (61.5 percent), 10th in third-down percentage (41.0) and sixth in time of possession (31:00).

From the time Burrow entered the NFL in 2020 through the 2023 campaign, he recorded the league's seventh-best passer rating (98.6) and tied for the third-best completion percentage (68.0). His 270.8 passing yards per game in that period ranked fifth.

Additionally, Cincinnati's offense under Callahan featured a trio of 1,000-yard wide receivers in **Ja'Marr Chase** (2021-23), **Tee Higgins** (2021-22) and **Tyler Boyd** (2019). Chase quickly emerged as one of the NFL's top wide receivers after being drafted in the first round in 2021. He earned three consecutive Pro Bowl nods and became the eighth player in NFL history to reach 1,000 receiving yards in each of his first three career seasons, including 1,216 yards on a career-high 100 receptions in 2023. Boyd's statistical highlights included 1,046 receiving yards in 2019, while Higgins contributed 1,091 yards in 2021 and 1,029 yards in 2022.

Bengals running back **Joe Mixon** exceeded 1,000 scrimmage yards four times in five seasons with Callahan as his offensive coordinator. From 2019 through 2023, he joined **Christian McCaffrey** and **Aaron Jones** as the NFL's only players with at least 4,500 rushing yards (4,618) and 1,500 receiving yards (1,556). Mixon was named to the Pro Bowl in 2021.

In 2023, Burrow was limited to 10 total games due to multiple injuries. Backup **Jake Browning** stepped into the lineup, and in the first action of his career, he registered a season passer rating of 98.4—qualifying as the seventh-best number in the NFL.

In 2022, the Bengals ranked seventh in the NFL in points per game (26.1), eighth in total offense (360.5 yards per game) and fifth in passing offense (265.0). Burrow earned his first career Pro Bowl selection while setting single-season franchise records for completions (414) and touchdown passes (35). The third-year signal caller also placed fifth in the NFL with 4,475 passing yards. The team's new-look offensive line came together during the season and did not allow more than two sacks in any of the final eight games of the regular season.

En route to an appearance in Super Bowl LVI, the 2021 Bengals ranked seventh in passing offense (259.0 yards per game) and tied for seventh in points per game (27.1). Burrow, after returning from a knee injury suffered in 2020, led the NFL in completion percentage (70.4) and established single-season Bengals records for passing yards (4,611) and passer rating (108.3). Chase was named the AP Offensive Rookie of the Year after posting a team-record 1,455 receiving yards, while Mixon placed

BRIAN CALLAHAN A<u>T A GLANCE</u>

- Year as Titans head coach: 1
- Year as NFL head coach: 1
- Overall year as NFL coach: 15
- Regular season record: 0-0
- Preseason record: 0-0
- Regular season home record: 0-0
- Regular season road record: 0-0
- vs. 49ers: 0-0
- At home vs. 49ers: 0-0
- On the road vs. 49ers: 0-0
- vs. Kyle Shanahan: 0-0

Years	Team	Position
2024	Tennessee Titans	Head Coach
2019-23	Cincinnati Bengals	Offensive Coordinator
2018	Oakland Raiders	Quarterbacks Coach
2016-17	Detroit Lions	Quarterbacks Coach
2015	Denver Broncos	Offensive Assistant/
		Quarterbacks Coach
2013-14	Denver Broncos	Offensive Assistant
2011-12	Denver Broncos	Offensive Quality Control
2010	Denver Broncos	Coaching Assistant
2008-09	Junipero Serra HS	Offensive Coordinator/
		Quarterbacks Coach
2006-07	UCLA	Graduate Assistant
2002-05	UCLA	Quarterback





third in the NFL in rushing yards (1,205).

In 2020, Callahan helped develop Burrow as a rookie despite facing the challenges associated with the COVID-19 pandemic, including the cancellation of all in-person NFL offseason programs. Before a knee injury ended his rookie campaign in Week 11, Burrow's 264 completions were the most ever by an NFL quarterback through his first 10 career games, while his 2,688 passing yards were fifth.

Callahan joined the Bengals after spending 2018 as the quarterbacks coach for the Oakland Raiders. Under his tutelage, Raiders quarterback **Derek Carr** passed for a then-career-high 4,049 yards and led the AFC with a 68.9 completion percentage.

From 2016 to 2017, Callahan was the quarterbacks coach for the Detroit Lions. Working with **Matthew Stafford**, he helped the veteran finish third in passing yards (4,446) and fourth in passing touchdowns (29) in 2017, while posting a then-career-best 99.3 passer rating. In 2016, Stafford's eight game-winning drives were the most by a quarterback in a season since the 1970 AFL-NFL merger.

Callahan broke into the NFL with the Denver Broncos in 2010 and served in multiple roles for the franchise through 2015. He began as a coaching assistant (2010) before transitioning to offensive quality control coach (2011-12), offensive assistant coach (2013-14) and finally offensive assistant/quarterbacks coach (2015). In 2013, Broncos quarterback **Peyton Manning** won the Associated Press NFL MVP award after completing a league-record 55 touchdown passes. Callahan's tenure in Denver was capped by the team's victory in Super Bowl 50 following the 2015 campaign. Before reaching the NFL, Callahan spent time at his alma mater, UCLA, as a graduate assistant in 2006 and 2007. He then spent two years (2008-09) as the offensive coordinator and quarterbacks coach for Junipero Serra High School in San Mateo, Calif.

As a former walk-on quarterback at UCLA, he appeared in 13 games as a holder on PATs. He earned a bachelor's degree in sociology in 2006 and added a master's in education in 2008.

Born in Champaign, Ill., Callahan attended De La Salle High School in Concord, Calif., where he was a part of the school's national-record 151-game winning streak and a No. 1 national ranking.

He and his wife, Allyson, have a son, Ronan, and a daughter, Norah. He is the son of longtime NFL coach **Bill Callahan**, the current Titans offensive line coach.



2024 TITANS COACHING STAFF

Brian Callahan Head Coach

Colt Anderson Special Teams Coordinator
Nick Holz Offensive Coordinator
Dennard Wilson Defensive Coordinator

Brian Bell Assistant Director of Sports Performance

Ben Bloom Outside Linebackers

Frank Bush Linebackers
Kylan Butler Offensive Assistant
Bill Callahan Offensive Line
Steve Donatell Defensive Assistant
Scott Fuchs Assistant Offensive Line

Bo Hardegree Quarterbacks

Chris Harris Defensive Passing Game Coordinator/

Cornerbacks

Steve Jackson..... Secondary/Safeties
Matt Jones Offensive Assistant
Tom Jones Assistant to the Head Coach

Randy Jordan..... Running Backs

Anthony Levine Sr.... Assistant Special Teams
Lori Locust...... Defensive Quality Control

Mark Lovat Assistant Strength and Conditioning

Payton McCollum Assistant Wide Receivers

Clinton McMillan.... Assistant Defensive Line/Pass Rush

Specialist

Justin Outten..... Tight Ends

Haley Roberts Sports Performance Assistant

Tracy Rocker Defensive Line

John Shaw Assistant Sports Performance -

Speed Training
Luke Stocker Assistant Tight Ends

Grant Thorne...... Assistant Strength and Conditioning

Tyke Tolbert..... Wide Receivers

Zac Woodfin Director of Sports Performance

TITANS/OILERS HEAD COACH HISTORY

Head Coach	Years	Won	Lost	Tied	Pct.
Brian Callahan	2024	0	0	0	-
Mike Vrabel	2018-23	56	48	0	.538
Mike Mularkey	2015-17	21	22	0	.488
Ken Whisenhunt	2014-15	3	20	0	.130
Mike Munchak	2011-13	22	26	0	.458
Jeff Fisher	1994-2010	147	126	0	.538
Jack Pardee	1990-94	44	35	0	.556
Jerry Glanville	1985-89	35	35	0	.500
Hugh Campbell	1984-85	8	22	0	.266
Chuck Studley	1983	2	8	0	.200
Ed Biles	1981-83	8	23	0	.258
O.A. "Bum" Phillips	1975-80	59	38	0	.608
Sid Gillman	1973-74	8	15	0	.347
Bill Peterson	1972-73	1	18	0	.052
Ed Hughes	1971	4	9	1	.321
Wally Lemm	1961, 1966-70	38	40	4	.487
Hugh "Bones" Taylor	1965	4	10	0	.285
Sammy Baugh	1964	4	10	0	.285
Frank "Pop" Ivy	1962-63	17	12	0	.586
Lou Rymkus	1960-61	12	7	1	.625

Records include postseason





COLT ANDERSON SPECIAL TEAMS COORDINATOR

Click For Complete Online Bio

- Anderson arrived in Tennessee in 2024 with four years (2020-23) of NFL coaching experience following a nine-year NFL playing career (2009-17) as a safety and special teams standout.
- Prior to joining the Titans, Anderson spent four years as an assistant special teams coach with the Cincinnati Bengals alongside head coach Zac Taylor and assistant head coach/special teams coordinator Darrin Simmons. Current Titans head coach Brian Callahan also served on the staff.
- ➢ In 2023, Cincinnati's special teams units ranked in the NFL's top 10 in several categories: 10th in punt return average (10.2 yards per return), eighth in opponent punt return average (7.0 yards per return), second in opponent kickoff return average (17.0) and fifth in opponent net punting average (40.2 yards per punt).
- As a player, Anderson was a rotational safety whose impact was felt most on special teams. Over his nine seasons as an NFL player, he spent time with the Minnesota Vikings, Philadelphia Eagles, Indianapolis Colts and Buffalo Bills. He played in 84 career games (seven starts), and recorded 109 tackles, one interception and two forced fumbles on defense, along with 58 stops on special teams.
- Anderson played collegiately at the University of Montana. He originally joined the Grizzlies' program as a walk-on safety and went on to become a four-time All-Big Sky performer—three times as a safety and once as a special teams player. As a senior in 2008, he set a school record with 129 tackles.

NICK HOLZ OFFENSIVE COORDINATOR

Click For Complete Online Bio

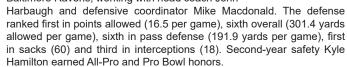
- Holz (pronounced "HOLTS") arrived in Tennessee in 2024 with 11 years of NFL coaching experience and 16 total years of coaching experience.
- He joined the Titans after spending the 2023 campaign as the passing game coordinator for the Jacksonville Jaguars. Working in an offense
 - that featured quarterback Trevor Lawrence, he helped the unit rank ninth in passing (242.7 yards per game) and 13th in points scored (22.2 points per game). Calvin Ridley posted 1,016 receiving yards and eight touchdowns, while Evan Engram led all NFL tight ends with 114 receptions for 963 yards.
- ➢ Before his stint in Jacksonville, Holz was the offensive coordinator for UNLV in 2022, which followed 10 campaigns with the Oakland/Las Vegas Raiders (2012-21). With the Raiders, he served in a variety of roles on offense, mostly focused on wide receivers. He served on the staff of three different Raiders head coaches and worked with a notable list of offensive minds, including Greg Knapp, Greg Olson, Bill Musgrave and Jon Gruden.
- Prior to joining the Raiders, Holz was an assistant at Stanford under head coach Jim Harbaugh (2008-10) and David Shaw (2011). As an assistant quarterbacks coach, he helped Andrew Luck earn first-team All-American honors and finish as the runner-up in Heisman Trophy voting two times.
- ➢ Holz began his collegiate coaching career in 2007 at Nebraska, where he served as offensive quality control coach and video intern for the Cornhuskers under head coach Bill Callahan.
- At the University of Colorado, Holz was a three-year letter winner (2004-06) as a wide receiver and holder.



DENNARD WILSON DEFENSIVE COORDINATOR

Click For Complete Online Bio

- Wilson arrived in Tennessee in 2024 with 12 years of NFL coaching experience, including nine seasons leading defensive back units.
- Prior to joining the Titans, Wilson spent the 2023 campaign as the defensive backs coach with the Baltimore Ravens, working with head coach John



- Before he joined the Ravens, Wilson spent two seasons with the Philadelphia Eagles, where he served as defensive passing game coordinator/defensive backs (2022) and a defensive backs coach (2021). In 2022, the Eagles ranked first in the NFL in pass defense (179.8 yards per game)en route to an appearance in Super Bowl LVII.
- Wilson spent four total seasons (2017-20) with the New York Jets—initially as defensive backs coach (2017-18) and then passing game coordinator/defensive backs (2019-20). While there he oversaw the development of safeties Jamal Adams and Marcus Maye.
- > Wilson's initial NFL coaching job was with the St. Louis/Los Angeles Rams under head coach Jeff Fisher. He began his tenure with the Rams as a defensive quality control coach (2012-14) and then spent two years as the defensive backs coach (2015-16).
- From 2008 to 2011, he was employed by the Chicago Bears as a pro scout.
- > The Upper Marlboro, Md., native was a three-year starter and team captain as a corner and safety at the University of Maryland. He entered the NFL in 2004 as a rookie free agent with Washington.

BRIAN BELL ASSISTANT DIRECTOR OF SPORTS PERFORMANCE

Click For Complete Online Bio

- Bell joined the Titans in 2018 after spending three seasons with the Houston Texans as assistant strength and conditioning coach.
- After originally joining the Titans as a strength and conditioning assistant, he was named sports performance coordinator in 2022 and then promoted to his current title of assistant director of sports performance in 2023.
- > He was a member of back-to-back AFC South Division Championships in his first two campaigns in Houston.
- ➢ Bell was an assistant strength and conditioning coach at Penn State from 2012-13 and the head football strength and conditioning coach at his high school alma mater, DeMatha Catholic, in Hyattsville, Md., from 2011-12.
- Bell was a tight end and fullback at Kent State from 2002-06. In 2007, Bell signed with the Washington Commanders as an undrafted free agent and served on the team's practice squad.

BEN BLOOM OUTSIDE LINEBACKERS

- Bloom arrived in Tennessee in 2024 with 15 years of experience coaching in the NFL. He was hired after spending the previous four campaigns with the Cleveland Browns.
- During his most recent stint with the Browns, Bloom served as senior defensive assistant in 2020, run game coordinator in 2021 and 2022, and defensive line coach in 2023. He broke into the NFL with the Browns from 2009 to 2010 and then worked nine seasons on the Dallas Cowboys staff (2011-19) before heading back to Cleveland.
- In 2023, Bloom worked with Browns defensive end Myles Garrett, who was named the AP Defensive Player of the Year after leading the Browns







- and tying for seventh in the NFL with 14 sacks. As a unit, the Browns led the NFL in total defense (270.2 opponent yards per game), passing defense (164.7) and third-down defense (29.1 percent).
- Bloom was the linebackers coach for the Cowboys in his final two seasons with the organization (2018-19) and was instrumental in Leighton Vander Esch and Jaylon Smith earning Pro Bowl honors.
- Prior to entering the NFL, Bloom spent four years in the college coaching ranks, lastly as the assistant defensive line coach at Harvard University in 2008. That followed three years (2005-07) as defensive line/graduate assistant at Tufts University, where he earned a bachelor's degree in history in 2005 and master's in education in 2008.
- A native of Wellesley, Mass., Bloom was a three-year letter winner on the Tufts offensive line.

FRANK BUSH LINEBACKERS

Click For Complete Online Bio

Bush rejoined the Titans as linebackers coach in 2024, beginning his third coaching stint with the franchise that also drafted him as a player in 1985. Prior to 2024, he spent 39 total NFL seasons as a player (1985-86), scout (1987-91) and coach (1992-present).



- ➤ From 2021 to 2023, Bush coached the Atlanta Falcons linebackers. In his final season there, his platoon was part of an overall unit that ranked eighth in passing defense (202.9 opponent yards per game), third in third-down efficiency (33.8 percent) and fourth in red-zone efficiency (45.3 touchdown percent).
- Prior to joining Atlanta's staff, Bush spent two seasons (2019-20) with the New York Jets as assistant head coach defense/linebackers coach and was promoted to defensive coordinator for the final four games of the 2020 season.
- Prior to joining the Jets, Bush served two seasons with the Dolphins as the team's assistant head coach/linebackers coach (2017-18).
- Returning to the Oilers/Titans organization in 2011, Bush spent two seasons in Tennessee (2011-12) and helped a trio of young linebackers— Akeem Ayers, Colin McCarthy and Zach Brown—earn starting roles.
- Bush also coached for the St. Louis/Los Angeles Rams (2013-16), Arizona Cardinals (2004-06) and Denver Broncos (1995-03). In his time with Denver, Bush earned two Super Bowl rings (XXXII and XXXIII).
- The Athens, Ga., native was a three-year starter at North Carolina State and was selected in the fifth round by the Oilers in the 1985 NFL Draft. A starter at linebacker as a rookie, Bush earned All-Rookie honors before an injury in his second season and subsequent diagnosis of a narrow spinal canal forced an early end to his playing career.
- ➤ Following his on-field career with the Oilers, he joined the team as a college scout for five seasons (1987-91) before transitioning to the coaching staff, initially as the team's linebackers coach (1992) and then as the defensive quality control/linebackers coach (1993-94).

KYLAN BUTLER OFFENSIVE ASSISTANT

Click For Complete Online Bio

- Butler joined the Titans for the 2021 season as part of the NFL Bill Walsh Diversity Coaching Fellowship and earned a full-time role in 2022. He previously spent seven years coaching at the collegiate level.
- ➢ Before arriving in Tennessee, he spent two seasons coaching wide receivers at Morehead State University. He also served as co-special teams coordinator in 2019 and was promoted to associate head coach for 2020-21. After the fall 2020 season was postponed due to the COVID-19 pandemic, Butler helped coach the team in its games during the spring of 2021.
- He spent two years at Glenville (W.Va.) State College, first as running backs coach in 2017 and then as offensive coordinator/wide receivers coach in 2018.
- Butler began his coaching career in 2014 at his alma mater, the University of Arizona, and spent three total seasons as an offensive

graduate assistant.

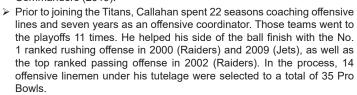
➤ A native of Antioch, Calif., he appeared in 35 career games as a running back and on special teams for the Arizona Wildcats.

BILL CALLAHAN OFFENSIVE LINE

Click For Complete Online Bio

- Callahan was hired by the Titans as offensive line coach in 2024, arriving with 46 years of coaching experience, including 25 years in the NFL.
- ➤ He spent a total of six seasons as a head coach with the Oakland Raiders (2002-03) and the University of Nebraska (2004-07), in addition

to part of one season as an interim head coach with the Washington Commanders (2019).



- When he joined the Titans, it marked the first time that he and his son, Titans head coach Brian Callahan, were employed by the same organization.
- ➤ Before venturing to Tennessee, he spent four years as the offensive line coach for the Cleveland Browns (2020-23). During that span, the Browns qualified for the playoffs twice and ranked third in the NFL with an average of 139.6 rushing yards per game.
- Callahan was on Washington's coaching staff from 2015 to 2019, working mostly with the offensive line and serving as interim head coach for the final 11 games in 2019.
- Callahan spent six seasons with the Oakland Raiders from 1998 to 2003, first as offensive coordinator before becoming the 13th head coach in Raiders history in 2002. The 2002 squad set a franchise record for total offense with an NFL-best 6,237 yards and led the NFL in passing yards (4,689) en route to an appearance in Super Bowl XXXVII. He became the fourth rookie head coach in NFL history to earn a Super Bowl berth.
- His time in the NFL also includes stints with the Dallas Cowboys (2012-14), New York Jets (2008-11) and Philadelphia Eagles (1995-97).
- Callahan served as head coach at the University of Nebraska from 2004 to 2007. He led the Cornhuskers to a Big 12 Conference Championship Game appearance in 2006 and two bowl invitations in his four seasons.
- His collegiate coaching experience also involved stops at Illinois (1980-86), Northern Arizona (1987-88), Southern Illinois (1989) and Wisconsin (1990-94).
- The Chicago, Ill., native started at quarterback for three seasons (1975-77) at Illinois Benedictine (lisle, Ill.), where he earned honorable-mention All-America honors in 1976 and 1977.

STEVE DONATELL DEFENSIVE ASSISTANT

- Donatell arrived in Tennessee in 2024 with two prior seasons coaching in the NFL.
- He spent the 2023 campaign with the Miami Dolphins as a defensive assistant. He was part of a Miami Dolphins staff that helped the Dolphins finish the season with a No. 10 overall defensive
 - ranking (318.3 opponent yards per game) and a ranking of seventh against the run (97.1). The Dolphins' 56 sacks amounted to the third-highest mark in the league.
- Donatell began his NFL coaching career as a defensive quality control assistant with the Minnesota Vikings in 2022. The Vikings tied for eighth in the NFL in takeaways (25) and tied for 10th in interceptions (15).
- ➤ Prior to Minnesota, Donatell was in the college coaching ranks for four years, most recently as a defensive quality control analyst at Stanford University for three seasons (2019-21) under head coach David Shaw.
- > Donatell's first coaching job was in 2018 at the University of Tennessee





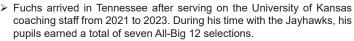


- at Chattanooga, where he coached outside linebackers.
- A native of Lone Tree, Colo., Donatell began his collegiate playing career at Wake Forest playing linebacker and tight end. In 2016, he was a graduate transfer tight end at Western Kentucky University.
- ➤ His father, Ed Donatell, is a longtime defensive coordinator who began coaching in the NFL in 1990. Steve's brother, Tom, is the defensive backs coach for the Washington Commanders.

SCOTT FUCHS ASSISTANT OFFENSIVE LINE

Click For Complete Online Bio

- Fuchs (pronunciation rhymes with "books") was hired by Tennessee in 2024 as assistant offensive line coach after spending 30 seasons coaching at the collegiate level.
- During his eight seasons prior to jumping to the NFL level, his teams went to a total of six bowl games: 2016 and 2017 at Wyoming; 2019 and 2020 at Buffalo; and 2022 and 2023 at Kansas.



- In 2023, Kansas finished 8-4 to secure a winning record for the first time since 2008. The Jayhawks garnered a second consecutive bowl berth (Guaranteed Rate Bowl) for only the second time in program history.
- ➤ In 2022, Fuchs assisted as the Jayhawks qualified for a bowl game (AutoZone Liberty Bowl) for the first time since 2008 and reached the Associated Press Top 25 for the first time since 2009.
- Prior to joining the Jayhawks staff, Fuchs spent two years (2019-20) at Buffalo. His stops also included time at Wyoming (2014-18), North Dakota State (2009-13, 1994-96), Southern Illinois (2008), Grand Valley State (2007), Nebraska Omaha (2003-06), Minnesota Crookston (2000-02), Wisconsin-Eau Claire (1999) and Valley City State (1997-98).
- ➤ A native of Minot, N.D., he was a student athlete at North Dakota State and was named to the 1993 Kodak/American Football Coaches Association first-team All-America squad as a senior offensive guard.

BO HARDEGREE QUARTERBACKS

Click For Complete Online Bio

- Hardegree was hired by the Titans in 2024 after spending two campaigns (2022-23) with the Las Vegas Raiders.
- A Jackson, Tenn., native and University of Tennessee product, Hardegree arrived at the Titans with 16 total years of coaching experience and 10 seasons coaching in the NFL.
- ➢ Hardegree joined the Raiders as quarterbacks coach in 2022 and was promoted to interim offensive coordinator for the final nine games of 2023. Under Hardegree's tutelage as an offensive coordinator, fourth-round rookie Aidan O'Connell passed for 1,905 yards and 11 touchdowns while posting the third-best passer rating (83.9) among all qualifying 2023 rookies
- With the Patriots in 2021, Hardegree played a key role in the development of Patriots first-round pick Mac Jones, who led all rookie quarterbacks with 3,801 passing yards and 22 touchdowns.
- Prior to joining the Patriots, Hardegree logged two years with the New York Jets (2019-20) and three seasons as quarterbacks coach of the Miami Dolphins (2016-18).
- ➤ After beginning his coaching career at Duke (2008-10), he was on the staff at Louisiana State (2011-13) before his initial NFL stints with the Denver Broncos (2014) and Chicago Bears (2015).
- At the University of Tennessee, Hardegree played quarterback and was a member of SEC Eastern Division championship teams in 2004 and 2007.

CHRIS HARRIS DEFENSIVE PASS GAME COORDINATOR/ CORNERBACKS

Click For Complete Online Bio

- Harris was hired in 2023 as defensive pass game coordinator/cornerbacks coach.
- He arrived in Tennessee with nine previous seasons in the NFL as a coach in addition to eight NFL seasons as a player.

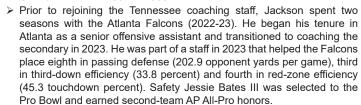


- ➤ In his first season with the Titans, the defense tied for the eighth-fewest passing touchdowns allowed (20) and yielded the fifth-fewest overall opponent touchdowns (33). The defense also ranked first in the NFL in red-zone efficiency (37.7 percent).
- From 2020 to 2022, he was the defensive backs coach for the Washington Commanders.
- From 2020-22, the Commanders defense ranked eighth in the NFL in passing yards allowed (213.1 yards per game) and fourth in total yards allowed (323.4 yards per game).
- ➤ Prior to his time in Washington, Harris spent four seasons (2016-19) with the Los Angeles Chargers as assistant defensive backs coach.
- He began his coaching career as a defensive quality control coach for the Chicago Bears from 2013 to 2014.
- ➤ Harris played eight seasons at safety with Chicago (2005-06, 2010-11), Carolina (2007-08), Detroit (2011) and Jacksonville (2012). He earned Associated Press second-team All-Pro honors in 2010 with the Bears. His career totals included 16 interceptions in 101 games (88 starts).
- Harris was selected by the Bears in the sixth round of the 2005 NFL Draft following his collegiate playing career at Louisiana-Monroe.

STEVE JACKSON SECONDARY/SAFETIES

Click For Complete Online Bio

- Jackson returned to the Titans in 2024 as secondary/safeties coach after previously serving on the staff as assistant secondary coach in 2016 and 2017.
- A former Houston Oilers draft pick, Jackson played nine seasons in the NFL—all with the Oilers/Titans from 1991 to 1999.



- > Jackson served as the secondary/cornerbacks coach for the Cincinnati Bengals in 2020 and 2021.
- His coaching stops also include time with the Buffalo Bills (2001-03), Washington Commanders (2004-11), Detroit Lions (2013) and New York Jets (2018-19).
- Jackson recorded 14 interceptions and nine sacks in his NFL career. In his final season, he helped the Titans make an appearance in Super Bowl XXXIV.
- > The Houston, Texas, native was a four-year starter at Purdue University.

MATT JONES OFFENSIVE ASSISTANT

- Jones joined the Titans in 2023 as an offensive line assistant before taking the title of offensive assistant in 2024.
- Prior to arriving at the Titans, he spent four seasons (2019-22) at the University of Tennessee-Martin as the team's run game coordinator and tight end/offensive tackle coach.
- He helped the UT-Martin Skyhawks to back-to-back Ohio Valley





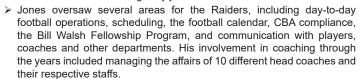


- Conference titles in 2021 and 2022.
- Prior to joining UT-Martin, Jones had stops as an offensive line coach at Texas Southern (2017-18), Jackson State (2016), Tulane (2014-15), Villanova (tight ends, 2013), Avila University (2011-12) and the University of Saint Francis (Illinois) (2009-10).
- A native of Chicago, III., Jones attended Eastern Illinois University.

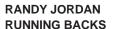
TOM JONES ASSISTANT TO THE HEAD COACH

Click For Complete Online Bio

- Jones was hired by Tennessee in 2024 after spending 25 seasons with the Oakland/Las Vegas Raiders.
- During his time with the Raiders, Jones filled multiple roles with a wide range of responsibilities. In his final two seasons with the organization (2022-23), he served as vice president of football operations/assistant to the head coach. He originally joined the Raiders in 1996 as an intern.



A Bay Area native, Jones earned a bachelor's degree in political science and criminal justice from Chico State before moving on to the University of San Francisco to obtain a master's degree in sport management.



Click For Complete Online Bio

- Randy Jordan arrived in Tennessee in 2024 with 21 total years of coaching experience in addition to a nine-year NFL playing career as a running back.
- Prior to joining the Titans, Jordan spent 10 seasons (2014-23) as the running backs coach for the Washington Commanders and added the title of senior offensive assistant in 2023.
- ➤ The Commanders ranked seventh in the NFL in 2023 with an average of 4.43 rushing yards per attempt. Second-year running back Brian Robinson Jr. surpassed the 1,000-yard scrimmage mark (1,101) for the first time in his career and also led the club with nine total touchdowns.
- ➤ Before joining Washington, Jordan spent two years (2012-13) as the running backs coach at his alma mater, the University of North Carolina. Giovani Bernard produced one of the best seasons in UNC history in 2012, averaging 122.8 rushing yards per game to lead the ACC.
- Jordan coached running backs at Texas A&M for four seasons from 2008 to 2011.
- His first collegiate coaching position was at the University of Nebraska, where he served as the running backs coach for the Cornhuskers under head coach Bill Callahan from 2004 to 2007.
- Jordan began his coaching career with the Oakland Raiders as a special teams assistant midway through the 2003 season.
- As a running back in the NFL, Jordan appeared in 122 career games with the Raiders (1993, 1998-02) and Jacksonville Jaguars (1995-97), accumulating 152 rushing attempts for 574 yards and seven touchdowns, as well as 58 receptions for 596 yards and two scores.
- > A native of Manson, N.C., Jordan attended the University of North Carolina under head coach Mack Brown from 1989 to 1992.

ANTHONY LEVINE SR. ASSISTANT SPECIAL TEAMS

Click For Complete Online Bio

- Levine joined the Titans in 2023 after spending the 2022 campaign working in coaching and scouting for the Baltimore Ravens.
- During Levine's first campaign with the Titans, the team had the eighth-best net punting average (43.0) in the NFL and ranked first in field goal

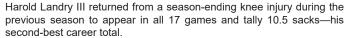


- ➤ He spent 10 years playing for the Ravens (2012-21), gaining notoriety as one of the league's top performers on special teams.
- He originally entered the NFL in 2010 as an undrafted rookie with the Green Bay Packers and spent two campaigns on Green Bay's practice squad.
- During his playing career, he appeared in 146 games and recorded 62 special teams stops, one forced fumble and one fumble recovery. As a defensive back/linebacker, he additionally tallied five starts, 149 tackles and two interceptions.
- > In Baltimore, he earned the nickname "Co-Cap" for his status as special teams captain.
- ➤ A native of Abbeville, La., Levine was a defensive back for four seasons at Tennessee State University (2006-09).

LORI LOCUST DEFENSIVE QUALITY CONTROL

Click For Complete Online Bio

- Locust joined the Titans in 2023 after four seasons (2019-22) as the assistant defensive line coach for the Tampa Bay Buccaneers.
- In her first year with the Titans, Locust worked with the outside linebackers and helped Denico Autry lead the team with a career-high 11.5 sacks.



- ➤ During her four-year tenure in Tampa Bay, the Buccaneers led the NFL in rushing defense, allowing only 92.3 yards per game. Additionally, the team ranked fifth in sacks (187), third in tackles for loss (348), first in quarterback hits (452) and fifth in takeaways (102). Nose tackle Vita Vea earned his first Pro Bowl selection (2021), while totaling 15 sacks between 2019 and 2022, a total that led all nose tackles. Locust joined fellow Buccaneers assistant Maral Javadifar in becoming the first women on an NFL coaching staff to win a Super Bowl (LV).
- Prior to joining Tampa Bay, Locust served as the assistant defensive line coach for the Birmingham Iron of the Alliance of American Football and served as a coaching intern with the Baltimore Ravens during their 2018 training camp.
- Locust also spent time coaching with the Lehigh Valley Steelhawks (National Arena League), Central Penn Capitals (NAL), the York Capitals (American Indoor Football), the Central Penn Piranha (semiprofessional) and her high school alma mater, Susquehanna Township (Harrisburg, Pa.) High School.
- She attended Temple University and also played football (2004-08) for the Central Penn Vipers in the Independent Women's Football League.

MARK LOVAT ASSISTANT STRENGTH AND CONDITIONING Click For Complete Online Bio

- Lovat was hired by Tennessee as assistant strength and conditioning coach in 2024 after 25 years with the Green Bay Packers.
- ➤ Lovat (pronounced "luh-VOTT") began with the Packers in 1999 as a strength and conditioning assistant, a title he held for a total of 16 seasons

with the team. He was the club's strength and conditioning coordinator from 2010 to 2018.





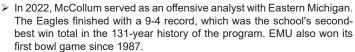


- During his time with the Packers, he was a part of 17 playoff teams, 12 division titles and one Super Bowl championship (Super Bowl XLV). In 2011, Lovat was named the NFL Strength Coach of the Year by the Professional Football Strength and Conditioning Coaches Society. The same organization honored him with the Super Bowl Achievement Award in 2010
- ➢ He was named the NFL Strength Coach of the Year for his work in 2011 by the Professional Football Strength and Conditioning Coaches Society, an award based on a vote of his peers in the field. In 2010, he was honored by the Professional Football Strength and Conditioning Coaches Society with the Super Bowl Achievement Award.
- > A native of Pocatello, Idaho, Lovat earned a Division I baseball scholarship to Butler University in Indianapolis.
- He is the son of longtime NFL offensive line coach Tom Lovat.

PAYTON McCOLLUM ASSISTANT WIDE RECEIVERS

Click For Complete Online Bio

- McCollum arrived in Tennessee in 2024 with nine previous seasons in coaching and two prior campaigns coaching in the NFL.
- He was hired by Tennessee after one season as a defensive assistant with the Indianapolis Colts. He helped coach a defensive unit in Indianapolis that ranked fifth in the NFL with 51 total sacks and posted the league's 11th-best third-down percentage (37.1).



- Prior to EMU, McCollum was the quarterbacks coach at the University of Washington for two seasons (2020-21). In 2020, the Huskies won the PAC-12 North
- His coaching stops also include time at North Carolina Central University (2019), North Carolina (2018), the Detroit Lions (2016-17) and Campbell University (2015).
- ➤ He was a three-year letterman at Catawba College.

CLINTON McMILLAN DEFENSIVE LINE ASSISTANT

Click For Complete Online Bio

McMillan initially joined the Titans in 2021 as a defensive assistant through the NFL's Bill Walsh Coaching Fellowship. He was a defensive line assistant from 2022 to 2023 before switching titles in 2024 to assistant defensive line/pass rush specialist.



- With McMillan working with the defensive line in 2023, the Titans finished seventh in the NFL in opponent rushing average (3.81 yards per attempt) and also ranked first in the NFL in defensive red-zone efficiency (37.7 percent). With 5.5 sacks in 12 games, defensive tackle Jeffery Simmons registered his third consecutive season with at least 5.5 sacks.
- Working with the defensive line in 2022, he helped the Titans finish first in the NFL in rushing defense (76.9 opponent rushing yards per game). Jeffery Simmons was named to the Pro Bowl after posting 7.5 sacks.
- In 2021, McMillan primarily worked with the Titans outside linebackers. Harold Landry III's 12 sacks led the team, set a career high and ranked 10th in the NFL. Landry was named to his first career Pro Bowl.
- McMillan was a senior analyst at Florida State from 2020 until joining the Titans in 2021.
- McMillan was defensive line coach at the University of Tennessee at Martin from 2017-19 and also held the titles of defensive run game coordinator and co-special teams coordinator in his time with the Skyhawks. He coached four all-conference performers during his tenure and in 2019 helped UTM lead the conference with 25 sacks.
- ➤ He began his coaching career at Sanford Seminole High School and Winter Park High School before stints at Weber State (2012-14), Marshall (2014-16) and Ohio Dominican (2017).
- McMillan played four years at defensive tackle for the University of

Florida, appearing in 48 games and helping the Gators win the 2006 national championship.

JUSTIN OUTTEN TIGHT ENDS

Click For Complete Online Bio

- Outten (pronounced "OW-ten") joined the Titans coaching staff in 2023 as run game coordinator/ running backs coach. In 2024, he moved to tight ends coach.
- He arrived in Tennessee with 17 years of coaching experience, including seven seasons in the NFL.
 His most recent stop prior to Tennessee was as the offensive coordinator with the Denver Broncos in 2022.
- ➤ In 2023, Outten's work with the Titans running backs helped Derrick Henry finish second in the NFL with 1,167 rushing yards. Henry started 17 games for the first time in his career and was selected to his fourth career Pro Bowl. Rookie Tyjae Spears' 838 scrimmage yards (453 rushing and 385 receiving) ranked seventh in franchise history among rookie running backs, and the total also placed fourth among rookie running backs in 2023.
- In 2022, the Broncos tied for fifth place in the NFL in completions of 25-plus yards. Outten called plays for the Broncos in the last two games of the season
- Outten coached tight ends with the Green Bay Packers from 2019 through 2021, during which time the unit collectively tallied 60-plus catches and 700-plus receiving yards in each of his three seasons. During his tenure in Green Bay, six different tight ends registered at least one touchdown reception, which tied for the second-most in the NFL during that span.
- ➤ In 2020, Outten coached tight end Robert Tonyan, who totaled 11 touchdown receptions to set the single-season franchise mark for the position and tie All-Pro Travis Kelce for the league lead among tight ends.
- Outten joined the Atlanta Falcons in 2016 as an offensive intern and then as an offensive assistant in 2017 and 2018, helping to coach the offensive line.
- ➤ In addition to his time in the NFL, Outten spent eight seasons (2008-15) coaching at Westfield High School in Houston after beginning his coaching career at his alma mater, Syracuse University (2007).
- The Doylestown, Pa., native was a three-year letterwinner at Syracuse, and over his final two seasons as a player (2005-06), he appeared in all 23 games (22 starts) at center and was named team captain as a senior.

HALEY ROBERTS SPORTS PERFORMANCE ASSISTANT

- ➤ Roberts originally joined the Titans as a sports performance intern in May 2023 and was promoted to sports performance assistant by the end of her first training camp.
- ➤ Prior to joining the Titans, Roberts spent two years (2021-22) as an assistant strength and
 - conditioning coach at Sam Houston State University. The Bearkats won the Western Athletic Conference in 2021. In addition to working with the football team, she served the women's basketball, softball, tennis and soccer teams, and she also served as an adjunct instructor on campus.
- In 2020, Roberts was a strength and conditioning graduate assistant at the University of North Alabama, and the year prior she worked as a strength and conditioning intern for the football team at her alma mater, University of Nevada-Las Vegas.
- > At the 2024 NFL Combine, Roberts served on a panel of speakers at the eighth annual NFL Women's Forum presented by AWS.
- A native of Las Vegas, Nev., Roberts received her bachelor's degree in kinesiology and exercise science from the University of Nevada-Las Vegas. She earned her Master of Science in kinesiology from Sam Houston State in December 2023.





TRACY ROCKER DEFENSIVE LINE

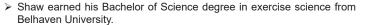
Click For Complete Online Bio

- Rocker returned to the Titans in 2024 with 32 previous years of coaching experience, including six in the NFL and three with the Titans. He coached the Titans defensive line from 2011 to 2013.
- Prior to rejoining the Titans, Rocker spent three seasons as the defensive line coach for the Philadelphia Eagles (2021-23). In that period, the Eagles tied for third in the NFL with 142 total sacks and earned three consecutive postseason berths.
- ➤ In 2023, Rocker was part of an Eagles playoff team that ranked 10th in the league in rushing defense (103.4 opponent yards per game), while defensive end Josh Sweat registered his third consecutive season with at least 6.5 sacks. Meanwhile, defensive tackle Fletcher Cox started 15 games and notched five sacks in his 12th NFL season.
- In 2022, Rocker was a member of an Eagles coaching staff that guided the team to an NFC title and an appearance in Super Bowl LVII. The Eagles fielded the league's second-ranked total defense (301.5 yards per game) and registered the third-most sacks (70, tied) in NFL history.
- Prior to joining the Eagles' coaching staff, he served on the staffs at South Carolina (2020), the University of Tennessee (2017-19) and Georgia (2014-16).
- In 2012, during his first stint with the Titans, the defense produced the 10th-most sacks (39) in the league, while defensive end Derrick Morgan enjoyed a breakout year. The prior campaign, Rocker led a young group that included Karl Klug, who ranked first among rookie defensive tackles with seven sacks, as well as rookie Jurrell Casey.
- Returning to his alma mater, Rocker coached the defensive line at Auburn for two years (2009-10) following stints at Mississippi (2008) Arkansas (2003-07), Cincinnati (2002), Troy State (1997-01) and West Alabama.
- ➤ The Atlanta, Ga., native and former Auburn defensive tackle was inducted into the College Football Hall of Fame in 2004. A two-time All-American, he was honored with the Lombardi Award (nation's top college football player) and Outland Trophy (nation's top interior lineman) in 1988, becoming the first player in SEC history to earn both accolades.
- He was selected by Washington in the third round (66th overall) of the 1989 NFL Draft and played two seasons before sustaining a knee injury. He concluded his professional career with the Orlando Thunder of the World Football League in 1991.

JOHN SHAW SPORTS PERFORMANCE - SPEED TRAINING

Click For Complete Online Bio

- Shaw was hired in 2024 to fill the newly created coaching role of assistant sports performance speed training.
- Prior to joining the Titans, Shaw spent five years in college coaching. Before a brief stint as the director of append development at the University of
- director of speed development at the University of Washington (January 2024 to March 2024), he was the director of speed development for two seasons on the strength and conditioning staff at the University of Arizona (2022-23).
- He was an assistant strength and conditioning coach for a pair of seasons at the University of Missouri (2020-21) and one campaign at the University of Kansas (2019). At Mizzou, he also served as director of sport science and mental conditioning.
- The Mobile, Ala., native began his collegiate playing career as a defensive back at the University of Alabama at Birmingham (2001-04) before transferring to Belhaven University in Jackson, Miss., to finish his career (2005-06). He then took his first steps into coaching at Belhaven as a graduate assistant/cornerbacks coach and assistant strength and conditioning coach. For the next eight years, he coached athletes at the high school level in Alabama and Mississippi, including the final six years as a strength and conditioning coach and defensive backs coach for St. Paul's Episcopal (Mobile, Ala.) High School, where he was part of three AHSAA State Championships.



LUKE STOCKER ASSISTANT TIGHT ENDS

Click For Complete Online Bio

- Stocker joined the coaching staff in 2023 following 11 years in the NFL as a player.
- ➢ He initially joined the Titans staff as an intern during the 2023 offseason and then earned a fulltime role as offensive assistant. In 2024, he was promoted to assistant tight ends coach.



- With Stocker working with the Titans tight ends in 2023, second-year tight end Chig Okonkwo finished second on the team in receptions (54) and receiving yards (528), which were career highs. Stocker also helped the development of fifth-round rookie Josh Whyle.
- As a player, Stocker was signed by the Titans as a free agent during the 2017 campaign and stayed with the club through 2018, head coach Mike Vrabel's first season in Tennessee. He also returned for training camp in 2021. In 19 games with the Titans (13 starts), he totaled 16 receptions for 177 yards and two touchdowns, while serving in a key role as a blocker in the running game.
- ➤ A fourth-round pick by the Tampa Bay Buccaneers in the 2011 NFL Draft, Stocker spent six-plus seasons with the Buccaneers until joining the Titans. He later appeared in games for the Atlanta Falcons (2019-20) and Minnesota Vikings (2021). In 142 career games, he registered 91 starts and 85 receptions for 705 yards and five touchdowns. He also participated in two playoff games with the Titans in 2017.
- The Berea, Ky., native attended the University of Tennessee (2007-10), where he tied a then-school record with 52 career games played, totaling 85 receptions for 956 yards and eight touchdowns.

GRANT THORNE ASSISTANT STRENGTH AND CONDITIONING

- Grant Thorne was hired by the Titans as assistant strength and conditioning coach in 2024 after spending 11 years with the Green Bay Packers.
- ➤ From 2015 through 2023, Thorne was a strength and conditioning assistant with the Packers after spending 2013 and 2014 as a strength and conditioning consultant with the team.



- Prior to working in Green Bay, Thorne served as a sports performance coach at Purdue University (2011-14). He also served as an instructor for clinical students while working toward his master's degree in health and kinesiology sport performance, focusing on sports-science technology and methodology.
- In 2011, Thorne gained his initial collegiate coaching experience at Stanford University, where he served as an assistant performance coach for the Cardinal football and rugby teams.
- Thorne served as a performance and monitoring assistant for the New York Jets in 2010.
- A college running back, wide receiver and kick returner, Thorne played two seasons at Long Beach City College (2004-05) before finishing at Nicholls State University (2006-07).
- He played wide receiver in the Arena Football League before joining the Rugby Union's Sedgley Park Tigers as a winger. In 2009, he participated in the USA Eagles National Rugby Team selection camp at the Olympic training center in Chula Vista, Calif.
- He also served as an assistant performance coach for Everton Football Club of the English Premier League before returning to the United States in 2009 to serve as a performance coach at Velocity Sports Performance in Manhattan Beach, Calif.
- He is a native of Tucson, Ariz.

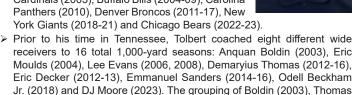


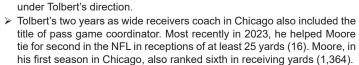


TYKE TOLBERT **WIDE RECEIVERS**

Click For Complete Online Bio

- > Tolbert joined the Titans in 2024 with 30 prior years of coaching experience, including 21 seasons in the NFL.
- > He has coached wide receivers with the Arizona Cardinals (2003), Buffalo Bills (2004-09), Carolina

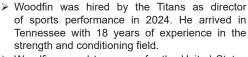


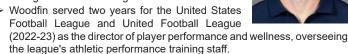


(2012-16) and Sanders (2014, 2016) combined for eight Pro Bowls

- > Tolbert's first professional coaching experience was with the NFL's Bill Walsh Minority Internship Program. He first interned with the Lions during training camp in 1997 before interning again in 2001 with the Cardinals.
- Before establishing himself in the NFL, Tolbert began his coaching career as a graduate assistant at Louisiana State (1994) before moving on to Northeast Louisiana (1994, 1995-97), Ohio University (1995), Auburn (1998), Louisiana-Lafayette (1999-01) and Florida (2002).
- The Conroe, Texas, native was a wide receiver and three-year letterman at Louisiana State University (1986-90).

ZAC WOODFIN DIRECTOR OF SPORTS PERFORMANCE Click For Complete Online Bio





- > Prior to his time with the USFL/UFL, Woodfin was the director of athletic performance at the University of Missouri (2020-21), the University of Kansas (2017-19) and the University of Southern Mississippi (2015-16).
- ➤ Near the end of his time at Southern Miss, Woodfin was named interim director of athletics while the university conducted a search for its permanent director.
- ➤ In 2014, Woodfin served as the head strength and conditioning coach at his alma mater, the University of Alabama at Birmingham, where he won FootballScoop's Strength and Conditioning Coach of the Year award.
- From 2011 to 2013, he received his first NFL coaching experience as an assistant strength and conditioning coach with the Green Bay Packers.
- A native of Prattville, Ala., Woodfin played linebacker at UAB and became the football program's all-time leading tackler (372 career tackles). He entered the NFL in 2005 as a rookie free agent with the Packers and also spent time with the New Orleans Saints (2005), Baltimore Ravens (2005-06) and Houston Texans (2007). He also played in NFL Europe for the Frankfurt Galaxy (2007). Woodfin started at linebacker for the Galaxy and helped lead the team to the 2007 World Bowl.
- ▶ In 2006, he got his start in the strength and conditioning field as an intern at UAB and then worked as a volunteer at the University of Alabama (2007) before becoming a performance specialist for three years at Athletes' Performance (2007-10), based in Los Angeles.
- > Woodfin graduated from UAB in 2007 with a bachelor's degree in exercise science and a concentration in fitness leadership. He is certified by the NSCA and USAW.



KEY NUMBERS

Seasons by Calvin Ridley since 2018 with at least 60 receptions, 800 receiving yards and seven touchdown catches. Among all NFL wide receivers, only Stefon Diggs (five), Mike Evans (five), Tyreek Hill (five), Davante Adams (five), Tyler Lockett (four) and Amari Cooper (four) have as many.

5

NFL players since 2000 with at least 75 tackles, two sacks and seven passes defensed in the postseason: Ray Lewis, James Farrior, Brian Dawkins, Rodney Harrison and new Titans cornerback L'Jarius Sneed.

11.4

Yards per reception in Chiq Okonkwo's initial two NFL seasons, which led all qualifying tight ends in his draft class and also tied Travis Kelce and Dallas Goedert for the sixth-best average in the NFL among all NFL tight ends with a minimum of 60 receptions.

12.13

Average yards per completion by Will Levis in 2023. He ranked fourth in the NFL among qualifiers behind only Brock Purdy (13.90), C.J. Stroud (12.88) and Matthew Stafford (12.16).

Career sacks by outside linebacker Harold Landry III, who passed Kyle Vanden Bosch (38.5) in 2023 for 11th place on the franchise's all-time career sack list.

League-leading gross punting average in 2023 by Ryan Stonehouse, who in two NFL seasons recorded the NFL's top two single-season gross punting averages in NFL history.

Starts by center Lloyd Cushenberry III during the first four years of his career in Denver before joining the Titans as an unrestricted free agent in 2024.

65

Seasons by the Titans franchise, including 2024. It is the 26th campaign as the Titans after 39 seasons as the Oilers.

Percentage on field goals in 2023 by Titans kicker Nick Folk, who made 29 of his 30 attempts. The percentage led the NFL, established Folk's career high, and set a new franchise record.

117

Total wins by the Titans at Nissan Stadium (117-90), including regular season and postseason contests, since the venue opened in 1999. The Titans now have won more games at Nissan Stadium than any other venue, including the Astrodome (116-105-2).

Scrimmage yards by Tyjae Spears as a rookie in 2023 (453 rushing, 385 receiving). He ranked fourth among all rookie running backs.

928

NFL-leading number of receptions by **DeAndre Hopkins** since 2013. Since then he also leads the league in receiving yards (12,355) and receptions for first downs (642), and he is tied for third in receiving touchdowns (78).





NISSAN STADIUM

In 2015, the Titans and Nissan North America announced the formation of an exclusive naming-rights partnership that rebranded

NISSAN

STADIUM

Nashville's downtown stadium as Nissan Stadium.

Eight years later, on Nov. 17, 2023, the Titans and Nissan North America announced a new agreement: a 20-year, exclusive naming-rights partnership that brands the new Titans home venue as 'Nissan Stadium.'

Slated for completion in 2027, the new Nissan Stadium will host Titans home games, Tennessee State University football games, concerts, large-scale events and other community events.

"This partnership is a natural extension of our already longstanding friendship with Nissan," said Burke Nihill, Titans President and CEO. "Our mission at the Titans is to Win, Serve, and Entertain. We pride ourselves on collaborating with organizations who love this city and state as much as we do, and for the past 40 years, Nissan has invested more than \$10.5 billion statewide, serving as a great example of an outstanding corporate steward and community advocate. We look forward to the continued positive impact of this relationship for the Titans organization and the City of Nashville."

"Since 2015 our fans and organization have called our home 'Nissan Stadium,' and we are proud to continue that tradition in the new stadium as we deepen and expand our relationship with them," said Titans Chief Revenue Officer Adam Nuse. "The new stadium will host the world's largest events, as well as serve as a community hub for our local neighbors. We're excited to have a partner like Nissan embark on this journey with us as we look towards the future."

The partnership will feature dedicated areas in the new stadium for brand experiences and displays, innovative technology integration, and involvement in Titans broadcast platforms. Nissan also will support a to-be-determined program in the Titans' ONE Community philanthropic platform, which reaches Nashville's most underrepresented and marginalized communities with a focus on three areas – Opportunity, Neighborhoods and Education.

"Nissan Stadium is a centerpiece of the Nashville skyline and has become a household name in Middle Tennessee. It is important for Nissan to keep our name on the new stadium," said Jérémie Papin, chairperson, Nissan Americas. "As more people come to Nashville both to visit and to live in this wonderful city, Nissan Stadium is true showcase for our brand and for the career opportunities we've offered here for more than four decades. This partnership sends a strong message about the bright future for Nissan, the Titans, Nashville and the State of Tennessee."

Nissan's ever-growing footprint in Tennessee includes vehicle and powertrain manufacturing facilities in Smyrna and Decherd respectively, along with its North American headquarters in Franklin. Nissan is home to more than 11,000 employees across all three locations.

"Nissan has been a strong partner to middle Tennessee for four decades, and I'm thrilled that the Titans have united with a partner that invests in our community and its people," said Nashville Mayor Freddie O'Connell. "The familiarity and trust they've established with the Titans in the last eight years will undoubtedly be a great asset as we plan for the stadium's opening in 2027."





The new Nissan stadium will be built on the east side of the current stadium campus, along Nashville's East Bank. Features of the building include: a circular translucent roof; exterior porches with panoramic views of Nashville; improved sightlines for all spectators through a range of diverse seating experiences; and a 12,000 square foot community space available for use year-round. A waitlist for those interested in purchasing PSLs or suites is now open at NewNissanStadium.com.

Titans/Oilers all-time regular-season record by home venue:

Stadium	Seasons	W-L-T	Pct.
Jeppesen Stadium	1960-1964	25-11-0	.694
Rice Stadium	1965-1967	11-10-0	.524
Astrodome	1968-1996	113-103-2	.523
Liberty Bowl	1997	6-2-0	.750
Dudley Field (Vanderbilt Stadium)	1998	3-5-0	.375
Nissan Stadium	1999-2024	115-86-0	.572

NISSAN STADIUM RECORD WHEN ...

The Titans at Nissan Stadium (1999-present):

	Games	Record	Pct.	
Regular Season	201	115-86	.572	
Postseason	6	2-4	.333	
Combined	207	117-90	.565	

Record When	Reg. Season	Playoffs	
September	23-17		
October	28-21		
November	26-19		
December	34-28		
January	4-1	2-4	
Thursday	5-4		
Friday	0-1		
Saturday	2-2	2-2	
Sunday	100-76	0-2	
Monday	7-3		
Tuesday	1-0		
Against own division	45-36	0-1	
Against AFC	83-66	2-4	
Against NFC	32-20		
Overtime games	8-8	1-0	
In primetime	14-12		
Temperature 80+	8-6		
Temperature <40	10-11	1-2	
Titans score 20 points	95-35	2-0	
Titans score 30 points	39-6	1-0	
Titans allow <20 points	73-15	1-2	
Titans allow <10 points	17-0		
Titans net 300 yards	85-51	1-3	
Opponents net <300 yar	ds 54-13	1-2	
Titans commit 0 turnover	rs 39-13		
Titans force 2 turnovers	72-26		







No.	Name	Ht	Wt	Exp	College
8	Levis, Will	6-4	229	2	Kentucky
11	Rudolph, Mason	6-5	235	7	Oklahoma State
7	Willis, Malik	6-1	219	3	Liberty

#8 • QB WILL LEVIS

6-4, 229, 2nd Year/2nd with Titans, Kentucky Click for complete bio

Quarterback Will Levis was selected by the Titans in the second round (33rd overall) of the 2023 NFL Draft. He was the fourth quarterback chosen in the draft after the Titans traded up in the second round to select him.



In his debut season, Levis recorded starts in all nine games in which he appeared, becoming the

third rookie quarterback in franchise history to start at least nine games. Only Vince Young (13 starts in 2006) and Marcus Mariota (12 starts in 2015) preceded him in the accomplishment. Levis' rookie passing totals included 255 attempts, 149 completions, 1,808 yards, eight touchdowns and four interceptions. His 84.2 passer rating was the second best in franchise history by a rookie quarterback (91.5 by Mariota in 2015), and the number also ranked first in NFL history among second-round quarterbacks in their rookie season (minimum 200 attempts). Levis had an additional 57 yards and a touchdown rushing.

Prior to entering the NFL, Levis spent two seasons at the University of Kentucky after transferring from Penn State. In four combined college seasons, he appeared in 39 games with 26 starts. He completed 479 of his 738 passes (64.9 percent) for 5,876 yards with 46 touchdowns and 25 interceptions. He also rushed for 742 yards and 17 touchdowns.

At Kentucky, Levis went 17-7 as a starter, tying Terry Wilson for the second-most guarterback wins since 1993. The two-time team captain completed 418 of 636 passes for 5,233 yards with 43 passing touchdowns

WILL LEVIS' STARTING RECORD WHEN ...

Record When Levis	2024	2023	Career
Starts at quarterback	0-0	3-6	3-6
Starts vs. division opponents	0-0	0-4	0-4
Passes for 300 or more yards	0-0	1-0	1-0
Completes 1 or more TD passes	0-0	2-2	2-2
Completes 2 or more TD passes	0-0	1-1	1-1
Completes 3 or more TD passes	0-0	1-0	1-0
Starts and passes for no INTs	0-0	2-3	2-3
Completes 70.0% of his passes	0-0	0-1	0-1
Has a passer rating of 80.0+	0-0	3-2	3-2
Has a passer rating of 90.0+	0-0	1-1	1-1
Has a passer rating of 100.0+	0-0	1-1	1-1
Sacked 0 times	0-0	0-0	0-0
Rushes for 1 or more TDs	0-0	0-1	0-1
Rushes for 2 or more TDs	0-0	0-0	0-0
Rushes and Passes for 1 TD	0-0	0-0	0-0

and 11 rushing scores for the Wildcats. His six 300-yard passing games were the fourth-most in school history.

As a senior in 2022, he started 11 games at quarterback and connected on 185 of 283 passes for 2,406 yards with 19 passing scores, while ranking fourth in the SEC in pass efficiency (151.9). He finished fifth in the SEC with 19 passing scores.

As a junior in 2021, he transferred from Penn State to Kentucky and started in all 13 games, helping to lead UK to 10 wins for the fourth time in school history. He totaled 3,203 yards total offense, becoming the seventh player in school history to reach 3,000 yards of total offense in a season. He was 233-of-353 passing for 2,826 yards and 24 touchdowns, and he also registered 107 rushes for 376 yards and a team-high tying nine rushing touchdowns.

He is a native of Madison, Conn.

Will Levis' 2024 Preseason Statistics:

l		_				Pa	ssing											R	ushing		
ı	Year	G	S	Att	Cmp	Pct	Yds	Yd/Att	TD	TD%	Int	Int%	Lg	Sack	Lost	Rate	Att	Yds	Avg	Lg	TD
l	2024	0	0	0	0	-	0	-	0	-	0	-	-	0	0	-	0	0	-	-	0

Will Levis' Career Regular Season Statistics:

			,			assing										I	R	ushing		
Year	G	S	Att	Cmp	Pct	Yds	Yd/Att	TD	TD%	Int	Int%	Lg	Sack	Lost	Rate	Att	Yds	Avg	Lg	TD
2023	9	9	255	149	58.4	1,808	7.1	8	3.1	4	1.6	61t	28	185	84.2	25	57	2.3	11	1
2024	0	0	0	0	-	0	-	0	-	0	-	-	0	0	-	0	0	-	-	0
Totals	9	9	255	149	58.4	1,808	7.1	8	3.1	4	1.6	61t	28	185	84.2	25	57	2.3	11	1

Levis' Regular Season Single-Game Highs:

Attempts - 39 (Twice, last at Tampa Bay, 11/12/23)

Completions - 23 at Miami (12/11/23) Passing Yards - 327 at Miami (12/11/23)

Touchdown Passes - 4 vs. Atlanta (10/29/23) Long Completion - 61t vs. Atlanta (10/29/23)

Completion Percentage - 65.5 vs. Atlanta (10/29/23)

Passer Rating (min. 20 att.) - 130.5 vs. Atlanta (10/29/23)

Rushing Attempts - 7 vs. Atlanta (10/29/23) Rushing Yards - 25 vs. Houston (12/17/23)

Long Rush - 11 (Twice, last vs. Houston 12/17/23)

Rushing Touchdowns - 1 vs. Houston (12/17/23)





SECOND-ROUND OUARTERBACKS

From the first common draft in 1967 to 2023, there were 63 quarterbacks selected in the second round of the NFL Draft. Among those with at least 200 passing attempts in their rookie season, Titans quarterback **Will Levis** delivered the highest passer rating. Levis was 149-of-255 passing for 1,808 yards with eight touchdowns and four interceptions, amounting to an 84.2 passer rating. The previous leader was **Charlie Batch**, who had an 83.5 passer rating as a rookie with the Detroit Lions in 1998.

Levis' 58.4 completion percentage also ranked as the best of any second-rounder in his rookie campaign. Former Cincinnati Bengals quarterback **Andy Dalton** previously held the top spot with a 58.1 completion percentage as a rookie in 2011.

Best passer rating by second-round rookies, 1967–2023 (minimum 200 attempts):

Dick

				PICK			Cilib				
Play	er	Team	Year	(Rnd 2)	Att	Cmp	Pct	Yards	TD	INT	Rtg
1.	Will Levis	Ten	2023	33	255	149	58.4	1,808	8	4	84.2
2.	Charlie Batch	Det	1998	60	303	173	57.1	2,178	11	6	83.5
3.	Andy Dalton	Cin	2011	35	516	300	58.1	3,398	20	13	80.4
4.	Derek Carr	Oak	2014	36	599	348	58.1	3,270	21	12	76.6
5.	Jake Plummer	Ari	1997	42	296	157	53.0	2,203	15	15	73.1
6.	Tony Banks	StL	1996	42	368	192	52.2	2,544	15	15	71.0
7.	Geno Smith	NYJ	2013	39	443	247	55.8	3,046	12	21	66.5
8.	Dennis Shaw	Buf	1970	30	321	178	55.5	2,507	10	20	65.3
9.	DeShone Kizer	Cle	2017	52	476	255	53.6	2,894	11	22	60.5
10.	Neil Lomax	StL	1981	33	236	119	50.4	1,575	4	10	59.9

YARDS PER COMPLETION

Will Levis averaged 12.13 yards per completed pass in 2023, accounting for 1,808 yards on 149 completions. His average per completion ranked fourth in the NFL for the 2023 season behind only San Francisco's **Brock Purdy** (13.90), Houston's **C.J. Stroud** (12.88) and the Los Angeles Rams' **Matthew Stafford** (12.16).

Most average yards per completion in 2023:

						Yards/
Play	/er	Team	Att	Cmp	Yards	Cmp
1.	Brock Purdy	San Francisco	444	308	4,280	13.90
2.	C.J. Stroud *	Houston	499	319	4,108	12.88
3.	Matthew Stafford	LA Rams	521	326	3,965	12.16
4.	Will Levis *	Tennessee	255	149	1,808	12.13
5.	Lamar Jackson	Baltimore	457	307	3,678	11.98
6.	Tua Tagovailoa	Miami	560	388	4,624	11.92
7.	Desmond Ridder	Atlanta	388	249	2,836	11.39
8.	Jake Browning	Cincinnati	243	171	1,936	11.32
9.	Justin Fields	Chicago	370	227	2,562	11.29
10.	Jared Goff	Detroit	605	407	4,575	11.24

^{*} Rookie

ROOKIE QBs, FRANCHISE HISTORY

In 2023, **Will Levis** became the third rookie quarterback in franchise history to start at least nine games, joining **Marcus Mariota** (12 in 2015) and **Vince Young** (13 in 2006).

Levis finished his rookie campaign with an 84.2 passer rating, which ranked second in franchise history by a rookie signal caller. Only Mariota (91.5) fared better in his debut season.

Rookie starting quarterbacks, franchise history (by passer rating):

		Season								
Nam	ie	(Round)	G/S	W-L	Att	Cmp	Yards	TD	INT	Rtg
1.	Marcus Mariota	2015 (1)	12/12	3-9	370	230	2,818	19	10	91.5
2.	Will Levis	2023 (2)	9/9	3-6	255	149	1,808	8	4	84.2
3.	Zach Mettenberger	2014 (6)	7/6	0-6	179	107	1,412	8	7	83.4
4.	Steve McNair	1995 (1)	4/2	2-0	80	41	569	3	1	81.7
5.	Jacky Lee	1960 (-)	14/3	2-1	77	41	842	5	6	81.2
6.	Vince Young	2006 (1)	15/13	8-5	357	184	2,199	12	13	66.7
7.	Brent Pease	1987 (113	7/3	2-1	113	56	728	3	5	60.6
8.	Dan Pastorini	1971 (1)	14/8	4-4	270	127	1,702	7	21	43.8
9.	Malik Willis	2022 (3)	8/3	1-2	61	31	276	0	3	42.8
10.	Rusty Smith	2010 (6)	2/1	0-1	40	20	200	0	4	25.0
11.	Bob Davis	1967 (2)	2/2	1-0-1	19	9	71	0	2	17.5
12.	Lynn Dickey	1971 (3)	7/2	0-1-1	57	19	315	0	9	13.3

^{*} with Minnesota

EXPLOSIVE PASSING, 2023 WEEKS 8-18

After **Will Levis** stepped into the starting lineup on Oct. 29, 2023 against the Atlanta Falcons, he totaled 32 completions of at least 20 yards in the nine games he played. Among all NFL quarterbacks, his 32 such completions from Week 8 to Week 18 ranked seventh in the NFL and second among all rookies behind only Houston's **C.J. Stroud** (41).

Most completions of 20-plus yards in 2023, Weeks 8-18:

Play	/er	Team	20+ Yard Completions
1.	Brock Purdy	San Francisco 49ers	s 49
2.	Dak Prescott	Dallas Cowboys	44
3.	Jordan Love	Green Bay Packers	41
	Baker Mayfield	Tampa Bay Buccane	eers 41
	C.J. Stroud *	Houston Texans	41
6.	Jared Goff	Detroit Lions	37
7.	Will Levis *	Tennessee Titans	32
8.	Josh Allen	Buffalo Bills	31
	Matthew Stafford	Los Angeles Rams	31
	Tua Tagovailoa	Miami Dolphins	31
	Trevor Lawrence	Jacksonville Jaguars	s 31

^{*} Rookie









TITANS RUNNING BACKS

No.	Name	Ht	Wt	Exp	College
36	Chestnut, Julius	5-11	228	3	Sacred Heart
25	Haskins, Hassan	6-2	228	3	Michigan
20	Pollard, Tony	6-0	209	6	Memphis
31	Small, Jabari	5-9	198	R	Tennessee
2	Spears, Tyjae	5-11	195	2	Tulane

#20 • RB TONY POLLARD

6-0, 209, 6th Year/1st with Titans, Memphis Click for complete bio

Running back **Tony Pollard** is in his sixth NFL season and his first campaign with the Titans. The Memphis native was signed as an unrestricted free agent on March 14, 2024.

Prior to joining the Titans, Pollard spent five seasons (2019-23) with the Dallas Cowboys, who selected him in the fourth round (128th overall) of the

2019 NFL Draft. During his time in Dallas, he appeared in 79 games with 23 starts, totaling 3,621 rushing yards and 23 touchdowns on 762 carries. With an additional 176 receptions for 1,319 yards and five receiving touchdowns, he reached 1,000 scrimmage yards in each of his final three years in Dallas while also returning 63 kickoffs for 1,500 yards, including one return for a score.

In 2023, his first season as the lead running back in Dallas, Pollard started all 17 games for the first time in his career and led the team with 1,005 rushing yards on a career-high 252 carries (4.0 avg.) with six touchdowns.

In 2022, he set career marks with 193 carries for 1,007 yards and nine scores, averaging 5.2 yards-per-carry to rank third in the NFL and earn his first Pro Bowl nod.

At the University of Memphis, he played in 40 games at running back and wide receiver, amassing 2,233 yards and 18 touchdowns on offense. He also averaged 30.1 yards per kickoff return and tied an NCAA record with seven kickoff returns for touchdowns.

Pollard's 2024 Preseason Statistics:

Year	GP	GS	Att	Yds	Avg	Lg	TD	Rec	Yds	Avg	Lg	TD
2024												

Pollard's Career Regular Season Statistics (Dallas 2019-23):

Year	GP	GS	Att	Yds	Avg	Lg	TD	Rec	Yds	Avg	Lg	TD
2019	15	0	86	455	5.3	44t	2	15	107	7.1	21t	1
2020	16	2	101	435	4.3	42t	4	28	193	6.9	30	1
2021	15	0	130	719	5.5	58t	2	39	337	8.6	32	0
2022	16	4	193	1,007	5.2	57t	9	39	371	9.5	68t	3
2023	17	17	252	1,005	4.0	31	6	55	311	5.7	60	0
2024	0	0	0	0	-	-	0	0	0	-	-	0
Totals	79	23	762	3.621	4.8	58t	23	176	1.319	7.5	68t	5

Pollard's Career Postseason Statistics (Dallas 2019-23):

Year	GP	GS	Att	Yds	Avg	Lg	TD	Rec	Yds	Avg	Lg	TD
2021	1	0	4	14	3.5	8	0	2	12	6.0	10	0
2022	2	0	21	99	4.7	18	0	5	23	4.6	8	0
2023	1	1	15	56	3.7	11	1	7	29	4.1	9	0
Totals	4	1	40	169	4.2	18	1	14	64	4.6	10	0

Pollard's Regular Season Single-Game Highs:

Rushes - 25 vs. N.Y. Jets (9/17/23)

Rushing Yards - 131 (Twice, last vs. Chicago 10/30/22)

Long Rush - 58t at New Orleans (12/2/21)

Touchdowns - 3 vs. Chicago (10/30/22)

Receptions - 7 (Twice, last vs. Philadelphia 12/10/23)

Receiving Yards - 109 at Minnesota (11/20/22)

Long Reception - 68t at Minnesota (11/20/22)

Receiving Touchdowns - 2 at Minnesota (11/20/22)

Pollard's Postseason Single-Game Highs:

Rushes - 15 (Twice, last vs. Green Bay 1/14/24)

Rushing Yards - 77 at Tampa Bay (1/16/24)

Long Rush - 18 at Tampa Bay (1/16/23)

Touchdowns - 1 vs. Green Bay (1/14/24)

Receptions - 7 vs. Green Bay (1/14/24)

Receiving Yards - 29 vs. Green Bay (1/14/24)

Long Reception - 10 vs. San Francisco (1/16/22)

RB SCRIMMAGE YARDS, 2021-2023

From 2021 through 2023, **Tony Pollard** ranked in the NFL's top 10 in scrimmage yards among running backs. He generated 3,750 scrimmage yards to rank ninth in his position group, despite not being the Cowboys' lead running back until 2023.

Most scrimmage yards among running backs, 2021-23:

		Rushing	Receiving	Scrimmage	
Play	yer	Yards	Yards	Yards	
1.	Christian McCaffrey	3,040	1,648	4,688	
2.	Derrick Henry	3,642	766	4,408	
3.	Josh Jacobs	3,330	1,044	4,374	
4.	Austin Ekeler	2,454	1,805	4,259	
5.	Joe Mixon	3,053	1,131	4,184	
6.	Najee Harris	3,269	866	4,135	
7.	Jonathan Taylor	3,413	656	4,069	
8.	Alvin Kamara	2,489	1,395	3,884	
9.	Tony Pollard	2,731	1,019	3,750	
10.	Saquon Barkley	2,867	881	3,748	







#2 • RB TYJAE SPEARS

5-11, 195, 2nd Year/2nd with Titans, Tulane Click for complete bio

Running back Tyjae Spears was selected by the Titans in the third round (81st overall) of the 2023 NFL Draft.

As a rookie, Spears did not miss a game and registered one start. He carried the ball 100 times for 453 yards and two touchdowns, and he added 52 receptions for 385 yards and one score. His 838



scrimmage yards ranked seventh in franchise history among rookie running backs, and the total also placed fourth among rookie running backs in 2023 behind Atlanta's Bijan Robinson, Detroit's Jahmyr Gibbs and Miami's De'Von Achane. Spears became the franchise's first rookie running back with at least 50 receptions since Sid Blanks in 1964 (56).

Spears spent four years at Tulane (2019-22) prior to entering the NFL. He appeared in 33 games with 20 starts at running back for the Green Wave, totaling 2,910 yards and 31 touchdowns on 427 carries with an additional 48 receptions for 564 yards and three scores. He ended his career as the school's all-time leader in yards per carry (6.8), tied for second in 100-yard rushing games (15), tied for third in rushing touchdowns (31), fourth in rushing yards per game (85.6) and sixth in rushing yards (2,910) and total touchdowns (34). His 6.8 yards per carry from 2019 to 2022 ranked second in the FBS behind only Alabama-Birmingham running back **DeWayne McBride's** 7.3-yard average (minimum 400 attempts).

As a junior in 2022, he started all 14 games for the Green Wave, totaling 1,581 yards and 19 touchdowns on 229 rushing attempts and adding 22 receptions for 256 yards and two touchdowns. He tied for the national lead with 21 total touchdowns and tied for third in the country with 19 rushing touchdowns, a total that ranked second in Tulane single-season history. His 1,581 rushing yards led the conference and made up the Green Wave's all-time second-highest single-season total. His nine 100-yard rushing games included eight consecutive such efforts to finish the season. He was named the American Athletic Conference Offensive Player of the Year and also earned first-team All-AAC honors. His efforts helped Tulane earn a 12-2 record and win an American Athletic Conference title.

He is a native of Ponchatoula, La.

Spears' 2024 Preseason Statistics:

Year	GP	GS	Att	Yds	Avg	Lg	TD	Rec	Yds	Avg	Lg	TD
2024												

Spears' Career Regular Season Statistics:

Year	GP	GS	Att	Yds	Avg	Lg	TD	Rec	Yds	Avg	Lg	TD
2023	17	1	100	453	4.5	23	2	52	385	7.4	48	1
2024	0	0	0	0	-	-	0	0	0	-	-	0
Totals	17	1	100	453	4.5	23	2	52	385	7.4	48	1

Spears' Regular Season Single-Game Highs:

Rushing Attempts - 16 vs. Indianapolis (12/3/23)

Rushing Yards - 75 vs. Indianapolis (12/3/23)

Long Rush - 23 vs. Atlanta (10/29/23)

Rushing Touchdowns - 1 (Twice, last vs. Jacksonville, 1/7/24)

Receptions - 6 at Miami (12/11/23)

Receiving Yards - 89 at Miami (12/11/23)

Long Reception - 48 vs. Baltimore (10/15/23)

Receiving Touchdowns - 1 vs. Jacksonville (1/7/24)



SCRIMMAGE YARDS, 2023 ROOKIE RBs

Titans running back Tyjae Spears was the fifth of 19 running backs selected in the 2023 NFL Draft. As a rookie, Spears totaled 838 scrimmage yards, including 453 rushing yards and 385 receiving yards. His scrimmage yardage total ranked fourth in the league among rookie running backs behind Bijan Robinson (1,463), Jahmyr Gibbs (1,261) and De'Von Achane (997).

Most scrimmage yards by rookie running backs in 2023:

Play	er	Team	Round (Overall)	Rush Yards	Rec Yards	Scrim Yards
1.	Bijan Robinson	Atlanta	1 (8)	976	487	1,463
2.	Jahmyr Gibbs	Detroit	1 (12)	945	316	1,261
3.	De'Von Achane	Miami	3 (84)	800	197	997
4.	Tyjae Spears	Tennessee	3 (81)	453	385	838
5.	Zach Charbonnet	Seattle	2 (52)	462	209	671
6.	Jaleel McLaughlin	Denver	-	410	160	570
7.	Roschon Johnson	Chicago	4 (115)	352	209	561
8.	Keaton Mitchell	Baltimore	-	396	93	489
9.	Emari Demercado	Arizona	-	284	119	403
10.	Chase Brown	Cincinnati	5 (163)	179	156	335

FIRST DOWNS BY ROOKIES IN 2023

Tyjae Spears ranked seventh among all rookies and third among all rookie running backs in total first downs (rushing and receiving) in 2023. He moved the chains 17 times as a receiver and 24 times as a rusher to give him 41 total first downs. The only rookie running backs that fared better were Atlanta's Bijan Robinson (74) and Detroit's Jahmyr Gibbs (62).

Most total first downs earned by rookies in 2023:

				Round	Fir	st Downs	
Play	/er	Pos	Team	Overall	Rec	Rush	Total
1.	Bijan Robinson	RB	Atlanta	1 (8)	24	50	74
2.	Puka Nacua	WR	LA Rams	5 (177)	68	5	73
3.	Jahmyr Gibbs	RB	Detroit	1 (12)	20	42	62
4.	Sam LaPorta	TE	Detroit	2 (34)	48	0	48
5.	Rashee Rice	WR	Kansas City	2 (55)	44	0	44
6.	Zay Flowers	WR	Baltimore	1 (22)	41	1	42
7.	Tyjae Spears	RB	Tennessee	3 (81)	17	24	41
8.	De'Von Achane	RB	Miami	3 (84)	10	30	40
9.	Zach Charbonnet	RB	Seattle	2 (52)	7	32	39
10.	Jordan Addison	WR	Minnesota	1 (23)	38	0	38
	Jayden Reed	WR	Green Bay	2 (50)	32	6	38

3RD-DOWN CONVERSIONS AMONG ALL RBs

On third down in 2023, Tyjae Spears not only led all NFL rookie running backs in conversions, but he also led all other running backs in the category as well. His 20 third-down conversions, which included 11 receptions and nine rushing attempts, ranked first among players at his

Most third-down conversions by all running backs in 2023:

		Third-	Down Cor	versions	
yer	Team	Receiving	Rushing	Total	
Tyjae Spears	Tennessee	11	9	20	
Rachaad White	Tampa Bay	9	10	19	
Latavius Murray	Buffalo	6	12	18	
Bijan Robinson	Atlanta	11	7	18	
David Montgomery	Detroit	2	15	17	
Tony Pollard	Dallas	4	13	17	
Christian McCaffrey	San Francisc	o 5	12	17	
Kyren Williams	LA Rams	1	16	17	
Saquon Barkley	NY Giants	8	8	16	
Chuba Hubbard	Carolina	2	14	16	
	Tyjae Spears Rachaad White Latavius Murray Bijan Robinson David Montgomery Tony Pollard Christian McCaffrey Kyren Williams Saquon Barkley	Tyjae Spears Rachaad White Latavius Murray Bijan Robinson David Montgomery Tony Pollard Christian McCaffrey Kyren Williams Saquon Barkley Tennessee Tampa Bay Buffalo Dutfalo Tampa Bay Buffalo Detroit Dallas Cheristian McCaffrey San Francisc LA Rams NY Giants	yer Team Receiving Tyjae Spears Tennessee 11 Rachaad White Tampa Bay 9 Latavius Murray Buffalo 6 Bijan Robinson Atlanta 11 David Montgomery Detroit 2 Tony Pollard Dallas 4 Christian McCaffrey San Francisco 5 Kyren Williams LA Rams 1 Saquon Barkley NY Giants 8	yer Team Receiving Rushing Tyjae Spears Tennessee 11 9 Rachaad White Tampa Bay 9 10 Latavius Murray Buffalo 6 12 Bijan Robinson Atlanta 11 7 David Montgomery Detroit 2 15 Tony Pollard Dallas 4 13 Christian McCaffrey San Francisco 5 12 Kyren Williams LA Rams 1 16 Saquon Barkley NY Giants 8 8	Tyjae Spears Tennessee 11 9 20 Rachaad White Tampa Bay 9 10 19 Latavius Murray Buffalo 6 12 18 Bijan Robinson Atlanta 11 7 18 David Montgomery Detroit 2 15 17 Tony Pollard Dallas 4 13 17 Christian McCaffrey San Francisco 5 12 17 Kyren Williams LA Rams 1 16 17 Saquon Barkley NY Giants 8 8 16





TITANS VS. 49ERS



TITANS TIGHT ENDS

No.	Name	Ht	Wt	Exp	College
88	Martin-Robinson, David	6-3	247	R	Temple
89	Odukoya, Thomas	6-6	253	1	Eastern Michigan
85	Okonkwo, Chig	6-3	238	3	Maryland
86	Stilianos, Steven	6-5	251	R	lowa
84	Vannett, Nick	6-5	257	9	Ohio State
81	Whyle, Josh	6-7	248	2	Cincinnati

#85 • TE CHIG OKONKWO

6-3, 238, 3rd Year/3rd with Titans, Maryland Click for complete bio

Tight end **Chig Okonkwo** (pronounced "CHIGG oh-KAHN-kwoh") is in his third NFL season in 2024. He was selected by the Titans in the fourth round (143rd overall) of the 2022 NFL Draft.

In his first two campaigns, Okonkwo did not miss a game and totaled 19 starts. His two-year statistics included 86 receptions for 978 yards and

four touchdowns. His 11.4-yard receiving average tied for sixth among all NFL tight ends from 2022 to 2023.

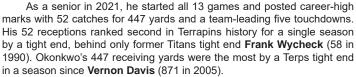
Okonkwo started 11 games in 2023 and finished the season with 54 receptions for 528 yards and one touchdown. He ranked second on the team in receptions and receiving yards.

During his rookie season, Okonkwo appeared in all 17 games with eight starts and totaled 32 receptions for 450 yards (14.1 avg.) and three touchdowns. His yardage total ranked second on the team. He also tied for fifth on the team with seven special teams tackles. He was named to the Pro Football Writers of America All-Rookie team.

Okonkwo's 450 receiving yards in 2022 established a new record for franchise rookie tight ends, surpassing **Ben Troupe's** 329 yards in 2004. Okonkwo tied **Chris Dressel** (32 receptions in 1983) for the third-best reception total among all Titans/Oilers rookie tight ends, trailing only **Bo Scaife** (37 in 2005) and Troupe (33 in 2004), and he became the second rookie tight end in franchise history with at least three touchdown catches, joining Dressel (four in 1983).

The Powder Springs, Ga., native appeared in 37 games with 20 starts over four seasons (2018-21) at Maryland and caught 77 passes for 717 yards and eight touchdowns. He added three carries for 72 yards and three touchdowns, including a career-long rush of 54 yards.





He sat out the 2020 season with myocarditis due to COVID-19. Prior to then, he saw action in 12 games (four starts) as a freshman and 12 games (three starts) as a sophomore.

Okonkwo's 2024 Preseason Statistics:

Year	Team	GP	GS	Rec	Yds	Avg	Lg	TD
2024	Ten	0	0	0	0	-	_	0

Okonkwo's Career Regular Season Statistics:

Year	Team	GP	GS	Rec	Yds	Avg	Lg	<u>TD</u>
2022	Ten	17	8	32	450	14.1	48	3
2023	Ten	17	11	54	528	9.8	39	1
2024	Ten	0	0	0	0	-	-	0
Totals		34	19	86	978	11.4	48	4

Okonkwo's Regular Season Single-Game Highs:

Receptions - 6 (Twice, last vs. Seattle, 12/24/23)

Receiving Yards - 68 at Philadelphia (12/4/22)

Long Reception - 48 at Kansas City (11/6/22)

Receiving Touchdowns - 1 (Four times, last vs. Seattle, 12/24/23)

TE RECEIVING AVERAGE SINCE 2022

Chig Okonkwo averaged 11.4 yards per reception in his initial two NFL seasons, collecting 978 yards on 86 catches. That not only led all qualifying tight ends in his draft class but also tied with **Travis Kelce** and **Dallas Goedert** for the sixth-best average in the NFL among all NFL tight ends with a minimum of 60 receptions.

Best receiving average among all NFL tight ends from 2022 to 2023:

Play	/er	Team	Receptions	Yards	Average
1.	George Kittle	San Francisco 49ers	125	1,785	14.3
2.	Kyle Pitts	Atlanta Falcons	81	1,023	12.6
3.	Mark Andrews	Baltimore Ravens	118	1,391	11.8
	Darren Waller	New York Giants	80	940	11.8
5.	Travis Kelce	Kansas City Chiefs	203	2,322	11.4
	Chig Okonkwo	Tennessee Titans	86	978	11.4
	Dallas Goedert	Philadelphia Eagles	114	1,294	11.4
8.	Hunter Henry	New England Patriot	s 83	928	11.2
9.	Juwan Johnson	New Orleans Saints	79	876	11.1
10.	Noah Fant	Seattle Seahawks	82	900	11.0

THE 2022 TIGHT END DRAFT CLASS

Chig Okonkwo was selected by the Titans in the fourth round of the 2022 NFL Draft with the 143rd overall pick. He was the 10th tight end selected in the draft. Among the 19 tight ends in his class, the former Maryland Terrapin ranked second from 2022 to 2023 with 978 career receiving yards, trailing only Arizona's **Trey McBride** (1,090). Okonkwo's 86 receptions ranked fourth in the group, and his 47 receptions for first downs were third.

Most receiving yards by a member of the 2022 tight end draft class:

			Round					Rec 1st
Play	/er	Team	(Overall)	Rec	Yards	Avg	TD	Downs
1.	Trey McBride	Arizona	2 (55)	110	1,090	9.9	4	54
2.	Chig Okonkwo	Tennessee	4 (143)	86	978	11.4	4	47
3.	Jake Ferguson	Dallas	4 (129)	90	935	10.4	7	48
4.	Cade Otton	Tampa Bay	4 (106)	89	846	9.5	6	41
5.	Isaiah Likely	Baltimore	4 (139)	66	784	11.9	8	33
6.	Daniel Bellinger	NY Giants	4 (112)	55	523	9.5	2	20
7.	Greg Dulcich	Denver	3 (80)	36	436	12.1	2	20
8.	Connor Heyward	Pittsburgh	6 (208)	35	318	9.1	1	14
9.	Jelani Woods	Indianapolis	3 (73)	25	312	12.5	3	16
10.	Jeremy Ruckert	NY Jets	3 (101)	17	159	9.4	0	6





ROOKIE TIGHT ENDS IN 2022

Chiq Okonkwo led all tight ends in his rookie class with 450 receiving yards. His 32 receptions ranked fourth within the group, while his three touchdown catches tied for the lead (Isaiah Likely and Jelani Woods).

Among rookies at all positions, Okonkwo's 450 receiving yards ranked eighth.

Most receiving yards by rookie tight ends in 2022:

Draft Round							
Play	ver	Team	(Overall)	Rec	Yards	Avg	TD
1.	Chig Okonkwo	Ten	4 (143)	32	450	14.1	3
2.	Greg Dulcich	Den	3 (80)	33	411	12.5	2
3.	Cade Otton	TB	4 (106)	42	391	9.3	2
4.	Isaiah Likely	Bal	4 (139)	36	373	10.4	3
5.	Jelani Woods	Ind	3 (73)	25	312	12.5	3
6.	Daniel Bellinger	NYG	4 (112)	30	268	8.9	2
7.	Trey McBride	Ari	2 (55)	29	265	9.1	1
8.	Jake Ferguson	Dal	4 (129)	19	174	9.2	2
9.	Connor Heyward	Pit	6 (208)	12	151	12.6	1
10.	Teagan Quitoriano	Hou	5 (170)	7	113	16.1	2
	James Mitchell	Det	5 (177)	11	113	10.3	1

FRANCHISE ROOKIE TIGHT ENDS

In 2022, Chig Okonkwo had one of the most productive seasons in franchise history by a rookie tight end. His 450 receiving yards established a new record for Titans/Oilers rookies at his position, while his 32 receptions tied for the third-best total among the organization's rookies at his position. The fourth-round pick from the University of Maryland also became the second Titans/Oilers rookie tight end with three or more touchdown receptions, joining Chris Dressel, who had four touchdown catches after entering the NFL in 1983.

Most receiving yards by a rookie tight end in franchise history:

Pla	yer	Rookie Year	Receiving Yards	
1.	Chig Okonkwo	2022	450	
2.	Ben Troupe	2004	329	
3.	Chris Dressel	1983	316	
4.	Bo Scaife	2005	273	
5.	Willie Frazier	1964	227	

Most receptions by a rookie tight end in franchise history:

Player		Rookie Year	Receptions	
1.	Bo Scaife	2005	37	
2.	Ben Troupe	2004	33	
3.	Chig Okonkwo	2022	32	
	Chris Dressel	1983	32	
5.	Erron Kinney	2000	19	

Most touchdown receptions by a rookie tight end in franchise history:

Player		Rookie Year	TD Receptions	
1.	Chris Dressel	1983	4	
2.	Chig Okonkwo	2022	3	
3.	Jonnu Smith	2017	2	
	Bo Scaife	2005	2	
	Willie Frazier	1964	2	



TITANS WIDE RECEIVERS

No.	Name	Ht	Wt	Exp	College
83	Boyd, Tyler	6-2	203	9	Pittsburgh
16	Burks, Treylon	6-2	225	3	Arkansas
14	Dowell, Colton	6-3	212	2	Tennessee-Martin
82	Harrison, Tre'Shaun	5-11	188	1	Oregon State
10	Hopkins, DeAndre	6-1	212	12	Clemson
19	Jackson, Jha'Quan	5-9	188	R	Tulane
5	Jackson, Kearis	5-11	196	2	Georgia
12	Kinsey, Mason	5-11	200	2	Berry College
80	Oliver, Bryce	6-1	214	R	Youngstown State
18	Philips, Kyle	5-11	189	3	UCLA
0	Ridley, Calvin	6-1	190	6	Alabama
87	Schnee, Sam	5-10	191	R	Northern Iowa
15	Westbrook-Ikhine, Nick	6-2	211	5	Indiana

#83 • WR TYLER BOYD

6-2, 203, 9th Year/1st with Titans, Pittsburgh Click for complete bio

Wide receiver Tyler Boyd is in his ninth NFL season and his first campaign with the Titans in 2024. He was signed as an unrestricted free agent on May 14, 2024.

Prior to joining the Titans, Boyd spent the first eight seasons of his career with the Cincinnati Bengals. He was originally selected by the Bengals in the second round (55th overall) of the 2016 NFL Draft.

During his time in Cincinnati, he played in 120 games with 77 starts, plus an additional seven postseason contests with six starts. His production at the Bengals included 513 career receptions for 6,000 yards and 31 touchdowns, and he departed Cincinnati ranked fourth in franchise history in receptions and seventh in receiving yards.

From 2016 through 2023, Boyd ranked first in the NFL in receptions (390), receiving yards (4,813) and first downs (233) among wide receivers from the slot formation, per Next Gen Stats.

During his final campaign in Cincinnati in 2023, Boyd ranked second on Cincinnati's offense with 67 receptions and 667 receiving yards, including two touchdown grabs. It was his sixth consecutive season with a minimum of 58 receptions and 667 receiving yards, and he was one of only nine NFL players to do so each year from 2018 through 2023. Boyd appeared in all but four contests during that six-year stretch.

In 2019, Boyd achieved career highs with 15 starts, 90 receptions and 1,046 receiving yards during his fourth NFL season.







TITANS VS. 49ERS

A native of Clairton, Pa., Boyd attended the University of Pittsburgh, where he played three seasons (2013-15) and was named first-team All-Atlantic Coast Conference in each of his final two seasons. He finished his collegiate career as Pittburgh's all-time leader in both receptions (254) and receiving yards (3,361) and finished second at Pitt in career all-purpose yards (5,243), trailing only Tony Dorsett (7,117).

Boyd's 2024 Preseason Statistics:

Year	Team	GP	GS	Rec	Yds	Avg	Lg	TD
2024	Ten	0	0	0	0	-	-	0

Boyd's Career Regular Season Statistics:

Year	Team	GP	GS	Rec	Yds	Avg	Lg	<u> 10</u>
2016	Cin	16	2	54	603	11.2	30	1
2017	Cin	10	1	22	225	10.2	49	2
2018	Cin	14	14	76	1,028	13.5	49	7
2019	Cin	16	15	90	1,046	11.6	47	5
2020	Cin	15	8	79	841	10.6	72	4
2021	Cin	16	10	67	828	12.4	68	5
2022	Cin	16	14	58	762	13.1	60	5
2023	Cin	17	13	67	667	10.0	64	2
2024	Ten	0	0	0	0	-	-	0
Totals		120	77	513	6,000	11.7	72	31

Boyd's Career Postseason Statistics:

Year	Team	GP	GS	Rec	Yds	Avg	Lg	TD
2021	Cin	4	3	15	110	7.3	16	1
2022	Cin	3	3	6	89	14.8	24	0
NEL To	tals	7	6	21	199	9.5	24	1

Boyd's Regular Season Single-Game Highs:

Receptions - 11 (Twice, last vs. Cleveland, 10/25/20)

Receiving Yards - 155 vs. Atlanta (10/23/22)

Long Reception - 72t at Miami (12/6/20)

Touchdowns - 2 (Twice, last at Miami, 12/22/19)

Rushes - 2 (Twice, last vs. Tennessee 11/1/20)

Rushing Yards - 40 at Cleveland (12/11/16)

Longest Rush - 39 at Cleveland (12/11/16)

Boyd's Postseason Single-Game Highs:

Receptions - 5 vs. L.A. Rams (2/13/22)

Receiving Yards - 48 vs. L.A. Rams (2/13/22)

Long Reception - 24 at Kansas City (1/29/23) Touchdowns - 1 vs. Las Vegas (1/15/22)

SLOT RECEIVING, 2016-2023

From the time he entered the NFL in 2016 through the end of the 2023 campaign, no NFL wide receiver had more receptions (390), receiving yards (4,813) and first downs (233) from the slot position than **Tyler Boyd**.

Most receptions from the slot by wide receivers, 2016-2023*:

Play	/er	Receptions
1.	Tyler Boyd	390
2.	Cole Beasley	339
3.	Keenan Allen	324
4.	Cooper Kupp	311
5.	Jarvis Landry	298
6.	Tyreek Hill	292
7.	Larry Fitzgerald	266
8.	Jamison Crowder	262
9.	Adam Thielen	260
10.	Chris Godwin	258

Most receiving yards from the slot by wide receivers, 2016–2023*:

Play	/er	Receiving Yards
1.	Tyler Boyd	4,813
2.	Cooper Kupp	4,159
3.	Tyreek Hill	3,894
4.	Keenan Allen	3,704
5.	Cole Beasley	3,658
6.	Jarvis Landry	3,608
7.	Tyler Lockett	3,212
8.	Chris Godwin	3,139
9.	Jamison Crowder	3,120
10.	Adam Thielen	2,971

Most receiving first downs from the slot by wide receivers, 2016–2023*:

Play	yer	Receiving 1st Downs
1.	Tyler Boyd	233
2.	Keenan Allen	208
3.	Cole Beasley	194
4.	Tyreek Hill	179
5.	Jarvis Landry	174
	Cooper Kupp	174
7.	Chris Godwin	157
8.	Adam Thielen	155
9.	Larry Fitzgerald	154
10.	Randall Cobb	150

^{*} Next Gen Stats

#16 • WR TREYLON BURKS

6-2, 225, 3rd Year/3rd with Titans, Arkansas Click for complete bio

Wide receiver Treylon Burks is in his third NFL season in 2024. He was selected by the Titans in the first round (18th overall) of the 2022 NFL Draft.

Through his first two seasons. Burks totaled 49 receptions for 665 yards and one touchdown in 22 games (15 starts). That included 16 catches for 221 yards in 2023.



As a rookie, Burks appeared in 11 games with six starts, totaling 33 receptions for 444 yards and one touchdown. His reception total tied for third place on the team, while his yardage total tied for third on the squad. Among NFL rookies in 2022, Burks' 444 receiving yards ranked ninth.

In three seasons (2019-21) at the University of Arkansas, Burks appeared in 32 career games with 30 starts. He totaled 146 receptions for 2,399 yards and 18 touchdowns to go along with 32 rushing attempts for 222 yards and one score. He returned 13 punts for 134 yards (10.3-yard average) and returned 11 kickoff returns for 226 yards (20.5 avg.).

At the conclusion of his collegiate career, he ranked sixth in Razorbacks history in career receptions and receiving yards, and his touchdown reception total tied for fifth all-time. He set an Arkansas record with 10 career 100-yard receiving games, including a school-record six 100yard receiving performances in his final year.

Burks earned All-SEC honors in each of his three seasons: in 2019, second-team All-SEC as a returner and All-Freshman as a receiver; secondteam All-SEC in 2020; and first-team All-SEC in 2021.

The Warren, Ark., native was drafted with the highest pick of any Arkansas player since **Darren McFadden** was taken fourth overall in 2008, and Burks was the first Arkansas wide receiver to be selected in the first round since Matt Jones was taken 21st overall by Jacksonville in 2006.

As a junior in 2021, Burks was named first-team All-SEC after totaling 66 receptions (seventh in the SEC) for 1,104 yards (fourth) and 11 touchdowns (fourth). His 92.0 receiving yards per game ranked third in the SEC behind only Jameson Williams (104.8) and Wan'Dale Robinson (102.6).

As a sophomore in 2020, he was named second-team All-SEC after contributing 51 receptions for 820 yards and seven touchdowns. His 91.1 receiving yards per game ranked third in the SEC behind only Elijah Moore (149.1) and **DeVonta Smith** (142.8).







Burks' 2024 Preseason Statistics:

Year	Team	GP	GS	Rec	Yds	Avg	Lg	TD
2024	Ten	0	0	0	0	-	-	0

Burks' Career Regular Season Statistics:

Year	Team	GP	GS	Rec	Yds	Avg	Lg	TD
2022	Ten	11	6	33	444	13.5	51	1
2023	Ten	11	9	16	221	13.8	70	0
2024	Ten	0	0	0	0	-	-	0
Totals		22	15	49	665	13.6	70	1

Burks' Regular Season Single-Game Highs:

Receptions - 7 at Green Bay (11/17/22)

Receiving Yards - 111 at Green Bay (11/17/22)

Long Reception - 70 vs. Los Angeles Chargers (9/17/23)

Receiving Touchdowns - 1 at Philadelphia (12/4/22)

#10 • WR DeANDRE HOPKINS

6-1, 212, 12th Year/2nd with Titans, Clemson Click for complete bio

Wide receiver **DeAndre Hopkins** is in his 12th NFL season and his second campaign with the Titans in 2024. He was signed by the team prior to training camp in 2023.

Hopkins entered the league as the 27th overall pick in the 2013 NFL Draft out of Clemson and spent his first seven seasons with the Houston Texans before being traded to the Arizona Cardinals in 2020.

Over NFL 11 seasons, Hopkins established himself as one of the premier receivers in NFL history. Among all players during that 11-year period, he ranked first in receptions (928), first in first-down receptions (642), first in receiving yards (12,355), third in receiving touchdowns (78), and first in receptions of 25-plus yards (113). He has been named to five Pro Bowls (2015, 2017-20) and received AP All-Pro honors four times—first-team All-Pro from 2017 to 2019 and second-team All-Pro in 2020.

From 2013 through 2023, Hopkins surpassed 100 receptions four times, had seven seasons reaching 1,000 receiving yards, recorded three seasons with at least 10 touchdowns, and posted 100 or more receiving yards in a game 42 times. Hopkins was the only NFL player to have 100-plus receptions every season between from 2018 to 2020.

Hopkins became one of 17 players in NFL history to reach 900 receptions, 12,000 receiving yards and 75 touchdown catches during a career. Only five players—Hopkins, Marvin Harrison, Jerry Rice, Brandon Marshall and Larry Fitzgerald—reached all three milestones within their first 11 NFL seasons

first 11 NFL seasons.

He concluded the 2023 season tied with **Antonio Brown** for 21st place in NFL history with 928 career receptions. His 12,355 career receiving

yards ranked 23rd all-time, and his 78 touchdown receptions were 35th in history.

Through 2023, he had at least one reception in all 162 career games he played during the regular season. That represents the longest active streak in the NFL at the conclusion of 2023 and the third-longest streak in NFL history to begin a career behind only **Marvin Harrison** (190 consecutive games) and **Keyshawn Johnson** (167).

During the 2022 campaign with the Cardinals, Hopkins finished with a team-high 64 receptions for 717 yards (second on the team) and three touchdowns despite being limited to nine contests. His average of 7.1 receptions per game ranked fourth in the NFL among all players. His three games with 10-plus receptions matched the second most in franchise annals behind **Larry Fitzgerald's** four such performances in 2017.

At the conclusion of his tenure with the Texans (2013-19), Hopkins owned several franchise records, including franchise marks for career receiving average (13.6), receptions in a season (115 in 2018; tied Andre Johnson, 2008), receiving touchdowns in a season (13 in 2017) and receiving first downs in a season (83 in 2015). When he left Houston, he ranked second on the franchise's all-time career charts in receptions (632), receiving yards (8,602) and touchdown catches (54), trailing only **Andre Johnson** in each category.

The Central, S.C., native appeared in 39 games with 32 starts over three seasons (2010-12) at Clemson and totaled 206 receptions for 3,020 yards and 27 touchdowns. He left Clemson ranked first in school history in receiving yards, first in receiving touchdowns, first in 100-yard receiving games (12) and second in receptions. As a junior (2012), he led the team with 82 receptions for 1,405 yards and 18 touchdowns.

Hopkins' 2024 Preseason Statistics:

Year	Team	GP	GS	Rec	Yds	Avg	Lg	TD
2024	Ten	0	0	0	0	-	-	0

Hopkins' Career Regular Season Statistics:

Year	Team	GP	GS	Rec	Yds	Avg	Lg	TD
2013	Hou	16	16	52	802	15.4	66	2
2014	Hou	16	16	76	1,210	15.9	76t	6
2015	Hou	16	16	111	1,521	13.7	61t	11
2016	Hou	16	16	78	954	12.2	51	4
2017	Hou	15	15	96	1,378	14.4	72t	13
2018	Hou	16	16	115	1,572	13.7	49t	11
2019	Hou	15	15	104	1,165	11.2	43t	7
2020	Ari	16	16	115	1,407	12.2	60	6
2021	Ari	10	10	42	572	13.6	55	8
2022	Ari	9	9	64	717	11.2	33t	3
2023	Ten	17	16	75	1,057	14.1	61t	7
2024	Ten	0	0	0	0	-	-	0
Totals		162	161	928	12,355	13.3	76t	78

Hopkins' Career Postseason Statistics:

Year	Team	GP	GS	Rec	Yds	Avg	Lg	TD
2015	Hou	1	1	6	69	11.5	17	0
2016	Hou	2	2	11	132	12.0	38	1
2018	Hou	1	1	5	37	7.4	13	0
2019	Hou	2	2	15	208	13.9	41	0
Playoff	Totals	6	6	37	446	12.1	41	1

Hopkins' Regular Season Single-Game Highs:

Receptions - 14 at San Francisco (9/13/20)

Receiving Yards - 238 vs. Tennessee (11/30/14)

Long Reception - 76t vs. Washington (9/7/14)

Touchdowns - 3 (Twice, last vs. Atlanta, 10/29/23)

Hopkins' <u>Postseason</u> Single-Game Highs:

Receptions - 9 at Kansas City (1/12/20)

Receiving Yards - 118 at Kansas City (1/12/20)

Long Reception - 41 vs. Buffalo (1/4/20)

Touchdowns - 1 vs. Oakland (1/7/17)







NFL LEADERS SINCE 2013

Since entering the NFL as a first-round pick in 2013, Titans wide receiver **DeAndre Hopkins** ranks among the league leaders in several receiving categories.

Most receptions since 2013:

Play	/er	Current/Last Team	Receptions
1.	DeAndre Hopkins	Tennessee Titans	928
2.	Travis Kelce	Kansas City Chiefs	907
3.	Keenan Allen	Los Angeles Chargers	904
4.	Davante Adams	Las Vegas Raiders	872
5.	Stefon Diggs	Buffalo Bills	810
6.	Julio Jones	Philadelphia Eagles	781
7.	Antonio Brown	Tampa Bay Buccaneers	777
8.	Mike Evans	Tampa Bay Buccaneers	762
9.	Tyreek Hill	Miami Dolphins	717
10.	Jarvis Landry	New Orleans Saints	713

Most receiving yards since 2013:

Play	yer	Current/Last Team	Receiving Yards
1.	DeAndre Hopkins	Tennessee Titans	12,355
2.	Mike Evans	Tampa Bay Buccaneers	11,680
3.	Julio Jones	Philadelphia Eagles	11,546
4.	Travis Kelce	Kansas City Chiefs	11,328
5.	Davante Adams	Las Vegas Raiders	10,781
6.	Keenan Allen	Los Angeles Chargers	10,530
7.	Antonio Brown	Tampa Bay Buccaneers	10,229
8.	Tyreek Hill	Miami Dolphins	10,139
9.	Stefon Diggs	Buffalo Bills	9,995
10.	Amari Cooper	Cleveland Browns	9,486

Most receiving touchdowns since 2013:

Play	/er	Current/Last Team	Receiving TDs
1.	Davante Adams	Las Vegas Raiders	95
2.	Mike Evans	Tampa Bay Buccaneers	94
3.	DeAndre Hopkins	Tennessee Titans	78
4.	Antonio Brown	Tampa Bay Buccaneers	76
	Tyreek Hill	Miami Dolphins	76
6.	Travis Kelce	Kansas City Chiefs	74
7.	Stefon Diggs	Buffalo Bills	67
8.	Jimmy Graham	New Orleans Saints	64
9.	Amari Cooper	Cleveland Browns	60
10.	Odell Beckham Jr.	Baltimore Ravens	59
	Tyler Lockett	Seattle Seahawks	59
	Keenan Allen	Los Angeles Chargers	59
	Adam Thielen	Carolina Panthers	59

Most receiving first downs since 2013:

Play	/er	Current/Last Team	Rec 1st Downs
1.	DeAndre Hopkins	Tennessee Titans	642
2.	Travis Kelce	Kansas City Chiefs	600
3.	Mike Evans	Tampa Bay Buccaneers	586
4.	Keenan Allen	Los Angeles Chargers	556
5.	Julio Jones	Philadelphia Eagles	554
6.	Davante Adams	Las Vegas Raiders	532
7.	Antonio Brown	Tampa Bay Buccaneers	495
8.	Stefon Diggs	Buffalo Bills	479
9.	Tyreek Hill	Miami Dolphins	463
10.	Amari Cooper	Cleveland Browns	437

Most receptions of <u>25+ yards</u> since 2013:

Play	/er	Current/Last Team	25+ Yard Rec
1.	DeAndre Hopkins	Tennessee Titans	113
2.	Mike Evans	Tampa Bay Buccaneers	111
3.	Tyreek Hill	Miami Dolphins	110
4.	T.Y. Hilton	Dallas Cowboys	99
5.	Julio Jones	Philadelphia Eagles	98
6.	Antonio Brown	Tampa Bay Buccaneers	96
7.	Brandin Cooks	Dallas Cowboys	94
8.	Amari Cooper	Cleveland Browns	93
9.	Davante Adams	Las Vegas Raiders	92
10.	Travis Kelce	Kansas City Chiefs	87

Most 100-yard receiving games since 2013:

			100-Yard	
Play	/er	Current/Last Team	Rec Games	
1.	Julio Jones	Philadelphia Eagles	50	
2.	Antonio Brown	Tampa Bay Buccaneers	43	
3.	DeAndre Hopkins	Tennessee Titans	42	
	Davante Adams	Las Vegas Raiders	42	
5.	Keenan Allen	Los Angeles Chargers	38	
6.	Travis Kelce	Kansas City Chiefs	37	
7.	Stefon Diggs	Buffalo Bills	36	
	Mike Evans	Tampa Bay Buccaneers	36	
9.	Amari Cooper	Cleveland Browns	35	
10.	Tyreek Hill	Miami Dolphins	33	

PLAYERS WITH 900/12,000/75

Wide receiver **DeAndre Hopkins** is one of 17 players in NFL history to reach 900 receptions, 12,000 receiving yards and 75 touchdown catches during a career.

Players in NFL history with 900 receptions, 12,000 receiving yards and 75 touchdown catches:

Player	Games	Receptions	Yards	Rec TDs
Jerry Rice HOF	303	1,549	22,895	197
Larry Fitzgerald	263	1,432	17,492	121
Tony Gonzalez HOF	270	1,325	15,127	111
Marvin Harrison HOF	190	1,102	14,580	128
Cris Carter HOF	234	1,101	13,899	130
Tim Brown HOF	255	1,094	14,934	100
Terrell Owens HOF	219	1,078	15,934	153
Anquan Boldin	202	1,076	13,779	82
Reggie Wayne	211	1,070	14,345	82
Steve Smith Sr.	219	1,031	14,731	81
Isaac Bruce HOF	223	1,024	15,208	91
Hines Ward	217	1,000	12,083	85
Randy Moss HOF	218	982	15,292	156
Brandon Marshall	179	970	12,351	83
Andre Reed HOF	234	951	13,198	87
DeAndre Hopkins	161	928	12,355	78
Antonio Brown	146	928	12,291	83

HOF - Member of the Pro Football Hall of Fame





Among the players to accomplish the feat, Hopkins joined Marvin Harrison, Jerry Rice, Brandon Marshall and Larry Fitzgerald as the NFL's only players to reach each of the milestones—900 receptions, 12,000 receiving yards and 75 receiving touchdowns—within his first 11 seasons.

Players in NFL history with 900 receptions, 12,000 receiving yards and 75 receiving touchdowns in their first 11 seasons:

	First 11			
Player	Seasons	Receptions	Yards	Rec TDs
Marvin Harrison	1996-2006	1,022	13,697	122
Jerry Rice	1985-1995	942	15,123	146
Brandon Marshall	2006-2016	941	12,061	82
DeAndre Hopkins	2013-2023	928	12,355	78
Larry Fitzgerald	2004–2014	909	12,151	89

QUICKEST TO 900

On Dec. 3, 2023 against the Indianapolis Colts, DeAndre Hopkins recorded his 900th career reception in his 157th career game. He tied Brandon Marshall for the fifth-fewest games needed to reach the mark in NFL history.

Fewest games needed to reach 900 career receptions, NFL history:

Play	er	Games to Reach 900 Receptions	
1.	Antonio Brown	143	
2.	Marvin Harrison	149	
3.	Andre Johnson	150	
4.	Julio Jones	153	
5.	DeAndre Hopkins	s 157	
	Brandon Marshall	157	

CONSECUTIVE GAMES WITH RECEPTION

DeAndre Hopkins has at least one reception in every game he has played during his career. He owns the longest active streak in the NFL, and he owns the third-longest streak to begin a career in the Super Bowl era (since 1966).

Most consecutive games with at least one reception, active streak:

Consecutive games with a reception to begin a career, Super Bowl era (1966-present):

Play	/er	Position	Games	
1.	Marvin Harrison	WR	190	
2.	Keyshawn Johnson	WR	167	
3.	DeAndre Hopkins	WR	162 (active)	
4.	Marshall Faulk	RB	158	
5.	Stefon Diggs	WR	136 (active)	
	Jeremy Shockey	TE	136	
7.	Calvin Johnson	WR	135	
8.	Michael Crabtree	WR	120	
9.	Allen Robinson	WR	116	
10.	Randy Moss	WR	101	

HOPKINS' CAREER 100-YARD RECEIVING GAMES

Date	Орр	W/L	Rec.	Yds.	Avg.	Lg	<u>TD</u>
11/30/14	Tennessee	W	9	238	26.4	58t	2
10/29/17	at Seattle		8	224	28.0	72t	1
12/15/18	at NY Jets	W	10	170	17.0	45t	2
10/8/15	Indianapolis		11	169	15.4	34	0
9/30/18	at Indianapolis	W	10	169	16.9	30	1
12/20/20	Philadelphia	W	9	169	18.8	45	11
10/30/22	at Minnesota		12	159	13.3	33	1
10/4/15	at Atlanta	L	9	157	17.4	28	0
10/7/18	Dallas	W	9	151	16.8	49	0
9/13/20	at San Francisc	o W	14	151	10.8	33	0
12/10/17	San Francisco	L	11	149	13.5	29t	2
10/18/15	at Jacksonville	W	10	148	14.8	29	2
12/30/18	Jacksonville	W	12	147	12.3	43	0
10/8/23	at Indianapolis	L	8	140	17.5	36	0
9/27/20	Detroit	L	10	137	13.7	30	0
12/13/20	at NY Giants	W	9	136	15.1	41	0
10/11/20	at NY Jets	W	6	131	21.8	45	V1.5
10/29/23	Atlanta	W	4	128	32.0	61t	3
11/15/20	Buffalo	W	7	127	18.1	43t	1
11/27/17	at Baltimore	- L	7	125	17.9	39	0
12/11/23	at Miami	W	7	124	17.7	45	1
1/1/17	at Tennessee	L	7	123	17.6	51	. 0
12/8/19	Denver	L	7	- 120	17.1	43t	1
12/15/19	at Tennessee	W	6	< 119	19.8	35	0
11/22/15	NY Jets	W	5	118	23.6	61t	2
1/12/20 *	at Kansas City	L	9	118	13.1	38	0
9/15/13	Tennessee	W	7	117	16.7	28	-51
12/27/15	at Tennessee	W	7	117	16.7	44	
9/21/14	at NY Giants	L	6	116	19.3	49	0
11/2/14	Philadelphia	L	6	115	19.2	45	1
9/18/16	Kansas City	W.	7	113	16.1	35	1.5
11/12/17	at LA Rams	Ł	7	111	15.9	36	0
9/9/19	at New Orleans		8	111	13.9	38	2
9/16/18	at Tennessee	Ľ	6	110	18.3	31	1
10/27/19	Oakland	W	11	109	9.9	21	0
10/20/14	at Pittsburgh	- 1	6	108	18.0	32	0
10/1/17	Tennessee	W	10	107	10.7	21	1
10/20/19	at Indianapolis	1.1	9	106	11.8	21	1.
11/4/18	at Denver	W	10	105	10.5	16t	1
12/23/18	at Philadelphia	L	9	104	11.6	18	0
10/25/20	Seattle	W	10	103	10.3	35t	
10/20/22	New Orleans	W	10	103	10.3	18	0
9/27/15	Tampa Bay	W	8	101	12.6	29	r. 1
			(Sept (8)	189			

^{*} Playoffs







YOUNGEST TO 12,000

On Dec. 3, 2023, **DeAndre Hopkins** had 75 yards against the Indianapolis Colts to surpass 12,000 receiving yards for his career. At 31 years, 180 days old, he became the fourth-youngest player in NFL history to reach the milestone.

Youngest players in NFL history to reach 12,000 career receiving vards:

Pla	yer	Age Reaching 12,000 Yards
1.	Randy Moss	30 years, 306 days
2.	Julio Jones	30 years, 317 days
3.	Larry Fitzgerald	31 years, 77 days
4.	DeAndre Hopkins	31 years, 180 days

RECEPTIONS PER GAME IN 2022

DeAndre Hopkins totaled 64 receptions for 717 yards and three touchdowns in 2022 despite being limited to nine games. His average of 7.1 receptions per game ranked fourth in the NFL among all players.

Most receptions per game in 2022:

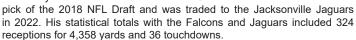
				Receptions
yer	Team	Games	Receptions	Per Game
Cooper Kupp	LA Rams	9	75	8.3
Justin Jefferson	Minnesota	17	128	7.5
Ja'Marr Chase	Cincinnati	12	87	7.3
DeAndre Hopkins	Arizona	9	64	7.1
Tyreek Hill	Miami	17	119	7.0
Chris Godwin	Tampa Bay	15	104	6.9
Stefon Diggs	Buffalo	16	108	6.8
Amon-Ra St. Brown	Detroit	16	106	6.6
Keenan Allen	LA Chargers	s 10	66	6.6
Travis Kelce (TE)	Kansas City	17	110	6.5
	Justin Jefferson Ja'Marr Chase DeAndre Hopkins Tyreek Hill Chris Godwin Stefon Diggs Amon-Ra St. Brown Keenan Allen	Cooper Kupp Justin Jefferson Ja'Marr Chase DeAndre Hopkins Tyreek Hill Chris Godwin Stefon Diggs Amon-Ra St. Brown Keenan Allen LA Rams Minnesota Cincinnati Arizona Miami Tampa Bay Buffalo Detroit LA Chargers	Cooper KuppLA Rams9Justin JeffersonMinnesota17Ja'Marr ChaseCincinnati12DeAndre HopkinsArizona9Tyreek HillMiami17Chris GodwinTampa Bay15Stefon DiggsBuffalo16Amon-Ra St. BrownDetroit16Keenan AllenLA Chargers10	yer Team Games Receptions Cooper Kupp LA Rams 9 75 Justin Jefferson Minnesota 17 128 Ja'Marr Chase Cincinnati 12 87 DeAndre Hopkins Arizona 9 64 Tyreek Hill Miami 17 119 Chris Godwin Tampa Bay 15 104 Stefon Diggs Buffalo 16 108 Amon-Ra St. Brown Detroit 16 106 Keenan Allen LA Chargers 10 66

#0 • WR CALVIN RIDLEY

6-1, 190, 6th Year/1st with Titans, Alabama Click for complete bio

Wide receiver **Calvin Ridley** is in his sixth NFL season and his first season with the Titans in 2024. He was signed by the Titans as an unrestricted free agent on March 15, 2024.

Prior to joining the Titans, Ridley appeared in 66 NFL games with 52 starts. He was originally drafted by the Atlanta Falcons with the 26th overall



In 2023, Ridley started a career-high 17 games for the Jaguars and led the team with 1,016 yards and eight receiving touchdowns on 76 catches.

From 2018 through 2020, no member of the 2018 draft class had more receptions or touchdown catches than Ridley, who totaled 217 grabs and 26 scores for the Falcons during that span. His 3,061 receiving yards ranked second in his draft class behind only DJ Moore's 3,156. Ridley's 90 receptions and 1,374 yards in 2020 were career highs.

As a rookie in 2018, Ridley played in all 16 games and accumulated 64 receptions. He led all rookie receivers in the NFL with 821 receiving yards and a team-high 10 receiving touchdowns, including an NFL-rookie record six receiving scores in the team's first four games. He was named to the All-Rookie team by the Professional Football Writers of America.

A native of Fort Lauderdale, Fla., Ridley attended the University of Alabama, where he played in 44 games over three seasons (2015-17. he finished his career second in Crimson Tide history with 224 receptions and 19 receiving touchdowns. He also ranked third with 2,781 receiving yards, while totaling eight career 100-yard receiving games to tie for third in the Alabama record books.

Ridley's 2024 Preseason Statistics:

Year	Team	GP	GS	Rec	Yds	Avg	Lg	TD
2024	Ten	0	0	0	0	-	-	0

Ridley's Career Regular Season Statistics:

Year	Team	GP	GS	Rec	Yds	Avg	Lg	TD
2018	Atl	16	5	64	821	12.8	75t	10
2019	Atl	13	10	63	866	13.7	36	7
2020	Atl	15	15	90	1,374	15.3	63	9
2021	Atl	5	5	31	281	9.1	22	2
2022	Atl/Jax	0	0	0	0	-	0	0
2023	Jax	17	17	76	1,016	13.4	59t	8
Totals		66	52	324	4,358	13.5	75t	36

Ridley's Regular Season Single-Game Highs:

Receptions - 10 vs. Tampa Bay (12/20/20) Receiving Yards - 163 vs. Tampa Bay (12/20/20) Long Reception - 75t (Twice, last at Carolina, 12/23/18)

Touchdowns - 3 at New Orleans (9/23/18)







RIDLEY'S CAREER 100-YARD RECEIVING GAMES

Date	Орр	W/L	Rec.	Yds.	Avg.	Lg	TD
12/20/20	Tampa Bay	L	10	163	16.3	33	1
9/23/18	New Orleans	L	7	146	20.9	75t	3
11/17/19	at Carolina	W	8	143	17.9	36	1.
10/11/20	Carolina	Li	8	136	17	26	0
9/13/20	Seattle		9	130	14.4	22	2
12/27/20	at Kansas City		5	130	26	54	0
12/13/20	at LA Chargers	1.1	8	124	15.5	39t	1
10/8/23	at Buffalo	W	7	122	17.4	32	0
9/27/20	Chicago		5	110	22	63	0
9/20/20	at Dallas	L	7	109	15.6	25	2
12/6/20	New Orleans	(L	5	108	21.6	31	0
1/7/24	at Tennessee	L	6	106	17.7	59t	1
9/15/19	Philadelphia	W	8	105	13.1	34t	1
11/19/23	Tennessee	W	7	103	14.7	34	2
9/10/23	at Indianapolis	W	8	101	12.6	29	1

#15 • WR NICK WESTBROOK-IKHINE

6-2, 211, 5th Year/5th with Titans, Indiana Click for complete bio

1,276 yards and 10 touchdowns.

Wide receiver Nick Westbrook-Ikhine is in his fifth NFL season in 2024. He was originally signed by the Titans as a rookie free agent on May 7, 2020.

During his first four seasons in the NFL, no player appeared in more games in a Titans uniform than Westbrook-Ikhine, who logged 61 games in that stretch with 30 starts. He totaled 94 receptions for



From the beginning of his second year in the NFL (2021) through 2023, Westbrook-Ikhine led the Titans in receptions (91), receiving yards (1,243), touchdown catches (10) and receptions for first downs (59).

The 2023 campaign was the third consecutive season for Westbrook-Ikhine with at least 25 receptions, 370 receiving yards and three touchdowns. He registered 28 catches for 370 yards and three scores in 14 games (nine starts) before finishing the season on injured reserve.

In 2022, Westbrook-Ikhine appeared in all 17 games with a careerhigh 13 starts. He posted 25 catches for 397 yards and three touchdowns.

In 2021, he played in 16 games with seven starts. He ranked second on the team and set career highs with 38 receptions, 476 receiving yards and four touchdown catches, and he added three tackles on special teams. Westbrook-Ikhine was named the team's 2021 recipient of the Ed Block Courage Award.

As a rookie in 2020, he appeared in 14 games with one start and totaled three receptions for 33 yards, two special teams tackles and one reception for a two-point conversion. In one playoff game, he registered two catches for 17 yards and a special teams tackle.

A native of Lake Mary, Fla., he appeared in 52 games with 36 starts at Indiana University, where he totaled 144 receptions for 2,226 yards with 16 touchdowns over four seasons. He ranked sixth in school history in catches, seventh in yardage and touchdowns, and tied for seventh in 100yard receiving games (six). He became the seventh Hoosier to reach 125 receptions and 2,000 yards. As a senior in 2019, he caught 42 passes for 572 yards and five touchdowns.

Westbrook-Ikhine's 2024 Preseason Statistics:

Year	Team	GP	GS	Rec	Yds	Avg	Lg	<u>TD</u>
2024	Ten	0	0	0	0	-	-	0

Westbrook-Ikhine's Career Regular Season Statistics:

Year	Team	GP	GS	Rec	Yds	Avg	Lg	<u>TD</u>
2020	Ten	14	1	3	33	11.0	19	0
2021	Ten	16	7	38	476	12.5	46	4
2022	Ten	17	13	25	397	15.9	63t	3
2023	Ten	14	9	28	370	13.2	33t	3
Totals		61	30	94	1276	13.6	63t	10

Westbrook-Ikhine's Career Postseason Statistics:

Year	Team	GP	GS	Rec	Yds	Avg	Lg	<u>TD</u>
2020	Ten	1	0	2	17	8.5	12	0
2021	Ten	1	0	0	0	-	0	0
Totals		2	0	2	17	8.5	12	0

Westbrook-Ikhine's Regular Season Single-Game Highs:

Receptions - 7 vs. Houston (11/21/21)

Receiving Yards - 119 vs. Denver (11/13/22)

Long Reception - 63t vs. Denver (11/13/22)

Receiving Touchdowns - 2 vs. Denver (11/13/22)

Westbrook-Ikhine's Postseason Single-Game Highs:

Receptions - 2 vs. Baltimore (1/10/21)

Receiving Yards - 17 vs. Baltimore (1/10/21)

Long Reception - 12 vs. Baltimore (1/10/21)

TITANS RECEIVING, 2021–2023

Titans wide receiver Nick Westbrook-Ikhine totaled 91 receptions for 1,243 yards and 10 touchdowns from the beginning of his second NFL season in 2021 through the 2023 campaign. All three statistics led the team during that three-year span.

Most receptions by a Titans player from 2021 to 2023:

Play	yer	Pos	Games	Rec	Yards	TD
1.	Nick Westbrook-Ikhine*	WR	47	91	1,243	10
2.	Chig Okonkwo	TE	34	86	978	4
3.	Derrick Henry	RB	41	79	766	0
4.	DeAndre Hopkins	WR	17	75	1,057	7
5.	A.J. Brown	WR	13	63	869	5
6.	Robert Woods	WR	17	53	527	2
7.	Tyjae Spears	RB	17	52	385	1
8.	Treylon Burks	WR	22	49	665	1
9.	Geoff Swaim	TE	33	43	268	4
10.	Austin Hooper	TE	17	41	444	2

^{*} Also led the team in receiving yards and touchdown catches.







TITANS OFFENSIVE LINEMEN

CENTERS

No.	Name	Ht	Wt	Exp	College
60	Brunskill, Daniel	6-5	300	6	San Diego State
79	Cushenberry III, Lloyd	6-4	315	5	Louisiana State
62	Levin, Corey	6-4	307	6	Chattanooga

GUARDS

Name	Ht	Wt	Exp	College
Charles, Saahdiq	6-4	322	5	Louisiana State
Rupcich, Andrew	6-6	318	1	Culver-Stockton
Simmons, Lachavious	6-5	315	3	Tennessee State
Skoronski, Peter	6-4	313	2	Northwestern
Spencer, Cole	6-3	307	R	Texas Tech
	Charles, Saahdiq Rupcich, Andrew Simmons, Lachavious Skoronski, Peter	Charles, Saahdiq 6-4 Rupcich, Andrew 6-6 Simmons, Lachavious 6-5 Skoronski, Peter 6-4	Charles, Saahdiq 6-4 322 Rupcich, Andrew 6-6 318 Simmons, Lachavious 6-5 315 Skoronski, Peter 6-4 313	Charles, Saahdiq 6-4 322 5 Rupcich, Andrew 6-6 318 1 Simmons, Lachavious 6-5 315 3 Skoronski, Peter 6-4 313 2

TACKLES

No.	Name	Ht	Wt	Exp	College
64	Christian Sr., Geron	6-5	315	7	Louisville
68	Dooley, Brian	6-5	318	R	Eastern Michigan
71	Duncan, Jaelyn	6-6	306	2	Maryland
55	Latham, JC	6-6	342	R	Alabama
61	Ojukwu, John	6-5	309	1	Boise State
78	Petit-Frere, Nicholas	6-5	316	3	Ohio State
75	Radunz, Dillon	6-6	301	4	North Dakota State
72	Watson IV, Leroy	6-5	310	2	Texas-San Antonio

#79 • C LLOYD CUSHENBERRY III

6-4, 315, 5th Year/1st with Titans, Louisiana State Click for complete bio

Lloyd Cushenberry III is in his fifth NFL season and his first campaign with the Titans in 2024. He was signed by the Titans as an unrestricted free agent on March 14, 2014.

Prior to arriving in Tennessee, Cushenberry played his first four NFL seasons with the Denver Broncos after the team selected him in the third round (83rd overall) of the 2020 NFL Draft.

He started at center in all 57 games in which he appeared during his time in Denver, beginning with starts in all 16 games as a rookie. In 2021, he started 16 games, followed by eight starts in 2022 and 17 starts in 2023.

A native of Carville, La., Cushenberry played four seasons at Louisiana State (2016-19), starting in 28 of his 39 total games played. He was a member of the Tigers' 15-0 national championship season in 2019.

Cushenberry's 2024 Preseason Games Played/Games Started:

Year	Team	GP	GS	Starts by Position
2024	Ten	0	0	

Cushenberry's Career Regular Season Games Played/Games Started:

Year	Team	GP	GS	Starts by Position	
2020	Den	16	16	C-16	
2021	Den	16	16	C-16	
2022	Den	8	8	C-8	
2023	Den	17	17	C-17	
2024	Ten	0	0		
NFL Totals		57	57	C-57	



6-6, 342, Rookie, Alabama Click for complete bio

JC Latham was drafted by the Titans with the seventh overall pick in the first round of the 2024 NFL Draft.

Latham spent three seasons at the University of Alabama, where he appeared in 41 total games, including 27 consecutive starts at right tackle to conclude his collegiate career. He was credited with allowing only four sacks during his time with the Tide.

As a junior in 2023, Latham was a second-team All-American and a first-team All-SEC selection at right tackle. He recorded 41 knockdown blocks and allowed only two sacks.

A native of Oak Creek, Wis., Latham attended IMG Academy for the final two years of high school. He began his high school career as a defensive lineman before finishing as one of the nation's top left tackle prospects.



Year	Team	GP	GS	Starts by Position
2024	Ten	0	0	

Latham's College Games Played/Games Started:

Year	Team	GP	ĞS	Starts by Position
2021	Alabama	14	0	
2022	Alabama	13	13	RT-13
2023	Alabama	14	14	RT-14
College Totals		41	27	RT-27







#77 • OL PETER SKORONSKI

6-4, 313, 2nd Year/2nd with Titans, Northwestern Click for complete bio

Peter Skoronski was selected by the Titans with the 11th overall pick in the first round of the 2023 NFL Draft.

As a rookie in 2023, Skoronski started 14 games at left guard and helped running back **Derrick Henry** finish second in the NFL with 1,167 rushing yards. He was one of nine NFL rookie offensive linemen



in 2023 to register 14 or more starts, and he joined **Nicholas Petit-Frere** (2022), **Jack Conklin** (2016), **Chance Warmack** (2013), **Michael Roos** (2005) and **Jacob Bell** (2004) as the only rookie offensive linemen to record at least 14 starts for the franchise during its "Titans era" (1999–present).

During a three-year career at Northwestern University, Skoronski started all 33 games at left tackle without missing a game. He earned second-team All-Big Ten honors as a freshman and first-team recognition in each of the next two seasons. He became the first offensive lineman in program history to earn two All-Big Ten first-team awards.

As a junior in 2022, he was named the Rimington-Pace Big Ten Offensive Lineman of the Year—the first ever by a Northwestern lineman—after starting all 12 games at left tackle. He was the first player in school history to become a unanimous first-team All-American and was named first-team All-Big Ten by coaches and media. He finished as a finalist for the 2022 Outland Trophy.

When the Titans drafted Skoronski, he became Northwestern's highest draft selection since guard **Chris Hinton** went to Denver with the fourth pick in 1983, and he was the 11th player in program history to be picked in the first round.

His grandfather, **Bob Skoronski Sr.**, was a left tackle for the Green Bay Packers, playing nine total seasons with the franchise. He was a permanent offensive captain for the Packers under **Vince Lombardi** and played on five NFL championship teams. In 1976, he was inducted into the Packers Hall of Fame. **Bob Skoronski Jr.**, Peter's father, was an All-Ivy League football player at Yale.

Peter Skoronski attended Maine South High School in Park Ridge, III.

Skoronski's 2024 Preseason Games Played/Games Started:

Year	Team	GP	GS	Starts by Position
2024	Ten	0	0	

Skoronski's Career Regular Season Games Played/Games Started:

Year	Team	GP	GS	Starts by Position	
2023	Ten	14	14	LG-14	
2024	Ten	0	0		
Totals		14	14	LG-14	





TITANS DEFENSIVE LINEMEN

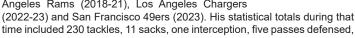
No.	Name	Ht	Wt	Exp	College
97	Bohanna, Quinton	6-4	360	4	Kentucky
91	Coburn, Keondre	6-2	332	2	Texas
90	Davidson, Marlon	6-3	303	4	Auburn
76	Iton, Isaiah	6-2	277	R	Rutgers
69	Joseph-Day, Sebastian	6-4	310	6	Rutgers
96	McLendon Jr., TK	6-4	275	2	Eastern Kentucky
98	Simmons, Jeffery	6-4	305	6	Mississippi State
93	Sweat, T'Vondre	6-4	366	R	Texas

#69 • DL SEBASTIAN JOSEPH-DAY

6-4, 310, 6th Year, Rutgers Click for complete bio

Defensive lineman **Sebastian Joseph-Day** is in his sixth NFL season and his first season with the Titans in 2024. He was signed by the Titans as an unrestricted free agent on March 20, 2024.

Prior to arriving in Tennessee, Joseph-Day totaled 71 games played and 68 starts for the Los Angeles Rams (2018-21), Los Angeles Chargers



two forced fumbles and one fumble recovery.

In 2023, Joseph-Day started the first 14 games of the season with the Chargers and collected 32 tackles, three sacks and 25 quarterback pressures. After being released by the Chargers, he was signed by the 49ers as a free agent on Dec. 27 and saw action as a reserve in the final two regular season contests, amassing five tackles. He then appeared as a reserve in all three of the 49ers' postseason contests and registered three tackles, including a tackle in Super Bowl LVIII.

Joseph-Day originally entered the NFL as a sixth-round pick (195th overall) of the Rams in 2018. After not seeing game action his entire rookie campaign, he totaled 38 starts and six sacks over the next three seasons with the Rams, culminating with an appearance in the Rams' Super Bowl LVI victory. He then joined the Chargers during the 2022 offseason and played in 30 regular season games with the club before heading to San Francisco.

The Stroudsburg, Pa., native played five seasons at Rutgers, where he amassed 90 total tackles, 3.5 sacks, two passes defensed, two forced fumbles and one fumble recovery.

Joseph-Day's 2024 Preseason Statistics:

Year	Team	GP	GS	Tackle	Sack	QBP	TFL	Int	PD	FF	FR
2024	Ten	0	0	0	0.0	0	0	0	0	0	0

Joseph-Day's Career Regular Season Statistics:

Year	Team	GP	GS	Tackle	Sack	QBP	TFL	Int	PD	FF	FR
2018	LAR	0	0	0	0.0	0	0	0	0	0	0
2019	LAR	16	15	44	2.0	10	5	0	1	0	0
2020	LAR	16	16	55	1.0	9	1	0	3	1	0
2021	LAR	7	7	38	3.0	14	3	0	0	0	0
2022	LAC	16	16	56	2.0	19	9	1	1	1	1
2023	LAC/SI	F 16	14	37	3.0	25	3	0	0	0	0
2024	Ten	0	0	0	0.0	0	0	0	0	0	0
Totals		71	68	230	11.0	77	21	1	5	2	1





Joseph-Day's Career Postseason Statistics:

Year	Team	GP	GS	<u>Tackle</u>	Sack	QBP	TFL	Int	PD	FF	<u>FR</u>
2018	LAR	0	0	0	0.0	0	0	0	0	0	0
2020	LAR	2	2	8	0.0	0	0	0	0	0	0
2021	LAR	1	0	0	0.0	0	0	0	0	0	0
2022	LAC	1	1	3	0.5	1	0	0	1	0	0
2023	SF	3	0	3	0.0	0	0	0	0	0	0
Totals		7	3	14	0.5	1	0	0	1	0	0

Joseph-Day's Regular Season Single-Game Highs:

Tackles - 9 at Indianapolis (9/19/21)

Sacks - 1 (11 times, last at Green Bay, 11/19/23)

Interceptions - 1 at Denver (1/8/23)

Forced Fumbles - 1 (Twice, last vs. Kansas City, 11/20/22)

Fumble Recoveries - 1 at Arizona (11/27/22)

Passes Defensed - 1 (Five times, last at Denver, 1/8/23)

Joseph-Day's Postseason Single-Game Highs:

Tackles - 6 at Green Bay (1/16/21) Sacks - 0.5 at Jacksonville (1/14/23)

Passes Defensed - 1 at Jacksonville (1/14/23)

#98 • DT JEFFERY SIMMONS

6-4, 305, 6th Year/6th with Titans, Mississippi State Click for complete bio

Defensive lineman **Jeffery Simmons** is in his sixth NFL season in 2024. He was selected by the Titans in the first round (19th overall) of the 2019 NFL Draft.

During his first five seasons, Simmons appeared in 68 games with 66 starts and earned two Pro Bowl berths. The three-time team captain (2021-

23) accumulated 240 tackles, 26.5 sacks, 20 passes defensed, three forced fumbles and four fumble recoveries. He was third on the defense in sacks during that span behind only **Harold Landry III** (37) and **Denico Autry** (28.5).

In 2023, although he was limited to 12 games and finished the season on injured reserve, he managed to register 5.5 sacks, marking his third consecutive season to reach that number or higher. He added 44 tackles, 38 quarterback pressures, 11 tackles for loss, one forced fumble, one fumble recovery and one pass defensed. For the first time in his career, he received the honor of the team's nomination for the Walter Payton NFL Man of the Year award.

In 2022, Simmons appeared in 15 games and anchored a unit that ranked first in the NFL in rushing defense (76.9 opponent rushing yards per game). En route to his second consecutive Pro Bowl appearance, he totaled 53 tackles, 7.5 sacks, 43 quarterback pressures, nine tackles for loss, one forced fumble and a career-high seven passes defensed, which tied for the fourth-best mark among all NFL defensive linemen. Simmons and Arizona's **J.J. Watt** were the NFL's only players in 2022 with at least seven sacks and seven passes defensed.

Before the start of the 2021 season, Simmons was named a team captain for the first time in his career, and he went on to become one of six players on the roster to start all 17 games. He was named to his first career Pro Bowl and added Associated Press second-team All-Pro honors after setting career highs in several categories, including sacks (8.5), tackles (54), quarterback pressures (58), tackles for loss (12) and passes defensed (six). He led the squad in pressures and placed third in sacks. Among all defensive tackles in the NFL, his 8.5 sacks ranked sixth. In the divisional playoffs, he set a franchise postseason record with three sacks.

In 2020, Simmons appeared and started in 15 games. With three defensive fumble recoveries, he tied **Chase Young** for the most in the NFL in 2020 and was the first Titans defender with three fumble recoveries in a season since 2005, when linebacker **Brad Kassell** accomplished the feat. Simmons ranked second on the team with 19 quarterback pressures and added 49 tackles, three sacks, three tackles for loss, five passes defensed and one forced fumble. In the franchise's "Titans era" (since 1999), he became the first player to post at least three fumble recoveries, three sacks and five passes defensed in the same season. He also had three tackles and a tackle for loss in one playoff contest.

Simmons began his rookie season on the non-football injury list due to a knee injury he suffered during training in February 2019. He missed the first six games of the season before joining the 53-man roster in Week 7.

His rookie totals included 40 tackles, two sacks, two tackles for loss, 14 quarterback pressures and one pass defensed in nine games (seven starts). He added four tackles, three quarterback pressures and a fumble recovery in three playoff contests.

During a three-year career as a defensive tackle at Mississippi State, Simmons appeared in 38 contests with 28 starts. He finished his career ranked sixth in school history with 32.5 tackles for loss. He also tied for sixth in MSU annals with five forced fumbles and tied for fourth with three blocked kicks. His totals also included 163 tackles, seven sacks, seven passes defensed and two defensive touchdowns.

He was a first-team All-SEC selection as a sophomore and junior and was one of two players in the nation to be named a Bednarik Award Semifinalist in both 2017 and 2018.

As a junior in 2018, Simmons was named second-team All-American after totaling 63 tackles, 17 tackles for loss and two sacks. His 17 tackles for loss led the team, ranked fourth in the SEC and were the third-most in single-season school history.

During his sophomore season (2017), he set a career high with five sacks and added 12 tackles for loss. With three total blocked kicks and punts, he became the first SEC player since 2004 to lead the nation in the category.

Simmons is a native of Macon, Miss.

Simmons' 2024 Preseason Statistics:

Year	Team	GP	GS	Tackle	Sack	QBP	TFL	Int	PD	FF	FR
2024	Ten	0	0	0	0.0	0	0	0	0	0	0

Simmons' Career Regular Season Statistics:

Year	Team	GP	GS	Tackle	Sack	QBP	TFL	Int	PD	FF	FR
2019	Ten	9	7	40	2.0	14	2	0	1	0	0
2020	Ten	15	15	49	3.0	20	3	0	5	1	3
2021	Ten	17	17	54	8.5	58	12	0	6	0	0
2022	Ten	15	15	53	7.5	43	9	0	7	1	0
2023	Ten	12	12	44	5.5	38	11	0	1	1	1
2024	Ten	0	0	0	0.0	0	0	0	0	0	0
Totals		68	66	240	26.5	173	37	0	20	3	4

Simmons' Career Postseason Statistics:

Year	Team	GP	GS	Tackle	Sack	QBP	TFL	Int	PD	FF	FR
2019	Ten	3	0	4	0.0	3	0	0	0	0	1
2020	Ten	1	1	3	0.0	0	1	0	0	0	0
2021	Ten	1	1	8	3.0	3	3	0	0	0	0
Totals		5	2	15	3.0	6	4	0	0	0	1







Int PD FF FR

TFL

Simmons' Regular Season Single-Game Highs:

Tackles - 7 vs. Cleveland (12/6/20)
Sacks - 3 at Los Angeles Rams (11/7/21)

Forced Fumbles - 1 (Twice, last vs. N.Y. Giants, 9/11/22) Fumble Recoveries - 1 (Four times, last vs. Carolina, 11/26/23)

Simmons' Postseason Single-Game Highs:

Tackles - 8 vs. Cincinnati (1/22/22) Sacks - 3 vs. Cincinnati (1/22/22)

Forced Fumbles - 1 (Twice, last vs. N.Y. Giants, 9/11/22)

Fumble Recoveries - 1 at Baltimore (1/11/20)

2019-23 TACKLES, SACKS & PASSES DEFENSED

From the time **Jeffery Simmons** entered the NFL as a first-round pick in 2019 through the end of the 2023 campaign, he was one of only four NFL players with at least 200 total tackles, 25 sacks and 20 passes defensed. The rest of the group included **T.J. Watt, Cameron Heyward** and **Kyle Van Noy**. Simmons and Heyward were the only interior defensive linemen in the league to accomplish the feat.

NFL players with a minimum of 200 tackles, 25 sacks and 20 passes defensed from 2019 to 2023:

		Total		Passes	
Player	Team	Tackles	Sacks	Defensed	
T.J. Watt	Pittsburgh	279	76.5	35	
Cameron Heyward	Pittsburgh	333	35.5	23	
Kyle Van Noy	NE/Mia/LAC/Bal	267	31.5	26	
Jeffery Simmons	Tennessee	233	26.5	20	

SACKS BY DEFENSIVE TACKLES SINCE 2020

Since the beginning of **Jeffery Simmons'** second NFL season in 2020, his totals include 24.5 sacks. In that time, he ranks seventh in the NFL in sacks among defensive tackles (or nose tackles).

Most sacks by defensive tackles (or nose tackles) from 2020 to 2023:

Def	ensive Tackle	Sacks	
1.	Chris Jones	42.5	
2.	Aaron Donald	39.0	
3.	DeForest Buckner	32.5	
4.	Quinnen Williams	30.5	
5.	Javon Hargrave	30.0	
6.	Cameron Heyward	26.5	
7.	Jeffery Simmons	24.5	
8.	Jonathan Allen	24.0	
9.	Daron Payne	23.0	
10.	Fletcher Cox	22.0	





#93 • DT T'VONDRE SWEAT

6-4, 366, Rookie, Texas Click for complete bio

Defensive tackle **T'Vondre Sweat** was selected by the Titans in the second round (38th overall) of the 2024 NFL Draft.

During his five-year career at the University of Texas, Sweat appeared in 62 games with 17 starts. He finished his collegiate career with 128 tackles, 17.5 tackles for loss, five sacks, 14 passes defensed,

one forced fumble, two fumble recoveries and one blocked extra point.

In 2023, Sweat's final collegiate campaign, he played in all 14 games with eight starts. His 45 tackles, 18 solo tackles, eight tackles for loss, two sacks, four pass breakups and one blocked kick all established career highs, and he added a two-yard touchdown reception on offense. His efforts earned him the 2023 Outland Trophy, which is presented to the nation's top interior lineman. He also garnered unanimous first-team All-American, Big 12 Defensive Player of the Year and unanimous first-team All-Big 12 honors. He was the fifth Texas defensive tackle to be a unanimous All-American.

As a senior in 2022, Sweat played in all 13 games with nine starts and established a then-career high with 30 tackles and added 2.5 tackles for loss, seven quarterback hurries and four pass breakups. He was named honorable mention All-Big 12 by the league's coaches.

0.0

He is a native of Huntsville, Texas.

Year Team GP GS Tackle Sack QBP

Sweat's 2024 Preseason Statistics:

62

17

Sweat	Sweat's College Career Statistics:												
Year	Team	GP	GS 1	Tackle	Sack	TFL	Int	PD	FF	FR			
2019	Texas	13	0	9	1.0	1.0	0	2	0	1			
2020	Texas	10	0	22	1.0	4.0	0	1	1	1			
2021	Texas	12	0	22	1.0	2.0	0	3	0	0			
2022	Texas	13	9	30	0.0	2.5	0	4	0	0			
2023	Texas	14	8	45	2.0	8.0	0	4	0	0			

5.0

17.5

128





Totals



TITANS INSIDE LINEBACKERS

No.	Name	Ht	Wt	Ехр	College
45	Campbell, Chance	6-2	232	3	Mississippi
47	Domann, JoJo	6-1	230	2	Nebraska
50	Gibbens, Jack	6-3	242	2	Minnesota
57	Gifford, Luke	6-3	243	6	Nebraska
51	Gray, Cedric	6-2	234	R	North Carolina
56	Murray Jr., Kenneth	6-2	241	5	Oklahoma
41	Reese IV, Otis	6-3	214	2	Mississippi
54	Wallow, Garret	6-2	230	4	Texas Christian
52	Williams, James	6-4	232	R	Miami (Fla.)

#50 • LB JACK GIBBENS

6-3, 242, 3rd Year/3rd with Titans, Minnesota Click for complete bio

Linebacker **Jack Gibbens** is in his third NFL season in 2024. He was originally signed by the Titans as a rookie free agent on May 13, 2022.

In 2023, he won a starting job at inside linebacker during training camp. He appeared in 14 games with 13 starts before finishing the campaign on injured reserve. His totals included 92



tackles, which ranked second on the team, in addition to one sack, seven quarterback pressures, three tackles for loss and three passes defensed. He also contributed three stops on special teams.

As a rookie in 2022, he rejoined the Titans on the practice squad after one game (Sept. 12) after being waived in the final roster cutdown. He then appeared in five games with two starts during the season and totaled 27 tackles, one interception and one special teams tackle.

Prior to reaching the NFL, he appeared in 13 games with 13 starts in one season at Minnesota (2021), totaling 92 tackles, 4.5 tackles for loss, three passes defensed and one forced fumble.

The Bulverde, Texas, native transferred to Minnesota after playing four seasons at Abilene Christian (2017-20) where he saw action in 39 games and recorded 257 tackles, 22 tackles for loss, seven sacks, five interceptions, 11 passes defensed, one forced fumble, three fumble recoveries and one blocked kick.

Gibbens' 2024 Preseason Statistics:

Year	Team	GP	GS	Tackle	Sack	QBP	TFL	Int	PD	FF	FR
2024	Ten	0	0	0	0.0	0	0	0	0	0	0

Gibbens' Career Regular Season Statistics:

Year	Team	GP	GS	Tackle	Sack	QBP	TFL	Int	PD	FF	FR
2022	Ten	5	2	27	0.0	0	0	1	1	0	0
2023	Ten	14	13	92	1.0	7	3	0	3	0	0
2024	Ten	0	0	0	0.0	0	0	0	0	0	0
Totals		19	15	119	1.0	7	3	1	4	0	0

Gibbens' Regular Season Single-Game Highs:

Tackles - 13 vs. Indianapolis (12/3/23)

Sacks - 1 vs. Atlanta (10/29/23)

Interceptions - 1 vs. Houston (12/24/22)

Passes Defensed - 1 (Four times, last vs. Indianapolis 12/3/23)

#56 • LB KENNETH MURRAY JR.

6-2, 241, 5th Year/1st with Titans, Oklahoma Click for complete bio

Linebacker **Kenneth Murray Jr.** is in his fifth NFL season and his first campaign with the Titans in 2024. He was signed as an unrestricted free agent on March 14, 2024.

Prior to joining the Titans, Murray spent four years (2020-23) with the Los Angeles Chargers. During his time in Los Angeles, he played in 59

games with 53 starts and recorded 321 tackles, five sacks, two interceptions, 10 passes defensed and a forced fumble.

In 2023, Murray started 15 games and tied a pair of career highs with 107 tackles and seven tackles for loss. He also set a career high with three sacks

Murray was selected by the Chargers in the first round (23rd overall) of the 2020 NFL Draft.

At the University of Oklahoma, Murray earned first-team All-Big 12 recognition and was a semifinalist in 2019 for the Bednarik and Butkus awards. He finished his Sooners career tied for 11th in school history in career tackles (335) and eighth among linebackers in sacks (9.5).

He is a native of Missouri City, Texas.

Murray's 2024 Preseason Statistics:

Year	Team	GP	GS	- Tackle	Sack	QBP	TFL	Int	PD	FF	FR
2024	Ten	0	0	0	0.0	0	0	0	0	0	0

Murray's Career Regular Season Statistics:

Year	Team	GP	GS	Tackle	Sack	QBP	TFL	Int	PD	FF	FR
2020	LAC	16	16	107	1.0	4	5	0	3	0	0
2021	LAC	11	6	31	0.0	7	2	0	0	0	0
2022	LAC	17	16	76	1.0	9	7	1	3	1	0
2023	LAC	15	15	107	3.0	13	7	1	4	0	0
2024	Ten	0	0	0	0.0	0	0	0	0	0	0
Totals		59	53	321	5.0	33	21	2	10	1	0

Murray's Career Postseason Statistics:

Year	Team	GP	GS	Tackle	Sack	QBP	TFL	Int	PD	FF	FR
2022	LAC	1	1	8	0.5	1	0	0	0	0	0
Totals		1	1	8	0.5	1	0	0	0	0	0

Murray's Regular Season Single-Game Highs:

Tackles - 14 vs. New England (12/6/20)

Sacks - 1 (Five times, last vs. Denver, 12/10/23)

Tackle For Loss - 2 (Four times, last at Kansas City, 10/22/23)

Interceptions - 1 (Twice, last at Minnesota,9/24/23)

Passes Defensed - 1 (10 times, last at Las Vegas, 12/14/23)

Forced Fumbles - 1 at Las Vegas (12/4/22)

Murray's Career Postseason Single-Game Highs:

Tackles - 8 at Jacksonville (1/14/23)

Sacks - 0.5 at Jacksonville (1/14/23)









TITANS OUTSIDE LINEBACKERS

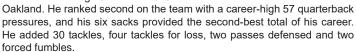
No.	Name	Ht	Wt	Ехр	College
53	Duke, Khalid	6-3	246	R	Kansas State
92	Harrell, Jaylen	6-4	247	R	Michigan
49	Key, Arden	6-5	240	7	Louisiana State
58	Landry III, Harold	6-2	252	7	Boston College
42	Murphy, Caleb	6-3	254	2	Ferris State
59	Ray, Shane	6-3	245	5	Missouri
48	Rush, Thomas	6-3	251	1	Minnesota
99	Weaver, Rashad	6-4	259	4	Pittsburgh

#49 • OLB ARDEN KEY

6-5, 240, 7th Year/2nd with Titans, Louisiana State Click for complete bio

Outside linebacker Arden Key is in his seventh NFL season and his second campaign with the Titans in 2024. He was signed by the Titans as an unrestricted free agent on March 20, 2023.

In 2023, Key appeared in 17 games for the third consecutive season and registered nine starts—the most since starting 10 times in 2018 as a rookie with



Key originally entered the NFL as a third-round pick (87th overall) of the Oakland Raiders in 2018 and spent his first three campaigns with the organization. He then spent the 2021 campaign with the San Francisco 49ers and the 2022 season with the Jacksonville Jaguars. His statistical totals during his first five NFL seasons included 98 tackles and 14 sacks in 71 games (13 starts).

In 2022, Key played 17 games with three starts for the Jaguars and totaled 27 tackles, 4.5 sacks, 38 quarterback pressures, five tackles for loss and a fumble recovery. His 38 pressures ranked second for the Jaguars, and over the last five weeks of the season, he posted 25 pressures, which ranked second in the league behind Nick Bosa over that time frame. He was a key figure in helping the Jaguars win the AFC South and advance to the divisional round of the playoffs.

In 2021, Key notched a career-best 6.5 sacks to go along with 22 tackles and 25 quarterback pressures in his lone season with the 49ers.

During a three-year career at Louisiana State University, Key totaled 21 sacks and 26.5 tackles for loss. As a sophomore, he earned all-conference honors, while setting the school record for sacks in a season (12.0).

He is a native of Atlanta, Ga.

Key's 2024 Preseason Statistics:

Year	Team	GP	GS	Tackle	Sack	QBP	TFL	Int	PD	FF	FR
2024	Ten	0	0	0	0.0	0	0	0	0	0	0

Key's Career Regular Season Statistics:

rear	ream	GP	GS	таскіе	Sack	QBP	IFL	Int	עץ	FF	FK
2018	Oak	16	10	30	1.0	13	4	0	0	0	0
2019	Oak	7	0	4	2.0	14	2	0	0	0	0
2020	LV	14	0	15	0.0	28	2	0	2	0	0
2021	SF	17	0	22	6.5	25	5	0	1	0	0
2022	Jax	17	3	27	4.5	38	5	0	2	0	1
2023	Ten	17	9	30	6.0	57	4	0	2	2	0
2024	Ten	0	0	0	0.0	0	0	0	0	0	0
NFL To	otals	88	22	128	20.0	175	22	0	7	2	1



Key's Career Postseason Statistics:

Year	Team	GP	GS	Tackle	Sack	QBP	TFL	Int	PD	FF	FR
2021	SF	3	0	2	0.0	3	0	0	0	0	0
2022	Jax	2	0	2	0.0	2	0	0	1	0	0
Playo	ff Totals	5	0	4	0.0	5	0	0	1	0	0

Key's Regular Season Single-Game Highs:

Tackles - 4 (Four times, last at New Orleans, 9/10/23) Sacks - 1.5 (Two times, last at New Orleans, 9/10/23)

Quarterback Pressures - 11 at New Orleans (9/10/23)

Forced Fumbles - 1 vs. Carolina (11/26/23) Fumble Recovery - 1 at Tennessee 12/11/22)

Passes Defensed - 1 (Six times, last at New Orleans, 9/10/23)

Key's Playoff Single-Game Highs:

Tackles - 1 (Four times, last at Kansas City, 1/21/23) Passes Defensed - 1 vs. L.A. Chargers (1/14/23)

#58 • OLB HAROLD LANDRY III

6-2, 252, 7th Year/7th with Titans, Boston College Click for complete bio

Outside linebacker Harold Landry III is in his seventh NFL season in 2024. He was selected by

the Titans in the second round (41st overall) of the 2018 NFL Draft after the Titans traded up 16 spots in the second round (57 to 41) in order to take the former Boston College standout. During his first six NFL seasons, Landry totaled

a team-leading 41.5 sacks. He finished the 2023 season ranked 11th for the franchise in career sacks, and in the organization's "Titans era" (1999present), his total trailed only Jevon Kearse (52), Jurrell Casey (51) and Derrick Morgan (44.5).

In 2023, Landry played in all 17 games (10 starts) after missing the entire 2022 campaign due to injury. He ranked second on the team with 10.5 sacks, producing his second-best career total (12 sacks in 2021). In doing so, he became the NFL's third veteran player since 1982 to miss an entire NFL season and come back the next year to record at least 10 sacks. The only previous players to do so were a pair of New Orleans Saints: Joe Johnson in 2000 (12 sacks) and Charlie Clemons in 2001 (13.5 sacks). Landry's 14 tackles for loss led the defense and matched his career high. and his 48 quarterback pressures were third on the squad and were one off his career high in 2021 (49). His statistics also included 70 tackles.

Landry was placed on injured reserve on Sept. 2, 2022, ending his fifth NFL season before Week 1. Prior to the injury, he recorded 64 consecutive games played and 52 consecutive starts.

From the start of his rookie campaign through 2021, Landry's 31 total





sacks led the Titans. Other than **Jevon Kearse** (37), Landry produced the highest sack total by a Titans/Oilers player in his first four NFL seasons since individual sacks became an official NFL statistic in 1982.

From 2018 to 2021, Landry joined Pittsburgh's **Cameron Heyward** as the NFL's only players to be credited with at least 250 tackles (press box statistics), 30 sacks and two interceptions.

In 2021, Landry was named to his first Pro Bowl after starting all 17 games. He registered his third consecutive season to start every contest, extending his streaks to 64 consecutive games played and 52 consecutive starts. At the conclusion of 2021, his starting streak was the sixth-longest active streak in the NFL among all defensive players.

Landry's 12 sacks in 2021 led the Titans, ranked 10th in the NFL and established a career high. He became the first Titans player to record double-digit sacks in a season since **Brian Orakpo** (10.5) in 2016 and the first Titans player with 12 sacks in a season since **Jason Babin** (12.5) in 2010. Landry tied for second on the squad with 75 tackles, ranked second with a career-high 49 quarterback pressures, led the team with 14 tackles for loss, and added a forced fumble. He joined **Micah Parsons**, **Aaron Donald** and Heyward as the only NFL players in 2021 to post at least 75 tackles and 10 sacks.

Then, in the team's 2021 divisional playoff contest, he recorded 1.5 sacks. He improved his postseason career total to 4.5 sacks, becoming the organization's first player with at least four career postseason sacks since individual sacks became an official statistic in 1982.

In 2020, Landry recorded 16 starts for the second consecutive season. He led the team with 5.5 sacks, a then-career-high 32 quarterback pressures and a then-career-high 10 tackles for loss. He totaled 69 tackles and added one interception and a career-high five passes defensed. In one playoff contest, he led the team with 10 tackles and two sacks.

Landry started all 16 games in 2019 and led the Titans with nine sacks. His 28 quarterback pressures ranked second, and he added 81 tackles, four tackles for loss, one pass defensed, one forced fumble and two fumble recoveries. He also started all three postseason games and registered a sack and a team-high eight quarterback pressures.

As a rookie in 2018, he played in 15 games with three starts. His 4.5 sacks tied for third place on the team, and he also tied for second on the defense with 18 quarterback pressures.

In 46 career games playing defensive end for Boston College, Landry totaled 160 tackles, 26 sacks, 47.5 tackles for loss, seven passes defensed, 10 forced fumbles, one fumble recovery and one interception. His 26 career sacks were exceeded in school history by only **Mathias Kiwanuka** (37.5 from 2002-05).

As a senior in 2017, Landry played and started eight games before a season-ending ankle injury ended his year. He finished second on the team with five sacks and totaled 38 tackles, 8.5 tackles for loss and two passes defensed.

In 2016, Landry set the school's single-season record with 16.5 sacks, which led the nation. He added seven forced fumbles, which also led the country, while his 22 tackles for loss ranked fifth nationally and ranked second all-time for the Eagles. His numerous honors included Walter Camp second-team All-America, AP second-team All-America and second-team All-ACC by the Atlantic Coast Sports Media Association and the league's head coaches.

He is a native of Spring Lake, N.C.

Landry's 2024 Preseason Statistics:

Year	Team	GP	GS	Tackle	Sack	QBP	TFL	Int	PD	FF	FR
2024	Ten	0	0	0	0.0	0	0	0	0	0	0

Landry's Career Regular Season Statistics:

Year	Team	GP	GS	Tackle	Sack	QBP	TFL	Int	PD	FF	FR
2018	Ten	15	3	46	4.5	18	2	0	2	1	0
2019	Ten	16	16	81	9.0	28	4	1	1	1	2
2020	Ten	16	16	69	5.5	29	10	1	5	0	0
2021	Ten	17	17	75	12.0	49	14	0	0	1	0
2022	Ten	0	0		I	njured	Reserv	е			
2023	Ten	17	10	69	10.5	48	14	0	0	0	0
2024	Ten	0	0	0	0.0	0	0	0	0	0	0
Totals		81	62	340	41.5	175	44	2	8	3	2

Landry's Career Postseason Statistics:

Year	Team	GP	GS	Tackle	Sack	QBP	TFL	Int	PD	FF	FR
2019	Ten	3	3	8	1.0	8	1	0	1	0	0
2020	Ten	1	1	10	2.0	4	1	0	0	0	0
2021	Ten	1	1	6	1.5	5	1	0	0	0	0
Totals		5	5	24	4.5	17	3	0	1	0	0

Landry's Regular Season Single-Game Highs:

Tackles - 9 at Tampa Bay (11/12/23)

Sacks - 3 at Miami (12/11/23)

Quarterback Pressures - 9 at N.Y. Giants (12/16/18)

Interceptions - 1 (Twice, last vs. Jacksonville, 9/20/20)

Forced Fumbles - 1 (Three times, last at Indianapolis, 10/31/21)

Fumble Recovery - 1 (Twice, last vs. Tampa Bay, 10/27/19)

Landry's Postseason Single-Game Highs:

Tackles - 10 vs. Baltimore (1/10/21)

Sacks - 2 vs. Baltimore (1/10/21)

Quarterback Pressures - 5 vs. Cincinnati (1/22/22)

FRANCHISE SACK LEADERS

In his sixth NFL season, **Harold Landry III** ranks in the top 11 in franchise history in career sacks. In the franchise's "Titans era" (1999–present), his sack total ranks behind only **Jevon Kearse** (52), **Jurrell Casey** (51) and **Derrick Morgan** (44.5).

Franchise career sack leaders*:

Play	ver er	Seasons	Sacks
1.	Elvin Bethea	1968–1983	105.0
2.	Ray Childress	1985–1995	75.5
3.	Jesse Baker	1979–1987	66.0
4.	William Fuller	1986–1993	59.0
5.	Sean Jones	1988–1993	57.5
6.	Jevon Kearse	1999–2003, 2008–2009	52.0
7.	Jurrell Casey	2011–2019	51.0
8.	Robert Brazile	1975–1984	48.0
9.	Ted Washington	1973–1982	45.0
10.	Derrick Morgan	2010–2018	44.5
11.	Harold Landry III	2018-2023	41.5
12.	Kyle Vanden Bosch	2005–2009	38.5
13.	Curley Culp	1974–1980	31.0

^{*} Individual sacks did not become an official NFL statistic until 1982.

LANDRY'S TRIUMPHANT COMEBACK

In 2021, **Harold Landry III** was named to his first career Pro Bowl, finishing his fourth NFL season with a career-high 12 sacks. Then, poised to follow up on his career year, he suffered a knee injury before the start of the 2022 regular season. It forced him to spend all 17 games on injured reserve

In 2023, Landry bounced back from the injury to participate in every game and record 10.5 sacks. In doing so, he became the NFL's third veteran player since 1982 to miss an entire NFL season and come back the next year to record at least 10 sacks. The only previous players to do so were a pair of New Orleans Saints: **Joe Johnson** in 2000 (12 sacks) and **Charlie Clemons** in 2001 (13.5 sacks).

NFL players with 10 or more sacks in a season after missing the entire previous season, 1982 to 2023:

		Season	Season with	
Player	Team	Missed	10+ Sacks	Sacks
Harold Landry III	Tennessee Titans	2022	2023	10.5
Charlie Clemons	New Orleans Saints	2000	2001	13.5
Joe Johnson	New Orleans Saints	1999	2000	12.0

Note: Rookie seasons with 10-plus sacks excluded





TACKLES FOR LOSS, 2023 WEEKS 6-18

In 2023, from the time the Titans traveled to London for their Week 6 game against the Ravens through the end of the season, Harold Landry III was one of the NFL's most productive defenders. In that span, he not only tied for ninth place in the NFL with 9.5 sacks, but he also tied for sixth in the league with 13 total tackles for loss.

Most tackles for loss in 2023, Weeks 6-18:

Play	er	Team	Tackles For Loss
1.	Khalil Mack	Los Angeles Chargers	s 16
2.	Maxx Crosby	Las Vegas Raiders	15
	Jeremiah Owusu-Koramoah	Cleveland Browns	15
4.	Lavonte David	Tampa Bay Buccanee	ers 14
	Danielle Hunter	Minnesota Vikings	14
6.	Harold Landry III	Tennessee Titans	13
	Anfernee Jennings	New England Patriots	13
8.	(seven tied)		12

FOURTH-QUARTER SACKS IN 2023

In 2023, Titans outside linebacker **Harold Landry III** recorded 10.5 total sacks, and 8.5 of his sacks came in the fourth quarter. His fourth-quarter total was more than any other NFL player.

Most sacks in the fourth quarter in 2023:

Pla	yer	Team	4th Quarter Sacks
1.	Harold Landry	Tennessee Titans	8.5
2.	Trey Hendrickson	Cincinnati Bengals	8.0
3.	Josh Allen	Jacksonville Jaguars	6.5
4.	Danielle Hunter	Minnesota Vikings	6.0
5.	Justin Madubuike	Baltimore Ravens	5.5
	Haason Reddick	Philadelphia Eagles	5.5
7.	Myles Garrett	Cleveland Browns	5.0
	Jadeveon Clowney	Baltimore Ravens	5.0
	Jonathan Greenard	Houston Texans	5.0
	Kwity Paye	Indianapolis Colts	5.0

Since 1991, Landry's 8.5 fourth-quarter sacks in 2023 were more than any other Titans/Oilers player had in a season. The previous mark was 5.5 by **Jevon Kearse** in 2000.

Most fourth-quarter sacks by a Titans/Oilers player in a single season, 1991–2023:

4th Quartor

			4tii Quartei	
Pla	yer	Season	Sacks	
1.	Harold Landry III	2023	8.5	
2.	Jevon Kearse	2000	5.5	
3.	Ray Childress	1991	5.0	
	William Fuller	1991	5.0	
	Sean Jones	1993	5.0	
	Kyle Vanden Bosch	2007	5.0	
7.	Jevon Kearse	2003	4.5	
8.	(six tied)		4.0	



TITANS CORNERBACKS

No.	Name	Ht	Wt	Exp	College
23	Avery, Tre	5-11	185	3	Rutgers
13	Awuzie, Chidobe	6-0	202	8	Colorado
29	Brownlee Jr., Jarvis	5-10	194	R	Louisville
3	Farley, Caleb	6-2	197	4	Virginia Tech
25	Garror, Eric	5-8	174	2	Louisiana-Lafayette
30	Gowan, Tay	6-2	185	2	Central Florida
35	Javier, Robert	6-0	193	R	Towson
32	Jeudy-Lally, Gabe	6-1	189	R	Tennessee
40	Kendall, Anthony	5-10	188	2	Baldwin Wallace
21	McCreary, Roger	5-11	190	3	Auburn
38	Sneed, L'Jarius	6-1	192	5	Louisiana Tech
32 40 21	Javier, Robert Jeudy-Lally, Gabe Kendall, Anthony McCreary, Roger	6-1 5-10 5-11	189 188 190	R 2 3	Tennessee Baldwin Wallace Auburn

#13 • CB CHIDOBE AWUZIE

6-0, 202, 8th Year/1st with Titans, Colorado Pronunciation: CHIH-doe-bay ah-WOOZ-yay Click for complete bio

Cornerback **Chidobe Awuzie** is in his eighth NFL season and his first campaign with the Titans in 2024. He was signed by the Titans as an unrestricted free agent on March 14, 2024.

Awuzie arrived in Tennessee with seven years of experience and 86 total games with the Dallas

Cowboys (2017-20) and Cincinnati Bengals (2021-23). His totals during that time included 74 starts, 369 tackles, six interceptions, 62 passes defensed, four forced fumbles and three fumble recoveries.

In his three seasons with the Bengals, Awuzie recorded two interceptions and broke up 25 passes, including six passes defensed in 15 games during the 2023 campaign.

Awuzie was a member of the 2021 Bengals squad that won the AFC and advanced to Super Bowl LVI. After recording a career-high two interceptions and tying his career high with 14 passes defensed during the regular season, he added an interception in the Super Bowl.

Awuzie was originally drafted by the Dallas Cowboys in the second round (60th overall) of the 2017 NFL Draft. In four seasons with the Cowboys, he played in 49 games with 42 starts and recorded 213 tackles, 37 passed defensed, four interceptions, two forced fumbles and two fumble recoveries.

A native of San Jose, Calif., Awuzie attended the University of Colorado. In four collegiate seasons, he appeared in 47 games with 42 starts and tallied 35 passes defensed, three interceptions, five forced fumbles and three fumble recoveries.

Awuzie's 2024 Preseason Statistics:

Year	Team	GP	GS	Tackle	Sack	QBP	TFL	Int	PD	FF	FR
2024	Ten	0	0	0	0.0	0	0	0	0	0	0

Awuzie's Career Regular Season Statistics:

Year	Team	GP	GS	Tackle	Sack	QBP	TFL	Int	PD	FF	FR
2017	Dal	10	6	25	0.0	0	0	1	7	1	0
2018	Dal	15	14	71	0.0	1	0	1	11	1	0
2019	Dal	16	16	79	0.0	0	1	1	14	0	1
2020	Dal	8	6	38	0.0	0	0	1	5	0	1
2021	Cin	14	14	64	0.0	0	4	2	14	0	0
2022	Cin	8	8	35	0.0	0	0	0	5	1	0
2023	Cin	15	10	57	0.0	1	2	0	6	1	1
2024	Ten	0	0	0	0.0	0	0	0	0	0	0
Totals		86	74	369	0.0	2	7	6	62	4	3





Awuzie's Career Postseason Statistics:

Year	Team	GP	GS	Tackle	Sack	QBP	TFL	Int	PD	FF	<u>FR</u>
2018	Dal	2	2	12	0.0	0	0	0	2	0	0
2021	Cin	4	4	24	0.0	0	0	1	1	0	0
Totals		6	6	36	0.0	0	0	1	3	0	0

Awuzie's Regular Season Single-Game Highs:

Tackles - 10 vs. Kansas City (1/2/22)

Interceptions - 1 (Six times, last vs. L.A. Chargers, 12/5/21)

Passes Defensed - 3 (Twice, last at N.Y. Jets, 9/25/22)

Forced Fumble - 1 (Four times, last at Pittsburgh, 12/23/23)

Fumble Recovery - 1 (Three times, last at Cleveland, 9/10/23)

Awuzie's Postseason Single-Game Highs:

Tackles - 8 at Kansas City (1/30/22)

Interceptions - 1 vs. L.A. Rams (2/13/22)

Passes Defensed - 1 (Three times, last vs. L.A. Rams, 2/13/22)

#21 • CB ROGER McCREARY

5-11, 190, 3rd Year/3rd with Titans, Auburn Click for complete bio

Cornerback **Roger McCreary** is in his third NFL season in 2024. He was selected by the Titans in the second round (35th overall) of the 2022 NFL Draft.

In his first two seasons, McCreary's totals included two interceptions and 170 tackles in 32 games (28 starts). His 170 tackles from 2022 to 2023 made up the NFL's third-highest total among

cornerbacks, trailing Buffalo's **Taron Johnson** (187) and former Chiefs cornerback and current Titan **L'Jarius Sneed** (186).

In 2023, McCreary ranked third on the team and led all Titans defensive backs with 86 tackles. Among all NFL cornerbacks, his 86 tackles tied Las Vegas' **Nate Hobbs** for the third-highest total behind Johnson (98) and Indianapolis' **Kenny Moore II** (93). McCreary added one interception, six passes defensed, two sacks, four quarterback pressures, seven tackles for loss and one forced fumble.

As a rookie, McCreary was one of three players on the team to start all 17 games (**Kevin Byard**, **Aaron Brewer**), and he became the first Titans rookie cornerback since **Adoree' Jackson** in 2017 to start every game. Only two other rookie cornerbacks in the NFL—Seattle's **Tariq Woolen** and the New York Jets' **Sauce Gardner**—started all 17 games in 2022. McCreary finished third on the Titans defense with 85 tackles, ranked second on the defense with eight passes defensed, and added one interception, two tackles for loss and one quarterback pressure.

During four seasons at Auburn (2018-21), McCreary appeared in 43 games with 23 starts and posted 135 tackles, five interceptions, 35 passes defensed, 10 stops for loss, a forced fumble and two fumble recoveries.

As a senior in 2021, McCreary started 12 games at cornerback for the Tigers and collected a career-best 49 tackles, an interception, a sack, two stops for loss and a team-best 16 passes defensed. He was a first-team All-America selection by The Athletic, Associated Press, ESPN and Reese's Senior Bowl.

As a junior in 2020, he established career highs with three interceptions and seven tackles for loss.

McCreary is a native of Mobile, Ala.

McCreary's 2024 Preseason Statistics:

Year	Team	GP	GS	Tackle	Sack	QBP	TFL	Int	PD	FF	FR
2024	Ten	0	0	0	0.0	0	0	0	0	0	0

McCreary's Career Regular Season Statistics:

Year	Team	GP	GS	<u>Tackle</u>	Sack	QBP	TFL	Int	PD	<u>FF</u>	FR
2022	Ten	17	17	85	0.0	1	2	1	8	0	0
2023	Ten	15	11	86	2.0	4	7	1	6	1	0
2024	Ten	0	0	0	0.0	0	0	0	0	0	0
Totals		32	28	170	2.0	5	9	2	14	1	0

McCreary's Regular Season Single-Game Highs:

Tackles - 11 at Buffalo (9/19/22)

Sacks - 1 (Twice, last at Indianapolis, 10/8/23)

Interceptions - 1 (Twice, last at Tampa Bay, 11/12/23)
Passes Defensed - 2 at L.A. Chargers (12/18/22)

#38 • CB L'JARIUS SNEED

6-1, 192, 5th Year/1st with Titans, Louisiana Tech Click for complete bio

Cornerback **L'Jarius Sneed** is in his fifth NFL season and his first campaign with the Titans in 2024. He was acquired by the Titans in a trade with the Kansas City Chiefs on April 1, 2024.

Sneed spent four seasons with the Chiefs after they selected him in the fourth round (138th overall) of the 2020 NFL Draft. During that time, he tallied

10 interceptions, 40 passes defensed and 6.5 sacks in 57 games. He and Harrison Smith were the only two NFL players from 2020 to 2023 to record at least 10 interceptions and 6.5 sacks.

Sneed also arrived in Tennessee with 13 games of postseason experience. He helped the Chiefs win two Super Bowls (LVII, LVIII), and his seven passes defensed tied for third in the postseason from 2020 to 2023. He became one of five NFL players from 2000 to 2023 with at least 75 tackles, two sacks and seven passes defensed in the postseason, joining Ray Lewis, James Farrior, Brian Dawkins and Rodney Harrison.

In 2023, he started 16 games at cornerback and amassed 78 tackles, two interceptions, a career-best 14 passes defensed and a fumble recovery. He was in the starting lineup for all four Chiefs postseason games and generated 17 tackles, three passes defensed and a forced fumble while helping the Chiefs to their second consecutive Super Bowl championship.

As a rookie in 2020, Sneed was named to the Pro Football Writers Association's All-Rookie team after notching 41 tackles, three interceptions, two sacks and seven passes defensed in nine games.

As a college player at Louisiana Tech, Sneed was named second-team All-Conference USA as a senior in 2019. He played safety and cornerback in college, and in 51 games, he registered 177 tackles, eight interceptions and 19 passed defensed.

He is a native of Maiden, La.

Sneed's 2024 Preseason Statistics:

Year	Team	GP	GS	Tackle	Sack	QBP	TFL	Int	PD	FF	FR
2024	Ten	0	0	0	0.0	0	0	0	0	0	0

Sneed's Career Regular Season Statistics:

Year	Team	GP	GS	Tackle	Sack	QBP	TFL	Int	PD	FF	FR
2020	KC	9	6	41	2.0	4	2	3	7	0	0
2021	KC	15	15	76	1.0	8	7	2	8	1	1
2022	KC	17	17	108	3.5	13	5	3	11	3	1
2023	KC	16	16	78	0.0	4	5	2	14	0	1
Totals		57	54	303	6.5	29	19	10	40	4	3

Sneed's Career Postseason Statistics:

Year	Team	GP	GS	Tackle	Sack	QBP	TFL	Int	PD	FF	FR
2020	KC	3	3	14	2.0	2	3	0	0	0	0
2021	KC	3	3	27	0.0	0	1	1	2	0	0
2022	KC	3	3	17	0.0	0	0	0	2	0	0
2023	KC	4	4	17	0.0	0	0	0	3	1	0
Totals		13	13	75	2.0	2	4	1	7	1	0

Sneed's Regular Season Single-Game Highs:

Tackles - 9 (Three times, last at New England, 12/17/23)

Interceptions - 1 (10 times, last vs. Philadelphia,11/20/23)

Passes Defensed - 3 (Three times, last vs. Buffalo, 12/10/23)

Sacks - 1 (Six times, last at Tampa Bay, 10/2/22)

Tackles For Loss - 2 (Twice, last at New England, 12/17/23)

Forced Fumble - 1 (Four times, last vs. Las Vegas, 10/10/22)

Fumble Recovery - 1 (Three times, last at Jacksonville, 9/17/23)

Sneed's <u>Postseason</u> Single-Game Highs:

Tackles - 10 vs. Cincinnati (1/30/22)

Interceptions - 1 vs. Cincinnati (1/30/22)

Passes Defensed - 2 (Twice, last vs. Miami, 1/13/24)

Sacks - 1 (Twice, last vs. Buffalo, 1/24/21)

Tackles For Loss - 2 vs. Cleveland (1/17/21)

Forced Fumble - 1 at Baltimore (1/28/24)







TITANS SAFETIES

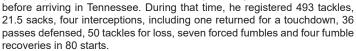
No.	Name	Ht	Wt	Exp	College
33	Adams, Jamal	6-1	213	8	Louisiana State
44	Brown, Mike	6-1	218	2	Miami (Ohio)
28	Carter, Shyheim	5-10	194	1	Alabama
31	Ellis, Keaton	5-11	185	R	Penn State
37	Hooker, Amani	5-11	210	6	Iowa
39	Jackson, Matthew	6-1	209	2	Eastern Kentucky
24	Molden, Elijah	5-10	192	4	Washington

#33 • S JAMAL ADAMS

6-1, 213, 8th Year/1st with Titans, Louisiana State Click for complete bio

Safety **Jamal Adams** is in his eighth NFL season and his first campaign with the Titans in 2024. He was signed by the Titans as a free agent on July 11, 2024.

A three-time Pro Bowler (2018-20), Adams totaled seven seasons with the New York Jets (2017-19) and the Seattle Seahawks (2020-23)



From 2017 to 2023, his 21.5 sacks were the most in the NFL by a defensive back.

In 2023, Adams started nine games for Seattle and tallied 48 tackles, seven tackles for loss and two passes defensed.

Adams was traded to the Seattle Seahawks prior to the 2020 season. That year, he registered an NFL record for most sacks by a defensive back in a single season with a career-high 9.5 on his way to being named to his third Pro Bowl and second-team AP All-Pro.

Adams was selected by the New York Jets in the first round (sixth overall) of the 2017 NFL Draft. During his time with the Jets, he earned second-team AP All-Pro honors in 2018 and was a first-team selection in 2010.

A native of Lewisville, Texas, Adams played three seasons (2014-16) at Louisiana State University and was named to the AP All-SEC first team as a junior.

Adams' 2024 Preseason Statistics:

Year	Team	GP	GS	Tackle	Sack	QBP	TFL	Int	PD	FF	FR
2024	Ten	0	0	0	0.0	0	0	0	0	0	0

Adams' Career Regular Season Statistics:

Year	Team	GP	GS	Tackle	Sack	QBP	TFL	Int	PD	FF	FR
2017	NYJ	16	16	82	2.0	5	9	0	6	1	2
2018	NYJ	16	16	115	3.5	16	4	1	11	3	1
2019	NYJ	14	14	75	6.5	17	10	1	7	2	1
2020	Sea	12	12	83	9.5	25	11	0	3	1	0
2021	Sea	12	12	87	0.0	6	4	2	5	0	0
2022	Sea	1	1	3	0.0	1	0	0	1	0	0
2023	Sea	9	9	48	0.0	8	7	0	2	0	0
Totals		80	80	494	21.5	78	50	4	36	7	4

Adams' Career Postseason Statistics:

Year	Team	GP	GS	Tackle	Sack	QBP	TFL	Int	PD	FF	FR
2020	Sea	1	1	4	0.0	0	0	0	3	0	C
Totals		1	1	4	0.0	0	0	0	3	0	C



Adams' Regular Season Single-Game Highs:

Tackles - 12 (Three times, last at Minnesota, 9/26/21)

Interceptions - 1 (Four times, last at Washington, 12/29/21)

Passes Defensed - 3 (Three times, last at New England, 11/24/18)

Tackles For Loss - 3 (Twice, last at Washington, 11/17/19)

Forced Fumble - 2 vs. N.Y. Giants (11/10/19)

Fumble Recovery - 1 (Four times, last vs. N.Y. Giants, 11/10/19)

Adams' Postseason Single-Game Highs:

Tackles - 4 vs. L.A. Rams (1/9/21)

Passes Defensed - 3 vs. L.A. Rams (1/9/21)

SACKS BY DEFENSIVE BACKS, 2017-2023

From the time he entered the NFL as a first-round pick in 2017 through the end of the 2023 campaign, **Jamal Adams** registered 21.5 sacks to lead all NFL defensive backs.

Most sacks by defensive backs, 2017-2023:

Def	ensive Back	Sacks	
1.	Jamal Adams	21.5	
2.	Antoine Winfield	15.0	
3.	Harrison Smith	12.0	
4.	Mike Hilton	11.5	
	Derwin James	11.5	
6.	Jordan Poyer	11.0	
7.	Logan Ryan	10.5	
8.	Kenny Moore	9.5	
	Desmond King	9.5	
10.	(three tied)	8.5	





#37 • S AMANI HOOKER

5-11, 210, 6th Year/6th with Titans, Iowa Click for complete bio

Safety Amani Hooker is in his sixth NFL season in 2024. He was selected by the Titans in the fourth round (116th overall) of the 2019 NFL Draft.

During his first five seasons, Hooker's totals included seven interceptions, 22 passes defensed, and 245 tackles in 66 games (37 starts). Only Kevin Byard had more interceptions for the team from 2019 through 2023.



In 2023, Hooker played in 13 games and recorded a career-high 13 starts. He also established a career high with 80 tackles, which ranked fourth on the defense, and added one interception, seven passes defensed, two quarterback pressures and three tackles for loss. He finished the campaign on injured reserve.

In 2022, Hooker was limited to nine games due to injuries. He contributed 46 tackles, one interception, three passes defensed, one forced fumble, one fumble recovery, four quarterback pressures and one tackle for loss.

Hooker appeared in 12 games in 2021 with a career-high 12 starts. He totaled a career-best 62 tackles, one tackle for loss, one interception, four passes defensed and one forced fumble. He added seven tackles and an interception in the team's divisional playoff contest.

In 2020, Hooker played 16 games with three starts. He tied Malcolm Butler for the team lead with four interceptions and ranked fourth on the team with seven special teams tackles. Additionally, he totaled one tackle for loss and eight passes defensed.

As a rookie in 2019, Hooker played as a reserve safety in all 16 games and collected 13 tackles while ranking third on the team with eight special teams tackles.

During a three-year career at lowa, Hooker played in 36 games with 19 starts and totaled 125 tackles, six interceptions, a sack, 3.5 tackles for loss and nine passes defensed. He declared for the NFL Draft following his junior campaign.

Hooker is a native of Minneapolis, Minn.

Hooker's 2024 Preseason Statistics:

Year	Team	GP	GS	_ Tackle	Sack	QBP	TFL	Int	PD	FF	FR
2024	Ten	0	0	0	0.0	0	0	0	0	0	0

Hooker's Career Regular Season Statistics:

Year	Team	GP	GS	Tackle	Sack	QBP	TFL	Int	PD	FF	FR
2019	Ten	16	0	13	0.0	0	0	0	0	0	0
2020	Ten	16	3	44	0.0	0	1	4	8	0	0
2021	Ten	12	12	62	0.0	0	1	1	4	1	0
2022	Ten	9	9	46	0.0	4	1	1	3	1	1
2023	Ten	13	13	80	0.0	2	3	1	7	0	0
Totals		66	37	245	0.0	6	6	7	22	2	1



Hooker's Career Postseason Statistics:

Year	Team	GP	GS	Tackle	Sack	QBP	TFL	Int	PD	FF	FR
2019	Ten	3	0	3	0.0	0	0	0	0	0	0
2020	Ten	1	0	0	0.0	0	0	0	0	0	0
2021	Ten	1	1	7	0.0	0	0	1	2	0	0
Totals		5	1	10	0.0	0	0	1	2	0	0

Hooker's Regular Season Single-Game Highs:

Tackles - 12 at L.A. Rams (11/7/21)

Interceptions - 1 (Seven times, last at New Orleans, 9/10/23)

Passes Defensed - 2 (Three times, last vs. Indianapolis, 12/3/23)

Hooker's Playoff Single-Game Highs:

Tackles - 7 vs. Cincinnati (1/22/22) Interceptions - 1 vs. Cincinnati (1/22/22)

Passes Defensed - 2 vs. Cincinnati (1/22/22)



TITANS **SPECIALISTS**

PUNTERS

No.	Name	Ht	Wt	Exp	College
4	Stonehouse, Ryan	5-10	193	3	Colorado State
17	Zentner, Ty	6-2	199	2	Kansas State

KICKERS

No.	Name	Ht	Wt	Exp	College
6	Folk, Nick	6-1	225	17	Arizona
47	Narveson, Brayden	5-11	215	R	North Carolina State

LONG SNAPPERS

No.	Name	Ht	Wt	Exp	College
46	Cox, Morgan	6-4	233	15	Tennessee

#46 • LS MORGAN COX

6-4, 233, 15th Year/4th with Titans, Tennessee Click for complete bio

Long snapper Morgan Cox is in his 15th NFL season and his fourth campaign with the Titans in 2024. He was signed by the Titans as an unrestricted free agent on March 19, 2021.

In 2023, Cox handled all of the team's long snapping duties for the third consecutive season. With 51 consecutive games played in his first three



seasons with the Titans, he finished the 2023 campaign with the longest active streak of games played for the team. His efforts helped kicker Nick Folk lead the NFL in field goal accuracy (96.7 percent) and helped punter Ryan Stonehouse lead the NFL for a second consecutive season in gross punting average (53.1). He was also a finalist in 2023 for the NFL's Bart Starr Award.

In 2022, Cox was named to his fifth career Pro Bowl. He has more Pro Bowl appearances than any other player at his position since the league began naming long snappers to the Pro Bowl in 2004.

His steady play in 2022 helped Stonehouse, a rookie, lead the league and set a new NFL record with a 53.1-yard gross punting average. Stonehouse also finished fourth in the NFL and set a rookie record with a 44.0-yard net average. Meanwhile, kicker Randy Bullock made 17 of 20 field goals (85.0 percent) and made all 28 extra point attempts.

In 2021, Cox handled all of the team's long snapping duties in 17 regular season games and one postseason game. He helped Bullock finish ninth in franchise history with 120 points in a single season, including three game-winning field goals (Sept. 19 at Seattle, Oct. 31 at Indianapolis and Dec. 23 against San Francisco). He also snapped for punter **Brett Kern**, who had the league's third-best ratio of punts inside the 20 to touchbacks (18:1).







In his first 11 seasons, Cox appeared in 165 regular season games for the Baltimore Ravens, serving as the team's primary long snapper after entering the NFL as an undrafted free agent in 2010. He was selected to four Pro Bowls and was a part of five playoff teams in Baltimore, totaling 10 postseason games played.

In 2020, he earned his fourth career Pro Bowl selection. He helped kicker **Justin Tucker** record his fifth consecutive season with at least 130 points, tying the NFL record of consecutive seasons with 130-plus points. Tucker connected on 26 of 29 field goals (89.7 percent) and was 52 of 53 on extra points (98.1 percent). Cox also snapped on all 51 of **Sam Koch's** 51 punts, as Koch was the NFL's only punter to place at least 20 punts (22) inside in the 20-yard line and have no more than one touchback.

A native of Collierville, Tenn., Cox played 38 games in three seasons (2007-09) as the primary long snapper at the University of Tennessee.

Cox's 2024 Preseason Statistics:

Year	leam	GP	GS	SpT Tackles
2024	Ten	0	0	0

Cox's Career Regular Season Statistics:

Year	Team	GP	GS	SpT Tackles
2010	Bal	15	0	1
2011	Bal	16	0	0
2012	Bal	16	0	2
2013	Bal	16	0	2
2014	Bal	7	0	0
2015	Bal	16	0	0
2016	Bal	16	0	2
2017	Bal	16	0	1
2018	Bal	16	0	1
2019	Bal	16	0	0
2020	Bal	15	0	2
2021	Ten	17	0	1
2022	Ten	17	0	1
2023	Ten	17	0	1
2024	Ten	0	0	0
NFL To	otals	216	0	14

Cox's Career Postseason Statistics:

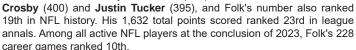
Year	Team	GP	GS	SpT Tackles
2011	Bal	2	0	0
2012	Bal	4	0	0
2018	Bal	1	0	0
2019	Bal	1	0	0
2020	Bal	2	0	0
2021	Ten	1	0	0
Playoff Totals		11	0	0

#6 • K NICK FOLK

6-1, 225, 17th Year/2nd with Titans, Arizona Click for complete bio

Kicker **Nick Folk** is in his 17th NFL season and his second campaign with the Titans in 2024. He was acquired by the Titans in a trade with the New England Patriots on Aug. 29, 2023.

At the conclusion of the 2023 season, Folk's 382 career field goals ranked fourth among all active kickers behind only **Matt Prater** (401), **Mason**



Through 2023, Folk carried an all-time NFL-record streak of 78 consecutive field goals from under 40 yards—a streak going back to 2017. Tucker previously owned the record with 70 straight under-40-yarders from 2016 to 2020.

In his first season in Tennessee, Folk appeared in all 17 games and made 29 field goals on 30 attempts. His career-best 96.7 percent accuracy on field goals led the NFL and tied for the 14th-best single-season mark in NFL history. It also established a new franchise record for a single season, breaking the record of 92.3 percent by Al Del Greco (1998) and Rob Bironas (2010). Folk's initial season with the Titans also included 28 extra points on 30 attempts. His 115 total points tied for the 13th-best single-season total in franchise history.

In his first 15 NFL seasons prior to joining the Titans, Folk spent time with the Dallas Cowboys (2007-09), New York Jets (2010-2016), Tampa Bay Buccaneers (2017) and Patriots (2019-22). During that time, he connected on 82.9 percent (353 of 426) of his field goal attempts and 96.8 percent of his extra point attempts (458 of 473). He had 10 seasons with at least 100 points, including a league-leading 150 points in 2021 with the Patriots. He registered 11 game-winning field goals in the regular season and one in postseason play.

Over his four years with New England, Folk made 108 of his 121 field goal attempts (89.3 percent) in 57 games. He departed the Patriots in fifth place on the New England all-time field goal list and tied for seventh place on the franchise's all-time scoring list with 440 total points.

In 2022, he played in all 17 games for New England and totaled 128 points on 32-of-37 field goal attempts. He was also 32-of-35 on extra points. Folk became one of six all-time NFL players to have at least five seasons with 30 field goals, joining Tucker (eight), **Stephen Gostkowski** (five), **Robbie Gould** (five), **John Carney** (five) and **David Akers** (five).

Folk established the NFL record for consecutive field goals made under 50 yards with a streak of 64 such kicks from Oct. 5, 2017 to Oct. 16, 2022. He broke the record (56 consecutive) set by **Ryan Succop** of the Titans from 2014 to 2017.

While with the Patriots, he also set the franchise mark for consecutive field goals made (36) during a streak that spanned from 2020 to 2021 and posted the third-highest field goal percentage for a season by a Patriot in 2020 (92.9).

Folk entered the NFL as a sixth-round selection by the Dallas in the 2007 NFL Draft. As a rookie for the Cowboys, he earned a Pro Bowl selection and all-rookie honors.

A native of Sherman Oaks, Calif., Folk attended the University of Arizona, where he earned All-PAC 10 accolades in his final season.

Folk's 2024 Preseason Statistics:

Year	Team	GP	FGM	FGA	Pct	Lg	XPM	XPA	Pts	
2024	Ten	0	0	0	-	-	0	0	0	



Folk's Career Regular Season Statistics:

Year	Team	GP	FGM	FGA	Pct	Lg	XPM	XPA	Pts
2007	Dal	16	26	31	83.9	53	53	53	131
2008	Dal	16	20	22	90.9	52	42	42	102
2009	Dal	14	18	28	64.3	51	36	36	90
2010	NYJ	16	30	39	76.9	56	37	37	127
2011	NYJ	16	19	25	76.0	51	44	44	101
2012	NYJ	16	21	27	77.8	54	30	30	93
2013	NYJ	16	33	36	91.7	54	27	27	126
2014	NYJ	16	32	39	82.1	55	23	23	119
2015	NYJ	8	13	16	81.3	55	19	19	58
2016	NYJ	16	27	31	87.1	51	24	26	105
2017	TB	4	6	11	54.5	50	7	9	25
2019	NE	7	14	17	82.4	51	12	12	54
2020	NE	16	26	28	92.9	51	30	33	108
2021	NE	17	36	39	92.3	53	42	47	150
2022	NE	17	32	37	86.5	54	32	35	128
2023	Ten	17	29	30	96.7	53	28	30	115
2024	Ten	0	0	0	-	-	0	0	0
NFL Totals		228	382	456	83.8	56	486	503	1,632

Folk's Career Postseason Statistics:

Year	Team	GP	FGM	FGA	Pct	Lg	XPM	XPA	Pts
2007	Dal	1	1	1	100.0	34	2	2	5
2010	NYJ	3	2	3	66.7	42	8	8	14
2019	NE	1	2	2	100.0	36	1	1	7
2021	NE	1	1	1	100.0	44	2	2	5
Playo	ff Totals	6	6	7	85.7	44	13	13	31

Folk's Regular Season Single-Game Highs:

Field Goals Made - 5 (six times, last at New Orleans, 9/10/23)

Field Goal Attempts - 6 vs. Tennessee (11/28/21)

Longest Field Goal - 56 at Denver (10/17/10)

PATs Made - 6 (five times, last vs. Cleveland, 11/14/21)

PATs Attempted - 7 vs. N.Y. Jets (10/24/21)

Points - 18 vs. Tennessee (11/28/21)

Folk's Playoff Single-Game Highs:

Field Goals Made - 2 vs. Tennessee (1/4/20)

Field Goal Attempts - 2 vs. Tennessee (1/4/20)

Longest Field Goal - 44 at Buffalo (1/15/22) PATs Made - 4 at New England (1/16/11)

PATs Attempted - 4 at New England (1/16/11)

Points - 6 vs. Tennessee (1/4/20)



FIELD GOAL LEADERS, ACTIVE PLAYERS

Among all active NFL kickers (finished 2023 on an active roster, practice squad or reserve list), **Nick Folk** ranks fourth in career field goals. Only Arizona's **Matt Prater**, the New York Giants' **Mason Crosby** and Baltimore's **Justin Tucker** have more.

Through 2023, Folk's 382 career field goals ranked 19th in NFL history.

Most field goals among active NFL players:

Kick	cer	Current Team	Career FGs
1.	Matt Prater	Arizona Cardinals	401
2.	Mason Crosby	New York Giants	400
3.	Justin Tucker	Baltimore Ravens	395
4.	Nick Folk	Tennessee Titans	382
5.	Greg Zuerlein	New York Jets	329
6.	Graham Gano	New York Giants	324
7.	Brandon McManus	Jacksonville Jaguars	253
8.	Chris Boswell	Pittsburgh Steelers	231
9.	Jason Myers	Seattle Seahawks	230
10.	Dustin Hopkins	Cleveland Browns	223

FIELD GOAL ACCURACY IN 2023

In his first season in Tennessee, kicker **Nick Folk** made 29 of his 30 field goal attempts. His 96.7 percent accuracy led the NFL. Folk's percentage qualified as the best of his career and tied for the 13th-best single-season mark in NFL history among qualifiers.

NFL field goal percentage leaders in 2023:

			Field Goals			
Player		Team	Made	Attempts	Pct	
1.	Nick Folk	Tennessee Titans	29	30	96.7%	
2.	Ka'imi Fairbairn	Houston Texans	27	28	96.4%	
3.	Brandon Aubrey	Dallas Cowboys	36	38	94.7%	
4.	Harrison Butker	Kansas City Chiefs	33	35	94.3%	
5.	Cameron Dicker	Los Angeles Chargers	31	33	93.9%	
6.	Jake Elliott	Philadelphia Eagles	30	32	93.8%	
7.	Chris Boswell	Pittsburgh Steelers	29	31	93.5%	
	Chase McLaughlin	Tampa Bay Buccaneers	29	31	93.5%	
9.	Cairo Santos	Chicago Bears	35	38	92.1%	
	Greg Zuerlein	New York Jets	35	38	92.1%	

FRANCHISE RECORD, FG PERCENTAGE

In 2023, **Nick Folk** set the franchise record for single-season field goal accuracy, connecting on 29 of his 30 attempts for a rate of 96.7 percent.

Al Del Greco established the previous club benchmark in 1998 with 36 successful field goals on 39 attempts for a rate of 92.3 percent. In 2010, Rob Bironas matched Del Greco's mark by making 24 of his 26 attempts.

Highest field goal percentage in a season, franchise history:

Pla	,		Made	Attempts	FG Pct	
1.	Nick Folk	2023	29	30	96.7	
2.	Al Del Greco	1998	36	39	92.3	
	Rob Bironas	2010	24	26	92.3	
4.	Ryan Succop	2016	22	24	91.7	
5.	Rob Bironas	2011	29	32	90.6	
6.	Rob Bironas	2007	35	39	89.7	
7.	Rob Bironas	2008	29	33	87.9	
8.	Ryan Succop	2015	14	16	87.5	
9.	Gary Anderson	2003	27	31	87.1	
	Al Del Greco	1995	27	31	87.1	







CONSECUTIVE FGs, FRANCHISE HISTORY

After joining the Titans in a trade on Aug. 29, 2023, Nick Folk made his first 20 field goals he attempted before his first miss from 51 yards at Tampa Bay on Nov. 12, 2023. His 20 straight field goals tied for the longest streak in franchise history. Al Del Greco established the benchmark from 1998 to 1999, and Rob Bironas later matched the record on three different

Folk's 20 consecutive field goals made to start a season are the most in franchise history.

Most consecutive field goals made, franchise history:

			Consecutive
Play	yer	Dates	Field Goals
1. Nick Folk		Sept. 10, 2023-Nov. 12, 2023	20
	Rob Bironas	Nov. 27, 2011-Sept. 23, 2012	20
	Rob Bironas	Oct. 3, 2010–Jan. 2, 2011	20
	Rob Bironas	Dec. 16, 2007-Oct. 27, 2008	20
	Al Del Greco	Nov. 15, 1998-Sept. 19, 1999	20
6.	Ryan Succop	Oct. 23, 2016-Sept. 10, 2017	19
	Rob Bironas	Oct. 14, 2007-Nov. 25, 2007	19
8.	Al Del Greco	Oct. 29, 1995-Sept. 1, 1996	18
9.	Ryan Succop	Sept. 17, 2017–Oct. 22, 2017	16
10.	Ryan Succop	Dec. 14, 2014-Nov. 8, 2015	15

^{*} Franchise record for consecutive field goals made to start a season

CONSECUTIVE FGs FROM UNDER 40 YARDS

Titans kicker Nick Folk has continued a streak that began six years ago by making more than 70 field goals from under 40 yards. His last miss in that range was a 31-yarder against New England on Oct. 5, 2017, when he played for the Tampa Bay Buccaneers.

On Nov. 2 at Pittsburgh, Folk broke the NFL record for most consecutive field goals made from under 40 yards. Baltimore's Justin Tucker previously owned the record with 70 straight under-40-yarders from 2016 to 2020.

Most consecutive field goals made from under 40 yards, NFL history:

Field Cools

			Field Goals	
Player		Seasons Under 40 Yards		
1.	Nick Folk	2017-2023	78	active streak
2.	Justin Tucker	2016-2020	70	
3.	Shayne Graham	2009–2015	67	

FIVE SEASONS WITH 30 FIELD GOALS

As a member of the Patriots in 2022, Titans kicker Nick Folk became one of six NFL players to have at least five seasons with 30 field goals.

Most NFL seasons with 30 or more field goals:

Play	er	Seasons	_
1.	Justin Tucker	9	
2.	Nick Folk	5	
	Stephen Gostkowski	5	
	Robbie Gould	5	
	John Carney	5	
	David Akers	5	
7.	(eight tied)	4	

CONSECUTIVE FGs, NFL HISTORY

From 2020 to 2021, Nick Folk made 36 consecutive field goals as a member of the New England Patriots. Through the 2023 campaign, Folk's streak was tied for the sixth-longest such streak in NFL history.

Most consecutive field goals in NFL history (through 2023):

Play	ver	Team	Season(s)	Consecutive Field Goals
1.	Adam Vinatieri	Indianapolis	2015-2016	44
2.	Mike Vanderjagt	Indianapolis	2002-2004	42
3.	Gary Anderson	San Francisco/Minnesota	1997-1998	40
4.	Graham Gano	New York Giants	2020-2021	37
	Jason Myers	Seattle	2019-2021	37
6.	Nick Folk	New England	2020-2021	36
	Matt Stover	Baltimore	2005-2006	36
8.	Brandon Aubrey	Dallas	2023	35
	Justin Tucker	Baltimore	2015-2016	35
	Adam Vinatieri	Indianapolis	2013–2014	35

#4 • P RYAN STONEHOUSE

5-10, 193, 3rd Year/3rd with Titans, Colorado State Click for complete bio

Punter Ryan Stonehouse is in his third NFL season in 2024. He was signed by the Titans as a rookie free agent on May 13, 2022.

In only two NFL seasons, Stonehouse recorded the top two single-season gross punting averages in NFL history, and he also recorded two of the top three single-season net averages in franchise

history. He became the first punter in NFL annals to lead the league in gross punting average in each of his first two seasons.

In 2023, he appeared in the first 12 games of the season before missing the final five contests on injured reserve. Despite his missed time, he averaged a league-high 53.06 yards per punt, grossing 2,812 yards on 53 attempts. The average qualified as the second-highest figure in NFL history behind his own record-setting 53.10 yards per punt as a rookie in 2022. He also finished sixth in the NFL with a 43.87-yard net punting average, which ranked third in franchise history.

In 2022, Stonehouse finished the season with a gross average of 53.10 yards per punt on 90 total punts (4,779 total yards). In doing so, he broke Sammy Baugh's single-season NFL record of 51.40 yards per punt, which was established in 1940 and was never matched among qualifiers (2.5 punts per team game) until Stonehouse's rookie campaign. Stonehouse's mark also surpassed Brett Kern's franchise record of 49.7 yards per punt in 2017.

With a net punting average of 44.0 yards per punt in 2022, Stonehouse also established a new NFL record for the highest net average by a rookie punter. He broke the record set by Indianapolis' Rigoberto Sanchez, who averaged 42.64 net yards per punt as a rookie in 2017. Stonehouse finished fourth in the NFL in net punting behind veterans Tommy Townsend (45.6),





TITANS VS. 49ERS

Michael Dickson (44.5) and **Johnny Hekker** (44.1). In franchise history, his net average ranked second for a single season, trailing only Kern's 44.6 net average in 2017.

Stonehouse's 90 punts in 2022 made up the NFL's second-highest total. Only Denver's **Corliss Waitman** (96) had more. The 90 punts by Stonehouse tied **Craig Hentrich's** 1999 number for the fourth-highest total in team annals behind **Rich Camarillo** (96 punts in 1994) and **Cliff Parsley** (93 in 1979; 91 in 1978).

Stonehouse appeared in 53 games over five seasons at Colorado State (2017-21) and set an NCAA career record with a 47.8-yard gross punting average. His career totals included 244 punts for 11,656 yards with 91 punts inside the 20. He totaled 106 punts of 50-plus yards and became the first player in Colorado State history to log 11,000 punting yards in a career.

During his final college season in 2021, Stonehouse appeared in 12 games and averaged 50.9 yards per attempt on 58 punts, including a careerlong 81-yard punt. He placed 27 punts inside the 20-yard line and totaled 32 punts of 50-plus yards en route to being named a second-team All-Mountain West selection and a Ray Guy Award semifinalist.

He is a native of La Verne, Calif.

Stonehouse's 2024 Preseason Statistics:

Year	Team	GP	No	Yds	Avg	TB	In20	Lg	Blk	Net
2024	Ten	0	0	0	-	0	0	-	0	-

Stonehouse's Career Regular Season Statistics:

Year	Team	GP	No	Yds	Avg	TB	In20	Lg	Blk	Net
2022	Ten	17	90	4,779	53.1	9	30	74	0	44.0
2023	Ten	12	53	2,812	53.1	10	28	74	1	43.8
2024	Ten	0	0	0	-	0	0	-	0	
Totals		29	143	7,591	53.1	19	58	74	1	44.0

Stonehouse's Regular Season Single-Game Highs:

Punts - 8 (Four times, last vs. Atlanta, 10/29/23)

Gross Avg. - 61.2 vs. L.A. Chargers (9/17/23)

Net Avg. - 48.5 at Jacksonville (11/19/23)

Long Punt - 74 (Twice, last at Cleveland, 9/24/23)

In20 - 6 vs. Atlanta (10/29/23)



NFL RECORD: SINGLE-SEASON AVERAGE

In 1940, Washington's **Sammy Baugh** punted 35 times for 1,799 yards, averaging 51.40 yards per punt. Eighty-two seasons later, the mark still stood as the best qualifying single-season punting average in NFL history, until Titans rookie punter **Ryan Stonehouse** broke the record in 2022.

Stonehouse, an undrafted rookie from Colorado State University, averaged 53.10 yards per attempt on 90 total punts—1.70 yards per punt ahead of Baugh's number.

Then, in his second season, Stonehouse averaged an NFL-high 53.06 yards per punt. His 53 attempts (2,812 yards) qualified him for the single-season charts, and as a result, he owns the top two numbers of all-time in his first two NFL seasons.

Prior to Stonehouse's rookie campaign, Baugh's mark was one of the NFL's longest-held records. In the 2022 NFL Record & Fact Book, only three single-season individual records predated Baugh's punting mark, and all three of those were later tied: most safeties in a season (two by Green Bay's **Tom Nash** in 1932 and subsequently tied 18 times), most fumbles returned for a touchdown in a season (two by Boston's **Harold McPhail** in 1934 and tied 44 times), and most opponent fumbles returned for a touchdown in a season (two by McPhail in 1934 and tied 41 times).

To qualify for the single-season average record, a punter needs a minimum of 2.5 attempts per team game.

Highest single-season punting average (gross average) in NFL history (minimum 2.5 punts per team game):

						Punting
Player		Team	Season	Punts	Yards	Average
1.	Ryan Stonehouse	Tennessee	2022	90	4,779	53.10
2.	Ryan Stonehouse	Tennessee	2023	53	2,812	53.06
3.	Bryan Anger	Dallas	2023	44	2,262	51.41
4.	Sammy Baugh	Washington	1940	35	1,799	51.40
5.	Shane Lechler	Oakland	2009	96	4,909	51.14
6.	Andy Lee	San Francisco	2011	78	3,970	50.90
7.	Corey Bojorquez	Buffalo	2020	41	2,082	50.78
8.	Shane Lechler	Oakland	2011	78	3,960	50.77
9.	Blake Gillikin	Arizona	2023	51	2,580	50.59
10.	A.J. Cole	Las Vegas	2023	75	3,783	50.44

GROSS AVERAGE, 2022–2023

Since he entered the NFL in 2022, Tennessee's **Ryan Stonehouse** has a higher gross punting average than every other NFL punter.

NFL gross punting average leaders from 2022 to 2023:

Play	/er	Current Team	Gross Punt Avg.
1.	Ryan Stonehouse	Tennessee Titans	53.1
2.	AJ Cole	Las Vegas Raiders	49.8
3.	Bryan Anger	Dallas Cowboys	49.6
4.	Jake Camarda	Tampa Bay Buccaneer	rs 49.4
5.	Michael Dickson	Seattle Seahawks	49.3
6.	Ethan Evans	Los Angeles Rams	49.2
7.	Corey Bojorquez	Cleveland Browns	49.0
8.	Tommy Townsend	Kansas City Chiefs	48.6
9.	Logan Cooke	Jacksonville Jaguars	48.4
10.	Rigoberto Sanchez	Indianapolis Colts	48.3







FRANCHISE SINGLE-SEASON LEADERS

As a rookie in 2022, Ryan Stonehouse set franchise and NFL records with a 53.10 gross punting average. His 44.03 net average ranked second in franchise history, while his 90 punts tied for the fourth-highest figure for the organization.

Highest gross punting average in a season, franchise history:

Play	yer	Season	Gross Average	
1.	Ryan Stonehouse	2022	53.10	
2.	Ryan Stonehouse	2023	53.06	
3.	Brett Kern	2017	49.71	
4.	Brett Kern	2012	47.59	
5.	Brett Kern	2015	47.44	
6.	Craig Hentrich	1998	47.22	
7.	Brett Kern	2019	47.08	
8.	Brett Kern	2018	47.07	
9.	Greg Montgomery	1992	46.92	
10.	Brett Kern	2014	46.80	

Highest net punting average in a season, franchise history:

Play	yer	Season	Net Average	
1.	Brett Kern	2017	44.56	
2.	Ryan Stonehouse	2022	44.03	
3.	Ryan Stonehouse	2023	43.87	
3.	Brett Kern	2019	43.12	
4.	Brett Kern	2018	41.69	
5.	Brett Kern	2014	40.76	
6.	Brett Kern	2021	40.43	
7.	Brett Kern	2012	40.36	
8.	Brett Kern	2015	40.34	
9.	Brett Kern	2013	39.70	
10.	Brett Kern	2011	39.37	

Most punts in a season, franchise history:

Play	yer	Season	Punt	
1.	Rich Camarillo	1994	96	
2.	Cliff Parsley	1979	93	
3.	Cliff Parsley	1978	91	
4.	Ryan Stonehouse	2022	90	
	Craig Hentrich	1999	90	
6.	Craig Hentrich	2006	88	
	John James	1984	88	
	Lee Johnson	1986	88	
	Brett Kern	2015	88	
	Brett Kern	2014	88	

2023 NFL PUNTING LEADERS

In 2023, Titans punter Ryan Stonehouse led the NFL in punting average. He became the first player in history to lead the NFL in gross punting average in each of his first two NFL seasons.

Stonehouse also ranked sixth in the NFL in 2023 with a 43.9-yard net punting average.

NFL gross punting average leaders in 2023:

Play	yer	Team	Gross Punt Avg.				
1.	Ryan Stonehouse	Tennessee Titans	53.06				
2.	Matt Haack	Cleveland Browns	51.67				
3.	Bryan Anger	Dallas Cowboys	51.41				
4.	Blake Gillikin	Arizona Cardinals	50.59				
5.	AJ Cole	Las Vegas Raiders	50.44				
6.	Jake Camarda	Tampa Bay Buccaneer	rs 50.05				
	Michael Dickson	Seattle Seahawks	50.05				
8.	Braden Mann	Philadelphia Eagles	49.77				
9.	Corey Bojorquez	Cleveland Browns	49.36				
10.	Ethan Evans	Los Angeles Rams	49.22				

NFL ROOKIE RECORD: NET AVERAGE

In addition to the NFL single-season gross punting average record he set in 2022, Titans punter Ryan Stonehouse also established a new record for net punting average in a season by a rookie. His 44.03 net yards per attempt exceeded the previous record of 42.64 yards, set by Indianapolis Colts rookie punter Rigoberto Sanchez in 2017.

Highest net punting average by a rookie, NFL history:

Play	yer	Team	Season	Net Avg
1.	Ryan Stonehouse	Tennessee Titans	2022	44.03
2.	Rigoberto Sanchez	Indianapolis Colts	2017	42.64
3.	Michael Dickson	Seattle Seahawks	2018	42.47
4.	Jamie Gillan	Cleveland Browns	2019	41.59

SINGLE-GAME GROSS AVERAGE, TEAM HISTORY

Against the Los Angeles Chargers on Sept. 17, 2023, Ryan Stonehouse established a new franchise single-game record with a gross average of 61.2 yards per punt (minimum four punts to qualify), totaling 306 yards on five punts. It topped Brett Kern's previous franchise record of 60.5 yards, set on Oct. 25, 2020 against Pittsburgh.

In only his second season, Stonehouse has recorded six of the franchise's top 12 single-game gross punting averages (minimum four punts).

Highest single-game gross punting average, franchise history (min. 4 punts):

					Gross
Play	/er	Date	Opponent	Punts	Avg
1.	Ryan Stonehouse	9/17/23	L.A. Chargers	5	61.2
2.	Brett Kern	10/25/20	Pittsburgh	4	60.5
3.	Greg Montgomery	12/27/92	Buffalo	5	59.2
4.	Greg Montgomery	9/19/93	at San Diego	5	57.6
5.	Craig Hentrich	11/4/01	Jacksonville	4	57.5
6.	Ryan Stonehouse	12/4/22	at Philadelphia	7	57.3
7.	Ryan Stonehouse	9/11/22	N.Y. Giants	6	57.0
8.	Ryan Stonehouse	11/12/23	at Tampa Bay	4	56.8
	Brett Kern	9/24/17	Seattle	6	56.8
10.	Brett Kern	11/12/17	Cincinnati	6	56.5
11.	Ryan Stonehouse	12/18/22	at L.A. Chargers	7	56.0
12.	Ryan Stonehouse	9/19/22	at Buffalo	6	55.5





2022 NFL PUNTING LEADERS

Despite being a rookie, Titans punter **Ryan Stonehouse** led the NFL in punting average in 2022 and ranked fourth among the leaders in net punting average. He maintained his gross and net averages despite being ranked second in the NFL with 90 total punts. Only Denver's **Corliss Waitman** (96) had more punts than Stonehouse in 2022.

NFL gross punting average leaders in 2022:

Play	yer	Team	Gross Punt Avg.				
1.	Ryan Stonehouse	Tennessee Titans	53.10				
2.	Tommy Townsend	Kansas City Chiefs	50.42				
3.	Logan Cooke	Jacksonville Jaguars	49.34				
4.	AJ Cole	Las Vegas Raiders	48.88				
5.	Jake Camarda	Tampa Bay Buccaneer	rs 48.85				
6.	Jack Fox	Detroit Lions	48.56				
7.	Corey Bojorquez	Cleveland Browns	48.51				
8.	Michael Dickson	Seattle Seahawks	48.47				
9.	Johnny Hekker	Carolina Panthers	48.46				
10.	Bryan Anger	Dallas Cowboys	48.40				

NFL net punting average leaders in 2022:

Play	yer	Team I	Net Punt Avg.				
1.	Tommy Townsend	Kansas City Chiefs	45.58				
2.	Michael Dickson	Seattle Seahawks	44.42				
3.	Johnny Hekker	Carolina Panthers	44.12				
4.	Ryan Stonehouse	Tennessee Titans	44.03				
5.	AJ Cole	Las Vegas Raiders	43.90				
6.	Logan Cooke	Jacksonville Jaguars	43.78				
7.	Tress Way	Washington Commande	rs 42.89				
8.	Bryan Anger	Dallas Cowboys	42.84				
9.	Cameron Johnston	Houston Texans	42.59				
10.	Drue Chrisman	Cincinnati Bengals	42.57				

TITANS PODCAST



The OTP: Official Titans Podcast

Sponsored by Farm Bureau Health Plans

Wednesdays year-round at 8pm at www.tennesseetitans.com, the Titans YouTube channel and wherever you get your podcasts.

With the 2024 football campaign, The OTP is now its seventh season. Hosted by Amie Wells and Mike Keith, The OTP features appearances by current Titans, Titans legends, members of the front office, national media, local celebrities, Jim Wyatt, and Titans Radio's Rhett Bryan, Ramon Foster and Dave McGinnis. A new OTP posts every Wednesday at 8 p.m. CT, but special episodes drop frequently, particularly around the NFL Combine, the NFL Draft, the Titans off-season program and training camp.

TITANS TV PROGRAMMING



Titans All Access

Airs locally on Nashville's FOX 17 on Friday nights at 10:35 p.m. It also airs Saturdays in Nashville on MyTV 30 at 11:00 a.m.

Titans All Access has affiliates in Chattanooga (FOX 17, MYTV 30, CW 58), Knoxville (CBS 8, MYTV 2), Memphis (CBS 3), Jackson (E+ TV6), Huntsville (CBS 19) and Paducah (WDKA).

You can also watch all previous episodes on the Titans App, TennesseeTitans.com and the Titans YouTube channel.



Titans Gameday

Titans Gameday airs live Sundays at 10:30 a.m. CT on WSMV.

Mike Keith, Dave McGinnis and Jim Wyatt join WSMV's Chris Harris and Lauren Walsh for Season 3 of the Titans first-ever live Sunday morning show.



Titans Football with Brian Callahan

Titans Football with Brian Callahan airs Tuesdays 6:30-7 p.m. CT on WKRN.

Titans head coach Brian Callahan joins Mike Keith to break down Titans game tape, to look at the big plays from the most recent game, to examine the most important issues around the NFL and to introduce fans to Titans players, coaches and staff.





TITANS RADIO



Titans Radio brings football to fans across the Mid-South in one of the NFL's largest radio networks, including Nashville flagship 104.5 The Zone. Play-by-play announcer **Mike Keith** connection with pro football across the Mid-South dates back to 1996, a year before the Oilers arrived in Tennessee, and he became the "Voice of the Titans" in 1999. Former Titans assistant coach and NFL head coach **Dave McGinnis** began serving as Titans Radio's color analyst in 2017, while Titans Radio gameday host **Rhett Bryan's** involvement with the broadcast dates back to 1997. **Amie Wells** has been a part of the broadcast since 2018, and former Tennessee Volunteer and NFL offensive lineman **Ramon Foster** joined the Titans Radio crew in 2023.

TITANS RADIO WEEKLY PROGRAMMING

Monday:

"The Brian Callahan Show" | 6-7 p.m. | Titans Radio/104.5 The Zone

Tuesday:

"Mac Talk" with Dave McGinnis & Rhett Bryan | 6-7 p.m. | 104.5 The Zone

Wednesday:

"Titans Tonight" with Keith Bulluck | 6-7 p.m. | Titans Radio/104.5 The Zone

Sunday (Noon Kickoff):

"Countdown to Kickoff" | 10-11 a.m. | 104.5 The Zone

"Titans Countdown" | 11 a.m.-12 p.m. | Titans Radio/104.5 The Zone

"Titans Talkback" | 3-5 p.m. | 104.5 The Zone

TITANS RADIO AFFILIATES

Tennessee

Flagship			
Nashville	WGFX	FM	104.5
Tennessee			
Camden	WRJB	FM	95.9
Chattanooga	WGOW	FM	102.3
		AM	1150
Clarksville	WKFN	AM	540
		FM	104.1
Cleveland	WCLE	FM	104.1
Columbia	WKOM	FM	101.7
Cookeville	WKXD	FM	106.9
Franklin	WAKM	AM	950
Greeneville	WIKQ	FM	103.1
Jackson	WZDQ	FM	102.3
Knoxville	WOKI	FM	98.7
Lebanon	WANT	FM	98.9
Lebanon	WCOR	AM	1490
Lewisburg	WJJM	FM	94.3
Manchester	WMSR	FM	107.9
		AM	1320
Memphis	WKIM	FM	98.9
Morristown	WCRK	FM	105.7
Nashville	WGFX	FM	104.5
Shelbyville	WZNG	FM	100.9
,		AM	1400

Tri-Cities	WXSM	AM	640
Union City	WQAK	FM	105.7
Waverly	WQMV	FM	93.5
,		AM	1060
Winchester	WCDT	AM	1340
Alabama			
Birmingham	WJOX	FM	94.5
Bridgeport	WJTW	AM	1480
Florence	WQLT	FM	107.3
Huntsville	WUMP	AM	730
		FM	103.9
Huntsville	WVNN	AM	770
		FM	92.5
Scottsboro	WWIC	AM	1050
Kentucky			
Benton	WCBL	AM	1290
Cadiz	WKDZ	FM	106.5
Columbia	WAIN	FM	101.9
		AM	1270
Henderson	WSON	AM	860
		FM	96.5

DAILY TRAINING CAMP MEDIA SCHEDULE

The training camp media schedule is subject to change. Practices typically last two hours, and media availability generally takes place in-person immediately following practice. All practices take place at Ascension Saint Thomas Sports Park unless otherwise listed. Times listed are central unless otherwise indicated.

Monday, Aug. 5

No media access

Tuesday, Aug. 6

No media access

Wednesday, Aug. 7

8:30-10:30 a.m. Practice

Thursday, Aug. 8

8:30-10:30 a.m. Practice

Friday, Aug. 9

No media access

Saturday, Aug. 10

6 p.m. Titans vs. San Francisco 49ers

Sunday, Aug. 11

TBA Brian Callahan press conference

Monday, Aug. 12

No media access

Tuesday, Aug. 13

10:30 a.m. Coordinators and assistant coaches

available to media

Wednesday, Aug. 14

10 a.m.-12 p.m..... Practice with Seattle Seahawks

Thursday, Aug. 15

10 a.m.-12 p.m..... Practice with Seattle Seahawks

Friday, Aug. 16

No media access

Saturday, Aug. 17

6 p.m. Titans vs. Seattle Seahawks

Sunday, Aug. 18

TBA Brian Callahan press conference

Monday, Aug. 19

No media access

Schedule after Aug. 19 will be announced at a later date.







MEDIA INFORMATION FOR TRAINING CAMP

CREDENTIALS: Media credentials for training camp are required for access to Ascension Saint Thomas Sports Park. All credential requests must be submitted through an online application process at a link provided by the football communications department. Email kaylee.connors@titans.nfl.com for more information.

Separate credentials are issued for training camp and Titans games. Approval for one category does not guarantee approval for another.

TRAINING CAMP CREDENTIAL APPLICATIONS MUST BE SUBMITTED PRIOR TO A MEDIA OUTLET'S ARRIVAL AT CAMP. SAME-DAY REQUESTS WILL NOT BE HONORED.

PARKING AND MEDIA WORKROOM AT ASCENSION SAINT THOMAS SPORTS PARK: Parking at Ascension Saint Thomas Sports Park is extremely limited. Please make contact with Titans media relations prior to coming to practice to receive instructions. Media arriving at training camp without prearrangements through the football communications staff are likely to be denied parking.

The media workroom inside Ascension Saint Thomas Sports Park is located on the second floor. The workroom will be open on days the media is invited to cover practice and/or a press conference. Food is provided but only available to the working media.

Stand-ups on the field are permitted following practice and media availability, but otherwise media members will be asked to clear the field and return to the media workroom. Access to the field at other times must be prearranged with the football communications staff.

INTERVIEW POLICY DURING TRAINING CAMP: During training camp, head coach Brian Callahan and players typically are made available to speak with the media following practice sessions. Callahan will address the media at the podium on assigned days at the conclusion of practice, followed by player availability. On days Callahan does not speak at the podium, players will be available immediately coming off the practice field. Select players also will be made available at the podium. Coordinators and assistant coaches are available for interviews on days that are predetermined and announced by the football communications department. In accordance with the NFL's media access policy, the locker room will be open to the media on a regular basis prior to the start of the regular season.

LIVE UPDATES, SOCIAL MEDIA AND PHOTOGRAPHY: During training camp sessions, reporters are limited in shooting photos and videos to the beginning portions of practice—generally the stretch and individual periods, or to specific periods as directed by the media relations staff. During this time, live reporting on practice is allowed. However, live streaming in any format is not permitted at any practice, per NFL rules.

If a practice is <u>open to the public</u>, periodic live textual reports following stretch and individual periods are permitted throughout the remainder of practice (no photos or videos). Live streaming of the practice is not allowed.

If a practice is <u>closed to the public</u>, once the stretch and individual periods are finished and shooting has ended, reportable information observed for the remainder of the session must not be posted until the conclusion of practice.

Within reports from practice, observations on general team and individual performances are allowed. However, reporting on items related to competitive advantage is prohibited, such as positional rotation and scheme-related observations. Media also must not report specifics of conversations between players and coaches overheard on the practice field.

This policy includes, but is not limited to, website articles, social media posts, call-ins to radio stations, video reports and text messaging.

During practice, all media members are asked to stay within the boundaries on the practice field designated by the football communications staff—typically the outer boundaries of the field. Walking on or through the practice areas is prohibited.

CONTACT INFORMATION

Titans Practice Facility/Training Camp Site: Ascension Saint Thomas Sports Park 460 Great Circle Road Nashville, TN 37228

Nissan Stadium: One Titans Way Nashville, TN 37213

Media Resources: www.TennesseeTitans.com/media

Phone:

(615) 565-4000 (main) (615) 565-4100 (media relations) (615) 565-4200 (ticket office)

Titans Communications:

Kate Guerra

Vice President of Communications & Corporate Affairs Kate.Guerra@titans.nfl.com

Robbie Bohren

Vice President of Football Communications Robbie.Bohren@titans.NFL.com

Jim Wyatt

Senior Writer/Editor

Jim.Wyatt@titans.nfl.com

Dwight Spradlin

Director of Football Communications
Dwight.Spradlin@titans.NFL.com

Jared Puffer

Associate Director of Football Communications Jared.Puffer@titans.NFL.com

Kaylee Connors

Coordinator of Football Communications

Kaylee.Connors@titans.nfl.com

Travis McDaniel

Football Communications Assistant

Travis.McDaniel@titans.nfl.com

Savanna Howie

Manager of Communications & Corporate Communications Savanna.Howie@titans.nfl.com







NISSAN STADIUM GAMEDAY MEDIA INFORMATION

MEDIA RELATIONS CONTACTS

Titans Media Relations (Press Box Seats 1-7): (615) 565-4450 Robbie Bohren, Vice President, Football Communications

Dwight Spradlin, Director of Football Communications

Jared Puffer, Associate Director of Football Communications (Field Contact)

Kaylee Connors, Coordinator of Football Communications

Travis McDaniel, Football Communications Assistant (Media Will Call) Visiting Team Media Relations (Press Box Seats 29-32): (615) 565-4452

DIRECTIONS TO NISSAN STADIUM

FROM AIRPORT TO NISSAN STADIUM (APPROXIMATELY 15 MINUTES): Take I-40 West toward Nashville/Memphis to I-24 West (before downtown). Exit at James Robertson Parkway (Exit 48). Turn left at first light (Interstate Drive). Turn right on Woodland Street. Nissan Stadium will be on the left. Follow signs to parking lot ("M" lot on northwest corner/river side of stadium).

NISSAN STADIUM MEDIA WILL CALL/MEDIA ENTRANCE

The media will call window and media entrance are located in the northwest corner of Nissan Stadium near Gate 6. The media will call window opens three hours prior to kickoff.

FIELD MEDIA VESTS

All members of the media with field access during the game must wear a media vest. Still and video photographers will be issued tan vests, while team-affiliated photographers and videographers (scoreboard, social, coaches' shows, etc.) will be issued gray vests. Additionally, media with in-game field access will be issued an armband. All vests and armbands must be obtained prior to each game at the checkin table. Vest check-in is located on the third-floor landing near the press box. All vests must be returned at the conclusion of the game to Titans personnel or to the vest check-in table.

NISSAN STADIUM PRESS BOX INTERNET ACCESS

Wireless internet access is available free of charge in the Nissan Stadium press box. The login information will be available upon arrival in the press box. A limited number of ethernet lines also are available. Accessing the wireless network works the same in the Nissan Stadium press box as it does in most areas with free connectivity. Titans staff may be able to assist in a limited manner, but you should first contact your company's I.T. department with any questions.

FROM NISSAN STADIUM PRESS BOX TO INTERVIEW ROOMS

Take the press box elevator (Level 3) to field level (Level 1). The Titans interview room is immediately on the right. Turn left and continue straight along the concourse to reach the visiting team's interview room (white line).

POSTGAME POLICIES

Reporters with press box credentials will not be allowed on the field during pre-game activities or during the game itself. Press box credentials do NOT provide access to the field at the two-minute warning in the fourth quarter. Media will be allowed to gather in the Titans interview room to watch the end of the game or remain in the press box to make the short walk down to the field level at the conclusion of the game. Interviews with Titans players are not permitted on the field following the game. The press conference will begin approximately 10 minutes following the conclusion of the game and will be held in the interview room across from the Titans locker room. Key players also will be brought to the interview room. Simultaneously, the locker room will open to credentialed media members with a working function. The press conference audio will be played live over the press box speakers.

POSTGAME QUOTES

Quotes from each team's head coach and key players will be transcribed and distributed throughout the Nissan Stadium press box following the game. The quotes also will be available at www.TennesseeTitans.com/media.

POOL REPORTS

Pool reporters are assigned by the Pro Football Writers of America. Requests for pool reports with game officials must be made in advance through the home team's media relations. Interviews will be conducted virtually. Pool reports will be recorded, transcribed and then distributed in the press box.

EXITING NISSAN STADIUM

FROM NISSAN STADIUM PRESS BOX TO STADIUM EXIT: Cross the press box catwalk to the third floor lobby. Take the stairs or elevator one floor down to Level 2. Exit through the doors and walk right to get to the "M" lot.

FROM NISSAN STADIUM TO AIRPORT (APPROXIMATELY 15 MINUTES): Take I-24 East toward Chattanooga to I-40 East toward Knoxville. The airport is at Exit 216A.

NISSAN STADIUM PARKING AND MEDIA ENTRANCE

The media will call window and media entrance are located in the northwest corner of Nissan Stadium near Gate 6. The media will call window opens three hours prior to kickoff. Photographers' vests can be picked up near the entrance to the press box on Level 3.







					202	23 N	FL D	IVISIO	DNAL STANDINGS								
AFC East	W	L	Т	Pct	Home	Road	Conf	Div	NFC East	W	L	Т	Pct	Home	Road	Conf	Div
y-Buffalo Bills	11	6	0	.647	7-2-0	4-4-0	7-5-0	4-2-0	y-Dallas Cowboys	12	5	0	.706	8-0-0	4-5-0	9-3-0	5-1-0
x-Miami Dolphins	11	6	0	.647	7-2-0	4-4-0	7-5-0	4-2-0	x-Philadelphia Eagles	11	6	0	.647	6-2-0	5-4-0	7-5-0	4-2-0
New York Jets	7	10	0	.412	4-5-0	3-5-0	4-8-0	2-4-0	New York Giants	6	11	0	.353	4-4-0	2-7-0	5-7-0	3-3-0
New England Patriots	4	13	0	.235	1-8-0	3-5-0	4-8-0	2-4-0	Washington Commanders	4	13	0	.235	1-7-0	3-6-0	2-10-0	0-6-0
AFC North	w	L	Т	Pct	Home	Road	Conf	Div	NFC North	w	L	т	Pct	Home	Road	Conf	Div
z-Baltimore Ravens	13	4	0	.765	6-3-0	7-1-0	8-4-0	3-3-0	y-Detroit Lions	12	5	0	.706	6-2-0	6-3-0	8-4-0	4-2-0
x-Cleveland Browns	11	6	0	.647	8-1-0	3-5-0	8-4-0	3-3-0	x-Green Bay Packers	9	8	0	.529	5-3-0	4-5-0	7-5-0	4-2-0
x-Pittsburgh Steelers	10	7	0	.588	5-4-0	5-3-0	7-5-0	5-1-0	Minnesota Vikings	7	10	0	.412	2-6-0	5-4-0	6-6-0	2-4-0
Cincinnati Bengals	9	8	0	.529	6-3-0	3-5-0	4-8-0	1-5-0	Chicago Bears	7	10	0	.412	5-3-0	2-7-0	6-6-0	2-4-0
AFC South	W	L	Т	Pct	Home	Road	Conf	Div	NFC South	w	L	Т	Pct	Home	Road	Conf	Div
y-Houston Texans	10	7	0	.588	6-3-0	4-4-0	7-5-0	4-2-0	y-Tampa Bay Buccaneers	9	8	0	.529	4-4-0	5-4-0	7-5-0	4-2-0
Jacksonville Jaguars	9	8	0	.529	4-5-0	5-3-0	6-6-0	4-2-0	New Orleans Saints	9	8	0	.529	5-3-0	4-5-0	6-6-0	4-2-0
Indianapolis Colts	9	8	0	.529	4-5-0	5-3-0	7-5-0	3-3-0	Atlanta Falcons	7	10	0	.412	5-3-0	2-7-0	4-8-0	3-3-0
Tennessee Titans	6	11	0	.353	5-4-0	1-7-0	4-8-0	1-5-0	Carolina Panthers	2	15	0	.118	2-6-0	0-9-0	1-11-0	1-5-0
AFC West	w	L	Т	Pct	Home	Road	Conf	Div	NFC West	w	L	Т	Pct	Home	Road	Conf	Div
y-Kansas City Chiefs	11	6	0	.647	5-4-0	6-2-0	9-3-0	4-2-0	z-San Francisco 49ers	12	5	0	.706	5-3-0	7-2-0	10-2-0	5-1-0
Las Vegas Raiders	8	9	0	.471	6-3-0	2-6-0	6-6-0	4-2-0	x-Los Angeles Rams	10	7	0	.588	5-3-0	5-4-0	8-4-0	5-1-0
Denver Broncos	8	9	0	.471	5-4-0	3-5-0	5-7-0	3-3-0	Seattle Seahawks	9	8	0	.529	5-3-0	4-5-0	7-5-0	2-4-0
Los Angeles Chargers	5	12	0	.294	2-7-0	3-5-0	3-9-0	1-5-0	Arizona Cardinals	4	13	0	.235	2-6-0	2-7-0	3-9-0	0-6-0

x - Clinched Playoffs; y - Clinched Division; z - Clinched Home Field

TITANS OFFENSIVE AND	DEFENSIVE RANKINGS BY	THE WEEK AND BY	THE SEASON

2023 S	asson	NI	L OFFEN	SE	Ι ΛΕ	C OFFEN	SE	2023 S	oason .	NE	L DEFENS	SF.	Ι ΛΙ	C DEFEN	SF
zuzs s Week	Opp.	Tot	Rush	Pass	Tot	Rush	Pass	Week	Opp.	Tot	Rush	Pass	Tot	Rush	SE Pass
1	at NO	14	12	17	7	5	10	1	at NO	23	5	26	10	3	13
2	LAC	21	11	22	11	5	13	2	LAC	20	3T	28	9	1	14
3	at Cle	30	25T	29	14	12	14	3	at Cle	17	5	27	7	2	14
3 4	Cin	28	251 15	29 28	13	8	14	4	Cin	17	4	23	6	1	11
		20 24			-			1			9		6	-	
5	at Ind		18	28	11	10	14	5	at Ind	15	-	23	1 -	4	11
6	Bal	26	17	29	12	10	14	6	Bal	18	13	21	7	5	10
7	Bye	28	19	30	13	11	14	7	Bye	17	14	22	7	6	11
8	Atl	24	13	29	11	6	14	8	Atl	22	16	19	10	7	9
9	at Pit	23	12	26	11	6	13	9	at Pit	20	19	16	10	10	8
10	at TB	27	16	27T	13	8	14	10	at TB	19	16	17	9	8	8
11	at Jax	27	18	27	13	10	14	11	at Jax	22	18	20	11	10	10
12	Car	28T	21T	26	14T	11	13	12	Car	17	15	18	8	8	10
13	Ind	26	17	27	12	9	14	13	Ind	17	13	22	8	6	11
14	at Mia	25	18	24	12	9	12	14	at Mia	17	14	22	9	7	11
15	Hou	26	18	24	12	8	12	15	Hou	19	17	22	10	9	11
16	Sea	27	17	26	13	8	14	16	Sea	17	14	18	9	7	10
17	at Hou	27	18	28	13	8	15	17	at Hou	17	14	16	9	7	9
18	Jax	28	17	29	14	7	15	18	Jax	18	13	18	10	6	11
inal re	egular sea	son offer	sive rank	inas:				Final re	egular sea	son defe	nsive rank	inas:			
	n 2023	28	17	29	14	7	15	Titans i	_	18	13	18	10	6	11
	n 2022	30	13	30	15	4	16	Titans i		23	1	32	13	1	16
	n 2021	17	5	24	9	4	13	Titans i		12	2	25	5	2	12
	n 2020	2T	2	23	2T	2	10	Titans i		28	19	29	14	9	16
	n 2019	12	3	21	5	2	9	Titans i		21	12	24	11	7	13
	n 2018	25	7	29	11	3	14	Titans i		8	18	6	5	8	4
	n 2017	23	, 15	23	9	8	11	Titans i		13	4	25	5	1	12
	n 2016	11	3	25	5	2	11	Titans i		20	2	30	11	1	16
	n 2015	30	25	25T	16	10	14	Titans i		12	18	7	8	12	3
		29	25 26	231	14	14	11	Titans i		27	31	7 15	16	15	9
	n 2014							1					_		
	n 2013	22	14	21	11	7	11	Titans i		14	20	11	8	8	6
	n 2012	26	21	22	12	10	11	Titans i		27	24	26	15	11	14
Γitans i		17	31	12	8	16	5	Titans i		18T	24	14	11	11	10
	n 2010	27	17	25	15	10	13	Titans i		26	20	29	13	10	14
	n 2009	12	2	23	6	2	10	Titans i		28	11T	31	14	5T	16
	n 2008	21	7	27	10	3	12	Titans i		7	6	9	3	3	4
ītans i	n 2007	21	5	27	10	3	14	Titans i		5	5	10	4	3	9
	n 2006	27	5	30	12	3	15	Titans i		32	30	27	16	15	15
Γitans i	n 2005	17	23	9	10	12	5	Titans i	n 2005	19	22	17	10	11	7
Titans i	n 2004	11	14	10	6	10	5	Titans i	n 2004	27	18	26	13	11	12
Titans i	n 2003	8	26	5	4	14	3	Titans i	n 2003	12	1	30	9	1	15
Titans i	n 2002	17	11	20	9	7	11	Titans i	n 2002	10	2	25	5	2	13
Titans i	n 2001	8	12	8T	5	8	4	Titans i	n 2001	25	5	31	15	3	16
	n 2000	14	7	16	8	6	8	Titans i		1	3	1	1	2	1
						~									





TENNES	SEE	TI	ΙΑΙ	IS C) FEI	=NS	IVE	ΑN	ID I	DEE	EN:	SIVI	E SI	ΓΑΤ	S. 1	999	9-2	02	3 (B	EG	ULA	AR S	SEA	sol	N)_
TENNESSEE TITANS OFFENSIVE AND DEFENSIVE STATS, 1999–2023 (REGULAR SEASON) 1999–2023 TITANS - OFFENSE																									
OFFENSE	2023	2022	2021	2020	2019	2018	2017	2016	2015	2014	2013	2012	2011	2010	2009	2008	2007	2006	2005	2004	2003	2002	2001	2000	1999
GAMES (Won-Lost)	6-11	7-10	12-5	11-5	9-7	9-7	9-7	9-7	3-13	2-14	7-9	6-10	9-7	6-10	8-8	13-3	10-6	8-8	4-12	5-11	12-4	11-5	7-9	13-3	13-3
FIRST DOWNS	298	277	362	381	317	289	290	322	298	258	311	260	281	252	288	268	306	261	279	308	310	312	288	299	294
Rushing	103	104	134	142	104	106	97	115	66	75	103	70	71	73	115	108	118	105	72	85	84	112	87	107	109
Passing	158	153	194	203	177	156	157	175	195	159	172	166	185	155	154	143	171	133	191	200	211	182	179	167	167
Penalty	37	20	34	36	36	27	36	32	37	24	36	24	25	24	19	17	17	23	16	23	15	18	22	25	18
YDS GAINED (tot)	4,913	5,045	5,822	6,343	5,805	4,998	5,024	5,728	4,988	4,859	5,390	5,010	5,361	4,834	5,623	5,018	4,987	4,810	5,122	5,487	5,501	5,272	5,352	5,350	5,296
Avg per Game	289.0	296.8	342.5	396.4	362.8	312.4	314.0	358.0	311.8	303.7	336.9	313.1	335.1	302.1	351.4	313.6	311.7	300.6	320.1	342.9	343.8	329.5	334.5	334.4	331.0
RUSHING (net)	1,846	2,131	2,404	2,690	2,223	2,023	1,833	2,187	1,485	1,447	1,894	1,687	1,438	1,727	2,592	2,199	2,109	2,214	1,525	1,871	1,623	1,952	1,794	2,085	1,811
Avg per Game	108.6	125.4	141.4	168.1	138.9	126.4	114.6	136.7	92.8	90.4	118.4	105.4	89.9	107.9	162.0	137.4	131.8	138.4	95.3	116.9	101.4	122.0	112.1	130.3	113.2
Rushes	444	487	551	521	445	454	443	476	371	356	462	378	376	406	499	508	543	469	397	420	486	511	468	546	459
Yards per Rush	4.2	4.4	4.4	5.2	5.0	4.5	4.1	4.6	4.0	4.1	4.1	4.5	3.8	4.3	5.2	4.3	3.9	4.7	3.8	4.5	3.3	3.8	3.8	3.8	3.9
PASSING (net)	3,067	2,914	3,418	3,653	3,582	2,975	3,191	3,541	3,503	3,412	3,496	3,323	3,923	3,107	3,031	2,819	2,878	2,596	3,597	3,616	3,878	3,320	3,558	3,265	3,485
Avg per Game	180.4	171.4	201.1	228.3	223.9	185.9	199.4	221.3	218.9	213.3	218.5	207.7	245.2	194.2	189.4	176.2	179.9	162.3	224.8	226.0	242.4	207.5	222.4	204.1	217.8
Passes Att.	494	456	535	485	448	437	496	504	551	513	533	540	584	474	476	453	464	447	594	589	502	500	515	462	527
Completed	304	285	359	316	297	293	306	307	342	299	328	318	353	273	271	265	288	226	358	356	315	306	307	286	304
Pct Completed	61.5	62.5	67.1	65.2	66.3	67.0	61.7	60.9	62.1	58.3	61.5	58.9	60.4	57.6	56.9	58.5	62.1	50.6	60.3	60.4	62.7	61.2	59.6	61.9	57.7
Yards Gained	3,512	3,227	3.745	3,826	3,956	3,255	3,394	3,720	3,893	3,738	3,710	3,577	4.113	3,278	3,104	2,902	3,077	2,748	3,797	3,933	4,031	3,441	3,867	3,430	3,622
Sacked	64	49	3,743 47	25	56	47	35	28	54	50	37	39	24	27	15	12	30	2,740	3,797	3,933	25	21	43	28	25
Yards Lost	_				374			179			1														
	445	313	327	173 7		280	203		390	326	214	254	190	171	73 15	83	199	152	200	317	153 9	121	309	165	137
Had intercepted	11	11	14	-	8	12	17	11	17	16	16	16	14	15	15	9	17	19	14	19	1 -	15	17	16	13
Yards Opp Ret	101	179	252	81	204	219	262	203	263	214	132	260	167	120	121	88	116	250	293	306	264	179	163	236	227
Opp TDs on Int	1	1	0	0	0	1	2	3	3	1	1	4	3	1	0	0	0	2	4	2	3	2	2	3	2
PUNTS	80	90	58	50	78	75	75	77	88	89	79	83	86	77	69	87	73	88	78	79	71	66	85	76	90
Avg Yards	50.1	53.1	44.3	45.1	47.1	46.4	49.7	44.2	47.4	46.3	42.9	46.4	43.6	42.9	43.4	42.8	41.9	42.7	43.2	42.9	43.9	41.3	42.0	40.8	42.5
UNT RETURNS	42	36	30	23	22	27	36	30	38	30	31	31	47	27	33	34	42	37	45	40	37	28	36	53	40
Avg Return	7.9	8.4	9.8	9.0	7.7	8.8	8.5	7.9	8.1	6.9	7.7	15.3	10.4	12.2	6.7	9.7	8.7	12.6	9.3	4.3	11.6	7.8	7.8	12.7	9.0
Returned for TD	0	0	0	0	0	0	0	0	0	0	0	3	1	1	0	0	0	3	1	0	1	0	0	1	1
ICKOFF RETURNS	18	37	40	38	30	23	28	33	33	48	44	63	32	64	69	52	52	79	70	79	68	50	71	47	56
Avg Return	20.7	21.4	19.5	20.2	21.3	32.0	22.1	19.1	20.6	23.4	24.9	23.6	26.0	24.3	20.5	25.4	21.1	23.2	24.2	19.7	19.1	19.6	19.9	26.1	18.6
Returned for TD	0	0	0	1	0	1	0	0	0	0	0	1	1	1	0	0	0	0	0	0	0	0	1	0	0
PENALTIES	110	111	103	86	99	82	85	110	93	111	101	106	104	128	98	108	101	94	125	110	110	112	119	107	114
Yards Penalized	882	956	973	783	932	727	785	1,012	779	961	900	847	960	1,040	821	855	773	803	1,002	923	887	891	1,025	870	1,069
UMBLES BY	19	23	25	15	21	18	10	17	25	23	27	21	17	22	27	18	32	29	27	33	24	20	18	24	17
Fumbles Lost	9	12	11	5	9	6	8	7	16	10	9	12	8	14	16	8	17	7	12	12	12	10	11	14	9
Opp Fumbles	19	19	21	21	16	14	23	12	16	7	24	15	20	25	20	28	26	19	20	22	21	22	21	39	39
Opp Fum Lost	8	6	6	8	9	6	9	6	8	4	12	5	12	8	7	11	12	11	11	12	13	11	11	13	24
POSS. TIME (avg)	29:14	29:16	32:40	28:28	28:31	29:28	29:51	30:32	29:25	27:31	30:00	27:18	27:52	25:54	28:27	29:09	31:38	27:17	31:13	31:40	32:52	32:47	31:29	33:48	31:30
OUCHDOWNS					54	34					_					_					_				
	31	34	49	62			33	46	37	28	41	36	34 8	40	39	41	28	36	33	41	48	42	39	38	46
Rushing	16	16	23	26	21	15	18	16	10	6	16	10		13	19	24	17	15	8	12	11	16	12	14	19
Passing	14	16	22	33	29	16	14	29	25	20	22	17	22	24	16	13	9	13	20	27	30	22	23	18	23
Returns	1	2	4	3	4	3	1	1	2	2	3	9	4	3	4	4	2	8	5	2	7	4	4	6	4
XTRA-PT KICKS	28/30	32/33	43/47	51/53	50/52	28/31	31/33	39/41	29/31	27/27	41/41	35/35	34/34	38/38	37/37	40/40	28/28	32/32	30/32	39/39	43/44	36/36	34/35	37/38	43/43
-PT CONVERSIONS	1/1	1/1	2/2	4/7	1/2	0/1	0/0	0/5	3/5	0/1	0/0	1/1	0/0	1/2	1/2	1/1	0/0	3/3	0/1	1/2	3/4	2/6	3/4	0/0	1/3
IELD GOALS/FGA	29/30	20/24	26/32	20/28	8/18	26/30	35/42	22/24	14/16	19/22	25/29	25/31	29/32	24/26	27/32	29/33	35/39	22/28	23/29	19/27	32/37	25/31	20/28	27/33	21/25
OINTS SCORED	305	298	419	491	402	310	334	381	299	254	362	330	325	356	354	375	301	324	299	344	435	367	336	346	392
URNOVER DIFF.	-6	-3	-3	+11	+6	-1	-4	0	-14	-10	0	-4	+1	-4	-4	+14	0	+2	-6	-1	+13	+4	-4	0	+19
										1999–20	023 TIT	ANS - <u>C</u>	EFENS	<u>SE</u>											
EFENSE	2023	2022	2021	2020	2019	2018	2017	2016	2015	2014	2013	2012	2011	2010	2009	2008	2007	2006	2005	2004	2003	2002	2001	2000	1999
OINTS ALLOWED	367	359	354	439	331	303	356	378	423	438	381	471	317	339	402	234	297	400	421	439	324	324	388	191	324
PP FIRST DOWNS	334	339	331	391	335	298	323	324	317	357	329	358	324	356	323	276	268	329	294	318	275	297	300	215	300
Rushing	103	93	90	113	95	98	68	70	101	119	108	122	111	107	89	81	80	121	89	99	79	75	79	62	81
Passing	189	215	204	247	213	182	231	227	192	211	191	210	187	214	210	166	165	181	180	189	167	197	192	134	193
Penalty	42	31	37	31	27	18	24	27	24	27	30	26	26	35	24	29	23	27	25	30	29	25	29	19	26
PP YARDS GAINED	_															_					_				
	5,697	5,978	,	6,372		5,334	5,248	5,720	5,475		5,407	5,999	5,682		5,850	4,698	4,665			5,724	4,901	4,964	5,515		5,24
Avg per Game	335.1	351.6				333.4	328.0	357.5	342.2	373.0	337.9		355.1	367.7	365.6	293.6	291.6	369.7	319.4	357.8	306.3	310.3		238.4	327.
PP RUSHING(net)	1,831	1,307	1,438	,		1,863	1,420	1,413	1,797	2,195	1,795		2,053	1,851	1,711	1,502	1,478	2,313	1,894	1,917	1,295	1,424		1,390	1,55
Avg per Game	107.7	76.9	84.6	120.8	104.5	116.4	88.8	88.3	112.3	137.2	112.2	127.2	128.3	115.7	106.9	93.9	92.4	144.6	118.4	119.8	80.9	89.0	89.4	86.9	96.9
Rushes	480	390	368	427	415	429	398	356	462	515	446	483	461	474	402	403	369	506	449	421	342	372	405	387	383
Yards per Rush	3.8	3.4	3.9	4.5	4.0	4.3	3.6	4.0	3.9	4.3	4.0	4.2	4.5	3.9	4.3	3.7	4.0	4.6	4.2	4.6	3.8	3.8	3.5	3.6	4.0
PP PASSING(net)	3866	4,671	4,169	4,439	4,080	3,471	3,828	4,307	3,678	3,773	3,612	3,964	3,629	4,032	4,139	3,196	3,187	3,602	3,216	3,807	3,606	3,540	4,084	2,424	3,695

Avg per Game 227.4 274.8 245.2 277.4 255.0 216.9 239.3 269.2 229.9 235.8 225.8 247.8 226.8 252.0 258.7 201.0 237.9 221.3 255.3 151.5 230.9 199.8 199.2 225.1 225.4 Passes Att. Completed 67.8 62.9 64.5 63.2 63.1 66.3 62.4 65.6 66.9 59.5 61.3 63.0 60.8 60.3 58.7 Pct Completed 65.4 67.1 61.0 61.1 63.5 63.7 63.2 63.5 51.9 56.0 Sacked Yards Lost INTERCEPTED BY Yards Returned Returned for TD OPP PUNT RETURNS Avg return 11.3 10.8 10.1 8.6 9.0 9.0 7.0 9.6 12.9 8.1 6.0 10.4 6.1 6.1 7.2 9.1 8.8 8.4 4.5 6.3 9.2 13.9 7.3 5.7 7.4 **OPP KICKOFF RET** 23.3 20.3 23.7 24.4 26.1 24.8 25.0 24.2 20.1 18.8 20.0 24.9 20.9 21.0 Avg return 20.3 22.2 27.8 23.4 22.0 27.2 27.6 22.7 24.1 21.8 22.6 **OPP TOUCHDOWNS** Rushing Passing Returns **PRESEASON WEEK 1**





2023 TENNESSEE TITANS REGULAR SEASON STATISTICS

Won 6, Los	t 11				
Date	W-L	Score	ОТ	Opponent	Attendance
09/10	L	15-16		at New Orleans	70,024
09/17	W	27-24	OT	L.A. Chargers	67,438
09/24	L	3-27		at Cleveland	67,919
10/01	W	27-3		Cincinnati	68,951
10/08	L	16-23		at Indianapolis	65,287
10/15	L	16-24		Baltimore	61,011
10/29	W	28-23		Atlanta	68,008
11/02	L	16-20		at Pittsburgh	65,969
11/12	L	6-20		at Tampa Bay	62,725
11/19	L	14-34		at Jacksonville	67,175
11/26	W	17-10		Carolina	62,493
12/03	L	28-31	OT	Indianapolis	65,262
12/11	W	28-27		at Miami	66,068
12/17	L	16-19	OT	Houston	66,219
12/24	L	17-20		Seattle	60,181
12/31	L	3-26		at Houston	71,517
01/07	W	28-20		Jacksonville	63,744

Statistic	Tenn.	Opp.
Total First Downs	298	334
Rushing	103	103
Passing	158	189
Penalty	37	42
3rd Down: Made/Att	71/212	89/231
3rd Down Pct.	33.5	38.5
4th Down: Made/Att	11/20	12/21
4th Down Pct.	55.0	57.1
Possession Avg.	29:14	30:46
Total Net Yards	4913	5697
Avg. Per Game	289.0	335.1
Total Plays	1002	1096
Avg. Per Play	4.9	5.2
Net Yards Rushing	1846	1831
Avg. Per Game	108.6	107.7
Total Rushes	444	480
Net Yards Passing	3067	3866
Avg. Per Game	180.4	227.4
Sacked/Yards Lost	64/445	45/315
Gross Yards	3512	4181
Att./Completions	494/304	571/387
Completion Pct.	61.5	67.8
Had Intercepted	11	6
Punts/Average	80/50.1	69/46.8
Net Punting Avg.	80/43.0	69/41.5
Penalties/Yards	110/882	98/776
Fumbles/Ball Lost	19/9	19/8
Touchdowns	31	33
Rushing	16	10
Passing	14	20
Returns	1	3

Score By Per	iods	Q1	Q2	Q3	Q4	OT		PTS
Team		58	118	59	64	6	;	305
Opponents		62	97	88	111	9	;	367
Scoring	TD	Rush	Rec	Ret	K-PAT	FG	s	PTS
Folk	0	0	0	0	28/30	29/30	0	115
Henry	12	12	0	0			0	72
Hopkins	7	0	7	0			0	42
Westbrook-Ikhir	ne 3	0	3	0			0	20
Spears	3	2	1	0			0	18
Levis	1	1	0	0			0	6
Molden	1	0	0	1a			0	6
Okonkwo	1	0	1	0			0	6
Simmons	1	0	1	0			0	6
Tannehill	1	1	0	0			0	6
Whyle	1	0	1	0			0	6
Hooker	0	0	0	0			0	2
Team	31	16	14	1	28/30	29/30	0	305
Opponents	33	10	20	3	29/30	46/47	0	367

a - 44-yard INT return vs. Hou (12/17)

2-Pt Conv: Westbrook-Ikhine, TM 1-1, OPP 1-2

Sacks: Autry 11.5, Landry 10.5, Key 6, J. Simmons 5.5, Edmunds 2.5, Al-Shaair 2, McCreary 2, Davidson 1, Gibbens 1, Gipson 1, Johnson 1, Tart 1, **TM 45, OPP 64 FUM/Lost:** Levis 7/4, Tannehill 4/0, Garror 2/2, Moore 1/0, Philips 1/1, Spears 1/0, Stonehouse 1/1, Willis 1/1, Zentner 1/0

Rushing	No.	Yds	Avg	Long	TD			
Henry	280	1167	4.2	69	12			
Spears	100	453	4.5	23	2			
Tannehill	17	74	4.4	23	1			
Levis	25	57	2.3	11	1			
Moore	2	39	19.5	38	0			
Willis	5	21	4.2	11	0			
Burks	5	18	3.6	9	0			
Ward	3	11	3.7	8	0			
Hopkins	2	9	4.5	5	0			
Okonkwo	2	6	3.0	4	0			
Hooker	1	2	2.0	2	0			
Zentner	1	0	0.0	0	0			
Stonehouse	1	-11	-11.0	-11	0			
Team	444	1846	4.2	69	16			
Opponents	480	1831	3.8	56t	10			
Receiving	No.	Yds	Avg	Long	TD			
Hopkins	75	1057	14.1	61t	7			
Okonkwo	54	528	9.8	39	1			
Spears	52	385	7.4	48	1			
Westbrook-Ikhine	28	370	13.2	33t	3			
Henry	28	214	7.6	46	0			
Moore	22	424	19.3	49	0			
Burks	16	221	13.8	70	0			
Philips	15	181	12.1	29	0			
Whyle	9	94	10.4	24	1			
Wesco	1	21	21.0	21	Ö			
Kinsey	1	6	6.0	6	0			
Rader	1	6	6.0	6	0			
Dowell	1	3	3.0	3	0			
Simmons	1	2	2.0	2t	1			
Team	304	3512	11.6	70	14			
Opponents	387	4181	10.8	59t	20			
Оррононко	00.	4101	10.0	001				
Interceptions	No.	Yds	Avg	Long	TD			
		40		40				
Murphy-Bunting	2	12	6.0	10	0			
Murphy-Bunting Molden	2 1	44	6.0 44.0	44t	1			
Murphy-Bunting Molden McCreary	2 1 1	44 18	6.0 44.0 18.0	44t 18	1			
Murphy-Bunting Molden McCreary Hooker	2 1 1 1	44 18 10	6.0 44.0 18.0 10.0	44t 18 10	1 0 0			
Murphy-Bunting Molden McCreary Hooker Edmunds	2 1 1 1	44 18 10 2	6.0 44.0 18.0 10.0 2.0	44t 18 10 2	1 0 0 0			
Murphy-Bunting Molden McCreary Hooker Edmunds Team	2 1 1 1 1 6	44 18 10 2 86	6.0 44.0 18.0 10.0 2.0 14.3	44t 18 10 2 44t	1 0 0 0 1			
Murphy-Bunting Molden McCreary Hooker Edmunds	2 1 1 1	44 18 10 2	6.0 44.0 18.0 10.0 2.0	44t 18 10 2	1 0 0 0			
Murphy-Bunting Molden McCreary Hooker Edmunds Team Opponents Punting	2 1 1 1 6 11 No.	44 18 10 2 86	6.0 44.0 18.0 10.0 2.0 14.3 9.2	44t 18 10 2 44t	1 0 0 0 1 1 TB	In	Lg	
Murphy-Bunting Molden McCreary Hooker Edmunds Team Opponents Punting Stonehouse	2 1 1 1 1 6 11 No.	44 18 10 2 86 101 Yds	6.0 44.0 18.0 10.0 2.0 14.3 9.2 Avg	44t 18 10 2 44t 29 Net 43.9	1 0 0 0 1 1 1 TB	28	74	1
Murphy-Bunting Molden McCreary Hooker Edmunds Team Opponents Punting Stonehouse Zentner	2 1 1 1 6 11 No.	44 18 10 2 86 101 Yds 2812 1115	6.0 44.0 18.0 10.0 2.0 14.3 9.2 Avg 53.1 46.5	44t 18 10 2 44t 29 Net 43.9 41.4	1 0 0 0 1 1 1 TB	28 8	74 64	1 0
Murphy-Bunting Molden McCreary Hooker Edmunds Team Opponents Punting Stonehouse Zenther Folk	2 1 1 1 6 11 No.	44 18 10 2 86 101 Yds 2812 1115 81	6.0 44.0 18.0 10.0 2.0 14.3 9.2 Avg 53.1 46.5 40.5	44t 18 10 2 44t 29 Net 43.9 41.4 39.0	1 0 0 0 1 1 1 TB	28 8 0	74 64 41	1 0 0
Murphy-Bunting Molden McCreary Hooker Edmunds Team Opponents Punting Stonehouse Zentner Folk Team	2 1 1 1 1 6 11 No. 53 24 2 80	44 18 10 2 86 101 Yds 2812 1115 81 4008	6.0 44.0 18.0 10.0 2.0 14.3 9.2 Avg 53.1 46.5 40.5 50.1	44t 18 10 2 44t 29 Net 43.9 41.4 39.0 43.0	1 0 0 0 1 1 1 TB 10 2 0 12	28 8 0 36	74 64 41 74	1 0 0 1
Murphy-Bunting Molden McCreary Hooker Edmunds Team Opponents Punting Stonehouse Zenther Folk	2 1 1 1 6 11 No.	44 18 10 2 86 101 Yds 2812 1115 81	6.0 44.0 18.0 10.0 2.0 14.3 9.2 Avg 53.1 46.5 40.5	44t 18 10 2 44t 29 Net 43.9 41.4 39.0	1 0 0 0 1 1 1 TB	28 8 0	74 64 41	1 0 0
Murphy-Bunting Molden McCreary Hooker Edmunds Team Opponents Punting Stonehouse Zentner Folk Team Opponents	2 1 1 1 6 11 No. 53 24 2 80 69	44 18 10 2 86 101 Yds 2812 1115 81 4008 3231	6.0 44.0 18.0 10.0 2.0 14.3 9.2 Avg 53.1 46.5 40.5 50.1 46.8	44t 18 10 2 44t 29 Net 43.9 41.4 39.0 43.0 41.5	1 0 0 0 1 1 1 TB 10 2 0 12 2	28 8 0 36 26	74 64 41 74	0 0 1
Murphy-Bunting Molden McCreary Hooker Edmunds Team Opponents Punting Stonehouse Zentner Folk Team Opponents Punt Returns	2 1 1 1 6 11 No. 53 24 2 80 69	44 18 10 2 86 101 Yds 2812 1115 81 4008 3231 FC	6.0 44.0 18.0 10.0 2.0 14.3 9.2 Avg 53.1 46.5 50.1 46.8 Yds	44t 18 10 2 44t 29 Net 43.9 41.4 39.0 43.0 41.5	1 0 0 0 1 1 1 TB 10 2 0 12 2	28 8 0 36 26 TD	74 64 41 74	1 0 0 1
Murphy-Bunting Molden McCreary Hooker Edmunds Team Opponents Punting Stonehouse Zentner Folk Team Opponents Punt Returns Garror	2 1 1 1 6 11 No. 53 24 2 80 69	44 18 10 2 86 101 Yds 2812 1115 81 4008 3231 FC	6.0 44.0 18.0 10.0 2.0 14.3 9.2 Avg 53.1 46.5 40.5 50.1 46.8 Yds	44t 18 10 2 44t 29 Net 43.9 41.4 39.0 43.0 41.5 Avg 7.6	1 0 0 0 1 1 1 1 1 1 2 0 12 2 Long 15	28 8 0 36 26 TD	74 64 41 74	1 0 0 1
Murphy-Bunting Molden McCreary Hooker Edmunds Team Opponents Punting Stonehouse Zentner Folk Team Opponents Punt Returns Garror Kinsey	2 1 1 1 6 11 No. 53 24 2 80 69 Ret 21	44 18 10 2 86 101 Yds 2812 1115 81 4008 3231 FC	6.0 44.0 18.0 10.0 2.0 14.3 9.2 Avg 53.1 46.5 40.5 50.1 46.8 Yds	44t 18 10 2 44t 29 Net 43.9 41.4 39.0 43.0 41.5 Avg 7.6 9.1	1 0 0 0 1 1 1 1 1 1 2 0 12 2 Long 15 21	28 8 0 36 26 TD 0	74 64 41 74	1 0 0 1
Murphy-Bunting Molden McCreary Hooker Edmunds Team Opponents Punting Stonehouse Zentner Folk Team Opponents Punt Returns Garror Kinsey K. Jackson	2 1 1 1 6 11 No. 53 24 2 80 69 Ret 21 11 6	44 18 10 2 86 101 Yds 2812 1115 81 4008 3231 FC 5 6 3	6.0 44.0 18.0 10.0 2.0 14.3 9.2 53.1 46.5 40.5 50.1 46.8 Yds 159 100 48	44t 18 10 2 44t 29 Net 43.9 41.4 39.0 43.0 41.5 Avg 7.6 9.1 8.0	1 0 0 0 1 1 1 1 TB 10 2 0 12 2 Long 15 21 14	28 8 0 36 26 TD 0 0	74 64 41 74	1 0 0 1
Murphy-Bunting Molden McCreary Hooker Edmunds Team Opponents Punting Stonehouse Zentner Folk Team Opponents Punt Returns Garror Kinsey K. Jackson Philips	2 1 1 1 6 11 No. 53 24 2 80 69 Ret 21	44 18 10 2 86 101 Yds 2812 1115 81 4008 3231 FC	6.0 44.0 18.0 10.0 2.0 14.3 9.2 Avg 53.1 46.5 40.5 50.1 46.8 Yds	44t 18 10 2 44t 29 Net 43.9 41.4 39.0 43.0 41.5 Avg 7.6 9.1 8.0 5.8	1 0 0 0 1 1 1 1 1 1 2 0 12 2 Long 15 21	28 8 0 36 26 TD 0 0 0	74 64 41 74	1 0 0 1
Murphy-Bunting Molden McCreary Hooker Edmunds Team Opponents Punting Stonehouse Zentner Folk Team Opponents Punt Returns Garror Kinsey K. Jackson	2 1 1 1 6 11 No. 53 24 2 80 69 Ret 21 11 6 4	44 18 10 2 86 101 Yds 2812 1115 81 4008 3231 FC 5 6 3 0	6.0 44.0 18.0 10.0 2.0 14.3 9.2 53.1 46.5 40.5 50.1 46.8 Yds 159 100 48 23	44t 18 10 2 44t 29 Net 43.9 41.4 39.0 43.0 41.5 Avg 7.6 9.1 8.0	1 0 0 0 1 1 1 1 TB 10 2 0 12 2 Long 15 21 14 12	28 8 0 36 26 TD 0 0	74 64 41 74	1 0 0 1
Murphy-Bunting Molden McCreary Hooker Edmunds Team Opponents Punting Stonehouse Zentner Folk Team Opponents Punt Returns Garror Kinsey K. Jackson Philips Team Opponents	2 1 1 1 6 11 No. 53 24 2 80 69 Ret 21 11 6 4 4 42 29	44 18 10 2 86 101 Yds 2812 1115 81 4008 3231 FC 5 6 3 0 14 19	6.0 44.0 18.0 10.0 2.0 14.3 9.2 Avg 53.1 46.5 50.1 46.8 Yds 159 100 48 23 330 328	44t 18 10 2 44t 29 Net 43.9 41.4 39.0 43.0 41.5 Avg 7.6 9.1 8.0 5.8 7.9 11.3	1 0 0 0 1 1 1 1 1 1 2 0 1 2 2 Long 15 21 14 12 21 70	28 8 0 36 26 TD 0 0 0	74 64 41 74	1 0 0 1
Murphy-Bunting Molden McCreary Hooker Edmunds Team Opponents Punting Stonehouse Zentner Folk Team Opponents Punt Returns Garror Kinsey K. Jackson Philips Team Opponents Kickoff Returns	2 1 1 1 6 11 No. 53 24 2 80 69 Ret 21 11 6 4 42 29	44 18 10 2 86 101 Yds 2812 1115 81 4008 3231 FC 5 6 3 0 14 19 Yds	6.0 44.0 18.0 10.0 2.0 14.3 9.2 53.1 46.5 40.5 40.5 40.5 159 100 48 23 330 328 Avg	44t 18 10 2 44t 29 Net 43.9 41.4 39.0 41.5 Avg 7.6 9.1 8.0 5.8 7.9 11.3 Long	1 0 0 0 1 1 1 1 TB 10 2 0 12 2 1 14 12 21 70 TD	28 8 0 36 26 TD 0 0 0	74 64 41 74	1 0 0 1
Murphy-Bunting Molden McCreary Hooker Edmunds Team Opponents Punting Stonehouse Zentner Folk Team Opponents Punt Returns Garror Kinsey K. Jackson Philips Team Opponents Kickoff Returns Spears	2 1 1 1 6 11 No. 53 24 2 80 69 Ret 21 11 6 4 42 29 No.	44 18 10 2 86 101 Yds 2812 1115 81 4008 3231 FC 5 6 3 0 14 19 Yds 270	6.0 44.0 18.0 10.0 2.0 14.3 9.2 53.1 46.5 40.5 50.1 46.8 Yds 159 100 48 23 330 328 Avg 20.8	44t 18 10 2 44t 29 Net 43.9 41.4 39.0 43.0 41.5 Avg 7.6 9.1 8.0 5.8 7.9 11.3 Long 33	1 0 0 0 1 1 1 1 TB 10 2 0 12 2 Long 15 21 14 12 21 70 TD 0	28 8 0 36 26 TD 0 0 0	74 64 41 74	1 0 0 1
Murphy-Bunting Molden McCreary Hooker Edmunds Team Opponents Punting Stonehouse Zentner Folk Team Opponents Punt Returns Garror Kinsey K. Jackson Philips Team Opponents Kickoff Returns Spears Moore	2 1 1 1 6 11 No. 53 24 2 80 69 Ret 21 11 6 4 42 29 No.	44 18 10 2 86 101 Yds 2812 1115 81 4008 3231 FC 5 6 3 0 14 19 Yds	6.0 44.0 18.0 10.0 2.0 14.3 9.2 53.1 46.5 50.1 46.8 Yds 159 100 48 23 330 328 Avg 20.8 22.3	44t 18 10 2 44t 29 Net 43.9 41.4 39.0 43.0 41.5 Avg 7.6 9.1 8.0 5.8 7.9 11.3 Long 33 26	1 0 0 0 1 1 1 TB 10 2 0 12 2 Long 15 21 14 12 21 70 TD 0 0 0	28 8 0 36 26 TD 0 0 0	74 64 41 74	1 0 0 1
Murphy-Bunting Molden McCreary Hooker Edmunds Team Opponents Punting Stonehouse Zentner Folk Team Opponents Punt Returns Garror Kinsey K. Jackson Philips Team Opponents Kickoff Returns Spears Moore Philips	2 1 1 1 6 11 No. 53 24 2 80 69 Ret 21 11 6 4 42 29 No.	44 18 10 2 86 101 Yds 2812 1115 81 4008 3231 FC 5 6 3 0 14 19 Yds	6.0 44.0 18.0 10.0 2.0 14.3 9.2 53.1 46.5 50.1 46.8 Yds 159 100 48 23 330 328 Avg 20.8 22.3 13.0	44t 18 10 2 44t 29 Net 43.9 41.4 39.0 43.0 41.5 Avg 7.6 9.1 8.0 5.8 7.9 11.3 Long 33 26 13	1 0 0 0 1 1 1 1 1 1 2 0 1 2 2 1 1 4 1 2 2 1 7 7 0 TD 0 0 0 0	28 8 0 36 26 TD 0 0 0	74 64 41 74	1 0 0 1
Murphy-Bunting Molden McCreary Hooker Edmunds Team Opponents Punting Stonehouse Zentner Folk Team Opponents Punt Returns Garror Kinsey K. Jackson Philips Team Opponents Kickoff Returns Spears Moore Philips Team	2 1 1 1 6 11 No. 53 24 2 80 69 Ret 21 11 6 4 4 29 No. 13 4 1 13	44 18 10 2 86 101 Yds 2812 1115 81 4008 3231 FC 5 6 3 0 14 19 Yds 270 89 13 372	6.0 44.0 18.0 10.0 2.0 14.3 9.2 53.1 46.5 40.5 50.1 46.8 159 100 48 23 330 328 20.8 22.3 13.0 20.7	44t 18 10 2 44t 29 Net 43.9 41.4 39.0 41.5 Avg 7.6 9.1 8.0 5.8 7.9 11.3 Long 33 26 13 33	1 0 0 0 1 1 1 1 TB 10 2 0 12 2 1 14 12 21 70 TD 0 0 0 0 0	28 8 0 36 26 TD 0 0 0	74 64 41 74	1 0 0 1
Murphy-Bunting Molden McCreary Hooker Edmunds Team Opponents Punting Stonehouse Zentner Folk Team Opponents Punt Returns Garror Kinsey K. Jackson Philips Team Opponents Kickoff Returns Spears Moore Philips	2 1 1 1 6 11 No. 53 24 2 80 69 Ret 21 11 6 4 42 29 No.	44 18 10 2 86 101 Yds 2812 1115 81 4008 3231 FC 5 6 3 0 14 19 Yds	6.0 44.0 18.0 10.0 2.0 14.3 9.2 53.1 46.5 50.1 46.8 Yds 159 100 48 23 330 328 Avg 20.8 22.3 13.0	44t 18 10 2 44t 29 Net 43.9 41.4 39.0 43.0 41.5 Avg 7.6 9.1 8.0 5.8 7.9 11.3 Long 33 26 13	1 0 0 0 1 1 1 1 1 1 2 0 1 2 2 1 1 4 1 2 2 1 7 7 0 TD 0 0 0 0	28 8 0 36 26 TD 0 0 0	74 64 41 74	1 0 0 1
Murphy-Bunting Molden McCreary Hooker Edmunds Team Opponents Punting Stonehouse Zentner Folk Team Opponents Punt Returns Garror Kinsey K. Jackson Philips Team Opponents Kickoff Returns Spears Moore Philips Team	2 1 1 1 6 11 No. 53 24 2 80 69 Ret 21 11 6 4 4 29 No. 13 4 1 13	44 18 10 2 86 101 Yds 2812 1115 81 4008 3231 FC 5 6 3 0 14 19 Yds 270 89 13 372	6.0 44.0 18.0 10.0 2.0 14.3 9.2 53.1 46.5 40.5 50.1 46.8 159 100 48 23 330 328 20.8 22.3 13.0 20.7	44t 18 10 2 44t 29 Net 43.9 41.4 39.0 41.5 Avg 7.6 9.1 8.0 5.8 7.9 11.3 Long 33 26 13 33	1 0 0 0 1 1 1 1 TB 10 2 0 12 2 1 14 12 21 70 TD 0 0 0 0 0	28 8 0 36 26 TD 0 0 0	74 64 41 74	1 0 0 1
Murphy-Bunting Molden McCreary Hooker Edmunds Team Opponents Punting Stonehouse Zentner Folk Team Opponents Punt Returns Garror Kinsey K. Jackson Philips Team Opponents Kickoff Returns Spears Moore Philips Team Opponents	2 1 1 1 6 11 No. 53 24 2 80 69 Ret 21 11 6 4 42 29 No. 13 4 1 18 35	44 18 10 2 86 101 Yds 2812 1115 81 4008 3231 FC 5 6 3 0 14 19 Yds 270 89 13 372 815	6.0 44.0 18.0 10.0 2.0 14.3 9.2 53.1 46.5 50.1 46.8 Yds 159 100 48 23 330 328 Avg 20.8 22.3 13.0 20.7 23.3	44t 18 10 2 44t 29 Net 43.9 41.4 39.0 43.0 41.5 Avg 7.6 9.1 8.0 5.8 7.9 11.3 Long 33 26 13 33 36	1 0 0 0 1 1 1 TB 10 2 0 12 2 Long 15 21 70 TD 0 0 0 0 0 0	28 8 0 36 26 TD 0 0 0	74 64 41 74	1 0 0 1
Murphy-Bunting Molden McCreary Hooker Edmunds Team Opponents Punting Stonehouse Zentner Folk Team Opponents Punt Returns Garror Kinsey K. Jackson Philips Team Opponents Kickoff Returns Spears Moore Philips Team Opponents Field Goals	2 1 1 1 6 11 No. 53 24 2 80 69 Ret 21 11 6 4 42 29 No. 13 4 1 1 18 35	44 18 10 2 86 101 Yds 2812 1115 81 4008 3231 FC 5 6 3 0 14 19 Yds 270 89 13 372 815 20-29	6.0 44.0 18.0 10.0 2.0 14.3 9.2 Avg 53.1 46.5 50.1 46.8 Yds 159 100 48 23 330 328 Avg 20.8 22.3 13.0 20.7 23.3 30-39	44t 18 10 2 44t 29 Net 43.9 41.4 39.0 43.0 41.5 Avg 7.6 9.1 8.0 5.8 7.9 11.3 Long 33 26 13 33 36 40-49	1 0 0 0 1 1 1 TB 10 2 0 12 2 Long 15 21 14 12 21 70 TD 0 0 0 0 0 0 0 0 0 0 0 0 0 0 0 0 0 0	28 8 0 36 26 TD 0 0 0	74 64 41 74	1 0 0 1
Murphy-Bunting Molden McCreary Hooker Edmunds Team Opponents Punting Stonehouse Zentner Folk Team Opponents Punt Returns Garror Kinsey K. Jackson Philips Team Opponents Kickoff Returns Spears Moore Philips Team Opponents Field Goals Folk	2 1 1 1 6 11 No. 53 24 2 80 69 Ret 21 11 6 4 4 22 29 No. 13 4 1 18 35	44 18 10 2 86 101 Yds 2812 1115 81 4008 3231 FC 5 6 3 0 14 19 Yds 270 89 13 372 815 20-29 9/9	6.0 44.0 18.0 10.0 2.0 14.3 9.2 Avg 53.1 46.5 50.1 46.8 Yds 159 100 48 23 330 328 Avg 20.7 23.3 30-39 9/9	44t 18 10 2 44t 29 Net 43.9 41.4 39.0 41.5 Avg 7.6 9.1 8.0 5.8 7.9 11.3 Long 33 26 13 33 36 40-49 6/6	1 0 0 0 1 1 1 1 TB 10 2 0 12 2 2 Long 15 14 12 21 70 0 0 0 0 0 0 50+ 5/6	28 8 0 36 26 TD 0 0 0	74 64 41 74	1 0 0 1

 $Folk: (50G,27G,31G,45G,29G)(33G,41G)(44G)(53G,35G)(27G,53G,34G) \\ (26G,27G,38G)()(36G,36G,48G) (38G,51N,27G)()(53G)(24G,46G)(28G,23G)(45G) \\$

(28G,27G,38G)()(30G,30G,40G) (36G,511,1.2 G)(,105G,711,1.2 G)(,105G,711,1.

Passing	Att	Cmp	Yds	Cmp%	Yds/Att	TD	TD%	Int	Int%	Long	Sack/Lost	Rating
Levis	255	149	1808	58.4	7.09	8	3.1	4	1.6	61t	28/185	84.2
Tannehill	230	149	1616	64.8	7.03	4	1.7	7	3.0	70	32/230	78.5
Willis	5	4	74	80.0	14.80	0	0.0	0	0.0	48	4/30	118.8
Henry	3	2	14	66.7	4.67	2	66.7	0	0.0	12t	0/0	116.7
Hopkins	1	0	0	0.0	0.00	0	0.0	0	0.0		0/0	39.6
Team	494	304	3512	61.5	7.11	14	2.8	11	2.2	70	64/445	83.2
Opponents	571	387	4181	67.8	7.32	20	3.5	6	1.1	59t	45/315	96.4





2023 TENNESSEE TITANS REGULAR SEASON DEFENSIVE STATISTICS

	1	ACKLE	S	SAC	CKS	ı			INTER	CEPTIC	ONS		F	UMBLE	S
PLAYER	Tot	Solo	Asst	Sk	Yds	QBP	TFL	No	Yds	Lg	TD	PD	FF	FR	Yds
Al-Shaair, Azeez	163	84	79	2.0	2.0	11	9	0	0	0	0	4	0	1	0
Gibbens, Jack	92	54	38	1.0	9.0	7	3	0	0	0	0	3	0	0	0
McCreary, Roger	86	62	24	2.0	25.0	4	7	1	18	18	0	6	1	0	0
Hooker, Amani	80	65	15	0.0	0.0	2	3	1	10	10	0	7	0	0	0
Molden, Elijah	72	46	26	0.0	0.0	4	1	1	44	44t	1	4	1	1	1
Landry III, Harold	70	45	25	10.5	72.5	48	14	0	0	0	0	0	0	0	0
Murphy-Bunting, Sear	n 57	42	15	0.0	0.0	3	3	2	12	10	0	8	2	1	5
Autry, Denico	50	30	20	11.5	87.5	58	12	0	0	0	0	4	2	0	0
Byard, Kevin	47	30	17	0.0	0.0	1	0	0	0	0	0	0	0	1	0
Fulton, Kristian	46	37	9	0.0	0.0	0	2	0	0	0	0	5	0	0	0
Simmons, Jeffery	44	30	14	5.5	37.0	38	11	0	0	0	0	1	1	1	2
Wallace, K'Von	42	33	9	0.0	0.0	1	0	0	0	0	0	2	0	0	0
Avery, Tre	31	27	4	0.0	0.0	0	2	0	0	0	0	2	0	0	0
Key, Arden	30	17	13	6.0	43.0	57	4	0	0	0	0	2	2	0	0
Johnson, Jaleel	24	11	13	1.0	5.0	2	0	0	0	0	0	0	1	0	0
Garror, Eric	22	19	3	0.0	0.0	2	1	0	0	0	0	2	0	0	0
Peko, Kyle	22	12	10	0.0	0.0	5	2	0	0	0	0	1	0	0	0
Tart, Teair	21	15	6	1.0	7.0	12	7	0	0	0	0	0	0	0	0
Rice, Monty	17	8	9	0.0	0.0	0	1	0	0	0	0	0	0	0	0
Reese IV, Otis	16	8	8	0.0	0.0	0	0	0	0	0	0	0	0	0	0
Weaver, Rashad	16	8	8	0.0	0.0	6	4	0	0	0	0	1	0	0	0
Edmunds, Terrell	15	12	3	2.5	11.0	5	2	1	2	2	0	2	0	0	0
Davidson, Marlon	10	6	4	1.0	8.0	4	2	0	0	0	0	0	0	0	0
Jones, Naquan	8	0	8	0.0	0.0	4	0	0	0	0	0	0	0	0	0
McLendon, TK	8	3	5	0.0	0.0	2	0	0	0	0	0	0	0	1	0
Brown, Mike	7	5	2	0.0	0.0	1	0	0	0	0	0	1	0	0	0
Coburn, Keondre	7	2	5	0.0	0.0	3	0	0	0	0	0	0	0	0	0
Gipson, Trevis	6	1	5	1.0	8.0	6	0	0	0	0	0	0	1	0	0
Wallow, Garret	6	5	1	0.0	0.0	0	0	0	0	0	0	0	0	0	0
Bohanna, Quinton	4	2	2	0.0	0.0	0	0	0	0	0	0	0	0	0	0
Blacklock, Ross	2	1	1	0.0	0.0	3	0	0	0	0	0	0	0	0	0
Campbell, Chance	2	1	1	0.0	0.0	0	0	0	0	0	0	0	0	0	0
Carter, Shyheim	2	1	1	0.0	0.0	0	0	0	0	0	0	0	0	0	0
Jackson, Matthew	1	0	1	0.0	0.0	0	0	0	0	0	0	0	0	0	0
Vildor, Kindle	1	1	0	0.0	0.0	0	0	0	0	0	0	0	0	0	0
Stallworth, Taylor	0	0	0	0.0	0.0	1	0	0	0	0	0	0	0	0	0
TEAM TOTALS:	1,127	723	404	45.0	315.0	290	90	6	86	44	1	55	11	6	8

2023 TITANS SPECIAL TEAMS STATISTICS

	TACKLES			FUM	BLES	BLOCKS			
PLAYER	Tot	Solo	Asst	FF	FR	PAT	FG	PUNT	
Kendall, Anthony	9	5	4	0	0	0	0	0	
Rice, Monty	9	6	3	0	0	0	0	0	
Gifford, Luke	6	3	3	0	0	0	0	0	
Edmunds, Terrell	5	2	3	0	0	0	0	0	
Jackson, Matthew	5	3	2	0	0	0	0	0	
Reese IV, Otis	5	4	1	0	0	0	0	0	
Hooker, Amani	4	3	1	1	1	0	0	0	
Rader, Kevin	4	2	2	0	0	0	0	0	
Wallace, K'Von	4	3	1	0	0	0	0	0	
Weaver, Rashad	4	3	1	0	0	0	0	0	
Domann, Jojo	3	1	2	0	0	0	0	0	
Dowell, Colton	3	2	1	0	0	0	0	0	
Gibbens, Jack	3	1	2	0	0	0	0	0	
Avery, Tre	2	1	1	0	0	0	0	0	
Chestnut, Julius	2	1	1	0	0	0	0	0	
Jones, Joe	2	0	2	0	0	0	0	0	
Moore, Chris	2	1	1	1	0	0	0	0	
Murphy, Caleb	2	1	1	0	0	0	0	0	
Campbell, Chance	1	0	1	0	0	0	0	0	
Carter, Shyheim	1	0	1	0	0	0	0	0	
Cox, Morgan	1	1	0	0	0	0	0	0	
Molden, Elijah	1	1	0	0	0	0	0	0	
Okonkwo, Chig	1	0	1	0	0	0	0	0	
Stonehouse, Ryan	1	1	0	0	0	0	0	0	
Ward, Jonathan	1	1	0	0	0	0	0	0	
Whyle, Josh	1	1	0	0	0	0	0	0	
Autry, Denico	0	0	0	0	0	1	1	0	
TEAM TOTALS:	82	47	35	2	1	1	1	0	

MISCELLANEOUS STATISTICS

		TACKLI	ES	FUM	BLES
PLAYER	Tot	Solo	Asst	FF	FR
Hopkins, DeAndre	3	3	0	0	0
Spears, Tyjae	2	2	0	0	1
Dowell, Colton	1	1	0	0	0
Hooker, Amani	1	1	0	0	0
Moore, Chris	1	1	0	0	0
Tannehill, Ryan	1	1	0	0	2
Levis, Will	0	0	0	0	2
Henry, Derrick	0	0	0	0	1
Okonkwo, Chig	0	0	0	0	1
Zentner, Ty	0	0	0	0	1
TEAM TOTALS:	9	9	0	0	8

Lea	end	:
Tot		

..... Total Tackles Solo..... Unassisted Tackles Asst.... Assisted Tackles Sk Quarterback Sacks Yds Yards Lost on Sack QBP..... Quarterback Pressure TFL Tackle for Loss Int Interceptions
Yds . . . Interception Return Yards

TD Interceptions Return Touchdowns

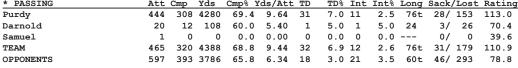
PD Passes Defensed FF Forced Fumble FR Fumble Recoveries Yds Yards on Fumble Returns





2023 SAN FRANCISCO 49ERS REGULAR SEASON STATISTICS

MON 10 TORM 4			+ DUGUTNG	No vide long mp
WON 12, LOST 4 09/10 W 30- 7	at Pittsburgh	67,679	* RUSHING McCaffrey	No. Yds Avg Long TD 272 1459 5.4 72 14
09/17 W 30-23	at L.A. Rams	74,742	E. Mitchell	61 229 3.8 18 1
09/21 W 30-12	N.Y. Giants	71,593	Samuel	36 214 5.9 23t 5
10/01 W 35-16	Arizona	71,521	Mason	34 170 5.0 26t 3
10/08 W 42-10	Dallas	71,617	Purdy	39 144 3.7 17 2
10/15 L 17-19	at Cleveland	67,431	McCloud	2 23 11.5 15 0
10/23 L 17-22	at Minnesota	66,975	Davis-Price	6 21 3.5 15 0
10/29 L 17-31	Cincinnati	71,655	Juszczyk	5 6 1.2 3 0
11/12 W 34- 3	at Jacksonville	69,271	Kittle	1 2 2.0 2 0
11/19 W 27-14 11/23 W 31-13	Tampa Bay at Seattle	71,607 68,702	Darnold TEAM	14 -43 9 0 470 2264 4.8 72 25
12/03 W 42-19	at Philadelphia	69,879	OPPONENTS	333 1416 4.3 49t 9
12/03 W 42-19 12/10 W 28-16	Seattle	71,816	* RECEIVING	No. Yds Avg Long TD
12/17 W 45-29	at Arizona	63,967	Aiyuk	72 1317 18.3 76t 7
12/25 L 19-33	Baltimore	71,812	McCaffrey	67 564 8.4 41t 7
12/31 W 27-10	at Washington	64,424	Kittle _	65 1020 15.7 66t 6
01/07	L.A. Rams		Samuel	58 871 15.0 54t 7
	S.F.	Opp.	Jennings	19 265 13.9 31 1
TOTAL FIRST DOWN		300	Juszczyk	14 119 8.5 22t 2
Rushing	138	90	McCloud	9 113 12.6 41 0
Passing	197	179	Bell	5 63 12.6 20 2
Penalty	28	31	E. Mitchell	4 -13 9 0
3rd Down: Made 3rd Down Pct.	/Att 80/169 47.3	79/200 39.5	Mason Snead	2 19 9.5 13 0 2 14 7.0 9 0
4th Down: Made		11/24	Woerner	2 12 6.0 9 0
4th Down Pct.	50.0	45.8	Dwelley	1 12 12.0 12 0
POSSESSION AVG.	31:16	28:44	TEAM	320 4388 13.7 76t 32
TOTAL NET YARDS	6473	4909	OPPONENTS	393 3786 9.6 60t 18
Avg. Per Game	404.6	306.8	* INTERCEPTIONS	No. Yds Avg Long TD
Total Plays	966	976	Ward	5 91 18.2 66t 1
Avg. Per Play	6.7	5.0	Warner	4 63 15.8 32 0
NET YARDS RUSHIN		1416	Lenoir	3 49 16.3 28 0
Avg. Per Game	141.5	88.5	Hufanga	3 48 16.0 28 0
Total Rushes	470	333	J. Brown	2 0 0.0 0 0
NET YARDS PASSIN		3493 218.3	Gipson Burks	1 26 26.0 26 0 1 11 11.0 11 0
Avg. Per Game Sacked/Yards L	263.1 ost 31/179	46/293	Oliver	1 11 11.0 11 0 1 3 3.0 3 0
Gross Yards	4388	3786	Thomas	1 2 2.0 2 0
Att./Completio		597/393	Greenlaw	0 16 16 0
Completion Pct		65.8	TEAM	21 309 14.7 66t 1
Had Intercepte		21	OPPONENTS	12 111 9.3 22 1
PUNTS/AVERAGE	49/47.7	60/49.2	* PUNTING	No. Yds Avg Net TB In Lg B
NET PUNTING AVG.	49/42.9	60/43.3	Wishnowsky	49 2336 47.7 42.9 2 25 67 0
PENALTIES/YARDS	96/855	92/754	TEAM	49 2336 47.7 42.9 2 25 67 0
FUMBLES/BALL LOS	•	16/6	OPPONENTS	60 2953 49.2 43.3 5 19 72 0
TOUCHDOWNS	58	28	* PUNT RETURNS	Ret FC Yds Avg Long TD
Rushing	25	9	McCloud	22 9 186 8.5 19 0
Passing Returns	32 1	18 1	Bell TEAM	10 4 70 7.0 17 0 32 13 256 8.0 19 0
* SCORE BY PERIO		Q4 OT PTS	OPPONENTS	20 13 194 9.7 51 0
TEAM		127 0 471	* KICKOFF RETURNS	No. Yds Avg Long TD
OPPONENTS	56 96 73	52 0 277	McCloud	10 225 22.5 34 0
	D-Ru-Pa-Rt K-PAT	FG S PTS	Samuel	6 154 25.7 34 0
McCaffrey 21	14 7 0	0 126	Mason	2 40 20.0 28 0
-		21/24 0 121	Bell	1 0 0.0 0 0
	2 5 7 0	0 72	Juszczyk	1 18 18.0 18 0
-	7 0 7 0	0 42	TEAM	20 437 21.9 34 0
	6 0 6 0	0 36	OPPONENTS	32 746 23.3 66 0
	3 3 0 0	0 18	* FIELD GOALS	1-19 20-29 30-39 40-49 50+
	2 0 2 0 2 0	0 12 0 12	Moody TEAM	0/0 7/7 8/8 4/6 2/3
-	2 0 2 0 2 2 0 0	0 12	OPPONENTS	0/ 0 7/ 7 8/ 8 4/ 6 2/ 3 0/ 0 8/ 8 5/ 5 9/10 7/10
-	1 0 1 0	0 12		
		Moody: (41G,32G,40G) (27G,57G,26G) (28G,21G,36G) () () (54N,25G,41N) (40N,55G) (36G) (39G,35G) (37G,28G)		
		(32G) () () (43G) (45G) (38G,22G)		
OPPONENTS 28 9 18 1 22/23 29/33 0 277		46G,50G,29G) (21G,20G,54G,50N) (50N,56G) (37G) ()		
			(51G,53N,30G) (26G,39G) (40G) (58G,43G,28G) (28G,	
SACKS: Bosa 10.5, Young IG 7.5, Young TM 2.5, 41G,28G,24G) (47G)				
Hargrave 7, Armstead 5, Ferrell 3.5, Gregory				
LG 3.5, Gregory TM 2.5, Kinlaw 3.5, Jackson 3,				
Joseph-Day LG 3, Warner 2.5, Givens 1.5, Greenlaw				
1.5, K. Davis 1, Gipson 1, Hyder TM 1, TM 46,				
OPP 31 <u>FUM/LOST:</u> Purdy 6/2, McCaffrey 3/2, Aiyuk 1/1, Bell 1/0, Darnold 1/0, McCloud 1/0, Samuel 1/0				
* PASSING Att Cmp Yds Cmp% Yds/Att TD TD% Int Int% Long Sack/Lost Rating				







REGULAR SEASON: THE LAST TIME THE TENNESSEE TITANS ...

GAMES WON

WON BY SCORING IN THE LAST TWO MINUTES OF REGULATION

By Titans—Derrick Henry 3-yard run and Nick Folk PAT (1:49 remaining) at Miami, 12/11/23 (W)

By Opponents—Colby Parkinson 5-yard reception (0:57 remaining), vs. Seattle, 12/24/23 (L)

WON OVERTIME GAME

By Titans—at Tennessee 27, L.A. Chargers 24, 9/17/23 (W)

By Opponents—Houston 19, at Tennessee 16, 12/17/23 (L)

WON BY 20 OR MORE POINTS

By Titans—at Tennessee 27, Cincinnati 3, 10/1/23 (W)

By Opponents—Tennessee 3, at Houston 26, 12/31/23 (L)

WON BY SHUTOUT

By Titans—at Tennessee 20, Jacksonville 0, 12/12/21 (W)

By Opponents—at Denver 16, Tennessee 0, 10/13/19 (L)

TEAM SCORING

SCORED 50 POINTS

By Titans—Never in Titans era (since 1999)

By Oilers—Houston 58, vs. Cleveland 14, 12/9/90 (W)

By Opponents—at Houston 57, Tennessee 14, 10/1/17 (L)

SCORED 40 POINTS

By Titans—at Houston 38, Tennessee 41, 1/3/21 (W)

By Opponents—Tennessee 7, at Buffalo 41, 9/19/22 (L)

SCORED 20 POINTS IN A QUARTER

By Titans—21 points in second quarter, vs. Cincinnati, 10/1/23 (W)

By Opponents—24 points in third quarter, at Buffalo, 9/19/22 (L)

SCORED 30 POINTS IN A HALF

By Titans—35 points in first half, at Indianapolis, 11/29/20 (W)

By Opponents—38 points in first half, vs. Cleveland, 12/6/20 (L)

SCORED TOUCHDOWNS ON OFFENSE, DEFENSE AND SPECIAL TEAMS

By Titans—One rushing, two interception returns, two punt returns, vs. Jacksonville, 12/30/12 (W)

By Opponents—Four passing, one interception return, two punt returns, at Oakland, 9/29/02 (L)

SCORED A TOUCHDOWN ON FIRST OFFENSIVE POSSESSION

By Titans—Tyjae Spears 28-yard reception, vs. Jacksonville, 1/7/24 (W)

By Opponents—Alec Pierce 36-yard reception, vs. Indianapolis, 12/3/23 (L)

TEAM YARDAGE TOTALS

500 TOTAL NET YARDS

By Titans—at Seattle (532 yards), 9/19/21 (W)
By Opponents—vs. Kansas City (530 yards), 11/10/19 (W)

400 TOTAL NET YARDS

By Titans—at Miami (403 yards), 12/11/23 (W)
By Opponents—at Indianapolis (429 yards), 10/8/23 (L)

TEAM DEFENSE

HELD OPPONENT WITHOUT A TOUCHDOWN

By Titans—at Tennessee 27, Cincinnati 3, 10/1/23 (W)

By Opponents—at Houston 26, Tennessee 3, 12/31/23 (L)

HELD OPPONENT TO 200 OR FEWER NET YARDS OF OFFENSE

By Titans—at Houston (161 yards), 10/30/22 (W)

By Opponents—at Houston (187 net yards), 12/31/23 (L)

HELD OPPONENT TO 50 OR FEWER YARDS RUSHING

By Titans—at Jacksonville (19 yards), 1/7/23 (L)
By Opponents—at Tampa Bay (42 yards), 11/12/23 (L)

HELD OPPONENT TO 100 OR FEWER NET YARDS PASSING

By Titans—at Miami (78 net yards), 10/8/17 (L) By Opponents—at Cleveland (68 net yards), 9/24/23 (L)

SEVEN OR MORE SACKS BY TEAM (DEFENSE)

By Titans—at Arizona (8 sacks), 12/10/17 (L)
By Opponents—vs. Houston (7 sacks), 12/17/23 (L)

SIX OR MORE SACKS BY TEAM (DEFENSE)

By Titans—vs. Atlanta (6 sacks), 10/29/23 (W)
By Opponents—at Houston (6 sacks), 12/31/23 (L)

FIVE OR MORE SACKS BY TEAM (DEFENSE)

By Titans—at Miami (5 sacks), 12/11/23 (W) By Opponents—at Houston (6 sacks), 12/31/23

FORCED FIVE OR MORE OPPONENT TURNOVERS

By Titans—vs. N.Y. Jets (4 interceptions, 1 fumble), 12/17/12 (W)

By Opponents—vs. Houston (4 interceptions, 1 fumble), 11/21/21 (L)

FORCED FOUR OR MORE OPPONENT TURNOVERS

By Titans—vs. Jacksonville (4 interceptions, 0 fumbles), 12/12/21 (W)

By Opponents—vs. Jacksonville (1 interception, 3 fumbles), 12/11/22 (L)

SPECIAL TEAMS

KICKOFF RETURNED FOR TOUCHDOWN

By Titans—A.J. Brown (42 yards) at Indianapolis, 11/29/20 (W)

By Opponents—Jakeem Grant (102 yards) at Miami, 9/9/18 (L)

OPENING KICKOFF RETURNED FOR TOUCHDOWN

By Titans—Derrick Mason (101 yards) at Cincinnati, 11/18/01 (W)

By Opponents—Josh Huff (107 yards) at Philadelphia, 11/23/14 (L)

PUNT RETURNED FOR TOUCHDOWN

By Titans—Darius Reynaud (twice—69 yards and 81 yards) vs. Jacksonville, 12/30/12 (W)

By Opponents—Jakeem Grant (74 yards) at Miami, 10/9/16 (W)

FIELD GOAL BLOCKED

By Titans—Denico Autry at Miami (Jason Sanders), 12/11/23 (W)

By Opponents—Justin Reid, vs. Houston (Stephen Gostkowski), 10/18/20 (W)

FIELD GOAL BLOCKED, RETURNED FOR TD

By Titans—Tye Smith (63 yards) at Indianapolis (Adam Vinatieri's FG blocked by Dane Cruikshank), 12/1/19 (W)

By Opponents—Rob Morris (68 yards) at Indianapolis (Gary Anderson's FG blocked by Montae Reagor), 12/5/04 (L)

PUNT BLOCKED

By Titans—Tim Shaw vs. Pittsburgh (Drew Butler), 10/11/12 (W)

By Opponents—Nick Cross, vs. Indianapolis (Ryan Stonehouse), 12/3/23 (L)

PUNT BLOCKED AND RETURNED FOR TD

By Titans—Jason McCourty vs. Indianapolis (Pat McAfee's punt blocked by Patrick Bailey and recovered in end zone by McCourty), 10/30/11 (W)

By Opponents—Grant Stuard (18 yards), vs. Indianapolis (Ryan Stonehouse's punt blocked by Nick Cross), 12/3/23 (L)

FIVE FIELD GOALS

By Titans—Nick Folk (5) at New Orleans, 9/10/23 (L)

By Opponents—Justin Tucker (6), vs Baltimore, 10/15/23 (L)

FOUR FIELD GOALS

By Titans—Nick Folk (5) at New Orleans, 9/10/23 (L)

By Opponents—Ka'imi Fairbairn (4), at Houston, 12/31/23 (L)

THREE FIELD GOALS

By Titans—Nick Folk (3) at Pittsburgh, 11/2/23 (L)





(L)

REGULAR SEASON: THE LAST TIME THE TENNESSEE TITANS ...

By Opponents—Ka'imi Fairbairn (4), at Houston, 12/31/23 (L)

SUCCESSFUL ONSIDE KICK

By Titans—Rob Bironas kicks and Daimion Stafford recovers, vs. Arizona, 12/15/13 (L)

By Opponents—Connar Barth kicks and Adrian Amos recovers, at Chicago, 11/27/16 (W)

MISSED PAT

By Titans—Nick Folk vs. Houston, 12/17/23 (L) By Opponents—Justin Tucker (kick blocked), vs. Baltimore, 10/15/23 (L)

TWO-POINT CONVERSIONS

TWO-POINT CONVERSION MADE

By Titans—Nick Westbrook-Ikhine (pass from Will Levis) at Miami, 12/11/23 (W)

By Opponents—Trey Pipkins (pass from Justin Herbert), vs. L.A. Chargers, 9/17/23 (W)

TWO-POINT CONVERSION FAILED

By Titans—vs. Cleveland (run failed), 12/6/20 (L)

By Opponents—vs. Houston (pass failed, 12/24/22 (L)

DEFENSIVE TWO-POINT CONVERSION

By Titans—Amani Hooker vs. Indianapolis, 12/3/23 (L)

INDIVIDUAL OFFENSIVE PERFORMANCES

INDIVIDUAL WITH 200 SCRIMMAGE YARDS

By Titans—Derrick Henry (228 yards) at Houston, 10/30/22 (W)

By Opponents—Todd Gurley (276 yards), vs. Los Angeles Rams, 12/24/17 (L)

RUSHING TOUCHDOWN AND RECEIVING TOUCHDOWN

By Titans—Tyjae Spears (1 rushing, 1 receiving) vs. Jacksonville, 1/7/24 (W)

By Opponents—Jerome Ford (1 rushing, 1 receiving), at Cleveland, 9/24/23 (L)

RUSHING TOUCHDOWN AND PASSING TOUCHDOWN

By Titans—Derrick Henry (1 passing, 1 rushing) vs. Seattle, 12/24/23 (W)

By Opponents—Trevor Lawrence (2 passing, 2 rushing), at Jacksonville, 11/19/23 (L)

INDIVIDUAL RUSHING

200 YARDS RUSHING

By Titans—Derrick Henry (219 yards) at Houston, 10/30/22 (W)

By Opponents—Le'Veon Bell (204 yards) vs. Pittsburgh, 11/17/14 (L)

150 YARDS RUSHING

By Titans—Derrick Henry (153 yards) vs. Jacksonville, 1/7/24 (W)

By Opponents—Zack Moss (165 yards), at Indianapolis, 10/8/23 (L)

100 YARDS RUSHING

By Titans—Derrick Henry (153 yards) vs. Jacksonville, 1/7/24 (W)

By Opponents—Devin Singletary (121 yards), vs. Houston, 12/17/23 (L)

CONSECUTIVE 100-YARD RUSHING GAMES

By Titans—Derrick Henry vs. Jacksonville, 12/11/22 (L); at Los Angeles Chargers, 12/18/22 (L); vs. Houston, 12/24/22 (L)

30 OR MORE CARRIES

By Titans—Derrick Henry (30 carries) at Jacksonville, 1/7/23 (L)

By Opponents—Melvin Gordon (32 carries) at San Diego, 11/6/16 (L)

RUSHING PLAY OF 80 OR MORE YARDS

By Titans—Derrick Henry (94 yards) vs. Houston, 10/18/20 (W)

By Opponents—Lamar Miller (97 yards), at Houston, 11/26/18 (L)

RUSHING PLAY OF 50 OR MORE YARDS

By Titans—Derrick Henry (69 yards) vs. Jacksonville, 1/7/24 (W)

By Opponents—Zack Moss (56 yards), at Indianapolis, 10/8/23 (L)

THREE TOUCHDOWNS RUSHING

By Titans—Derrick Henry (3) vs. Buffalo, 10/18/21 (W)

By Opponents—Corey Dillon (4) at Cincinnati, 12/4/97 (L)

TWO TOUCHDOWNS RUSHING

By Titans—Derrick Henry (2) at Miami, 12/11/23 (W)

By Opponents—Raheem Mostert (2), at Miami, 12/11/23 (W)

INDIVIDUAL PASSING

400 YARDS PASSING

By Titans—Ryan Fitzpatrick (402 yards) vs. Arizona, 12/15/13 (L)

By Opponents—Patrick Mahomes (446 yards), at Kansas City, 11/6/22 (L)

300 YARDS PASSING

By Titans—Will Levis (327 yards) at Miami, 12/11/23 (W)

By Opponents—Gardner Minshew II (312 yards), vs. Indianapolis, 12/3/23 (L)

CONSECUTIVE 300-YARD PASSING GAMES

By Titans—Matt Hasselbeck vs. Baltimore (358 yards), 9/18/11 (W), vs. Denver (311 yards), 9/25/11 (W)

FIVE TOUCHDOWN PASSES

By Titans—Steve McNair vs. Jacksonville, 12/26/99 (W)

By Opponents—Blake Bortles vs. Jacksonville, 12/6/15 (W)

FOUR TOUCHDOWN PASSES

By Titans—Will Levis vs. Atlanta, 10/29/23 (W) **By Opponents**—Josh Allen, at Buffalo, 9/19/22

50 OR MORE PASS ATTEMPTS

By Titans—Ryan Tannehill (52 att) vs. Houston, 11/21/21 (L)

By Opponents—Patrick Mahomes (68), at Kansas City, 11/6/22 (L)

40 OR MORE PASS ATTEMPTS

By Titans—Ryan Tannehill (52 att) vs. Houston, 11/21/21 (L)

By Opponents—Trevor Lawrence (43), vs. Jacksonville, 1/7/24 (W)

30 OR MORE COMPLETIONS

By Titans—Ryan Tannehill (35 comp) vs. Houston, 11/21/21 (L)

By Opponents—Trevor Lawrence (30 comp), vs. Jacksonville, 12/11/22 (L)

NO SACKS ALLOWED

By Titans—vs. Buffalo, 10/18/21 (W)

By Opponents—vs. Jacksonville, 1/7/24 (W)

COMPLETION OF 80 OR MORE YARDS

By Titans—Ryan Tannehill (91 yards) at Oakland, 12/8/19 (W)

By Opponents—Jared Goff (80 yards), vs. Los Angeles Rams, 12/24/17 (L)

COMPLETION OF 50 OR MORE YARDS

By Titans—Will Levis (61 yards) vs. Atlanta, 10/29/23 (W)

By Opponents—Trevor Lawrence (59 yards), vs. Jacksonville, 1/7/24 (W)

INDIVIDUAL RECEIVING

200 YARDS RECEIVING

By Titans—Kenny Britt (225 yards) vs. Philadelphia, 10/24/10 (W)

By Opponents—DeAndre Hopkins (238 yards) at Houston, 11/30/14 (L)

150 YARDS RECEIVING

By Titans—A.J. Brown (155 yards) at Indianapolis, 10/31/21 (W)

By Opponents—Evan Engram (162 yards), vs. Jacksonville, 12/11/22 (L)

100 YARDS RECEIVING

By Titans—DeAndre Hopkins (124 yards) at Miami, 12/11/23 (W)

By Opponents—Calvin Ridley (106 yards), vs. Jacksonville, 1/7/24 (W)

CONSECUTIVE 100-YARD RECEIVING GAMES

By Titans—A.J. Brown vs. Kansas City (133 yards), 10/24/21 (W), at Indianapolis (155 yards), 10/31/21 (W)

10 OR MORE RECEPTIONS

By Titans—A.J. Brown (11 rec.) vs. San Francisco, 12/23/21 (W)





REGULAR SEASON: THE LAST TIME THE TENNESSEE TITANS ...

By Opponents—Evan Engram (10 rec.), vs. Jacksonville, 1/7/24 (W)

RECEPTION OF 80 OR MORE YARDS

By Titans—A.J. Brown (91 yards) at Oakland, 12/8/19 (W)

By Opponents—Todd Gurley (80 yards), vs. Los Angeles Rams, 12/24/17 (L)

RECEPTION OF 50 OR MORE YARDS

By Titans—DeAndre Hopkins (61 yards) vs. Atlanta, 10/29/23 (W)

By Opponents—Calvin Ridley (59 yards), vs. Jacksonville, 1/7/24 (W)

THREE TOUCHDOWN RECEPTIONS

By Titans—DeAndre Hopkins vs. Atlanta, 10/29/23 (W)

By Opponents—Stefon Diggs, at Buffalo, 9/19/22 (L)

TWO TOUCHDOWN RECEPTIONS

By Titans—DeAndre Hopkins (3) vs. Atlanta, 10/29/23 (W)

By Opponents—Calvin Ridley (2), at Jacksonville, 11/19/23 (L)

COMBINED OFFENSIVE PERFORMANCES BY TEAMMATES

100-YARD RUSHER AND 100-YARD RECEIVER IN A GAME

By Titans—Derrick Henry (101 rush.) and DeAndre Hopkins (128 rec.) DeAndre Hopkins vs. Atlanta, 10/29/23 (W)

By Opponents—AJ Dillon (124 rush.) and Davante Adams (142 rec.), at Green Bay, 12/27/20 (L)

By One Player (Opponent)—Todd Gurley (118 rush. and 158 receiving), vs. Los Angeles Rams, 12/24/17 (L)

100-YARD RUSHER, 100-YARD RECEIVER AND 300-YARD PASSER IN A GAME

By Titans—Derrick Henry (182 rush.), Julio Jones (128 rec.) and Ryan Tannehill (347 pass.) at Seattle, 9/19/21 (W)

By Opponents—Todd Gurley (118 rush. and 158 rec.) and Jared Goff (301 pass.), vs. Los Angeles Rams, 12/24/17 (L)

300-YARD PASSER AND 100-YARD RECEIVER IN A GAME

By Titans—Will Levis (327 pass.) and DeAndre Hopkins (124 rec.) at Miami, 12/11/23 (W)

By Opponents—Gardner Minshew II (312 pass.), Michael Pittman Jr. (105 rec.) and Alec Pierce (100 rec.), vs. Indianapolis, 12/3/23 (L)

100-YARD RUSHER AND 300-YARD PASSER IN A GAME

By Titans—Derrick Henry (182 rush.) and Ryan Tannehill (347 pass.) at Seattle, 9/19/21 (W)

By Opponents— Gardner Minshew II (339 pass.) and James Robinson (102 rush.), vs. Jacksonville, 9/20/20 (W)

TWO 100-YARD RUSHERS IN A GAME

By Titans—Dontrell Hilliard (131 yards) and D'Onta Foreman (109), at New England, 11/28/21 (L)

By Opponents—Arian Foster (115 yards) and Ben Tate (104 yards) vs. Houston, 10/23/11 (L)

TWO 100-YARD RECEIVERS IN A GAME

By Titans—Justin Hunter (109 yards) and Kendall Wright (103 yards) at Oakland, 11/24/13 (W)

By Opponents—Michael Pittman Jr. (105 rec.) and Alec Pierce (100 rec.), vs. Indianapolis, 12/3/23 (L)

INDIVIDUAL DEFENSE

INTERCEPTION RETURNED FOR TOUCHDOWN

By Titans—Elijah Molden (44 yards) vs. Houston, 12/17/23 (L)

By Opponents—Zach Sieler (5 yards), at Miami, 12/11/23 (W)

FUMBLE RETURNED FOR TOUCHDOWN

By Titans—Kevin Byard (30 yards) at Jacksonville, 10/10/21 (W)

By Opponents—Sheldon Rankins (13 yards) at Houston, 12/31/23 (L)

SAFETY SCORED

By Titans—Browns quarterback Baker Mayfield sacked in end zone by Cameron Wake, at Cleveland, 9/8/19 (W)

By Opponents—Ryan Tannehill sacked in end zone by Romeo Okwara vs. Detroit, 12/20/20 (W)

THREE INTERCEPTIONS

By Titans—Kevin Byard (3) at Cleveland, 10/22/17 (W)

By Opponents—Glover Quin (3) at Houston, 11/28/10 (L)

TWO INTERCEPTIONS

By Titans—Kevin Byard (2) vs. Dallas, 12/29/22 (L)

By Opponents—Desmond King (2), vs. Houston, 11/21/21 (L)

THREE SACKS

By Titans—Harold Landry III (3.0) at Miami, 12/11/23 (W)

By Opponents—Myles Garrett (3.5), at Cleveland, 9/24/23 (L)

POSTSEASON: THE LAST TIME THE TENNESSEE TITANS ...

GAMES WON (PLAYOFFS)

WON BY SCORING IN THE LAST TWO MINUTES OF REGULATION

By Titans—Gary Anderson 46-yard field goal with 0:29 remaining, at Baltimore, 1/3/04 (W)

By Opponents—Evan McPherson 52-yard field goal with 0:00 remaining, vs. Cincinnati, 1/22/22 (L)

WON OVERTIME GAME

By Titans—Tennessee 34, vs. Pittsburgh 31, 1/11/03 (W)

By Opponents—at Buffalo 41, Houston 38, 1/3/93 (L)

WON BY 20 OR MORE POINTS

By Titans/Oilers—Never Happened

By Opponents—at New England 35, Tennessee 14, 1/13/18 (L)

WON BY SHUTOUT

By Titans/Oilers—Never Happened

By Opponents—Never Happened

TEAM SCORING (PLAYOFFS)

SCORED 50 POINTS

By Titans/Oilers—Never Happened

By Opponents—at Oakland 56, Houston 7, 12/21/69 (L)

SCORED 40 POINTS

By Titans/Oilers—Never Happened

By Opponents—at Oakland 41, Tennessee 24, 1/19/03 (L)

SCORED 20 POINTS IN A QUARTER

By Titans—Never in Titans era (since 1999)

By Oilers—21 points in second quarter, at Buffalo, 1/3/93 (L)

By Opponents—21 points in second quarter, at New England, 1/13/18 (L)

SCORED 30 POINTS IN A HALF

By Titans/Oilers—Never Happened

By Opponents—35 points in second half, at Buffalo, 1/3/93 (L)

SCORED TOUCHDOWNS ON OFFENSE, DEFENSE AND SPECIAL TEAMS

By Titans/Oilers—Never Happened

By Opponents—Never Happened

SCORED A TOUCHDOWN ON FIRST OFFENSIVE POSSESSION

By Titans—Anthony Firkser 12-yard pass from Ryan Tannehill, at New England, 1/4/20 (W)

By Opponents—Bethel Johnson 41-yard pass from Tom Brady, at New England, 1/10/04 (L)

TEAM YARDAGE TOTALS (PLAYOFFS)

500 TOTAL NET YARDS





POSTSEASON: THE LAST TIME THE TENNESSEE TITANS ...

By Titans/Oilers—Never Happened

By Opponents—at Baltimore (530 yards), 1/11/20 (W)

400 TOTAL NET YARDS

By Titans—vs. Pittsburgh (430 yards), 1/11/03 (W)

By Opponents—vs Baltimore (401 yards), 1/10/21 (L)

TEAM DEFENSE (PLAYOFFS)

HELD OPPONENT WITHOUT A TOUCHDOWN

By Titans—Never in Titans era (since 1999)

By Oilers—Houston 10, at San Diego 3, 12/24/61 (W)

By Opponents—at San Diego 17, Tennessee 6, 1/6/08 (L)

HELD OPPONENT TO 200 OR FEWER NET YARDS OF OFFENSE

By Titans—vs. Baltimore (134 net yards), 1/7/01 (L)

By Opponents—vs. Buffalo (194 net yards), 1/8/00 (W)

HELD OPPONENT TO 50 OR FEWER YARDS RUSHING

By Titans—vs. Baltimore (50 yards), 1/10/09 (L)
By Opponents—vs. Kansas City (39 yards),

HELD OPPONENT TO 100 OR FEWER NET YARDS PASSING

By Titans—vs. Buffalo (97 net yards), 1/8/00 (W)

By Opponents—at Baltimore (83 net yards), 1/11/20 (W)

SEVEN OR MORE SACKS BY TEAM

By Titans/Oilers—vs. Cincinnati (9 sacks), 1/22/22 (L)

By Opponents—at New England (8 sacks), 1/13/18 (L)

SPECIAL TEAMS (PLAYOFFS)

KICKOFF RETURNED FOR TOUCHDOWN

By Titans—Derrick Mason (80 yards) at Jacksonville, 1/23/00 (W)

By Opponents—Never Happened

RETURNED OPENING KICKOFF FOR TOUCHDOWN

By Titans/Oilers—Never Happened

By Opponents—Never Happened

PUNT RETURNED FOR TOUCHDOWN

By Titans/Oilers—Never Happened

By Opponents—Never Happened

FIELD GOAL BLOCKED

By Titans/Oilers—Never Happened

By Opponents—Richard Seymour at New England (Gary Anderson), 1/10/04 (L)

FIELD GOAL BLOCKED, RETURNED FOR TD

By Titans/Oilers—Never Happened

By Opponents—Anthony Mitchell (90 yards) vs. Baltimore (Al Del Greco's FG blocked by Keith Washington), 1/7/01 (L)

PUNT BLOCKED

By Titans—Chris Coleman vs. Baltimore (Kyle Richardson, twice), 1/7/01 (L)

By Opponents—Jerry Olsavsky vs. Pittsburgh (Greg Montgomery), 12/31/89 (L)

PUNT BLOCKED AND RETURNED FOR TD

By Titans/Oilers—Never Happened

By Opponents—Never Happened

FIVE FIELD GOALS

By Titans/Oilers—Never Happened

By Opponents—Never Happened

FOUR FIELD GOALS

By Titans—Al Del Greco at Indianapolis, 1/16/00 (W)

By Opponents—Evan McPherson, vs Cincinnati, 1/22/22 (L)

THREE FIELD GOALS

By Titans—Al Del Greco (4) at Indianapolis, 1/16/00 (W)

By Opponents—Evan McPherson (4), vs. Cincinnati, 1/22/22 (L)

MISSED PAT (KICK)

By Titans/Oilers—Never Happened

By Opponents—David Treadwell (Wide Left) at Denver, 1/4/92 (L)

TWO-POINT CONVERSIONS (PLAYOFFS)

TWO-POINT CONVERSION MADE

By Titans/Oilers—Never Happened

By Opponents—Plaxico Burress (pass from Hines Ward) vs. Pittsburgh, 1/11/03 (W)

TWO-POINT CONVERSION FAILED

By Titans—vs. Cincinnati (run failed), 1/22/22

By Opponents—at Baltimore (pass failed), 1/11/20 (W)

INDIVIDUAL OFFENSIVE PERFORMANCES (PLAYOFFS)

INDIVIDUAL WITH 200 SCRIMMAGE YARDS

By Titans—Derrick Henry (202 yards) at Baltimore, 1/11/20 (W)

By Opponents—Never Happened

RUSHING TOUCHDOWN AND RECEIVING TOUCHDOWN

By Titans—Never in Titans era (since 1999)

By Oilers—Allen Pinkett at Cleveland, 12/24/88 (W)

By Opponents—James White at New England, 1/13/18 (L)

RUSHING TOUCHDOWN AND PASSING TOUCHDOWN

By Titans—Ryan Tannehill at Baltimore, 1/11/20 (W)

By Opponents—Patrick Mahomes at Kansas City, 1/19/20 (L)

INDIVIDUAL RUSHING (PLAYOFFS)

200 YARDS RUSHING

By Titans/Oilers—Never Happened

By Opponents—Never Happened

150 YARDS RUSHING

By Titans—Derrick Henry (195 yards) at Baltimore, 1/11/20 (W)

By Opponents—Paul Lowe (165 yards) vs. Los Angeles Chargers, 1/1/61 (W)

100 YARDS RUSHING

By Titans—Derrick Henry (195 yards) at Baltimore, 1/11/20 (W)

By Opponents—Lamar Jackson (136 yards), vs. Baltimore, 1/10/21 (L)

CONSECUTIVE 100-YARD RUSHING GAMES

By Titans—Derrick Henry at New England (182 yards), 1/4/20 (W), at Baltimore (195 yards), 1/11/20 (W)

30 OR MORE CARRIES

By Titans—Derrick Henry (30) at Baltimore, 1/11/20 (W)

By Opponents—Never Happened

RUSHING PLAY OF 80 OR MORE YARDS

By Titans/Oilers—Never Happened

By Opponents—Never Happened

RUSHING PLAY OF 50 OR MORE YARDS

By Titans—Derrick Henry (66 yards) at Baltimore, 1/11/20 (W)

By Opponents—Never Happened

THREE TOUCHDOWNS RUSHING

By Titans/Oilers—Never Happened

By Opponents—Never Happened

TWO TOUCHDOWNS RUSHING

By Titans—Steve McNair at Oakland, 1/19/03

By Opponents—Antowain Smith vs. Buffalo, 1/8/00 (W)

INDIVIDUAL PASSING (PLAYOFFS)

400 YARDS PASSING

By Titans/Oilers—Never Happened

By Opponents—Kurt Warner (414 yards) vs. St. Louis, 1/30/00 (L)





POSTSEASON: THE LAST TIME THE TENNESSEE TITANS ...

300 YARDS PASSING

By Titans—Steve McNair (338 yards) vs. Pittsburgh, 1/11/03 (W)

By Opponents—Joe Burrow (348 yards), vs. Cincinnati, 1/22/22 (L)

CONSECUTIVE 300-YARD PASSING GAMES Playoffs:

By Titans/Oilers—Never Happened

FIVE TOUCHDOWN PASSES

By Titans/Oilers—Never Happened

By Opponents—Daryle Lamonica (6) at Oakland, 12/21/69 (L)

FOUR TOUCHDOWN PASSES

By Titans—Never in Titans era (since 1999)

By Oilers—Warren Moon at Buffalo, 1/3/93 (L)

By Opponents—Frank Reich at Buffalo, 1/3/93 (L)

50 OR MORE PASS ATTEMPTS

By Titans—Never in Titans era (since 1999)

By Oilers—Warren Moon (50 att) at Buffalo, 1/3/93 (L)

By Opponents—Lamar Jackson (59 att), at Baltimore, 1/11/20 (W)

40 OR MORE PASS ATTEMPTS

By Titans—Kerry Collins (42 att) vs. Baltimore, 1/10/09 (L)

By Opponents—Lamar Jackson (59 att), at Baltimore, 1/11/20 (W)

30 OR MORE COMPLETIONS

By Titans—Never in Titans era (since 1999)

By Oilers— Warren Moon (32 comp) vs. Kansas City, 1/16/94 (L)

By Opponents—Lamar Jackson (31 comp), at Baltimore, 1/11/20 (W)

NO SACKS ALLOWED

By Titans—at Baltimore, 1/3/04 (W)

By Opponents—at New England, 1/4/20 (W)

COMPLETION OF 80 OR MORE YARDS

By Titans/Oilers—Never Happened

By Opponents—Never Happened

COMPLETION OF 50 OR MORE YARDS

By Titans—Never in Titans era (since 1999)

By Oilers— Dan Pastorini (71 yards) at New England, 12/31/78 (L)

By Opponents—Joe Burrow (57 yards), vs. Cincinnati, 1/22/22 (L)

INDIVIDUAL RECEIVING (PLAYOFFS)

200 YARDS RECEIVING

By Titans/Oilers—Never Happened

By Opponents—Never Happened

150 YARDS RECEIVING

By Titans/Oilers—Never Happened

By Opponents—Isaac Bruce (162 yards) vs. St. Louis, 1/30/00 (L)

100 YARDS RECEIVING

By Titans—A.J. Brown (142 yards) vs. Cincinnati, 1/22/22 (L)

By Opponents—Ja'Marr Chase (109 yards), vs. Cincinnati, 1/22/22 (L)

CONSECUTIVE 100-YARD RECEIVING GAMES

By Titans—Never in Titans era (since 1999)

By Oilers—Ernest Givins at Denver (111 yards), 1/4/92 (L), at Buffalo (117 yards), 1/3/93 (L)

10 OR MORE RECEPTIONS

By Titans—Justin Gage (11 rec.) vs. Baltimore, 1/10/09 (L)

By Opponents—Danny Amendola (11 rec.) at New England, 1/13/18 (L)

RECEPTION OF 80 OR MORE YARDS

By Titans/Oilers—Never Happened

By Opponents—Never Happened

RECEPTION OF 50 OR MORE YARDS

By Titans—Never in Titans era (since 1999)

By Oilers—Ken Burrough (71 yards) at New England, 12/31/78 (L)

By Opponents—Ja'Marr Chase (57 yards), vs. Cincinnati, 1/22/22 (L)

THREE TOUCHDOWN RECEPTIONS

By Titans/Oilers—Never Happened

By Opponents—Andre Reed at Buffalo, 1/3/93 (L)

TWO TOUCHDOWN RECEPTIONS

By Titans/Oilers—Corey Davis at New England, 1/13/18 (L)

By Opponents—Tyreek Hill, at Kansas City, 1/19/20 (L)

COMBINED OFFENSIVE PERFORMANCES BY TEAMMATES (PLAYOFFS)

100-YARD RUSHER AND 100-YARD RECEIVER IN A GAME

By Titans/Oilers—Never Happened

By Opponents—Lamar Jackson (136 rush.) and Marquise Brown (109 rec.), vs. Baltimore, 1/10/21 (L)

100-YARD RUSHER, 100-YARD RECEIVER AND 300-YARD PASSER IN A GAME

By Titans/Oilers—Never Happened

By Opponents—Lamar Jackson (143 rush.), Lamar Jackson (365 pass.) and Marquis Brown (126 rec.), at Baltimore, 1/11/20 (W)

300-YARD PASSER AND 100-YARD RECEIVER IN A GAME

By Titans—Steve McNair (338 pass.) and Frank Wycheck (123 rec.) vs. Pittsburgh, 1/11/03 (W)

By Opponents—Joe Burrow (348 pass.) and Ja'Marr Chase (109 rec.), vs. Cincinnati, 1/22/22 (L)

100-YARD RUSHER AND 300-YARD PASSER IN A GAME

By Titans/Oilers—Never Happened

By Opponents—Lamar Jackson (143 rush. and 365 pass.), at Baltimore, 1/11/20 (W)

TWO 100-YARD RUSHERS IN A GAME

By Titans/Oilers—Never Happened

By Opponents—Hewritt Dixon (144 yards) and Pete Banaszak (116 yards) at Oakland, 12/31/67 (L)

TWO 100-YARD RECEIVERS IN A GAME

By Titans—Never in Titans era (since 1999)

By Oilers—Mike Barber (112 yards) and Ken Burrough (103 yards) at Miami, 12/24/78 (W)

By Opponents—Chris Chambers (121 yards) and Vincent Jackson (114 yards) at San Diego, 1/6/08 (L)

INDIVIDUAL DEFENSE (PLAYOFFS)

INTERCEPTION RETURNED FOR TOUCHDOWN

By Titans—Logan Ryan (9 yards) at New England, 1/4/20 (W)

By Opponents—Will Demps (56 yards), at Baltimore, 1/3/04 (W)

FUMBLE RETURNED FOR TOUCHDOWN

By Titans/Oilers—Never Happened

By Opponents—Never Happened

SAFETY SCORED

By Titans—Josh Evans and Jason Fisk (sacked Mark Brunell), at Jacksonville, 1/23/00 (W)

By Opponents—Dan Pastorini ran out of the End Zone, at Miami, 12/24/78 (W)

THREE INTERCEPTIONS

By Titans—Never in Titans era (since 1999)

By Oilers—Vernon Perry (4*) at San Diego, 12/29/79 (W)

By Opponents—Never Happened

TWO INTERCEPTIONS

By Titans—Never in Titans era (since 1999)

By Oilers—Bubba McDowell vs. N.Y. Jets, 12/29/91 (W)

By Opponents—Johnny Robinson vs. Dallas Texans, 12/23/62 (L)

THREE SACKS

By Titans—Jeffery Simmons vs. Cincinnati, 1/22/22 (L)

By Opponents—Willie McGinest at New England, 1/10/04 (L)





LAST TIME IN A SEASON THE TITANS ...

TEAM OFFENSE

Ranked 1st in Overall Offense — 1990 Ranked 1st in Rushing Offense — 1967 (AFL) Ranked 1st in Passing Offense — 1992

TEAM DEFENSE

Ranked 1st in Overall Defense — 2000 Ranked 1st in Rushing Defense — 2022 Ranked 1st in Passing Defense — 2000

GAMES WON (REGULAR SEASON)

10 Wins — 2021 (12-5) 11 Wins — 2021 (12-5) 12 Wins — 2021 (12-5) 13 Wins — 2008 (13-3)

ADVANCED IN PLAYOFFS

Wild Card Round — 2021 Divisional Round — 2021 Conference Championship — 2019 Super Bowl — 1999

RUSHING

1,000 Yards — Derrick Henry (1,167), 2023 1,500 Yards — Derrick Henry (1,538), 2022 2,000 Yards — Derrick Henry (2,027), 2020 300 Attempts — Derrick Henry (349), 2022 400 Attempts — Eddie George (403), 2000 10 Touchdowns — Derrick Henry (12), 2023 15 Touchdowns — Derrick Henry (17), 2020

PASSING

3,000 Yards — Ryan Tannehill (3,734), 2021
3,500 Yards — Ryan Tannehill (3,734), 2021
4,000 Yards — Warren Moon (4,690), 1991
400 Attempts — Ryan Tannehill (531), 2021
500 Attempts — Ryan Tannehill (531), 2021
600 Attempts — Warren Moon (655), 1991
20 Touchdowns — Ryan Tannehill (21), 2021
30 Touchdowns — Ryan Tannehill (33), 2020
90.0 Passer Rating — Ryan Tannehill (94.6), 2022
100.0 Passer Rating — Ryan Tannehill (106.5), 2020

RECEIVING

80 Receptions — Delanie Walker (94), 2015 90 Receptions — Delanie Walker (94), 2015 100 Receptions — Haywood Jeffires (100), 1991 1,000 Yards — DeAndre Hopkins (1,057), 2023 1,500 Yards — Charlie Hennigan (1,546), 1964 10 Touchdowns — A.J. Brown (11), 2020 15 Touchdowns — Bill Groman (17), 1961

SCORING

100 Points — Nick Folk (115), 2023 110 Points — Nick Folk (115), 2023 120 Points — Randy Bullock (120), 2021 130 Points — Ryan Succop (136), 2017 30 Field Goals — Ryan Succop (35), 2017 35 Field Goals — Ryan Succop (35), 2017 10 Touchdowns — Derrick Henry (12), 2023 15 Touchdowns — Derrick Henry (17), 2020

DEFENSE

7 Interceptions — Kevin Byard (8), 2017
8 Interceptions — Kevin Byard (8), 2017
9 Interceptions — Mike Reinfeldt (12), 1979
10 Interceptions — Mike Reinfeldt (12), 1979
10 Sacks — Denico Autry (11.5), Harold Landry III (10.5), 2023
12 Sacks — Harold Landry III (12), 2021
14 Sacks — Jevon Kearse (14.5), 1999
150 Tackles — Azeez Al-Shaair (163), 2023
175 Tackles — Keith Bulluck (180), 2002
200 Tackles — Gregg Bingham (212), 1980

TITANS RECORDS AT A GLANCE

Team record holders in major statistical categories

SCORING

Points (Game) — 30 by Billy Cannon (5 TDs) at N.Y. Titans, 12/10/61 Points (Season) — 136 by Al Del Greco, 1998; by Ryan Succop, 2017 Points (Career) — 1,060 by Al Del Greco, 1991-00 Touchdowns (Game) — 5 by Billy Cannon at N.Y. Titans, 12/10/61 Touchdowns (Season) — 19 by Earl Campbell, 1979 Touchdowns (Career) — 93 by Derrick Henry, 2016-23 Field Goals (Game) — 8 by Rob Bironas at Hou., 10/21/07 Field Goals (Season) — 36 by Al Del Greco, 1998 Field Goals (Career) — 246 by Al Del Greco, 1991-00

RUSHING

Rushing Yards (Game) — 250 by Derrick Henry at Hou., 1/3/21 Rushing Yards (Season) — 2,027 by Derrick Henry, 2020 Rushing Yards (Career) — 10,009 by Eddie George, 1996-03 Rushing Touchdowns (Game) — 4 by Earl Campbell vs. Mia., 11/20/78; Lorenzo White vs. Cle., 12/9/90; Derrick Henry vs. Jax, 12/6/18 Rushing Touchdowns (Season) — 19 by Earl Campbell, 1979 Rushing Touchdowns (Career) — 90 by Derrick Henry, 2016-23

PASSING

Passing Yards (Season) — 4,690 by Warren Moon, 1991
Passing Yards (Career) — 33,685 by Warren Moon, 1984-93
Passing Touchdowns (Game) — 7 by George Blanda vs. N.Y. Titans, 11/19/61
Passing Touchdowns (Season) — 36 by George Blanda, 1961
Passing Touchdowns (Career) — 196 by Warren Moon, 1984-93
Passer Rating (Game) — 158.3 by Chris Chandler at Cin., 9/24/95
Passer Rating (Season) — 117.5 by Ryan Tannehill, 2019

Passing Yards (Game) — 527 by Warren Moon at K.C., 12/16/90

RECEIVING

Receptions (Game) — 13 (three times, last by Drew Bennett at Oak., (12/19/04)

Receptions (Season) — 101 by Charlie Hennigan, 1964

Receptions (Career) — 542 by Ernest Givins, 1986-94

Receiving Yards (Game) — 272 by Charlie Hennigan at Bos., 10/13/61

Receiving Yards (Season) — 1,746 by Charlie Hennigan, 1961 Receiving Yards (Career) — 7,935 by Ernest Givins, 1986-94

Passer Rating (Career) — 97.8 by Ryan Tannehill, 2019-23

Receiving Touchdowns (Game) — 3 (18 times, last by DeAndre Hopkins vs. Atl., 10/29/23)

Receiving Touchdowns (Season) — 17 by Bill Groman, 1961 Receiving Touchdowns (Career) — 51 by Charlie Hennigan, 1960-66

PUNTING

Punts (Game) — 11 (twice by Rich Camarillo, last at Pit., 12/3/95) Punts (Season) — 96 by Rich Camarillo, 1994 Punts (Career) — 923 by Brett Kern, 2009-21

PUNT RETURNS

Punt Return Yards (Game) — 160 by Darius Reynaud vs. Jax., 12/30/12 Punt Return Average (Season) — 15.4 by Billy Johnson, 1977 Punt Return Average (Career) — 13.2 by Billy Johnson, 1974-80

KICKOFF RETURNS

Kickoff Return Yards (Game) — 240 by Bobby Jancik at Oak., 12/22/63

Kickoff Return Average (Season) — 31.7 by Darius Jennings, 2018 Kickoff Return Average (Career) — 26.5 by Bobby Jancik, 1962-67

INTERCEPTIONS

Interceptions (Game) — 3 (nine times, last by Kevin Byard at Cle., 10/22/17)

Interceptions (Season) — 12 by Freddy Glick, 1963; by Mike Reinfeldt, 1979

Interceptions (Career) — 45 by Jim Norton, 1960-68

SACKS

Sacks (Game) — 4 (five times, last by William Fuller vs. Pit., 11/28/93) Sacks (Season) — 17 by Elvin Bethea, 1973 Sacks (Career) — 105 by Elvin Bethea, 1968-83



2024 TENNESSEE TITANS TRANSACTIONS

January 6

Placed on injured reserve - WR COLTON DOWELL

Signed to the active roster from the practice squad – **S MATTHEW JACKSON**

Activated from the practice squad to the active roster standard elevation – LB TAE CROWDER, DB KENDALL SHEFFIELD

January 8

Signed to future contracts – DB SHYHEIM CARTER, DB TAY GOWAN, WR TRE'SHAUN HARRISON, TE THOMAS ODUKOYA, OLB THOMAS RUSH and OL LACHAVIOUS SIMMONS

January 9

Relieved of his duties - HEAD COACH MIKE VRABEL

January 24

Hired - BRIAN CALLAHAN as the 20th head coach in franchise history

Promoted – **CHAD BRINKER** to President of Football Operations and **RAN CARTHON** to Executive Vice President/General Manager

February 5

Hired as offensive coordinator – **NICK HOLZ**

Hired as defensive coordinator - DENNARD WILSON

February 13

Hired as offensive line coach - BILL CALLAHAN

Hired as wide receivers coach - TYKE TOLBERT

Hired as running backs coach - RANDY JORDAN

Hired as quarterbacks coach - BO HARDEGREE

Hired as assistant wide receivers coach - PAYTON McCOLLUM

Hired as linebackers coach - FRANK BUSH

Hired as secondary/safeties coach - STEVE JACKSON

Hired as defensive line coach - TRACY ROCKER

Hired as outside linebackers coach - BEN BLOOM

Hired as assistant to the head coach - TOM JONES

Moved to tight ends coach - JUSTIN OUTTEN

Moved to offensive assistant – MATT JONES

Elevated to assistant defensive line coach/pass rush specialist – **CLINTON McMILLAN**

Elevated to assistant tight ends coach - LUKE STOCKER

February 20

Hired as special teams coordinator – **COLT ANDERSON**

Hired as assistant offensive line coach - SCOTT FUCHS

Hired as defensive assistant – **STEVE DONATELL**

March 14

Signed as unrestricted free agents – CB CHIDOBE AWUZIE, C LLOYD CUSHENBERRY III. LB KENNETH MURRAY JR., RB TONY POLLARD

Signed as exclusive rights free agent – LB JACK GIBBENS

March 15

Signed as unrestricted free agents – OL SAAHDIQ CHARLES, WR CALVIN RIDLEY, QB MASON RUDOLPH, WR NICK WESTBROOK-IKHINE

Terminated vested veteran - T ANDRE DILLARD

March 20

Signed as unrestricted free agents – K NICK FOLK, DL SEBASTIAN JOSEPH-DAY

March 21

Hired as director of sports performance – $\boldsymbol{\mathsf{ZAC}}$ WOODFIN

Hired as assistant strength and conditioning – MARK LOVAT, GRANT THORNE

Hired as assistant sports performance – speed training – JOHN SHAW

April 1

Traded – a 2024 seventh-round pick (221st overall) and a 2025 third-round pick to the Kansas City Chiefs for **CB L'JARIUS SNEED** and a 2024 seventh-round pick (252nd overall)

April 12

Traded – a 2024 seventh-round pick (227th overall) to the Cleveland Browns for **T LEROY WATSON IV**

April 25

Drafted - T JC LATHAM (first round, 7th overall)

April 26

Drafted - DT T'VONDRE SWEAT (second round, 38th overall)

April 27

Drafted – LB CEDRIC GRAY (fourth round, 106th overall), CB JARVIS BROWNLEE JR. (fifth round, 146th overall), WR JHA'QUAN JACKSON (sixth round, 182nd overall), LB JAMES WILLIAMS (seventh round, 242nd overall), OLB JAYLEN HARRELL (seventh round, 252nd overall)

May 6

Signed as free agent – DT MARLON DAVIDSON

May 7

Waived - DT SHAKEL BROWN

May 10

Signed - fifth-round choice CB JARVIS BROWNLEE JR., sixth-round choice WR JHA'QUAN JACKSON, seventh-round choice LB JAMES WILLIAMS and seventh-round choice OLB JAYLEN HARRELL

Signed undrafted free agents – T BRIAN DOOLEY, OLB KHALID DUKE, S KEATON ELLIS, C X'ZAUVEA GADLIN, CB ROD GATTISON, DL ISAIAH ITON, CB ROBERT JAVIER, CB GABE JEUDY-LALLY, RB DILLON JOHNSON, TE DAVID MARTIN-ROBINSON, K BRAYDEN NARVESON, WR BRYCE OLIVER, WR SAM SCHNEE, RB JABARI SMALL, G CODY SPENCER and TE STEVEN STILIANOS

May 11

Signed - first-round choice T JC LATHAM

May 13

Waived - CB ROD GATTISON

Signed as free agent - TE NICK VANNETT

May 14

Signed as free agent - WR TYLER BOYD

May 29

Signed - fourth-round choice LB CEDRIC GRAY

June 5

Signed - second-round choice DT T'VONDRE SWEAT

June 12

Signed as free agent - T GERON CHRISTIAN SR.

June 1

Waived with injury waiver - C X'ZAUVEA GADLIN

July 11

Signed as free agent - S JAMAL ADAMS

July 23

Declared physically unable to perform – WR COLTON DOWELL, T NICHOLAS PETIT-FRERE

July 2

Waived - RB DILLON JOHNSON

Signed as free agent - C/G COREY LEVIN, OLB SHANE RAY

August 2

Passed physical – T NICHOLAS PETIT-FRERE





TENNESSEE TITANS UNOFFICIAL DEPTH CHART

OFFENSE

WR	0	Calvin Ridley	15	Nick Westbrook-Ikhine	5	Kearis Jackson
					80	Bryce Oliver
TE	85	Chig Okonkwo / 81 Josh Whyle	84	Nick Vannett	89	Thomas Odukoya
					88	
					<u>86</u>	Steven Stilianos
LT	<u>55</u>	JC Latham	64	Geron Christian Sr.	72	Leroy Watson IV
LG	77	Peter Skoronski	76	Andrew Rupcich	<u>68</u>	Brian Dooley
С	79	Lloyd Cushenberry III	60	Daniel Brunskill	62	Corey Levin
20		O b - di Ob d	7.5	Dillara Dadama	<u>70</u>	Cole Spencer
RG	53	Saahdiq Charles Nicholas Petit-Frere	75	Dillon Radunz	73	Lachavious Simmons
RT	78		61	John Ojukwu	71	Jaelyn Duncan
WR	83	Tyler Boyd	18	Kyle Philips	12	Mason Kinsey
WR	10	De Andre Henkins	16	Trouden Durke	<u>19</u> 82	Jha'Quan Jackson Tre'Shaun Harrison
VVIK	10	DeAndre Hopkins	16	Treylon Burks		
					<u>87</u> (14	
OΡ	8	Will Levis	11	Mason Rudolph	7	Malik Willis
QB RB	20		25	Hassan Haskins	, 36	Julius Chestnut
KD	20	Tony Pollard / 2 Tyjae Spears	25	паззан пазкінз	31	
					31	Japan Smail
				DEFENCE		
				<u>DEFENSE</u>		
DE	69	Sebastian Joseph-Day	91	Keondre Coburn	96	TK McLendon Jr.
NT	93	T'Vondre Sweat	97	Quinton Bohanna		
DT	98	Jeffery Simmons	90	Marlon Davidson	76	Isaiah Iton
OLB	49	Arden Key	99	Rashad Weaver	92	Jaylen Harrell
		•			<u>53</u>	Khalid Duke
ILB	56	Kenneth Murray Jr.	54	Garret Wallow	41	Otis Reese IV
					57	Luke Gifford
					47	JoJo Domann
ILB	50	Jack Gibbens	45	Chance Campbell	<u>51</u>	Cedric Gray
					<u>52</u>	James Williams
OLB	58	Harold Landry III	59	Shane Ray	42	Caleb Murphy
					48	Thomas Rush
CB	13	Chidobe Awuzie	23	Tre Avery	3	Caleb Farley
NCB	21	Roger McCreary	25	Eric Garror	40	Anthony Kendall
					<u>35</u>	Robert Javier
S	37	Amani Hooker	24	Elijah Molden	28	Shyheim Carter
_					<u>31</u>	Keaton Ellis
S	33	Jamal Adams	44	Mike Brown	39	Matthew Jackson
СВ	38	L'Jarius Sneed	<u>29</u>	Jarvis Brownlee Jr.	<u>32</u>	Gabe Jeudy-Lally
					30	Tay Gowan
			SPI	ECIAL TEAMS		
			<u> </u>	LUIAL I LAINU		
K	6	Nick Folk	<u>47</u>	Brayden Narveson		
KO	6	Nick Folk	<u>47</u>	Brayden Narveson		
Р	4	Ryan Stonehouse	17	Ty Zentner		
Н	4	Ryan Stonehouse	17	Ty Zentner		
PR	12	Mason Kinsey	5	Kearis Jackson	18	Kyle Philips
KOR	2	Tyjae Spears	5	Kearis Jackson	<u>19</u>	Jha'Quan Jackson
LS	46	Morgan Cox				

Rookies are <u>underlined</u> As of Aug. 4, 2024 () - Physically Unable to Perform

TITANS PRONUNCIATION GUIDE

CHIDOBE AWUZIE (CHIH-doe-bay ah-WOOZ-yay); TREYLON Burks (TRAY-lin); SAAHDIQ Charles (SUH-deek); GERON Christian Jr. (JARE-en); KEONDRE Coburn (kee-AHN-dray); SHYHEIM Carter (shah-HEEM); Eric GARROR (GAIR-er); TRE'SHAUN Harrison (TRAY-shawn); HASSAN Haskins (huh-SAAN); Isaiah ITON (EYE-tin); KEARIS Jackson (key-AIR-iss); Thomas ODUKOYA (OH-due-COY-ah); John OJUKWU (oh-JOO-koo); Chig OKONKWO (oh-KAHN-kwoh); Nicholas PETIT-FRERE (puh-TEET FRAIR); Dillon RADUNZ (RAY-dinz); Andrew RUPCICH (RUP-sitch); Peter SKORONSKI (skuh-RON-ski); TYJAE Spears (TAH-zhay); Nick Westbrook-IKHINE (uh-KEEN-ay); Josh WHYLE (WHY-lee); TY ZENTNER (ZINT-ner)





		TENNESSEE TITA	ANS RO	OSTER BY EXPERI	ENCE		
17TH YEAR		Calvin Ridley	WR	Lachavious Simmons	OL	Thomas Odukoya	TE
Nick Folk	K	Jeffery Simmons	DT	Rvan Stonehouse	P	John Oiukwu	OL
TVIOR T OIR	10	denery cuminons	Β.	Malik Willis	QB	Andrew Rupcich	OL
15TH YEAR		5TH YEAR		Wall Wills	QD	Thomas Rush	OLB
Morgan Cox	LS	Saahdig Charles	OL	2ND YEAR		Thomas raon	OLD
me.gan. cex		Lloyd Cushenberry III	C	Mike Brown	S	ROOKIE DRAFT PIO	CKS
12TH YEAR		Kenneth Murray Jr.	LB	Keondre Coburn	DL	Jarvis Brownlee Jr.	CB
DeAndre Hopkins	WR	Shane Ray	OLB	JoJo Domann	LB	Cedric Gray	LB
20, 11,110, 110, 1111	••••	L'Jarius Sneed	CB	Colton Dowell (PUP)	WR	Jaylen Harrell	OLB
9TH YEAR		Nick Westbrook-Ikhine	WR	Jaelyn Duncan	OL	Jha'Quan Jackson	WR
Tyler Boyd	WR			Eric Garror	СВ	JC Latham	Т
Nick Vannett	TE	4TH YEAR		Jack Gibbens	LB	T'Vondre Sweat	NT
		Quinton Bohanna	DL	Tay Gowan	DB	James Williams	LB
8TH YEAR		Marlon Davidson	DT	Kearis Jackson	WR		
Jamal Adams	S	Caleb Farley	СВ	Matthew Jackson	S	ROOKIE FREE AGE	NTS
Chidobe Awuzie	CB	Elijah Molden	CB	Anthony Kendall	CB	Brian Dooley	T
		Dillon Radunz	OL	Mason Kinsey	WR	Khalid Duke	OLB
7TH YEAR		Garret Wallow	LB	Will Levis	QB	Keaton Ellis	S
Geron Christian Sr.	Т	Rashad Weaver	OLB	TK McLendon Jr.	DE	Isaiah Iton	DL
Arden Key	OLB			Caleb Murphy	OLB	Robert Javier	CB
Harold Landry III	OLB	3RD YEAR		Otis Reese IV	LB	Gabe Jeudy-Lally	CB
Mason Rudolph	QB	Tre Avery	CB	Peter Skoronski	OL	David Martin-Robinson	TE
·		Treylon Burks	WR	Tyjae Spears	RB	Brayden Narveson	K
6TH YEAR		Chance Campbell	LB	Leroy Watson IV	Τ	Bryce Oliver	WR
Daniel Brunskill	OL	Julius Chestnut	RB	Josh Whyle	TE	Sam Schnee	WR
Luke Gifford	LB	Hassan Haskins	RB	Ty Zentner	Р	Jabari Small	RB
Amani Hooker	S	Roger McCreary	CB			Cody Spencer	G
Sebastian Joseph-Day	DL	Chig Okonkwo	TE	1ST YEAR		Steven Stilianos	TE
Corey Levin	C/G	Nicholas Petit-Frere	OL	Shyheim Carter	DB		
Tony Pollard	RB	Kyle Philips	WR	Tre'Shaun Harrison	WR	As of Aug. 4, 2024	
		T.		T.		I	

						·		
		TENNES	SSEE TITANS ROS	TER E	BY DRAFT	ROUND		
ROUND 1			Hassan Haskins	RB	2022	Isaiah Iton	DL	2024
Player	Pos.	Year	Chiq Okonkwo	TE	2022	Robert Javier	CB	2024
JC Latham	T	2024	Rashad Weaver	OLB	2021	Gabe Jeudy-Lally	CB	2024
Peter Skoronski	OL	2023	Saahdiq Charles	OL	2020 (Was)	David Martin-Robinson	TE	2024
Treylon Burks	WR	2022	L'Jarius Sneed	CB	2020 (KC)	Brayden Narveson	K	2024
Caleb Farley	CB	2021	Amani Hooker	S	2019	Bryce Oliver	WR	2024
Kenneth Murray Jr.	LB	2020 (LAC)	Tony Pollard	RB	2019 (Dal)	Sam Schnee	WR	2024
Jeffery Simmons	DT	2019				Jabari Small	RB	2024
Calvin Ridley	WR	2018 (Atl)	ROUND 5			Cody Spencer	G	2024
Jamal Adams	S	2017 (NYJ)	Player	Pos.	Year	Steven Stilianos	TE	2024
Shane Ray	OLB	2015 (Den)	Jarvis Brownlee Jr.	CB	2024	Eric Garror	CB	2023
DeAndre Hopkins	WR	2013 (Hou)	Josh Whyle	TE	2023	Tre'Shaun Harrison	WR	2023
			Kyle Philips	WR	2022	Kearis Jackson	WR	2023
ROUND 2			Garret Wallow	LB	2021 (Hou)	Matthew Jackson	S	2023
Player	Pos.	Year				Anthony Kendall	CB	2023
T'Vondre Sweat	NT	2024	ROUND 6			TK McLendon Jr.	DE	2023
Will Levis	QB	2023	Player	Pos.	Year	Caleb Murphy	OLB	2023
Roger McCreary	CB	2022	Jha'Quan Jackson	WR	2024	John Ojukwu	OL	2023
Dillon Radunz	T	2021	Keondre Coburn	DL	2023 (KC)	Otis Reese IV	LB	2023
Marlon Davidson	DT	2020 (Atl)	Jaelyn Duncan	OL	2023	Thomas Rush	OLB	2023
Harold Landry III	OLB	2018	Chance Campbell	LB	2022	Ty Zentner	P	2023 (Phi)
Chidobe Awuzie	CB	2017 (Dal)	Quinton Bohanna	DL	2021 (Dal)	Tre Avery	СВ	2022
Tyler Boyd	WR	2016 (Cin)	Tay Gowan	СВ	2021 (Ari)	Mike Brown	S	2022 (Min)
			Sebastian Joseph-Day	DL	2018 (LAR)	Julius Chestnut	RB	2022
ROUND 3	_	v	Corey Levin	C/G	2017	JoJo Domann	LB	2022 (Ind)
Player	Pos.	Year	Nick Folk	K	2007 (Dal)	Jack Gibbens	LB	2022
Tyjae Spears	RB	2023	BOLING 7			Thomas Odukoya	TE	2022
Nicholas Petit-Frere	OL	2022	ROUND 7	D	V	Andrew Rupcich	OL	2022 2022
Malik Willis	QB	2022	Player	Pos.	Year	Ryan Stonehouse	P T	
Elijah Molden	СВ	2021	Jaylen Harrell	OLB	2024	Leroy Watson IV	-	2022 (Atl)
Lloyd Cushenberry III	C T	2020 (Den)	James Williams	LB WR	2024 2023	Shyheim Carter	DB WR	2020 (NYJ)
Geron Christian Sr.		2018 (Was)	Colton Dowell (PUP)			Mason Kinsey	WR	2020 2020
Arden Key	OLB QB	2018 (Oak)	Lachavious Simmons	OL	2020 (Chi)	Nick Westbrook-Ikhine Luke Gifford	LB	
Mason Rudolph Nick Vannett	TE	2018 (Pit)	UNDRAFTED			Daniel Brunskill		2019 (Dal)
NICK VAIITIEU	1 =	2016 (Sea)		Poc	Year		OL LS	2017 (Atl)
ROUND 4			Player Brian Dooley	<u>Pos.</u> T	2024	Morgan Cox	LO	2010 (Bal)
Player	Pos.	Year	Khalid Duke	OLB	2024	As of Aug. 4, 2024		
Cedric Gray	LB	2024	Knalid Duke Keaton Ellis	S	2024	A5 01 Aug. 4, 2024		
Cedile Gray	LD	2024	Reaton Ellis	3	2024	T		





\/= - =						
YEAR 2024	T DT LB CB WR LB OLB	JC Latham (1) T'Vondre Sweat (2) Cedric Gray (4) Jarvis Brownlee Jr. (5) Jha'Quan Jackson (6) James Williams (7a) Jaylen Harrell (7b)		Chidobe Awuzie (UFA-CIN) Lloyd Cushenberry III (UFA-DEN) Kenneth Murray Jr. (UFA-LAC) Tony Pollard (UFA-DAL) Saahdiq Charles (UFA-WAS) Calvin Ridley (UFA-JAX) Mason Rudolph (UFA-PIT) Sebastian Joseph-Day (UFA-SF) Brian Dooley (FA) Khalid Duke (FA) Keaton Ellis (FA) Isaiah Iton (FA) Robert Javier (FA) Gabe Jeudy-Lally (FA) David Martin-Robinson (FA) Bryce Oliver (FA) Sam Schnee (FA) Jabari Small (FA) Cole Spencer (FA)		ADES/WAIVERS (4) L'Jarius Sneed (T-KC) Leroy Watson IV (T-CLE)
2023	OL	Peter Skoronski (1)	TE TE WR T S OLB	Steven Stilianos (FA) Nick Vannett (FA) Tyler Boyd (FA) Geron Christian Sr. (FA) Jamal Adams (FA) Shane Ray (FA) Shyheim Carter (FA)	К	Nick Folk (T-NE)
	QB RB TE OL WR	Will Levis (2) Tyjae Spears (3) Josh Whyle (5) Jaelyn Duncan (6) Colton Dowell (7)	OL LB OLB S CB OLB DE OL LB OLB DB WR WR DB DT OL P LB DL LB DL LB	Daniel Brunskill (UFA-SF) Luke Gifford (UFA-DAL) Arden Key (UFA-JAX) Tre'Shaun Harrison (FA) Matthew Jackson (FA) Anthony Kendall (FA) Caleb Murphy (FA) TK McLendon Jr. (FA) John Ojukwu (FA) Otis Reese IV (FA) Thomas Rush (FA) Eric Garror (FA) Kearis Jackson (FA) DeAndre Hopkins (FA) Tay Gowan (FA) Marlon Davidson (FA) Lachavious Simmons (FA) Ty Zentner (FA) Quinton Bohanna (FA) Keondre Coburn (FA) Garret Wallow (FA)		
2022	WR CB OL QB RB TE WR LB	Treylon Burks (1) Roger McCreary (2) Nicholas Petit-Frere (3a) Malik Willis (3b) Hassan Haskins (4a) Chig Okonkwo (4b) Kyle Philips (5) Chance Campbell (6b)	CB RB LB TE P OL S	Tre Avery (FA) Julius Chestnut (FA) Jack Gibbens (FA) Thomas Odukoya (FA) Ryan Stonehouse (FA) Andrew Rupcich (FA) Mike Brown (FA)		
2021	CB OL DB OLB	Caleb Farley (1) Dillon Radunz (2) Elijah Molden (3b) Rashad Weaver (4b)	LS WR	Morgan Cox (UFA-BAL) Mason Kinsey (FA)	C/G	Corey Levin (W-NYJ)
2020			WR	Nick Westbrook-Ikhine (FA)		
2019	DT S	Jeffery Simmons (1) Amani Hooker (4)				
2018	OLB	Harold Landry III (2)				

As of Aug. 4, 2024



		TE	NNES	SEE T	ITANS PO	OSIT	IONAL ROSTER -	OFFENSE	
QUAI	RTERBACKS (3)								
8	Levis, Will	QB	6-4	229	6/27/99	2	Kentucky	Madison, Conn.	D2-'23
11	Rudolph, Mason	QB	6-5	235	7/17/95	7	Oklahoma State	Rock Hill, S.C.	UFA (PIT)-'24
7	Willis, Malik	QB	6-1	219	5/25/99	3	Liberty	Atlanta, Ga.	D3b-'22
DIINI	NING BACKS (5)								
36	Chestnut, Julius	RB	5-11	228	10/26/00	3	Sacred Heart	Bowie, Md.	FA-'22
25	Haskins, Hassan	RB	6-2	228	11/26/99	3	Michigan	St. Louis, Mo.	D4a-'22
20	Pollard, Tony	RB	6-0	209	4/30/97	6	Memphis	Memphis, Tenn.	UFA (DAL)-'24
31	Small, Jabari	RB	5-9	198	1/31/01	R	Tennessee	Memphis, Tenn.	FA-'24
2	Spears, Tyjae	RB	5-11	195	6/15/01	2	Tulane	Ponchatoula, La.	D3-'23
_	орошо, тујао	I LD	0 11	100	0/10/01	_	raidite	i ononatodia, Ed.	20 20
	RECEIVERS (13)								
83	Boyd, Tyler	WR	6-2	203	11/15/94	9	Pittsburgh	Clairton, Pa.	FA-'24
16	Burks, Treylon	WR	6-2	225	3/23/00	3	Arkansas	Warren, Ark.	D1-'22
14	Dowell, Colton	WR	6-3	212	4/19/99	2	Tennessee-Martin	Lebanon, Tenn.	D7-'23
82	Harrison, Tre'Shaun	WR	5-11	188	6/26/00	1	Oregon State	Seattle, Wash.	FA-'23
10	Hopkins, DeAndre	WR	6-1	212	6/6/92	12	Clemson	Central, S.C.	FA-'23
19	Jackson, Jha'Quan	WR	5-9	188	5/15/00	R	Tulane	Luling, La.	D6-'24
5	Jackson, Kearis	WR	5-11	196	12/9/99	2	Georgia	Fort Valley, Ga.	FA-'23
12	Kinsey, Mason	WR	5-11	200	8/29/98	2	Berry College	Demorest, Ga.	FA-'21
80	Oliver, Bryce	WR	6-1	214	5/19/00	R	Youngstown State	Fort Lauderdale, Fla.	FA-'24
18	Philips, Kyle	WR	5-11	189	6/17/99	3	UCLA	San Marcos, Calif.	D5-'22
0	Ridley, Calvin	WR	6-1	190	12/20/94	6	Alabama	Fort Lauderdale, Fla.	UFA (JAX)-'24
87	Schnee, Sam	WR	5-10	191	4/1/00	R	Northern Iowa	Dubuque, Iowa	FA-'24
15	Westbrook-Ikhine, Nick	WR	6-2	211	3/21/97	5	Indiana	Lake Mary, Fla.	FA-'20
TIGH	T ENDS (6)								
88	Martin-Robinson, David	TE	6-3	247	12/26/99	R	Temple	Landisville, Pa.	FA-'24
89	Odukoya, Thomas	TE	6-6	253	5/5/97	1	Eastern Michigan	Almere, Netherlands	FA-'22
85	Okonkwo, Chig	TE	6-3	238	9/8/99	3	Maryland	Powder Springs, Ga.	D4b-'22
86	Stilianos, Steven	TE	6-5	251	2/25/00	R	lowa	Hayes, Va.	FA-'24
84	Vannett, Nick	TE	6-5	257	3/6/93	9	Ohio State	Westerville, Ohio	FA-'24
81	Whyle, Josh	TE	6-7	248	9/8/99	2	Cincinnati	Cincinnati, Ohio	D5-'23
CENT	TED C (2)								
60	<u>(ERS (3)</u> Brunskill, Daniel	OL	6-5	300	1/27/94	6	San Diego State	Valley Center, Calif.	UFA (SF)-'23
79	Cushenberry III, Lloyd	C	6-4	315	11/22/97	5	Louisiana State	Carville, La.	UFA (DEN)-'24
62	Levin, Corey	C/G	6-4	307	8/12/94	6	Chattanooga	Dacula, Ga.	W (NYJ)-'21
02	Levill, Coley	C/G	0-4	307	0/12/94	O	Chattanooga	Dacula, Ga.	VV (IVI3)-21
	RDS (5)								
53	Charles, Saahdiq	OL	6-4	322	7/26/99	5	Louisiana State	New Orleans, La.	UFA (WAS)-'24
76	Rupcich, Andrew	OL	6-6	318	4/1/99	1	Culver-Stockton	Wonder Lake, III.	FA-'22
73	Simmons, Lachavious	OL	6-5	315	9/12/96	3	Tennessee State	Selma, Ala.	FA-'23
77	Skoronski, Peter	OL	6-4	313	7/31/01	2	Northwestern	Park Ridge, III.	D1-'23
70	Spencer, Cole	G	6-3	307	4/12/99	R	Texas Tech	Louisville, Ky.	FA-'24
TACK	(LES (8)								
64	Christian Sr., Geron	Т	6-5	315	9/10/96	7	Louisville	Ocala, Fla.	FA-'24
68	Dooley, Brian	Т	6-5	318	12/18/99	R	Eastern Michigan	Bowling Green, Ohio	FA-'24
71	Duncan, Jaelyn	OL	6-6	306	7/8/00	2	Maryland	New Carrollton, Md.	D6-'23
55	Latham, JC	Т	6-6	342	2/8/03	R	Alabama	Oak Creek, Wis.	D1-'24
61	Ojukwu, John	OL	6-5	309	1/9/99	1	Boise State	Boise, Idaho	FA-'23
78	Petit-Frere, Nicholas	OL	6-5	316	9/15/99	3	Ohio State	Tampa, Fla.	D3a-'22
75	Radunz, Dillon	OL	6-6	301	3/28/98	4	North Dakota State	Becker, Minn.	D2-'21
72	Watson IV, Leroy	Т	6-5	310	6/10/98	2	Texas-San Antonio	Snellville, Ga.	T (CLE)-'24
1.051	C CNADDED (4)								
46	G SNAPPER (1) Cox, Morgan	LS	6-4	233	4/26/86	15	Tennessee	Collierville, Tenn.	UFA (BAL)-'21
70	con, morgan		0.4	_00	1/20/00	10	15111155555	Joine, 101111.	J., ((D, (L)- 2)
	CEKICKERS (2)		_						
6	Folk, Nick	K	6-1	225	11/5/84	17	Arizona	Sherman Oaks, Calif.	T (NE)-'23
47	Narveson, Brayden	K	5-11	215	9/28/99	R	North Carolina State	Scottsdale, Ariz.	FA-'24

As of Aug. 4, 2024



	TENNESSEE TITANS POSITIONAL ROSTER - DEFENSE										
DEF	ENSIVE LINEMEN (8)										
97	Bohanna, Quinton	DL	6-4	360	3/16/99	4	Kentucky	Memphis, Tenn.	FA-'23		
91	Coburn, Keondre	DL	6-2	332	5/23/00	2	Texas	Houston, Texas	FA-'23		
90	Davidson, Marlon	DT	6-3	303	5/11/98	4	Auburn	Greenville, Ala.	FA-'23		
76	Iton, Isaiah	DL	6-2	277	8/23/01	R	Rutgers	Houston, Texas	FA-'24		
69	Joseph-Day, Sebastian		6-4	310	3/21/95	6	Rutgers	Stroudsburg, Pa.	UFA (SF)-'24		
96	McLendon Jr., TK	DE	6-4	275	2/27/99	2	Eastern Kentucky	Soperton, Ga.	FA-'23		
98	Simmons, Jeffery	DT	6-4	305	7/28/97	6	Mississippi State	Macon, Miss.	D1-'19		
93	Sweat, T'Vondre	DT	6-4	366	7/11/01	R	Texas	Hunstville, Texas	D2-'24		
LINE	BACKERS (17)										
<u>45</u>	Campbell, Chance	LB	6-2	232	10/8/99	3	Mississippi	Ellicott City, Md.	D6b-'22		
47	Domann, JoJo	LB	6-1	230	7/28/97	2	Nebraska	Colorado Springs, Colo.	FA-'23		
53	Duke, Khalid	OLB	6-3	246	2/27/01	R	Kansas State	Atlanta, Ga.	FA-'24		
50	Gibbens, Jack	LB	6-3	242	11/24/98	2	Minnesota	Bulverde, Texas	FA-'22		
57	Gifford, Luke	LB	6-3	243	8/28/95	6	Nebraska	Lincoln, Neb.	UFA (DAL)-'23		
51	Gray, Cedric	LB	6-2	234	10/30/02	R	North Carolina	Charlotte, N.C.	D4-'24		
92	Harrell, Jaylen	OLB	6-4	247	5/1/02	R	Michigan	Tampa, Fla.	D7b-'24		
49	Key, Arden	OLB	6-5	240	5/3/96	7	Louisiana State	Atlanta, Ga.	UFA (JAX)-'23		
58	Landry III, Harold	OLB	6-2	252	6/5/96	7	Boston College	Spring Lake, N.C.	D2-'18		
42	Murphy, Caleb	OLB	6-3	254	12/15/99	2	Ferris State	Dowagiac, Mich.	FA-'23		
56	Murray Jr., Kenneth	LB	6-2	241	11/16/98	5	Oklahoma	Missouri City, Texas	UFA (LAC)-'24		
59	Ray, Shane	OLB	6-3	245	5/18/93	5	Missouri	Shawnee Mission, Kan.	FA-'24		
41	Reese IV, Otis	LB	6-3	214	7/2/98	2	Mississippi	Leesburg, Ga.	FA-'23		
48	Rush, Thomas	OLB	6-3	251	1/31/00	1	Minnesota	Marysville, Ohio	FA-'23		
54	Wallow, Garret	LB	6-2	230	1/25/99	4	Texas Christian	New Orleans, La.	FA-'23		
99	Weaver, Rashad	OLB	6-4	259	11/10/97	4	Pittsburgh	Fort Lauderdale, Fla.	D4b-'21		
52	Williams, James	LB	6-4	232	2/15/03	R	Miami (Fla.)	Fort Lauderdale, Fla.	D7a-'24		
	·		•	0_	27.0700				2.4 2.		
	NERBACKS (11)	0.0	F 44	405	0/00/07	0	Dutana	Daliffornia Mal	EA 100		
23	Avery, Tre	СВ	5-11	185	2/26/97	3	Rutgers	Baltimore, Md.	FA-'22		
13	Awuzie, Chidobe	СВ	6-0	202	5/24/95	8	Colorado	San Jose, Calif.	UFA (CIN)-'24		
29	Brownlee Jr., Jarvis	СВ	5-10	194	7/13/01	R	Louisville	Miami Gardens, Fla.	D5-'24		
3	Farley, Caleb	СВ	6-2	197	11/2/98	4	Virginia Tech	Maiden, N.C.	D1-'21		
25	Garror, Eric	DB	5-8	174	3/31/00	2	Louisiana-Lafayette	Mobile, Ala.	FA-'23		
30	Gowan, Tay	DB	6-2	185	1/7/98	2	Central Florida	Covington, Ga.	FA-'23		
35	Javier, Robert	CB	6-0	193	5/26/00	R	Towson	Bronx, N.Y.	FA-'24		
32	Jeudy-Lally, Gabe	CB	6-1	189	2/16/01	R	Tennessee	Austin, Texas	FA-'24		
40	Kendall, Anthony	СВ	5-10	188	12/17/99	2	Baldwin Wallace	Port Richey, Fla.	FA-'23		
21	McCreary, Roger	CB	5-11	190	2/10/00	3	Auburn	Mobile, Ala.	D2-'22		
38	Sneed, L'Jarius	СВ	6-1	192	1/21/97	5	Louisiana Tech	Minden, La.	T (KC)-'24		
	ETIES (7)										
33	Adams, Jamal	S	6-1	213	10/17/95	8	Louisiana State	Lewisville, Texas	FA-'24		
44	Brown, Mike	S	6-1	218	4/7/99	2	Miami (Ohio)	Grand Rapids, Mich.	FA-'22		
28	Carter, Shyheim	DB	5-10	194	12/15/97	1	Alabama	Kentwood, La.	FA-'22		
31	Ellis, Keaton	S	5-11	185	2/22/01	R	Penn State	State College, Pa.	FA-'24		
37	Hooker, Amani	S	5-11	210	6/14/98	6	lowa	Minneapolis, Minn.	D4-'19		
39	Jackson, Matthew	S	6-1	209	11/9/98	2	Eastern Kentucky	Nashville, Tenn.	FA-'23		
24	Molden, Elijah	DB	5-10	192	1/30/99	4	Washington	West Linn, Ore.	D3b-'21		
PUN'	TERS (2)										
4	Stonehouse, Ryan	Р	5-10	193	5/11/99	3	Colorado State	La Verne, Calif.	FA-'22		
17	Zentner, Ty	Р	6-2	199	6/7/98	2	Kansas State	Topeka, Kan.	FA-'23		

As of Aug. 4, 2024



	2024 TENNESSEE TITANS ALPHABETICAL ROSTER										
). NAME	:	POS.	HT.	WT.	BIRTHDATE	EXP.	COLLEGE	HOMETOWN	ACQUIRED		
		S	6-1	213	10/17/95	8	Louisiana State	Lewisville, Texas	FA-'24		
Avery,		CB	5-11	185	2/26/97	3	Rutgers	Baltimore, Md.	FA-'22		
		CB	6-0	202	5/24/95	8	Colorado	San Jose, Calif.	UFA (CIN)-'24		
		DL	6-4	360	3/16/99	4	Kentucky	Memphis, Tenn.	FA-'23		
Boyd,		WR S	6-2	203 218	11/15/94 4/7/99	9	Pittsburgh	Clairton, Pa.	FA-'24 FA-'22		
		CB	6-1 5-10	194	7/13/01	Z R	Miami (Ohio) Louisville	Grand Rapids, Mich. Miami Gardens, Fla.	D5-'24		
		OL	6-5	300	1/27/94	6	San Diego State	Valley Center, Calif.	UFA (SF)-'23		
		WR	6-2	225	3/23/00	3	Arkansas	Warren, Ark.	D1-'22		
		LB	6-2	232	10/8/99	3	Mississippi	Ellicott City, Md.	D6b-'22		
		DB	5-10	194	12/15/97	1	Alabama	Kentwood, La.	FA-'22		
Charle		OL	6-4	322	7/26/99	5	Louisiana State	New Orleans, La.	UFA (WAS)-'24		
		RB	5-11	228	10/26/00	3	Sacred Heart	Bowie, Md.	FA-'22		
		T	6-5	315	9/10/96	7	Louisville	Ocala, Fla.	FA-'24		
		DL	6-2	332	5/23/00	2	Texas	Houston, Texas	FA-'23		
		LS	6-4	233	4/26/86	15	Tennessee	Collierville, Tenn.	UFA (BAL)-'21		
		C DT	6-4 6-3	315 303	11/22/97 5/11/98	5 4	Louisiana State Auburn	Carville, La. Greenville, Ala.	UFA (DEN)-'24 FA-'23		
		LB	6-3 6-1	230	7/28/97	2	Nebraska	Colorado Springs, Colo.	FA-23 FA-'23		
		T	6-5	318	12/18/99	R	Eastern Michigan	Bowling Green, Ohio	FA-'24		
		OLB	6-3	246	2/27/01	R	Kansas State	Atlanta, Ga.	FA-'24		
		OL	6-6	306	7/8/00	2	Maryland	New Carrollton, Md.	D6-'23		
		S	5-11	185	2/22/01	R	Penn State	State College, Pa.	FA-'24		
		CB	6-2	197	11/2/98	4	Virginia Tech	Maiden, N.C.	D1-'21		
Folk, N		K	6-1	225	11/5/84	17	Arizona	Sherman Oaks, Calif.	T (NE)-'23		
Garro		DB	5-8	174	3/31/00	2	Louisiana-Lafayette	Mobile, Ala.	FA-'23		
		LB	6-3	242	11/24/98	2	Minnesota	Bulverde, Texas	FA-'22		
		LB	6-3	243	8/28/95	6	Nebraska	Lincoln, Neb.	UFA (DAL)-'23		
Gowai		DB	6-2	185	1/7/98	2	Central Florida	Covington, Ga.	FA-'23		
		LB	6-2	234	10/30/02	R	North Carolina	Charlotte, N.C.	D4-'24		
		OLB WR	6-4 5-11	247 188	5/1/02	R	Michigan Orogon State	Tampa, Fla.	D7b-'24		
		WR RB	5-11 6-2	188 228	6/26/00 11/26/99	1	Oregon State Michigan	Seattle, Wash. St. Louis, Mo.	FA-'23 D4a-'22		
		S	5-11	228	6/14/98	6	lowa	Minneapolis, Minn.	D4a-22 D4-'19		
		WR	6-1	210	6/6/92	12	Clemson	Central, S.C.	FA-'23		
I Iton, Is		DL	6-2	277	8/23/01	R	Rutgers	Houston, Texas	FA-'24		
		WR	5-9	188	5/15/00	R	Tulane	Luling, La.	D6-'24		
		WR	5-11	196	12/9/99	2	Georgia	Fort Valley, Ga.	FA-'23		
Jackso	on, Matthew	S	6-1	209	11/9/98	2	Eastern Kentucky	Nashville, Tenn.	FA-'23		
		CB	6-0	193	5/26/00	R	Towson	Bronx, N.Y.	FA-'24		
		CB	6-1	189	2/16/01	R	Tennessee	Austin, Texas	FA-'24		
		DL	6-4	310	3/21/95	6	Rutgers	Stroudsburg, Pa.	UFA (SF)-'24		
		CB	5-10	188	12/17/99	2	Baldwin Wallace	Port Richey, Fla.	FA-'23		
Key, A		OLB WR	6-5 5-11	240	5/3/96	7 2	Louisiana State	Atlanta, Ga.	UFA (JAX)-'23		
		OLB	6-2	200 252	8/29/98 6/5/96	7	Berry College Boston College	Demorest, Ga. Spring Lake, N.C.	FA-'21 D2-'18		
Lathar		T	6-6	342	2/8/03	R	Alabama	Oak Creek, Wis.	D1-'24		
		C/G	6-4	307	8/12/94	6	Chattanooga	Dacula, Ga.	W (NYJ)-'21		
Levis,		QB	6-4	229	6/27/99	2	Kentucky	Madison, Conn.	D2-'23		
		TE	6-3	247	12/26/99	R	Temple	Landisville, Pa.	FA-'24		
		CB	5-11	190	2/10/00	3	Auburn	Mobile, Ala.	D2-'22		
McLer	ndon Jr., TK	DE	6-4	275	2/27/99	2	Eastern Kentucky	Soperton, Ga.	FA-'23		
		DB	5-10	192	1/30/99	4	Washington	West Linn, Ore.	D3b-'21		
		OLB	6-3	254	12/15/99	2	Ferris State	Dowagiac, Mich.	FA-'23		
		LB	6-2	241	11/16/98	5	Oklahoma	Missouri City, Texas	UFA (LAC)-'24		
		K	5-11	215	9/28/99	R	North Carolina State	Scottsdale, Ariz.	FA-'24		
		TE	6-6	253	5/5/97	1	Eastern Michigan	Almere, Netherlands	FA-'22		
		OL	6-5	309	1/9/99	1	Boise State Marvland	Boise, Idaho	FA-'23		
		TE WR	6-3 6-1	238 214	9/8/99 5/19/00	3 R	Maryland Youngstown State	Powder Springs, Ga. Fort Lauderdale, Fla.	D4b-'22 FA-'24		
		OL	6-5	316	9/15/99	3	Ohio State	Tampa, Fla.	D3a-'22		
		WR	5-11	189	6/17/99	3	UCLA	San Marcos, Calif.	D5-'22		
		RB	6-0	209	4/30/97	6	Memphis	Memphis, Tenn.	UFA (DAL)-'24		
		OL	6-6	301	3/28/98	4	North Dakota State	Becker, Minn.	D2-'21		
Ray, S	Shane	OLB	6-3	245	5/18/93	5	Missouri	Shawnee Mission, Kan.	FA-'24		
		LB	6-3	214	7/2/98	2	Mississippi	Leesburg, Ga.	FA-'23		
		WR	6-1	190	12/20/94	6	Alabama	Fort Lauderdale, Fla.	UFA (JAX)-'24		
		QB	6-5	235	7/17/95	7	Oklahoma State	Rock Hill, S.C.	UFA (PIT)-'24		
		OL	6-6	318	4/1/99	1	Culver-Stockton	Wonder Lake, III.	FA-'22		
		OLB	6-3	251	1/31/00	1 P	Minnesota	Marysville, Ohio	FA-'23		
		WR DT	5-10 6-4	191 305	4/1/00 7/28/97	R	Northern Iowa	Dubuque, Iowa	FA-'24 D1-'19		
		OL	6-4 6-5	305 315	7/28/97 9/12/96	6 3	Mississippi State Tennessee State	Macon, Miss. Selma, Ala.	D1-19 FA-'23		
		OL	6-4	313	7/31/01	2	Northwestern	Park Ridge, III.	D1-'23		
		RB	5-9	198	1/31/01	R	Tennessee	Memphis, Tenn.	FA-'24		
		CB	6-1	192	1/21/97	5	Louisiana Tech	Minden, La.	T (KC)-'24		
		RB	5-11	195	6/15/01	2	Tulane	Ponchatoula, La.	D3-'23		
	cer, Cole	G	6-3	307	4/12/99	R	Texas Tech	Louisville, Ky.	FA-'24		
Stilian	ios, Steven	TE	6-5	251	2/25/00	R	lowa	Hayes, Va.	FA-'24		
Stonel	house, Ryan	P	5-10	193	5/11/99	3	Colorado State	La Verne, Calif.	FA-'22		
		DT	6-4	366	7/11/01	R	Texas	Hunstville, Texas	D2-'24		
		TE	6-5	257	3/6/93	9	Ohio State	Westerville, Ohio	FA-'24		
		LB	6-2	230	1/25/99	4	Texas Christian	New Orleans, La.	FA-'23		
		T	6-5	310	6/10/98	2	Texas-San Antonio	Snellville, Ga.	T (CLE)-'24		
		OLB	6-4	259	11/10/97	4	Pittsburgh	Fort Lauderdale, Fla.	D4b-'21		
		WR	6-2	211	3/21/97	5	Indiana	Lake Mary, Fla.	FA-'20		
		TE	6-7	248	9/8/99	2	Cincinnati	Cincinnati, Ohio	D5-'23		
		LB	6-4	232	2/15/03	R	Miami (Fla.)	Fort Lauderdale, Fla.	D7a-'24		
		QB P	6-1 6-2	219	5/25/99	3	Liberty Kansas State	Atlanta, Ga.	D3b-'22		
		E .	U-Z	199	6/7/98	4	Kansas State	Topeka, Kan.	FA-'23		
Zentne	er, 1y SICALLY UNABLE TO PERF										

Active Roster Count: 91 As of Aug. 4, 2024

HEAD COACH; BRIAN CALLAHAN

ASSISTANT COACHES: COLT ANDERSON (special teams coordinator), NICK HOLZ (offensive coordinator), DENNARD WILSON (defensive coordinator), BRIAN BELL (assistant director of sports performance),
BEN BLOOM (outside linebackers), FRANK BUSH (linebackers), KYLAN BUTLER (offensive assistant), BILL CALLAHAN (offensive line), STEVE DONATELL (defensive assistant), SCOTT FUCHS (assistant offensive
line), BO HARDEGREE (quarterbacks), CHRIS HARRIS (defensive passing game coordinator/cornerbacks), STEVE JACKSON (secondary/safeties), MATT JONES (offensive assistant), TOM JONES (assistant to the
head coach), RANDY JORDAN (running backs), ANTHONY LEVINE SR. (assistant special teams), LORI LOCUST (defensive quality control), MARK LOVAT (assistant strength and conditioning), PAYTON McCOLLUM
(assistant wide receivers), CLINTON McMILLAN (assistant defensive line), JUSTIN OUTTEN (tight ends), HALEY ROBERTS (sports performance assistant), TRACY ROCKER (defensive line),
JOHN SHAW (assistant sports performance - speed training), LUKE STOCKER (offensive assistant), GRANT THORNE (assistant strength and conditioning), TYKE TOLBERT (wide receivers), ZAC WOODFIN (director
of sports performance)





NAME							RICAL ROSTER	
NAME Calvin Ridlev	POS.	HT.	WT.	AGE	EXP.	COLLEGE	HOMETOWN Fort Lauderdale, Fla.	ACQUIRED
Tyjae Spears	WR RB	6-1 5-11	190 195	29 23	6 2	Alabama Tulane	Fort Lauderdale, Fla. Ponchatoula, La.	UFA (JAX)-'24 D3-'23
Caleb Farley	CB	6-2	197	25	4	Virginia Tech	Maiden, N.C.	D3-23 D1-'21
Ryan Stonehouse	P	5-10	193	25	3	Colorado State	La Verne, Calif.	FA-'22
Kearis Jackson	WR	5-11	196	24	2	Georgia	Fort Valley, Ga.	FA-'23
Nick Folk	K	6-1	225	39	17	Arizona	Sherman Oaks, Calif.	T (NE)-'23
Malik Willis	QB	6-1	219	25	3	Liberty	Atlanta, Ga.	D3b-'22
Will Levis	QB	6-4	229	25	2	Kentucky	Madison, Conn.	D2-'23
DeAndre Hopkins	WR	6-1	212	32	12	Clemson	Central, S.C.	FA-'23
Mason Rudolph	QB	6-5	235	29	7	Oklahoma State	Rock Hill, S.C.	UFA (PIT)-'24
Mason Kinsey	WR	5-11	200	25	2	Berry College	Demorest, Ga.	FA-'21
Chidobe Awuzie	CB	6-0	202	29	8	Colorado	San Jose, Calif.	UFA (CIN)-'24
Nick Westbrook-Ikhine	WR	6-2	211	27	5	Indiana	Lake Mary, Fla.	FA-'20
Treylon Burks	WR	6-2	225	24	3	Arkansas	Warren, Ark.	D1-'22
Ty Zentner	Р	6-2	199	26	2	Kansas State	Topeka, Kan.	FA-'23
Kyle Philips	WR	5-11	189	25	3	UCLA	San Marcos, Calif.	D5-'22
Jha'Quan Jackson	WR	5-9	188	24	R	Tulane	Luling, La.	D6-'24
Tony Pollard	RB	6-0	209	27	6	Memphis	Memphis, Tenn.	UFA (DAL)-'24
Roger McCreary	CB	5-11	190	24	3	Auburn	Mobile, Ala.	D2-'22
Tre Avery	CB	5-11	185	27	3	Rutgers	Baltimore, Md.	FA-'22
Elijah Molden	DB	5-10	192	25	4	Washington	West Linn, Ore.	D3b-'21
Eric Garror	DB	5-8	174	24	2	Louisiana-Lafayette	Mobile, Ala.	FA-'23
Hassan Haskins	RB	6-2	228	24	3	Michigan	St. Louis, Mo.	D4a-'22
Shyheim Carter	DB	5-10	194	26	1	Alabama	Kentwood, La.	FA-'22
Jarvis Brownlee Jr.	CB	5-10	194	23	R	Louisville	Miami Gardens, Fla.	D5-'24
Tay Gowan	DB	6-2	185	26	2	Central Florida	Covington, Ga.	FA-'23
Keaton Ellis	S	5-11	185	23	R	Penn State	State College, Pa.	FA-'24
Jabari Small	RB	5-9	198	23	R	Tennessee	Memphis, Tenn.	FA-'24
Gabe Jeudy-Lally	CB	6-1	189	23	R	Tennessee	Austin, Texas	FA-'24
Jamal Adams	S	6-1	213	28	8	Louisiana State	Lewisville, Texas	FA-'24
Robert Javier	CB	6-0	193	24	R	Towson	Bronx, N.Y.	FA-'24
Julius Chestnut	RB	5-11	228	23	3	Sacred Heart	Bowie, Md.	FA-'22
Amani Hooker	S	5-11	210	26	6	lowa	Minneapolis, Minn.	D4-'19
L'Jarius Sneed	CB	6-1	192	27	5	Louisiana Tech	Minden, La.	T (KC)-'24
Matthew Jackson	S	6-1	209	25	2	Eastern Kentucky	Nashville, Tenn.	FA-'23
Anthony Kendall	CB	5-10	188	24	2	Baldwin Wallace	Port Richey, Fla.	FA-'23
Otis Reese IV	LB	6-3	214	26	2	Mississippi	Leesburg, Ga.	FA-'23
Caleb Murphy	OLB	6-3	254	24	2	Ferris State	Dowagiac, Mich.	FA-'23
Mike Brown	S	6-1	218	25	2	Miami (Ohio)	Grand Rapids, Mich.	FA-'22
Chance Campbell	LB	6-2	232	24	3	Mississippi	Ellicott City, Md.	D6b-'22
Morgan Cox	LS	6-4	233	38	15	Tennessee	Collierville, Tenn.	UFA (BAL)-'21
JoJo Domann	LB	6-1	230	27	2	Nebraska	Colorado Springs, Colo.	FA-'23
Brayden Narveson	K	5-11	215	24	R	North Carolina State	Scottsdale, Ariz.	FA-'24
Thomas Rush	OLB	6-3	251	24	1	Minnesota	Marysville, Ohio	FA-'23
Arden Key	OLB	6-5	240	28	7	Louisiana State	Atlanta, Ga.	UFA (JAX)-'23
Jack Gibbens	LB	6-3	242	25	2	Minnesota	Bulverde, Texas	FA-'22
Cedric Gray	LB	6-2	234	21	R	North Carolina	Charlotte, N.C.	D4-'24
James Williams	LB	6-4	232	21	R	Miami (Fla.)	Fort Lauderdale, Fla.	D7a-'24
Saahdiq Charles	OL	6-4	322	25	5	Louisiana State	New Orleans, La.	UFA (WAS)-'24
Khalid Duke	OLB	6-3	246	23	R	Kansas State	Atlanta, Ga.	FA-'24
Garret Wallow	LB -	6-2	230	25	4	Texas Christian	New Orleans, La.	FA-'23
JC Latham	T	6-6	342	21	R	Alabama	Oak Creek, Wis.	D1-'24
Kenneth Murray Jr.	LB	6-2	241	25	5	Oklahoma	Missouri City, Texas	UFA (LAC)-'24
Luke Gifford	LB	6-3	243	28	6	Nebraska	Lincoln, Neb.	UFA (DAL)-'23
Harold Landry III	OLB	6-2	252	28	7	Boston College	Spring Lake, N.C.	D2-'18
Shane Ray	OLB	6-3	245	31	5	Missouri	Shawnee Mission, Kan.	FA-'24
Daniel Brunskill	OL	6-5	300	30	6	San Diego State	Valley Center, Calif.	UFA (SF)-'23
John Ojukwu	OL O/O	6-5	309	25	1	Boise State	Boise, Idaho	FA-'23
Corey Levin	C/G	6-4	307	29	6	Chattanooga	Dacula, Ga.	W (NYJ)-'21
Geron Christian Sr.	<u>T</u>	6-5	315	27	7	Louisville	Ocala, Fla.	FA-'24
Brian Dooley	T	6-5	318	24	R	Eastern Michigan	Bowling Green, Ohio	FA-'24
Sebastian Joseph-Day	DL	6-4	310	29	6	Rutgers	Stroudsburg, Pa.	UFA (SF)-'24
Cole Spencer	G	6-3	307	25	R	Texas Tech	Louisville, Ky.	FA-'24
Jaelyn Duncan	OL	6-6	306	24	2	Maryland	New Carrollton, Md.	D6-'23
Leroy Watson IV	T	6-5	310	26	2	Texas-San Antonio	Snellville, Ga.	T (CLE)-'24
Lachavious Simmons	OL OL	6-5	315	27	3	Tennessee State	Selma, Ala.	FA-'23
Dillon Radunz	OL	6-6	301	26	4	North Dakota State	Becker, Minn.	D2-'21
Isaiah Iton	DL	6-2	277	22	R	Rutgers Culver Steekten	Houston, Texas	FA-'24
Andrew Rupcich	OL OL	6-6	318	25	1	Culver-Stockton	Wonder Lake, III.	FA-'22
Peter Skoronski	OL	6-4	313	23	2	Northwestern Ohio State	Park Ridge, III.	D1-'23
Nicholas Petit-Frere	OL C	6-5	316	24	3	Ohio State	Tampa, Fla.	D3a-'22
Lloyd Cushenberry III	C	6-4	315	26	5	Louisiana State	Carville, La.	UFA (DEN)-'24
Bryce Oliver	WR TE	6-1 6-7	214 248	24 24	R 2	Youngstown State Cincinnati	Fort Lauderdale, Fla.	FA-'24 D5-'23
Josh Whyle Tre'Shaun Harrison	WR	6- <i>7</i> 5-11	188	24		Oregon State	Cincinnati, Ohio Seattle, Wash.	D5-'23 FA-'23
				29	1		Seattle, wash. Clairton, Pa.	
Tyler Boyd	WR	6-2 6-5	203		9 9	Pittsburgh Ohio State		FA-'24
Nick Vannett Chig Okonkwo	TE	6-5	257	31		Ohio State	Westerville, Ohio	FA-'24
	TE	6-3 6-5	238 251	24 24	3 R	Maryland	Powder Springs, Ga. Hayes, Va.	D4b-'22
Steven Stilianos	TE WR			24	R R	lowa		FA-'24
Sam Schnee		5-10	191			Northern Iowa	Dubuque, Iowa	FA-'24
David Martin-Robinson	TE	6-3	247	24	R	Temple	Landisville, Pa.	FA-'24
Thomas Odukoya	TE	6-6	253	27	1	Eastern Michigan	Almere, Netherlands	FA-'22
Marlon Davidson	DT	6-3	303	26	4	Auburn	Greenville, Ala.	FA-'23
Keondre Coburn	DL	6-2	332	24	2	Texas	Houston, Texas	FA-'23
Jaylen Harrell	OLB	6-4	247	22	R	Michigan	Tampa, Fla.	D7b-'24
T'Vondre Sweat	DT	6-4	366	23	R	Texas	Hunstville, Texas	D2-'24
TK McLendon Jr.	DE	6-4	275	25	2	Eastern Kentucky	Soperton, Ga.	FA-'23
	DL	6-4	360	25	4	Kentucky	Memphis, Tenn.	FA-'23
Quinton Bohanna		C 4	305	27	6	Mississippi State	Macon, Miss.	D1-'19
Jeffery Simmons	DT	6-4						
	OLB	6-4	259	26	4	Pittsburgh	Fort Lauderdale, Fla.	D4b-'21

As of Aug. 4, 2024 Active Roster Count: 91

HEAD COACH: BRIAN CALLAHAN

RESISTANT COACHES: COLT ANDERSON (special teams coordinator), NICK HOLZ (offensive coordinator), DENNARD WILSON (defensive coordinator), BRIAN BELL (assistant director of sports performance), BEN BLOOM (outside linebackers), FRANK BUSH (linebackers), KYLAN BUTLER (offensive assistant), BILL CALLAHAN (offensive line), STEVE DONATELL (defensive assistant), SCOTT FUCHS (assistant offensive line), BO HARDEGREE (quarterbacks), CHRIS HARRIS (defensive passing game coordinator/cornerbacks), STEVE JACKSON (secondary/safeties), MATT JONES (offensive assistant), TOM JONES (assistant to the head coach), RANDY JORDAN (running backs), ANTHONY LEVINE SR. (assistant special teams), LORI LOCUST (defensive quality control), MARK LOVAT (assistant strength and conditioning), PAYTON McCOLLUM (assistant wide receivers), CLINTON McMILLAN (assistant defensive line/pass rush specialist), JUSTIN OUTTEN (tight ends), HALEY ROBERTS (sports performance assistant), TRACY ROCKER (defensive Line), JOHN SHAW (assistant sports performance - speed training), LUKE STOCKER (offensive assistant), GRANT THORNE (assistant strength and conditioning), TYKE TOLBERT (wide receivers), ZAC WOODFIN (director of sports performance)

HOW ACQUIRED KEY: FA (free agent), UFA (unrestricted free agent), RFA (restricted free agent), D (draft pick), W (waivers), T (trade)



