PRESS RELEASE



TENNESSEE TITANS

SAINT THOMAS SPORTS PARK | 460 Great Circle Road | Nashville, TN 37228 | 615-565-4100 | TennesseeTitans.com | @Titans

ROBBIE BOHREN Senior Director of Communications | DWIGHT SPRADLIN Assistant Director of Media Relations

JARED PUFFER Media Relations Manager | KATE GUERRA Team Publicist | KIM SMITH Media Relations Coordinator

FOR IMMEDIATE RELEASE

OCTOBER 14, 2020



TITANS HOST DIVISION RIVAL TEXANS IN WEEK 6



Tennessee Titans (4-0) vs. Houston Texans (1-4)

Sunday, Oct. 18, 2020 • Noon CDT • Nissan Stadium • Nashville, Tenn. • TV: CBS

NASHVILLE — The Tennessee Titans, who are 4-0 for the first time since 2008 and for the second time in franchise history, host the AFC South rival Houston Texans (1-4) this week. Kickoff at Nissan Stadium is scheduled for noon CDT on Sunday, Oct. 18.

The Titans will have a short week to prepare for the Texans after hosting the Buffalo Bills last week in the franchise's first ever Tuesday contest. The matchup was changed from Sunday to Tuesday due to the Titans' COVID-19 outbreak following their Week 3 trip to Minnesota. The Titans' original Week 4 game against the Pittsburgh Steelers was moved to Oct. 25, their original bye date.

At the time of the Bills game, the Titans had eight players on their reserve/COVID-19 lists, including five from their active/inactive roster and three from their practice squad. At the outbreak's peak, there were a total of 14 players on the reserve/COVID-19 lists.

This week marks the Titans' second consecutive game hosting fans at Nissan Stadium. Ticket sales to season ticket members were limited to 15 percent of the venue's normal capacity. The number of fans allowed this season has the potential to increase to 21 percent of the venue's normal capacity under current Center for Disease Control guidelines. Detailed information on the team's Safe Stadium Plan can be found at tennesseetitans.com/safestadium.

THE BROADCAST

This week's game will be regionally televised on CBS, including Nashville affiliate WTVF NewsChannel 5. The broadcast team includes play-by-play announcer **Greg Gumbel**, analyst **Rich Gannon** and reporter **Jay Feely**.

Fans can livestream the game on their mobile devices from the Titans Mobile App (iOS and Android) and on TennesseeTitans.com mobile web. Restrictions apply. For more information visit TennesseeTitans.com or NFL.com/ways-to-watch.

The Titans Radio Network, including Nashville flagship 104.5 The Zone, will carry the game across the Mid-South with the "Voice of the Titans" **Mike Keith**, analyst **Dave McGinnis**, sideline reporter **Amie Wells**, and gameday hosts **Rhett Bryan** and **Jonathan Hutton**.

Additionally, Compass Media Networks will broadcast the game to a national radio audience. Play-by-play announcer **Bill Rosinski** and analyst **Chad Brown** will have the call.

TITANS FIGHT THROUGH ADVERSITY FOR 4-0 START

Last week the Titans and Bills put on the NFL's second Tuesday game since 1946 and the first one since a snowstorm forced the Philadelphia Eagles to host the Minnesota Vikings on Tuesday, Dec. 28, 2010.

Positive COVID-19 test results forced the Titans to close their headquarters, Saint Thomas Sports Park, on Tuesday, Sept. 29, and the facility did not reopen until Saturday, Oct. 10. Following three days of in-person activities, the Titans took the field against the previously unbeaten Bills and won convincingly, 42-16.

The Titans scored 21 points off three turnovers by the Bills, sparked by cornerback Malcolm Butler's two interceptions and 97 total return yards.

Quarterback **Ryan Tannehill** completed 75 percent of his passes (21-of-28) for 195 yards with three touchdowns through the air and one on the ground. He found wide receiver **A.J. Brown** for one touchdown pass and tight end **Jonnu Smith** for two more.

Running back **Derrick Henry** added two touchdown runs, giving him consecutive games with a pair of rushing scores.

THE TEXANS

The Texans opened the 2020 campaign with four consecutive losses. Then, on Oct. 5, the club parted ways with head coach and general manager **Bill O'Brien** and promoted **Romeo Crennel** to interim head coach.

The 73-year-old Crennel, who attended Western Kentucky University, began the season as the team's associate head coach. Last week when the Texans hosted the Jaguars at NRG Stadium, be became the oldest NFL head coach of all-time. The Texans won by a final score of 30-14, earning their first victory of the season.

Texans quarterback **Deshaun Watson** is in his fourth NFL season. In Week 2, he became the first player in NFL history to reach 10,000 career passing yards and 1,000 career rushing yards in his first 40 games. In 2019, he became the NFL's first player to notch consecutive seasons with at least 25 passing touchdowns and five rushing touchdowns.

2020 TITANS SCHEDULE

			Result,	Score,
Day	Date	Opponent	Kickoff	TV
Mon.	Sept. 14	at Denver	W	16-14
Sun.	Sept. 20	JACKSONVILLE	W	33-30
Sun.	Sept. 27	at Minnesota	W	31-30
Sun.	Oct. 4	Bye		
Tue.	Oct. 13	BUFFALO	W	42-16
Sun.	Oct. 18	HOUSTON	Noon	CBS
Sun.	Oct. 25	PITTSBURGH	Noon	CBS
Sun.	Nov. 1	at Cincinnati	Noon*	CBS
Sun.	Nov. 8	CHICAGO	Noon*	FOX
Thur.	Nov. 12	INDIANAPOLIS	7:20 p.m.	FOX/NFLN/
				Amazon
Sun.	Nov. 22	at Baltimore	Noon*	CBS
Sun.	Nov. 29	at Indianapolis	Noon*	CBS
Sun.	Dec. 6	CLEVELAND	Noon*	CBS
Sun.	Dec. 13	at Jacksonville	Noon*	CBS
Sat./Sun.	Dec. 19/20	DETROIT	TBD	TBD
Sun.	Dec. 27	at Green Bay	7:20 p.m.*	NBC
Sun.	Jan. 3	at Houston	Noon*	CBS

All kickoff times Central

* Time, TV subject to change

AFC SOUTH STANDINGS

TEAM	W	L	Т	PCT	DIV	CONF	
Tennessee Titans	4	0	0	1.000	1-0	3-0	
Indianapolis Colts	3	2	0	.600	0-1	1-2	
Houston Texans	1	4	0	.200	1-0	1-3	
Jacksonville Jaquars	1	4	0	.200	1-2	1-4	

<u>LAST WEEK:</u> Ind 23 at Cle 32, Jax 14 at Hou 30, Buf 16 at Ten 42

THIS WEEK (central time): Cin at Ind (Sun 12:00), Det at Jax (Sun 12:00), Hou at Ten (Sun 12:00)

NEXT WEEK (central time): GB at Hou (Sun 12:00), Pit at Ten (Sun 12:00), Ind (bye), Jax (bye)

GAME INFORMATION

Date of Game Sunday, Oct. 18, 2020

 Kickoff Time
 Noon CDT

 Venue
 Nissan Stadium

 Location
 Nashville, Tenn.

Home TeamTennessee Titans (4-0)

 Website
 www.TennesseeTitans.com

 Media Guide
 www.TennesseeTitans.com/Media

 Franchise since
 1960 (1960-96 Houston Oilers; 1997-98 Tennessee Oilers)

Ownership Amy Adams Strunk (Controlling Owner and Co-Chairman, Board of Directors);

Susie Adams Smith (Co-Chairman, Board of Directors); Kenneth S. Adams, IV (Board of Directors); Barclay Adams;

Susan Lewis

President/CEO Burke Nihill EVP/General Manager Jon Robinson

Head Coach Mike Vrabel (since 2018)

Offensive Coordinator. Arthur Smith

2020 NFL Offensive Rank 16 (Total), 9 (Rush), 17 (Pass) **2020 NFL Defensive Rank** 29 (Total), 27 (Rush), 23 (Pass)

Visiting Team......Houston Texans (1-4)

Website..... www.houstontexans.com

Franchise since 2002

Co-Founder & Senior Chair ... Janice McNair
Chairman & CEO ... D. Cal McNair
President ... Jamey Rootes
Interim Head Coach ... Romeo Crennel
Offensive Coordinator/QBs ... Tim Kelly
Special Teams Coordinator ... Tracy Smith
Defensive Coordinator/DL ... Anthony Weaver

2020 NFL Offensive Rank 22 (Total), 30 (Rush), 9 (Pass) **2020 NFL Defensive Rank** 22 (Total), 31 (Rush), 8 (Pass)

Referee.....Alex Kemp

Television.....CBS

Nashville Affiliate..... WTVF NewsChannel 5

Mobile* Titans Mobile Site, Titans App, CBS All

Access, NFL App, Yahoo! Sports App

*Geographic and device restrictions apply. Data charges may apply.

Play-by-PlayGreg GumbelAnalystRich GannonReporterJay Feely

Radio Titans Radio Network

 Flagship
 WGFX 104.5 FM-The Zone

 Satellite Radio
 Sirius 121, XM 232, SXM 232

(Streaming 830)

Play-by-PlayMike KeithAnalystDave McGinnis

Gameday Hosts Rhett Bryan, Jonathan Hutton


Sideline Reporter..... Amie Wells

National Radio Compass Media Networks

Play-by-PlayBill RosinskiAnalystChad Brown

Scheduled Gameday Promotions (subject to change)

Fans Will Receive Window clings
Honorary 12th Titan Josh Evans
National Anthem Matt Stell



SERIES AT A GLANCE

- Overall series (regular & postseason): Titans lead 19-17
- > Regular season series: Titans lead 19-17
- Postseason series: None
- > Total points: Titans 736, Texans 843
- > Current streak: One win by Titans
- > Titans at home vs. Texans: 11-7
- Titans on the road vs. Texans: 8-10
- > Longest winning streak by Titans: 7 (2005-08)
- Longest losing streak by Titans: 5 (2014-16)
- > Titans vs. Texans at Nissan Stadium: 11-7
- Last time at Nissan Stadium: TEXANS 24 at Titans 21 (12-15-19)
- > Titans vs. Texans at NRG Stadium: 8-10
- Last Time at NRG Stadium: TITANS 35 at Texans 14 (12-29-19)
- First time: Texans 10 at TITANS 17 (11-10-02)
- Mike Vrabel's record vs. Texans: 2-2
- ➤ Romeo Crennel's record vs. Titans: 1-1 (with Cleveland)
- ➤ Mike Vrabel's record vs. Romeo Crennel: 0-0

A TITANS VICTORY WOULD ...

- ➤ Be the Titans' 100th all-time win at Nissan Stadium, including the regular season and playoffs.
- > Give the Titans a 5-0 start for the second time in franchise history and for the first time since 2008.
- > Give the Titans their second consecutive win against the Texans.
- ▶ Improve the Titans' 2020 record to 2-0 within the AFC South.
- Improve the Titans' all-time record at Nissan Stadium, including playoffs, to 100-75.
- Give the Titans 23 wins in their 31 most recent home games.
- Improve Mike Vrabel's career record to 25-15 as a head coach, including playoffs.
- Improve QB Ryan Tannehill's combined starting record in the regular season and playoffs to 56-50, including a 14-4 record with the Titans.

THIS WEEK'S CHARITABLE DRIVE

THIS WEEK: SECOND HARVEST FOOD BANK

In place of gameday drives at Nissan Stadium in 2020, the Titans will host virtual charity drives throughout the season to support non-profit organizations throughout Tennessee. Fans are encouraged to participate by going to TennesseeTitans.com/CharityDrives. Click "View Wish List" to view and purchase items from the organization's wish list. Any items purchased will be shipped directly to the non-profit organization.

This week, the Titans are supporting **Second Harvest Food Bank** by asking fans to purchase and donate items from the organization's wish list.

Second Harvest works to resolve hunger issues that are experienced by one in eight Middle Tennesseans, partnering with agencies to feed children, families and seniors throughout 46 counties. In 2019, Second Harvest provided more than 31 million meals to the community.

VIEW AND DONATE: TennesseeTitans.com/CharityDrives



TO LOOK FOR THIS WEEK WHAT

- The Titans enter the game with a streak of 13 consecutive quarters with at least one score.
- The Titans can score 30 or more points for a fourth consecutive game, matching a 2019 accomplishment. Prior to then, the last time the Titans had four straight 30-point outings was 2003 (six games).
- The Titans enter the game with eight consecutive red zone possessions that have resulted in touchdowns.
- RB Derrick Henry can record his third consecutive game with at least two rushing touchdowns. He would join Earl Campbell (1980) and Chris Johnson (2009) as the franchise's only players to do so.
- > RB Derrick Henry needs one rushing touchdown to reach five on the season and become the franchise's second player to begin his career with at least five rushing touchdowns in five consecutive seasons. Eddie George did so over an eight-year stretch from 1996 to 2003.
- RB **Derrick Henry** can notch his 16th career 100-yard rushing game, including regular season and playoffs.
- TE Jonnu Smith (five touchdown receptions in 2020) needs two touchdown receptions to tie **Delanie Walker** (seven in 2016) for the most single-season touchdown receptions by a tight end in the franchise's "Titans era" (1999-present).
- > QB Ryan Tannehill (nine touchdown passes in 2020) needs one touchdown pass to become the franchise's first signal caller since Warren Moon in 1992 (12) with at least 10 total touchdown passes in the first five games of a season.

SERIES HISTORY

The Titans-Texans rivalry is in its 19th year since the expansion Texans began play and the AFC South was formed in 2002. In 36 games, the Titans are 19-17 against the Texans, including an 11-7 mark at Nissan Stadium and an 8-10 record at NRG Stadium.

In the last four seasons, the Titans and Texans have split the annual series. The home team took each game from 2016 to 2018 before the road

In the 2019 regular season finale, the two eventual playoff teams met at NRG Stadium. The Texans had already clinched the AFC South, while the Titans went into the day potentially needing a win to secure the wild card berth. The Texans had defended their home turf a series-record seven consecutive times against the Titans, but the Titans came away with a 35-14 win.

The first Titans-Texans game of 2019 was played only 14 days earlier, with Houston escaping Nissan Stadium in Nashville with a 24-21 victory.

The Titans franchise has a rich and storied history with the city of Houston. Under late owner K.S. "Bud" Adams Jr., the Titans existed as the Houston Oilers from 1960-96. In Houston, the Oilers won the first two American Football League Championships and made a total of 15 playoff appearances.

Ten players who spent a significant portion of their careers in a Houston Oilers uniform are enshrined in the Pro Football Hall of Fame, including former quarterback Warren Moon, outside linebacker Robert Brazile, defensive tackle Curley Culp and offensive lineman Bruce Matthews.

The team moved to Tennessee in 1997 and in 1999 adopted the "Titans" moniker.

Current Titans Controlling Owner and Co-Chairman Amy Adams Strunk is a graduate of the University of Texas and resides in Waller, Texas.

MOST RECENT MATCHUPS

Week 6: Titans vs. Texans

2018 Week 2 • Sept. 15, 2018 • Texans 17 at TITANS 20

Ryan Succop kicks the game-winning 31-yard field goal with a minute remaining in the fourth guarter ... Blaine Gabbert starts for Marcus Mariota (elbow injury) and completes an 18-yard touchdown to Taywan Taylor ... The Titans' other touchdown comes on a fake punt, when Kevin Byard passes to Dane Cruikshank for a 66-yard score ... The Titans defense sacks Deshaun Watson four times, including two sacks by defensive tackle Jurrell Casey, and Adoree' Jackson logs his first career interception.

2018 Week 12 • Nov. 26, 2018 • Titans 17 at TEXANS 34

The Texans overcome a 10-0 deficit by rushing for 281 yards and getting a pair of touchdown passes from Deshaun Watson to Demaryius Thomas ... Texans tailback Lamar Miller rushes for 162 yards, including a 97yard touchdown on the play following a failed Titans fourth-down attempt ... Marcus Mariota completes 22 of 23 passes for 303 yards and two touchdowns, compiling at the time the second-best single-game completion percentage (95.7) in NFL history.

2019 Week 15 • Dec. 15, 2019 • TEXANS 24 at Titans 21

The Titans erase a 14-0 deficit in the second half before the Texans retake the lead with 10 points in the fourth quarter ... Deshaun Watson completes two touchdown passes to Kenny Stills in the second guarter ... Whitney Mercilus intercepts a Ryan Tannehill pass to Anthony Firkser at Houston's two-yard line and returns the ball 86 yards to help set up Houston's first touchdown ... A.J. Brown leads the Titans with eight receptions for 114 yards, including a touchdown ... The Titans intercept two passes deep in their own territory, including an interception by Jayon Brown in the end zone.

2019 Week 17 • Dec. 29, 2019 • TITANS 35 at Texans 14

The Titans earn a playoff berth with their first win at Houston since the 2011 finale ... Derrick Henry rushes for 211 yards and three scores, securing the NFL's season rushing title on a 53-yard touchdown run late in the fourth quarter ... Ryan Tannehill passes for 198 and two scores, while A.J. Brown hauls in four passes for 124 yards and a touchdown ... AJ McCarron starts at quarterback for the Texans, as Deshaun Watson and several other starters rest with a playoff spot secured.

ALL-TIME SERIES RESULTS

TITANS vs. TEXANS Titans lead 19-17

Date	Site	W/L	Score	Date	Site	W/L	Score
11-10-02	Ten	W	17-10	10-23-11	Ten	L	7-41
12-29-02	Hou	W	13-3	1-1-12	Hou	W	23-22
10-12-03	Ten	W	38-17	9-30-12	Hou	L	14-38
12-21-03	Hou	W	27-24	12-2-12	Ten	L	10-24
10-17-04	Ten	L	10-20	9-15-13	Hou	L	24-30 OT
11-28-04	Hou	L	21-31	12-29-13	Ten	W	16-10
10-9-05	Hou	W	34-20	10-26-14	Ten	L	16-30
12-11-05	Ten	W	13-10	11-30-14	Hou	L	21-45
10-29-06	Ten	W	28-22	11-1-15	Hou	L	6-20
12-10-06	Hou	W 2	26-20 OT	12-27-15	Ten	L	6-34
10-21-07	Hou	W	38-36	10-2-16	Hou	L	20-27
12-2-07	Ten	W	28-20	1-1-17	Ten	W	24-17
9-21-08	Ten	W	31-12	10-1-17	Hou	L	14-57
12-14-08	Hou	L	12-13	12-3-17	Ten	W	24-13
9-20-09	Ten	L	31-34	9-16-18	Ten	W	20-17
11-23-09	Hou	W	20-17	11-26-18	Hou	L	17-34
11-28-10	Hou	L	0-20	12-15-19	Ten	L	21-24
12-19-10	Ten	W	31-17	12-29-19	Hou	W	35-14



TITANS-TEXANS: THE LAST MEETING

Week 17: Titans 35, Texans 14 Sunday, Dec. 29, 2019 • 3:25 p.m. CT • NRG Stadium



GAME RECAP

In Week 17 of the 2019 season, the Titans traveled to Houston and secured a playoff berth with a 35-14 victory over the Texans.

On Houston's opening possession, Texans QB AJ McCarron led his team on a 15-play, 75-yard scoring drive that included first down receptions by TE Jordan Akins, WR Steven Mitchell Jr., and RB Duke Johnson. Ultimately, Johnson ran into the end zone on a one-yard score for an early 7-0 lead. As the Tennessee offense took the field, Titans QB Ryan Tannehill and the offense responded and engineered a quick four-play scoring drive. Tannehill opened the drive with a 19-yard rush before connecting with WR A.J. Brown for a 51-yard touchdown down the right sideline to tie the game, 7-7.

Later in the first quarter, Tennessee began a 16-play scoring drive to take the lead. WRs Corey Davis and Tajaé Sharpe contributed first down receptions, and RB Derrick Henry added two first downs on the ground. QB Marcus Mariota entered the game to throw a 24-yard pass to Brown, which not only moved the chains, but also put Brown over 1,000 receiving yards on the season. Ultimately, Tannehill found TE MyCole Pruitt in the end zone for a one-yard touchdown and a 14-7 lead.

Tennessee began the second half in possession of the ball and orchestrated a 78-yard scoring drive that featured 10 straight run plays. Henry accounted for 46 yards on the drive, including a three-yard touchdown plunge to make it a 21-7 game. On the following Houston possession, the Texans responded with a scoring drive to pull within one possession. The 16-play scoring drive culminated in a one-yard rushing score by McCarron, 21-14. Then on the ensuing Titans possession, Brown made another big play as he caught a 47-yard reception that gave Tennessee the ball at the Houston one-yard line. Henry swiftly ran in a one-yard touchdown to make it a 28-14 game.

In the fourth quarter with 3:30 remaining to play, McCarron attempted a pass but it was intercepted by S **Kevin Byard** at the Tennessee 15-yard line. The offense took the field and Henry recorded three consecutive carries of five, 23, and four yards, before breaking free for a 53-yard rushing score that secured the victory as well as the NFL's rushing title. Tennessee secured a playoff berth after winning a 35-14 division game on the road.

SCORING					
	1	2	3	4	Final
Tennessee	7	7	7	14	35
Houston	7	0	7	0	14

TEAM	SCORING PLAY	TIME	
Texans	D.Johnson 1 yd. run (K.Fairbairn kick)	1-7:25	
Titans	A.Brown 51 yd. pass from R.Tannehill (G.Joseph kick)	1-5:33	
Titans	M.Pruitt 1 yd. pass from R.Tannehill (G.Joseph kick)	2-9:42	
Titans	D.Henry 3 yd. run (G.Joseph kick)	3-10:06	
Texans	A.McCarron 1 yd. run (K.Fairbairn kick)	3-1:09	
Titans	D.Henry 1 yd. run (G.Joseph kick)	4-14:02	
Titans	D.Henry 53 yd. run (G.Joseph kick)	4-2:54	

Missed FGs: None Attendance: 71,794 Time of Game: 2:53 Weather: Indoors Referee: Clete Blakeman

CLICK TO WATCH HIGHLIGHTS



TEAM STATISTICS

	Titans	<u>Texans</u>
TOTAL FIRST DOWNS	25	20
THIRD DOWN EFFICIENCY	5-10-50%	3-12-25%
FOURTH DOWN EFFICIENCY	0-0-0%	2-4-50%
TOTAL NET YARDS	467	301
Plays - Avg.	60-7.8	65-4.6
NET YARDS RUSHING	245	109
Rushes - Avg.	39-6.3	25-4.4
NET YARDS PASSING	222	192
Sacks - Yards Lost	0-0	4-33
PASS ATT-COMP-INT	21-14-0	36-21-1
PUNTS - Avg.	4-47.3	5-49.6
Net Punting Average	41.0	47.8
PUNT RETURNS - Yards	2-9	2-25
KICKOFF RETURNS - Yards	2-49	0-0
INTERCEPTIONS - Yards	1-0	0-0
PENALTIES Number and Yards	5-37	5-35
FUMBLES - Lost	0-0	0-0
TOUCHDOWNS	5	2
EXTRA POINTS Made-Attempts	5-5	2-2
RED ZONE EFFICIENCY	3-3-100%	2-2-100%
GOAL TO GO EFFICIENCY	3-3-100%	2-2-100%
SAFETIES	0	0
GIVEAWAYS	0	1
TAKEAWAYS	1	0
TIME OF POSSESSION	28:21	31:39

TITANS	STARTERS				TEX	ANS	STARTERS			
OFFENS	SE .	DEFE	NSE		OFF	ENS	E	DEFE	NSE	
WR 84	C.Davis	CB	26	L.Ryan	WR	11	S.Mitchell	NT	92	B.Dunn
TE 81	J.Smith	NT	90	D.Jones	LT	77	C.Clark	DE	91	C.Watkins
LT 77	T.Lewan	DT	99	J.Casey	LG	74	M.Scharping	OLB	59	W.Mercilus
LG 76	R.Saffold	OLB	44	K.Correa	С	66	N.Martin	DE	97	A.Blackson
C 60	B.Jones	ILB	54	R.Evans	RG	73	Z.Fulton	ILB	50	T.Adams
RG 64	N.Davis	ILB	55	J.Brown	RT	63	R.Johnson	ILB	41	Z.Cunningham
RT 78	J.Conklin	OLB	58	H.Landry	TE	88	J.Akins	OLB	57	B.Scarlett
FB 41	K.Blasingame	e CB	23	T.Smith	WR	14	D.Carter	CB	24	J.Joseph
WR 11	A.Brown	SS	24	K.Vaccaro	TE	83	J.Thomas	CB	22	G.Conley
QB 17	R.Tannehill	FS	31	K.Byard	QB	2	A.McCarron	S	39	T.Gipson
RB 22	D.Henry	СВ	35	T.Brock	RB	23	C.Hyde	S	20	J.Reid

			0	TATIS	,,,,	,,,	
	Att	Υ	'ds	Avg		Lg	TD
	32	- 2	211	6.6	,	53	3
	5		20	4.0)	19	0
	1		7	7.0		7	0
	1		7	7.0		7	0
	39	2	245	6.3		53	3
Att	Cm	р	Yds	TD	Lg	IN	Rt
20	1	13	198	2	51	01	30.8
1		1	24	0	24	01	18.8
21	1	4	222	2	51	01	33.4
	No	Υ	'ds	Avg		Lg	TD
	4	1	124	31.0	1	51	1
	4		44	11.0	1	16	0
	2		13	6.5		12	1
	1		16	16.0	1	16	0
	1		13	13.0		13	0
	1		7	7.0)	7	0
	1		5	5.0)	5	0
	14	2	222	15.9	1	51	2
	No	Υ	'ds	Avg		Lg	TD
	1		0	0.0		0	0
	1		0	0.0)	0	0
	Att 20 1 21	5 1 1 39 Att Cm 20 1 1 21 1 No 4 4 4 2 2 1 1 1 1 1 1 1 1 1 1 1	32 2 5 1 1 39 2 2	32 211 5 20 1 7 1 7 39 245 Att Cmp Yds 20 13 198 1 1 24 21 14 222 No Yds 4 124 4 44 2 13 1 16 1 13 1 7 1 5 14 222 No Yds 1 0 7	32 211 6.6 5 20 4.0 1 7 7.0 1 7 7.0 39 245 6.3 Att Cmp Yds TD 20 13 198 2 1 1 24 0 21 14 222 2 No Yds Avg 4 124 31.0 4 44 11.0 2 13 6.5 1 16 16.0 1 13 13.0 1 7 7.0 1 5 5.0 14 222 15.9 No Yds Avg	32 211 6.6 5 20 4.0 1 7 7.0 39 245 6.3 Att Cmp Yds TD Lg 20 13 198 2 51 1 1 24 0 24 21 14 222 2 51 No Yds Avg 4 124 31.0 4 44 11.0 2 13 6.5 1 16 16.0 1 13 13.0 1 7 7.0 1 5 5.0 14 222 15.9 No Yds Avg 1 0 0.0	32 211 6.6 53 5 20 4.0 19 1 7 7.0 7 1 7 7.0 7 39 245 6.3 53 Att Cmp Yds TD Lg IN 20 13 198 2 51 01 21 14 222 2 51 01 No Yds Avg Lg 4 124 31.0 51 4 44 11.0 16 2 13 6.5 12 1 16 16.0 16 1 13 13.0 13 1 7 7.0 7 1 5 5.0 5 14 222 15.9 51 No Yds Avg Lg 1 0 0.0 0

Leading Tacklers (Coaching Totals)

K. Vaccaro 9-7-2; R. Evans 7-4-3; T. Brock 6-5-1; K. Byard 6-4-2

Sacks: L. Ryan 1; J. Casey 1; D. Roberson 1; K. Correa 1
FF: None FR: None

TEXANS INDIVIDUAL STATISTICS ning Att Yds Avg Lo

	9	40	4.4	- 11	U
on	5	39	7.8	18	1
	4	13	3.3	7	0
n	4	12	3.0	8	1
	3	5	1.7	3	0
	25	109	4.4	18	2
At	t Cn	np Yd:	s TD	Lg IN	Rt
on 36	3	21 22	5 0	21 1	65.2
36	;	21 22	5 0	21 1	65.2
g	No	Yds	Avg	Lg	TD
	6	65	10.8	21	0
	5	54	10.8	20	0
n	5	45	9.0	14	0
l	2	37	18.5	21	0
	1	9	9.0	9	0
3	1	8	8.0	8	0
	1	7	7.0	7	0
	21	225	10.7	21	0
ions	No	Yds	Avg	Lg	TD
	Att 4 Att 3 Att 3 Att 4	on 5 4 n 4 3 25 Att Cn on 36 36 5 n 5 1 1 1	on 5 39 4 13 n 4 12 3 5 25 109	on 5 39 7.8 4 13 3.3 n 4 12 3.0 3 5 1.7 25 109 4.4 Att Cmp Yds TD on 36 21 225 0 36 21 225 0 g No Yds Avg 6 65 10.8 5 54 10.8 n 5 45 9.0 1 9 9.0 1 9 9.0 1 1 9 9.0	on 5 39 7.8 18 4 13 3.3 7 1 4 12 3.0 8 3 5 1.7 3 25 109 4.4 18 Att Cmp Yds TD Lg IN on 36 21 225 0 21 1 36 21 225 0 21 1 g No Yds Avg Lg 6 65 10.8 21 5 54 10.8 20 n 5 45 9.0 14 2 37 18.5 21 1 9 9.0 9 6 1 8 8.0 8 1 7 7.0 7

Leading Tacklers (Press Box Totals)

T. Adams 8-3-5; J. Addae 7-3-4; C. Watkins 6-3-3; G. Conley 5-4-1

Sacks: None FF: None FR: None

2020 TALE OF THE TAPE

OFFENSE Hou. Tenn. NFL/Avg GAMES (Won-Lost) 1-4 4-0 FIRST DOWNS 96 97 107.5 Rushing 23 32 33.0 Passing 68 56 64.7 Penalty 5 9 9.9 YDS GAINED (tot) 1796 1509 1767.9 Avg per Game 84.6 151.5 118.3 RUSHING (net) 423 526 569.3 Avg per Game 84.6 131.5 118.3 Rushes 102 136 130.5 Yards per Rush 4.1 3.9 4.4 PASSING (net) 1373 983 1198.6 Avg per Game 274.6 2245.8 249.1 Passes Att. 163 132 171.1 Completed 109 91 113.3 Passing Gnet 109 91 113.3 Pasting Gained 1551 100 111.1 <tr< th=""><th>LOLO INL</th><th></th><th></th><th></th></tr<>	LOLO INL			
FIRST DOWNS Rushing 23 32 33.0 Passing 68 56 64.7 Penalty 5 9 9.9 YDS GAINED (tot) 1796 1500 1767.9 Avg per Game 359.2 377.3 367.4 RUSHING (net) 423 526 569.3 Avg per Game 84.6 131.5 118.3 Rushes 102 136 130.5 Yards per Rush 4.1 3.9 4.4 PASSING (net) 1373 983 1198.6 Avg per Game 274.6 245.8 249.1 Passes Att. 163 132 171.1 Completed 109 91 113.3 Pct Completed 66.9 68.9 66.2 Yards Gained 1451 1004 1272.4 Sacked 17 4 11.1 Yards Lost 78 21 73.8 Had intercepted 5 1 3.8 Yards Opp Ret 104 16 54.0 Opp TDs on Int 0 0 0.3 PUNTS 17 13 16.8 Avg Yards 46.4 45.9 46.5 PUNT RETURNS 8 8 7.0 Avg Return 8.6 8.0 8.1 Returned for TD 0 0 0.0 KICKOFF RETURNS 9 8 8.4 Avg Return 21.2 17.3 22.6 Returned for TD 0 0 0.1 PENALTIES 20 19 27.6 Yards Penalized 148 158 246.1 FUMBLES BY 5 2 5.0 COPP Fumbles 103 10 0.5 COPP Fumbles 104 10 0.5 POSS. TIME (avg) 25:00 29:37 30:00 TOUCHDOWNS 12 14 14.2 Rushing 3 5 5.1 Passing 9 9 8.5 Returns COPP FIRST DOWNS 122 94 POINTS CORED 110 122 123.7 DEFENSE HOU. Tenn. NFL/Avg POINTS AVG Berturn 10 9/12 8/* POP PASSING(net) 137 148.3 Rushes 169 108 130.5 Yards Penalized 148 158 246.1 POP PASSING(net) 137 139.9 POP YARDS GAINED 137 16.37 PASSING 49 32 33.0 POP SATIME (avg) 25:00 29:37 30:00 POP FIRST DOWNS 122 94 107.5 Rushing 49 32 33.0 POP SATIME (avg) 25:00 29:37 30:00 POP FIRST DOWNS 122 94 107.5 Rushing 49 32 33.0 POP PASSING(net) 1135 1044 119.6 POP PASSING(net) 1135 1044 119.6 PASSING 11 11 113 113 113 113 113 113 113 114 114	OFFENSE	Hou.	Tenn.	NFL/Avg
Rushing 23 32 33.0 Passing 68 56 64.7 Penalty 5 9 9.9 YDS GAINED (tot) 1796 1509 1767.9 Avg per Game 359.2 377.3 367.4 RUSHING (net) 423 526 559.3 Avg per Game 84.6 131.5 118.3 Rushes 102 136 130.5 Yards per Rush 4.1 3.9 4.4 PASSING (net) 1373 983 1199.6 Avg per Game 274.6 245.8 249.1 Passes Att. 163 132 171.1 Completed 109 91 163.3 Pct Completed 66.9 68.9 68.9 68.9 Cy Yards Gained 1451 1004 1272.4 Sacked 17 4 11.1 Yards Lost 78 21 73.8 Had intercepted 5 1 3.8 Yards Opp Ret 104 16 54.0 Opp TDs on Int 0 0 0.3 PUNTS 17 13 16.8 Avg Yards 46.4 45.9 46.5 PUNT RETURNS 8 8 7.0 Avg Return 8.6 8.0 8.1 Returned for TD 0 0 0.0 KICKOFF RETURNS 9 8 8.4 Avg Return 21.2 17.3 22.6 Returned for TD 0 0 0.1 PENALTIES 20 19 27.6 Yards Penalized 148 158 246.1 FUMBLES BY 5 2 5.0 Fumbles Lost 2 0 2.3 Opp Fumbles 3 10 5.0 Opp Fum Lost 2 3 2.3 POSS. TIME (avg) 25:00 29:37 30:00 TOUCHDOWNS 12 14 14.2 Rushing 3 5 5.1 Passing 9 9 8.5 EXTRA-PT KICKS 11/11 11/13 94% 2-PT CONVERSIONS 0/1 0/1 51% FIELD GOALS/FGA 9/10 9/12 8/r POINTS SCORED 110 122 123.7 DEFENSE HOU. Tenn. NFL/Avg POINTS Avg per Game 160.4 148.3 118.3 Rushes 169 108 130.5 Yards Per Rush 4.7 5.5 4.4 OPP PASSING(net) 133 108.6 Avg per Game 227.0 249.1 PASSING 9 9 8.5 FUNT RETURNS 19 137 1637 1767.9 Avg per Game 160.4 148.3 118.3 Rushes 169 108 130.5 Yards per Rush 4.7 5.5 4.4 OPP PASSING(net) 1135 1044 1198.6 Avg per Game 227.0 261.0 249.1 PASSING 9 9 9 8.5 FUNT RETURNS 4 4.7 7.8 Avg per Game 160.4 148.3 118.3 Rushes 169 108 130.5 Yards per Rush 4.7 5.5 4.4 OPP PASSING(net) 1135 1044 1198.6 Avg per Game 227.0 261.0 249.1 PASSES Att. 163 151 171.1 Completed 112 97 113.3 PCC Ompleted 68.7 64.2 66.2 Sacked 14 5 11.1 Yards Lost 78 47 73.8 INTERCEPTED BY 0 6 6.3 Avg return 9.8 3.8 8.1 OPP VICKOFF RET 10 9 9 8.4 Avg return 9.8 3.8 8.1 OPP PINT RETURNS 4 4 7.0 Avg return 9.8 3.8 8.1 OPP PINT RETURNS 4 7.7 OPP RISSING(net) 135 1044 1198.6 Avg return 9.8 3.8 8.1 OPP PUNT RETURNS 4 7.7 OPP RISSING(net) 140 99 24.0 OPP TOUCHDOWNS 16 12 14.2 Rushing 6 3 5.1 Rushing 6 22.6 OPP TOUCHOWNS 16	GAMES (Won-Lost)	1-4	4-0	
Passing 68 56 64.7 Penalty 5 9 9.9 PS GAINED (tot) 1796 1509 1767.9 Avg per Game 359.2 377.3 367.4 RUSHING (net) 423 526 569.3 Rushes 102 136 130.5 Yards per Rush 4.1 3.9 4.4 PASSING (net) 1373 983 1198.6 Avg per Game 274.6 245.8 249.1 Passes Att. 163 132 171.1 Completed 109 91 113.3 Pct Completed 66.9 68.9 66.2 Yards Gained 1451 1004 1272.4 Sacked 17 4 11.1 Yards Lost 78 21 73.8 Had intercepted 5 1 3.8 Yards Opp Ret 104 16 54.0 Opp TDs on Int 0 0 0.3 PUNTS 17 13 16.8 Avg Yards 46.4 45.9 46.5 PUNT RETURNS 8 8 7.0 Avg Return 8.6 8.0 8.1 Returned for TD 0 0 0.0 KICKOFF RETURNS 9 8 8.4 Avg Return 21.2 17.3 Returned for TD 0 0 0.1 PENALTIES 20 19 27.6 Returned for TD 0 0 0.1 PENALTIES 20 19 27.6 Returned for TD 0 0 0.1 PENALTIES 20 19 27.6 Fumbles 148 158 246.1 FUMBLES BY 5 2 5.0 Pumbles 3 10 5.0 Opp Fum Lost 2 3 2.3 Opp Fum Lost 2 3 2.3 POSS. TIME (avg) 25:00 29:37 30:00 TOUCHDOWNS 12 14 14.2 Rushing 3 5 5.1 Passing 9 9 8.5 Return 9.8 8.7 OPP YARDS GAINED 1937 409.3 Avg per Game 160.4 148.3 118.3 Rushes 169 1937 409.3 367.4 OPP PASSING(net) 133 198.6 Avg per Game 27.0 261.0 249.1 PARSING(net) 133 10 13.7 OPP PASSING(net) 135 1044 1198.6 Avg per Game 27.0 261.0 249.1 Passing 9 9 8.5 Name 1 10 149 54.0 POPP FURST DOWNS 12 14 17.3 Passing 9 9 8.5 PASSING 14 17.3 PASSING (net) 133 10 133.7 POPP PASSING(net) 133 1044 1198.6 PASSING (net) 133 151 171.1 Completed 112 97 113.3 PASSING (net) 135 1044 1198.6 PASSING (net) 137 147 131 1111 1111 1111 1111 1111 11				
Penalty 5 9 9.9 YDS GAINED (tot) 1796 1509 1767.9 Avg per Game 359.2 377.3 367.4 RUSHING (net) 423 526 569.3 Avg per Game 84.6 131.5 118.3 Rushes 102 136 130.5 Yards per Rush 4.1 3.9 4.4 PASSING (net) 1373 983 1198.6 Avg per Game 274.6 245.8 249.1 Passes Att. 163 132 171.1 Completed 109 91 113.3 Pet Completed 66.9 68.9 66.2 Yards Gained 1451 1004 1272.4 Sacked 17 4 11.1 Yards Lost 78 21 73.8 Had intercepted 5 1 3.8 Yards Opp Ret 104 16 54.0 Opp TDs on Int 0 0 0.3 PUNTS 17 13 16.8 Avg Yards 46.4 45.9 46.5 PUNT RETURNS 8 8 7.0 Avg Return 8.6 8.0 8.1 Returned for TD 0 0 0.0 RICKOFF RETURNS 9 8 8.4 Avg Return 21.2 17.3 22.6 Returned for TD 0 0 0.1 PENALTIES 20 19 27.6 Yards Penalized 148 158 246.1 FUMBLES BY 5 2 5.0 Pumbles Lost 2 0 2.3 Opp Fumbles 3 10 5.0 Opp Fum Lost 2 3 2.3 POSS. TIME (avg) 25:00 29:37 30:00 TOUCHDOWNS 12 14 14.2 Rushing 3 5 5.1 Passing 9 9 8.5 Returns 0 0 0.5 EXTRA-PT KICKS 11/11 11/13 94% 2-PT CONVERSIONS 0/1 0/1 51% FIELD GOALS/FGA 9/10 9/12 8/* POINTS SCORED 110 122 123.7 DEFENSE HOU. Tenn. NFL/Avg POP FURST DOWNS 122 94 107.5 Rushing 49 32 33.0 PP FURST DOWNS 122 94				
YDS GAINÉD (tot)				
Avg per Game				
RUSHING (net) 423 526 569.3 Avg per Game 84.6 131.5 118.3 Rushes 102 136 130.5 Yards per Rush 4.1 3.9 4.4 PASSING (net) 1373 983 1198.6 Avg per Game 274.6 245.8 249.1 Passes Att. 163 132 171.1 Completed 109 91 113.3 Pct Completed 66.9 68.9 66.2 Yards Gained 1451 1004 1272.4 Sacked 17 4 11.1 Yards Lost 78 21 73.8 Had intercepted 5 1 3.8 Yards Opp Ret 104 16 54.0 Opp TDS on Int 0 0 0.3 PUNTS 17 13 16.8 Avg Yards 46.4 45.9 46.5 PUNT RETURNS 8 8 7.0 Avg Return 8.6 8.0 8.1 Returned for TD 0 0 0.0 KICKOFF RETURNS 9 8 8.4 Avg Return 21.2 17.3 22.6 Returned for TD 0 0 0.1 PENALTIES 20 19 27.6 Yards Penalized 148 158 246.1 FUMBLES BY 5 2 5.0 Py Fumbles 13 10 5.0 Opp Fum Lost 2 0 2.3 Opp Fum Lost 2 3 2.3 POSS. TIME (avg) 25:00 29:37 30:00 TOUCHDOWNS 12 14 14.2 Rushing 3 5 5.1 Passing 9 9 8.5 Returns 0 0 0.5 EXTRA-PT KICKS 11/11 11/13 94% 2-PT CONVERSIONS 0/1 0/1 122 123.7 DEFENSE Hou. Tenn. NFL/Avg POP PRASSING(net) 1397 1637 1767.9 Avg per Game 387.4 409.3 367.4 OPP PRUSHING(net) 802 593 569.3 Avg per Game 160.4 148.3 118.3 Rushes 169 108 130.5 OPP PUNT RETURNS 4 7.5 4.4 OPP PRASSING(net) 135 1044 1198.6 Avg per Game 160.4 148.3 118.3 Rushes 169 108 130.5 Avg per Game 227.0 261.0 249.1 Passing 49 32 33.0 Avg per Game 160.4 148.3 118.3 Rushes 169 108 130.5 Avg per Game 227.0 261.0 249.1 Passes Att. 163 151 171.1 Completed 112 97 133.8 Avg return 9.8 3.8 8.1 OPP PUNT RETURNS 4 7.7 Avg per Game 227.0 261.0 249.1 Passes Att. 163 151 171.1 Completed 68.7 64.2 66.2 Sacked 14 5 11.1 Avg return 9.8 3.8 8.1 OPP FUNT RETURNS 4 7.0 Avg return 9.8 3.8 8.1 OPP FUNT RETURNS 4 7.0 Avg return 9.8 3.8 3.8 RITERCEPTED BY 0 6 3.8 Avg return 9.8 3.8 3.8 RITERCEPTED BY 0 6 3.8 Avg return 9.8 3.8 3.8 RITERCEPTED BY 0 6 3.8 Avg return 9.8 3.5 Avg retur	Avg per Game			
Avg per Game 84.6 131.5 118.3 Rushes 102 136 130.5 Yards per Rush 4.1 3.9 4.4 PASSING (net) 1373 983 1198.6 Avg per Game 274.6 245.8 249.1 Passes Att. 163 132 171.1 Completed 109 91 113.3 Pct Completed 66.9 68.9 66.2 Yards Gained 1451 1004 1272.4 Sacked 17 4 11.1 Yards Lost 78 21 73.8 Had intercepted 5 1 3.8 Yards Opp Ret 104 16 54.0 Opp Tos on Int 0 0 0.3 PUNTS 17 13 16.8 Avg Yards 46.4 45.9 46.5 PUNT RETURNS 8 8 7.0 Avg Return 8.6 8.0 8.1 Returned for TD 0 0 0.0 RICKOFF RETURNS 9 8 8.4 Avg Return 21.2 17.3 22.6 Returned for TD 0 0 0.1 PENALTIES 20 19 27.6 Yards Penalized 148 158 246.1 FUMBLES BY 5 2 5.0 Opp Fumbles 104 14.2 23.3 Opp Fumbles 3 10 5.0 Opp Fum Lost 2 3 2.3 POSS. TIME (avg) 25:00 29:37 30:00 TOUCHDOWNS 12 14 14.2 Rushing 3 5 5.1 Passing 9 9 8.5 Returns 0 0 0.5 EXTRA-PT KICKS 11/11 11/13 94% 2-PT CONVERSIONS 0/1 0/1 51% FIELD GOALS/FGA 9/10 9/12 Rushing 49 32 33.0 OPP FURST DOWNS 122 94 107.5 Rushing 49 32 33.0 OPP FURST DOWNS 12 94 107.5 Rushing 49 32 33.0 OPP FURST DOWNS 12 94 107.5 Rushing 49 32 33.0 OPP FURST DOWNS 12 94 107.5 Rushing 49 32 33.0 OPP FURST DOWNS 12 94 107.5 Rushing 49 32 33.0 OPP FURST DOWNS 12 94 107.5 Rushing 49 32 33.0 OPP FURST DOWNS 12 94 107.5 Rushing 49 32 33.0 OPP FURST DOWNS 12 94 107.5 Rushing 49 32 33.0 Avg per Game 160.4 148.3 118.3 Rushes 169 108 130.5 Yards per Rush 4.7 5.5 4.4 OPP PASSING(net) 135 1044 198.6 Avg per Game 227.0 261.0 249.1 Passes Att. 163 151 171.1 Completed 68.7 64.2 66.2 Sacked 14 5 11.1 Yards Lost 78 47 73.8 INTERCEPTED BY 0 6 3.8 XI TOPP KICKOFF RET 10 9 8.3 SA Avg Per Game 227.0 261.0 249.1 Passes Att. 163 151 171.1 Completed 68.7 64.2 66.2 Sacked 14 5 11.1 Yards Lost 78 47 73.8 INTERCEPTED BY 0 6 3.8 XI TOPP KICKOFF RET 10 9 8.3 SA	RUSHING (net)			
Yards per Rush				
PASSING (net) 1373 983 1198.6 Avg per Game 274.6 245.8 249.1 Passes Att. 163 132 171.1 Completed 109 91 113.3 Pct Completed 66.9 66.9 66.2 Yards Gained 1451 1004 1272.4 Sacked 17 4 11.1 Yards Lost 78 21 73.8 Had intercepted 5 1 3.8 Had intercepted 5 1 3.8 Yards Opp Ret 104 16 54.0 Opp TDs on Int 0 0 0.3 PUNTS 17 13 16.8 Avg Yards 46.4 45.9 46.5 PUNT RETURNS 8 8 7.0 Avg Return 8.6 8.0 8.1 Returned for TD 0 0 0.0 KICKOFF RETURNS 9 8 8.4 Avg Return 21.2 17.3 22.6 Returned for TD 0 0 0.1 PENALTIES 20 19 27.6 Yards Penalized 148 158 246.1 FUMBLES BY 5 2 5.0 Opp Fumbles 3 10 5.0 Opp Fum Lost 2 3 2.3 POSS. TIME (avg) 25:00 29:37 30:00 TOUCHDOWNS 12 14 14.2 Rushing 3 5 5.1 Passing 9 9 8.5 Returns 0 0 0.5 EXTRA-PT KICKS 11/11 11/13 94% 2-PT CONVERSIONS 0/1 0/1 51% FIELD GOALS/FGA 9/10 9/12 8/* POINTS SCORED 110 122 123.7 DEFENSE Hou. Tenn. NFL/Avg POINTS SCORED 110 122 123.7 DEFENSE Hou. Tenn. NFL/Avg POINTS SCORED 110 122 123.7 OPP PUSTRING(net) 802 593 569.3 Avg per Game 27.0 261.0 249.1 Passeng 9 9 18.5 Rushing 49 32 33.0 PP SASING(net) 1135 1044 1198.6 Avg per Game 27.0 261.0 249.1 Passes Att. 163 151 17/1.1 Completed 112 97 113.3 PC Completed 68.7 64.2 66.2 Sacked 14 5 11.1 Vards Lost 78 47 73.8 INTERCEPTED BY 0 6 3.8 ITHERCEPTED BY 0 6 3.8 INTERCEPTED BY 0 73.8 INTERCEPTED BY 0 6 3.8 INTERCEPTED BY 0 6 3.8 INTERCEPTED BY 0 6 3.8 INTERCEPTED BY 0 73.8 INTERCEPTED BY 0 6 3.8 INTERC				130.5
Avg per Game				
Passes Att. 163 132 171.1 Completed 109 91 113.3 Pct Completed 66.9 68.9 66.2 Yards Gained 1451 1004 1272.4 Sacked 17 4 11.1 Yards Lost 78 21 73.8 Had intercepted 5 1 3.8 Yards Opp Ret 104 16 54.0 Opp TDs on int 0 0 0.3 PUNTS 17 13 16.8 Avg Yards 46.4 45.9 46.5 PUNT RETURNS 8 8 7.0 Avg Return 8.6 8.0 8.1 Returned for TD 0 0 0.0 KICKOFF RETURNS 9 8 8.4 Avg Return 21.2 17.3 22.6 Returned for TD 0 0 0.1 PENALTIES 20 19 27.6 Yards Penalized 148 158 246.1 FUMBLES BY 5 2 5.0 Yards Penalized 148 158 246.1 FUMBLES BY 5 2 5.0 Opp Fum Lost 2 0 2.3 Opp Fumbles 3 10 5.0 Opp Fum Lost 2 3 2.3 POSS. TIME (avg) 25:00 29:37 30:00 TOUCHDOWNS 12 14 14.2 Rushing 3 5 5.1 Passing 9 9 8.5 Returns 0 0 0.5 EXTRA-PT KICKS 11/11 11/13 94% 2-PT CONVERSIONS 0/1 0/1 51% FIELD GOALS/FGA 9/10 9/12 8/* POINTS SCORED 110 122 123.7 DEFENSE Hou. Tenn. NFL/Avg POINTS ALLOWED 140 90 123.7 OPP FIRST DOWNS 122 94 107.5 Rushing 49 32 33.0 Passing 66 59 64.7 Penalty 7 3 9.9 OPP YARDS GAINED 1937 1637 1767.9 Avg per Game 160.4 148.3 118.3 Rushes 169 108 310.5 Yards per Rush 4.7 5.5 4.4 OPP PASSING(net) 1135 1044 1198.6 Avg per Game 227.0 261.0 249.1 Passes Att. 163 151 171.1 Completed 112 97 113.3 Passes Att. 163 151 171.1 Completed 112 97 113.3 Port Completed 68.7 64.2 66.2 Sacked 14 5 11.1 Yards Lost 78 47 73.8 INTERCEPTED BY 0 6 3.8 Yards Returned 0 149 54.0 Returned for TD 0 0 0.3 OPP PUNT RETURNS 4 4 7.0 Avg return 9.8 3.8 8.1 OPP KICKOFF RET 10 9 8.4 Avg return 9.8 3.8 8.1 OPP KICKOFF RET 10 9 8.4 Avg return 9.8 3.8 8.1 OPP KICKOFF RET 10 9 8.4 Avg return 9.8 3.8 8.1 OPP FINDENCEPTED BY 0 6 3.8 Vards Returned 10 149 54.0 OPP PUNT RETURNS 4 4 7.0 Avg return 9.8 3.8 8.1 OPP KICKOFF RET 10 9 8.5	PASSING (net)			
Completed 109 91 113.3 Pct Completed 66.9 66.9 66.2 Yards Gained 1451 1004 1272.4 Sacked 17 4 11.1 Yards Lost 78 21 73.8 Had intercepted 5 1 3.8 Yards Opp Ret 104 16 54.0 Opp TDs on Int 0 0 0.3 PUNTS 17 13 16.8 Avg Yards 46.4 45.9 46.5 PUNT RETURNS 8 8 7.0 Avg Return 8.6 8.0 8.1 Returned for TD 0 0 0.0 KICKOFF RETURNS 9 8 8.4 Avg Return 21.2 17.3 22.6 Returned for TD 0 0 0.1 PENALTIES 20 19 27.6 Yards Penalized 148 158 246.1 FUMBLES BY				
Pct Completed 66.9 68.9 66.2 Yards Gained 1451 1004 1272.4 Sacked 177 4 11.1 Yards Lost 78 21 73.8 Had intercepted 5 1 3.8 Yards Opp Ret 104 16 54.0 Opp TDs on Int 0 0 0.3 PUNTS 17 13 16.8 Avg Yards 46.4 45.9 46.5 PUNT RETURNS 8 8 7.0 Avg Return 8.6 8.0 8.1 Returned for TD 0 0 0.0 KICKOFF RETURNS 9 8 8.4 Avg Return 21.2 17.3 22.6 Returned for TD 0 0 0.1 PENALTIEES 20 19 27.6 Yards Penalized 148 158 246.1 FUMBLES BY 5 2 5.0 Fumbles Lost 2 0 2.3 Opp Fum Lost 2 3 2.3 POSS. TIME (avg) 25:00 29:37 30:00 TOUCHDOWNS 12 14 14.2 Rushing 3 5 5.1 Passing 9 9 8.5 Returns 0 0 0.5 EXTRA-PT KICKS 11/11 11/13 94% 2-PT CONVERSIONS 0/1 0/1 51% FIELD GOALS/FGA 9/10 9/12 8/* POINTS ALLOWED 140 90 123.7 OPP FIRST DOWNS 122 94 107.5 Rushing 49 32 33.0 PASSING 66 59 64.7 Penalty 7 3 9.9 OPP YARDS GAINED 1937 1637 1767.9 Avg per Game 160.4 148.3 118.3 Rushes 169 108 130.5 Yards Per Game 227.0 261.0 249.1 OPP RUSHING(net) 802 593 569.3 Avg per Game 160.4 148.3 118.3 Rushes 169 108 130.5 Yards per Rush 4.7 5.5 4.4 OPP PASSING(net) 1135 1044 1198.6 Avg per Game 227.0 261.0 249.1 Passes Att. 163 151 171.1 Completed 112 97 113.3 Pct Completed 68.7 64.2 66.2 Sacked 14 5 11.1 Yards Lost 78 47 73.8 INTERCEPTED BY 0 6 3.8 INTERCEPTED BY 0 6 6.3 Sacked 14 5 11.1 Yards Lost 78 47 73.8 INTERCEPTED BY 0 6 6.3 Sacked 14 5 11.1 Yards Lost 78 47 73.8 INTERCEPTED BY 0 6 6.3 Sacked 14 5 11.1 Yards Lost 78 47 73.8 INTERCEPTED BY 0 6 6.3 Sacked 14 5 11.1 Yards Lost 78 47 73.8 INTERCEPTED BY 0 6 6.3 Sacked 14 5 11.1 Yards Lost 78 47 73.8 INTERCEPTED BY 0 6.6.2 Sacked 14 5 11.1 Yards Lost 78 47 73.8 INTERCEPTED BY 0 6.3 Sacked 14 5 11.1 Yards Lost 78 47 73.8 INTERCEPTED BY 0 6.6.2 Sacked 14 5 11.1 Yards Lost 78 47 73.8 INTERCEPTED BY 0 6.3 Sacked 14 5 11.1 Yards Lost 78 47 73.8 INTERCEPTED BY 0 6.3 Sacked 14 5 11.1 Yards Lost 78 47 73.8 INTERCEPTED BY 0 6.3 Sacked 14 5 11.1 Yards Lost 78 47 73.8 INTERCEPTED BY 0 6.3 Sacked 14 5 11.1 Yards Lost 78 47 73.8 INTERCEPTED BY 0 6.3 Sacked 14 5 11.1 Yards Lost 78 47 73.8 INTERCEPTED BY 0 9.8 Yards Returned 0 149.9				
Yards Gained 1451 1004 1272.4 Sacked 17 4 11.1 Yards Lost 78 21 73.8 Had intercepted 5 1 3.8 Yards Opp Ret 104 16 54.0 Opp TDs on Int 0 0 0.3 PUNTS 17 13 16.8 Avg Yards 46.4 45.9 46.5 PUNT RETURNS 8 8 7.0 Avg Return 8.6 8.0 8.1 Returned for TD 0 0 0.0 KICKOFF RETURNS 9 8 8.4 Avg Return 21.2 17.3 22.6 Returned for TD 0 0 0.1 PENALTIES 20 19 27.6 Yards Penalized 148 158 246.1 FUMBLES BY 5 2 5.0 Fumbles Lost 2 0 2.3 Opp Fumbles 3				
Yards Lost 78 21 73.8 Had intercepted 5 1 3.8 Yards Opp Ret 104 16 54.0 Opp TDs on Int 0 0 0.3 PUNTS 17 13 16.8 Avg Yards 46.4 45.9 46.5 PUNT RETURNS 8 8 7.0 Avg Return 8.6 8.0 8.1 Returned for TD 0 0 0.0 KICKOFF RETURNS 9 8 8.4 Avg Return 21.2 17.3 22.6 Returned for TD 0 0 0.1 PENALTIES 20 19 27.6 Yards Penalized 148 158 246.1 FUMBLES BY 5 2 5.0 Fumbles Lost 2 0 2.3 Opp Fum Lost 2 3 2.3 POSS. TIME (avg) 25:00 29:37 30:00 TOUCHDOWNS 12<				
Had intercepted				
Yards Opp Ret Opp TDs on Int Opp TDs				
Opp TDs on Int PUNTS 0 0 0.3 PUNTS 17 13 16.8 Avg Yards 46.4 45.9 46.5 PUNT RETURNS 8 8 7.0 Avg Return 8.6 8.0 8.1 Returned for TD 0 0 0.0 KICKOFF RETURNS 9 8 8.4 Avg Return 21.2 17.3 22.6 Returned for TD 0 0 0.1 PENALTIES 20 19 27.6 Yards Penalized 148 158 246.1 FUMBLES BY 5 2 5.0 Yards Penalized 148 158 246.1 FUMBLES BY 5 2 5.0 Yards Penalized 148 158 246.1 FUMBLES BY 5 2 5.0 Fumbles Lost 2 0 2.3 Opp Fumbles 3 10 5.0 Tumble Subst 2 <td></td> <td></td> <td></td> <td></td>				
PUNTS				
Avg Yards				
PUNT RETURNS Avg Return Avg Return Returned for TD O O O O O O C Returned for TD O O O C Returned for TD O O O O C Returned for TD O O O C Returned for TD O O O O C T Returned for TD O O O O C T C T S C Returned for TD O O O O C T C T C T C CC CC CC CC CC CC CC CC CC CC CC CC CC	Avg Yards			
Returned for TD 0 0 0.0 KICKOFF RETURNS 9 8 8.4 Avg Return 21.2 17.3 22.6 Returned for TD 0 0 0.1 PENALTIES 20 19 27.6 Yards Penalized 148 158 246.1 FUMBLES BY 5 2 5.0 Fumbles Lost 2 0 2.3 Opp Fumbles 3 10 5.0 Avg per Game 12 14 14.2 Rushing 3 5 5.1 Passing 9 9 <				
RICKOFF RETURNS	Avg Return	8.6	8.0	8.1
Avg Return Returned for TD 21.2 17.3 22.6 Returned for TD 0 0.1 PENALTIES 20 19 27.6 Yards Penalized 148 158 246.1 FUMBLES BY 5 2 5.0 Fumbles Lost 2 0 2.3 Opp Fumbles 3 10 5.0 Opp Fumbles 3 2.5 3 2.3 Passing 9 9 8.5 Returned 0 0				
Returned for TD 0 0 0.1 PENALTIES 20 19 27.6 Yards Penalized 148 158 246.1 FUMBLES BY 5 2 5.0 Fumbles Lost 2 0 2.3 Opp Fumbles 3 10 5.0 Opp Fum Lost 2 3 2.3 POSS. TIME (avg) 25:00 29:37 30:00 TOUCHDWNS 12 14 14.2 Rushing 3 5 5.1 Passing 9 9 8.5 Returns 0 0 0.5 EXTRA-PT KICKS 11/11 11/13 94% 2-PT CONVERSIONS 0/1 0/1 51% FIELD GOALS/FGA 9/10 9/12 8/* POINTS SCORED 110 122 123.7 DEFENSE Hou. Tenn. NFL/Avg POPP FIRST DOWNS 122 94 107.5 Rushing				
PENALTIES 20 19 27.6 Yards Penalized 148 158 246.1 FUMBLES BY 5 2 5.0 Fumbles Lost 2 0 2.3 Opp Fumbles 3 10 5.0 Opp Fum Lost 2 3 2.3 POSS. TIME (avg) 25:00 29:37 30:00 TOUCHDOWNS 12 14 14.2 Rushing 3 5 5.1 Passing 9 9 8.5 Returns 0 0 0.5 EXTRA-PT KICKS 11/11 11/13 94% 2-PT CONVERSIONS 0/1 0/1 51% FIELD GOALS/FGA 9/10 9/12 8/* POINTS SCORED 110 122 123.7 DEFENSE Hou. Tenn. NFL/Avg POINTS ALLOWED 140 90 123.7 OPP FIRST DOWNS 122 94 107.5 Rushing				
Yards Penalized 148 158 246.1 FUMBLES BY 5 2 5.0 Fumbles Lost 2 0 2.3 Opp Fumbles 3 10 5.0 Opp Fum Lost 2 3 2.3 POSS. TIME (avg) 25:00 29:37 30:00 TOUCHDOWNS 12 14 14.2 Rushing 3 5 5.1 Passing 9 9 8.5 Returns 0 0 0.5 EXTRA-PT KICKS 11/11 11/13 94% 2-PT CONVERSIONS 0/1 0/1 51% FIELD GOALS/FGA 9/10 9/12 8/* POINTS SCORED 110 122 123.7 DEFENSE Hou. Tenn. NFL/Avg POPT FIRST DOWNS 122 94 107.5 Rushing 49 32 33.0 Passing 66 59 64.7 Penalty 7<				
FUMBLES BY 5 2 5.0 Fumbles Lost 2 0 2.3 Opp Fumbles 3 10 5.0 Opp Fum Lost 2 3 2.3 POSS. TIME (avg) 25:00 29:37 30:00 TOUCHDOWNS 12 14 14.2 Rushing 3 5 5.1 Passing 9 9 8.5 Returns 0 0 0.5 EXTRA-PT KICKS 11/11 11/13 94% 2-PT CONVERSIONS 0/1 0/1 51% FIELD GOALS/FGA 9/10 9/12 8/* POINTS SCORED 110 122 123.7 DEFENSE Hou. Tenn. NFL/Avg POINTS ALLOWED 140 90 123.7 OPP FIRST DOWNS 122 94 107.5 Rushing 49 32 33.0 Passing 66 59 64.7 Penalty 7 3 9.9 OPP YARDS GAINED 1937 1637 1767.9 Avg per Game 387.4 409.3 367.4 OPP RUSHING(net) 802 593 569.3 Avg per Game 160.4 148.3 118.3 Rushes 169 108 130.5 Yards per Rush 4.7 5.5 4.4 OPP PASSING(net) 1135 1044 1198.6 Avg per Game 227.0 261.0 249.1 Passes Att. 163 151 171.1 Completed 112 97 113.3 Pct Completed 68.7 64.2 66.2 Sacked 14 5 11.1 Yards Lost 78 47 73.8 INTERCEPTED BY 0 6 3.8 Yards Returned 0 149 54.0 Returned for TD 0 0 0.3 OPP PUNT RETURNS 4 4 7.0 Avg return 9.8 3.8 8.1 OPP KICKOFF RET 10 9 8.4 Avg return 9.8 3.8 8.1 OPP KICKOFF RET 10 9 8.4 Avg return 23.0 20.6 22.6 OPP TOUCHDOWNS 16 12 14.2 Rushing 6 3 5.1 Passing 9 9 8.5				
Opp Fumbles 3 10 5.0 Opp Fum Lost 2 3 2.3 POSS. TIME (avg) 25:00 29:37 30:00 TOUCHDOWNS 12 14 14.2 Rushing 3 5 5.1 Passing 9 9 8.5 Returns 0 0 0.5 EXTRA-PT KICKS 11/11 11/13 94% 2-PT CONVERSIONS 0/1 0/1 51% FIELD GOALS/FGA 9/10 9/12 8/* POINTS SCORED 110 122 123.7 DEFENSE Hou. Tenn. NFL/Avg POINTS ALLOWED 140 90 123.7 OPP FIRST DOWNS 122 94 107.5 Rushing 49 32 33.0 Passing 66 59 64.7 Penalty 7 3 9.9 OPP YARDS GAINED 1937 1637 1767.9 Avg per Game				
Opp Fum Lost 2 3 2.3 POSS. TIME (avg) 25:00 29:37 30:00 TOUCHDOWNS 12 14 14.2 Rushing 3 5 5.1 Passing 9 9 8.5 Returns 0 0 0.5 EXTRA-PT KICKS 11/11 11/13 94% 2-PT CONVERSIONS 0/1 0/1 51% FIELD GOALS/FGA 9/10 9/12 8/* POINTS SCORED 110 122 123.7 DEFENSE Hou. Tenn. NFL/Avg POINTS ALLOWED 140 90 123.7 OPP FIRST DOWNS 122 94 107.5 Rushing 49 32 33.0 Passing 66 59 64.7 Penalty 7 3 9.9 OPP YARDS GAINED 1937 1637 1767.9 Avg per Game 180.4 409.3 367.4 OPP RUSHIN	Fumbles Lost	2	0	2.3
POSS. TIME (avg) 25:00 29:37 30:00 TOUCHDOWNS 12 14 14.2 Rushing 3 5 5.1 Passing 9 9 8.5 Returns 0 0 0.5 EXTRA-PT KICKS 11/11 11/13 94% 2-PT CONVERSIONS 0/1 0/1 51% FIELD GOALS/FGA 9/10 9/12 8/* POINTS SCORED 110 122 123.7 DEFENSE Hou. Tenn. NFL/Avg POINTS ALLOWED 140 90 123.7 OPP FIRST DOWNS 122 94 107.5 Rushing 49 32 33.0 Passing 66 59 64.7 Penalty 7 3 9.9 OPP YARDS GAINED 1937 1637 1767.9 Avg per Game 160.4 148.3 118.3 Rushes 169 108 130.5 Yards per				
TOUCHDOWNS Rushing Rushing Returns				
Rushing 3 5 5.1 Passing 9 9 8.5 Returns 0 0 0.5 EXTRA-PT KICKS 11/11 11/13 94% 2-PT CONVERSIONS 0/1 0/1 51% FIELD GOALS/FGA 9/10 9/12 8/* POINTS SCORED 110 122 123.7 DEFENSE Hou. Tenn. NFL/Avg POINTS ALLOWED 140 90 123.7 OPP FIRST DOWNS 122 94 107.5 Rushing 49 32 33.0 Passing 66 59 64.7 Penalty 7 3 9.9 OPP YARDS GAINED 1937 1637 1767.9 Avg per Game 387.4 409.3 367.4 OPP RUSHING(net) 802 593 569.3 Avg per Game 160.4 148.3 118.3 Rushes 169 108 130.5 Yards				
Passing Returns 9 9 8.5 Returns Returns 0 0 0.5 EXTRA-PT KICKS 11/11 11/13 94% 2-PT CONVERSIONS 0/1 0/1 51% FIELD GOALS/FGA 9/10 9/12 8/* POINTS SCORED 110 122 123.7 DEFENSE Hou. Tenn. NFL/Avg POINTS ALLOWED 140 90 123.7 OPP FIRST DOWNS 122 94 107.5 Rushing 49 32 33.0 Passing 66 59 64.7 Penalty 7 3 9.9 OPP YARDS GAINED 1937 1637 1767.9 Avg per Game 387.4 409.3 367.4 OPP RUSHING(net) 802 593 569.3 Avg per Game 160.4 148.3 118.3 Rushes 169 108 130.5 Yards per Rush 4.7 5.5 4.4				
Returns 0 0 0.5 EXTRA-PT KICKS 11/11 11/13 94% 2-PT CONVERSIONS 0/1 0/1 51% FIELD GOALS/FGA 9/10 9/12 8/* POINTS SCORED 110 122 123.7 DEFENSE Hou. Tenn. NFL/Avg POINTS ALLOWED 140 90 123.7 OPP FIRST DOWNS 122 94 107.5 Rushing 49 32 33.0 Passing 66 59 64.7 Penalty 7 3 9.9 OPP YARDS GAINED 1937 1637 1767.9 Avg per Game 387.4 409.3 367.4 OPP RUSHING(net) 802 593 569.3 Avg per Game 160.4 148.3 118.3 Rushes 169 108 130.5 Yards per Rush 4.7 5.5 4.4 OPP PASSING(net) 1135 1044 1198.6 <td></td> <td></td> <td></td> <td></td>				
2-PT CONVERSIONS 0/1 0/1 51% FIELD GOALS/FGA 9/10 9/12 8/* POINTS SCORED 110 122 123.7 DEFENSE Hou. Tenn. NFL/Avg POINTS ALLOWED 140 90 123.7 OPP FIRST DOWNS 122 94 107.5 Rushing 49 32 33.0 Passing 66 59 64.7 Penalty 7 3 9.9 OPP YARDS GAINED 1937 1637 1767.9 Avg per Game 387.4 409.3 367.4 OPP RUSHING(net) 802 593 569.3 Avg per Game 160.4 148.3 118.3 Rushes 169 108 130.5 Yards per Rush 4.7 5.5 4.4 OPP PASSING(net) 1135 1044 1198.6 Avg per Game 227.0 261.0 249.1 Passes Att. 163 151 171.1 <td></td> <td>0</td> <td>0</td> <td>0.5</td>		0	0	0.5
FIELD GOALS/FGA 9/10 9/12 8/* POINTS SCORED 110 122 123.7 DEFENSE Hou. Tenn. NFL/Avg POINTS ALLOWED 140 90 123.7 OPP FIRST DOWNS 122 94 107.5 Rushing 49 32 33.0 Passing 66 59 64.7 Penalty 7 3 9.9 OPP YARDS GAINED 1937 1637 1767.9 Avg per Game 387.4 409.3 367.4 OPP RUSHING(net) 802 593 569.3 Avg per Game 160.4 148.3 118.3 Rushes 169 108 130.5 Yards per Rush 4.7 5.5 4.4 OPP PASSING(net) 1135 1044 1198.6 Avg per Game 227.0 261.0 249.1 Passes Att. 163 151 171.1 Completed 112 97 113.3				
DEFENSE				
DEFENSE Hou. Tenn. NFL/Avg POINTS ALLOWED 140 90 123.7 OPP FIRST DOWNS 122 94 107.5 Rushing 49 32 33.0 Passing 66 59 64.7 Penalty 7 3 9.9 OPP YARDS GAINED 1937 1637 1767.9 Avg per Game 387.4 409.3 367.4 OPP RUSHING(net) 802 593 569.3 Avg per Game 160.4 148.3 118.3 Rushes 169 108 130.5 Yards per Rush 4.7 5.5 4.4 OPP PASSING(net) 1135 1044 1198.6 Avg per Game 227.0 261.0 249.1 Passes Att. 163 151 177.1 Completed 112 97 113.3 Pct Completed 68.7 64.2 66.2 Sacked 14 5 11.1 <				
POINTS ALLOWED 140 90 123.7 OPP FIRST DOWNS 122 94 107.5 Rushing 49 32 33.0 Passing 66 59 64.7 Penalty 7 3 9.9 OPP YARDS GAINED 1937 1637 1767.9 Avg per Game 387.4 409.3 367.4 OPP RUSHING(net) 802 593 569.3 Avg per Game 160.4 148.3 118.3 Rushes 169 108 130.5 Yards per Rush 4.7 5.5 4.4 OPP PASSING(net) 1135 1044 1198.6 Avg per Game 227.0 261.0 249.1 Passes Att. 163 151 171.1 Completed 112 97 113.3 Pct Completed 68.7 64.2 66.2 Sacked 14 5 11.1 Yards Returned 0 149 54.0 <t< td=""><td>FOINTS SCORED</td><td>110</td><td>122</td><td>123.7</td></t<>	FOINTS SCORED	110	122	123.7
POINTS ALLOWED 140 90 123.7 OPP FIRST DOWNS 122 94 107.5 Rushing 49 32 33.0 Passing 66 59 64.7 Penalty 7 3 9.9 OPP YARDS GAINED 1937 1637 1767.9 Avg per Game 387.4 409.3 367.4 OPP RUSHING(net) 802 593 569.3 Avg per Game 160.4 148.3 118.3 Rushes 169 108 130.5 Yards per Rush 4.7 5.5 4.4 OPP PASSING(net) 1135 1044 1198.6 Avg per Game 227.0 261.0 249.1 Passes Att. 163 151 171.1 Completed 112 97 113.3 Pct Completed 68.7 64.2 66.2 Sacked 14 5 11.1 Yards Returned 0 149 54.0 <t< td=""><td>DEFENSE</td><td>Hou.</td><td>Tenn.</td><td>NFL/Avg</td></t<>	DEFENSE	Hou.	Tenn.	NFL/Avg
Rushing 49 32 33.0 Passing 66 59 64.7 Penalty 7 3 9.9 OPP YARDS GAINED 1937 1637 1767.9 Avg per Game 387.4 409.3 367.4 OPP RUSHING(net) 802 593 569.3 Avg per Game 160.4 148.3 118.3 Rushes 169 108 130.5 Yards per Rush 4.7 5.5 4.4 OPP PASSING(net) 1135 1044 1198.6 Avg per Game 227.0 261.0 249.1 Passes Att. 163 151 171.1 Completed 112 97 113.3 Pct Completed 68.7 64.2 66.2 Sacked 14 5 11.1 Yards Lost 78 47 73.8 INTERCEPTED BY 0 6 3.8 Yards Returned 0 149 54.0 Returned for TD 0 0 0.3 OPP PUNT RETURNS <t< td=""><td></td><td></td><td>90</td><td></td></t<>			90	
Passing 66 59 64.7 Penalty 7 3 9.9 OPP YARDS GAINED 1937 1637 1767.9 Avg per Game 387.4 409.3 367.4 OPP RUSHING(net) 802 593 569.3 Avg per Game 160.4 148.3 118.3 Rushes 169 108 130.5 Yards per Rush 4.7 5.5 4.4 OPP PASSING(net) 1135 1044 1198.6 Avg per Game 227.0 261.0 249.1 Passes Att. 163 151 177.1 Completed 112 97 113.3 Pct Completed 68.7 64.2 66.2 Sacked 14 5 11.1 Yards Lost 78 47 73.8 INTERCEPTED BY 0 6 3.8 Yards Returned 0 149 54.0 Returned for TD 0 0 0.3				
Penalty 7 3 9.9 OPP YARDS GAINED 1937 1637 1767.9 Avg per Game 387.4 409.3 367.4 OPP RUSHING(net) 802 593 569.3 Avg per Game 160.4 148.3 118.3 Rushes 169 108 130.5 Yards per Rush 4.7 5.5 4.4 OPP PASSING(net) 1135 1044 1198.6 Avg per Game 227.0 261.0 249.1 Passes Att. 163 151 177.1 Completed 112 97 113.3 Pct Completed 68.7 64.2 66.2 Sacked 14 5 11.1 Yards Lost 78 47 73.8 INTERCEPTED BY 0 6 3.8 Yards Returned 0 149 54.0 Returned for TD 0 0 0.3 OPP PUNT RETURNS 4 7.0 Avg r				
OPP YARDS GAINED 1937 1637 1767.9 Avg per Game 387.4 409.3 367.4 OPP RUSHING(net) 802 593 569.3 Avg per Game 160.4 148.3 118.3 Rushes 169 108 130.5 Yards per Rush 4.7 5.5 4.4 OPP PASSING(net) 1135 1044 1198.6 Avg per Game 227.0 261.0 249.1 Passes Att. 163 151 171.1 Completed 112 97 113.3 Pct Completed 68.7 64.2 66.2 Sacked 14 5 11.1 Yards Lost 78 47 73.8 INTERCEPTED BY 0 6 3.8 Yards Returned 0 149 54.0 Returned for TD 0 0.3 OPP PUNT RETURNS 4 4 7.0 Avg return 9.8 3.8 8.1 <t< td=""><td></td><td></td><td></td><td></td></t<>				
Avg per Game 387.4 409.3 367.4 OPP RUSHING(net) 802 593 569.3 Avg per Game 160.4 148.3 118.3 Rushes 169 108 130.5 Yards per Rush 4.7 5.5 4.4 OPP PASSING(net) 1135 1044 1198.6 Avg per Game 227.0 261.0 249.1 Passes Att. 163 151 171.1 Completed 112 97 113.3 Pct Completed 68.7 64.2 66.2 Sacked 14 5 11.1 Yards Lost 78 47 73.8 INTERCEPTED BY 0 6 3.8 Yards Returned 0 149 54.0 Returned for TD 0 0 0.3 OPP PUNT RETURNS 4 4 7.0 Avg return 9.8 3.8 8.1 OPP KICKOFF RET 10 9 8.4 Avg return 23.0 20.6 22.6 OPP TOUCHDOWNS 16 12 14.2 Rushing 6 3 5.1 Passing 9 9 8.5				
OPP RUSHING(net) 802 593 569.3 Avg per Game 160.4 148.3 118.3 Rushes 169 108 130.5 Yards per Rush 4.7 5.5 4.4 OPP PASSING(net) 1135 1044 1198.6 Avg per Game 227.0 261.0 249.1 Passes Att. 163 151 171.1 Completed 112 97 113.3 Pct Completed 68.7 64.2 66.2 Sacked 14 5 11.1 Yards Lost 78 47 73.8 INTERCEPTED BY 0 6 3.8 Yards Returned 0 149 54.0 Returned for TD 0 0.3 OPP PUNT RETURNS 4 4 7.0 Avg return 9.8 3.8 8.1 OPP KICKOFF RET 10 9 8.4 Avg return 23.0 20.6 22.6 OPP TOUCHDOW				
Avg per Game 160.4 148.3 118.3 Rushes 169 108 130.5 Yards per Rush 4.7 5.5 4.4 OPP PASSING(net) 1135 1044 1198.6 Avg per Game 227.0 261.0 249.1 Passes Att. 163 151 171.1 Completed 112 97 113.3 Pct Completed 68.7 64.2 66.2 Sacked 14 5 11.1 Yards Lost 78 47 73.8 INTERCEPTED BY 0 6 3.8 INTERCEPTED BY 0 6 3.8 Yards Returned for TD 0 0 0.3 OPP PUNT RETURNS 4 4 7.0 Avg return 9.8 3.8 8.1 OPP KICKOFF RET 10 9 8.4 Avg return 23.0 20.6 22.6 OPP TOUCHDOWNS 16 12 14.2 Rushing 6 3 5.1 Passing 9 9 8.5	<u> </u>			
Yards per Rush 4.7 5.5 4.4 OPP PASSING(net) 1135 1044 1198.6 Avg per Game 227.0 261.0 249.1 Passes Att. 163 151 171.1 Completed 112 97 113.3 Pct Completed 68.7 64.2 66.2 Sacked 14 5 11.1 Yards Lost 78 47 73.8 INTERCEPTED BY 0 6 3.8 Yards Returned 0 149 54.0 Returned for TD 0 0 0.3 OPP PUNT RETURNS 4 4 7.0 Avg return 9.8 3.8 8.1 OPP KICKOFF RET 10 9 8.4 Avg return 23.0 20.6 22.6 OPP TOUCHDOWNS 16 12 14.2 Rushing 6 3 5.1 Passing 9 8.5	Avg per Game	160.4	148.3	
OPP PASSING(net) 1135 1044 1198.6 Avg per Game 227.0 261.0 249.1 Passes Att. 163 151 171.1 Completed 112 97 113.3 Pct Completed 68.7 64.2 66.2 Sacked 14 5 11.1 Yards Lost 78 47 73.8 INTERCEPTED BY 0 6 3.8 Yards Returned 0 149 54.0 Returned for TD 0 0 0.3 OPP PUNT RETURNS 4 4 7.0 Avg return 9.8 3.8 8.1 OPP KICKOFF RET 10 9 8.4 Avg return 23.0 20.6 22.6 OPP TOUCHDOWNS 16 12 14.2 Rushing 6 3 5.1 Passing 9 8.5				
Avg per Game 227.0 261.0 249.1 Passes Att. 163 151 171.1 Completed 112 97 113.3 Pct Completed 68.7 64.2 66.2 Sacked 14 5 11.1 Yards Lost 78 47 73.8 INTERCEPTED BY 0 6 3.8 Yards Returned 0 149 54.0 Returned for TD 0 0 0.3 OPP PUNT RETURNS 4 4 7.0 Avg return 9.8 3.8 8.1 OPP KICKOFF RET 10 9 8.4 Avg return 23.0 20.6 22.6 OPP TOUCHDOWNS 16 12 14.2 Rushing 6 3 5.1 Passing 9 9 8.5	•			
Passes Att. 163 151 171.1 Completed 112 97 113.3 Pct Completed 68.7 64.2 66.2 Sacked 14 5 11.1 Yards Lost 78 47 73.8 INTERCEPTED BY 0 6 3.8 Yards Returned 0 149 54.0 Returned for TD 0 0.3 OPP PUNT RETURNS 4 4 7.0 Avg return 9.8 3.8 8.1 OPP KICKOFF RET 10 9 8.4 Avg return 23.0 20.6 22.6 OPP TOUCHDOWNS 16 12 14.2 Rushing 6 3 5.1 Passing 9 8.5				
Completed 112 97 113.3 Pct Completed 68.7 64.2 66.2 Sacked 14 5 11.1 Yards Lost 78 47 73.8 INTERCEPTED BY 0 6 3.8 Yards Returned 0 149 54.0 Returned for TD 0 0 0.3 OPP PUNT RETURNS 4 4 7.0 Avg return 9.8 3.8 8.1 OPP KICKOFF RET 10 9 8.4 Avg return 23.0 20.6 22.6 OPP TOUCHDOWNS 16 12 14.2 Rushing 6 3 5.1 Passing 9 8.5				
Pct Completed 68.7 64.2 66.2 Sacked 14 5 11.1 Yards Lost 78 47 73.8 INTERCEPTED BY 0 6 3.8 Yards Returned 0 149 54.0 Returned for TD 0 0 0.3 OPP PUNT RETURNS 4 4 7.0 Avg return 9.8 3.8 8.1 OPP KICKOFF RET 10 9 8.4 Avg return 23.0 20.6 22.6 OPP TOUCHDOWNS 16 12 14.2 Rushing 6 3 5.1 Passing 9 8.5				
Yards Lost 78 47 73.8 INTERCEPTED BY 0 6 3.8 Yards Returned 0 149 54.0 Returned for TD 0 0 0.3 OPP PUNT RETURNS 4 4 7.0 Avg return 9.8 3.8 8.1 OPP KICKOFF RET 10 9 8.4 Avg return 23.0 20.6 22.6 OPP TOUCHDOWNS 16 12 14.2 Rushing 6 3 5.1 Passing 9 9 8.5				
INTERCEPTED BY 0 6 3.8 Yards Returned 0 149 54.0 Returned for TD 0 0 0.3 OPP PUNT RETURNS 4 4 7.0 Avg return 9.8 3.8 8.1 OPP KICKOFF RET 10 9 8.4 Avg return 23.0 20.6 22.6 OPP TOUCHDOWNS 16 12 14.2 Rushing 6 3 5.1 Passing 9 9 8.5				
Yards Returned 0 149 54.0 Returned for TD 0 0.3 OPP PUNT RETURNS 4 4 7.0 Avg return 9.8 3.8 8.1 OPP KICKOFF RET 10 9 8.4 Avg return 23.0 20.6 22.6 OPP TOUCHDOWNS 16 12 14.2 Rushing 6 3 5.1 Passing 9 8.5				
Returned for TD 0 0.3 OPP PUNT RETURNS 4 4 7.0 Avg return 9.8 3.8 8.1 OPP KICKOFF RET 10 9 8.4 Avg return 23.0 20.6 22.6 OPP TOUCHDOWNS 16 12 14.2 Rushing 6 3 5.1 Passing 9 8.5				
OPP PUNT RETURNS 4 4 7.0 Avg return 9.8 3.8 8.1 OPP KICKOFF RET 10 9 8.4 Avg return 23.0 20.6 22.6 OPP TOUCHDOWNS 16 12 14.2 Rushing 6 3 5.1 Passing 9 8.5				
Avg return 9.8 3.8 8.1 OPP KICKOFF RET 10 9 8.4 Avg return 23.0 20.6 22.6 OPP TOUCHDOWNS 16 12 14.2 Rushing 6 3 5.1 Passing 9 9 8.5				
OPP KICKOFF RET 10 9 8.4 Avg return 23.0 20.6 22.6 OPP TOUCHDOWNS 16 12 14.2 Rushing 6 3 5.1 Passing 9 9 8.5				
OPP TOUCHDOWNS 16 12 14.2 Rushing 6 3 5.1 Passing 9 9 8.5				8.4
Rushing 6 3 5.1 Passing 9 9 8.5				
Passing 9 9 8.5				

2020 SCHEDULE & RESULTS

TITANS

Week 6: Titans vs. Texans

REGULAR SEASON

Date	Opponent	W/L	Score
09/14	at Denver	W	16-14
09/20	Jacksonville	W	33-30
09/27	at Minnesota	W	31-30
10/13	Buffalo	W	42-16
10/18	Houston		
10/25	Pittsburgh		
11/01	at Cincinnati		
11/08	Chicago		
11/12	Indianapolis		
11/22	at Baltimore		
11/29	at Indianapolis		
12/06	Cleveland		
12/13	at Jacksonville		
12/19-20	Detroit		
12/27	at Green Bay		
01/03	at Houston		

TEXANS

REGULAR SEASON

1120027111 02710011							
Date	Opponent	W/L	Score				
09/10	at Kansas City	L	20-34				
09/20	Baltimore	L	16-33				
09/27	at Pittsburgh	L	21-28				
10/04	Minnesota	L	23-31				
10/11	Jacksonville	W	30-14				
10/18	at Tennessee						
10/25	Green Bay						
11/08	at Jacksonville						
11/15	at Cleveland						
11/22	New England						
11/26	at Detroit						
12/06	Indianapolis						
12/13	at Chicago						
12/20	at Indianapolis						
12/27	Cincinnati						
01/03	Tennessee						

2020 REGULAR SEASON INDIVIDUAL LEADERS

2 1	JSN KERL	JLA	7 5E	ASU	M IV	ШΝ	עע.	4L	LE/	AUERS
Passing		Att	Cmp	Yds	Pct	Y/Att	TD	Int	Lg	Sack/Lost Rtg
Titans	R. Tannehill	132	91	1,004	68.9	7.6	9	1	63	3/21 110.8
Texans	D. Watson	163	109	1,451	66.9	8.9	9	5	44t	17/78 100.5
Rushing		No.	Yds		Long	TD				
Titans	D. Henry	101	376	3.7	16	4				
	R. Tannehill	15	77	5.1	23	1				
Texans	D. Johnson	68	293	4.3	29	2				
	D. Watson	19	83	4.4	14	1				
Receiving		No.	Yds	Ava	Long	TD				
Titans	J. Smith	18	221	12.3	63	5				
	C. Davis	15	206	13.7	38	1				
	A. Humphries	15	136	9.1	23	1				
	A. Brown	12	121	10.1	16t	1				
Texans	W. Fuller	22	332	15.1	43	3				
	R. Cobb	19	260	13.7	34	1				
	B. Cooks	18	299	16.6	38	1				
	J. Akins	14	168	12.0	26	1				
Interception	ns	No.	Yds	Avg	Long	TD				
Titans	M. Butler	2	97	48.5	68	0				
Texans	(none)									
				_					_	
Punting	D 14	No.	Yds	Avg	Net	TB	<u>In</u>	Lg	<u>B</u>	
Titans	B. Kern	13	597	45.9	43.2	1	9	66	0	
Texans	B. Anger	17	788	46.4	42.9	1	6	59	0	
Punt Retur	ns	No.	FC	Yds	Avg	Lg	TD			
Titans	K. Raymond	8	2	64	8.0	40	0			
Texans	D. Carter	7	2	68	9.7	19	0			
Kickoff Re	turns	No.	Yds	Avg	Lg	TD				
Titans	K. Raymond	7	136	19.4	30	0				
Texans	D. Carter	9	191	21.2	29	0				
0 1/4:	-1	DAT		D1-						
Scoring/Ki		PAT 44/42	FG	Pts						
Titans	S. Gostkowski K. Fairbairn	11/13	9/12	38 38						
Texans	N. Fallballti	11/11	9/10	30						
Sacks			Tot							
Titans	(Five tied with	1.0)								
Texans	W. Mercilus	-,	3.0							
	_									
Tackles		Tot	Solo	Asst						
Titans	K. Vaccaro	26	22	4						
Texans	Z. Cunninghan	n 53	38	15						
	-									

2020 INDIVIDUAL NFL RANKINGS

TennesseeTitans.com/Media

(qualifiers only, where applicable)

Category	Team	Player	Stat	NFL Rank
Passer Rating	Titans	Ryan Tannehill	110.8	5
	Texans	Deshaun Watson	100.5	t-12
Passing Yards	Titans	Ryan Tannehill	1004	24
	Texans	Deshaun Watson	1451	7
Passing TDs	Titans	Ryan Tannehill	9	t-9
	Texans	Deshaun Watson	9	t-9
Rushing Yards	Titans	Derrick Henry	376	3
	Texans	David Johnson	293	17
Rushing Average	Titans	Derrick Henry	3.7	t-39
	Texans	David Johnson	4.3	t-24
Rushing TDs	Titans	Derrick Henry	4	t-6
	Texans	David Johnson	2	t-22
Receptions	Titans	Jonnu Smith	18	t-52
	Texans	Will Fuller	22	t-27
Receiving Yards	Titans	Jonnu Smith	221	51
	Texans	Will Fuller	332	23
Receiving TDs	Titans	Jonnu Smith	5	t-3
	Texans	Will Fuller	3	t-12
Sacks	Titans	(five tied)	1.0	t-101
	Texans	Whitney Mercilus	3.0	t-18
Interceptions	Titans	Malcolm Butler	2	t-5
	Texans	(none)		

NOTABLE PERFORMANCES VS. THE TEXANS

WR A.J. BROWN

- On 12/15/19 against Houston, Brown caught a career-high eight passes for 114 yards including a long of 60 and one touchdown.
- On 12/29/19 at Houston, Brown made four catches for a team-high 124 yards and one 51-yard score.

LB JAYON BROWN

➤ On 12/15/19 against Houston, Brown totaled 11 tackles and one interception.

S KEVIN BYARD

On 10/1/17 at Houston, Byard posted 10 tackles and his first career interception.

WR COREY DAVIS

On 11/26/18 at Houston, Davis caught four passes for a team-high 96 yards and a 48-yard touchdown.

K STEPHEN GOSTKOWSKI

- In eight career regular season games against Houston, Gostkowski has made 14 of 15 field goal tries (93.3 percent), including a long of 53, and all 30 extra point attempts.
- In two postseason games against Houston, Gostkowski has made both field goal attempts and all nine extra point tries.

RB DERRICK HENRY

- On 12/3/17 against Houston, Henry carried the ball 11 times for 109 yards, including a then-career-long 75-yard touchdown.
- On 12/29/19 at Houston, Henry rushed a season-high 32 times for a season-high 211 yards with three touchdowns en route to becoming the NFL's 2019 leading rusher. Named AFC Offensive Player of the Week for his efforts.

CB ADOREE' JACKSON

> On 9/16/18, Jackson totaled eight tackles and his first career interception.

DL DAQUAN JONES

➤ On 12/3/17 against Houston, Jones posted three tackles and 1.5 sacks.

TE JONNU SMITH

- On 11/26/18 at Houston, Smith made two catches for 63 yards, including a then-career-long 61-yard touchdown.
- On 12/15/19 against Houston, Smith posted five receptions for 60 yards and a 57-yard rush, the longest run by a tight end in the NFL since 1976.

TE GEOFF SWAIM

On 10/7/18 at Houston, Swaim totaled a career-high 55 receiving yards on three catches including a career-long 43-yard reception.

QB RYAN TANNEHILL

On 10/25/15 against Houston, Tannehill completed 18 of 19 passes for 282 yards and four touchdowns with no interceptions for a perfect 158.3 passer rating while with the Miami Dolphins. He became the first NFL quarterback since Randall Cunningham in 1998 to complete three 50-yard touchdown passes in the first half of a game. Tannehill was named AFC Offensive Player

- of the Week and FedEx Air NFL Player of the Week for his efforts.
- On 12/29/19 at Houston, Tannehill completed 13 of 20 passes for 198 yards with two touchdowns and zero interceptions for a 130.8 passer rating. Added five carries for 20 yards as the Titans sealed a playoff berth.

S KENNY VACCARO

- On 11/29/15 at Houston, Vaccaro posted a career-high-tying 16 tackles and one forced fumble while with the New Orleans Saints.
- On 12/15/19 against Houston, Vaccaro recorded a team-high 13 tackles and halted a potential Texans scoring drive with an interception at the goal line.

LAST WEEK'S STARTERS

Titans vs. Bills | Texans vs. Jaguars

	TI	TANS OFFENSE	l	TE	XANS DEFENSE
TE	87	Geoff Swaim	DE	99	J.J. Watt
TE	81	Jonnu Smith	DT	92	Brandon Dunn
LT	77	Taylor Lewan	DE	96	P.J. Hall
LG	76	Rodger Saffold III	LB	59	Whitney Mercilus
С	60	Ben Jones	LB	41	Zach Cunningham
RG	64	Nate Davis	LB	50	Tyrell Adams
RT	71	Dennis Kelly	LB	57	Brennan Scarlett
TE	86	Anthony Firkser	СВ	21	Bradley Roby
WR	14	Kalif Raymond	СВ	26	Vernon Hargreaves III
QB	17	Ryan Tannehill	S	20	Justin Reid
RB	22	Derrick Henry	S	23	Eric Murray
	TI	TANS DEFENSE		TE	XANS OFFENSE
DE	TI 94	TANS DEFENSE Jack Crawford	QB	TE	XANS OFFENSE Deshaun Watson
DE NT			QB RB		
	94	Jack Crawford DaQuan Jones		4	Deshaun Watson
NT	94 90	Jack Crawford DaQuan Jones	RB	4 31	Deshaun Watson David Johnson Randall Cobb
NT OLB	94 90 99	Jack Crawford DaQuan Jones Jadeveon Clowney	RB WR	4 31 18	Deshaun Watson David Johnson Randall Cobb
NT OLB ILB	94 90 99 55	Jack Crawford DaQuan Jones Jadeveon Clowney Jayon Brown	RB WR WR	4 31 18 15	Deshaun Watson David Johnson Randall Cobb Will Fuller V
NT OLB ILB ILB	94 90 99 55 54	Jack Crawford DaQuan Jones Jadeveon Clowney Jayon Brown Rashaan Evans	RB WR WR WR	4 31 18 15 13 87	Deshaun Watson David Johnson Randall Cobb Will Fuller V Brandin Cooks
NT OLB ILB ILB OLB	94 90 99 55 54 58	Jack Crawford DaQuan Jones Jadeveon Clowney Jayon Brown Rashaan Evans Harold Landry III	RB WR WR WR TE	4 31 18 15 13 87	Deshaun Watson David Johnson Randall Cobb Will Fuller V Brandin Cooks Darren Fells Laremy Tunsil
NT OLB ILB ILB OLB	94 90 99 55 54 58 35	Jack Crawford DaQuan Jones Jadeveon Clowney Jayon Brown Rashaan Evans Harold Landry III Chris Jackson	RB WR WR TE LT	4 31 18 15 13 87 78	Deshaun Watson David Johnson Randall Cobb Will Fuller V Brandin Cooks Darren Fells Laremy Tunsil
NT OLB ILB ILB OLB DB	94 90 99 55 54 58 35 33	Jack Crawford DaQuan Jones Jadeveon Clowney Jayon Brown Rashaan Evans Harold Landry III Chris Jackson Johnathan Joseph	RB WR WR TE LT LG	4 31 18 15 13 87 78 64	Deshaun Watson David Johnson Randall Cobb Will Fuller V Brandin Cooks Darren Fells Laremy Tunsil Senio Kelemete Nick Martin

THIS WEEK'S NFL SCHEDULE

All Times Central

Sunday, October 18

Chicago	at Carolina	(FOX) 12:00
Cincinnati	at Indianapolis	(CBS) 12:00
Detroit	at Jacksonville	(FOX) 12:00
Atlanta	at Minnesota	(FOX) 12:00
Denver	at New England	(CBS) 12:00
Washington	at N.Y. Giants	(FOX) 12:00
Baltimore	at Philadelphia	(CBS) 12:00
Cleveland	at Pittsburgh	(CBS) 12:00
Houston	at Tennessee	(CBS) 12:00
N.Y. Jets	at Miami	(CBS) 3:05
Green Bay	at Tampa Bay	(FOX) 3:25
L.A. Rams	at San Francisco	(NBC) 7:20

Monday, October 19

Kansas City at Buffalo (FOX/NFLN/Amazon) 4:00
Arizona at Dallas (ESPN) 7:15

Open Date: Las Vegas, L.A. Chargers, New Orleans, Seattle



2020 OFFENSIVE	2020 OFFENSIVE STATISTICS AND NFL RANKING										
OFFENSIVE CATEGORY	TITANS STAT (RANK)	TEXANS STAT (RANK)									
Yards / Game	377.3 (16)	359.2 (22)									
Yards / Play	5.55 (24)	6.37 (4)									
Rushing Yards / Game	131.5 (9)	84.6 (30)									
Rushing Yards / Play	3.87 (25)	4.15 (17)									
Passing Yards / Game	245.8 (17)	274.6 (9)									
Passing Yards / Play	7.45 (14)	8.42 (3)									
Interception Rate	0.76% (5)	3.07% (26)									
Sacks / Pass Attempt	3.03% (2)	10.43% (30)									
First Downs / Game	24.3 (5)	19.2 (28)									
Punt Return Avg	8.0 (17)	8.6 (13)									
Kickoff Return Avg	17.3 (30)	21.2 (19)									
Field Goals Made	75.00% (24t)	90.00% (13)									
3rd Down Pct	46.00% (13)	37.74% (26)									
4th Down Pct	100.00% (1t)	60.00% (17t)									
Red Zone Pct	82.35% (2)	53.85% (24)									
Goal to Go%	100.00% (1t)	50.00% (30t)									
Avg Time of Possession	29:37 (17)	25:00 (32)									
Points / Game	30.5 (6)	22 (24t)									
Turnover Ratio	+8 (1)	-5 (28t)									

2020 <u>DEFENSIV</u>	E STATISTICS AND	NFL RANKING TEXANS
DEFENSIVE CATEGORY		STAT (RANK)
Yards / Game	409.3 (29)	387.4 (22)
Yards / Play	6.20 (27)	5.60 (14)
Rushing Yards / Game	148.3 (27)	160.4 (31)
Rushing Yards / Play	5.49 (32)	4.75 (24)
Passing Yards / Game	261.0 (23)	227.0 (8)
Passing Yards / Play	6.91 (15)	6.96 (17)
Interception Rate	3.97% (3)	0.00% (32)
Sacks / Pass Attempt	3.31% (30)	8.59% (7)
First Downs / Game	23.5 (21)	24.4 (26t)
Punt Return Avg	3.8 (1)	9.8 (24)
Kickoff Return Avg	20.6 (13)	23.0 (18)
3rd Down Pct	60.00% (32)	45.21% (19)
4th Down Pct	33.33% (4t)	77.78% (24t)
Red Zone Pct	83.33% (31)	54.55% (7)
Goal to Go%	75.00% (12)	64.29% (7)
Points / Game	22.5 (9)	28 (20)
Point Differential / Game	8.0 (4)	-6.0 (25)
Yard Differential / Game	-32.0 (22)	-28.2 (21)

TEXANS INTERIM HEAD COACH ROMEO CRENNEL

ROMEO CRENNEL AT A GLANCE

- Regular season record: 29-55
- Postseason record: 0-0
- Overall record: 29-55
- vs. Titans: 1-1
- on the road vs. Titans: 0-1
- at home vs. Titans: 1-0
- vs. Mike Vrabel: 0-0
- Year as Texans head coach: 1*
- Year as NFL head coach: 6*



Romeo Crennel's Assistant Coaching Staff:

Tim Kelly Offensive Coordinator/Quarterbacks
Tracy Smith Special Teams Coordinator

Anthony Weaver Defensive Coordinator/Defensive Line

John Aylward Offensive Assistant
Danny Barrett Running Backs
Deon Broomfield Defensive Assistant

Brian Cushing Assistant Strength and Conditioning

Akeem Dent Defensive Assistant
Mike Devlin Offensive Line

Joe Distor Assistant Strength and Conditioning
Mike Eubanks Head Strength and Conditioning

Tobijah Hughley Coaching Intern
Bobby King Inside Linebackers
Will Lawing Tight Ends
D'Anton Lynn Secondary

Pat Moorer Assistant Strength and Conditioning

Sammy Morris Coaching Intern

DeNarius McGhee

Matt O'Donnell Coord. of Football Research/Def. Asst.

Offensive Assistant

John Perry
Chris Rumph
Corl Smith
T.J. Yates

Coord. of Poolball Reserved

Wide Receivers
Outside Linebackers
Offensive Consultant
Assistant Quarterbacks

Romeo Crennel was named the interim head coach of the Houston Texans on Oct. 5, 2020. Now the fourth head coach in franchise history, Crennel is in his seventh season with the Texans and his 38th in the NFL.

With Crennel on staff since 2014, the Texans rank among the top-10 in pick-sixes (NFL-best 14), passes defensed (477), interceptions (83), quarterback hits (565), opponent third-down percentage (37.4), opponent completion percentage (61.9) and rushing yards allowed per game (102.9).

In 2019, the Texans earned their fourth appearance in the AFC Divisional Round (2011, 2012, 2016 and 2019) following a 10-6 regular season record. Defensively, inside linebacker **Zach Cunningham** notched the fourth-highest single-season tackle total in franchise history (137).

In 2018, the Texans had a turnover differential of plus-13, which set a new single-season franchise record, led the AFC, and ranked second in the NFL. Houston also led the AFC and ranked second in the NFL in points off turnovers with 111 total points scored off their 29 takeaways.

In 2016, the Texans finished the with the NFL's top-ranked defense for the first time in franchise history, surrendering an average of only 301.3 total net yards per game. They also gave up the fewest first downs (17.0) and second-fewest net passing yards (201.6) per game. Houston advanced to the AFC Divisional Round for the first time since 2012.

In 2015, Houston finished third in the league in net yards (310.2) and net passing yards allowed per game (210.4), fifth in opponent completion percentage (59.0) and seventh in points allowed per game (19.6). Houston won its first AFC South division championship since 2012 and set franchise single-season records for sacks (45) and third-down percentage (28.5).

In 2014, Houston led the league in takeaways, with a franchise-record 34. They led the NFL with 35 points scored against opposing offenses and set a team record with five defensive touchdowns.

Crennel came to Houston following a three-year stint with the Kansas City Chiefs (2010-12) where he served as the defensive coordinator (2010-11), interim head coach (2011) and head coach (2012).

Crennel spent four seasons as head coach of the Cleveland Browns (2005-08) after serving as the defensive coordinator with the New England Patriots (2001-04), where he helped the team win three Super Bowl titles.

Prior to a one-year stint as Cleveland's defensive coordinator/ defensive line coach in 2000, Crennel spent three seasons as the defensive line coach with the New York Jets (1997-99) and four seasons in the same role with New England, including a trip to Super Bowl XXXI.

Crennel began his NFL coaching career with a 12-year stint with the New York Giants (1981-92). During his tenure with the Giants, the club qualified for the playoffs six times and won Super Bowls XXI and XXV.

Crennel began his coaching career as a graduate assistant in 1970 at his alma mater, Western Kentucky, before a four-season stint as the school's defensive line coach (1971,74). From there, Crennel coached at Texas Tech (1975-77), Mississippi (1978-79) and Georgia Tech (1980).

A four-year starter on the defensive line for Western Kentucky (1965-69), Crennel was elected captain as a senior. LAYER NOTES

MEDIA

SIAIISIIC

TITANS-TEXANS CONNECTIONS

FORMER TITANS

- ➤ Texans Senior Vice President, Chief Financial Officer and Treasurer **Marilan Logan** was the controller for the Oilers from 1978-97.
- Texans director of medical administration Geoff Kaplan spent 14 seasons as an assistant athletic trainer with the Tennessee Titans/Houston Oilers (1995-2009). Kaplan completed his master's degree from Tennessee State University in the summer of 2003.
- Texans director of athletic training and physical therapy/head athletic trainer Roland Ramirez served as a contract athletic trainer for the Tennessee Titans during the 2005 and 2006 seasons.

FORMER TEXANS

- Titans head coach Mike Vrabel coached Texans linebackers from 2014-16. He then moved up to the defensive coordinator role in 2017.
- Titans outside linebackers coach Shane Bowen was a defensive assistant for the Texans from 2016-17.
- Titans quarterbacks coach Pat O'Hara served as the Texans offensive assistant from 2015-17 and then added quarterbacks in his final season with the Texans (2017).
- Titans strength and conditioning assistant Brian Bell served in the same capacity with the Texans from 2015-17.
- Titans secondary coach Anthony Midget served as the assistant secondary coach for the Texans from 2014-17 before serving as the secondary coach for Houston from 2018-19.
- Titans center Ben Jones was originally drafted by the Texans in the fourth round (99th overall) of the 2012 NFL Draft. During his four seasons in Houston, he registered 16 starts at center, 16 starts at left guard and 11 starts at right guard.
- > Titans tight end MyCole Pruitt spent most of the 2017 campaign with the Texans on both the practice squad and 53-man roster.
- Titans outside linebacker Jadeveon Clowney was originally selected by the Houston Texans with the first overall pick in the 2014 NFL Draft. Clowney played his first five seasons (2014-18) with the Texans, earning Pro Bowl honors from 2016-18. In 2017, the last time current Titans head coach Mike Vrabel was Clowney's defensive coordinator in Houston, he started all 16 games for the Texans and recorded 9.5 sacks, 21 quarterback hits, 21 tackles for loss, two forced fumbles and two fumble recoveries.
- Titans cornerback Johnathan Joseph played for the Houston Texans from 2011-2019. During his nine-season stint in Houston, Joseph was a two-time Pro Bowler, racking up 17 interceptions, 118 passes defensed, and 482 tackles (421 solo), enough for top-10 rankings in each of the three categories during that timespan.

TITANS WITH TEXANS CONNECTIONS

- Titans controlling owner and co-chairman Amy Adams Strunk is a graduate of the University of Texas and resides in Waller, Texas.
- > Titans coordinator of football development **John Streicher** served as the director of football operations for Texas State from 2016-17.
- ➤ Titans safety **Kenny Vaccaro** is a native of Brownwood, Texas, and attended Brownwood High School (2005-07) before transferring to Early High School for his senior campaign (2008). Vaccaro also played collegiately at the University of Texas (2009-12), appearing in 51 games with 32 starts, and totaled 264 tackles, 2.0 sacks, 16 tackles for loss, five interceptions, 21 passes defensed, four forced fumbles and two blocked punts.
- Titans quarterback Ryan Tannehill is originally from Big Spring, Texas, and attended Big Spring High School, where he played as a defensive back, punter, wide receiver and quarterback (2003-06). Tannehill played collegiately at Texas A&M (2008-11), playing in 50 games with 25 starts. He completed 484 of 774 passes for 5,450 yards with 42 touchdowns, hauled in 112 receptions for 1,596 yards with 10 touchdowns, and rushed 115 times for 369 yards with five touchdowns for the Aggies.
- Titans defensive back Joshua Kalu is a native of Houston and attended Alief Taylor High School, where he earned Houston Chronicle All-Greater Houston first-team honors as a senior (2013).
- Titans quality control coach Zak Kuhr served as the co-offensive coordinator/ running backs coach (2017) and the assistant head coach/offensive coordinator/ running backs coach (2018) at Texas State. Kuhr also served as an assistant coach for University of Texas (2019).
- Titans defensive line coach Terrell Williams served in the same role at Texas A&M from 2010-11.
- Titans center Aaron Brewer is a native of Dallas, Texas, and attended Skyline High School, where he earned All-District 9-6A First-Team honors at guard. Brewer went on to play at Texas State, where he started all 12 games at right tackle and earned All-Sun Belt second team recognition as a senior (2019).
- Titans outside linebacker Derick Roberson is a native of San Antonio, Texas, and attended Brennan High School where he was named 4A Defensive Player of the Year and First-Team All-State by the Associated Press as a senior (2013). Roberson went onto Sam Houston State in Huntsville, Texas, where he recorded 15 sacks as a senior (2018).
- Titans tight end Geoff Swaim attended University of Texas from 2013-14, appearing in 26 games with 22 starts and totaling 13 catches for 84 yards and one touchdown.

TEXANS WITH TENNESSEE AREA CONNECTIONS

- Texans center/guard Zach Fulton attended the University of Tennessee, where he started 40 of his 43 games played from 2010-13.
- Texans inside linebacker Zach Cunningham played collegiately at Vanderbilt, where he played three seasons (2014-16) and finished his career ranked third in program history with 39.5 tackles for loss.
- Texans assistant strength and conditioning coach Joe Distor served in the same role at the University of Memphis in 2016.
- Texans outside linebackers coach Chris Rumph served as the co-defensive coordinator and outside linebackers coach at University of Tennessee (2018-10)
- Texans assistant director of pro personnel C.J. Leak transferred to University of Tennessee to finish out his playing career. Leak graduated from Tennessee in 2004 with a bachelor's degree in sociology.
- Texans assistant director of football information systems for analytics Weller Ross graduated magna cum laude from the University of Tennessee with a degree in sport management in 2014.
- Texans director of athletic training and physical therapy/head athletic trainer Roland Ramirez worked as an assistant athletic trainer for the Nashville Kats Arena Football team (AFL) during the 2006 season.
- Texans assistant director of football operations and team logistics Tom Adden attended the University of Tennessee where he graduated with a degree in sport management and a minor in business. Adden also spent time in the communications and community relations departments with the Tennessee Titans.

COACHING CONNECTIONS

- Titans head coach Mike Vrabel played linebacker for the Patriots while Texans interim head coach Romeo Crennel served in a similar role with the Patriots from 2001-04. Vrabel later played for the Kansas City Chiefs while Crennel served as the defensive coordinator for the team in 2010.
- Titans defensive line coach Terrell Williams served in his same position for the Miami Dolphins while Texans running backs coach Danny Barrett also served in his same position from 2016-17.
- Titans special teams coordinator Craig Aukerman was the assistant special teams coach for the San Diego Chargers while Texans inside linebackers coach Bobby King served as the assistant linebackers coach from 2014-16.
- Titans strength and conditioning assistant Mondray Gee served in a similar role for the Seattle Seahawks while Texans offensive consultant Carl Smith and special teams coordinator Tracy Smith also served in similar roles for the club in 2011-12.
- Titans assistant offensive line coach Mike Sullivan coached with Texans offensive consultant Carl Smith at the Browns from 2001-03.
- Titans offensive assistant Luke Steckel was on the coaching staff with Texans special teams coach Tracy Smith at the Browns from 2009-2010.

FAMILY CONNECTIONS

Titans tackle Dennis Kelly is the brother of Texans offensive coordinator Tim Kelly. The two were raised in Chicago Heights, III.

COACH-PLAYER CONNECTIONS

➢ Titans defensive lineman DaQuan Jones and secondary coach Anthony Midget with Texans tight ends coach Will Lawing at Penn State ... Titans defensive lineman DaQuan Jones with Texans offensive coordinator/quarterbacks coach Tim Kelly at Penn State ... Titans punter Brett Kern with Texans offensive line coach Mike Devlin at Toledo ... Titans safeties coach Scott Booker with Texans wide receiver Will Fuller V and center Nick Martin at Notre Dame ... Titans head coach Mike Vrabel with Texans cornerback Bradley Roby at Ohio State ... Titans linebacker Jayon Brown and defensive end Matt Dickerson with Texans assistant strength and conditioning coach Joe Distor at UCLA.

NOTABLE PRO TEAMMATES

Titans wide receiver Adam Humphries with Texans punter Bryan Anger and cornerback Vernon Hargreaves III at Tampa Bay ... Titans wide receiver Kalif Raymond with Texans cornerback Bradley Roby at Denver ... Titans quarterback Ryan Tannehill with Texans cornerback Cornell Armstrong, wide receiver Kenny Stills and tackle Laremy Tunsil at Miami ... Titans safety Kenny Vaccaro with Texans wide receiver Kenny Stills at New Orleans.

NOTABLE COLLEGE TEAMMATES

Titans linebacker Jayon Brown and defensive end Matt Dickerson with Texans kicker Ka'imi Fairbairn and nose tackle Eddie Vanderdoes (reserve/opt out) at UCLA ... Titans running back Derrick Henry with Texans quarterback A.J. McCarron at Alabama ... Titans wide receiver Adam Humphries (reserve/COVID-19) with Texans quarterback Deshaun Watson and defensive end Carlos Watkins at Clemson ... Titans wide receiver A.J. Brown with Texans safety A.J. Moore Jr. (reserve/injured) at Ole Miss ... Titans cornerback Adoree' Jackson (reserve/injured) with Texans wide receiver Steven Mitchell at Southern California.

CAREER GAME-BY-GAME STATS VS. THE TEXANS: TITANS OFFENSE

Week 6: Titans vs. Texans

QUARTERBACKS

_		
Rvan	Tannehill	(Passing)

Date	Орр	W-L	G/S	Att	Cmp	Pct	Yds	Yd/A	TD	TD%	Int	Int%	Lg	Sk	Lst	Rate
9/9/12	@ Hou	L	QB	36	20	55.6	219	6.1	0	0.0	3	8.3	34	2	20	39.0
10/25/15	Hou	W	QB	19	18	94.7	282	14.8	4	21.1	0	0.0	54	4	41	158.3
12/15/19	Hou	L	QB	36	22	61.1	279	7.8	2	5.6	1	2.8	60	2	10	92.2
12/29/19	@ Hou	W	QB	20	13	65.0	198	9.9	2	10.0	0	0.0	51	0	0	130.8
Totals		2-2	4/4	111	73	65.8	978	8.8	8	7.2	4	3.6	60	8	71	102.6

Ryan Tannehill (Rushing)

Date	Opp	W-L	G/S	Att	Yds	Avg	Lg	TD
9/9/12	@ Hou	L	QB	3	-4	-1.3	0	0
10/25/15	Hou	W	QB	1	3	3.0	3	0
12/15/19	Hou	L	QB	3	10	3.3	10	1
12/29/19	@ Hou	W	QB	5	20	4.0	19	0
Totals		2-2	4/4	12	29	2.4	19	1

Logan Woodside

Totals

Date	Орр	W-L	G/S	Att	Cmp	Pct	Yds	Yd/A	TD	TD%	Int	Int%	Lg	Sk	Lst	Rate
None																
Totals		0-0	0/0	0	0	-	0	-	0	-	0	-	-	0	0	-

RUNNING BACKS

Khari Blasingame (FB)					R	ushing		Receiving					
Date	Орр	W-L	G/S	Att	Yds	Avg	Lg	TD	Rec	Yds	Avg	Lg	TD
12/15/19	Hou	L		0	0	-	-	0	1	0	0.0	0	0
12/29/19	@ Hou	W	FB	0	0	-	-	0	1	7	7.0	7	0
Totals		1-1	2/1	0	0	-	-	0	2	7	3.5	0	0

Darrynton Evans				Rushing						Receiving				
Date	Орр	W-L	G/S	Att	Yds	Avg	Lg	TD	Rec	Yds	Avg	Lg	TD	
None														
Totals		0-0	0/0	0	0	-	-	0	0	0	-	-	0	

Derrick Hen	ry					Rι	shing				Re	ceiving	
Date	Орр	W-L	G/S	Att	Yds	Avg	Lg	TD	Rec	Yds	Avg	Lg	TD
10/2/16	@ Hou	L		3	9	3.0	6	0	0	0	-	-	0
1/1/17	Hou	W		15	65	4.3	14	1	1	3	3.0	3	0
10/1/17	@ Hou	L		6	7	1.2	3	0	0	0	-	-	0
12/3/17	Hou	W		11	109	9.9	75	1	0	0	-	-	0
9/16/18	Hou	W	RB	18	56	3.1	9	0	0	0	-	-	0
11/26/18	@ Hou	L		8	30	3.8	8	0	2	19	9.5	11	0
12/15/19	Hou	L	RB	21	86	4.1	23	0	0	0	-	-	0
12/29/19	@ Hou	W	RB	32	211	6.6	53	3	0	0	-	0	0
Totals		4-4	8/3	114	573	5.0	75	5	3	22	7.3	11	0

Jeremy M	cNichols				R	ushing				Re	eceiving		
Date	Орр	W-L	G/S	Att	Yds	Avg	Lg	TD	Rec	Yds	Avg	Lg	TD
9/30/18	Hou	L		2	4	2.0	7	0	0	0	-	-	0
Totals		0-1	1/0	2	4	2.0	7	0	0	0	-	-	0

WIDE RECEIVERS

Adam Humphries

A.J. Brown								
Date	Орр	W-L	G/S	Rec	Yds	Avg	Lg	TD
12/15/19	Hou	L	WR	8	114	14.3	60	1
12/29/19	@ Hou	W	WR	4	124	31.0	51t	1
Totals		1-1	2/2	12	238	19.8	60	2
Cores Devi	_							
Corey Davi	S							
Date	s Opp	W-L	G/S	Rec	Yds	Avg	Lg	TD
-		W-L W	G/S WR	Rec 2	Yds 12	Avg 6.0	Lg 13	TD 0
Date	Орр							
Date 12/3/17	Opp Hou	W	WR	2	12	6.0	13	0
Date 12/3/17 9/16/18	Opp Hou Hou	W	WR WR	2 5	12 55	6.0 11.0	13 18	0

5/4

18

264

14.7

48

3-2

Date	Opp	W-L	G/S	Rec	Yds	Avg	Lg	<u>TD</u>
None								
Totals		0-0	0/0	0	0	-	-	0
Kalif Raym	ond							
Date	Opp	W-L	G/S	Rec	Yds	Avg	Lg	TD
Date 12/15/19	Opp Hou	W-L L	G/S	Rec 1	Yds 2	Avg 2.0	Lg 2	TD 0
		W-L L 0-1	G/S 1/0					

Nick Wes	tbrook-Ikhiı	ne						
Date	Орр	W-L	G/S	Rec	Yds	Avg	Lg	TD
None								
Totals		0-0	0/0	0	0	-	-	0

CAREER GAME-BY-GAME STATS VS. THE TEXANS: TITANS OFFENSE

TIGHT ENDS

Anthony F	irkser							
Date	Орр	W-L	G/S	Rec	Yds	Avg	Lg	TD
9/16/18	Hou	W		0	0	-	-	0
11/26/18	@ Hou	L		4	52	13.0	20	0
12/15/19	Hou	L	TE	1	7	7.0	7	0
12/29/19	@ Hou	W		1	5	5.0	5	0
Totals		2-2	4/1	6	64	10.7	20	0
MyCole Pr	uitt							
Date	Орр	W-L	G/S	Rec	Yds	Avg	Lg	TD
10/9/16	Hou	W		0	0	-	-	0
9/16/18	Hou	W		0	0	-	-	0
11/26/18	@ Hou	L		1	13	13.0	13	0
12/15/19	Hou	L	TE	0	0	-	-	0
12/29/19	@ Hou	W		2	13	6.5	12	1
Totals	_	3-2	5/1	3	26	8.7	13	1

Jonnu Smi	th							
Date	Орр	W-L	G/S	Rec	Yds	Avg	Lg	TD
10/1/17	@ Hou	L	TE	0	0	-	-	0
12/3/17	Hou	W	TE	0	0	-	-	0
9/16/18	Hou	W	TE	0	0	-	-	0
11/26/18	@ Hou	L	TE	2	63	31.5	61	1
12/15/19	Hou	L	TE	5	60	12.0	23	0
12/29/19	@ Hou	W	TE	0	0	-	-	0
Totals		3-3	6/6	7	123	17.6	61	1
Geoff Swai	m							
Date	Орр	W-L	G/S	Rec	Yds	Avg	Lg	TD
10/7/18	@ Hou	L	TE	3	55	18.3	43	0
9/15/19	@ Hou	L		3	14	4.7	9	0
Totals		0-2	2/1	6	69	11.5	43	0

CAREER GAME-BY-GAME STATS VS. THE TEXANS: TITANS SPECIALISTS

KICKERS

Stephen Go	stkowski														
Date	Орр	W-L	FGM	FGA	Pct	XPM	XPA	1-19	20-29	30-39	40-49	50+	Lg	KO	TB
12/17/06	Hou	W	4	4	100.0	4	4	0-0	1-1	3-3	0-0	0-0	36	9	1
1/3/10	@ Hou	L	2	2	100.0	3	3	0-0	0-0	0-0	1-1	1-1	51	6	1
12/10/12	Hou	W	0	0	0.0	6	6	0-0	0-0	0-0	0-0	0-0	0	7	5
12/1/13	@ Hou	W	2	3	66.7	4	4	0-0	0-0	0-0	0-0	2-3	53	7	5
12/13/15	@ Hou	W	2	2	100.0	3	3	0-0	0-0	0-0	2-2	0-0	49	6	5
9/22/16	Hou	W	2	2	100.0	3	3	0-0	2-2	0-0	0-0	0-0	25	6	3
9/24/17	Hou	W	0	0	0.0	4	4	0-0	0-0	0-0	0-0	0-0	0	6	2
9/9/18	Hou	W	2	2	100.0	3	3	0-0	0-0	2-2	0-0	0-0	39	6	1
Totals		7-1	14	15	93.3	30	30	0-0	3-3	5-5	3-3	3-4	53	53	23
Playoffs															
1/13/13	Hou	W	2	2	100.0	5	5	0-0	0-0	2-2	0-0	0-0	38	8	3
1/14/17	Hou	W	2	2	100.0	4	4	1-1	0-0	0-0	1-1	0-0	43	7	4
Playoff Tota	als	2-0	4	4	100	9	9	1-1	0-0	2-2	1-1	0-0	43	15	7

PUNTERS

Brett Kern										
Date	Opp	W-L	Num	Blk	Yds	Avg	Lg	TB	In20	NetAvg
11/23/09	@ Hou	W	4	0	176	44.0	51	0	2	41.5
11/28/10	@ Hou	L	7	0	328	46.9	56	0	2	43.6
12/19/10	Hou	W	4	0	150	37.5	46	0	2	34.5
10/23/11	Hou	L	7	0	319	45.6	54	1	2	42.7
1/1/12	@ Hou	W	6	0	286	47.7	58	0	4	45.8
9/30/12	@ Hou	L	7	0	326	46.6	60	0	2	41.7
12/2/12	Hou	L	6	0	303	50.5	70	0	2	39.3
9/15/13	@ Hou	L	8	0	382	47.8	54	0	1	46.6
12/29/13	Hou	W	6	0	253	42.2	56	0	6	42.2
10/26/14	Hou	L	6	0	310	51.7	62	0	2	48.7
11/30/14	@ Hou	L	5	0	226	45.2	58	0	2	41.2
11/1/15	@ Hou	L	7	0	349	49.9	60	0	3	45.9
12/27/15	Hou	L	9	0	427	47.4	60	0	7	43.3
10/2/16	@ Hou	L	5	0	257	51.4	71	1	1	30.6
1/1/17	Hou	W	5	0	211	42.2	48	0	5	41.0
10/1/17	@ Hou	L	5	0	246	49.2	54	0	1	48.4
12/3/17	Hou	W	4	0	199	49.8	59	0	2	42.5
9/16/18	Hou	W	5	0	261	52.2	62	0	1	47.2
11/26/18	@ Hou	L	6	0	298	49.7	59	0	2	43.5
12/15/19	Hou	L	3	0	145	48.3	52	0	1	48.3
12/29/19	@ Hou	W	4	0	189	47.3	58	0	2	41.0
Totals		8-13	119	0	5641	47.4	71	2	52	43.0

CAREER GAME-BY-GAME STATS VS. THE TEXANS: TITANS SPECIALISTS

Week 6: Titans vs. Texans

RETURNERS

Darrynton	Evans												
Date	Орр	W-L	PR	FC	Yds	Avg	Lg	TD	KR	Yds	Avg	Lg	TD
None													
Totals		0-0	0	0	0	-	-	0	0	0	-	-	0
Adam Hun	phries												
Date	Орр	W-L	PR	FC	Yds	Avg	Lg	TD	KR	Yds	Avg	Lg	TD
None													
Totals		0-0	0	0	0	-	-	0	0	0	-	-	0
Kalif Raym	ond												
Date	Орр	W-L	PR	FC	Yds	Avg	Lg	TD	KR	Yds	Avg	Lg	TD
12/15/19	Hou	L	1	1	8	8.0	8	0	3	55	18.3	24	0
Totals		0-1	1	1	8	8.0	8	0	3	55	18.3	24	0

CAREER GAME-BY-GAME STATS VS. THE TEXANS: TITANS **DEFENSE**

Date

Will Compton (LB)

Opp

W-L

G/S

Tackle

Sack

Int

FF

FR

Vic Beasley	Jr. (OLB)							
Date	Орр	W-L	G/S	Tackle	Sack	Int	FF	FR
10/4/15	Hou	W	OLB	1	0.0	0	0	0
10/6/19	@ Hou	L	OLB	0	0.0	0	0	0
Totals		1-1	2/2	1	0.0	0	0	0
Jayon Brow	n (LB)							
Date	Орр	W-L	G/S	Tackle	Sack	Int	FF	FR
10/1/17	@ Hou	L		5	0.0	0	0	0
12/3/17	Hou	W		1	0.0	0	0	0
9/16/18	Hou	W		4	0.0	0	0	0
11/26/18	@ Hou	L		6	0.5	0	0	0
12/15/19	Hou	L	LB	11	0.0	1	0	0
12/29/19	@ Hou	W	LB	4	0.0	0	0	0
Totals		3-3	6/2	31	0.5	1	0	0
Malcolm Bu	, ,							
Date	Орр	W-L	G/S	Tackle	Sack	Int	FF	FR
12/13/15	@ Hou	W	CS	1	0.0	0	0	0
9/22/16	Hou	W	CB	4	0.0	0	0	0
9/24/17	Hou	W	CB	3	0.0	0	0	0
9/16/18	Hou	W	CB	6	0.0	0	0	0
11/26/18	@ Hou	L		2	0.0	0	0	0
Totals		4-1	5/4	16	0.0	0	0	0
Playoffs								
1/14/17	Hou	W	CB	5	0.0	0	0	0
Playoff Tota	ıls	1-0	1/1	5	0.0	0	0	0
Kevin Byard	d (S)							
Date	Орр	W-L	G/S	Tackle	Sack	Int	FF	FR
10/2/16	@ Hou	L		1	0.0	0	0	0
1/1/17	Hou	W	FS	5	0.0	0	0	0
10/1/17	@ Hou	L	FS	10	0.0	1	0	0
12/3/17	Hou	W	FS	8	0.0	0	0	0
9/16/18	Hou	W	FS	4	0.0	0	0	0
11/26/18	@ Hou	L	FS	4	0.0	0	0	0
12/15/19	Hou	L	FS	2	0.0	0	0	0
12/29/19	@ Hou	W	FS	6	0.0	1	0	0
Totals		4-4	8/7	40	0.0	2	0	0
Jadeveon C	lowney (O	I B)						
Date	Opp	W-L	G/S	Tackle	Sack	Int	FF	FR
None	- Ohh	** -	0,0	ruonic	Juon			
Totals		0-0	0/0	0	0.0	0	0	0
		- •	-, •	-	3.0	•	•	•

Date	Орр	44-L	<u>U/3</u>	Iackie	Sack	IIIL	ГГ	<u> </u>
9/7/14	@ Hou	L		0	0.0	0	0	0
9/16/18	Hou	W	LB	2	0.0	0	0	0
11/26/18	@ Hou	L		0	0.0	0	0	0
Totals		1-2	3/1	2	0.0	0	0	0
Jack Craw	ford (DL)							
Date	Орр	W-L	G/S	Tackle	Sack	Int	FF	FR
11/17/13	@ Hou	W		1	0.0	0	0	0
10/5/14	Hou	W		0	0.0	0	0	0
10/6/19	@ Hou	L	DT	1	0.0	0	0	0
Totals		2-1	3/1	2	0.0	0	0	0
Matt Dicke	rson (DF)							
Date	Opp	W-L	G/S	Tackle	Sack	Int	FF	FR
None								
Totals		0-0	0/0	0	0.0	0	0	0
Nick Dzubi	, ,		- 10					
Date	Орр	W-L	G/S	<u>Tackle</u>	Sack	Int	FF	<u>FR</u>
9/22/19	Hou	L		0	0.0	0	0	0
Totals		0-1	1/0	0	0.0	0	0	0
Rashaan E	vans (LB)							
Date	Opp	W-L	G/S	Tackle	Sack	Int	FF	FR
9/16/18	Hou	W		0	0.0	0	0	0
11/26/18	@ Hou	L	LB	7	0.0	0	0	0
12/15/19	Hou	L	LB	12	0.0	0	0	0
12/29/19	@ Hou	W	LB	7	0.0	0	0	0
Totals	O	2-2	4/3	26	0.0	0	0	0
Kaladan Fr	-U (OD)							
Kristian Fu Date	, ,	W-L	G/S	Tackle	Sack	Int	FF	FR
None	Орр	VV-L	G/3	Tackie	Sack	IIIC	FF	FK
Totals		0-0	0/0	0	0.0	0	0	0
Totals		00	0/0	Ū	0.0	·	·	Ū
Amani Hoo	ker (DB)							
Amam moc								
Date	Орр	W-L	G/S	Tackle	Sack	Int	FF	<u>FR</u>
	, ,	W-L L	G/S	Tackle 0	Sack 0.0	<u>Int</u> 0	FF 0	
Date	Орр		G/S					0
Date 12/15/19	Opp Hou	L	G/S 2/0	0	0.0	0	0	FR 0 0 0
Date 12/15/19 12/29/19 Totals	Opp Hou @ Hou	L W		0 0	0.0 0.0	0 0	0	0
Date 12/15/19 12/29/19 Totals Chris Jack	Opp Hou @ Hou	L W 1-1	2/0	0 0 0	0.0 0.0 0.0	0 0 0	0 0 0	0 0 0
<u>Date</u> 12/15/19 12/29/19 Totals	Opp Hou @ Hou	L W		0 0	0.0 0.0 0.0	0 0	0	0

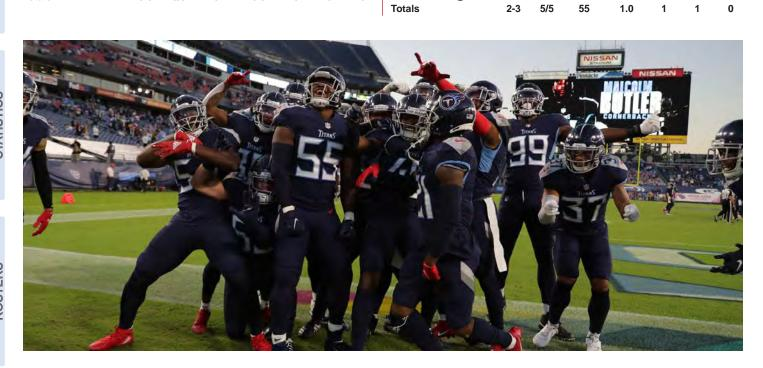
TennesseeTitans.com/Media

CAREER GAME-BY-GAME STATS VS. THE TEXANS: TITANS DEFENSE

DaQuan Jo	nes (DL)							
Date	Opp	W-L	G/S	Tackle	Sack	Int	FF	FR
11/1/15	@ Hou	L	DE	6	0.0	0	0	0
12/27/15	Hou	L	DE	5	0.0	0	0	0
10/2/16	@ Hou	L	DE	3	0.0	0	0	0
1/1/17	Hou	W	DE	1	0.0	0	0	1
10/1/17	@ Hou	L	DE	2	0.0	0	0	0
12/3/17	Hou	W	DE	3	1.5	0	0	0
9/16/18	Hou	W	DE	2	0.0	0	0	0
11/26/18	@ Hou	L	DE	3	0.0	0	0	0
12/15/19	Hou	L	NT	5	0.0	0	0	0
12/29/19	@ Hou	W	NT	2	0.0	0	0	0
Totals		4-6	10/10	32	1.5	0	0	1
Johnathan	Joseph (Cl	B)						
Date	Орр	W-L	G/S	Tackle	Sack	Int	FF	FR
10/26/08	@ Hou	L	CB	4	0.0	0	0	0
10/18/09	Hou	Ĺ	CB	4	0.0	0	0	0
Totals	1100	0-2	2/2	8	0.0	Ö	0	0
Totals		02	-/-	Ū	0.0	·	·	·
Joshua Ka	lu (DB)							
Date	Орр	W-L	G/S	Tackle	Sack	Int	FF	FR
12/15/19	Hou	L		0	0.0	0	0	0
12/29/19	@ Hou	W		0	0.0	0	0	0
Totals		1-1	2/0	0	0.0	0	0	0
Harold Lan	dry III (OLE	3)						
Date	Opp	W-L	G/S	Tackle	Sack	Int	FF	FR
9/16/18	Hou	W		1	0.0	0	0	0
11/26/18	@ Hou	L		6	0.5	0	0	0
12/15/19	Hou	L	OLB	4	0.0	0	0	0
12/29/19	@ Hou	W	OLB	3	0.0	0	0	0
Totals	Ü	2-2	4/2	14	0.5	0	0	0
David Lane	. l. /I D\							
David Long		W-L	G/S	Tackle	Sack	Int	FF	FR
Date 12/15/19	Opp Hou	VV-L_	6/3	0	0.0	0	<u></u>	
		W		1				0
12/29/19	@ Hou		2/0	1	0.0	0	0	0
Totals		1-1	2/0	1	0.0	0	0	0
Isaiah Mac	k (DT)							
Date	Орр	W-L	G/S	Tackle	Sack	Int	FF	FR
None								
Totals		0-0	0/0	0	0.0	0	0	0

Chris Milto	n (CB)							
Date	Орр	W-L	G/S	Tackle	Sack	Int	FF	FR
12/11/16	Hou	L		0	0.0	0	0	0
11/5/17	@ Hou	W		0	0.0	0	0	0
12/31/17	Hou	W		2	0.0	0	0	0
9/30/18	Hou	L		1	0.0	0	0	0
12/9/18	@ Hou	W		0	0.0	0	0	0
Totals		3-2	5/0	3	0.0	0	0	0
Playoffs								
1/5/19	@ Hou	W		0	0.0	0	0	0
Playoff Tot	als	1-0	1/0	0	0.0	0	0	0
Larrell Mur	rchison (DL	.)						
Date	Орр	W-L	G/S	Tackle	Sack	Int	FF	FR
None								
Totals		0-0	0/0	0	0.0	0	0	0
Derick Rob	person (OLI	В)						
Date	Орр	W-L	G/S	Tackle	Sack	Int	FF	FR
12/15/19	Hou	L		0	0.0	0	0	0
12/29/19	@ Hou	W		2	1.0	0	0	0
Totals		1-1	2/0	2	1.0	0	0	0
Jeffery Sin	nmons (DT)							
Date	Opp	W-L	G/S	Tackle	Sack	Int	FF	FR
12/15/19	Hou	L	DE	4	0.0	0	0	0
12/29/19	@ Hou	W		3	0.0	0	0	0
Totals		1-1	2/1	7	0.0	0	0	0
Tye Smith	(CB)							
Date	Орр	W-L	G/S	Tackle	Sack	Int	FF	FR
10/1/17	@ Hou	L		0	0.0	0	0	0
12/3/17	Hou	W		0	0.0	0	0	0
12/15/19	Hou	L	CB	4	0.0	0	0	0
12/29/19	@ Hou	W	CB	4	0.0	0	0	0
Totals		2-2	4/2	8	0.0	0	0	0
Kenny Vac	caro (S)							
Date	Opp	W-L	G/S	Tackle	Sack	Int	FF	FR
11/29/15	@ Hou	L	S	16	0.0	0	1	0
9/16/18	Hou	W	SS	9	0.0	0	0	0
11/26/18	@ Hou	L	SS	8	1.0	0	0	0
12/15/19	Hou	L	SS	13	0.0	1	0	0
12/29/19	@ Hou	W	SS	9	0.0	0	0	0
	-							_

Page 12 of 111



REGULAR TITANS LINEUP



OFFENSIVE STARTERS

WR 84-<u>Corey Davis</u> (6-3, 209, 4th Year, Western Michigan) - The fifth-overall draft pick in 2017 led the Titans in receptions (142) and receiving yards (1,867) over his first three seasons. He had 43 catches for 601 yards and two touchdowns in 2019.

	G	GS	Rec	Yds	Avg	Lg	TD
2020	3	3	15	206	13.7	38	1
Career	45	39	157	2,073	13.2	51	7

TE 81-Jonnu Smith (6-3, 248, 4th Year, Florida International) - The 2017 third-round draft pick was the team's leading receiver among tight ends from 2018 through 2019 with 55 receptions, 697 yards and six touchdowns.

	G	GS	Rec	Yds	Avg	Lg	TD
2020	4	4	18	221	12.3	63	5
Career	49	43	91	1,075	11.8	63	13

LT 77-<u>Taylor Lewan</u> (6-7, 309, 7th Year, Michigan) - The team's first-round pick in 2014 (11th overall) started 80 total games at left tackle in his first six seasons. From 2016-18, he started all but one game and was voted to the Pro Bowl in all three seasons.

2020 G/GS: 4/4, Career G/GS: 89/84

LG 76-Rodger Saffold (6-5, 325, 11th Year, Indiana) - The former second-round pick was signed in 2019 as an unrestricted free agent from the Rams. He started every game at left guard in 2019, his second consecutive season to do so.

2020 G/GS: 4/4, Career G/GS: 134/131

C 60-Ben Jones (6-3, 308, 9th Year, Georgia) - Added as an unrestricted free agent in 2016, the former fourth-round pick played in 64 games in four previous seasons with the Houston Texans. He started 63 of 64 possible games during his first four seasons in Tennessee.

2020 G/GS: 4/4, Career G/GS: 131/110

RG 64-Nate Davis (6-3, 316, 2nd Year, Charlotte) - The 2019 third-round pick appeared in 41 games with 37 starts at Charlotte. As a rookie, he started 12 contests at right guard.

2020 G/GS: 4/4, Career G/GS: 17/16

RT 71-Dennis Kelly (6-8, 321, 9th Year, Purdue) - The former fifth-round pick was acquired in a 2016 trade with the Eagles. In his first four seasons in Tennessee, he played in 58 games, with five starts at right tackle in 2018 and four starts at left tackle in 2019.

2020 G/GS: 4/4, Career G/GS: 92/35

WR 10-Adam Humphries (5-11, 195, 6th Year, Clemson) - After entering the NFL as a rookie free agent, Humphries played four seasons in Tampa Bay before signing with the Titans in 2019. He appeared in 12 games in his first season in Tennessee, totaling 37 receptions for 374 yards and two scores.

Receivin	<u> </u>	G	GS	Rec	rus	<u> </u>	vg	Lg	עו		
2020		3	1	15	136	(9.1	23	1		
Career		75	21	271	2,839	10	0.5	51	12		
Returns	PR	FC	Yds	Avg	Lg	TD	KR	Yds	Avg	Lg	TD
Returns 2020	PR 0	FC 0	Yds 0	Avg -	Lg -	TD 0	KR 0	Yds 0	Avg -	Lg -	TD 0

WR 11-A.J. Brown (6-1, 226, 2nd Year, Mississippi) - The second-round pick led all rookie receivers in 2019 with 1,051 receiving yards and ranked second in the NFL in receiving average (20.2). No NFL player had more receiving yards than him (605) over the final six games of 2019.

	G	GS	Rec	Yds	Avg	Lg	IL
2020	2	1	12	121	10.1	16	1
Career	18	12	64	1,172	18.3	91	ç

QB 17-Ryan Tannehill (6-4, 217, 9th Year, Texas A&M) - Acquired via trade from Miami in 2019, Tannehill took over the starting role for the Titans in Week 7. He was named to his first Pro Bowl after leading the NFL in passer rating (117.5) and passing average (9.6).

	G	GS	Att	Cmp	Pct	Yds	TD	Int	Lg	Sk	Rate
2020	4	4	132	91	68.9	1,004	9	1	63	3	110.8
Career	104	102	3,329	2,121	63.7	24,180	154	82	91	282	90.6

RB 22-<u>Derrick Henry</u> (6-3, 247, 5th Year, Alabama) - The 2016 second-round pick and former Heisman winner led the Titans in rushing in 2017 (744 yards) and 2018 (1,059). In 2019, he earned Pro Bowl honors and won the NFL rushing title (1,540), followed by 446 playoff rushing yards.

	G	GS	Att	Yds	Avg	Lg	TD	Rec	Yds	Avg	Lg	TD
2020	4	4	101	376	3.7	16	4	6	32	5.3	6	0
Career	66	35	905	4,209	4.7	99	42	63	610	9.7	75	3

OFFENSIVE RESERVES

FB 31-Khari Blasingame (6-0, 233, 2nd Year, Vanderbilt) - Originally an undrafted free agent with the Vikings, he was signed by the Titans off Minnesota's practice squad during the 2019 campaign.

	G	GS	Att	Yds	Avg	Lg	טו	Rec	Yds	Avg	Lg	ID
2020	3	1	0	0	-	0	0	1	5	5.0	5	0
Career	9	4	0	0	-	0	0	5	59	11.8	24	0

G/C 75-Jamil Douglas (6-4, 309, 3rd Year, Arizona State) - Douglas arrived on the Titans practice squad in 2018 after previous experience with the Dolphins, Patriots, Falcons and Colts. He was a fourth-round pick with Miami in 2015.

2020 G/GS: 2/0, Career G/GS: 34/11

RB 32-<u>Darrynton Evans</u> (5-10, 203, Rookie, Appalachian State) - The third-round pick was a two-time All-Sun Belt first-team selection and was the conference's Offensive Player of the Year in 2019. He finished his collegiate career with 2,884 rushing yards, 4,642 all-purpose yards and 34 total touchdowns in three total seasons (2016, 2018-19).

	G	GS	Att	Yds	Avg	Lg	TD	Rec	Yds	Avg	Lg	TD
'20/C	areer 2	0	5	21	4.2	9	0	0	0	-	-	0

TE 86-Anthony Firkser (6-2, 246, 3rd year, Harvard) - The former undrafted free agent appeared in a career-high 15 games in 2019.

	G	GS	Rec	Yds	Avg	Lg	TD
2020	4	1	9	69	7.7	16	0
Career	31	2	42	498	11.9	39	2

TE 85-MyCole Pruitt (6-2, 245, 5th year, Southern Illinois) - Pruitt was signed off Houston's practice squad in September 2018 after previous stints with the Vikings and Bears. He played in 31 games in his first two seasons in Tennessee, totaling 15 catches for 192 yards and two scores.

	G	GS	Rec	Yds	Avg	Lg	<u> 10</u>
2020	3	1	3	17	5.7	10	1
Career	55	15	30	311	10.4	42	3

NR 14-<u>Kalif Raymond</u> (5-8, 182, 3rd Year, Holy Cross) - After joining the Titans practice squad in 2018, he posted career highs with nine catches, 170 receiving yards and a touchdown in 2019.

Receivin	y	G	GS	Rec	1 08	<u> </u>	vg	Lg	שו		
2020		4	2	5	144	28	3.8	61	0		
Career		24	3	15	326	2	1.7	61	1		
Returns	PR	FC	Yds	Avg	Lg	TD	KR	Yds	Avg	Lg	TD
Returns 2020	PR 8	FC 2	Yds 64	Avg 8.0	Lg 40	TD 0	KR 7	<u>Yds</u> 136	Avg 19.4	Lg 30	TD 0

T 70-Ty Sambrailo (6-5, 311, 6th Year, Colorado State) - The former second-round pick spent his first five NFL seasons with the Broncos (2015-16) and Falcons (2017-19), appearing in 57 games with 13 starts in that time. He was added by the Titans as a free agent in 2020. 2020 G/GS: 4/0, Career G/GS: 61/13

QB 5-Logan Woodside (6-1, 213, 1st Year, Toledo) - Originally a seventhround draft pick with Cincinnati in 2018, he spent time on the practice squad as a rookie with the Titans in 2018 and re-signed in 2019. He spent the entire 2019 campaign on practice squad/injured list.

	G	GS	Att	Cmp	Pct	Yds	TD	Int	Lg	Sk	Rate
2020	0	0	0	0	-	0	0	0	-	0	-
Career	0	0	0	0	-	0	0	0	-	0	_

SPECIALISTS

P 6-Brett Kern (6-2, 214, 13th Year, Toledo) - Claimed off waivers from the Broncos during the 2009 season, he was named to the Pro Bowl in 2017, 2018 and 2019. He is the franchise's career and single-season leader (2017) in both gross and net punting average.

	G	Punt	Blk	Yds	Avg	Lg	TB	120	NetAvg
2020	4	13	0	597	45.9	66	1	9	43.2
Career	196	925	5	42,525	46.0	79	55	364	40.5

K 3-Stephen Gostkowski (6-1, 215, 15th Year, Memphis) - Signed by the Titans on Sept. 3, the four-time Pro Bowler and three-time Super Bowl champion played 14 seasons in New England, where he became the team's all-time leading scorer (1,775 points). Through 2019, his 87.4 field goal percentage (374 of 428) ranked fifth in NFL history.

	G	FGM	FGA	Pct	Lg	XPM	XPA	Pts
2020	4	9	12	75.0	55	11	13	38
Career	208	383	440	87.0	62	664	677	1.813

REGULAR TITANS LINEUP

DEFENSIVE STARTERS

DE 94-Jack Crawford (6-5, 274, 9th Year, Penn State) - The London native was signed as an unrestricted free agent in 2020 after spending his first eight seasons with Oakland (2012-13), Dallas (2014-16) and Atlanta (2017-19). He did not miss a game (15 total starts) from 2018-19.

	GP	GS	Tackle	Sack	TFL	QBP	Int	PD	FF	FR	
2020	4	3	3	1.0	1	2	0	0	0	0	
Career	97	29	135	17.0	23	NA	1	4	2	0	

NT 90-<u>DaQuan Jones</u> (6-4, 322, 7th Year, Penn State) - The 2014 fourth-round pick started every contest from 2015-16 and 2018-19. He set career highs in 2019 with 21 quarterback pressures and three passes defensed.

	GP	GS	Tackle	Sack	TFL	QBP	Int	PD	FF	FR
2020	4	4	10	0.0	0	2	0	0	0	0
Career	87	81	242	7.0	11	72	0	4	1	2

DT 98-Jeffery Simmons (6-4, 305, 2nd Year, Mississippi State) - The two-time All-SEC selection and 2019 19th overall draft pick registered two sacks in nine regular season games as a rookie.

	GP	GS	Tackle	Sack	TFL	QBP	Int	PD	FF	FR
2020	3	3	12	1.0	1	5	0	1	0	1
Career	12	10	52	3.0	3	19	0	2	0	1

OLB 99-Jadeveon Clowney (6-5, 255, 7th Year, South Carolina) - The former first-overall draft pick (2014, Houston) joined the Titans a week prior to the start of the season. A three-time Pro Bowl selection, his career stats during his first six NFL seasons included 32 sacks, 71 tackles for loss and nine forced fumbles in 75 games.

	GP	GS	Tackle	Sack	TFL	QBP	Int	PD	FF	FR
2020	4	4	8	0.0	2	6	0	3	0	0
Career	79	70	180	32.0	73	86	1	17	9	7

ILB 54-Rashaan Evans (6-2, 232, 3rd Year, Alabama) - Drafted 22nd overall in 2018, he played in 15 games with seven starts as a rookie. In 2019, he led the team with 139 tackles and 11 tackles for loss.

	GP	GS	Tackle	Sack	TFL	QBP	Int	PD	FF	FR
2020	4	4	24	0.0	0	0	0	0	0	1
Career	35	27	226	2.5	13	17	0	4	0	2

ILB 55-Jayon Brown (6-0, 226, 4th Year, UCLA) - The 2017 fifth-round pick appeared in 46 games in his first three seasons. After posting six sacks in 2018, he set career highs in 2019 with 117 tackles (third on team) and nine passes defensed.

	GP	GS	Tackle	Sack	TFL	QBP	Int	PD	FF	FR
2020	4	4	25	0.0	2	3	0	2	1	0
Caroar	50	27	216	0.5	11	22	2	22	2	2

OLB 98-<u>Harold Landry III</u> (6-2, 252, 3rd Year, Boston College) - The 41st overall draft pick in 2018 started all 16 games in 2019 and led the team with nine sacks. His 28 quarterback pressures in 2019 ranked second.

	GP	GS	Tackle	Sack	TFL	QBP	Int	PD	FF	FR
2020	4	4	17	1.0	2	10	1	3	0	0
Career	35	23	144	14.5	8	56	2	6	2	2

CB 21-Malcolm Butler (5-11, 190, 7th Year, West Alabama) - Butler signed with the Titans in 2018 after spending his first four NFL seasons with New England, where he won two Super Bowls and earned two Pro Bowl bids. He was placed on injured reserve after nine games in 2019.

	GP	GS	Tackle	Sack	TFL	QBP	Int	PD	FF	FR
2020	4	4	25	0.0	1	0	2	6	0	0
Career	88	72	315	3.0	NA	NA	15	76	5	2

SS 24-Kenny Vaccaro (6-0, 214, 8th Year, Texas) - The Saints' former firstround pick was signed by the Titans as a free agent in August 2018. In his second season in Tennessee, his totals included 16 starts, 104 tackles and one interception.

	GP	GS	Tackle	Sack	TFL	QBP	Int	PD	FF	FR
2020	4	4	26	1.0	4	2	0	3	0	0
Career	101	100	682	11.5	NA	NA	10	42	5	3

FS 31-Kevin Byard (5-11, 212, 5th Year, Middle Tennessee State) - The 2016 third-round pick appeared in all 64 games with 55 starts during his first four seasons. He had five interceptions in 2019, and his 17 total interceptions from 2017-19 were the most in the NFL.

	GP	GS	Tackle	Sack	TFL	QBP	Int	PD	FF	FR
2020	4	4	18	0.0	0	0	0	3	1	0
Career	68	59	355	3.0	11	11	17	45	1	2

CB 33-Johnathan Joseph (5-11, 186, 15th Year, South Carolina) - The two-time Pro Bowl selection arrived in Tennessee with 31 career interceptions and 194 passes defensed in 14 seasons with the Cincinnati Bengals (2006-10) and Houston Texans (2011-19).

	GP	GS	Tackle	Sack	TFL	QBP	Int	PD	FF	FR
2020	4	4	15	0.0	1	0	1	3	1	0
Career	204	190	765	0.0	14	2	32	197	8	5

DEFENSIVE RESERVES

OLB 44-Vic Beasley Jr. (6-3, 246, 6th Year, Clemson) - After spending five seasons in Atlanta, the former first-round pick signed with the Titans as an unrestricted free agent in 2020. He totaled 37.5 sacks in 78 games with the Falcons, including eight sacks in 2019.

	GP	GS	таскіе	Sack	IFL	QBP	Int	טץ	FF	FR
2020	2	0	1	0.0	0	0	0	0	0	0
Career	80	60	157	37.5	36	NA	1	12	11	2

92-Matt Dickerson (6-5, 292, 3rd Year, UCLA) - Originally signed by the Titans as an undrafted free agent in 2018, Dickerson played in eight total games with five tackles during his first two seasons.

	GP	GS	Tackle	Sack	TFL	QBP	Int	PD	FF	<u>FR</u>
2020	3	0	2	0.0	0	0	0	0	0	0
Career	11	0	7	0.0	1	1	0	0	0	0

CB 26-Kristian Fulton (5-11, 197, Rookie, Louisiana State) - The second-round pick appeared in 28 games for the Tigers, totaling 65 tackles, 25 passes defensed and two interceptions. As a senior in 2019, he started all 15 games for the national champions and earned second-team All-SEC recognition by the Associated Press.

GP	GS	Tackle	Sack	TFL	QBP	Int	PD	FF	FR
'20/Career 3	0	9	1.0	1	1	1	1	0	0

DB 37-Amani Hooker (5-11, 210, 2nd Year, lowa) - The fourth-round pick in 2019 played in all 16 games as a rookie, appearing on special teams and on defense in sub packages.

	GP	GS	Tackle	Sack	TFL	QBP	Int	PD	FF	FR
2020	4	0	5	0.0	0	0	1	2	0	0
Career	20	0	18	0.0	0	0	1	2	0	Ω

DB 35-Chris Jackson (5-10, 193, Rookie, Marshall) - The seventh-round pick started 48 games during a four-year collegiate career. His 45 passes defensed rank first in Marshall history, and he added 189 tackles and seven interceptions.

GP	GS	Tackle	Sack	TFL	QBP	Int	PD	FF	FR
'20/Career 3	2	11	0.0	0	0	0	1	0	0

ILB 51-<u>David Long Jr.</u> (5-11, 227, 2nd Year, West Virginia) - As a rookie in 2019, the fifth-round pick appeared in 14 games during the regular season and all three playoff contests (one start).

	GP	GS	Tackle	Sack	TFL	QBP	Int	PD	FF	FR
2020	4	0	5	0.0	1	0	0	0	0	0
Career	18	0	20	0.0	3	0	0	1	1	0

DT 97-<u>Isaiah Mack</u> (6-1, 299, 2nd Year, Chattanooga) - As an undrafted rookie in 2019, Mack appeared in 13 games with one start.

	GP	GS	Tackle	Sack	TFL	QBP	Int	PD	FF	FR
2020	3	0	0	0.0	0	1	0	0	0	0
Carpor	16	1	11	15	Λ	a	Λ	Λ	Λ	1

OLB 50-<u>Derick Roberson</u> (6-3, 250, 2nd Year, Sam Houston State) - As an undrafted free agent in 2019, he spent most of his rookie year on the practice squad before finishing the season on the 53-man roster.

	GP	GS	Tackle	Sack	TFL	QBP	Int	PD	FF	FR
2020	0	0	0	0.0	0	0	0	0	0	0
Career	3	Ο	4	3.0	0	0	Ο	0	Ο	0



LAST WEEK VS. THE BILLS

Week 5: Titans 42, Bills 16 Tuesday, Oct. 13, 2020 • 6:05 p.m. CT • Nissan Stadium



In Week 5 of the 2020 season, the Titans hosted the Buffalo Bills for a Tuesday night matchup that was rescheduled due to Tennessee's COVID-19 outbreak. With just two days of practice before the game after Saint Thomas Sports Park was closed, and 16 days since their Week 3 contest, the Titans used three takeaways and six total touchdowns to beat the Bills by a score of 42-16.

Buffalo had possession of the ball to begin the game, but on the third play, Bills QB Josh Allen threw an interception to CB Malcolm Butler who returned the ball 29 yards to the Buffalo 16-yard line. Tennessee quickly took a 7-0 lead as QB Ryan Tannehill tossed a 16-yard touchdown strike to WR A.J. Brown. On their ensuing possession, Buffalo put together a 76-yard scoring drive that culminated in Allen throwing a three-yard touchdown to Bills WR Isaiah McKenzie to tie the game, 7-7. Later in the first quarter, WR Kalif Raymond recorded a 40-yard punt return to put the Titans in good field position at the Buffalo 30-yard line, and he also contributed a 20-yard catch on the drive. Ultimately, RB Derrick Henry ran in a one-yard score for a 14-7 lead.

In the second quarter, Buffalo added a 10-play scoring drive with Bills TE Dawson Knox, Bills WR Stefon Diggs and Bills WR Gabriel Davis contributing first down receptions. However, the Titans defense kept Buffalo at bay and forced them to settle for a 43-yard field goal to make it 14-10. Later in the second quarter, the Titans put together a 90-yard scoring drive to close out the first half of the game on top. Henry and Tannehill rushed for first downs and Brown added a 12-yard gain before Tannehill took the ball into the end zone himself for a 10-yard touchdown and a 21-10 halftime lead.

On Buffalo's opening drive of the second half, the Bills drove from their own three-yard line to the Tennessee 33-yard line. However, Allen threw his second pick of the day to Butler, who intercepted the ball at the Tennessee 20-yard line and returned it a career-long 68 yards. Tennessee took possession in the red zone and capitalized as Tannehill threw a four-yard touchdown to TE Jonnu Smith for a 28-10 advantage.

In the fourth quarter, Buffalo tacked on a 90-yard scoring drive with assistance by two first-down receptions by Bills WR Cole Beasley. Allen connected with Bills RB T.J. Yeldon for a 22-yard score, but Buffalo's two-point conversion attempt failed as Allen threw an incompletion. Buffalo cut Tennessee's lead to 28-16. However, Tennessee then constructed back-to-back scoring drives. First came an 11-play, 75-yard scoring drive that saw Tannehill

contribute a 23-yard rushing gain before Henry capped the drive with a nine-yard touchdown for a 35-16 lead. On the ensuing kickoff, LB David Long Jr. caused Bills WR Andre Roberts to fumble the return and it was recovered by CB Kareem Orr. Tennessee took possession at the Buffalo 18-yard line and capitalized on the third turnover of the night as Smith caught a seven-yard touchdown. The Titans took a 42-16 lead to seal a victory and hand Buffalo it's first loss of the season.

SCORING						
	1	2	3	4	Final	
Buffalo	7	3	0	6	16	
Tennessee	7	14	7	14	42	

TEAM	SCORING PLAY	TIME
Titans	A.Brown 16 yd. pass from R.Tannehill (S.Gostkowski kick	()1-12:45
Bills	I.McKenzie 3 yd. pass from J.Allen (T.Bass kick)	1-6:02
Titans	D.Henry 1 yd. run (S.Gostkowski kick)	2-13:54
Bills	T.Bass 43 yd. Field Goal	2-8:35
Titans	R.Tannehill 10 yd. run (S.Gostkowski kick)	2-0:16
Titans	J.Smith 4 yd. pass from R.Tannehill (S.Gostkowski kick)	3-1:49
Bills	T.Yeldon 22 yd. pass from J.Allen (pass failed)	4-10:00
Titans	D.Henry 9 yd. run (S.Gostkowski kick)	4-3:57
Titans	J.Smith 7 yd. pass from R.Tannehill (S.Gostkowski kick)	4-1:59

Missed FGs: None Attendance: 8.403 Time of Game: 2:55 Weather: 73°, W N 3mph Referee: Carl Cheffers

CLICK TO WATCH HIGHLIGHTS



TEAM STATISTICS

	Bills	Titans
TOTAL FIRST DOWNS	23	25
THIRD DOWN EFFICIENCY	13-17-76%	6-10-60%
FOURTH DOWN EFFICIENCY	0-0-0%	1-1-100%
TOTAL NET YARDS	370	334
Plays - Avg.	69-5.4	62-5.4
NET YARDS RUSHING	95	139
Rushes - Avg.	22-4.3	34-4.1
NET YARDS PASSING	275	195
Sacks - Yards Lost	1-10	0-0
PASS ATT-COMP-INT	46-29-2	28-21-0
PUNTS - Avg.	2-64.0	3-42.7
Net Punting Average	44.0	43.0
PUNT RETURNS - Yards	11	2-40
KICKOFF RETURNS - Yards	6-138	2-35
INTERCEPTIONS - Yards	0-0	2-97
PENALTIES Number and Yards	10-56	6-46
FUMBLES - Lost	2-1	0-0
TOUCHDOWNS	2	6
EXTRA POINTS Made-Attempts	1-2	6-6
RED ZONE EFFICIENCY	2-2-100%	6-6-100%
GOAL TO GO EFFICIENCY	0-0-0%	4-4-100%
SAFETIES	0	0
GIVEAWAYS	3	0
TAKEAWAYS	0	3
TIME OF POSSESSION	32:24	27:36

BILLS STARTERS TITANS STARTERS OFFENSE **DEFENSE OFFENSE DEFENSE** 73 D.Dawkins LDE 93 T.Murphy 87 G.Swaim 94 J.Crawford TE DE LG 70 C.Ford E.Oliver TF 81 J Smith NT 90 D.Jones M.Morse 99 H.Phillips J.Clowney C 60 DT 77 OI B LT T.Lewan 99 RG 66 **B.Winters** RDF 55 J.Hughes LG 76 R.Saffold ILB 54 R.Evans RT 75 Da.Williams MLB 49 T.Edmunds 60 **B.Jones** J.Brown ILB 88 D.Knox WLB 53 T.Dodson TE RG 64 N.Davis OLB 58 H.Landry 17 J.Allen NCB 47 C.Lewis RT 71 D.Kelly C.Jackson CB 35 RB D.Singletary FS 31 26 D.Marlowe WR 14 K.Raymond CB 33 J.Joseph **RCB** WR 14 S.Diggs 29 J.Norman TE 86 A.Firkser SS 24 K.Vaccaro WR 13 G.Davis 21 J.Poyer QB 17 R.Tannehill FS 31 K.Byard WR I.McKenzie SS 23 M.Hyde RB 22 D.Henry CB 21 M.Butler

Rushing	Att	Yds	Avg	Lg	TD
T.Yeldon	7	52	7.4	34	0
D.Singletary	11	25	2.3	6	0
J.Allen	4	18	4.5	7	0
Total	22	95	4.3	34	0

BILLS INDIVIDUAL STATISTICS

Passing	Att	Cmp	Yds	TD	Lg	IN	Rt
J.Allen	41	26	263	2	22	2	77.6
M.Barkley	5	3	22	0	11	0	70.4
Total	46	29	285	2	22	2	76.8

Receiving	No	Yds	Avg	Lg	TD
S.Diggs	10	106	10.6	19	0
C.Beasley	6	53	8.8	14	0
G.Davis	5	58	11.6	15	0
I.McKenzie	4	7	1.8	9	1
T.Yeldon	1	22	22.0	22	1
A.Roberts	1	16	16.0	16	0
D.Knox	1	15	15.0	15	0
D.Singletary	1	8	8.0	8	0
Total	29	285	9.8	22	2
Interceptions	No	Yds	Avg	Lg	TD

interceptions	NO	Yas	Avg	Lg
None				

Leading Tacklers (Press Box Totals)

T. Edmunds 8-4-4; J. Norman 7-7-0; J. Poyer 7-7-0

Sacks: None FF: None FR: None

TITANS INDIVIDUAL STATISTICS

Rushing	Att	Yds	Avg	Lg	TD
D.Henry	19	57	3.0	12	2
R.Tannehill	4	42	10.5	23	1
J.McNichols	9	28	3.1	7	0
D.Evans	2	12	6.0	9	0
Total	34	139	4.1	23	3
Doccina	Att Cmn	Vde	TD	La IN	D4

Passing	Att	Cmp	Yds	TD	Lg	IN	Rt
R.Tannehill	28	21	195	3	20	01	29.3
Total	28	21	195	3	20	01	29.3

Receiving	No	Yds	Avg	Lg	TD
A.Brown	7	82	11.7	16	1
J.Smith	5	40	8.0	14	2
A.Firkser	3	19	6.3	12	0
K.Raymond	2	26	13.0	20	0
C.Hollister	1	12	12.0	12	0
N.Westbrook	1	7	7.0	7	0
D.Henry	1	6	6.0	6	0
J.McNichols	1	3	3.0	3	0
Total	21	195	9.3	20	3
Interceptions	No	Yds	Avg	Lg	TD
M Butler	2	97	48.5	68	0

Leading Tacklers (Press Box Totals)

R. Evans 9-7-2; M. Butler 7-6-1; J. Brown 5-3-2

48.5

68

Sacks: H. Landry 1 FF: J. Brown 1 FR: None **GAME PREVIEW**

NOTES FROM LAST WEEK'S GAME

Week 6: Titans vs. Texans

TEAM NOTES

- The win gave the Titans a 4-0 start to the season for the second time in franchise history and for the first time since 2008.
- The Titans earned their first win against the Bills since 2012.
- For the first time since Nissan Stadium opened in 1999, two undefeated teams after three or more weeks of a season met there. The Bills were 4-0, while the Titans were 3-0 heading into the contest.
- The Titans <u>waited 16 days to play the game</u> after last appearing at Minnesota on Sept. 27. It was the longest break between games for the team in its "Titans era" (1999-present).
- By kickoff, the Titans still had <u>five players on their reserve/COVID-19</u> <u>list</u>, plus an additional three practice squad players on reserve/COVID-19. At the peak of the outbreak, they had 14 total players on reserve/COVID-19 and practice squad reserve/COVID-19. The four practice squad players elevated to participate in the game against Buffalo were wide receiver Cody Hollister, cornerback Kareem Orr, linebacker Daren Bates and offensive lineman David Quessenberry.
- The Titans and Bills played the 21st Tuesday game in NFL history. The last occurred on Dec. 28, 2010, when the Eagles hosted the Vikings on a Tuesday due to a weekend snowstorm. Prior to that instance, the last Tuesday game was the Boston Yanks at the New York Giants on Oct. 1, 1946.
- The <u>announced attendance at Nissan Stadium was 8.403</u>. It was the first time the Titans were able to have fans at a preseason or a regular season game in 2020, and ticket sales were limited to 12.5 percent of the venue's capacity.
- The Titans' 42 total points against the Bills tied for the fourth-highest total by the team in a game at Nissan Stadium, which opened in 1999. The last time the Titans scored at least 42 points at home was Nov. 24, 2019 against the Jacksonville Jaguars (42).
- The Titans' <u>26-point margin</u> over the Bills was their fifth-highest in a game at Nissan Stadium. It was the highest for the team at home since a 40-point win over the St. Louis Rams on Dec. 13, 2009.
- The Titans recorded their third consecutive game with at least 31 points. Through four games, the Titans' average of 30.5 points per game ranks sixth in the NFL.
- The Titans' 122 points in 2020 are most ever by the franchise through the first four games of a season. The previous high was 121 points by the Oilers in 1989.
- The Titans scored 21 points off turnovers, posting touchdowns after



- each of their three takeaways (two interceptions and one fumble recovery). It was their highest point total off turnovers since Sept. 8, 2019 at Cleveland (21).
- The Titans have nine total takeaways and one turnover through four games in 2020. They <u>lead the NFL with a plus-eight turnover</u> <u>differential</u>.
- The Titans scored three receiving touchdowns and three rushing touchdowns for the first time in a game since Oct. 11, 2004 at Green Bay.
- The Titans scored a <u>touchdown on their opening possession</u> for the second time in 2020 (Sept. 20 vs. Jacksonville). They have scored on their opening possession in three straight games (two touchdowns, one field goal).
- The Titans had the ball in the red zone six times during the game and scored touchdowns on all six occasions. It was the first time since at least 2000 that the Titans have had six or more possessions in the red zone and scored touchdowns on 100 percent of them. Prior to the Titans, the last NFL team that was perfect (scored touchdowns) on at least six red zone drives in a game was Baltimore against Buffalo on Sept. 9, 2018.
- The Titans offense converted 60 percent of their third-down attempts (6-of-10), reaching the mark for the second time this season. They were 63.6 percent (7-of-11) against Jacksonville on Sept. 20. They also converted their only fourth-down attempt against the Bills.
- The Titans offense did not give up a sack for the first time since Dec. 29, 2019 at Houston. The Titans' four sacks allowed in 2020 is the second-lowest total in the NFL (three by Green Bay).
- Against the Bills, the Titans' average starting field position was their own 46-yard line (46.1), while the Bills' average was their own 17 (17.3). The average field position differential of 28.8 yards was the highest in the NFL since Nov. 15, 2015, when Kansas City averaged 29.2 more yards per drive start than Denver. It was the Titans' best figure since at least 2000.

WR A.J. BROWN

- Led the team with seven receptions and 82 receiving yards, including a touchdown reception. It was the second-highest reception total of his career (eight vs. Houston on Dec. 15, 2019) and his seventh-highest receiving yardage total.
- Recorded his <u>first touchdown of the season</u> and the ninth touchdown reception of his career on a 16-yard pass from **Ryan Tannehill** in the first quarter

CB MALCOLM BUTLER

- Registered his <u>second career game with two interceptions</u> and his first since he played the New York Jets as a member of the New England Patriots on Dec. 24, 2016. He added seven tackles against the Bills.
- Ended the Bills' first possession with an interception of a **Josh Allen** pass. He returned the ball 29 yards to help set up a Titans touchdown on the ensuing drive. It was Butler's first interception of the season.
- ➤ Intercepted Josh Allen and raced 68 yards on the return to set up a touchdown in the third quarter. It was his longest career interception return, topping his 56-yard touchdown return against Washington on Dec. 22, 2018. It was the longest interception return by a Titans player since Zach Brown's 79-yarder against Jacksonville on Dec. 30, 2012. Butler notched his 15th career interception on the play.
- Produced 97 total interception return yards, the most by an NFL player in 2020 and the most by a Titans player since **Zach Brown's** 109 yards against Jacksonville on Dec. 30, 2012.

ILB RASHAAN EVANS

Led the defense with nine tackles.

NOTES FROM LAST WEEK'S GAME

Week 6: Titans vs. Texans



K STEPHEN GOSTKOWSKI

Made all six of his extra point attempts.

RB DERRICK HENRY

- Rushed for 57 yards and two touchdowns on 19 attempts. It was his 10th career game with at least two rushing touchdowns.
- Registered a <u>one-yard touchdown run</u> in the second quarter. Since 2017, Henry's 17 total one-yard touchdown runs are the most in the NFL. He added a nine-yard score in the fourth quarter.
- Rushed for two touchdowns in consecutive games for the third time in his career
- ➤ Tied Dalvin Cook and Aaron Jones with 20 rushing touchdowns since 2019, the most in the NFL.

P BRETT KERN

- Passed Gregg Bingham (173 games) for <u>fifth place on the franchise's career games played list</u> by playing in his 174th game with the Titans.
- Helped pin the Bills on their own nine-yard line with a 55-yard punt in the first quarter.
- Pinned the Bills on their own three-yard line with a 41-yard punt in the third quarter.

OLB HAROLD LANDRY III

Produced his <u>first sack of the season</u> in the second quarter, dropping Josh Allen for a 10-yard loss. He now has 14.5 career sacks.

LB DAVID LONG JR.

Forced a fumble on Andre Roberts' kickoff return in the fourth quarter, leading to a recovery by Kareem Orr and a Titans touchdown on the ensuing possession. He added two tackles on defense.

CB CHRIS MILTON

- Tackled punt returner Andre Roberts for a <u>one-yard loss on Buffalo's nine-yard line</u> in the first quarter.
- Downed a punt on Buffalo's three-yard line in the third quarter.

CB KAREEM ORR

Recovered Andre Roberts' fumble on a kickoff return in the fourth quarter, leading to a Titans touchdown on the ensuing possession. He added four tackles on defense.

WR KALIF RAYMOND

- Recorded his <u>second start of the season to set a career high</u>. He totaled two receptions for 26 yards, two punt returns for 40 yards and two kickoff returns for 35 yards.
- Produced a <u>career-long 40-yard punt return</u> in the first quarter, beating his previous long of 25 yards (twice, last at Buffalo on Sept. 10, 2017). It was the longest punt return for the Titans since **Adoree' Jackson's** 46-yarder at Jacksonville on Sept. 17, 2017.
- Caught a 20-yard pass to convert a third-and-20 in the first quarter.

TE JONNU SMITH

- Registered five receptions for 40 yards and a team-high two touchdowns. His two touchdowns tied his career high, established two games earlier against Jacksonville (Sept. 20). His touchdown grabs against the Bills included a four-yard catch in the third quarter and a seven-yarder in the fourth quarter.
- With <u>five touchdown receptions in 2020</u>, he has surpassed his previous career high for a season of three touchdown catches (2018 and 2019).
- Tied for the NFL lead among tight ends in 2020 with five touchdown receptions. Baltimore's Mark Andrews and Green Bay's Robert Tonyan also have five touchdown catches.

TE GEOFF SWAIM

Saw his first action of the season and registered his <u>first start in a Titans uniform</u> (21st career start).

QB RYAN TANNEHILL

- Completed 21 of 28 passes (75.0 percent) for 195 yards with three touchdowns and no interceptions. His passer rating of 129.3 was the ninth-best single-game mark of his career (minimum 20 attempts).
- Added <u>42 rushing yards</u>, including a 10-yard rushing touchdown in the second quarter and a 23-yard run for a first down in the fourth quarter. His touchdown run was his first of the season and the 11th of his career.
- Recorded the second game of his career with at least https://www.neers.ng.touchdown. He previously accomplished the feat as a member of the Miami Dolphins against the Denver Broncos on Nov. 23, 2014.
- His three touchdown passes included a 16-yard pass to A.J. Brown on his first attempt of the game, a four-yard touchdown pass to Jonnu Smith in the third quarter and a seven-yard toss to Smith in the fourth quarter.
- Ranks fifth in the NFL in 2020 with a 110.8 passer rating on the season.

WR NICK WESTBROOK-IKHINE

Registered his <u>first NFL reception</u> in the second quarter, picking up seven yards and a first down.



SELECT TITANS POSTGAME QUOTES

Week 6: Titans vs. Texans

TUESDAY, OCT. 13, 2020

HEAD COACH MIKE VRABEL

(on today's game being a game of 'want and desire' after the team was faced

I mean, they're all about want and desire. We want to win every game and we have to prepare in any manner that we have to to get the team ready. All the credit goes to the players for sticking together to execute and plan, going from Zoom meetings to driving in (to) the building to leaving the building and going back and forth. So, all the credit goes to the players for sticking together and going out there and executing and playing in a manner this which they did.

(on if he questioned how the team would play tonight and if he was surprised

I'm never going to question this football team, the effort. You know, I'm never going go into a game questioning how we're going to do. I expect us to win and play with great effort. There is a lot of stuff we can get better at and improve on, and we're going to have to do it quickly when we bring in here -- when the Texans come in here in a few

(on the importance of getting off to a fast start)

It's something that Buffalo has really done well in their four victories, was getting off to a fast start. We knew that there were going to be some turnover opportunities. We took care of the football, which is always key. Took care of (Andre) Roberts on the return game. You know, we were able to situationally - I think that the ability for us to go down there and score before halftime and come out and have the opportunity to score again was critical. But thought we played a complementary game. Thought the players played extremely hard and we're excited.

(on coaching the secondary with a depleted coaching staff)

Everybody has a role, and Jim (Haslett) helped, Shane (Bowen) helped. I went over there and talked to them and tried to help wherever I could.

(on beginning offensive possessions with good field position)

To get a (punt) return, we talked about that, taking advantage of our opportunity and creating field position. Couple penalties that we're going to need to clean up, but these guys were excited, ready to play, and our focus now moves on to Houston.

(on the most challenging part about this week's preparation)

You know, I learned a long time ago the definition of a pro is they make the hard look easy. Whatever situation we're presented with, we have to all come together and make the best decision for the team each and every time. Our coaches had our players prepared and the players responded.

(on how he ensured the team galvanized despite bad news on an almost daily

You don't all of a sudden galvanize when things are bad. That's a testament to these players and what we've tried to build here. You don't say, 'There is a shitstorm, we better galvanize.' You stay tight throughout, and then you hope that the fundamentals and your cover beliefs and values can take over when things get difficult.

(on if it's vindicating to win today)

No. I mean, I think this is - we expect to win. Four games, you're right, never going to win anything. All it does is continue to put us in a position to play meaningful games. We get a division game on a team that's coming off a great win coming in a few short days with the Texans.

(on if it was nice to see the Titans control the game and not need 'miracles' by way of a game-winning drive)

You know, I wouldn't call those miracles, but I appreciate your support there. It's just the way it went. Turnovers in the short field, being able to score touchdowns in the red zone, all these things contribute. Going to have to get better on third down. You're not going to be able to play much defense when they're 11-of-15 on third down. We played well defensively, but that all got overshadowed on third down.

(on the offensive efficiency and overall low penalty count despite little practice) Again, that goes back to fundamentals, technique, fundamentals, base plan, you know, cover packages, things that the players really know. It's hard to go out there and scheme things. Again, going down there and being able to pick up the first down late in the game there was great, and then be able to score the touchdown.

(on quarterback Ryan Tannehill becoming the starter one year ago today and what he's noticed Tannehill do best in that timespan)

I think he's got great command of what we're asking him to do in the system. He's been accurate and has taken care of the football, and he's led. He's been a great leader.

(on the smaller less noticeable contributions that allowed the team to win today despite the recent circumstances)

You could start with everybody in our building, cafeteria workers, Johnny who helps us clean and Rob who helps us clean the building each and every day. Our operations department equipment managers, everybody pulled together. Practice squad guys that were depleted that were able to take every single rep for us on what would've been Friday and Saturday - or excuse me, Saturday and Sunday. And everybody involved in our organization will get a game ball. I felt like everybody who played tonight - looked out there and there was a lot of contribution on special teams and offense and defense. Looked like everybody had a role in the game, so we knew that was going to be important. There were going to have to be some guys that get a break and come out, and there may be a little bit of fatigue. I think everybody really took that to heart and was ready to get in there and execute.

(on holding Buffalo to under 100 yards rushing)

They came out and it was early it was evident that they wanted to throw the football. They wanted to throw the football, and we need to rush better. But, again, being we took advantage of the opportunities, and when they did run it, it felt like we swarmed there and gave up the big one at the end. That's unfortunate, but I guess meaningless.

(on if the gameplan was to use running back Derrick Henry less when considering the snaps played by running backs Darrynton Evans and Jeremy McNichols)

I don't necessarily know that. The plan is to play, and everybody is expected to be ready to play the entire game. Unfortunately, Darrynton (Evans) went down there and Jeremy (McNichols) stepped in and did some nice things.

(on wide receiver A.J. Brown returning after missing time due to injury and if the intention was to get him involved quickly)

Sure. He's been working hard to get back. A.J. (Brown) is a critical part of our team, as are a lot of the other guys. He's continued to work and develop, and we're going to need him. We're going to need everybody. We're going to need those guys that weren't with us tonight to get back and get healthy in a short amount of time. Going to be a tough game here on Sunday and the recovery is going to be critical.

(on how the team will correct the third-down defense)

I mean, it's about rush and cover. Three times I could tell you, whether it was first or second down, or on third down where we've got somebody free on the quarterback and we can't make the play against Josh (Allen), which we knew was going to be a huge key to the game. We'll just have to continue to improve on that. It's not going to get any easier this week with Deshaun (Watson).

QUARTERBACK RYAN TANNEHILL

(on what the team was able to prepare ahead of the game and how much of today was 'cold turkey' play)

We were able to get a few reps on, let's see, what day did we get in there? Saturday was a walkthrough, Sunday we were able to get closer to live speed. We had some coaches playing some DB spots, so it wasn't quite full action there. But then Sunday - I mean Monday, day before the game, walkthrough again. So got a few reps on Sunday, two days before the game. Really it was a lot of walkthrough reps that we were able to get.

(on his end zone celebration and how much him running was part of the gameplan)

Yeah, feel like I got a little extra air than I was excepting and wasn't a smooth landing at all. Pretty embarrassing moment. Just got to roll with it and have fun with it. I'm thankful that nothing happened there. I think coming in I didn't really know if it was going to be a rushing game or not. I feel like the scrambles, they just come up and you feel them, you feel the space, and able to take advantage of it. But we didn't really have any design run besides the QB sneak there late in game.

(on the team scoring 106 points in three games and how confident he is that can be kept up)

I think we're headed in the right direction. We're doing some good things. We were better in the red zone today, which I'm proud of. Going back to Minnesota, we didn't fight through the fringe and put the ball in the end zone there few times when we had opportunities. So proud of our guys and the way we tightened things up down there. Just have to keep pushing, keep heading in the right direction. There are a lot of things we can clean up. On a short week, we're going to have to do it quickly. Enjoy the moment. We're headed in the right direction, but we've got to keep the foot on the gas and keep getting better as the season goes on.

(on what he expected coming into tonight's game given the circumstances)

I felt really good coming in. It was great energy in the locker room. I think guys were excited to go out and play. It's been a long couple weeks, ups and downs. We were playing, not playing, practicing, not practicing, Zoom, OK, in the building, out of the building. Just been a roller coaster every which way. But our guys believe in each other. We stuck together through the process and we were given the opportunity to get back in the building. Took advantage of those reps, whether they were walkthrough or the few full-speed reps we were able to get. We felt prepared and came out, and like I said, believed in each other and made plays that we needed to and were able

(on his reaction to running back Derrick Henry's stiff arm)

Yeah, I screamed, 'Holy crap.' That was unbelievable just to see the way he tossed that guy. Derrick (Henry) is a special player. We've seen the stiff arm from him. I saw it all last year. I've seen it before I got here, highlights of it. Obviously he's strong, physically a tough runner. That was probably one of the meanest stiff arms I've ever seen, no doubt.

GAME PREVIEW

TEAM NOTES

SELECT TITANS POSTGAME QUOTES

(on the team being under scrutiny this week)

Yeah, we were under a lot of heat. Didn't quite understand it, why we were under such heat, but we stuck together. We believed in each other and knew that guys in our building, on our team, were all we needed. We were down some guys, had some guys step up and make some big plays for us that aren't usually in those spots. I don't think we missed a beat. Obviously be great to get some of our guys back, but felt really confident going in that no matter who was out there we would get it done. Yeah, we were under some heat for a couple weeks obviously, and felt really good to be able to go out play and shake it off.

(on starting offensive possessions in good field position)

Yeah, no doubt. That was huge. Like I said, last week – I guess two weeks ago now – we got in those positions a couple times and weren't able to finish in the end zone. I'm proud of our guys the way we were able to capitalize on those great opportunities given to us by the defense. Malcolm (Butler) made a couple huge plays. I don't know how he kept his feet on the one. I'm screaming at him, 'Get down, get down,' and he's getting spun around. Somehow he keeps his feet and flips the whole field for you, us. Pretty incredible to watch and just a lot of fun.

(on what the team said to one another about the scrutiny that was placed on the team)

Yeah, I mean, we said a lot of things throughout the past couple weeks. Things are being said and personal things that were said against our team, our guys, and really felt uncalled for. Yeah, we are a little ticked off about how we've been treated, looked at over the past couple weeks. We've really just stuck together through that process and believed in each other and wanted to come out and play our game and play how we believe in each other and we did that.

(on lobbying offensive coordinator Arthur Smith for more designed runs)

I don't know. He doesn't really take too kind to me lobbying for runs. We'll see what can happen.

(on if the team plays with a chip on it's shoulder)

Yeah, I think this team kind of always plays with a chip on our shoulder for whatever reason. We are who we are, and people look at us a certain way. We've got a lot of confidence within our building and locker room, and belief in each other that we're going to find a way to get it done. We've gritted out some tough wins early in the season, and really things came together for us tonight. We've won in several different ways. Like I said, we just need to continue pushing the envelope and getting better. There are a lot of things we can clean up, but excited where we are being 4-0 and big opportunity this week with a division opponent coming to town.

(on his touchdown celebration in the end zone)

Yeah, I'm going to catch a lot of grief for that, and deservedly so. That was an embarrassing moment. Definitely not a graceful moment. I got a little more air than I was expecting on the run and the legs were stiff by the time I hit the ground, which was a bad look, no doubt. Had a lot fun. Didn't hurt, so thankful for that. But just enjoying the moment. Guys were giving me crap for it and I'm sure I'll continue to get crap for it. It's fine, so look forward to it.

(on if tonight was one of the more satisfying victories)

Yeah, no doubt, especially with past couple years here. We have had some really satisfying ones, but what this team, this organization has been through over the past couple weeks, to really fight through all of that, shake it off, really limited practice, limited reps, and go out and put this kind of win together I think makes a statement. You know, I'm happy that we were able to do that today.

(on of the touchdown pass to wide receiver A.J. Brown was a check and how important it was to get Brown involved early)

It was huge to have A.J. (Brown) back. He's obviously extremely talented and does a lot for us. No, that was Arthur (Smith)'s call. Great call there. You know, we weren't expecting to be obviously down in the red zone to start the game. We knew we wanted to get him involved early but didn't know it was going to be down in the red zone with an opportunity for a touchdown.

He did a great job. I think he had one arm being held and was still able to come down with that football, so huge play for us there.

(on being named the Titans starter one year ago today and if he would have believed what the previous year entailed if he was told)

Honestly, I don't know. I look at things one week at a time. I try not to look into the future or think about too much into the future. For me personally it's best if I concentrate on getting one win at a time and doing everything I can one week at a time. That's the mentality that I take. Approach every game like it's your last opportunity to go out there, because you never know. I'm going to continue to take that approach, and hopefully keep stacking wins together.

(on the lesser-known contributions that helped the team win today)

Yeah, no doubt. Kalif Raymond, Cody Hollister, Nick Westbrook(-lkhine) stepped up for us. Those are three guys that have been around and played for us a little bit, but got a lot of action tonight and made some huge plays. Nick (Westbrook-lkhine) made his first catch, which was great. Got a big first down for us. Kalif (Raymond) has been big for us at other times in this year, but got a lot more reps. Geoff Swaim, tight end, a guy who has been on the practice squad and was able to come in and really make a big

impact, do some great things for us filling in for MyCole (Pruitt). So just a group effort. Ty (Sambrailo) came off the sideline when Taylor (Lewan) went again and stepped in and held the left side down for us. Just a belief that we have in one another that no matter who comes in we're going to get it done. I think we've shown that time and time again this year.

RUNNING BACK DERRICK HENRY

(on how the team was able to win in a convincing fashion after facing adversity) Yeah, you just said it. I mean, we love ball, love playing together. We just missed doing that. You know, throughout the process we were just ready to get back. Glad the NFL and the whole organization was able to work something out so we were safe to be able to play. It's a good team and a good opponent tonight and getting the win.

(on the performance of quarterback Ryan Tannhill since being named the starter one year ago today)

Spectacular. Couldn't say enough. I can go on and on and on. Ryan (Tannehill) is being Ryan, balling out. He's just different.

(on the stiff arm play of Bills cornerback Josh Norman)

I've been doing too many curls. I've got to lay off the arms.

(on what the last two weeks have been like for him personally)

I mean, just taking it day by day, working out, doing normal stuff, staying in shape, conditioning. Just waiting to hear what is the plan for us. As far as us as a team and what we needed to do to be able to get back in the building, by what Coach (Vrabel) was telling us, you know, praying for my teammates, praying for everybody in the organization that was affected by the coronavirus that they come out healthy and be able to be back with us. So that's all I was doing.

(on what he did to stay in shape the last two weeks)

I just work out and run. That's all we really could do, so I just did that until we got an opportunity to go in the building.

(on what he expected heading into tonight's game and if he felt the team would be ready to play all things considered)

I mean, I know we all had two weeks off and I know we all love ball, were ready to play. We were going to line up with whoever we had to go out there with and go play -- it's a good team -- and try to win a football game. That was our whole mindset as a team, and that's what we try to go out there and do.

(on the performance of running back Jeremy McNichols)

I thought he did a great job. Any time he gets in there he plays hard. He knows what to do. He plays fast. When he runs, he runs physical. But I think him stepping in there and taking out linebackers and pass blocking which don't go on the stat sheet, nobody really talks about, but that's the type of player he is. He'll get in there and do the dirty work, you know, taking on linebackers one on one and being physical in pass protection. That's how tough of a player he is. He's physical and do whatever he can to help the team.

(on if the team is extra motivated by the scrutiny placed on the team in recent days)

I mean, it's been a lot. First time an outbreak like this has happened in the league, unfortunately it was us. But I felt like we did the best job we could. Try to get it handled and under control so we could come out and play football. I think guys were just ready to play. We been off for like I said two weeks, and we were just ready to get back out to ball.

(on if he had any interaction with Bills cornerback Josh Norman postgame) No, we didn't talk after the game.

DFFENSIVE LINEMAN DAQUAN JONES

(on at what point he felt he would be ready for this game and how difficult it was to return from COVID-19)

I wasn't really sure. You know, I made sure I did all the things to get back, take care of my body, make sure if the opportunity lended itself. I am happy to be back. I'm happy I got to play today. I am happy it worked out.

(on how severe his symptoms were)

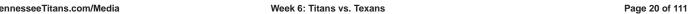
I just had some bad headaches for a couple of days, that's about it.

(on if conditioning was an issue after being away)

No, I actually felt good today. I made sure I left the house and went on walks, and did some type of stuff. Doing three days of walkthroughs really helped me out, getting back ready to go. So, I felt fine today.

(on how important today's fast start was to put the last two weeks in the past) Yeah, I mean, we always talking about starting fast and capitalizing on opportunities. I thought we did that today early on. We just kept grinding and played with momentum.

(on what makes the team believe it can get it done considering the circumstanc-



SELECT TITANS POSTGAME QUOTES

es of the past two weeks)

It's a gritty team, man. We want to go out there and compete every snap, every play. That's what we are going to do, no matter what the situation is we're going out there to play. We truly believe we have a chance to win every game and that's all you really need. That's why this team is so confident coming in even though not having a lot of time for practice, but we took advantage - studied the playbook, still being able to watch film and stuff like that. I think we always believe in each other and don't get down no matter what

(on if today's performance)

They can say what they want. I not going to stand up here and blame the hype. We know what we have in this locker room, we know what type of guys we have. We know when we go out on that field, like I said we know have an opportunity to win and get it done as long we execute and play our style of football.

TIGHT END JONNU SMITH

(on how fun it was to play well with everything the team has been through the last two weeks)

All the work that we put in, all the hours of just pushing each other and trying to get better paid off. We had 16 days that we had to get through and those hours showed up. To see it manifest makes this win even better. At the end of the day we are 4-0 with a lot of games left. It's still early so we have to continue to have that growth mindset and look forward to the next one.

(on if the sky is the limit for this team with its belief and mental toughness)

We just believe in each other, you hit it right on the money. That's all we do, is believe and trust that we are going to play for the guy next to us and for the entire organization. That's what it comes down to, just having passion and having love for what we do and caring for the guy next to you. There's success within that.

(on what led to such a fast start despite having just one walkthrough practice)

We took advantage of what we could do, whether it was virtual meetings or what. Elite athletes are going to run fast, be strong and jump high. That's what we've been doing our entire lives. We are the best at it when playing at this level. We knew that that would be here, it's just getting better and getting everything on the same page. It was just a little tougher because we couldn't do that physically. We did what we could do at home, we are professionals and you have to be self-motivated to get what you can get at home to prepare for the game. A lot of these guys have been playing at this level for a long time so we know what it requires and we do what we can do.

(on if the outside talk and doubt served as motivation)

Block it out. Everyone has their ways of dealing with things. I honestly didn't pay attention to what was going on in the media, I just knew it wasn't good things. Whether it be good things or bad things, me as a player I just try to block all that stuff out because it's not good for your mindset. People try to write you off when it may not be as bad as it is, or amplify things when it's not as good as it is, so I just try to keep it even-keel and go out there and play the game with passion. I've been doing this since I was four or five years old and I still have that same love and passion I had then. Don't get me wrong, I love the love and support from our fans and this great support system in the city and the Southern area and we definitely appreciate that, but I just block that stuff out

(on if the team was playing with a chip on its shoulder after having two games rescheduled)

We've always been that team, that's been our identity. We're not flashy. We aren't the team that's going to get all the primetime games, but we find ways to win. It may look ugly and may be by like one or two points, but we get it done. That's what we preach. We pride ourselves on being a team that establishes a culture in locker room and believes in each other.

(on scoring his fourth touchdown in five games)

It feels great to continue to be a contributor to this offense, team, and organization. I'm just going to keep doing what I've been doing and continue getting better. I've got a lot of things I need to clean up. I did some good things and I have to get the things cleaned up I didn't do too well and continue with that mindset.

(on if he saw Ryan Tannehill's landing on his touchdown run celebration)

Yeah we saw that. 'Don't do that again, don't do that again man.' Ryan (Tannehill) is good for giving us a good scare. I don't know if it's because its October and Halloween is coming up and wants to scare us, but he's got to chill out. We need you. He's getting a little bit of tough love.

WIDE RECEIVER A.J. BROWN

(on what it meant to return to action and make significant contributions)

Means everything, to be honest. I was battling the injury, a lot of uncertainty during that injury. I didn't know when I was going to be back, so I just put it in God's hands. Tonight just told myself just be bold, be courageous and let God handle the rest, and

(on what tonight's win means considering all the adversity the team has faced)

I think the team mindset is just another game, to be honest. Yeah, we had to deal with certain stuff, but that is like life. You know, curve balls will be thrown at you all the time. You got to keep on moving. So, us getting this win is just what we expected to do. Come out and play hard, play physical. That's a great team over there. Shout out to them, but we just try to come out and do what we do.

(on if it's impressive that the Titans were able to beat an undefeated team after extremely limited practice)

I'm a very humble guy. You're going to get the same answer out of me. Like I said, we just expect to win every time we go out there. We get a chance to play, we expect to win no matter who we're playing, so that's just our outlook on the game regardless of what we were going through throughout the week. None of that mattered. You got to find a way. That was our motto the whole way. We're going to find a way. They let us play, we're going to play.

(on going through the rehab process particularly while the facility was closed)

I kind of - funny story, I kind of did more than what I was supposed to. To be honest, they didn't expect me to be back this soon, but during the time I couldn't go in the building I would go to a field, run routes, just to see where I'm at. I would ice my knee like every hour. I mean, like every 30 minutes into the hour I'm icing, icing, because I be sore afterwards or whatnot. I kind of did more than I expected and I came back and I told them, I think I'm doing a lot better than a lot of people think, so I want to give it a go, you know what I'm saying? I have good days and I have bad days.

(on if he feels his performance was a statement to opposing defenses)

To be honest, all that stuff handles itself. I was able today to go out there and make some plays on a really good corner. I let God handle all that stuff. I let people talk for me. I don't talk for myself.

(on if he worked harder to return for today's game knowing that wide receivers Corey Davis and Adam Humphries would be unavailable)

I kind of put it on me. Just seeing those guys end up being - I kind of put it on myself, because during the week I was having like a bad week. I told myself, I'm going this week, I'm going this week, so I have to. A lot of the guys, a lot of people depend on me, and Ryan (Tannehill) just kept talking to me, 'We need you this week, we need you this week.' I just told myself I'm going, and that's that.

(on the Titans scoring 106 points in the last three games and if 30+ points should be the team's standard each week)

Every time we touch a ball we expect ourselves to score. I don't know about those stats, but every time we touch the ball we expect to score.

(on the other three wide receivers active today being undrafted players and what was said to one another prior to the game)

I told those guys, 'When we leave this game we need to be mentally and physically exhausted.' There's only four of us, and that's all you need. No matter where you come from, none of that stuff matters. You can't match the heart, and that's what we brought to this game, our heart. It was only four of us, we rotated a lot. Shout out to those guys for helping me out because I couldn't breathe half the time. But shout out to those guys for lifting each other, playing as group, as a unit. We did really well.

(on what about the team leads the players to believe in one another so intensely) When you go through things you grow through things, to be honest. Prime example, we just dealt with. We stayed together as a team. We communicated. We Zoomed a lot. We just tried to stay on top of things. Just tried to keep a positive mindset. That's what we did, and I definitely feel like this whole episode of COVID, whatever, definitely made us closer.

(on the value quarterback Ryan Tannehill brings and if that value is underhyped because Tannehill doesn't throw for the number of passing yards other quarterbacks may throw for)

Ryan (Tannehill) is a really good quarterback. He may not come out and throw for 500 yards or whatnot like other guys, but we get wins. That's what it comes down to. We're not here for any visual stats. We're here to compete as a unit and go out and do it as a unit. So, when we have a big game, who cares if he doesn't throw for 500 yards? As long as we get the win, we do what needs to be done, all that matters, that's the only thing that matters. I don't know about to the league, but he's definitely a value to our team. He's the general, he's the head man in charge, he leads us. He's a great leader.

(on the challenge of recovering and preparing for a division game in five days) don't know about other guys, but I'm about to go get in the cold tub like tonight, like a couple times. But we're definitely going to recover, try to shake back, watch this film and try to clean up the little things and get back out there. Move forward. We got a big game coming up, division game.

CORNERBACK MALCOLM BUTLER

(on the mental toughness the team had coming into tonight)

Well, we knew it wasn't going to be perfect. We went through a lot these last two weeks, you know, dealing with this virus. I just think it made us closer. It made us play for each other and go out there and play hard for each other and just get the win, man. It's all about winning.

Week 6: Titans vs. Texans



(on his two interceptions and the offense capitalizing on the turnovers)

It was all about complementary football. Getting turnovers, trying to take the ball to the red zone. (Ryan) Tannehill, A.J. Brown, Derrick Henry, they're going to score for us. We've just got to play complementary football and play as a unit and we'll be tough to beat, but we haven't done anything. Four games are not enough in this league. We've just got to continue working, grind hard and play together.

(on being determined to get as many yards as possible out of his interceptions) Well, I used to play offense in high school. I always wanted to play offense so once I get the ball, I'm trying to show my skills - my running skills and my vision whenever I get the chance. You know you don't have many opportunities to get the ball when you're playing defensive back. I was always told, 'Don't go down until you're tackled.' I know I scared some of my teammates. I could hear Mike Vrabel telling me to get down and take care of the ball, but once I get the ball I'm always trying to score.

(on the second interception and what happened to confuse Bills quarterback Josh Allen)

I just looked back at my post second and we were just disguising. I was on the same page with him and we made him think it was something that it wasn't. I just came off my man and got back in the seam. Just playing good complementary football and everybody working on the screen together.

(on fooling Bills quarterback Josh Allen and if that was something he watched in a game)

No, I just knew wewere in one-coverage and I saw mysafety disguise it. So, I said I'm going to a saw mysafety disguise it. So, I said I'm going to be a saw mysafety disguisemake it look like I'm going to do the same thing he's doing. Make it look like whatever we're planning. That's what I did and that probably confused him, so yes, that's what happened.

(on explaining how the team came out tonight with the one-sided win)

You know, I'll keep it plain and simple. We expected to win and we don't need nobody to give us a chance. We gave ourselves a chance and that's exactly what we did tonight. We're a good team. If you're with us, you're with us. If you're not, you're not. It's all about those guys on the field. We expected to win this game and we're going to act like it.

(on what the team did tonight to make him proud)

We had a rough 16 days, well, however many days it was. Thinking you were going to go to practice one day and then you don't, doing Zoom meetings, not being able to go to practice and get the reps and things like that. You've probably practiced like two days since we've been out of the building. I'm just proud of everyone that stuck with the game plan that Jon Robinson and Mike Vrabel presented to us and we executed it. We did what they asked us to do. We just stick together. We stuck together. We know a lot about adversity. That was one of our key words this week and we ran with it,

(on if the team made a statement tonight)

No, I don't think so. Like I said, we expected to win. Whoever didn't expect us to win, it really doesn't matter because the only things that matter are these guys in this locker room, this whole team, the staff. No, it's not a statement. Four games are not going to get you nowhere in this league. The ultimate goal is to play the last game of the season and win it. You know, we've got a long way to go. We've just got to keep working, man.

(on if the team sent group texts when they were unable to meet to stay motivated) Some of our leaders would step up and just say, 'Stick together man,' and 'Once we get back on the field, you know we're going to play hard,' or 'Play for each other.' The defense has been itching to get out on the field. Last time we had a game we won, but we had a bitter taste in our mouths. We've been waiting to get out there, get a better taste. But guys would send texts, 'Stick together, don't separate from each other, we've just got to stick together and believe in each other, believe in the game plan the coaches and Jon Robinson gave us.' We've got a lot of leaders on this team - Kevin Byard, Ryan Tannehill, you know those guys are good at what they do on and off the

(on the fast start tonight being important to put the last two weeks behind the team)

You've got to put everything behind you once you go out there on that field. We always talk about complementary football and that's the only way we're going to be able to win. We've just got to go out there and win and do your job the best way you can, be there for your teammates and just play ball, man.

TACKLE DENNIS KELLY

(on a great performance after a tumultuous week)

field. It was a lot of good motivational messages.

I think it's a really kind of a special moment. With all the unknown, adversity, there were multiple times where guys could've just said, 'Screw it,' whatever, just chop it up as a loss, but that was never the mindset. Guys just came in when we were able to. We're locked in, we're focused, and I think this just showed how strong our team culture is and I think that it's a really proud night.

LINEBACKER JAYON BROWN

(overcoming this week's adversity)

We have a really great coaching staff, and it was tough trying to get into the facility, but we had really good meetings on Zoom. We believe in each other to stay strong and cut out all the outside noise and came out here and got the job done.

(on what the defense did to contain the Bills offense)

We just played good team defense. Malcolm (Butler) made big plays for us, two interceptions, almost got home to the end zone. Harold (Landry) made a big sack for us. Everybody was just running to the ball, being really good tacklers, and came home victorious.

(on the offense and defense playing complementary football)

We love setting the offense up with a short field for them to score and we have to keep it aoina.

SAFETY KEVIN BYARD

(on getting the win after a tumultuous two weeks)

Obviously the past 12 days, two weeks, however many days it's been, it's definitely been tough on the team, tough on everybody. We still need to get some guys back. Guys are still going through the protocol and guys are still actually sick, so we're hoping they get back. We had the right people in our locker room. The coaching staff did a great job of keeping us prepared, keeping our minds right, keeping our minds good and making sure we were going to play a game. Really just locking in. We had great Zoom meetings, just making sure that we're really locking in on the small details. I told you guys earlier in the week that we weren't going to make any excuses. We went out there and showed out.

(on stopping an undefeated Bills team)

Every week is different. I kind of talk about it all the time. I feel like in the NFL, momentum does not carry week to week. You build momentum throughout the week based off your preparation and things you do throughout the week, studying and locking in on the keys. We just tried to mix it up on them, tried to give them a bunch of different looks. I think that's one of the big things, me and Kenny (Vaccaro) and the DBs all had a really good game. We're just trying to mix it up, kind of confuse them a little bit, and make them throw some interceptions. Just make them pay when they make some bad decisions.

(on cornerback Malcolm Butler's performance)

A guy like Malcolm (Butler), he's faced a lot of adversity his entire life. I just love the way he bounced back this game. Obviously, he felt like he didn't play his best ball against Minnesota, and he went out there and had two picks. That's just who he is. He's a guy who's going to fight and claw for everything he can get, so I'm definitely happy for him and the game he had today.

CORNERBACK CHRIS MILTON

(on his big special team plays)

I think we've probably got one of the best punters in the league. (Brett) Kern does a great job with just putting it where it needs to be, so it makes the job easier for pretty much everyone on the punt team.

(on the adversity the team has dealt with)

It was a great win for the whole team. A lot of guys counting us out, so we kind of just stayed focused and stayed to ourselves and did what we had to do, just continuing to get better.

LINEBACKER DAVID LONG JR.

(on his forced fumble on the kick return)

The whole night I was trying to work over the top. One time I made the play coming backside, the other time I got pushed off, so that time I just felt like I should be more aggressive. I saw him there on the front side, so I used my strength and instincts and he came out that hole and I was right there to meet him.

(on the ability of the defense to force turnovers and the offense to capitalize on them)

It was great for us to go out there, coming off so little practices, and coming out there and playing ball. Coming out there and doing what we need to do to get the win.

EVP/GENERAL MANAGER JON ROBINSON

Week 6: Titans vs. Texans

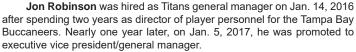
Video: Titans GM Jon Robinson on Social Justice

Video: Titans All Access recaps the 2020 NFL Draft

Video: Jon Robinson from the 2020 NFL Scouting

<u>Video: Jaimie Robinson's Work with Diabetes</u> <u>Nonprofit JDRF</u>

JDRF Event a Success, with Help of Titans GM Jon Robinson



In his first four years on the job, the Titans finished with four consecutive 9-7 seasons. It marked the first time the organization produced at least four consecutive winning seasons since a seven-year run of winning records from 1987–1993. The Titans were one of four NFL teams to accomplish the feat from 2016–2019, joining New England, Seattle and Kansas City.

Robinson became only the second general manager in franchise history whose first four teams finished above the .500 mark, joining **Mike Holovak** (1989-92).

Robinson's work helped the team go from three wins in the season prior to his arrival (2015) to a divisional round playoff finish following the 2017 campaign. He became the fifth general manager in franchise history to have the team in the playoffs within his first two full seasons.

Then, in 2019, the team he constructed advanced to the AFC Championship game. It was the organization's first appearance in the conference title game in 17 seasons (2002).

When the Titans took the field for the 2019 postseason, only seven players remained on the 53-man roster from prior to Robinson's arrival—a turnover rate of 87 percent. That included 23 free agents, 18 draft picks, four players acquired via trade and one waiver pickup. An additional six players he acquired (four free agents, one draft pick and one waiver claim) ended 2019 on injured reserve.

The 2020 NFL Draft was Robinson's fifth draft as general manager. In those five drafts, he selected 35 total players, and 21 of those players remained with the club at the beginning of training camp in 2020. During that same time period (as of July 28, 2020), he engineered 20 trades and made 11 waiver claims.

2020: Prior to the 2020 free agent signing period, the Titans reached an agreement on a multi-year contract to keep quarterback **Ryan Tannehill** in Tennessee. The Titans also re-signed tackle **Dennis Kelly**, among others.

After initially placing the franchise tag on running back **Derrick Henry**, the Titans and Henry were able to come to an agreement on a multi-year contract extension in July 2020.

Robinson also led the acquisition of unrestricted free agent outside linebacker Vic Beasley from the Atlanta Falcons. The former first-round



The Titans used their first-round pick in 2018 on Rashaan Evans.

pick spent his first five NFL seasons (2015-19) in Atlanta, capping his tenure there with eight sacks in 2019. He led the NFL with 15.5 sacks in 2016, and from his rookie season through 2019, he ranked 16th in the NFL in sacks by edge rushers (outside linebackers and defensive ends).

Robinson patiently waited to add two more significant free agents just prior to the beginning of the 2020 regular season, picking up kicker **Stephen Gostkowski** and outside linebacker **Jadeveon Clowney** during the first week of September. Gostkowski earned four Pro Bowl berths and three Super Bowl rings during 14 seasons with the Patriots, becoming the team's all-time leading scorer (1,775 points). Through 2019, he was the NFL's fifth-most accurate kicker in history (374 of 428). Clowney, a three-time Pro Bowl selection, joined **Aaron Donald** and **Chandler Jones** as the only NFL players with at least 60 tackles for loss, eight forced fumbles and 150 quarterback pressures from 2016 through 2019.

In the 2020 NFL Draft, the Titans had six total picks. The first of those was Georgia tackle **Isaiah Wilson** (first round, 29th overall), followed by Louisiana State cornerback **Kristian Fulton** (second round, 61st overall) and Appalachian State running back **Darrynton Evans** (third round, 93rd overall) in the first three rounds.

<u>2019:</u> Near the beginning of the 2019 free agent signing period, Robinson worked quickly to add several veterans from other teams who played key roles in 2019: Buccaneers wide receiver **Adam Humphries**, Rams guard **Rodger Saffold** and Tannehill in a trade with the Dolphins. Robinson also worked to re-sign starting safety **Kenny Vaccaro** and punter **Brett Kern**.

Then, in the 2019 NFL Draft, Robinson directed the selection of six total players, including Mississippi State defensive lineman **Jeffery Simmons** in the first round (19th overall), Ole Miss wide receiver **A.J. Brown** in the second round (51st overall) and Charlotte offensive lineman **Nate Davis** in the third round (82nd overall).

Tannehill, who proved to be one of the NFL's top acquisitions of 2019, started every game after Week 6, leading the team into the playoffs. He led the NFL and set franchise records with a 117.5 passer rating and a 9.6-yard passing average. In addition to being named to his first Pro Bowl, he earned Associated Press Comeback Player of the Year honors.

As a rookie, Brown led the Titans in every major receiving category. Among all rookies in 2019, he ranked first in receiving yards (1,051), tied for the rookie lead in touchdown receptions (eight) and placed fifth in receptions (52). Among all NFL players in 2019—rookies and veterans—Brown finished second in receiving average (20.2), behind only the Los Angeles Chargers' **Mike Williams** (20.4).

2018: The Titans' 2018 free agent class included Pro Bowl cornerback **Malcolm Butler**. In his first two seasons in Tennessee, Butler played in 25 games (20 starts) and totaled five interceptions. In early August, the Titans signed Vaccaro, who went on to start 13 games his first season in Tennessee and all 16 games in 2019.

Robinson's 2018 draft class was comprised of four players after he used multiple trades to go up and get his targets. It included first-round linebacker **Rashaan Evans** from Alabama (22nd overall pick) and second-round outside linebacker **Harold Landry III** from Boston College (41st overall). Evans started all 16 games in 2019 and led the team with 139 tackles. Landry appeared in 31 games (19 starts) in his first two seasons, and his 13.5 sacks from 2018–2019 (nine in 2019) ranked first on the team.

2017: During the 2017 offseason, Robinson used free agency to address needs on defense and special teams. Most notably, he spearheaded deals for cornerback **Logan Ryan** (New England) and special teams contributor and 2017 Pro Bowler **Brynden Trawick** (Oakland).

In the 2017 NFL Draft, Robinson spent first-round picks on wide receiver Corey Davis (fifth overall) and cornerback Adoree' Jackson (18th overall). It marked the first time the franchise had a pair of first-round draft selections since 1987. The Titans' 2017 draft haul also featured tight end Jonnu Smith in the third round and linebacker Jayon Brown in the fifth round.

The 2017 Titans advanced to the playoffs for the first time since 2008. Robinson became the fifth general manager in franchise history to have the team in the postseason within his first two full seasons.

2016: In his first year as an NFL general manager, Robinson's leadership and decision-making helped the Titans triple their win total from the previous season, finishing 9-7 in 2016 after a 3-13 finish in 2015. The sixwin improvement tied for the most in franchise history (1967 and 1974) and doubled the previous club benchmark for the most wins in the first year

TITANS FOOTBALL ADMINISTRATION/ PLAYER PERSONNEL STAFF

Jon Robinson Executive Vice President/General Manager Vin Marino Vice President of Football Administration

Ryan Cowden Vice President of Player Personnel

Monti Ossenfort .. Director of Player Personnel Brian Gardner ... Director of Pro Scouting Jon Salge Director of College Scouting

Kevin Turks Assistant Director of Pro Scouting

Jay Thomas Personnel Analyst Mike Boni National Scout Dale Thompson .. National Scout Brandon Taylor .. Pro Scout Casey Callahan .. College Scout Patrick Callaway . College Scout T.J. Earley College Scout Tom Roth College Scout

Wes Slay College Scout Rob Riederer Scouting Coordinator Patrick Woo Scouting Coordinator Matt Miller Scouting Assistant Blaise Taylor Scouting Assistant

Max Curtis Executive Assistant to EVP & General Manager/

Football Administration Coordinator

under a new general manager (three by Bum Phillips in 1975).

Within the first four months at his post, Robinson pulled the trigger on several key personnel decisions. On March 9, 2016, he made his first major acquisition, swapping fourth-round draft picks with the Philadelphia Eagles in exchange for running back **DeMarco Murray**. The trade provided major dividends in 2016, as Murray led the AFC and ranked third in the NFL with 1,287 rushing yards.

Around the same time, Robinson began to work the free agent market. Center Ben Jones and wide receiver Rishard Matthews highlighted the haul, and both were instrumental in helping to transform the Titans offense into the 11th-ranked unit in the NFL.

On April 14, 2016, two weeks before the NFL Draft, Robinson and the Titans dealt the first overall pick to the Los Angeles Rams in one of the biggest trades in recent NFL history. The Titans gave up the No. 1 pick and a fourth-rounder in order to receive the 15th overall pick, two secondrounders and a third-rounder in 2016, plus the Rams' first- and third-round picks in 2017. From 1990-2015, there were seven trades involving the No. 1 overall pick, but this was the first since 2004, when the San Diego Chargers selected Eli Manning with the first pick and dealt his rights to the

The Titans had their hands at one point or another on 17 selections in the 2016 draft due to five different trades (including one trade in 2015), and in the end, they ended up with a class of 10 players, including four of the top 45 picks. Robinson swung a draft-day trade with the Cleveland Browns to move back up to the eighth slot to choose Michigan State tackle Jack Conklin.

All 10 members of Robinson's first draft class played in at least one game in 2016. They accumulated a total of 110 games played and 38 starts, including 16 starts at right tackle by Conklin. The eighth-overall pick capped his successful rookie campaign by being named first-team All-Pro by Associated Press.

Henry, a second-rounder in 2016, led the Titans in rushing every season from 2017 through 2019. In 2019, he won the NFL's rushing crown with 1,540 yards and tied for the NFL lead with 16 rushing touchdowns.

Third-round safety Kevin Byard earned first-team All-Pro honors in his second campaign. He led the NFL from 2017-2019 with 17 total interceptions also was named to the Pro Bowl in 2017.

PRIOR HISTORY: Robinson arrived in Tennessee with a wide range of experience from working his way up on the personnel side of the NFL. From 2014-2015, he served as director of player personnel for the Buccaneers

and oversaw both college and pro departments as the team rebuilt its roster. The 2015 Buccaneers draft class made a significant impact, including four rookie starters: quarterback Jameis Winston, tackle Donovan Smith, guard Ali Marpet and linebacker Kwon Alexander.

Prior to joining Tampa Bay, Robinson spent 12 years with the New England Patriots, including his last five years (2009-13) as the director of college scouting. In the five years heading up their college scouting, the Patriots added a number of key components to their roster that won the Super Bowl in 2014, including wide receiver Julian Edelman, defensive back Devin McCourty, tight end Rob Gronkowski, tackle Nate Solder and defensive end Chandler Jones. He joined the Patriots as an area scout in 2002, a role he served for four seasons. Robinson then spent two years (2006-07) as a regional scout, before being promoted to assistant director of college scouting in 2008 and then director of college scouting in 2009. In his time scouting for the Patriots the team won 10 division titles, four conference titles and two Super Bowls (2003, 2004).

Robinson played three years at Southeast Missouri State as a defensive lineman after starting his college career at the Air Force Academy. Following his college career as a player, he spent one season (1998) coaching at his alma mater and three years (1999-2001) coaching at Nicholls State

A native of Union City, Tenn., Robinson and his wife, Jaimie, have two daughters, Taylor and Bailey.

JON ROBINSON'S BACKGROUND:

Week 6: Titans vs. Texans

2017-20: Tennessee Titans - Executive Vice President/General Manager

Tennessee Titans - General Manager

2014-15: Tampa Bay Buccaneers - Director of Player Personnel 2009-13: New England Patriots - Director of College Scouting

New England Patriots - Assistant Director of College Scouting 2008:

2006-07: New England Patriots - Regional Scout 2002-05: New England Patriots - Area Scout 1999-01: Nicholls State - Assistant Coach

1998: Southeast Missouri State - Assistant Coach

FOUR WINNING SEASONS

Jon Robinson constructed a roster that produced four consecutive winning seasons in Robinson's first four years on the job. The club went 9-7 in 2016, 2017, 2018 and 2019 with postseason berths following the 2017 and 2019 campaigns.

Robinson became only the second general manager in franchise history whose first four teams finished above the .500 mark, joining Mike Holovak (1989-92).

Most winning seasons in a general manager's first four seasons, franchise history:

	1st 4 Seasons	Seasons	4	-year	Iotai		
New GM	(or fewer)	Over .500	W	L	Т	Pct	
Mike Holovak	1989-92	4	39	25	0	.609	
Jon Robinson	2016-19	4	36	28	0	.563	
Bum Phillips	1975-78	3	33	25	0	.569	
Don Suman	1961-62 (2)	2	21	6	1	.768	
Mike Reinfeldt	2007-10	2	37	27	0	.578	
Don Klosterma	n 1966-69	1	25	28	3	.473	
Frank "Pop" Iv	y 1963 (1)	0	6	8	0	.429	
Floyd Reese	1994-97	0	25	39	0	.390	
Sid Gillman	1973-74 (2)	0	8	20	0	.286	
Carroll Martin	1964-65 (2)	0	8	20	0	.286	
Ruston Webste	er 2012-15	0	18	46	0	.281	
Ladd Herzeg	1981-84	0	13	44	0	.228	
John Breen	1971-72 (2)	0	5	22	1	.196	

ROBINSON TO THE PLAYOFFS IN YEAR 2

Week 6: Titans vs. Texans

In January 2016, Titans controlling owner Amy Adams Strunk hired general manager Jon Robinson, who helped turn the Titans into a playoff team by his second season.

Robinson became the fifth general manager in franchise history to have the team in the playoffs within his first two full seasons.

Titans/Oilers general managers in the playoffs within their first two full seasons:

	First Full Season	Postseason Berths
Head Coach	as General Manager	in First Two Seasons
Jon Robinson	2016	2017 (Year 2)
Mike Reinfeldt	2007	2007, 2008 (Years 1 & 2)
Mike Holovak	1989	1989, 1990 (Years 1 & 2)
Don Klosterman	1966	1967 (Year 2)
Don Suman	1961	1961, 1962 (Years 1 & 2)

FREE AGENCY UNDER ROBINSON

2020

Free Agents Signed	Former Team
OLB Vic Beasley Jr.	Atlanta
DB Ibraheim Campbell	Green Bay
DL Jack Crawford	Atlanta
LB Nick Dzubnar	L.A. Chargers
CB Johnathan Joseph	Houston
RB Senorise Perry	Buffalo
T Ty Sambrailo	Atlanta

Free Agents Lost	New Team
T Jack Conklin	Cleveland
WR Darius Jennings	L.A. Chargers
DL Austin Johnson	N.Y. Giants
QB Marcus Mariota	Las Vegas
WR Tajaé Sharpe	Minnesota
CB LeShaun Sims	Cincinnati

2019

Free Agents Signed	Former Team
WR Adam Humphries	Tampa Bay
G Rodger Saffold	L.A. Rams
DL Brent Urban	Baltimore
OLB Cameron Wake	Miami
Free Agents Lost	New Team
TE Luke Stocker	Atlanta
G Quinton Spain	Buffalo

2018

Free Agents Signed	Former Team
CB Malcolm Butler	New England
WR Michael Campanaro	Baltimore
LB Will Compton	Washington
QB Blaine Gabbert	Arizona
RB Dion Lewis	New England
S Kendrick Lewis	Baltimore
DL Bennie Logan	Kansas City
G Kevin Pamphile	Tampa Bay
OL Xavier Su'a-Filo	Houston
S Kenny Vaccaro	New Orleans
WR Nick Williams	Atlanta



Malcolm Butler was signed as an unrestricted free agent in 2018.

Free Agents Lost	New Team
DB Curtis Riley	N.Y. Giants
QB Brandon Weeden	Houston
LB Avery Williamson	N.Y. Jets
G/C Brian Schwenke	New England
WR Eric Decker	New England

2017

Free Agents Signed	Former Team
LB Daren Bates	Oakland
S Johnathan Cyprien	Jacksonville
WR Eric Decker	N.Y. Jets
CB Demontre Hurst	Chicago
OL Tim Lelito	New Orleans
CB Logan Ryan	New England
S Brynden Trawick	Oakland
OLB Erik Walden	Indianapolis
KR/WR Eric Weems	Atlanta
NT Sylvester Williams	Denver

Free Agents Lost	New Team
T/G Byron Bell	Dallas
CB Valentino Blake	N.Y. Giants
TE Anthony Fasano	Miami
C/G Brian Schwenke	Indianapolis (later re-signed in Tennessee)
LB Sean Spence	Indianapolis
G Chance Warmack	Philadelphia
WR Kendall Wright	Chicago

2016

Free Agents Signed	Former Team
CB Brice McCain	Miami
C Ben Jones	Houston
QB Matt Cassel	Dallas
WR Rishard Matthews	Miami
LB Sean Spence	Pittsburgh
CB Valentino Blake	Pittsburgh
S Rashad Johnson	Arizona
Free Agents Lost	New Team
LB Zach Brown	Buffalo
LB Steven Johnson	Pittsburgh
OL Joe Looney	Dallas
CB Coty Sensabaugh	Los Angeles

JON ROBINSON'S DRAFT CLASSES

Week 6: Titans vs. Texans

Bold = currently on the Titans roster, practice squad or reserve lists

2020							
Rd.	Pick	Player	Pos.	College			
1	29	Isaiah Wilson	T	Georgia			
2	61	Kristian Fulton	CB	Louisiana State			
3	93	Darrynton Evans	RB	Appalachian State			
5	174	Larrell Murchison	DL	North Carolina State			
7	224	Cole McDonald	QB	Hawaii			
7	243	Chris Jackson	DB	Marshall			
		2019					
Rd.	Pick	Player	Pos.	College			
1	19	Jeffery Simmons	DL	Mississippi State			
2	51	A.J. Brown	WR	Mississippi			
3	82	Nate Davis	OL	Charlotte			
4	116	Amani Hooker	DB	lowa			
5	168	D'Andre Walker	OLB	Georgia			
6	188	David Long Jr. LB		West Virginia			
2018							
Rd.	Pick	Player	Pos.	College			
1	22	Rashaan Evans	LB	Alabama			
2	41	Harold Landry III	OLB	Boston College			
5	152	Dane Cruikshank	DB	Arizona			
6	199	Luke Falk	QB	Washington State			

2017								
Rd.	Pick	Player	Pos.	College				
1	5	Corey Davis	WR	Western Michigan				
1	18	Adoree' Jackson	CB	Southern California				
3	72	Taywan Taylor	WR	Western Kentucky				
3	100	Jonnu Smith	TE	Florida International				
5	155	Jayon Brown	LB	UCLA				
6	217	Corey Levin	OL	Chattanooga				
7	227	Josh Carraway	OLB	Texas Christian				
7	236	Brad Seaton	T	Villanova				
7	241	Khalfani Muhammad	RB	California				
2016								
Rd.	Pick	Player	Pos.	College				
4	0	La ala O andalla	T	Mile Indiana on Ottoba				

2010						
Rd.	Pick	Player	Pos.	College		
1	8	Jack Conklin	Т	Michigan State		
2	33	Kevin Dodd	OLB	Clemson		
2	43	Austin Johnson	DL	Penn State		
2	45	Derrick Henry	RB	Alabama		
3	64	Kevin Byard	S	Middle Tennessee St.		
5	140	Tajaé Sharpe	WR	Massachusetts		
5	157	LeShaun Sims	CB	Southern Utah		
6	193	Sebastian Tretola	G	Arkansas		
7	222	Aaron Wallace	OLB	UCLA		
7	253	Kalan Reed	CB	Southern Mississippi		

2020 TITANS DRAFT CLASS

OL ISAIAH WILSON | 6-6, 350, Georgia

1st round, 29th overall

College: Following a redshirt season, Wilson started 24 total games for the Bulldogs from 2018 to 2019. All of his starts came at right tackle. As a sophomore (2019), Wilson was named second-team Associated Press All-SEC and was the co-winner of the Offensive "Up Front" Award. Wilson was named to the Football Writers Association of America Freshman All-America team and the 2018 Coaches Freshman All-SEC Team his redshirt freshman year (2018).

CB KRISTIAN FULTON | 5-11, 197, Louisiana State

2nd round, 61st overall

College: In a three-year career at LSU (2016-19), Fulton appeared in 28 games and made 25 starts. He finished his career with 65 tackles, 25 passes defended, two interceptions, and one forced fumble. As a senior in 2019, Fulton started all 15 games and posted 38 tackles, one tackle for loss, 15 passes defensed and one interception. He also earned second-team All-SEC recognition by the Associated Press. During his junior season (2018), Fulton started 10 games and tallied 25 tackles, one tackle for loss, 10 passes defensed, one interception and one forced fumble.

RB DARRYNTON EVANS | 5-10, 203, Appalachian State

3rd round, 93rd overall

College: In three on-field seasons at Appalachian State (2016, 2018-19), Evans appeared in 39 games and made 22 starts. He was a two-time All-Sun Belt first-team selection and was the Sun Belt's Offensive Player of the Year in 2019. Evans was a two-time Sun Belt Championship Game MVP and MVP of the 2019 New Orleans Bowl. He finished his career with 2,884 rushing yards (ninth all-time at Appalachian State) despite being the primary running back for just 23 career games. Evans set school records for most career rushes without a fumble (482) and singleseason rushes without a fumble (255 in 2019). Evans had 4,642 allpurpose yards, including 1,439 yards on kickoff returns and 319 yards as a receiver, plus 14 passing yards. Evans scored 34 total touchdowns with 25 rushing, six receiving and a program-record three as a kick returner. Evans totaled 11 runs of at least 50 yards in his final two seasons.

DL LARRELL MURCHISON | 6-2, 297, North Carolina State

5th round, 174th overall

College: During a two-year stint as a defensive tackle at North Carolina State, Murchison started all 25 contests. As a senior in 2019, Murchison started all 12 games at defensive tackle and registered 51 tackles. He led the Wolfpack with 12 tackles for loss and seven sacks. Murchison was named a second-team All-ACC choice by the league and an honorable mention All-ACC by Pro Football Focus. Murchison ranked sixth in the ACC in sacks with 0.58 per game. In 2018 as a reshirt junior, Murchison ranked second on the team with four sacks, earned the team's Cary Brewbaker Award for Defensive Lineman of the Year. He finished his Wolfpack career with 85 tackles, 11 sacks, 20 tackles for loss, five quarterback hits, an interception, three passes defensed and three fumble recoveries. He started his collegiate career at Louisburg College and was named a NJCAA junior-college honorable mention All-American.

QB COLE MCDONALD | 6-3, 215, Hawaii

7th round, 224th overall

Currently not on the roster

College: After redshirting in 2016, McDonald was a reserve in 2017 before taking control as the starter in 2018. In 33 career games, including 24 starts, he completed 616 of 1,004 passes for 8,032 yards, 70 touchdowns and 24 interceptions. He added 880 yards and 12 touchdowns on 251 career rushing attempts. He finished in Hawaii's top five in nearly a dozen career statistical categories, including finishing fourth in all-time passing yards, attempts, completions, touchdowns and total offense (8,912).

DB CHRIS JACKSON | 5-10, 193, Marshall

7th round, 243th overall

College: During a four-year career at Marshall, started 48 games and posted 189 tackles, 6.5 tackles for loss, two sacks, seven interceptions with one returned for a touchdown, 45 passes defensed and two fumble recoveries with one returned for a score on kickoff coverage for the Thundering Herd. Jackson's 45 passes defensed rank first in Marshall history and his 48 career starts rank 14th in program history. He earned all-conference recognition in all four of his collegiate seasons.

TennesseeTitans.com/Media

TRADES BY JON ROBINSON

Week 6: Titans vs. Texans

2020 TRADES

Trade Date/Teams	Compensation		Overall	Player Selected	Note
1. March 19, 2020					
Tennessee Receives:	Draft Choice:	Round 7, 2020	#237	CB Thakarius Keyes	Pick originally from New England
Denver Receives:	Player:	DT Jurrell Casey			
2. April 25, 2020 (Draft D	ay Trade)				
Tennessee Receives:	Draft Choice:	Round 6, 2021			
Kansas City Receives:	Draft Choice:	Round 7, 2020	#237	CB Thakarius Keyes	Pick originally from New England through Denver
3. Oct. 14, 2020					
Tonnocco Bossiyos	Droft Chains:	Dougle 2021			

Round 6, 2021 Round 7, 2021 Tennessee Receives: Draft Choice: Jacksonville Receives: Draft Choice: Player: OLB Kamalei Correa

2019 TRADES

Trade Date/Teams	Compensation		Overall	Player Selected	Note
1. March 15, 2019	Compensation		Overall	Flayer Selected	NOTE
Tennessee Receives:	Player: Draft Choice:	QB Ryan Tannehill Round 6, 2019	#188	LB David Long	
Miami Receives:	Draft Choice: Draft Choice:	Round 7, 2019 Round 4, 2020	#233 #135	RB Chandler Cox G Kevin Dotson	Pick traded to Pittsburgh
2. April 27, 2019 (Draft Day	/ Trade)				
Tennessee Receives:	Draft Choice: Draft Choice:	Round 4, 2019 Round 5, 2019	#116 #168	DB Amani Hooker OLB D'Andre Walker	Pick originally from Miami through New Orleans Pick originally from New Orleans
N.Y. Jets Receive:	Draft Choice: Draft Choice:	Round 4, 2019 Round 5, 2019	#121 #157	TE Trevon Wesco LB Blake Cashman	v ,
3. August 29, 2019					
Tennessee Receives:	Player:	OLB Reggie Gilber	t		
Green Bay Receives:	Draft Choice:	Round 6, 2020	#208	C Jake Hanson	
4. August 31, 2019					
Tennessee Receives:	Draft Choice:	Round 7, 2020	#224	QB Cole McDonald	
Cleveland Receives:	Player:	WR Taywan Taylor			

2018 TRADES

Trade Date/Teams	Compensation		Overall	Player Selected	Note
1. April 26, 2018 (Draft Da	ay Trade)				
Tennessee Receives:	Draft Choice: Draft Choice:	Round 1, 2018 Round 6, 2018	#22 #215	LB Rashaan Evans C Bradley Bozeman	Pick originally from Kansas City through Buffalo Pick traded back to Baltimore
Baltimore Receives:	Draft Choice: Draft Choice:	Round 1, 2018 Round 4, 2018	#25 #125	TE Hayden Hurst DB Avonte Maddox	Pick traded to Philadelphia
2. April 27, 2018 (Draft Da	ay Trade)				
Tennessee Receives:	Draft Choice:	Round 2, 2018	#41	OLB Harold Landry III	
Oakland Receives:	Draft Choice: Draft Choice:	Round 2, 2018 Round 3, 2018	#57 #89	DT P.J. Hall T Joseph Noteboom	Pick traded to L.A. Rams
3. April 28, 2018 (Draft Da	ay Trade)				
Tennessee Receives:	Draft Choice:	Round 5, 2018	#152	DB Dane Cruikshank	
Baltimore Receives:	Draft Choice: Draft Choice:	Round 5, 2018 Round 6, 2018	#162 #215	WR Jordan Lasley C Bradley Bozeman	Pick originally from Baltimore
4. August 28, 2018					
Tennessee Receives:	Player:			LB Kamalei Correa	
Baltimore Receives:	Draft Choice:	Round 6, 2019		DB Marcus Epps	Pick traded to Minnesota

TRADES BY JON ROBINSON **2017 TRADES**

Trade Date/Teams	Compensation		Overall	Player Selected	Note
1. April 28, 2017 (Draft Day	y Trade)			•	
Tennessee Receives:	Draft Choice:	Round 3, 2017	#72	WR Taywan Taylor	Pick originally from Carolina
	Draft Choice:	Round 6, 2017	#200	T Adam Bisnowaty	Pick traded to N.Y. Giants; originally from Indianapolis
New England Receives:	Draft Choice:	Round 3, 2017	#83	DE Derek Rivers	
	Draft Choice:	Round 4, 2017	#124	LB Jalen Reeves-Maybin	Pick traded to Detroit
2. April 29, 2017 (Draft Day	y Trade)				
Tennessee Receives:	Draft Choice:	Round 5, 2017	#155	LB Jayon Brown	
Philadelphia Receives:	Draft Choice:	Round 5, 2017	#164	G Isaac Asiata	Pick traded to Miami
	Draft Choice:	Round 6, 2017	#214	DT Elijah Qualls	Pick originally from Atlanta
3. April 29, 2017 (Draft Day	y Trade)				
Tennessee Receives:	Draft Choice:	Round 6, 2017	#207	DB Brandon Wilson	Pick traded to Cincinnati
	Draft Choice:	Round 7, 2017	#241	RB Khalfani Muhammad	
N.Y. Giants Receive:	Draft Choice:	Round 6, 2017	#200	T Adam Bisnowaty	Pick originally from Indianapolis through New England
4. April 29, 2017 (Draft Day	y Trade)				
Tennessee Receives:	Draft Choice:	Round 6, 2017	#217	OL Corey Levin	Compensatory pick
	Draft Choice:	Round 7, 2017	#227	OLB Josh Carraway	
Cincinnati Receives:	Draft Choice:	Round 6, 2017	#207	DB Brandon Wilson	Pick originally from N.Y. Giants
5. Sept. 1, 2017					
Tennessee Receives:	Player:	DE David King			
Kansas City Receives:	Draft Choice:	Round 7, 2018	#243	DB Keion Crossen	Conditional draft choice; traded to New England

2016 TRADES

Trade Date/Teams	Compensation		Overall	Player Selected	Note
1. March 9, 2016	•				
Tennessee Receives:	Player:	RB DeMarco Muri	ay		
	Draft Choice:	Round 4, 2016	#113	LB Nick Kwiatkoski	Pick traded from Tennessee to Los Angeles to Chicago
Philadelphia Receives:	Draft Choice:	Round 4, 2016	#100	QB Connor Cook	Pick traded from Philadelphia to Cleveland to Oakland
2. April 14, 2016					
Tennessee Receives:	Draft Choice: Draft Choice: Draft Choice: Draft Choice: Draft Choice:	Round 1, 2016 Round 2, 2016 Round 2, 2016 Round 3, 2016 Round 1, 2017	#15 #43 #45 #76 #5	WR Corey Coleman DL Austin Johnson RB Derrick Henry T Shon Coleman WR Corey Davis	Pick traded from Tennessee to Cleveland Pick originally from Philadelphia Pick traded from Tennessee to Cleveland
	Draft Choice:	Round 3, 2017	#100	TE Jonnu Smith	Compensatory pick
Los Angeles Receives:	Draft Choice: Draft Choice:	Round 1, 2016 Round 4, 2016	#1 #113	QB Jared Goff LB Nick Kwiatkoski	Pick originally from Philadelphia; traded from Los Angeles to Chicago
	Draft Choice:	Round 6, 2016	#177	TE Temarrick Hemingway	3
3. April 28, 2016 (Draft Da	ay Trade)				
Tennessee Receives:	Draft Choice:	Round 1, 2016	#8	T Jack Conklin	Pick originally from Miami through Philadelphia
	Draft Choice:	Round 6, 2016	#176	RB Andy Janovich	Pick traded from Tennessee to Denver
Cleveland Receives:	Draft Choice: Draft Choice: Draft Choice:	Round 1, 2016 Round 3, 2016 Round 2, 2017	#15 #76 #52	WR Corey Coleman T Shon Coleman QB DeShone Kizer	Pick originally from Los Angeles Pick originally from Los Angeles
4. April 30, 2016 (Draft Da	ay Trade)				
Tennessee Receives:	Draft Choice: Draft Choice:	Round 5, 2016 Round 7, 2016	#157 #253	CB LeShaun Sims CB Kalan Reed	Pick originally from N.Y. Jets
Denver Receives:	Draft Choice: Draft Choice:	Round 6, 2016 Round 6, 2017	#176 #203	RB Andy Janovich RB De'Angelo Henderson	Pick originally from Cleveland
5. Aug. 16, 2016					
Tennessee Receives:	Player:	G/T Dennis Kelly			

WR Dorial Green-Beckham Philadelphia Receives: Player:

HEAD COACH MIKE VRABEL

Click For Complete Online Bio

Video: Mike Vrabel Recaps Offseason Program, Looks Ahead to 2020 Season

Video: Watch "The Mike Vrabel Show"

Video: Watch Mike Vrabel's latest press conference

Video: Introducing Mike Vrabel's Second and Seven **Foundation**

Video: Igniting the Fire - Who is Mike Vrabel?

Mike Vrabel enters his third season as head coach in 2020. He was named to the position on Jan. 20, 2018, becoming the 19th head coach in franchise history.

In Vrabel's first two years, he directed the Titans to a 20-15 record, including a 2-1 mark in the 2019 playoffs. His 20 wins made up the secondhighest total in franchise history for a head coach's first two seasons, behind only Jack Pardee's 21 wins from 1990-1991.

Vrabel became the first head coach in the organization's history to win multiple playoff games within his first two seasons. The Titans won a pair of road games—at New England in the wild card round and at Baltimore in the divisional round—to advance to the 2019 AFC championship game, falling at Kansas City to the eventual Super Bowl champion Chiefs.

The Titans began the 2019 campaign with two wins in their first six games but rallied to win seven of their final 10 games in the regular season. From the time the NFL went to its current playoff format in 1990 through 2019, 345 teams went 2-4 or worse in their first six games of a season. From that group, the Titans became only the third team to advance to a conference championship game, joining the 2002 Titans (2-4) and the 1996 Jacksonville Jaguars (2-4).

The 2019 Titans ranked in the NFL's top 10 in scoring margin (eighth, +71), turnover margin (sixth, +6), offensive yards per play (fourth, 6.12), rushing offense (third, 138.9 yards per game), red zone efficiency (first, 75.6 percent), total touchdowns (tied for third, 54) and third-down defense (eighth, 36.3 percent).

From 2018-2019, Vrabel's Titans were the second-least penalized NFL team (181). Over the same period of time, they were the fourth-best

rushing offense (129.2 yards per game), the fifth-best scoring defense (19.8 points allowed per game) and the seventh-best third-down defense (36.4 percent).

> In his first season as head coach, Vrabel directed the Titans to a 9-7 record. His nine wins tied for the fourthhighest total in franchise history by a first-year head coach.

With only 82 penalties enforced against the Titans in 2018, Vrabel's team led the NFL and set a franchise record (16-game season) for fewest penalties in a season. The 2018 Titans also placed third in points allowed (18.9 per game), eighth in total defense (333.4 yards per game), sixth in passing defense (216.9), second in red zone defense (44.7 percent touchdown rate) and seventh in rushing offense (126.4) in the league rankings.

Vrabel arrived in Tennessee with 18 years of

Offensive Coordinator Craig Aukerman **Special Teams** Strength & Conditioning Outside Linebackers Offensive Line Asst. Special Teams **Running Backs** Strength & Conditioning Asst **Chandler Henley** Def. Quality Control Anthony Midget Rob Moore Secondary Wide Receivers Quarterbacks **Quality Control** Strength & Conditioning Offensive Assistant Coordinator of Football Development Terrell Williams Defensive Line

TITANS 2020

COACHING STAFF

Mike Vrabel

Brian Bell

Arthur Smith

Scott Booker

Shane Bowen

Todd Downing

Matt Edwards

Mondray Gee

Jim Haslett

Zak Kuhr

Pat O'Hara

Matt Pees

Frank Piraino

John Streicher

Mike Sullivan

Keith Carter

Ryan Crow Tony Dews

NFL experience, including four seasons as a coach and 14 seasons as a player. His distinguished playing career included three Super Bowl wins (2001, 2003 and 2004), one Pro Bowl selection (2007) and an All-Pro honor (2007). Vrabel played in 206 NFL games and totaled 57 sacks, 496 tackles, 11 interceptions, 20 forced fumbles, nine fumble recoveries and 10 touchdown receptions. Additionally, his teams advanced to the playoffs eight times (20 postseason games), with Vrabel recording eight postseason sacks and two postseason touchdown receptions.

Vrabel joined the Titans after four seasons with the Houston Texans, spending the first three seasons (2014-16) coaching linebackers and one year (2017) as the team's defensive coordinator. During his time in Houston, the Texans built one of the best defenses in the NFL and experienced tremendous success as a team – earning two division titles (2015, 2016).

Between 2014-16, the Texans defense ranked third in the NFL in yards allowed per game (319.9) and net passing yards (218.4). Houston also ranked first in third-down defense (33.6), fourth in opponent completion percentage (59.5) and sixth in points allowed per game (19.8). The 2016 defense ranked number one in the NFL, for the first time in franchise history, in yards allowed (301.3).

In 2017, his first year as a defensive coordinator, the Texans finished the campaign with 19 players on injured reserve. Despite the injuries, Vrabel led the defense to the fifth-best third-down percentage in the NFL and a franchise-record 3.97 yards per carry by opponents. Houston also



MIKE VRABEL AT A GLANCE

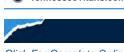
- Year as Titans head coach: 3
- Year as NFL head coach: 3
- Regular season record: 22-14
- Postseason record: 2-1
- Overall record: 24-15
- Regular season home record: 12-6
- Regular season road record: 10-8
- vs. Texans: 2-2
- At home vs. Texans: 1-1
- On the road vs. Texans: 1-1
- vs. Romeo Crennel: 0-0

Mike Vrabel's Career Coaching Ledger:

Years	Team	Position
2018-20	Tennessee Titans	Head Coach
2017	Houston Texans	Defensive Coordinator
2014-16	Houston Texans	Linebackers Coach
2012-13	Ohio State University	Defensive Line Coach
2011	Ohio State University	Linebackers Coach

Mike Vrabel's Career Playing Ledger:

Years	Team	Position
2009-10	Kansas City Chiefs	Linebacker
2001-08	New England Patriots	Linebacker
1997-00	Pittsburgh Steelers	Linebacker



GAME PREVIEW

GAME PREVIEW



had 18 different players record at least half a sack last year and 26 players tally at least one tackle for loss.

Vrabel spent his career playing and coaching with accomplished leaders, including Bill Belichick, Bill Cowher, Romeo Crennel, Urban Meyer, Bill O'Brien and Todd Haley.

As the Texans linebackers coach from 2014-16, Vrabel developed several players into top-notch performers, including Jadeveon Clowney (Pro Bowl, 2016), Whitney Mercilus, Benardrick McKinney (secondteam All-Pro, 2016) and Brian Cushing. The 2015 Texans defense had the top third-down defense in the NFL (28.5 percent), which was the lowest percentage in franchise history and the lowest by any NFL team since the 2003 Titans (27.7 percent). The 2015 defense also set a franchise mark for sacks in a season with 45 - 22.5 coming from Vrabel's linebacking corps.

Prior to joining the NFL coaching ranks, Vrabel transitioned immediately from an NFL player to college coach. He started as the linebacker coach at Ohio State in 2011 and coached the defensive line from 2012-2013. The 2012 Buckeyes finished the season undefeated at 12-0. He also was named Big Ten Recruiter of the Year by ESPN.com in 2012.

Vrabel was selected by the Pittsburgh Steelers in the third round (91st overall) of the 1997 NFL Draft, after his playing career at Ohio State, where he earned All-America honors and Big Ten Conference Defensive Lineman of the Year in both 1995 and 1996.

A native of Akron, Ohio, Vrabel attended Walsh Jesuit High School. He and his wife, Jennifer, have two sons: Tyler and Carter.

20 WINS IN FIRST TWO YEARS

Mike Vrabel won nine games as a rookie head coach in 2018. Of the 19 head coaches in the organization's history, beginning in 1960, Vrabel became the eighth to reach nine wins in his first full season as head coach.

Then, in 2019, Vrabel's team again went 9-7 in the regular season. The club earned a wild card playoff berth and won two postseason games before falling in the AFC title game.

Including regular season and postseason games, Vrabel's 20 wins from 2018–2019 give him the second-highest total in franchise history for a head coach's first two seasons (not including interim seasons). Only Jack Pardee's 21 wins from 1990–1991 rank better than Vrabel's total.

Most combined regular season and postseason wins in a head coaches first two seasons, franchise history*:

Coach		Seasons	Wins	Losses	Ties	Pct.
1.	Jack Pardee	1990-91	21	14	0	.600
2.	Mike Vrabel	2018-19	20	15	0	.571
3.	Mike Mularkey	2016-17	19	15	0	.559
4.	Frank "Pop" Ivy	1962-63	17	12	0	.586
5.	O.A. "Bum" Phillips	1975-76	15	13	0	.536
6.	Jeff Fisher	1995-96	15	17	0	.469
7.	Mike Munchak	2011-12	15	17	0	.469
8.	Jerry Glanville	1986-87	15	18	0	.455
9.	Lou Rymkus	1960-61	12	7	1	.625
10.	Wally Lemm	1966-67	12	16	1	.431

^{*} Does not include interim seasons

VRABEL LEADS TITANS TO AFC TITLE GAME

Week 6: Titans vs. Texans

Titans head coach Mike Vrabel became the franchise's sixth head coach in franchise annals to have the team in the playoffs within his first two full seasons

Vrabel is the fourth head coach in Titans/Oilers history to win at least one playoff game in his first two full seasons, joining Mike Mularkey (2017 playoff victory), Jack Pardee (1991) and Lou Rymkus (1960 and 1961). He is the first head coach in the team's history to win multiple playoff games within his first two seasons.

Titans/Oilers head coaches in the playoffs within their first two full seasons:

	1st Full Season	Postseason Berths	Playoff Wins in
Head Coach	as Head Coach	in 1st 2 Seasons	1st 2 Seasons
Mike Vrabel	2018	2019 (Year 2)	2
Mike Mularkey	2016*	2017 (Year 2)	1
Jack Pardee	1990	1990, 1991 (Years 1 & 2)	1
Wally Lemm	1966*	1967 (Year 2)	0
Frank "Pop" Ivy	/ 1962	1962 (Year 1)	0
Lou Rymkus	1960	1960 (Year 1)	1

* Mularkey served as interim head coach for the final nine games of the 2015 season. Lemm was the head coach for the 1961 AFL Champion Oilers after taking over as head coach for the final nine games of the season. He left the team following the season and returned in 1966.

TITANS/DI	LERS HEA	ם כנ	JACH	HISTU	RY 🗾
COACH	YEARS	WON	LOST	TIED	PCT.
Lou Rymkus	1960-61	12	7	1	.625
Wally Lemm	1961, 1966-70	38	40	4	.487
Frank "Pop" Ivy	1962-63	17	12	0	.586
Sammy Baugh	1964	4	10	0	.285
Hugh "Bones" Taylor	1965	4	10	0	.285
Ed Hughes	1971	4	9	1	.321
Bill Peterson	1972-73	1	18	0	.052
Sid Gillman	1973-74	8	15	0	.347
O.A. "Bum" Phillips	1975-80	59	38	0	.608
Ed Biles	1981-83	8	23	0	.258
Chuck Studley	1983	2	8	0	.200
Hugh Campbell	1984-85	8	22	0	.266
Jerry Glanville	1985-89	35	35	0	.500
Jack Pardee	1990-94	44	35	0	.556
Jeff Fisher	1994-2010	147	126	0	.538
Mike Munchak	2011-13	22	26	0	.458
Ken Whisenhunt	2014-15	3	20	0	.130
Mike Mularkey	2015-17	21	22	0	.488
Mike Vrabel	2018-20	24	15	0	.615

Records include postseason



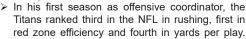
TITANS 2020 ASSISTANT COACHES

Week 6: Titans vs. Texans

ARTHUR SMITH OFFENSIVE COORDINATOR

Click For Complete Online Bio

Smith was promoted to offensive coordinator on Jan. 21, 2019 after working his way up the coaching ladder under four different head coaches during his time at the Titans.





- Seven games into the 2015 campaign, Smith was promoted from offensive assistant/tight ends to tight ends coach. From that point through 2018, the Titans ranked fifth in receiving yards by tight ends (3,779), sixth in receptions by tight ends (326), and tied for fifth in receiving touchdowns by tight ends (30).
- ➤ He was hired in 2011 as a defensive assistant/quality control coach, and from 2012–2013 he served as the offensive assistant/quality control coach.
- ➤ In 2010, he worked at Ole Miss as an administrative assistant/defensive intern and worked primarily with the linebackers.
- ➢ He spent two years (2007–2008) working for the Washington Redskins. He worked two years as defensive quality control coach after joining the organization as a college scouting assistant.
- The Memphis, Tenn., native graduated from North Carolina and played offensive line before joining the coaching staff for one season (2006) as a graduate assistant.

CRAIG AUKERMAN SPECIAL TEAMS

Click For Complete Online Bio

- Aukerman was promoted to special teams coach in 2018. He joined the Titans in January 2017 as the assistant special teams coach.
- In 2019, the Titans finished fourth in the NFL in net punting and tied for the NFL lead with four total blocked kicks. Brett Kern was named to his third consecutive Pro Bowl.
- The 2018 Titans set the NFL kickoff return average record (32.0).
- Prior to his arrival in Tennessee, he gained 17 years of coaching experience, including 10 seasons on the college level and seven years in the NFL.
- He spent four seasons (2013-16) with the San Diego Chargers working with their special teams, first as an assistant special teams coach (2013-15) and then as the special teams coordinator (2016).
- ➤ He also spent time in the NFL on the coaching staffs with the Jacksonville Jaquars (2011-12) and Denver Broncos (2010).
- In the college ranks, he coached at Findlay (2000), Miami (Ohio) (2001-02, 2005-08), Western Kentucky (2003-04), and Kent State (2009).
- Aukerman was a two-time NAIA All-American at the University of Findlay (Ohio), where he played defensive back and wide receiver from 1995-98.

BRIAN BELL STRENGTH & CONDITIONING ASSISTANT Click For Complete Online Bio

Bell joined the Titans in 2018 after spending three seasons with the Houston Texans as assistant strength and conditioning coach. He was a member of back-to-back AFC South Division Championships in his first two campaigns in Houston.



- ➢ Bell was an assistant strength and conditioning coach at Penn State from 2012-13 and the head football strength and conditioning coach at his high school alma mater, DeMatha Catholic, in Hyattsville, Md., from 2011-12.
- Bell was a tight end and fullback at Kent State from 2002-06. In 2007, Bell signed with the Washington Redskins as an undrafted free agent and served on the team's practice squad.

SCOTT BOOKER SAFETIES

Click For Complete Online Bio

- > Booker joined the Titans in 2018 after spending 15 seasons in the college coaching ranks.
- After two seasons as a defensive assistant, he was promoted to safeties coach in 2020.
- He spent the 2017 season as the safeties coach/ special teams coordinator at Nebraska.
- Previously, Booker spent seven years (2010-16) at Notre Dame, as a tight ends/special teams coordinator (2012-16) and offensive intern (2010-11). He coached the secondary at Western Kentucky for one season (2009).
- Booker began his coaching career at his alma mater Kent State as a graduate assistant (2003-04) and secondary coach (2005-08).
- > The Pittsburgh, Pa., native played collegiately at Kent State.

SHANE BOWEN OUTSIDE LINEBACKERS

Click For Complete Online Bio

- Bowen joined the Titans in 2018 after spending two seasons (2016-17) as a defensive assistant for the Houston Texans. He arrived with nine years of coaching experience.
- In 2019, Harold Landry III (nine sacks) and Kamalei Correa (five) achieved career highs in sacks, while undrafted rookie Derick Roberson added three sacks.



- In 2018, the Titans defense ranked eighth overall (333.4 yards per game).
- In 2016, Bowen was part of a Texans staff that produced the NFL's number one defense (yards allowed) for the first time in franchise history. In 2017, the defense ranked fifth in third-down defense and set a franchise record for yards per carry by opponents (3.97).
- ➢ He also served at Kennesaw State as linebackers coach (2013-15), at Ohio State as a defensive graduate assistant (2012). He began his coaching career as an assistant at Georgia Tech (2009-11).
- ➤ A native of Pickerington, Ohio, Bowen was a three-year letter winner at Georgia Tech as an outside linebacker.

KEITH CARTER OFFENSIVE LINE

Click For Complete Online Bio

- Carter joined the Titans in 2018 with 13 years of prior coaching experience, including five seasons in the NFL.
- In 2019, the Titans finished third in the NFL in rushing offense with Derrick Henry leading the league in rushing yards (1,540). Rookie Nate Davis started 15 consecutive games (including playoffs) at right guard.



- In 2018, the Titans ranked seventh in the NFL in rushing, and left tackle Taylor Lewan was named to the Pro Bowl.
- ➢ Prior to arriving in Tennessee, he spent three seasons with the Atlanta Falcons as running backs coach (2017) and assistant offensive line coach (2015-16). The 2016 Falcons offensive line protected NFL MVP Matt Ryan and paved the way for the NFL's fifth-best rushing attack while also winning the NFC Championship.
- He tallied two seasons as the offensive quality control coach for the Seattle Seahawks (2012-13).
- ➢ In the college ranks, Carter has experience as the offensive line/run game coach at San Jose State (2014), tight ends (2009) and offensive line coach (2010-11) at the University of San Diego, offensive line coach at University of the Redlands (2007-08), tight ends coach at Wagner College (2006) and as an undergraduate assistant at UCLA (2005).
- > The Downington, Pa., native was a tight end, H-back and fullback at UCLA.

GAME PREVIEW

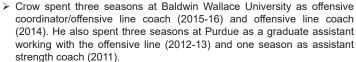
TITANS 2020 ASSISTANT COACHES

Week 6: Titans vs. Texans

RYAN CROW ASSISTANT SPECIAL TEAMS

Click For Complete Online Bio

- Crow joined the Titans in 2018 with seven previous seasons of coaching experience in the college ranks
- After serving as a defensive assistant for two seasons, his title was changed to assistant special teams coach in 2020.
- Crow served as a graduate assistant at Ohio State (2017) and worked primarily with linebackers.



A native of Findlay, Ohio, Crow played linebacker at Bowling Green and earned a scholarship after initially walking on.

TONY DEWS RUNNING BACKS

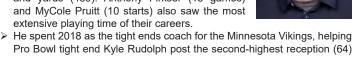
Click For Complete Online Bio

- > Dews joined the Titans in 2018 with 20 previous years of coaching in the college ranks.
- In 2019, the Titans finished third in the NFL in rushing offense with Derrick Henry leading the league with 1,540 rushing yards.
- In 2018, the Titans finished with the NFL's seventhranked rushing offense, and Derrick Henry ranked second in the AFC with 1,059 rushing yards.
- > Prior to his arrival in Tennessee, Dews coached running backs at West Virginia in 2017.
- Dews had stints coaching wide receivers at Arizona (2012-16), tight ends at Pittsburgh (2011), wide receivers at Michigan (2008-10), wide receivers at West Virginia (2007), linebackers at UNLV (2006), special teams (2005) and tackles/tight ends (2004) at Central Michigan, defensive line at Holy Cross (2002), offensive line at California (Pa.) and defensive line at Millersville (1998). He was a graduate assistant at West Virginia from 1999-2001.
- A native of Clifton, Va., Dews played tight end at Liberty University, where he was the team's leading receiver in both of his final two seasons.

TODD DOWNING TIGHT ENDS

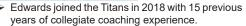
Click For Complete Online Bio

- > Downing joined the Titans in 2019 with 18 years of previous NFL coaching experience.
- In his first season with the Titans, he helped Jonnu Smith set career highs in receptions (35) and yards (439). Anthony Firkser (15 games) and MyCole Pruitt (10 starts) also saw the most extensive playing time of their careers.



- Pro Bowl tight end Kyle Rudolph post the second-highest reception (64) and yardage totals (634) of his career. Downing spent three seasons (2015-17) with the Oakland Raiders, first
- as quarterbacks coach and then one season as offensive coordinator. In all three seasons with the Raiders, quarterback Derek Carr earned Pro Bowl invites. Downing coached the quarterbacks for one season (2014) in Buffalo and
- spent five seasons (2009-13) with the Detroit Lions. He originally joined the Lions as an offensive quality control coach and worked his way up to quarterbacks coach for the final three seasons.
- Downing began his NFL coaching career with the Minnesota Vikings (2001-05) and then the St. Louis Rams (2006-08).
- The Minneapolis, Minn., native attended the University of Minnesota.

MATT EDWARDS DEFENSIVE ASSISTANT Click For Complete Online Bio



- After serving as assistant special teams coach for two seasons, his title was changed to defensive assistant in 2020.
- He spent four seasons (2014-17) as the defensive coordinator at Tiffin University.
- > Edwards served as the defensive line/special teams coordinator at Florida Atlantic (2013), the linebackers/special teams coordinator (2012) and defensive ends coach (2011) at Miami (Ohio), and seven seasons (2004-10) at Kent State primarily coaching the defensive line. Edwards began his coaching career as linebackers coach at the College of Wooster.
- > A native of Cincinnati, Ohio, Edwards played linebacker and defensive end at Miami (Ohio).

MONDRAY GEE STRENGTH & CONDITIONING ASSISTANT

Click For Complete Online Bio

- Gee (pronounced "jee") joined the Titans in 2019 after spending nine seasons with the Seattle Seahawks (2010-18), where he served as an assistant strength and conditioning coach.
- Prior to joining the Titans, Gee accrued 19 seasons in coaching, including 18 seasons in the NFL.
- The Seahawks earned playoff berths in seven of his nine seasons there, including a Super Bowl XLVII victory following the 2013 season and an NFC title the following year.
- > From 2008-09, Gee was a strength and conditioning assistant with the Green Bay Packers. His stint in Green Bay followed seven seasons (2001-07) with the Detroit Lions as a strength and conditioning assistant.
- Gee also worked at Michigan State (1996-2001), first as an intern as an undergrad and then as a strength and conditioning graduate assistant.
- > He is a native of Detroit, Mich.

JIM HASLETT **INSIDE LINEBACKERS**

Click For Complete Online Bio

- > Haslett joined the Titans in 2020 with 24 years of NFL coaching experience and nine years of NFL playing experience.
- > He arrived in Tennessee after spending three seasons (2016-18) as the linebackers coach for the Cincinnati Bengals.
- > He holds the distinction as being the only person recognized as a College Football Hall of Fame member (as a player), an Associated Press NFL Defensive Rookie of the Year and an AP NFL Coach of the Year.
- > His 12 total seasons as an NFL coordinator include stints with New Orleans (1996), Pittsburgh (1997-99), St. Louis (2006-08) and Washington (2010-
- He coached Mike Vrabel during his stint as defensive coordinator in
- > His experience includes six seasons (2000-05) as the head coach for the New Orleans Saints, where he earned AP Coach of the Years honors in 2000. He also had stints as a head coach in 2008 on an interim basis with the St. Louis Rams, and for the Florida Tuskers in the United Football
- > A Pittsburgh native, Haslett was a four-time little All-America defensive player (LB and DE) at Indiana (Pa.) University. He was a second-round draft pick by the Buffalo Bills in 1979.







Tennessee mans.co

TITANS 2020 ASSISTANT COACHES

CHANDLER HENLEY QUALITY CONTROL

Click For Complete Online Bio

- Chandler Henley joined the Titans in 2018 after spending the previous three years coaching tight ends at Yale, his alma mater.
- The 2019 Titans ranked third in the NFL in rushing, first in red zone efficiency and fourth in yards per play.
- The 2017 Yale squad earned its first outright Ivy League title since 1980, and Henley helped starting tight end Jaeden Graham win first-team All-Ivy League honors.
- ➤ Henley spent three total seasons at Vanderbilt University, starting as an offensive/recruiting graduate assistant (2012-13) and adding assistant quarterback coach to his responsibilities in 2014.
- A native of Littleton, Colo., Henley played wide receiver for Yale (2002-06), recording 110 receptions for 1,609 yards and 11 touchdowns during his career.

ZAK KUHR QUALITY CONTROL

Click For Complete Online Bio

- Offensive analyst at the University of Texas in 2019.
- Spent two seasons at Texas State. In addition to coaching running backs for the Bobcats from 2017-18, he was the co-offensive coordinator in 2017 and the offensive coordinator/assistant head coach in 2018.



- Coached running backs at Rutgers in 2016.
- Spent two years on the coaching staff at James Madison, serving as cooffensive coordinator and running backs coach in 2015 after coaching the running backs during the previous season.
- > Served as a graduate assistant at Old Dominion in 2013.
- Interned under Urban Meyer at Ohio State for two seasons after a twoyear stint as a special teams coordinator at Edward Waters College.
- He is a native of Jacksonville, Fla.

ANTHONY MIDGET SECONDARY

Click For Complete Online Bio

- Midget was hired by the Titans in 2020 to coach the Titans secondary. He arrived in Tennessee with 14 years of coaching experience, including six seasons (2014-19) with the Houston Texans.
- From 2018-19, he was the Texans secondary coach. In 2018, the Texans finished ninth in the NFL with 15 interceptions and ranked fourth in points allowed (19.8 per game).
- He joined the Texans in 2014 as the assistant secondary coach and spent four seasons in that role before being promoted.
- Before joining the NFL, he spent one season at Penn State coaching safeties (2013) and five seasons (2008-12) at Georgia State, including his final season there as defensive coordinator.
- His college coaching career started at his alma mater as a graduate assistant at Virginia Tech (2007) after entering coaching at Lake Worth (Fla.) High School from 2003-06.
- A Florida native, Midget was a three-year starter at cornerback for Virginia Tech and was a fifth-round selection by the Atlanta Falcons in 2000.

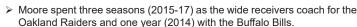
ROB MOORE WIDE RECEIVERS

Click For Complete Online Bio

- ➤ Moore joined the Titans in 2018 with 16 years of NFL experience as a player and coach.
- In 2019, A.J. Brown led the 2019 NFL rookie class in receiving yards (1,051), tied for the rookie lead in touchdown receptions (eight), ranked fifth among rookies in receptions (52) and ranked second among all NFL players in receiving average (20.2).



In 2018, Corey Davis, led the offense in his second season with 65 receptions, 891 receiving yards and four touchdowns, seeing dramatic increases from his rookie campaign. Davis' yardage total ranked ninth among all AFC receivers.



- ➤ During his three years in Oakland, he worked with Amari Cooper and Michael Crabtree, who totaled 435 receptions, 5,556 receiving yards and 43 touchdowns in that time.
- > During his one year in Buffalo, he worked with Sammy Watkins, who set franchise records for a rookie with 65 receptions for 982 yards.
- Moore also spent time coaching at Syracuse (2010-13), Phoenix (Ariz.) Junior College (2009) and Montclair (N.J.) High School (2002-03).
- A native of Hempstead, N.Y., Moore had a 12-year NFL career playing for the New York Jets (1990-94) and Arizona Cardinals (1995-2001).

PAT O'HARA QUARTERBACKS

Click For Complete Online Bio

- O'Hara joined the Titans in 2018 after spending three seasons (2015-17) with the Houston Texans as an offensive assistant who helped coach quarterbacks. He arrived in Tennessee with 19 previous seasons of coaching experience.
- In 2019, Ryan Tannehill led the NFL in passer rating (117.5—fourth in NFL history) and passing average (9.6). Tannehill set franchise records in both categories in addition to the team's completion percentage benchmark (70.3).
- In 2018, quarterback Marcus Mariota set a then-franchise record with a 68.9 completion percentage. He also finished with a career-best average of 7.64 yards per attempt and a career-low eight interceptions.
- O'Hara spent 10 years coaching in the Arena Football League, including stints as a head coach for the Los Angeles Avengers (2009), Tri-Cities Fever (AF2, 2009), Orlando Predators (2010-11) and New Orleans Voo-Doo (2012-14).
- O'Hara was an offensive coordinator for the AFL's Tampa Bay Storm for three seasons (2005, 2007-08).
- A native of Santa Monica, Calif., O'Hara was a 10th round selection for the Tampa Bay Buccaneers in the 1991 NFL Draft.

FRANK PIRAINO STRENGTH & CONDITIONING

Click For Complete Online Bio

- Piraino joined the Titans in 2019 after serving as head strength and conditioning coach for football at Boston College, where he spent six total seasons (2013-18).
- Piraino joined head coach Steve Addazio at Boston College after spending two seasons (2011-12) as his head strength and conditioning coach
 - at Temple and one year as the head strength and conditioning coach for football at Marshall (2010).
- He served on the strength and conditioning staff at the University of Florida for five years (2005-09), during a stretch when Florida won a pair of national championships (2006 and 2008) under head coach Urban Meyer.
- ➤ He also spent time at Notre Dame (2004), Michigan State (2003-04) and Walsh Jesuit (Cuyahoga Falls, Ohio) High School (2000-03), as well as an internship with the Cleveland Indians (2000-01).
- Piraino graduated from the University of Akron and later earned a master's degree from Michigan State.

LUKE STECKEL OFFENSIVE ASSISTANT

Click For Complete Online Bio

- Steckel joined the Titans in 2013 as an assistant to the head coach and was promoted to offensive assistant the following season. He also served as assistant wide receivers coach in 2017.
- The 2019 Titans ranked third in the NFL in rushing, first in red zone efficiency and fourth in yards per play.
- He joined the Titans after spending four seasons (2009-2012) with the Cleveland Browns as the assistant to the head coach.
- ➢ He spent three seasons as a linebacker at Princeton (2004-06), where he helped lead the Tigers to an Ivy League Championship.
- > He is the son of former Titans offensive coordinator Les Steckel and attended Brentwood (Tenn.) High School.





TITANS 2020 ASSISTANT COACHES

JOHN STREICHER **COORDINATOR OF FOOTBALL DEVELOPMENT**

Click For Complete Online Bio

Streicher joined the Titans in 2018 after spending the previous two years (2016-17) as Texas State's director of football operations. There he managed the day-to-day operations of the program and oversaw recruiting under Bobcats head coach Everett Withers.



- From 2014-15, Streicher served on James Madison's football staff. He was promoted to the director of football operations and player personnel in 2015 after originally joining JMU as special assistant to the head coach.
- A native of Cincinnati, Ohio, Streicher went to James Madison after spending six seasons on the football staff at Ohio State.

MIKE SULLIVAN ASSISTANT OFFENSIVE LINE

Click For Complete Online Bio

- Sullivan is in his 17th season coaching in the NFL in 2019. His resume includes eight years as an NFL offensive line coach and five campaigns with the Titans.
- > In 2019, the Titans finished third in the NFL in rushing offense with Derrick Henry leading the league in rushing yards (1,540). Rookie Nate

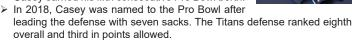


- Davis started 15 consecutive games (including playoffs) at right guard. He joined the Titans in 2014 after one season as offensive line coach for the Cleveland Browns (2013).
- Sullivan spent four seasons (2009-12) as offensive line coach for the San Diego Chargers. He had two other stints with the Browns as offensive line coach (2007-08) and assistant offensive line coach (2001-04).
- He has three seasons of college experience, as offensive line coach. for Western Michigan (2005-06) and as a graduate assistant for the University of Miami (Fla.) (2000).
- Sullivan began his coaching career in 1997, spending five seasons coaching in Europe.
- A native of Chicago, III., Sullivan played in 48 games for the Tampa Bay Buccaneers from 1992-95.

TERRELL WILLIAMS DEFENSIVE LINE

Click For Complete Online Bio

- Williams joined the Titans in 2018 with 20 previous years of coaching experience, including six seasons in the NFL.
- > In 2019, he helped acclimate first-round rookie Jeffery Simmons to the NFL, while veteran Jurrell Casey earned his fifth consecutive Pro Bowl berth.



- > He spent three seasons coaching the defensive line with the Miami Dolphins (2015-17).
- During Williams' tenure with the Dolphins, Cameron Wake tallied 29 sacks, the eighth-highest total by a player, and Ndamukong Suh posted 15.5 sacks, the eighth-highest number of sacks among defensive tackles.
- Williams also spent three seasons coaching the defensive line with the Oakland Raiders (2012-14).
- Prior to joining the NFL coaching ranks, Williams spent time at Texas A&M (2010-11), Purdue (2006-09), Akron (2004-05), Youngstown State (2002-03), North Carolina A&T (1999-2001) and Fort Scott Community College (1998).
- A native of Los Angeles, Calif., Williams played collegiately at East Carolina as a nose tackle.

KEY NUMBERS

Consecutive games that the Titans have scored at least 31 points.

5

Touchdown receptions in 2020 by tight end Jonnu Smith to set a new career

Total scoring margin in the Titans' first three wins of 2020. They won their fourth game by 26 points (42-16 vs. Buffalo).

The Titans' turnover differential through three games. They lead the NFL in the category.

Seasons since the Titans last went 4-0 to begin the season (2008).

Percent of the seats at Nissan Stadium that were available to purchase for this week's game by season ticket members. The numbers are expected to increase and could reach 21 percent from November through the end of the season.

Days between the Titans' two most recent games at Minnesota (Sept. 27) and against Buffalo (Oct. 13). It was the team's longest break between games in the "Titans era" (1999-present).

Interceptions since the beginning of 2017 by fourth-year safety Kevin Byard, who owns the highest total in the NFL in that time period.

19

Career game-winning drives by quarterback Ryan Tannehill, including one in each of the first three games of 2020.

Rushing touchdowns since the beginning of the 2019 season by Derrick Henry, who is tied with Dalvin Cook and Aaron Jones for the most in the NFL.

20

Total wins, including playoffs, by Mike Vrabel in his first two seasons as head coach (2018-19). He owns the second-highest total in franchise history for a head coach's first two campaigns (21 by Jack Pardee).

22

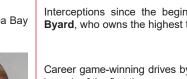
Wins by the Titans in their 30 most recent games at Nissan Stadium.

Number of days between the Titans road games on Sept. 27 and Nov. 1. In between, the Titans have three home games and a bye.

42

Career rushing touchdowns by Derrick Henry, who ranks fourth in franchise history.

Passer rating by Ryan Tannehill since the beginning of the 2019 regular season. He ranks first in the NFL in the category during that time.



TennesseeTitans.com/Media

WHAT TO LOOK FOR IN 2020

Week 6: Titans vs. Texans

WHAT TO LOOK FOR - TEAM

- ➤ The Titans need three wins at Nissan Stadium to reach 100 all-time wins there, including postseason. They entered 2020 with a combined regular season and postseason record at Nissan Stadium (opened in 1999) of 97-75.
- The Titans can record their fifth consecutive season with a winning record. It would be the second-longest such streak in franchise history trailing only the Oilers' seven consecutive winning records from 1987 through 1993. Entering 2020, the Titans own the fourth-longest active streak of winning seasons in the NFL behind only the New England Patriots (19), Seattle Seahawks (eight) and Kansas City Chiefs (seven).

WR A.J. BROWN

- Needs 1,000 receiving yards to become the 11th player to reach 1,000 receiving yards in each of his first two NFL seasons. He would be the first NFL player since Michael Thomas (2016-17) and the only player in Titans/Oilers history other than Bill Groman (1960-61) to accomplish the feat.
- Needs 1,000 receiving yards, 50 receptions and five receiving touchdowns to become the ninth player in NFL history to accomplish the feat in each of his first two seasons.
- Needs five 100-yard receiving games to become the ninth NFL player with 10 such games through his first two seasons.

S KEVIN BYARD

- Needs three interceptions in 2020 (17 interceptions entering the season) to become the 15th player in franchise history to reach 20 career interceptions. The most recent Titans player to do so was safety Michael Griffin.
- Can record four or more interceptions for the fourth consecutive season. He would join **Darryll Lewis** (1994-98) as the only players to do so in franchise history.
- Needs three interceptions and two sacks to become the sixth player with at least 20 interceptions and five sacks through his first five seasons in NFL history. He would join Kenny Easley, David Fulcher, Michael Downs, Erik McMillan and Greg Wesley.



RB DERRICK HENRY

- Can become the ninth player in NFL history to reach 1,000 rushing yards and 12 rushing touchdowns in three consecutive seasons. The most recent player to do so was LaDainian Tomlinson (2002-07).
- Passed Lorenzo White (4,079 rushing yards) for fourth place on the franchise's all-time rushing list. He trails only Eddie George (10,009), Earl Campbell (8,574) and Chris Johnson (7,965).
- Can become the fourth player in franchise history with three consecutive 1,000-yard rushing seasons, joining Earl Campbell (1978–1981), Eddie George (1996–2000) and Chris Johnson (2008–2013).
- Needs 13 rushing touchdowns in 2020 (38 entering the season) to pass Chris Johnson for third place on the franchise's all-time rushing touchdowns list. He would sit behind only Earl Campbell (73) and Eddie George (64).
- Needs 1,500 rushing yards and 15 rushing touchdowns to become the fourth player in NFL history to accomplish the feat in consecutive seasons. He would join Terrell Davis (1997-98), Shaun Alexander



(2004-05) and Larry Johnson (2005-06).

Needs two games with at least 200 rushing yards to become the third player in NFL history with four such games in his first five seasons. Only Earl Campbell and LaDainian Tomlinson have previously accomplished the feat.

CB JOHNATHAN JOSEPH

Can record his eighth career season with at least one interception return for a touchdown to tie Charles Woodson and Rod Woodson for first place in NFL history.

P BRETT KERN

- ➤ Can record his seventh total season and fourth consecutive campaign with a net punting average of at least 40.0 yards. No other punter in franchise history has had one such season.
- Needs 23 punts in 2020 (839 punts with the Titans entering the season) to pass Craig Hentrich (861) for the most career punts in franchise history.
- Became the seventh player in franchise history to play 12 seasons for the organization, joining Bruce Matthews (1983–2001), Elvin Bethea (1968–1983), Brad Hopkins (1993–2005), Gregg Bingham (1973– 1983), Mike Munchak (1982–1993) and Craig Hentrich (1998–2009). Kern is the first to accomplish the feat exclusively in the "Titans era" (1999–present).
- Passed Gregg Bingham (173) for fifth place on the franchise's career games played list. He needs eight total games in 2020 to pass Craig Hentrich (177) for fourth place. He would trail only Bruce Matthews (296), Elvin Bethea (210) and Brad Hopkins (194).

GM JON ROBINSON

Can become the only Titans/Oilers general manager other than Mike Holovak (1989–1993) to oversee five consecutive winning seasons in his first five years on the job. Only two general managers in franchise history have presided over five total winning seasons with the organization: Bum Phillips and Holovak.

QB RYAN TANNEHILL

- Can produce his fifth career season with at least 3,000 passing yards and his third career season with at least 4,000 passing yards.
- Can become the first player in franchise history to produce consecutive seasons with a passer rating of at least 100.0 (117.5 in 2019).
- Entered 2020 with a current streak of seven consecutive regular season games with at least two touchdown passes and extended the streak to nine games, which is the best streak of his career (five in 2015) and the best streak in franchise history.
- Entered 2020 with a current streak of 10 consecutive regular season games with at least one touchdown pass and extended the streak to 12 games, the longest streak by a Titans quarterback since **Steve McNair's** franchise-record 23 straight games from 2001 to 2002.

HEAD COACH MIKE VRABEL

Mike Vrabel can become the second head coach in franchise history to produce winning seasons in each of his first three seasons as head coach, joining Jack Pardee (four seasons: 1990–1993).

Page 35 of 111

NISSAN STADIUM

In 2015, the Titans and Nissan North America announced the formation of a 20-year, exclusive namingrights partnership that



Week 6: Titans vs. Texans

rebranded Nashville's downtown stadium as Nissan Stadium.

Nissan Stadium hosts all Titans home football games, Tennessee State University football games, the Music City Bowl, the CMA Music Festival and numerous other events.

The procurement of naming rights to Nissan Stadium fit the automotive company's 'Fewer, Bigger, Better' marketing strategy, which has included ongoing sponsorships of NBC's 'The Voice,' the Heisman House college football program and a major advertising presence in this year's Super Bowl. Nissan is also now the official automotive partner of the Tennessee Titans.

Nissan's ever-growing footprint in Tennessee includes vehicle and powertrain manufacturing facilities in Smyrna and Decherd respectively, along with its North American headquarters in Franklin.


The Nissan Smyrna Plant began operations in 1983 and employs more than 8,400 people. In 2014, the Smyrna plant assembled more than 648,000 vehicles, making it the highest volume automotive assembly plant in North America. Nissan also has a major manufacturing presence in Canton, Miss., along with research and development groups in California, Arizona and Michigan. In total, the company employs more than 22,000 employees in the U.S.

One component of the Titans-Nissan partnership is assisting charitable organizations throughout Middle Tennessee in an array of community outreach programs. A centerpiece of this is the annual "Taste of Titans" charitable event, for which Nissan serves as presenting sponsor. During the course of a 20-year relationship, a total of more than \$1 million resulting from these annual events is anticipated to be distributed to local non-profit organizations.

Nissan Stadium is a city-owned venue that has housed the Titans since 1999. The naming rights agreement includes the opportunity for Nissan branding on the exterior of the stadium, as well as stadium signage and other unique displays inside the stadium. LP Building Products held the naming rights to the stadium from 2006 until the Nissan partnership was established in 2015.

Titans/Oilers all-time regular-season record by home venue:

Stadium	Seasons	W-L-T	Pct.
Jeppesen Stadium	1960-1964	25-11-0	.694
Rice Stadium	1965-1967	11-10-0	.524
Astrodome	1968-1996	113-103-2	.523
Liberty Bowl	1997	6-2-0	.750
Dudley Field (Vanderbilt Stadium)	1998	3-5-0	.375
Nissan Stadium	1999-2020	97-73-0	.569



NISSAN STADIUM RECORD WHEN ...

The Titans at Nissan Stadium (1999-present):

	Games	Record	Pct.	
Regular Season	170	97-73	.571	
Postseason	4	2-2	.500	
Combined	174	99-75	.569	

Record When	Reg. Season	Playoffs
September	20-15	-
October	22-20	
November	22-16	
December	31-21	
January	2-1	2-2
Thursday	4-2	
Friday	0-1	
Saturday	2-1	2-1
Sunday	84-66	0-1
Monday	6-3	
Tuesday	1-0	
Against own division	40-30	0-1
Against AFC	71-57	2-2
Against NFC	26-16	
Overtime games	6-6	1-0
In primetime	12-10	
Temperature 80+	7-6	
Temperature <40	8-10	1-0
Titans score 20 points	80-30	2-0
Titans score 30 points	35-5	1-0
Titans allow <20 points	63-13	1-1
Titans allow <10 points	13-0	
Titans net 300 yards	73-44	1-2
Opponents net <300 yard	ds 48-10	1-2
Titans commit 0 turnover	s 31-9	
Titans force 2 turnovers	64-22	

WINNING AT HOME

Since the midway point of the 2016 season, the Titans have been one of the NFL's most successful teams at home. In that time, the Titans have won 22 of their 30 games at Nissan Stadium.

In 2018, the Titans won six games and lost twice at Nissan Stadium. They followed that with a 4-4 home record in 2019.

Since the weekend of their 2016 home victory over the Jaguars (Oct. 27, 2016), the Titans' winning percentage in home games is one of the highest in the NFL.

Highest winning percentage in home games (regular season) since Week 8 of 2016 (Oct. 27, 2016):

Tea	m	Wins	Losses	Ties	Win Pct
1.	New England Patriots	25	5	0	.833
2.	Baltimore Ravens	25	7	0	.781
3.	New Orleans Saints	24	8	0	.750
4.	Tennessee Titans	22	8	0	.733
5.	Kansas City Chiefs	23	9	0	.719
6.	Green Bay Packers	21	8	1	.717
7.	Pittsburgh Steelers	22	9	0	.710
8.	Dallas Cowboys	22	10	0	.688
9.	Philadelphia Eagles	20	10	1	.661
10.	Seattle Seahawks	21	11	0	.656

GAME PREVIEW

On Sept. 17, the Titans announced that Nissan Stadium will open at limited capacity beginning with the Oct. 4 Titans home game against the Pittsburgh Steelers. The three October home games will gradually increase in capacity with the goal of reaching a fixed capacity for the remaining games in November and December.

FANS RETURN TO NISSAN STADIUM

The Oct. 4 game will be open to season ticket members up to 10 percent of the stadium's capacity, which is roughly 7,000 fans in the lower bowl and club levels. The next October home game (Oct. 11) will allow 12.5 percent and the third (Oct. 18) 15 percent. For November until the end of the season, capacity could reach 21 percent, which is the maximum capacity the facility can accommodate under current CDC guidelines. Outside of the seating bowl, suites will operate at a limited capacity.

"We are thrilled to welcome fans back to Nissan Stadium and can't thank Mayor Cooper and the Metro Nashville Public Health Department enough for their collaboration in making this possible," said Titans President and CEO Burke Nihill. "The health and safety of our fans, players and staff remains our top priority and we felt like a gradual capacity plan was the right call, knowing that we may need to be flexible as time goes on. We feel confident that our Safe Stadium Plan will give everyone a safe and comfortable experience as they return to our gates."

Detailed information on the Safe Stadium Plan can be found at www.tennesseetitans.com/safestadium. Key components include:

- · Socially-distant seating pods accommodating parties of one to a maximum of six people
- Mobile ticketing and parking, to eliminate physical contact while scanning passes
- · Mandatory face coverings at all times, except when actively eating or
- · Over 300 hand sanitizing stations throughout the stadium
- · Individually-wrapped food items at concession stands
- · Elimination of all smoking and vaping areas in the facility
- · Health screenings and personal protective equipment for all Nissan Stadium employees
- · A comprehensive cleaning plan during events for bathrooms and near concession areas

Fans will be asked to arrive early and head straight to the gates after they arrive. After consulting with local and national health experts, there will be no tailgating or pregame activities allowed outside of the stadium. The stadium will have dedicated security crews throughout Nissan Stadium to enforce all Safe Stadium policies.



TITANS ROSTER BREAKDOWN

On the Titans' 53-man roster (as of Sept. 27), there are 24 offensive players, 26 defensive players and three specialists. Seventeen of the 53 players were added to the roster since the end of the 2019 campaign.

The following is a closer breakdown of the 53-man roster (as of Sept. 27, 2020):

ears in NFL (including 2020):
15th	2
13th	1
12th	0
11th	1
10th	0
9th	5
8th	1
7th	5
6th	5
5th	6
4th	3
3rd	7
2nd	9
1st	2
Rookie	6

By Age (roster as of the first regular season game, Sept. 14, 2020)-

·=·/.	
20-24	17
25-28	22
29-32	11
33+	3

By Position:

Week 6: Titans vs. Texans

ILB	5
OLB	5
OL	9
CB	6
DL	6
WR	5
S	4
TE	4
RB/FB	4
Specialists	3
QB	2

y Draft Round:	
First Round	9
Second Round	7
Third Round	4
Fourth Round	5
Fifth Round	5
Sixth Round	1
Seventh Round	3
Undrafted	17

First-Round Draft Picks:

DL Jefferv Simmons (2019) ILB Rashaan Evans (2018) WR Corey Davis (2017) OLB Vic Beasley Jr. (2015) OLB Jadeveon Clowney (2014) T Taylor Lewan (2014) S Kenny Vaccaro (2013) QB Ryan Tannehill (2012) CB Johnathan Joseph (2006)

OLB Vic Beasley (2016)

Pro Bowl Seasons:

CB Malcolm Butler (2015-16) S Kevin Byard (2017) OLB Jadeveon Clowney (2016-K Stephen Gostkowski (2008, 2013-15) RB Derrick Henry (2019) CB Johnathan Joseph (2011-12) P Brett Kern (2017-19) T Taylor Lewan (2016-18) QB Ryan Tannehill (2019)

Super Bowl Victories:

CB Malcolm Butler (2014, 2016) K Stephen Gostkowski (2014, 2016, 2018)

Drafted by the Titans: 18 New players in 2020: 17 Oldest player:

K Stephen Gostkowski (1/28/84) Youngest player: CB Kristian Fulton (9/3/98)

Tallest player: OL Dennis Kelly (6-8) Shortest player: WR Kalif Raymond (5-8)

States that produced the most current Titans (high school location):

California - 8 (Jayon Brown, Matt Dickerson, Jamil Douglas, Nick Dzubnar, Jeremy McNichols, Daniel Munyer, Ty Sambraillo, Geoff Swaim)

Georgia - 5 (Vic Beasley Jr., Kevin Byard, Isaiah Mack, Chris Milton, Kalif

Florida - 5 (Darrynton Evans, Derrick Henry, Chris Jackson, Jonnu Smith, Nick Westbrook-Ikhine)

Texas - 5 (Aaron Brewer, Joshua Kalu, Derick Roberson, Ryan Tannehill, Kenny Vaccaro)

Universities that produced the most current Titans:

Alabama, Boise State, Clemson, Indiana, Nebraska, Penn State, South Carolina, Texas, Toledo, UCLA (tie) - 2

TITANS/OILERS ALL-TIME RECORD

	W	L	Т	
Regular Season:	444	470	6	
Home	255	203	2	
Road	189	267	4	
As Titans (1999-present)	177	163	0	
As Oilers (1960-1998)	267	307	6	
Postseason:	17	21	0	
Home	6	5	0	
Road	11	15	0	
Super Bowl (XXXIV)	0	1	0	
As Titans (1999-present)	8	8	0	
As Oilers (1960-1998)	9	13	0	

All-time playoff appearances by the Oilers/Titans: 1960, 1961, 1962, 1967, 1969, 1978, 1979, 1980, 1987, 1988, 1989, 1990, 1991, 1992, 1993, 1999, 2000, 2002, 2003, 2007, 2008, 2017, 2019

All-time division titles by the Oilers/Titans: 1960, 1961, 1962, 1967, 1991, 1993, 2000, 2002, 2008

FOUR CONSECUTIVE WINNING SEASONS

In 2019, the Titans recorded their fourth season with a winning record in four seasons since Jon Robinson was hired as general manager.

In the "Titans era" (1999-present), it marks the first time the team has had as many as three consecutive winning campaigns.

With 9-7 records every season from 2016 through 2019, the Titans own the fourth-longest active streak of winning seasons in the NFL through 2019. Only the New England Patriots (19), Seattle Seahawks (eight) and Kansas City Chiefs (seven) have longer streaks.

Most current consecutive winning seasons (through 2019):

Tea	ım	Total	Seasons
1.	New England Patriots	19	2001-2019
2.	Seattle Seahawks	8	2012-2019
3.	Kansas City Chiefs	7	2013-2019
4.	Tennessee Titans	4	2016-2019
5.	New Orleans Saints	3	2017-2019
	Baltimore Ravens	3	2017-2019
	Philadelphia Eagles	3	2017-2019
	Los Angeles Rams	3	2017–2019

WINNING IN THE AFC SOUTH

From 2017 through 2019, the Titans were 11-7 in games versus AFC South opponents. Their .611 winning percentage was the best in the division during that time period.

The Titans finished the 2017 regular season with a 5-1 record in the AFC South, giving them their second-best divisional record since the formation of the AFC South in 2002. In 2018 and 2019, the Titans went 3-3 within the division.

Best division winning percentage in the AFC South from 2017–2020:

Tea	m	Wins	Losses	Ties	Win %
1.	Tennessee Titans	12	7	0	.632
2.	Houston Texans	10	9	0	.526
3.	Indianapolis Colts	9	10	0	.474
4.	Jacksonville Jaguars	8	13	0	.381

Best final division records for the Titans since the AFC South was formed in 2002:

Sea	ason	Wins	Losses	Win %	
1.	2002	6	0	1.000	
2.	2017	5	1	.833	
3.	2008	4	2	.667	
	2003	4	2	.667	
	2006	4	2	.667	
	2007	4	2	.667	
7.	2019	3	3	.500	
	2018	3	3	.500	
	2011	3	3	.500	

YARDS PER PLAY IN 2019

The 2019 Titans finished the season with 5.805 total vards on 949 total plays. Their average of 6.12 yards per play was the fourth-best in the NFL.

The Titans' 6.12 yards per play was the franchise's best finish since 1990 (6.18).

Highest average yards per play in 2019:

Week 6: Titans vs. Texans

Tea	m	Yards Per Play
1.	Dallas Cowboys	6.46
2.	Kansas City Chiefs	6.22
3.	Baltimore Ravens	6.13
4.	Tennessee Titans	6.12
5.	San Francisco 49ers	6.02
6.	New Orleans Saints	5.92
7.	Los Angeles Chargers	5.90
8.	Oakland Raiders	5.88
9.	Tampa Bay Buccaneer	s 5.86
10.	Minnesota Vikings	5.83

TOUCHDOWNS IN 2019

The Titans tied for third in the NFL in 2019 with 54 total touchdowns. The Titans' 2019 touchdown total ranked second all-time for the franchise behind only the 1961 club, which had 66 touchdowns.

Most touchdowns in 2019:

Tea	m	Total Touchdowns
1.	Baltimore Ravens	64
2.	San Francisco 49ers	56
3.	Tennessee Titans	54
	Tampa Bay Buccaneers	54
5.	New Orleans Saints	52
6.	Kansas City Chiefs	50
7.	Dallas Cowboys	49
	Seattle Seahawks	49
	New England Patriots	49
10.	Minnesota Vikings	47

SCORING DEFENSE, 2018-20

The Titans defense allowed 18.9 points per game in 2018, which was the third-best average in the NFL. It was the Titans' lowest average points allowed since 2008 (14.6). The Titans surrendered 21 or fewer points in 10 of their 16 games in 2018.

Since the beginning of the 2018 campaign, the Titans have allowed the fourth-fewest points in the NFL.

Fewest points allowed per game from 2018-2020:

Tear	m	Points Allowed/Game	
1.	Baltimore Ravens	17.4	
2.	New England Patri-ots	17.8	
3.	Chicago Bears	18.4	
4.	Tennessee Titans	20.1	
5.	Pittsburgh Steelers	20.8	
6.	Buffalo Bills	20.9	
7.	Denver Broncos	21.2	
8.	Minnesota Vikings	21.5	
9.	Los Angeles Chargers	21.6	
10.	Indianapolis Colts	21.8	

THIRD-DOWN DEFENSE IN 2019

In 2019, the Titans defense limited opponents to 74 conversions on 204 attempts on third down. The Titans defense ranked eighth in the NFL on third down with a 36.3 percentage.

In the combined first two seasons with **Mike Vrabel** as head coach from 2018–2019, the Titans defense ranked seventh in the NFL with a third-down percentage of 36.4 (149 of 409).

Top third-down defenses in 2019:

				Opp. 3ra	
Opp	ponent	Conversions	Attempts	Down Pct.	
1.	New England Patriots	47	195	24.1	
2.	San Francisco 49ers	64	192	33.3	
	Dallas Cowboys	67	201	33.3	
4.	Philadelphia Eagles	70	205	34.1	
5.	Tampa Bay Buccaneer	rs 75	218	34.4	
6.	New Orleans Saints	73	210	34.8	
7.	Buffalo Bills	76	212	35.8	
8.	Tennessee Titans	74	204	36.3	
9.	Pittsburgh Steelers	76	209	36.4	
	Chicago Bears	76	209	36.4	

LEAST PENALIZED TEAMS FROM 2018-2020

Under head coach **Mike Vrabel**, who was named to his current post in 2018, the Titans have been one of the NFL's least penalized teams.

From 2018-19, the Titans were called for the second-fewest total penalties in the NFL—181 total penalties.

In 2018, the Titans were called for only 82 penalties, leading the NFL and setting a team record for the lowest number in a 16-game season (since 1978, excluding strike-shortened 1982 and 1987 seasons). They received no more than four penalties in nine of their 16 games. The previous franchise record for fewest penalties in a 16-game season was 84 by the 1983 Oilers.

Fewest total penalties from 2018-2020:

Tea	m	Penalties
1.	New England Patriots	198
2.	Tennessee Titans	200
3.	Carolina Panthers	210
4.	Minnesota Vikings	212
5.	Miami Dolphins	223
6.	Green Bay Packers	227
7.	New York Giants	228
8.	Indianapolis Colts	230
9.	Philadelphia Eagles	231
10.	Los Angeles Rams	232

TURNOVER DIFFERENTIAL

The Titans currently stand in first place in the NFL with a plus-eight turnover differential in 2020. They have a total of nine takeaways and one giveaway.

Highest turnover differential in 2020:

Tea	ım	Takeaways	Giveaways	Differential
1.	Tennessee Titans	9	1	+8
2.	Cleveland Browns	12	6	+6
	Seattle Seahawks	10	4	+6
4.	Kansas City Chiefs	8	3	+5
	Baltimore Ravens	10	5	+5
6.	Indianapolis Colts	9	5	+4
7.	Carolina Panthers	8	5	+3
	Pittsburgh Steelers	7	4	+3
	Miami Dolphins	8	5	+3
	Green Bay Packers	3	0	+3

WINNING CLOSE GAMES

The Titans won their first three games of 2020 by a total of six points—a 16-14 victory at Denver followed by a 33-30 win against the Jaguars and a 31-30 win at Minnesota.

In 2019, with **Ryan Tannehill** piloting the offense, they earned a pair of three-point wins: 23-20 over the Los Angeles Chargers (Oct. 20) and 35-32 against the Kansas City Chiefs (Nov. 10).

Their five total wins in games decided by three points or less since the start of 2019 ties them with Houston and Seattle for the most in the NFL.

Most wins in games decided by three points or less, 2019-2020:

Tea	ım	Wins	
1.	Tennessee Titans	5	
	Houston Texans	5	
	Seattle Seahawks	5	
3.	New Orleans Saints	4	
4.	Buffalo Bills	3	
	San Francisco 49ers	3	
	Chicago Bears	3	
	Detroit Lions	3	
	Indianapolis Colts	3	
9.	(several tied)	2	

TITANS REBOUND AFTER 2-4 START

After winning their 2019 regular season opener at Cleveland (Sept. 8), the Titans dropped four of their next five games to begin the season with a 2-4 record. From that point forward, they won nine of their last 13 games, including playoffs.

Since the NFL went to its current playoff format in 1990, 345 teams have gone 2-4 or worse in their first six games of a season. From that group, the Titans became the 21st team to earn a postseason berth.

Their wild card victory over the Patriots made the Titans the 10th team to win a playoff game and the 11th team to advance to the divisional round after faring no better than 2-4 in their first six games.

A week later, the Titans became the third such team to advance to the conference championship, joining the 2002 Titans (2-4) and the 1996 Jacksonville Jaguars (2-4).

As a franchise, the Titans/Oilers have advanced to the divisional round or beyond three times following a 2-4 or worse start through six games. In addition to the 2019 squad and the 2002 club, the 1993 Oilers went to the divisional round with a first-round bye.

NFL teams that advanced to the divisional playoff round and beyond after going 2-4 or worse in their first six regular season games, 1990–2019:

		First	Final Reg.	Advanced
Team	Season	6 Games	Season W-L	To (Round)
Tennessee Titans	2019	2-4	9-7	Conference
Indianapolis Colts	2018	1-5	10-6	Divisional
Seattle Seahawks	2015	2-4	10-6	Divisional
Kansas City Chiefs	2015	1-5	11-5	Divisional
Denver Broncos	2011	2-4	8-8	Divisional
Tennessee Titans	2002	2-4	11-5ª	Conference
New York Jets	2002	2-4	9-7	Divisional
Minnesota Vikings	1999	2-4	10-6	Divisional
Jacksonville Jaguars	1996	2-4	9-7	Conference
Houston Oilers	1993	2-4	12-4 ^b	Divisional
San Diego Chargers	1992	2-4	11-5	Divisional

a - First-round bye: b - First-round bye





TITANS OUARTERBACKS

Week 6: Titans vs. Texans

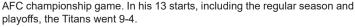
No.	Name	Ht	Wt	Exp	College
17	Tannehill, Ryan	6-4	217	9	Texas A&M
5	Woodside, Logan	6-1	213	1	Toledo

#17 - QB RYAN TANNEHILL

6-4, 207, 9th Year (2nd with Titans), Texas A&M Click for complete bio

Quarterback Ryan Tannehill is in his ninth NFL season and his second campaign with the Titans in 2020. He received a multi-year contract extension during the 2020 offseason.

In 2019, Tannehill took control as the team's starting quarterback in Week 7 and subsequently led the Titans to the playoffs and an appearance in the



Tannehill set single-season franchise records and led the NFL with a 117.5 passer rating and a passing average of 9.6 yards per attempt. His passer rating was the fourth-highest figure in NFL history among qualifiers. Additionally, he set a club record and placed third in the NFL with a 70.3 completion percentage.

Tannehill was named AFC Offensive Player of the Month for December 2019 and was named to his first career Pro Bowl. He also won the Associated Press Comeback Player of the Year Award.

Originally a first-round selection (eighth overall) by the Miami Dolphins in the 2012 NFL Draft, Tannehill was acquired by the Titans in a trade with the Dolphins on March 15, 2019. The Titans sent a 2019 seventh-round pick and a 2020 fourth-round selection to Miami in exchange for Tannehill and a 2019 sixth-rounder.

Over his seven seasons in Miami, he started 88 games, threw for 20,434 yards and 123 touchdowns, and rushed for 1,210 yards and six scores. When he left Miami, he ranked second in franchise history behind Chad Pennington in both career completion percentage (62.8) and career passer rating (87.0). He authored 13 game-winning drives for the Dolphins.

During the first four seasons of his career (2012-15), Tannehill's passing vardage total—15,460 yards—was the third highest mark in NFL history, behind only Peyton Manning and Dan Marino. Tannehill's two 4,000-yard passing seasons (2015 and 2014) were the only ones recorded by a Dolphins quarterback other than Marino (six times). The Dolphins reached the playoffs in 2016, breaking an eight-year postseason drought.

A native of Big Spring, Texas, Tannehill attended Texas A&M, where he earned honorable mention All-America honors as a senior. He played both quarterback and wide receiver, passing for 5,450 yards and 42 touchdowns and adding 112 receptions for 1,596 yards and 10 scores.

2020 Notes:

- > At Denver (9/14), opened the season on Monday Night Football with a 97.9 passer rating after completing 29 of 43 passes for 249 yards with two touchdowns and no interceptions. He also rushed for 14 yards on three attempts. He registered his 17th career game-winning drive and his fourth as a member of the Titans. On the team's final drive, which ended with the go-ahead 25-yard field goal by Stephen Gostkowski, Tannehill completed five of seven attempts for 40 yards. His two touchdown passes included a one-yard pass to tight end MyCole Pruitt in the second quarter and a one-yard touchdown toss to tight end Jonnu Smith in the fourth quarter. He extended his streak to 11 consecutive regular season games with at least one touchdown pass and extended his streak to eight consecutive regular season games with at least two touchdown passes. His 43 passing attempts were his most in a game since Sept. 18, 2016 (45 vs. New England).
- > Against Jacksonville (9/20), registered his 100th career start in the regular season and recorded a 145.7 passer rating—the seventh best single-game passer rating in franchise history (minimum 20 attempts)by completing 18 of 24 attempts for 239 yards with four touchdowns and

no interceptions. It was the best passer rating for the club since Marcus Mariota's 149.8 against Green Bay on Nov. 13, 2016. It was Tannehill's second-highest career passer rating in a game with a minimum of 20 attempts, topped only by his 155.3 against the Oakland Raiders on Sept. 23, 2018. He tied his career high with four touchdown passes, becoming the first Titans quarterback with four or more touchdown passes in a game since Mariota's 2016 performance against Green Bay. Tannehill's four touchdown passes against the Jaguars included a 13-yard pass to tight end Jonnu Smith and a nine-yard strike to wide receiver Corey Davis in the first quarter, a four-yard touchdown to Smith in the second quarter, and finally an 18-yard toss to wide receiver Adam Humphries in the third quarter. He registered his 18th career game with three or more touchdown passes and reached 150 career touchdown passes on his third touchdown pass of the day. He extended his career-best streak and set a franchise record with his ninth consecutive regular season game with at least two touchdown passes. Marcus Mariota established the previous team record with eight consecutive games in 2016 with two touchdown passes. He also extended his streak to 12 consecutive regular season games with at least one touchdown pass, the longest streak by a Titans quarterback since Steve McNair set the franchise record from 2001 to 2002 with 23 consecutive games with a touchdown pass. He posted his NFL-high 10th game with at least two touchdown passes and no interceptions since he stepped into the starting lineup for the Titans in Week 7 of 2019, including the regular season and postseason. Tannehill owns 27 such games in his career. He registered his 18th career game-winning drive and his fifth as a member of the Titans.

- > At Minnesota (9/27), completed 23 of 37 passes for 321 yards with one interception. He registered his 20th career 300-yard passing game and his first of 2020. He had three passes of more than 35 yards: a 44-yard completion to Kalif Raymond during the opening series, a 38-yard strike to Corey Davis in the third guarter and a 61-yard bomb to Raymond in the third quarter. He became the first NFL quarterback since Matt Ryan in 2015 with a game-winning drive in each of his team's first three games of a season, logging his 19th career game-winning drive and his sixth as a member of the Titans. He led the offense to eight total scoring drives, including five scoring drives in the second half.
- Against Buffalo (10/13), completed 21 of 28 passes (75.0 percent) for 195 yards with three touchdowns and no interceptions. His passer rating of 129.3 was the ninth-best single-game mark of his career (minimum 20 attempts). He added 42 rushing yards, including a 10-yard rushing touchdown in the second quarter and a 23-yard run for a first down in the fourth quarter. He recorded the second game of his career with at least three passing touchdowns and at least one rushing touchdown, matching what he achieved as a member of the Miami Dolphins against the Denver Broncos on Nov. 23, 2014. His three touchdown passes included a 16-yard pass to A.J. Brown on his first attempt of the game, a four-yard touchdown pass to Jonnu Smith in the third quarter and a seven-yard toss to Smith in the fourth quarter.

TEAM SINGLE-GAME PASSER RATING

On Sept. 20, 2020, Ryan Tannehill recorded a 145.7 passer rating against the Jacksonville Jaguars. It qualified as the seventh best singlegame passer rating in franchise history (minimum 20 attempts). He completed 18 of 24 attempts for 239 yards with four touchdowns and no interceptions. It was Tannehill's second-highest career passer rating in a game with a minimum of 20 attempts, topped only by his 155.3 as a member of the Miami Dolphins against the Oakland Raiders on Sept. 23,

Highest single-game passer ratings in franchise history (min. 20 attempts):

Play	/er	Opp	Date	Att	Cmp	Yds	TD	Int	Rtg
1.	Chris Chandler	at Cin	9/24/95	26	23	352	4	0	158.3
2.	Marcus Mariota	GB	11/13/16	26	19	295	4	0	149.8
3.	Marcus Mariota	Jax	10/27/16	22	18	270	2	0	148.1
4.	Marcus Mariota	at Hou	11/26/18	23	22	303	2	0	147.7
5.	Steve McNair	Hou	10/12/03	27	18	421	3	0	146.8
6.	Warren Moon	at Cle	11/18/90	32	24	322	5	0	146.1
7.	Ryan Tannehill	Jax	9/20/20	24	18	239	4	0	145.7
8.	Warren Moon	Buf	11/26/90	22	16	300	2	0	145.1
9.	Chris Chandler	Den	11/26/95	26	18	280	3	0	143.1
10.	Warren Moon	Mia	10/1/89	23	19	254	2	0	141.7

Tannehill's 2020 Game-by-Game Statistics:																			
		_		P	assing											R	ushing		
Date/Opp W-L	G/S	Att	Cmp	Pct	Yds	Yd/Att	TD	TD%	Int	Int%	Lg	Sack	Lost	Rate	Att	Yds	Avg	Lg	TD
9/14 at Den W	QB	43	29	67.4	249	5.8	2	4.7	0	0.0	23	1	2	97.9	3	14	4.4	11	0
9/20 vs. Jax W	QB	24	18	75.0	239	10.0	4	16.7	0	0.0	63	1	8	145.7	4	12	3.0	8	0
9/27 at Min W	QB	37	23	62.2	321	8.7	0	0.0	1	2.7	61	1	11	78.8	4	9	2.3	10	0
10/13 vs. Buf W	QB	28	21	75.0	195	7.0	3	10.7	0	0.0	20	0	0	129.3	4	42	10.5	23	1
10/18 vs. Hou																			
10/25 vs. Pit																			
11/1 at Cin																			
11/8 vs. Chi																			
11/12 vs. Ind																			
11/22 at Bal																			
11/29 at Ind																			
12/6 vs. Cle																			
12/13 at Jax																			
12/19-20 vs. Det																			
12/27 at GB																			
1/3 at Hou																			

Tannehill's Career Regular Season Statistics (2012-18 with Miami):

						assing			,								R	ushing		
Year	G	S	Att	Cmp	Pct	Yds	Yd/Att	TD	TD%	Int	Int%	Lg	Sack	Lost	Rate	Att	Yds	Avg	Lg	TD
2012	16	16	484	282	58.3	3,294	6.8	12	2.5	13	2.7	80	35	234	76.1	49	211	4.3	31	2
2013	16	16	588	355	60.4	3,913	6.7	24	4.1	17	2.9	67	58	399	81.7	40	238	6.0	48	1
2014	16	16	590	392	66.4	4,045	6.9	27	4.6	12	2.0	50	46	337	92.8	56	311	5.6	40	1
2015	16	16	586	363	61.9	4,208	7.2	24	4.1	12	2.0	54	45	420	88.7	32	141	4.4	28	1
2016	13	13	389	261	67.1	2,995	7.7	19	4.9	12	3.1	74	29	216	93.5	39	164	4.2	18	1
2017	0	0						Ir	njured F	Reserv	/e									
2018	11	11	274	176	64.2	1,979	7.2	17	6.2	9	3.3	75	35	279	92.7	32	145	4.5	20	0
2019	12	10	286	201	70.3	2,742	9.6	22	7.7	6	2.1	91	31	212	117.5	43	185	4.3	25	4
2020	4	4	132	91	68.9	1,004	7.6	9	6.8	1	8.0	63	3	21	110.8	15	77	5.1	23	1
Totals	104	102	3,329	2,121	63.7	24,180	7.3	154	4.6	82	2.5	91	282	2,118	90.6	306	1,472	4.8	48	11

Tannehill's Career Postseason Statistics:

					Pa	assing											R	ushing		
Year	G	S	Att	Cmp	Pct	Yds	Yd/Att	TD	TD%	Int	Int%	Lg	Sack	Lost	Rate	Att	Yds	Avg	Lg	TD
2016	0	0	0	0	-	0	-	0	-	0	-	-	0	0	-	0	0	-	-	0
2019	3	3	60	36	60.0	369	6.2	5	8.3	1	1.7	45	5	40	98.5	13	35	2.7	9	1
Totals	3	3	60	36	60.0	369	6.2	5	8.3	1	1.7	45	5	40	98.5	13	35	2.7	9	1

Tannehill's Regular Season Single-Game Highs:

Attempts - 58 at N.Y. Jets (11/29/15)

Completions - 35 vs. Minnesota (12/21/14)

Passing Yards - 431 at Arizona (9/30/12)

Touchdown Passes - 4 (Three times, last vs. Jacksonville, 9/20/20)

Long Completion - 91t at Oakland (12/8/19)

Completion Percentage - 79.3 vs. L.A. Chargers (10/20/19)

Passer Rating - 155.3 vs. Oakland (9/23/18)

Rushing Attempts - 8 (Twice, last at N.Y. Jets 9/16/18)

Rushing Yards - 56 at Pittsburgh (12/8/13)

Long Rush - 48 at Pittsburgh (12/8/13)

Rushing Touchdowns - 2 vs. Jacksonville (11/24/19)

Tannehill's Playoff Single-Game Highs:

Attempts - 31 at Kansas City (1/19/20)

Completions - 21 at Kansas City (1/19/20)

Passing Yards - 209 at Kansas City (1/19/20)

Touchdown Passes - 2 (Twice, last at Kansas City, 1/19/20)

Long Completion - 45t at Baltimore (1/11/20)

Completion Percentage - 67.7 at Kansas City (1/19/20)

Passer Rating - 108.1 at Kansas City (1/19/20)

Rushing Attempts - 6 at Baltimore (1/11/20)

Rushing Yards - 13 at Baltimore (1/11/20)

Long Rush - 9 at Baltimore (1/11/20)

Rushing Touchdowns - 1 at Baltimore (1/11/20)



2019 NFL PASSING LEADERS

Rvan Tannehill led the NFL in 2019 with a 117.5 passer rating and a 9.6-yard passing average. He also placed third in completion percentage (70.3) and second in touchdown percentage (7.7).

Tannehill became the organization's only quarterback other than Steve McNair in 2003 to lead the NFL in passer rating. New Orleans' Drew Brees finished in second place behind Tannehill with a 116.3 passer rating.

Highest passer rating in 2019 (qualifiers only):

Play	/er	Team	Passer Rating
1.	Ryan Tannehill	Tennessee Titans	117.5
2.	Drew Brees	New Orleans Saints	116.3
3.	Lamar Jackson	Baltimore Ravens	113.3
4.	Kirk Cousins	Minnesota Vikings	107.4
5.	Russell Wilson	Seattle Seahawks	106.3
6.	Matthew Stafford	Detroit Lions	106.0
7.	Patrick Mahomes	Kansas City Chiefs	105.3
8.	Jimmy Garoppolo	San Francisco 49ers	102.0
9.	Derek Carr	Oakland Raiders	100.8
10.	Dak Prescott	Dallas Cowboys	99.7

Highest completion percentage in 2019 (qualifiers only):

Player		Team	Comp. Pct.
1.	Drew Brees	New Orleans Saints	74.3
2.	Derek Carr	Oakland Raiders	70.4
3.	Ryan Tannehill	Tennessee Titans	70.3
4.	Kirk Cousins	Minnesota Vikings	69.1
	Jimmy Garoppolo	San Francisco 49ers	69.1
6.	Deshaun Watson	Houston Texans	67.3
7.	Matt Ryan	Atlanta Falcons	66.2
8.	Russell Wilson	Seattle Seahawks	66.1
	Lamar Jackson	Baltimore Ravens	66.1
10.	Philip Rivers	Los Angeles Chargers	66.0

Highest passing average in 2019 (yards per attempt; qualifiers only):

Pla	yer	Team	Yards/Att.	
1.	Ryan Tannehill	Tennessee Titans	9.6	
2.	Matthew Stafford	Detroit Lions	8.6	
3.	Jimmy Garoppolo	San Francisco 49ers	8.4	
4.	Patrick Mahomes	Kansas City Chiefs	8.3	
5.	Dak Prescott	Dallas Cowboys	8.2	
	Jameis Winston	Tampa Bay Buccaneers	8.2	
7.	Kirk Cousins	Minnesota Vikings	8.1	
8.	Russell Wilson	Seattle Seahawks	8.0	
9.	Derek Carr	Oakland Raiders	7.9	
	Drew Brees	New Orleans Saints	7.9	

Highest touchdown percentage in 2019 (qualifiers only):

Pla	yer	Team	TD Pct.	
1.	Lamar Jackson	Baltimore Ravens	9.0	
2.	Ryan Tannehill	Tennessee Titans	7.7	
3.	Drew Brees	New Orleans Saints	7.1	
4.	Matthew Stafford	Detroit Lions	6.5	
5.	Russell Wilson	Seattle Seahawks	6.0	
6.	Kirk Cousins	Minnesota Vikings	5.9	
7.	Jimmy Garoppolo	San Francisco 49ers	5.7	
8.	Patrick Mahomes	Kansas City Chiefs	5.4	
9.	Jameis Winston	Tampa Bay Buccaneers	5.3	
	Deshaun Watson	Houston Texans	5.3	

SINGLE-SEASON FRANCHISE RECORDS

Ryan Tannehill's 2019 regular season totals included 2,742 yards, 22 touchdowns and six interceptions on 201-of-286 passing. His passer rating of 117.5 ranked first in the NFL.

Tannehill set three of the franchise's major single-season passing records. He established new benchmarks for passer rating, completion percentage (70.3) and passing average (9.6).

Steve McNair established the franchise's single-season record with a passer rating of 100.4 in 2003, his MVP season. Marcus Mariota set the completion percentage mark for the club in 2018, completing 68.9 percent of his passes. For passing average (yards per attempt), George Blanda held the team record since 1961, the franchise's second season, when he averaged 9.2 yards per pass.

Single-season passer rating leaders, franchise history:

Week 6: Titans vs. Texans

Player		Season	Rating	
1.	Ryan Tannehill	2019	117.5	
2.	Steve McNair	2003	100.4	
3.	Warren Moon	1990	96.8	
4.	Marcus Mariota	2016	95.6	
5.	Marcus Mariota	2018	92.3	

Single-season completion percentage leaders, franchise history:

Player		Season	Comp Pct	
1.	Ryan Tannehill	2019	70.3	
2.	Marcus Mariota	2018	68.9	
3.	Cody Carlson	1992	65.6	
4.	Warren Moon	1992	64.7	
5.	Ken Stabler	1980	64.1	

Single-season passing average leaders (yards per attempt), franchise history:

Pla	yer	Season	Yards/Att	
1.	Ryan Tannehill	2019	9.6	
2.	George Blanda	1961	9.2	
3.	Steve McNair	2003	8.0	
	Warren Moon	1990	8.0	
5.	Warren Moon	1988	7.9	

SEASON GAMES WITH A 130 RATING

Ryan Tannehill registered a total of six single-game passer ratings of 130 or greater in only 10 starts during the 2019 regular season. He tied Seattle's Russell Wilson with the most such performances in 2019 and also tied for the most by any NFL starting quarterback in any season since 1960. Green Bay's Aaron Rodgers (2011) and Dallas' Tony Romo (2014) are the only other quarterbacks to accomplish the feat.

In franchise history, former Oilers quarterback Chris Chandler previously had the most season games with a 130-plus passer rating, with four in 1995.

Most starts by a quarterback with a passer rating of 130.0 or greater, 1960-2019:

Pla	yer	Season	Team	Games
1.	Ryan Tannehill	2019	Tennessee Titans	6
	Russell Wilson	2019	Seattle Seahawks	6
	Tony Romo	2014	Dallas Cowboys	6
	Aaron Rodgers	2011	Green Bay Packers	6
5.	Lamar Jackson	2019	Baltimore Ravens	5
	Kirk Cousins	2019	Minnesota Vikings	5
	Matt Ryan	2016	Atlanta Falcons	5
	Aaron Rodgers	2014	Green Bay Packers	5
	Peyton Manning	2013	Denver Broncos	5
	Steve Young	1993	San Francisco 49ers	5
	Joe Montana	1989	San Francisco 49ers	5

TennesseeTitans.com/Media

CONSECUTIVE GAMES WITH A 130 RATING

During the 2019 campaign, Ryan Tannehill produced a streak of four consecutive games with a passer rating greater than 130. The run included a 133.9 passer rating against the Kansas City Chiefs (Nov. 10), a 155.8 against the Jacksonville Jaguars (Nov. 24), a 131.2 at the Indianapolis Colts (Dec. 1) and a 140.4 at the Oakland Raiders (Dec. 8).

In franchise history, no quarterback prior to Tannehill had ever produced four consecutive starts with a passer rating of 100 or better (minimum 10 attempts per game). Marcus Mariota (2016) was the most recent of six Titans/Oilers signal callers to do so for three games before Tannehill.

Most consecutive games in a single season with a 100 passer rating, franchise history (minimum 10 attempts each game):

Pla	yer	Dates	Games	
1.	Ryan Tannehill	Nov. 10-Dec. 8, 2019	4	
2.	Marcus Mariota	Nov. 13-Nov. 27, 2016	3	
	Ryan Fitzpatrick	Nov. 10-Nov. 24, 2013	3	
	Steve McNair	Dec. 2-Dec. 16, 2001	3	
	Warren Moon	Oct. 22-Nov. 5, 1989	3	
	Dan Pastorini	Nov. 11-Nov. 22, 1979	3	
	George Blanda	Dec. 3-Dec. 17, 1961	3	

Tannehill joined Russell Wilson (2015) and John Hadl (1973) as the only players in NFL history to register four consecutive games with a minimum of 10 pass attempts and a passer rating of at least 130.

Most consecutive games in a single season with a 130 passer rating, NFL history (minimum 10 attempts each game):

Player		Team	Dates	Games
1.	Ryan Tannehill	Tennessee	Nov. 10-Dec. 8, 2019	4
	Russell Wilson	Seattle	Nov. 22-Dec. 13, 2015	4
	John Hadl	L.A. Rams	Sept. 16-Oct. 7, 1973	4
4.	(several tied)			3

SINGLE-SEASON NFL LEADERS

Ryan Tannehill established the fourth-highest single-season passer rating in NFL history in 2019. His 117.5 passer rating is surpassed in league annals by only Aaron Rodgers' 122.5 passer rating in 2011, Peyton Manning's 121.1 in 2004 and Nick Foles' 119.2 in 2013.

Meanwhile, his 9.6-yard passing average tied for eighth in NFL annals.

NFL all-time single-season passer rating leaders:

Play	yer	Team	Season	Rating
1.	Aaron Rodgers	Green Bay Packers	2011	122.5
2.	Peyton Manning	Indianapolis Colts	2004	121.1
3.	Nick Foles	Philadelphia Eagles	2013	119.2
4.	Ryan Tannehill	Tennessee Titans	2019	117.5
5.	Tom Brady	New England Patriots	2007	117.2
6.	Matt Ryan	Atlanta Falcons	2016	117.1
7.	Drew Brees	New Orleans Saints	2019	116.3
8.	Drew Brees	New Orleans Saints	2018	115.7
9.	Peyton Manning	Denver Broncos	2013	115.1
10.	Patrick Mahomes	Kansas City Chiefs	2018	113.8

NFL all-time single-season passing average leaders:

Play	yer	Team	Season	Yds/Att
1.	Sid Luckman	Chicago Bears	1943	10.9
2.	Otto Graham	Cleveland Browns	1953	10.6
3.	Otto Graham	Cleveland Browns	1947	10.2
4.	Norm Van Brocklin	Los Angeles Rams	1954	10.1
5.	Ed Brown	Chicago Bears	1956	9.9
	Kurt Warner	St. Louis Rams	2000	9.9
7.	Otto Graham	Cleveland Browns	1949	9.8
8.	Chris Chandler	Atlanta Falcons	1998	9.6
	Ryan Fitzpatrick	Tampa Bay Buccaneers	2018	9.6
	Ryan Tannehill	Tennessee Titans	2019	9.6



LEADING VETERAN QBS ON NEW TEAMS

In 2019, Ryan Tannehill set a new standard for veteran quarterbacks in their first year with a new team. Tannehill, who was acquired in a trade after seven years with the Miami Dolphins, had a passer rating of 117.5. No quarterback has ever finished with a passer rating that high in his first season with a new team after playing at least one year with another team.

Brett Favre held the distinction until 2019. In 2009, Favre's 107.2 passer rating with the Minnesota Vikings became the best figure in league annals by a veteran in his first campaign with a new club.

Highest passer rating in a veteran's first season with a new team:

Play	yer	Season	New Team	Former Team	Rating
1.	Ryan Tannehill	2019	Tennessee	Miami	117.5
2.	Brett Favre	2009	Minnesota	N.Y. Jets	107.2
3.	Peyton Manning	2012	Denver	Indianapolis	105.8
4.	Vinny Testaverde	1998	N.Y. Jets	Baltimore	101.6
5.	Kirk Cousins	2018	Minnesota	Washington	99.7
6.	Tyrod Taylor	2015	Buffalo	Baltimore	99.4
7.	Sam Bradford	2016	Minnesota	Philadelphia	99.3
8.	Len Dawson	1962	Dallas Texans	Cleveland	98.3
	Case Keenum	2017	Minnesota	L.A. Rams	98.3
10.	Brian Griese	2004	Tampa Bay	Miami	97.5

RYAN TANNEHILL'S STARTING RECORD WHEN ...

		Titans	Career	
		Totals	Regular	Career
Record When Tannehill	2020	2019-20	Season	Playoffs
Starts at quarterback	4-0	11-3	53-49	2-1
Starts vs. division opponents	1-0	4-1	17-20	0-0
Passes for 300 or more yards	1-0	3-1	9-11	0-0
Completes 1 or more TD passes	3-0	10-3	47-34	2-1
Completes 2 or more TD passes	3-0	10-2	37-14	1-1
Completes 3 or more TD passes	2-0	4-1	15-4	0-0
Starts and passes for no INTs	3-0	8-1	33-16	1-1
Completes 70.0% of his passes	2-0	6-0	25-5	0-0
Has a passer rating of 80.0+	3-0	10-3	47-23	1-1
Has a passer rating of 90.0+	3-0	10-2	42-10	1-1
Has a passer rating of 100.0+	2-0	9-1	27-5	1-1
Sacked 0 times	1-0	3-0	6-3	0-0
Rushes for 1 or more TDs	1-0	2-2	4-6	1-0
Rushes for 2 or more TDs	0-0	1-0	1-0	0-0
Rushes and Passes for 1 TD	1-0	2-2	3-3	1-0



RYAN TANNEHILL'S GAME-WINNING DRIVES

Week 6: Titans vs. Texans

In his NFL career, guarterback Ryan Tannehill has led 19 game-winning drives in the fourth guarter or overtime, including the regular season and postseason. That includes three games in 2019, his first season with the Titans: a 23-20 win against the Los Angeles Chargers in his first start with the team (10/20), a 27-23 victory against the Tampa Bay Buccaneers (10/27) and a 35-32 win against the Kansas City Chiefs (11/10). He has three such performances in 2020—at Denver (9/14), against Jacksonville (9/20) and at Minnesota (9/27).

Per the Elias Sports Bureau, a game-winning drive is defined as when a quarterback's team scores on an offensive possession to put the team ahead (whether tied or from behind) for good in the fourth guarter or overtime.

Ryan Tannehill's game-winning drives:

	Largest 4th	Score, Sta		Tannehill's Drive	Drive	Drive		Final
Date/Opp.	Qtr Deficit/Tie	of Drive	Start	Stats (Att-Cmp-Yds, TD, Rushing)	Totals	End	Game-Winning Scoring Play	Score
Dolphins Ca	reer:							
11/25/12 at S	ea 14-21	21-21	1:32	4-3-51, 0 TD, 1 rush for 15 yds	7-65-1:32	0:00	D. Carpenter 43-yard FG	24-21
9/22/13 vs. A	tl 20-23	20-23	4:46	12-9-69, 1 TD, 0 rushes	13-75-4:08	0:38	Tannehill 1-yard pass to D. Sims	27-23
12/8/13 at Pi	24-28	24-28	4:31	3-3-25, 1 TD, 0 rushes	4-80-1:38	2:53	Tannehill 12-yard pass to C. Clay	34-28
12/15/13 vs.	NE 17-20	17-20	4:07	8-6-66, 1 TD, 0 rushes	9-60-2:52	1:15	Tannehill 14-yard pass to M. Thigpen	24-20
12/1/14 at N	/J 6-13	13-13	5:42	5-4-43, 0 TD, 0 rushes	9-57-3:45	1:57	C. Sturgis 26-yard FG	16-13
11/15/15 at F	hi 13-16	13-16	3:09 (3rd Q)	3-3-62, 1 TD, 0 rushes	7-87-3:14	14:55	Tannehill 4-yard pass to J. Landry	20-19
1/3/16 vs. NE	10-10	10-10	9:50	4-4-77, 1 TD, 0 rushes	6-82-2:52	6:58	Tannehill 2-yard pass to J. Cameron	20-10
9/25/16 vs. C	le 24-24	24-24	9:39 (OT)	1-1-32, 0 TD, 0 rushes	3-44-1:13	8:26	J. Ajayi 11-yard run	30-24
10/23/16 vs.	Buf 14-17	14-17	7:45	1-1-18, 0 TD, 0 rushes	6-64-3:49	3:56	D. Williams 12-yard run	28-25
11/20/16 at L	AR 0-10	7-10	2:11	5-5-53, 1 TD, 0 rushes	7-75-1:35	0:36	Tannehill 9-yard pass to D. Parker	14-10
9/23/18 vs. C	ak 14-17	14-17	8:06	0-0-0, 0 TD, 1 rush for 18 yds	2-70-0:48	7:18	A. Wilson end around 52-yard pass to J. Grant	28-20
12/2/18 vs. B	uf 14-17	14-17	12:00	3-3-25, 1 TD, 0 rushes	6-75-3:18	8:42	Tannehill 13-yard pass to K. Stills	21-17
12/9/18 vs. N	E 28-33	28-33	0:07	1-1-69, 1 TD, 0 rushes	1-69-0:07	0:00	K. Drake 69-yard pass play by R. Tannehill	34-33
Titans Care	er:							
10/20/19 vs.	LAC 10-10	10-10	5:20 (3rd Q)	8-6-76, 1 TD, 1 rush for 2 yds	14-85-7:09	13:11	Tannehill 5-yard pass to T. Sharpe	23-20
10/27/19 vs.	TB 20-23	20-23	13:49	11-9-85, 1 TD, 0 rushes	12-90-6:54	6:55	Tannehill 8-yard pass to A. Brown	27-23
11/10/19 vs.	KC 20-29	27-32	1:21	3-2-43, 1 TD, 1 rush for 18 yds	4-61-0:58	14:37	Tannehill 23-yard pass to A. Humphries	35-32
9/14/20 at De	n 13-14	13-14	3:05	7-5-40, 0 TD, 0 rushes	12-83-2:48	0:17	Gostkowski 25-yard FG	16-14
9/20/20 vs. J	ax 30-30	30-30	3:29	2-4-10, 0 TD, 0 rushes	8-29-1:53	1:36	Gostkowski 49-yard FG	33-30
9/27/20 at Mi	n 25-30	28-30	3:42	4-5-34, 0 TD, 0 rushes	9-44-1:58	1:44	Gostkowski 55-yard FG	31-30
							•	

TD PASSES W/ LESS THAN 2 INTS

To end the 2019 regular season, Ryan Tannehill completed multiple touchdown passes for seven consecutive games, one game shy of Marcus Mariota's 2016 franchise record of eight consecutive games with multiple touchdown passes.

However, Tannehill did establish a franchise benchmark in his final seven contests for most consecutive games with multiple touchdown passes and fewer than two interceptions. Over those seven games, he had two total interceptions—one each on Dec. 8 (at Oakland) and Dec. 15 (vs. Houston)—to go along with 19 touchdown passes and a 129.8 passer rating.

During Mariota's 2016 season, he registered the previous franchisebest streak of four straight games with at least two touchdown passes and fewer than two interceptions.

Most consecutive games in a season in franchise history with multiple touchdown passes and fewer than two interceptions:

Player		Season	Consec. Games	
1.	Ryan Tannehill	2019	7	
2.	Marcus Mariota	2016	4	
	Warren Moon	1990	4	
4.	Marcus Mariota	2016	3	
	Steve McNair	2001	3	
	Don Trull	1968	3	
	George Blanda	1963	3	

Tannehill's streak was the best in the NFL in 2019. Drew Brees, Kirk Cousins and Jacoby Brissett had runs of four consecutive games with multiple touchdown passes and fewer than two interceptions, tying for second

Most consecutive games in 2019 with multiple touchdown passes and fewer than two interceptions:

Pla	yer	Team	Consec. Games
1.	Ryan Tannehill	Tennessee Titans	7
2.	Drew Brees	New Orleans Saints	4
	Kirk Cousins	Minnesota Vikings	4
	Jacoby Brissett	Indianapolis Colts	4
5.	(several tied)		3

MOST TD PASSES IN A POSTSEASON

During the 2019 playoffs, Ryan Tannehill completed at least one touchdown pass in all three of the team's games and totaled five touchdown passes.

Tannehill tied Warren Moon's 1991 franchise record for the most touchdown passes in a single postseason.

Most touchdown passes in a single postseason, franchise history:

Pla	yer	Season	TD Passes	
1.	Ryan Tannehill	2019	5	
	Warren Moon	1991	5	
3.	Marcus Mariota	2017	4	
	Warren Moon	1992	4	
	Dan Pastorini	1978	4	
6.	Steve McNair	2002	3	
	George Blanda	1960	3	





BAUGH, MONTANA & TANNEHILL

During the 2019 season, Titans quarterback **Ryan Tannehill** accomplished a statistical feat only reached previously by a pair of Pro Football Hall of Fame quarterbacks.

Tannehill's season statistics included a 70.3 completion percentage and an average of 9.6 yards per passing attempt.

In the history of the NFL, only two previous qualifying passers have enjoyed a season in which they completed at least 70.0 percent of their passes and averaged at least 9.0 yards per attempt: **Sammy Baugh** and **Joe Montana**

Montana led the San Francisco 49ers to a Super Bowl XXIV title and won the NFL MVP award following a 1989 season in which he completed 70.2 percent of his passes (271 of 386) and averaged 9.1 yards per attempt (3,521 yards).

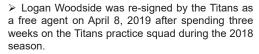
Baugh directed the Washington Redskins to the NFL Championship game in 1945, while completing 70.3 percent of his passes (128 of 182) and averaging 9.2 yards per attempt (1,669 yards).

Players in NFL history with a completion rate of at least 70.0 percent and a passing average of at least 9.0 yards per attempt (qualifiers only):

Player	Team	Year	Comp %	Yards/Att	
Ryan Tannehill	Tennessee	2019	70.3	9.6	
Joe Montana	San Francisco	1989	70.2	9.1	
Sammy Baugh	Washington	1945	70.3	9.2	

MORE TITANS QUARTERBACKS

5 - QB LOGAN WOODSIDE 6-1, 213, 1st Year, Toledo



- ➤ He spent the entire 2019 season on the Titans' practice squad/injured list.
- > Prior to rejoining the Titans during the 2019 offseason, he had a stint with the Alliance of American Football League's San Antonio Commanders. In seven AAF games, he completed 116-of-201 passes for 1,385 yards and seven touchdowns.
- > Woodside was originally selected by the Cincinnati Bengals in the seventh round (249th overall) of the 2018 NFL Draft.
- ➤ A native of Frankfort, Ky., he established program records at Toledo in passing yards (10,514), touchdowns (93), passing efficiency (162.87) and 300-yard games (17) during a four-year career. His 93 touchdown passes ranks fifth all-time in MAC history.
- ➤ As a senior for the Rockets in 2017, he led the MAC in completion percentage (64.2), passing efficiency (162.2), touchdowns (28), passing yards (3,882), yards per completion (14.7), and yards per attempt (9.45). He was named the MAC Offensive Player of the Year.
- ➤ Woodside attended Franklin County High School (Frankfort, Ky.) where he completed 138-of-212 passes for 2,951 yards and a school-record 41 touchdowns as a senior.



Week 6: Titans vs. Texans

TITANS RUNNING BACKS

No.	Name	Ht	Wt	Exp	College
41	Blasingame, Khari (R/COVID)	6-0	233	2	Vanderbilt
32	Evans, Darrynton	5-10	203	R	Appalachian State
22	Henry, Derrick	6-3	247	5	Alabama
28	McNichols, Jeremy	5-9	205	1	Boise State
20	Perry, Senorise (IR)	6-0	210	6	Louisville

#22 - RB DERRICK HENRY

6-3, 247, 5th Year, Alabama Click for complete bio

Running back **Derrick Henry** is in his fifth NFL season in 2020. He was selected by the Titans with the 45th overall pick in the second round of the 2016 NFL Draft and received a multi-year contract extension in 2020.



Page 44 of 111

In 2019, Henry was named to his first career Pro Bowl and added second-team Associated Press

All-Pro honors after leading the NFL in rushing in 2019. In 15 games, he totaled 1,540 yards on 303 carries (5.1 avg.), joining **Billy Cannon** (AFL, 1961), **Earl Campbell** (1978-80) and **Chris Johnson** (2009) as the only running backs in franchise history to lead their respective leagues in rushing. Henry's single-season total ranked fourth in franchise annals behind Johnson's 2009 total (2,006) and Campbell's 1979 (1,697) and 1980 (1,934) performances. He was named the FedEx Ground Player of the Year

With 16 rushing touchdowns in 2019, Henry tied for the NFL lead (**Aaron Jones**) and finished second in team history (19 by Campbell in 1979). Adding his two receiving touchdowns, his 18 total touchdowns were third in the NFL and tied for second in franchise annals (19 by Campbell in 1979; 18 by **Bill Groman** in 1961).

Henry's performance late in the 2019 season was instrumental in the team's run to the AFC championship game. Over the final six games of the regular season plus three playoff appearances, Henry registered seven 100-yard games. During a three-game stretch (Dec. 29 at Houston, Jan. 4 at New England and Jan. 11 at Baltimore), he became the first player in NFL history to rush for at least 180 yards in three consecutive regular season and/or postseason games.

Henry authored his first career 1,000-yard season in 2018 and the 28th 1,000-yard rushing season in franchise history, totaling 1,059 yards and 12 touchdowns on 215 carries—all then-career highs.

His 2018 rushing yardage ranked second in the AFC to **Joe Mixon's** 1,168 yards, and he finished seventh in the NFL. Henry's 12 rushing touchdowns tied **James Connor** for third place in the NFL behind **Todd Gurley** (17) and **Alvin Kamara** (14).

Henry was named AFC Offensive Player of the Month for December 2018. His 625 rushing yards in the month were the most by any NFL player in any month during the season.

Against the Jacksonville Jaguars on Dec. 6, 2018, Henry recorded one of the greatest single games in franchise history in front of a national television audience. He broke Johnson's single-game franchise record



(228) with 238 rushing yards, including a 99-yard touchdown run. He joined **Tony Dorsett** as the only two players in NFL history to rush for a 99-yard

In 2017, Henry shared time in the Titans backfield with **DeMarco Murray**. Henry led the team with 744 rushing yards on 176 carries, and he added 11 receptions for 136 yards and a touchdown. His five rushing touchdowns tied for second on the club.

As a rookie in 2016, Henry played in 15 games with one start, splitting reps in the backfield with Murray. He carried the ball 110 times for 490 yards and five touchdowns and added 137 yards on 13 receptions. Henry became the third rookie for the franchise in the "Titans era" to score at least five touchdowns in a season, joining **Vince Young** (seven rushing touchdowns in 2006) and Johnson (nine rushing and one receiving in 2008).

The Heisman Trophy winner played three seasons (2013–2015) at the University of Alabama, where he set numerous school and SEC records while helping his team win a National Championship in 2015. He played in 39 games and totaled 602 carries for 3,591 yards and 42 rushing touchdowns and added 285 yards on 17 career receptions with three receiving scores. During Alabama's victory over Clemson in the 2016 College Football Playoff National Championship, he broke **Shaun Alexander's** record for most career rushing yards in Alabama history.

In his final collegiate season, Henry rushed for an Alabama and Southeastern Conference record 2,219 yards, which led the nation and ranked fifth in FBS history. He recorded 100-yard rushing games 10 times and had four 200-yard games during the season. His 28 rushing touchdowns were a national best and an SEC record, snapping **Tim Tebow** and **Tre Mason's** old mark of 23. In addition to the Heisman, he also won the Doak Walker Award, Walter Camp Award and Maxwell Award, among a multitude of other honors.

Henry is a native of Yulee, Fla.

2020 Notes:

- ➤ At Denver (9/14), rushed for 116 yards on 31 carries on Monday Night Football to notch his 14th career 100-yard rushing game (regular season and playoffs). He extended his streak to 10 consecutive regular season games with at least 80 scrimmage yards. His 31 rushing attempts made up the third-highest total of his career in the regular season.
- ➤ Against Jacksonville (9/20), rushed for 84 yards on 25 carries and became the fifth player in franchise history to reach the 4,000-yard career rushing mark (4,033). He registered his third consecutive regular season game with at least 25 carries, dating back Dec. 29, 2019.
- > At Minnesota (9/27), rushed for 119 yards on 26 carries with two touchdowns, notching his 15th career 100-yard rushing game (regular season and playoffs). He became the fifth player in NFL history to have 25 or more rushing attempts in each of his team's first three games of a season, joining Buffalo's O.J. Simpson (1975), Dallas' Emmitt Smith (1994), Indianapolis' Edgerrin James (2002) and Houston's Arian Foster (2012). Henry passed Lorenzo White (4,079 career rushing yards) for fourth place on the franchise's all-time rushing list. He scored his first touchdown of the season on a one-yard plunge in the third quarter and added another one-yard touchdown run on the following series. He tallied his ninth career regular season game with at least two touchdown runs. It was his 11th career regular season game with at least two total touchdowns. He became the second player in franchise history to record 12 consecutive regular season games with at least 80 scrimmage yards, joining Chris Johnson (12 from 2009 to 2010) as the only Titans/Oilers to do so. Henry added 11 receiving yards on two catches to give him 130 total scrimmage yards, marking his 10th career regular season game with at least 130 scrimmage yards. He became the fourth player in franchise history to hit 40 career rushing touchdowns, joining Earl Campbell (73), Eddie George (64) and Chris Johnson (50).
- ➤ Against Buffalo (10/13), rushed for 57 yards and two touchdowns on 19 attempts. It was his 10th career game with at least two rushing touchdowns. He registered a one-yard touchdown run in the second quarter and added a nine-yard score in the fourth quarter. He rushed for two touchdowns in consecutive games for the third time in his career.

Henry's Career Regular Season Statistics:

Year	GP	GS	Att	Yds	Avg	Lg	TD	Rec	Yds	Avg	Lg	TD
2016	15	2	110	490	4.5	22	5	13	137	10.5	29	0
2017	16	2	176	744	4.2	75t	5	11	136	12.4	66t	1
2018	16	12	215	1,059	4.9	99t	12	15	99	6.6	21	0
2019	15	15	303	1,540	5.1	74t	16	18	206	11.4	75t	2
2020	4	4	101	376	3.7	16	4	6	32	5.3	6	0
Totals	66	35	905	4,209	4.7	99t	42	63	610	9.7	75t	3

Henry's Career Postseason Statistics:

Year	GP	GS	Att	Yds	Avg	Lg	TD	Rec	Yds	Avg	Lg	TD
2017	2	2	35	184	5.3	35t	1	5	56	11.2	29	0
2019	3	3	83	446	5.4	66	2	5	21	4.2	22	0
Totals	5	5	118	630	5.3	66	3	10	77	7.7	29	0

Henry's Regular Season Single-Game Highs:

Rushing Attempts - 33 at N.Y. Giants (12/16/18)

Rushing Yards - 238 vs. Jacksonville (12/6/18)

Long Rush - 99t vs. Jacksonville (12/6/18)

Rushing Touchdowns - 4 vs. Jacksonville (12/6/18)

Receptions - 4 vs. Jacksonville (10/27/16)

Receiving Yards - 75 at Cleveland (9/8/19)

Long Reception - 75t at Cleveland (9/8/19)

Receiving Touchdowns - 1 (Three times, last at Carolina, 11/3/19)

Henry's Playoff Single-Game Highs:

Rushing Attempts - 34 at New England (1/4/20)

Rushing Yards - 195 at Baltimore (1/11/20)

Long Rush - 66 at Baltimore (1/11/20)

Rushing Touchdowns - 1 (Three times, last at Kansas City, 1/19/20)

Receptions - 3 at New England (1/13/18)

Receiving Yards - 35 at Kansas City (1/6/18)

Long Reception - 29 at Kansas City (1/6/18)

Receiving Touchdowns - (none)

2019 NFL RUSHING LEADERS

Titans running back **Derrick Henry** claimed the NFL's 2019 rushing title with 1,540 yards on 303 carries (5.1 avg.). The next-closest finisher was Cleveland's **Nick Chubb**, who had 1,494 rushing yards.

Henry joined **Billy Cannon** (AFL, 1961), **Earl Campbell** (1978-80) and **Chris Johnson** (2009) as the only running backs in franchise history to lead their respective leagues in rushing.

NFL rushing leaders in 2019:

Pla	yer	Team	Rushing Yards
1.	Derrick Henry	Tennessee Titans	1,540
2.	Nick Chubb	Cleveland Browns	1,494
3.	Christian McCaffrey	Carolina Panthers	1,387
4.	Ezekiel Elliott	Dallas Cowboys	1,357
5.	Chris Carson	Seattle Seahawks	1,230
6.	Lamar Jackson	Baltimore Ravens	1,206
7.	Leonard Fournette	Jacksonville Jaguars	1,152
8.	Josh Jacobs	Oakland Raiders	1,150
9.	Joe Mixon	Cincinnati Bengals	1,137
10.	Dalvin Cook	Minnesota Vikings	1,135

SINGLE-SEASON FRANCHISE RUSHING LEADERS

Derrick Henry led the NFL with 1,540 yards on 303 rushing attempts in 2019 (5.1 avg.). In franchise history, his rushing yardage total ranks fourth for a single season. Only **Chris Johnson** (2,006 rushing yards in 2009) and **Earl Campbell** (1,934 in 1980; 1,697 in 1979) have rushed for more yards than Henry for the organization in a season.

Most rushing yards in a season, franchise history:

Play	ver .	Season	Att	Yds	Avg	Long	TD
1.	Chris Johnson	2009	358	2,006	5.6	91	14
2.	Earl Campbell	1980	373	1,934	5.2	55	13
3.	Earl Campbell	1979	368	1,697	4.6	61	19
4.	Derrick Henry	2019	303	1,540	5.1	74	16
5.	Eddie George	2000	403	1,509	3.7	35	14
6.	Earl Campbell	1978	302	1,450	4.8	81	13
7.	Eddie George	1997	357	1,399	3.9	30	6
8.	Earl Campbell	1981	361	1,376	3.8	43	10
9.	Eddie George	1996	335	1,368	4.1	76	8
10.	Chris Johnson	2010	316	1,364	4.3	76	11



FRANCHISE ALL-TIME RUSHING LEADERS

On Sept. 27, 2020, Titans running back **Derrick Henry** passed **Lorenzo White** (4,079 career rushing yards) for fourth place on the franchise's all-time rushing list. Henry trails only **Eddie George** (10,009), **Earl Campbell** (8,574) and **Chris Johnson** (7,965) on the list.

Franchise all-time rushing leaders:

Play	yer	Seasons	Rushing Yards
1.	Eddie George	1996-2003	10,009
2.	Earl Campbell	1978-1984	8,574
3.	Chris Johnson	2008-2013	7,965
4.	Derrick Henry	2016-2020	4,209
5.	Lorenzo White	1988–1994	4,079
6.	Hoyle Granger	1966-1970,1972	3,514
7.	Steve McNair (QB)	1995-2005	3,439
8.	Mike Rozier	1985-1990	3,426
9.	Charles Tolar	1960-1966	3,277
10.	Ronnie Coleman	1974-1981	2,769

300 CARRIES/15 TOUCHDOWNS/5.0 AVG

Derrick Henry won the NFL's rushing title with 303 carries for 1,540 yards and 16 touchdowns in 2019.

He became the first player in franchise history and the ninth player in NFL history to produce a season with a minimum of 300 rushing attempts, a rushing average of at least 5.0 yards per carry and a minimum of 15 rushing touchdowns. The other players on the list are **O.J. Simpson** (1975), **Terrell Davis** (1998), **Priest Holmes** (2002), **Ahman Green** (2003), **Larry Johnson** (2005), **Shaun Alexander** (2005), **LaDainian Tomlinson** (2016) and **Ezekiel Elliott** (2016).

Players in NFL history with a minimum of 300 rushing attempts, 15 rushing touchdowns and a 5.0 rushing average in a single season:

Player	Team	Season	Att	Yards	Avg	TD
Derrick Henry	Tennessee	2019	303	1,540	5.1	16
Ezekiel Elliott	Dallas	2016	322	1,631	5.1	15
LaDainian Tomlinson	San Diego	2006	348	1,815	5.2	28
Shaun Alexander	Seattle	2005	370	1,880	5.1	27
Larry Johnson	Kansas City	2005	336	1,750	5.2	20
Ahman Green	Green Bay	2003	355	1,883	5.3	15
Priest Holmes	Kansas City	2002	313	1,615	5.2	21
Terrell Davis	Denver	1998	392	2,008	5.1	21
O.J. Simpson	Buffalo	1975	329	1,817	5.5	16

SINGLE-SEASON RUSHING TDS, TEAM HISTORY

Derrick Henry's 16 rushing touchdowns in 2019 gave him the second-highest single-season total in team history. Only **Earl Campbell**—with 19 rushing touchdowns in 1979—had more.

Most rushing touchdowns in a season, franchise history:

<u>Pla</u>	yer	Season	Rushing TDs
1.	Earl Campbell	1979	19
2.	Derrick Henry	2019	16
3.	LenDale White	2008	15
4.	Eddie George	2000	14
	Chris Johnson	2009	14
6.	Earl Campbell	1978	13
	Earl Campbell	1980	13
8.	Derrick Henry	2018	12
	Earl Campbell	1983	12
	Eddie George	2002	12

2019 TOUCHDOWN LEADERS

Titans running back **Derrick Henry** tied Green Bay's **Aaron Jones** for the NFL lead with 16 rushing touchdowns in 2019.

Additionally, Henry ranked third in the NFL with 18 total touchdowns behind Carolina's **Christian McCaffrey** and Jones, who each scored 19 total touchdowns.

NFL leaders in rushing touchdowns in 2019:

Week 6: Titans vs. Texans

Player		Team	Rushing TDs
1.	Derrick Henry	Tennessee Titans	16
	Aaron Jones	Green Bay Packers	16
3.	Christian McCaffrey	Carolina Panthers	15
4.	Dalvin Cook	Minnesota Vikings	13
5.	Todd Gurley	Los Angeles Rams	12
	Ezekiel Elliott	Dallas Cowboys	12
7.	Mark Ingram	Baltimore Ravens	10
8.	Josh Allen	Buffalo Bills	9
9.	(five tied)		8

NFL leaders in total touchdowns in 2019:

Player		Team	Total TDs
1.	Christian McCaffrey	Carolina Panthers	19
	Aaron Jones	Green Bay Packers	19
3.	Derrick Henry	Tennessee Titans	18
4.	Mark Ingram	Baltimore Ravens	15
5.	Ezekiel Elliott	Dallas Cowboys	14
	Todd Gurley	Los Angeles Rams	14
7.	Dalvin Cook	Minnesota Vikings	13
8.	Kenny Golladay	Detroit Lions	11
	Austin Ekeler	Los Angeles Chargers	11
10.	(three tied)		10

ACTIVE RUSHING AVERAGE LEADERS BY RBS

In passing 750 career rushing attempts on Dec. 8, 2019, **Derrick Henry** reached the minimum number of carries to qualify for franchise and NFL career rushing average records.

Among all active NFL running backs, Henry is near the top in career rushing average.

Best career rushing average (yards per carry) among all active NFL running backs (minimum 750 career attempts):

Play	/er	Rushing Average	
1.	Adrian Peterson	4.68	
2.	Derrick Henry	4.65	
3.	Mark Ingram	4.61	
4.	Ezekiel Elliott	4.59	
5.	LeSean McCoy	4.52	
6.	Frank Gore	4.31	
7.	Todd Gurley	4.30	
8.	Jordan Howard	4.27	
9.	Joe Mixon	4.16	
10.	Le'Veon Bell	4.15	

RUSHING YARDS SINCE WEEK 14 OF 2018

Since Dec. 6, 2018, when **Derrick Henry** set the franchise record with 238 rushing yards in a game, he has been the NFL's rushing leader. He has more rushing yards than any other player since that time.

NFL rushing yards leaders since Week 14 of 2018:

Player		/er	Rushing Yards	
	1.	Derrick Henry	2,501	
	2.	Nick Chubb	2,131	
	3.	Ezekiel Elliott	2,006	
	4.	Chris Carson	1,966	
	5.	Dalvin Cook	1,927	
	6.	Joe Mixon	1,924	
	7.	Christian McCaf-frey	1,778	
	8.	Lamar Jackson	1,735	
	9.	Aaron Jones	1,544	
	10.	Josh Jacobs	1,527	

RUSHING TDS OF 50+ YARDS

Since he entered the NFL as a second-round draft pick in 2016, Derrick Henry has had a league-high seven touchdown runs of at least 50 yards, including three such runs in 2019.

Chris Johnson (11) and DeMarco Murray (two) are the only other Tennessee players in the "Titans era" (1999-present) with more than one total rushing touchdown of at least 50 yards.

Most rushing touchdowns of 50 yards or more from 2016-2019:

Play	/er	Rushing TDs	
1.	Derrick Henry	7	
2.	Saquon Barkley	6	
3.	Christian McCaffrey	3	
	Nick Chubb	3	
	Kenyan Drake	3	
6.	(seven tied)	2	

65+ YARD SCRIMMAGE TOUCHDOWNS

In the Titans' Week 10 victory over the Kansas City Chiefs, running back Derrick Henry took a handoff and raced 68 yards for a touchdown. He followed that with a 74-yard touchdown run in the following game against the Jacksonville Jaguars in Week 12.

Since the beginning of the 2017 campaign, Henry has scored seven total touchdowns—five rushing and two receiving—that have gone for 65 yards or more. He leads the NFL in that time period.

Most scrimmage touchdowns of 65-plus yards, 2017-19:

65+ Yard Scrimmage

Play	yer	Touchdowns	
1.	Derrick Henry	7	
2.	Tyreek Hill	5	
3.	JuJu Smith-Schuster	4	
	Saquon Barkley	4	
5.	Amari Cooper	3	
	Robby Anderson	3	
	Kenyan Drake	3	
	Kareem Hunt	3	
	Tyrell Williams	3	
10.	(several tied)	2	

Derrick Henry's career scrimmage touchdowns of 65-plus yards:

Date	Opponent	Rush/Rec	Yards
Dec. 6, 2018	Jacksonville	Rushing	99
Sept. 9, 2019	at Cleveland	Receiving	75
Nov. 24, 2019	Jacksonville	Rushing	74
Dec. 3, 2017	Houston	Rushing	75
Oct. 16, 2017	Indianapolis	Rushing	72
Nov. 10, 2019	Kansas City	Rushing	68
Dec. 31, 2017	Jacksonville	Receiving	66



HENRY'S CAREER 100-YARD RUSHING GAMES

Date	Орр	NO.	Yas.	Avg.	<u>Lg</u>	<u> 10</u>	
12/6/18	Jacksonville	17	238	14.0	99t	4	
12/29/19	at Houston	32	211	6.6	53t	3	
1/11/20	at Baltimore*	30	195	6.5	66	0	
11/10/19	Kansas City	23	188	8.2	68t	2	
1/4/20	at New England*	34	182	5.4	29	1	
12/16/18	at N.Y. Giants	33	170	5.2	22	2	
11/24/19	Jacksonville	19	159	8.4	74t	2	
1/6/18	at Kansas City*	23	156	6.8	35t	1	
12/1/19	at Indianapolis	26	149	5.7	34	1	
10/16/17	Indianapolis	19	131	6.9	72t	1	
9/27/20	at Minnesota	26	119	4.6	16	2	
9/14/20	at Denver	31	116	3.7	13	0	
12/3/17	Houston	11	109	9.9	75t	1	
12/8/19	at Oakland	18	103	5.7	24	2	
9/29/19	at Atlanta	27	100	3.7	16	0	

^{*} Playoffs

Week 6: Titans vs. Texans

RUSHING IN THE FOURTH QUARTER

Since 2017, running back Derrick Henry has accumulated more rushing yards in the fourth quarter than any other NFL running back.

In 2019, 328 of Henry's 1,540 rushing yards came in the fourth quarter, which ranked third in the NFL.

In 2017, Henry accumulated 390 of his 744 rushing yards in the fourth quarter. The only player with more rushing yards in the fourth quarter that season was Kansas City's league-leading rusher, Kareem Hunt.

Most fourth-quarter rushing yards from 2017-2020:

Play	yer	Att	Yds	Avg	Lg	TD	
1.	Derrick Henry	231	1,118	4.8	75	9	
2.	Ezekiel Elliott	215	918	4.3	27	10	
3.	Todd Gurley	202	916	4.5	36	9	
4.	Kareem Hunt	189	878	4.7	69	7	
5.	Joe Mixon	183	750	4.1	51	7	
6.	Alvin Kamara	153	725	4.7	49	8	
7.	Nick Chubb	119	724	6.1	88	7	
8.	Leonard Four-nette	136	705	5.2	90	5	
9.	Melvin Gordon	153	677	4.4	43	3	
10.	Carlos Hyde	160	622	3.9	58	8	

FIVE CONSECUTIVE GAMES WITH RUSHING TD

Derrick Henry scored at least one rushing touchdown in five consecutive team games from Nov. 3-Dec. 8, 2019. His feat is tied for the longest such streak in franchise history. DeMarco Murray (2016) and Earl Campbell (twice—1979 and 1983) are the only other franchise players with five consecutive team games with a rushing touchdown.

Henry recorded four consecutive games with a rushing touchdown in

Most consecutive team games with a rushing touchdown, franchise history:

Consoc Games

			Consec. Games
Pla	yer	Season	with a Rushing TD
1.	Derrick Henry	2019	5
	DeMarco Murray	2016	5
	Earl Campbell	1983	5
	Earl Campbell	1979	5
5.	Derrick Henry	2018	4
	LenDale White	2008	4
	Eddie George	2000	4
	Gary Brown	1993	4
	Alonzo Highsmith	1989	4
	Earl Campbell	1981	4
	Earl Campbell	1979	4

Duch

Dor



3 CONSEC. GAMES W/ 200 SCRIMMAGE YDS

From the final week of the 2019 regular season (Dec. 29 at Houston) through the Titans' first two playoff games (Jan. 4 at New England and Jan. 11 at Baltimore), Derrick Henry became the first player in NFL history to rush for at least 180 yards in three consecutive regular season or postseason games.

He also became only the third player since the 1970 NFL-AFL merger to have 200 scrimmage yards in three consecutive games. The other two players to accomplish the feat were Chicago Bears running back Walter Payton (1977) and Pittsburgh Steelers running back Le'Veon Bell (2014).

During the 2019 regular season and playoffs, Henry and Carolina Panthers running back Christian McCaffrey (two) were the only two players with multiple 200-yard scrimmage games. Together they accounted for five of the 14 such individual performances.

Most consecutive games with at least 200 scrimmage yards in the regular season and/or postseason, 1970-present:

Play	yer	Team	Dates	Games
1.	Derrick Henry	Tennessee	Dec. 29, 2019-Jan. 11, 2020	3
	Le'Veon Bell	Pittsburgh	Nov. 17-Dec. 7, 2014	3
	Walter Payton	Chicago	Nov. 13-Nov. 24, 1977	3
4.	(several tied)	· ·		2

RUSHING YARDS IN A TITANS PLAYOFF GAME

On Jan. 4, 2020, Derrick Henry rushed for 182 yards and one touchdown on 34 attempts in a wild card playoff victory at New England. In doing so, he set a new franchise single-game postseason record for rushing yards in a game, surpassing Eddie George's 162 yards at Indianapolis on Jan. 16, 2000.

One week later, on Jan. 11, 2020, Henry broke his own record, going for 195 rushing yards on 30 carries at Baltimore.

Henry now owns two of the top three rushing games in franchise postseason history.

Most single-game rushing yards in franchise postseason history:

Play	yer	Date	Орр	Att	Yds	Avg	TD
1.	Derrick Henry	1/11/20	at Bal	30	195	6.5	0
2.	Derrick Henry	1/4/20	at NE	34	182	5.4	1
3.	Eddie George	1/16/00	at Ind	26	162	6.2	1
4.	Derrick Henry	1/6/18	at KC	23	156	6.8	1
5.	Earl Campbell	12/31/78	at NE	27	118	4.4	1
6.	Eddie George	1/8/00	Buf	29	106	3.7	0
7.	Eddie George	1/30/00	StL (SB)	28	95	3.4	2

SCRIMMAGE YARDS IN A TITANS PLAYOFF GAME

Derrick Henry's 182 rushing yards and 22 receiving yards in the team's wild card playoff victory at New England on Jan. 4, 2020 gave him a franchise-record 204 scrimmage yards.

Henry broke his own record of 191 scrimmage yards in a wild card playoff contest at Kansas City on Jan. 6, 2018 (156 rushing, 35 receiving).

On Jan. 11, 2020, one week after establishing the current record, Henry had 202 scrimmage yards (195 rushing, seven receiving) at Baltimore, giving him the three biggest scrimmage yards totals in franchise postseason history.

Prior to Henry, the organization record stood for 57 years. It was set on Jan. 1, 1961, when Billy Cannon had 178 scrimmage yards against the Los Angeles Chargers.

Most single-game scrimmage yards in franchise postseason history:

				Rush	Rec	Scrim	
Play	yer	Date	Орр	Yards	Yards	Yards	
1.	Derrick Henry	1/4/20	at NE	182	22	204	
2.	Derrick Henry	1/11/20	at Bal	195	7	202	
3.	Derrick Henry	1/6/18	at KC	156	35	191	
4.	Billy Cannon	1/1/61	LAC	50	128	178	
5.	Eddie George	1/16/00	at Ind	162	14	176	
6.	Eddie George	1/7/01	Bal	91	52	143	
7.	Ernest Givins	12/31/89	at Pit	0	136	136	

RUSHING YARDS IN A SINGLE POSTSEASON

Week 6: Titans vs. Texans

Derrick Henry accumulated 446 rushing yards during the 2019 playoffs. He had 182 yards on 34 carries in the wild card round at New England, followed by 195 yards on 30 attempts in the divisional round at Baltimore. In the AFC championship game, he had 69 yards on 19 rushing attempts

Henry's average of 148.7 rushing yards per game ranked fourth in NFL history for players with at least two games played. Only a trio of Pro Football Hall of Fame members-Denver Broncos running back Terrell Davis (156.0 in 1998), Los Angeles Raiders running back Marcus Allen (155.3 in 1983) and Washington Redskins running back John Riggins (152.5 in 1982) have averaged more rushing yards in a single postseason

In Titans/Oilers history, Eddie George established the previous record for average rushing yards in a single postseason during the 1999 playoffs. In four games, George carried the ball 108 times for 449 yards, or an average of 112.3 yards per contest.

Most rushing yards per game in a single NFL postseason (minimum two games):

					Nusii	1 61
Play	/er	Team	Season	Games	Yards	Game
1.	Terrell Davis	Denver	1998	3	468	156.0
2.	Marcus Allen	L.A. Raiders	1983	3	466	155.3
3.	John Riggins	Washington	1982	4	610	152.5
4.	Derrick Henry	Tennessee	2019	3	446	148.7
5.	Eric Dickerson	L.A. Rams	1985	2	294	147.0
6.	Terrell Davis	Denver	1997	4	581	145.3
7.	Arian Foster	Houston	2011	2	285	142.5
8.	Thurman Thomas	Buffalo	1990	3	390	130.0
9.	Brian Westbrook	Philadelphia	2006	2	257	128.5
10.	Fred Taylor	Jacksonville	1998	2	248	124.0
	-					

George's 449 yards during the team's run to Super Bowl XXXIV also established the franchise benchmark for most total rushing yards in a single postseason. Henry came within three yards of the mark in one fewer game.

Most rushing yards in a single postseason, franchise history:

Pla	yer	Season	Games	Rush Yards
1.	Eddie George	1999	4	449
2.	Derrick Henry	2019	3	446
3.	Earl Campbell	1978	3	264
4.	Steve McNair	1999	4	209
5.	Derrick Henry	2017	2	184

Henry's 2019 playoff rushing yardage total ranked sixth in NFL history. It was the most by any NFL player since George's 1999 postseason.

Most total rushing yards in a single NFL postseason:

		-		Rush	
yer	Team	Season	Games	Yards	
John Riggins	Washington	1982	4	610	
Terrell Davis	Denver	1997	4	581	
Terrell Davis	Denver	1998	3	468	
Marcus Allen	L.A. Raiders	1983	3	466	
Eddie George	Tennessee	1999	4	449	
Derrick Henry	Tennessee	2019	3	446	
Thurman Thomas	Buffalo	1990	3	390	
Natrone Means	Jacksonville	1996	3	358	
Le'Veon Bell	Pittsburgh	2016	3	357	
Freeman McNeil	N.Y. Jets	1982	3	349	
	John Riggins Terrell Davis Terrell Davis Marcus Allen Eddie George Derrick Henry Thurman Thomas Natrone Means Le'Veon Bell	John Riggins Washington Terrell Davis Denver Terrell Davis Denver Marcus Allen L.A. Raiders Eddie George Tennessee Derrick Henry Tennessee Natrone Means Jacksonville Le'Veon Bell Pittsburgh	John Riggins Washington 1982 Terrell Davis Denver 1997 Terrell Davis Denver 1998 Marcus Allen L.A. Raiders 1983 Eddie George Tennessee 1999 Derrick Henry Tennessee 2019 Thurman Thomas Buffalo 1990 Natrone Means Jacksonville 1996 Le'Veon Bell Pittsburgh 2016	John Riggins Washington 1982 4 Terrell Davis Denver 1997 4 Terrell Davis Denver 1998 3 Marcus Allen L.A. Raiders 1983 3 Eddie George Tennessee 1999 4 Derrick Henry Tennessee 2019 3 Thurman Thomas Buffalo 1990 3 Natrone Means Jacksonville 1996 3 Le'Veon Bell Pittsburgh 2016 3	yer Team Season Games Yards John Riggins Washington 1982 4 610 Terrell Davis Denver 1997 4 581 Terrell Davis Denver 1998 3 468 Marcus Allen L.A. Raiders 1983 3 466 Eddie George Tennessee 1999 4 449 Derrick Henry Tennessee 2019 3 446 Thurman Thomas Buffalo 1990 3 390 Natrone Means Jacksonville 1996 3 358 Le'Veon Bell Pittsburgh 2016 3 357

GAME PREVIEW



FRANCHISE PLAYOFF RUSHING LEADERS

By improving his career playoff totals to 630 rushing yards on 118 attempts, Derrick Henry vaulted up the franchise's all-time postseason rushing list in 2019.

On Jan. 11, 2020, he passed Earl Campbell (420 career postseason rushing yards) for second place on the list, and he now trails only Eddie

Franchise career postseason rushing leaders:

Play	/er	Games	Att	Yards	Avg	TD	
1.	Eddie George	9	206	776	3.8	5	
2.	Derrick Henry	5	118	630	5.3	3	
3.	Earl Campbell	6	135	420	3.1	4	
4.	Steve McNair	9	54	349	6.5	6	
5.	Lorenzo White	7	76	264	3.5	1	

2018-20 RUSHING TOUCHDOWN LEADERS

Since Derrick Henry became the team's primary ball carrier in 2018, his 32 rushing touchdowns rank second behind only Todd Gurley's 34 rushing touchdowns.

NFL leaders in rushing touchdowns from 2018 to 2020:

Play	ver Ru	ushing Touchdowns	
1.	Todd Gurley	34	
2.	Derrick Henry	32	
3.	Aaron Jones	28	
4.	Christian McCaf-frey	26	
5.	Ezekiel Elliott	23	
	Alvin Kamara	23	
7.	Dalvin Cook	22	
8.	Melvin Gordon	21	
9.	Nick Chubb	20	
	Josh Allen	20	

2018 NFL RUSHING LEADERS

Derrick Henry recorded 215 carries in 2018 for 1,059 yards. He ranked second in the AFC in rushing yardage behind Cincinnati's Joe Mixon (1,168) and ranked seventh overall in the NFL.

NFL rushing leaders in 2018 (rushing yards):

Play	er	Team	Rushing Yards	
1.	Ezekiel Elliott	Dallas Cowboys	1,434	
2.	Saquon Barkley	New York Giants	1,307	
3.	Todd Gurley	Los Angeles Rams	1,251	
4.	Joe Mixon	Cincinnati Bengals	1,168	
5.	Chris Carson	Seattle Seahawks	1,151	
6.	Christian McCaffrey	Carolina Panthers	1,098	
7.	Derrick Henry	Tennessee Titans	1,059	
8.	Adrian Peterson	Washington Redskins	1,042	
9.	Phillip Lindsay	Denver Broncos	1,037	
10.	Nick Chubb	Cleveland Browns	996	

2018 RUSHING TOUCHDOWN LEADERS

Derrick Henry's scored a career-high 12 rushing touchdowns in 2018. He tied for the third-highest rushing touchdown total in the NFL.

Henry became the first Titans player with 12 rushing touchdowns in a season since Chris Johnson had 14 rushing touchdowns in 2009.

Most rushing touchdowns in 2018:

Play	er	Team	Rushing TDs
1.	Todd Gurley	Los Angeles Rams	17
2.	Alvin Kamara	New Orleans Saints	14
3.	Derrick Henry	Tennessee Titans	12
4.	James Conner	Pittsburgh Steelers	12
5.	Saquon Barkley	New York Giants	11
6.	Melvin Gordon	Los Angeles Chargers	10
7.	Phillip Lindsay	Denver Broncos	9
8.	Chris Carson	Seattle Seahawks	9
9.	Marlon Mack	Indianapolis Colts	9
10.	Jordan Howard	Chicago Bears	9

DECEMBER TO REMEMBER

In five games in the month of December 2018, Derrick Henry's rushing totals included 97 carries for 625 yards and eight touchdowns. His 625 yards were the most by any NFL player in any calendar month in 2018.

Additionally, Henry authored one of only four calendar months for the franchise since 1970 in which a player rushed for at least 600 yards. Chris Johnson (800 rushing yards in November 2009) and Earl Campbell (633 in October 1980; 662 in November 1980) were the organization's only other players to accomplish the feat in that timespan.

Henry's December rushing totals included 40 yards against the New York Jets (Dec. 2), a franchise-record 238 yards against the Jacksonville Jaguars (Dec. 6), 170 yards at the New York Giants (Dec. 16), 84 yards against the Washington Redskins (Dec. 22) and 93 yards against the Indianapolis Colts (Dec. 30).

For his efforts, Henry was named AFC Offensive Player of the Month.

Titans/Oilers with 500 rushing yards in any calendar month from 1970-2019 (includes playoffs):

Play	/er	Season	Month	Rushing Yards
1.	Chris Johnson	2009	November	800
2.	Earl Campbell	1980	November	662
3.	Earl Campbell	1980	October	633
4.	Derrick Henry	2018	December	625
5.	Earl Campbell	1979	September	569
6.	Derrick Henry	2019	December	549
7.	Eddie George	2000	October	548
8.	Earl Campbell	1979	November	534
9.	DeMarco Murray	2016	October	511
10.	Earl Campbell	1981	October	510

RUSHING YARDS IN A TWO-GAME SPAN

Following a franchise-record 238 rushing yards against the Jacksonville Jaguars on Dec. 6, 2018, Derrick Henry then totaled 170 rushing yards at the New York Giants on Dec. 16 to give him a franchise record of 408 rushing yards in a two-game span.

The previous record of 405 rushing yards in two games was set by Earl Campbell in 1980, when Campbell posted 203 yards against Tampa Bay (Oct. 19) and 202 yards against Cincinnati (Oct. 26).

Most total rushing yards in two consecutive games, franchise history:

Player	Game 1	Yds	Game 2	Yds	Total
Derrick Henry	12/6/18 vs. Jax	238	12/16/18 at NYG	170	408
Earl Campbell	10/19/80 vs. TB	203	10/26/80 vs. Cin	202	405

RECORD-SETTING NIGHT

On Dec. 6, 2018, Derrick Henry had one of the most memorable rushing performances in NFL history on Thursday Night Football. He rushed for a team-record 238 yards and four touchdowns (tied), including a 99-yard touchdown run.

WATCH: Highlights from Derrick Henry's performance on 12/6/18

Henry's 238 rushing yards set a new franchise record, breaking Chris Johnson's mark of 228 yards against the Jaguars on Nov. 1, 2009. It was the highest single-game rushing total in the NFL in 2018 and the league's highest total since Doug Martin's 251 rushing yards for the Tampa Bay Buccaneers against the Oakland Raiders on Nov. 4, 2012.

Most rushing yards in a game, franchise history:

				Rushing	
Pla	yer	Date	Opponent	Yards	
1.	Derrick Henry	12/6/18	Jacksonville	238	
2.	Chris Johnson	11/1/09	Jacksonville	228	
3.	Eddie George	8/31/97	Oakland	216	
	Billy Cannon	12/10/61	at New York	216	
5.	Earl Campbell	11/16/80	at Chicago	203	
	Earl Campbell	10/19/80	Tampa Bay	203	
7.	Earl Campbell	10/26/80	Cincinnati	202	
8.	Eddie George	12/9/99	Oakland	199	
	Earl Campbell	11/20/78	Miami	199	
10.	Chris Johnson	9/20/09	Houston	197	

In the second quarter, Henry took a handoff from Marcus Mariota inside his own one-yard line and raced 99 yards for a touchdown. It was the second 99-yard run in NFL history, tying Tony Dorsett's record-setting touchdown run for the Dallas Cowboys against the Minnesota Vikings on Jan. 3, 1983. It was also the team record, topping Johnson's 94-yard touchdown run against the New York Jets on Dec. 17, 2012. The only other runs in franchise history of at least 90 yards were Johnson's 91-yard rush against the Houston Texans on Sept. 20, 2009 and a 91-yarder by Sid Blanks against the Jets on Dec. 13, 1964.

Henry's 99-yard touchdown run tied for the longest scrimmage play in NFL history. It was the 15th such play, including his and Dorsett's runs and 13 passing plays. The last 99-yard scrimmage play before Henry's was New York Giants wide receiver Victor Cruz's 99-yard reception from Eli Manning against the New York Jets on Dec. 24, 2011.

Longest runs from scrimmage in NFL history:

					Rushing
Pla	yer	Team	Date	Opponent	Yards
1.	Derrick Henry	Tennessee	12/6/18	Jacksonville	99t
	Tony Dorsett	Dallas	1/3/83	Minnesota	99t
3.	Ahman Green	Green Bay	12/28/03	Denver	98t
4.	Lamar Miller	Houston	11/26/18	Tennessee	97t
	Lamar Miller	Miami	12/28/14	N.Y. Jets	97t
	Andy Uram	Green Bay	10/8/39	Chi. Cardinals	97t
	Bob Gage	Pittsburgh	12/4/49	Chi Bears	97t



Henry scored on a three-yard run in the first quarter, a 99-yard run in the second quarter, a 16-yard run in the third quarter, and finally a 54yard run in the third quarter. He tied the franchise record and became the third player in franchise history to rush for four touchdowns in a game, joining Earl Campbell (against Miami on Nov. 20, 1978) and Lorenzo White (against Cleveland on Dec. 9, 1990).

The only franchise player with more overall touchdowns in a game than Henry was Oilers running back Billy Cannon, who had five total touchdowns (three rushing, two receiving) at the New York Titans on Dec. 10, 1961. Henry became the first NFL player with four rushing touchdowns in a game since New England Patriots running back Jonas Gray at Indianapolis on Nov. 16, 2014.

Most rushing touchdowns in a game, franchise history:

Week 6: Titans vs. Texans

				Rushing
Player		Date	Opponent	Touchdowns
1.	Derrick Henry	12/6/18	Jacksonville	4
	Lorenzo White	12/9/90	Cleveland	4
	Earl Campbell	11/20/78	Miami	4
4.	(several tied)			3

Additionally, Henry's rushing performance against the Jaguars accomplished the following:

- > He became the ninth NFL player since 1975 with at least one 90-yard run and at least one 60-yard reception in his career. The others were Tony Dorsett, Garrison Hearst, Tiki Barber, Chris Johnson, Jamaal Charles, Herschel Walker, Warrick Dunn and Adrian Peterson.
- ➤ Henry became the seventh NFL player since the 1970 AFL-NFL merger with at least four rushing touchdowns and at least 200 rushing yards in a game, joining Clinton Portis, Barry Sanders, Doug Martin, Jonas Gray, Mike Anderson and Corey Dillon. Henry became the first to accomplish the feat in fewer than 20 carries (17).
- ➤ Henry recorded his NFL-high three rushing attempts of at least 70 yards since the beginning of the 2017. Leonard Fournette (two) was the only other player with more than one through 14 weeks of the 2018 campaign.
- > He matched former Titans running back Chris Johnson as the only players in NFL history with a rushing touchdown of at least 90 yards and a rushing touchdown of at least 50 yards in the same game. Johnson accomplished the feat against the Houston Texans on Sept. 20, 2009.
- His 24 points tied for the fourth-highest single-game total in franchise history, trailing only Billy Cannon (30 on Dec. 10, 1961), Rob Bironas (26 on Oct. 21, 2007) and George Blanda (26 on Sept. 18, 1960). Earl Campbell (Nov. 20, 1978) and Lorenzo White (Dec. 9, 1990) also had 24 points on four touchdowns in a single game.
- ➤ His 238 rushing yards and four rushing touchdowns were each the most in any Thursday Night Football game in history.

MORE TITANS RUNNING BACKS

41 - RB/FB KHARI BLASINGAME 6-0, 233, 2nd Year, Vanderbilt

- > Blasingame was signed by the Titans to their active roster from the Minnesota Vikings' practice squad on Nov. 13, 2019.
- In his rookie season (2019), he saw action in six games with three starts at fullback, catching four passes for 54 yards and collectng two special teams tackles, tying for the team lead in special teams tackles twice in 2019 (at IND, at NE).



- > The former Vanderbilt product played in all three postseason contests with a start at fullback and notched two special teams tackles and a forced fumble on coverage units.
- Made his first career start in his NFL debut against Jacksonville
- Amassed 997 rushing yards and 15 rushing scores as well as 35 catches for 380 yards and two receiving touchdowns during his collegiate career at
- > The New Market, Ala., native was originally signed by the Minnesota Vikings as a rookie free agent on May 3, 2019.

2020 Notes:

Placed on the reserve/COVID-19 list on Oct. 5.

32 - RB DARRYNTON EVANS 5-10, 203, Rookie, Appalachian State

- > The Oak Hill, Fla., native was selected by the Titans in the third round (93rd overall) of the 2020 NEL Draft
- ➤ In three on-field seasons at Appalachian State (2016, 2018-19), Evans appeared in 39 games and made 22 starts.
- > He was a two-time All-Sun Belt first-team selection and was the Sun Belt's Offensive Player of the Year

in 2019. Evans was a two-time Sun Belt Championship Game MVP and MVP of the 2019 New Orleans Bowl.

➤ He finished his career with 2,884 rushing yards (ninth all-time at Appalachian State) despite being the primary running back for just 23 career games. Set school records for most career rushes without a fumble (482) and single-season rushes without a fumble (255 in 2019). Had 4,642 all-purpose yards, including 1,439 yards on kickoff returns and 319 yards as a receiver, plus 14 passing yards on a forward-flipped jet sweep. Scored 34 total touchdowns with 25 rushing, six receiving and a program-record three as a kick returner. Totaled 11 runs of at least 50 yards in his final two seasons.

2020 Notes:

> At Minnesota (9/27), made his NFL debut and recorded three rushing attempts for nine yards.

28 - RB JEREMY McNICHOLS 5-9, 205, 1st Year, Boise State

➤ The Long Beach, Calif. native was re-signed by the Titans on August 26, 2020. He previously spent time on the Titans practice squad in 2018 and played the 2019 preseason with Tennessee, rushing for 108 yards on 26 carries. He also scored a touchdown on a 15-yard completion.



> Originally a fifth-round pick by Tampa Bay in the 2017 NFL Draft out of Boise State, McNichols has also spent time with the Jaguars, Bears, Broncos, Colts, and 49ers, playing in five games and registering four carries for eight yards.

His junior year at Boise State (2016), he finished with 1,709 rushing yards (third in Boise State single-season history) and 23 rushing touchdowns (fourth) on 314 attempts (second). McNichols also caught 37 passes for 474 yards and four touchdowns. His 27 total touchdowns ranked second in the nation and third all-time in a single season at Boise State, while his 2,255 all-purpose yards were the second-most in a season in Boise State

➤ He set a Boise State record with 40 carries against Colorado State and posted just the fifth 100-100 game (100 rushing yards and 100 receiving yards) in Boise State history against BYU.

2020 Notes:

- > Spent the first two weeks of the 2020 season on the practice squad but played in each of the first two games after being elevated to the active roster (standard elevation).
- > Signed to the 53-man roster from the practice squad on Sept. 23.
- > Against Buffalo (10/13), set career highs with nine carries and 28 rushing yards.

20 - RB SENORISE PERRY 6-0, 210, 6th Year, Louisville

- ➤ Perry was signed by the Titans as a free agent on April 30, 2020 after originally signing as a rookie free agent with the Chicago Bears in 2014 and later spending time with the Dolphins and Bills.
- ➤ Prior to joining the Titans, his totals included 11 rushing attempts for 33 yards and three receptions for three yards in 59 career games. He also returned 23 career kickoffs for 456 yards (19.8 avg.).
- ➤ In 2019, he appeared in 11 games for the Bills, totaling three carriers for three yards. He added six special teams tackles, which ranked second on the team.
- ➤ In four seasons (2010-13) at Louisville, he played in 46 games with six starts and posted 289 carries for 1,409 yards and 18 touchdowns to go along with 36 receptions for 359 yards and a score. Tallied 22 kickoff returns for 513 yards. Collected 30 tackles and a forced fumble on special teams. 2020 Notes:
- > Against Jacksonville (9/20), totaled two carries for nine yards, including a six-yard run for a first down during a third-quarter touchdown drive. They were his first two rushing attempts with the Titans.
- Placed on injured reserve on Sept. 23.



TITANS TIGHT ENDS

No.	Name	Ht	Wt	Exp	College
86	Firkser, Anthony	6-2	246	3	Harvard
85	Pruitt, MyCole (R/COVID)	6-2	245	5	Southern Illinois
81	Smith, Jonnu	6-3	248	4	Florida International
87	Swaim, Geoff	6-4	260	6	Texas

#81 - TE JONNU SMITH

6-3, 248, 4th Year, Florida International Click for complete bio

Tight end **Jonnu Smith** is in his fourth NFL season in 2020. He was selected by the Titans in the third round (100th overall) of the 2017 NFL Draft.

In 2019, Smith returned from a serious knee injury in 2018 to play in all 16 games with a career-high 14 starts. He set career highs with 35 receptions and 439 receiving yards and tied his career high with



three touchdown catches. In the playoffs, he started all three games and contributed six receptions for 59 yards and one touchdown. He was named the team's 2019 Ed Block Courage Award recipient.

Smith's 2018 campaign came to a premature end when he suffered a knee injury against the Jacksonville Jaguars on Dec. 6 and was subsequently placed on injured reserve on Dec. 11. Prior to the injury, he played in 13 games with 12 starts and achieved then-career highs with 20 receptions, 258 receiving yards and three touchdowns. He led the club's tight ends in all three categories at the time of his injury.

During the 2017 regular season, Smith was one of three rookie tight ends to appear in all 16 games (**Gerald Everett** and **David Njoku**) and one of two rookie tight ends with at least 13 starts (**O.J. Howard**). He caught 18 passes for 157 yards and two touchdowns, ranking fifth among all rookie tight end in receptions. He also caught three passes for 19 yards in two postseason games.

Smith concluded his four-year career at Florida International University's all-time leader among tight ends in receptions and receiving yards, totaling 178 receptions for 2,001 yards and 18 touchdowns. On the school's all-time receiving list, regardless of position, Smith finished fourth in receiving, fifth in receiving yards and third in receiving touchdowns.

Smith finished his collegiate career registering at least one reception in every game he played. The 43-game streak was the second-longest streak of its kind in school annals.

During his senior campaign, he started 11 games and earned second-team All-Conference USA honors. He registered 42 receptions for 506 yards and four touchdowns.





GAME PREVIEW

PLAYER NOTES

As a sophomore (2014), led all college tight ends with 61 receptions, 710 receiving yards and eight touchdown catches.

Smith is a native of Philadelphia, Pa.

2020 Notes:

- > At Denver (9/14), totaled four receptions for 36 yards, including a oneyard touchdown reception on a pass from Ryan Tannehill in the fourth quarter. It was his ninth career touchdown reception. He also recorded a 22-yard reception on a screen play in the first quarter.
- > Against Jacksonville (9/20), led the team with a career-high 84 receiving yards on four receptions, including a pair of touchdown catches. He set a career long with a 63-yard reception on the first play from scrimmage. His touchdowns included a 13-yard grab in the first quarter and a four-yard reception in the second quarter. It marked his first career game with multiple touchdowns. He improved his season total to three touchdown receptions after also posting a one-yard touchdown catch in the season opener at Denver, and it marked the third time in his career with at least one touchdown in back-to-back games. He improved his career total to 11 touchdown receptions. Additionally, he drew a 22-yard pass interference penalty in the second quarter on third down.
- ➤ At Minnesota (9/27), tied for the team lead with five receptions for a total of 61 yards. He went over the 1,000-yard career receiving mark with his 21-yard grab in the third quarter.
- ➤ Against Buffalo (10/13), registered five receptions for 40 yards and a team-high two touchdowns. His two touchdowns tied his career high, established two games earlier against Jacksonville (Sept. 20). His touchdown grabs against the Bills included a four-yard catch in the third quarter and a seven-yarder in the fourth quarter. He surpassed his previous career high for a season of three touchdown catches (2018 and 2019).

Smith's Career Regular Season Statistics:

Year	GP	GS	Rec	Yds	Avg	Lg	TD
2017	16	13	18	157	8.7	32t	2
2018	13	12	20	258	12.9	61t	3
2019	16	14	35	439	12.5	57	3
2020	4	4	18	221	12.3	63	5
Totals	49	43	91	1,075	11.8	63	13

Smith's Career Postseason Statistics:

Year	GP	GS	Rec	Yds	Avg	Lg	TD
2017	2	1	3	19	6.3	10	0
2019	3	3	6	59	9.8	22	1
Totals	5	4	9	78	8.7	22	1

Smith's NFL Regular Season Single-Game Highs:

Receptions - 6 (Twice, last vs. Tampa Bay, 10/27/19)
Receiving Yards - 84 vs. Jacksonville (9/20/20)
Long Reception - 63 vs. Jacksonville (9/20/20)
Touchdowns - 2 (Twice, last vs. Buffalo, 10/13/20)

Smith's NFL Playoff Single-Game Highs:

Receptions - 3 at Kansas City (1/19/20)
Receiving Yards - 38 at Kansas City (1/19/20)
Long Reception - 22 at Kansas City (1/19/20)
Receiving Touchdowns - 1 at Baltimore (1/11/20)



YARDS AFTER CATCH

Tight end **Jonnu Smith** emerged in 2019 as one of the team's top playmakers and one of the NFL's most capable tight ends in production after the catch. He had 35 receptions for 439 yards during the season, and according to Sportradar, 273 of his receiving yards came after the catch—an average of 7.8 yards after each reception.

Among all qualifying NFL tight ends in 2019 (minimum 32 receptions), Smith's 7.8 average yards after catch ranked second. Only Denver Broncos first-round pick **Noah Fant** (8.3) averaged more YAC than Smith.

Per Sportradar, tight ends with the highest average yards after catch per reception in 2019 (minimum 32 receptions):

				Rec		Avg
Play	/er	Team	Rec	Yds	YAC	YAC
1.	Noah Fant	Denver Broncos	40	562	330	8.3
2.	Jonnu Smith	Tennessee Titans	35	439	273	7.8
3.	George Kittle	San Francisco 49ers	85	1,053	599	7.0
4.	Jordan Akins	Houston Texans	36	418	246	6.8
5.	Darren Waller	Oakland Raiders	90	1,145	570	6.3
	T.J. Hockenson	Detroit Lions	32	367	200	6.3
7.	Jimmy Graham	Green Bay Packers	38	447	226	5.9
	Jared Cook	New Orleans Saints	43	705	254	5.9
9.	Tyler Higbee	Los Angeles Rams	69	734	396	5.7
	Evan Engram	New York Giants	44	467	252	5.7

SMITH EXCEEDS 600 SNAPS

A year after leading all rookie tight ends with 13 starts in 2017, **Jonnu Smith** continued to see a high rate of offensive snaps in 2018, his second NFL season.

Despite spending the final three contests on injured reserve, he participated in 609 total offensive snaps in 2018 (including penalized plays), a total that ranked fourth among all tight ends in their rookie, first-year or second-year seasons. The only three such tight ends with more offensive snaps than Smith were San Francisco's **George Kittle** (925), Cleveland's **David Njoku** (863) and the New York Jets' **Christopher Herndon** (624).

Smith's offensive play total ranked third among all non-linemen on the Titans. Only wide receiver **Corey Davis** (870) and quarterback **Marcus Mariota** (773) had more.

Most offensive snaps in 2018 among rookie, first-year and second-year tight ends (includes offensive plays called back due to penalty):

Pla	yer	Team	Offensive Snaps
1.	George Kittle	San Francisco 49ers	925
2.	David Njoku	Cleveland Browns	863
3.	Christopher Herndon	New York Jets	624
4.	Jonnu Smith	Tennessee Titans	609
5.	Ricky Seals-Jones	Arizona Cardinals	535
6.	lan Thomas	Carolina Panthers	526
7.	Dallas Goedert	Philadelphia Eagles	520
8.	Evan Engram	New York Giants	471
9.	Jordan Thomas	Houston Texans	470
10.	O.J. Howard	Tampa Bay Buccaneers	433

MORE TITANS TIGHT ENDS

86 - TE ANTHONY FIRKSER 6-2, 246, 3rd Year, Harvard

and one touchdown in 12 games.

- ➤ Anthony Firkser was signed by the Titans during the 2018 offseason.
- ➤ In 2019, he set career highs with 15 games played and one start and contributed 14 receptions for 204 yards and one touchdown. He added three catches for 45 yards and a team-high two touchdowns in three playoff games.
- > In 2018, Firkser spent the first two weeks of the season on the Titans' 53-man roster and played one game before spending the next three weeks on the practice squad. He was added back to the 53-man roster on Oct. 9 and went on to produce 19 receptions for 225 yards
- > He was originally signed by the New York Jets as an undrafted free



agent on May 5, 2017. After his release from the Jets, he spent time as a rookie on the practice squad of the Kansas City Chiefs and stayed with the Chiefs for part of the 2018 offseason.

- > Firkser appeared in 29 games with 24 starts over four seasons at Harvard (2013-16) and caught 99 passes for 1,559 yards and 14 touchdowns. He finished his career ranked 12th all-time in school history in receptions, ninth all-time in receiving yards and sixth all-time in touchdown receptions. He was named to the All-Ivy League second team as both a junior and sophomore.
- He is a native of Manalapan, N.J.

2020 Notes:

- > Against Jacksonville (9/20), contributed four receptions for 45 yards and forced a crucial pass interference penalty on third down during the game-winning drive in the fourth quarter.
- Against Buffalo (10/13), recorded three catches for 19 yards.

85 - TE MyCOLE PRUITT

6-2, 245, 5th Year, Southern Illinois

- > MyCole Pruitt was signed by the Titans off the Houston Texans practice squad on Sept. 10, 2018, one day after the season opener.
- ➤ In 2019, he played in all 16 games for the second time in his career and set a career high with 10 starts. He posted six receptions for 90 yards and one touchdown, and he added four catches for 28 yards in three playoff games (one start).



- ➤ His 2018 totals included nine receptions for 102 yards and one touchdown in 15 games (one start).
- > He arrived in Tennessee with 21 games of NFL experience with the Texans, Chicago Bears and Minnesota Vikings. His statistics prior to joining the Titans included 12 receptions for 102 yards.
- > Pruitt was a fifth-round selection by the Vikings in the 2015 NFL Draft.
- > A native of South Bend, Ind., he amassed multiple school records for tight ends during a four-year career at Southern Illinois, where he tallied 211 career receptions for 2,601 yards and 25 touchdowns. He earned All-America honors for both his junior and senior seasons. Pruitt also was named the best tight end in the 30-year history of Missouri Valley Conference.

2020 Notes:

> At Denver (9/14), caught a one-yard touchdown pass from Ryan Tannehill in the second quarter on his only reception of the game. It was his third career touchdown reception.

87 - TE GEOFF SWAIM 6-4, 260, 6th Year, Texas

- > Swaim was signed by the Titans prior to the start of the 2020 season.
- ➤ Originally a seventh-round pick by the Cowboys in the 2015 NFL Draft, Swaim played in 43 total games over five seasons with the Cowboys (2015-18) and the Jaguars (2019). His career totals in that time included 48 catches for 401 yards and a touchdown in his career.



- > In 2019, Swaim appeared in six games with two starts for the Jaguars, totaling 13 receptions for 65 yards.
- > As a senior at the University of Texas, he started all 13 games, spending most of his time helping block for a running game that rushed for 1,786 yards and seven touchdowns. He totaled 13 catches for 84 yards.
- ➤ A native of Chico, Calif., Swaim played at Butte College in Oroville, Calif., for two years prior to transferring to Texas.

2020 Notes:

> Against Buffalo (10/13), saw his first action of the season and registered his first start in a Titans uniform (21st career start).



TITANS WIDE RECEIVERS

No.	Name	Ht	Wt	Exp	College
11	Brown, A.J.	6-1	226	2	Mississippi
84	Davis, Corey (R/COVID)	6-3	209	4	Western Michigan
10	Humphries, Adam	5-11	195	6	Clemson
14	Raymond, Kalif	5-8	182	3	Holy Cross
15	Westbrook-Ikhine, Nick	6-2	211	R	Indiana

#11 - WR A.J. BROWN

6-1, 226, 2nd Year, Mississippi Click for complete bio

Wide receiver **A.J. Brown** is in his second NFL season in 2020. He was selected by the Titans in the second round (51st overall) of the 2019 NFL Draft.

As a rookie, Brown led the Titans in every major receiving category, totaling 52 catches for 1,051 yards and eight touchdowns. He added a 49-yard rushing touchdown. Among all rookies in franchise



history, Brown ranked third in receiving yards and fifth in receptions, and he tied for the third-highest receiving touchdown total.

Brown led the 2019 NFL rookie class in receiving yards and total touchdowns, and he tied for the rookie lead in touchdown receptions. He also placed fifth among rookies in receptions. Among all NFL players in 2019—rookies and veterans—Brown finished second in receiving average (20.2), behind only the Los Angeles Chargers' **Mike Williams** (20.4).

During a three-year career at Mississippi (2016-18), Brown became the program's all-time leading receiver with 2,984 yards. He ranked third in school history with 189 receptions and fifth all-time with 19 touchdowns. Brown averaged 15.8 yards per catch and 82.9 yards per game, and he tallied the most 100-yard receiving games in Ole Miss history with 12. He became the only receiver in Ole Miss history to tally 60 or more receptions in back-to-back seasons.

In 2018, Brown started all 12 games and set Ole Miss' single-season receiving records in yards (1,320) and catches (85), leading the SEC in both categories. His 1,320 receiving yards ranked seventh in the nation. Brown caught six touchdowns, averaging 110.0 yards per game, and he topped the 100-yard receiving mark in six contests. He earned AP first-team All-SEC and third-team All-American honors for the second consecutive season.

Brown was selected in the 19th round of the 2016 Major League Baseball Draft by the San Diego Padres as a centerfielder and he participated in the team's extended spring training program each summer from 2016-18.

He is a native of Starkville, Miss.

2020 Notes:

- > At Denver (9/14), posted five receptions for 39 yards. It was his 17th consecutive regular season game with at least one reception to begin his career. On the game-winning drive late in the fourth quarter, he drew a key 16-yard pass interference penalty.
- > Against Jacksonville (9/20) and at Minnesota (9/27), he was inactive with a knee injury.
- > Against Buffalo (10/13), returned to the lineup and led the team with seven receptions and 82 receiving yards, including a touchdown reception. It was the second-highest reception total of his career (eight vs. Houston on Dec. 15, 2019) and his seventh-highest receiving yardage total. He recorded his first touchdown of the season and the ninth touchdown reception of his career on a 16-yard pass from Ryan Tannehill in the first quarter

Brown's Career Regular Season Statistics:

Year	Team	GP	GS	Rec	Yds	Avg	Lg	TD
2019	Ten	16	11	52	1,051	20.2	91	8
2020	Ten	2	1	12	121	10.1	16	1
Totals		18	12	64	1.172	18.3	91	9

GAME PREVIEW

Brown's 2019/Career Postseason Statistics:

Year	Team	GP	GS	Rec	Yds	Avg	Lg	TD
	Ten							

Brown's Regular Season Single-Game Highs:

Receptions - 8 vs. Houston (12/15/19)

Receiving Yards - 153 at Oakland (12/8/19)

Long Reception - 91t at Oakland (12/8/19)

Touchdown Receptions - 2 (twice, last at Oakland, 12/8/19)

Brown's Playoff Single-Game Highs:

Receptions - 3 at Kansas City (1/19/20)

Receiving Yards - 51 at Kansas City (1/19/20)

Long Reception - 37 at Kansas City (1/19/20)

Touchdown Receptions - (none)

FRANCHISE ROOKIE RECEIVING

Wide receiver **A.J. Brown** was the team's leading receiver in every major category during the 2019 regular season, and he vaulted high up the franchise's all-time rookie receiving charts.

Brown had 52 receptions for 1,051 yards for an average of 20.2 yards per catch, and he scored on eight touchdown receptions. He added a 49-yard rushing touchdown.

Among rookies in the history of the organization, Brown ranked third in receiving yards and fifth in receptions, and he tied for the third-highest receiving touchdown total.

Most receiving yards by a rookie in franchise history:

Play	yer	Season	Rec Yds	
1.	Bill Groman	1960	1,473	
2.	Ernest Givins	1986	1,062	
3.	A.J. Brown	2019	1,051	
3.	Chris Sanders	1995	823	
5.	Charlie Hennigan	1960	722	
6.	Kenny Britt	2009	701	
7.	Jerry LeVias	1969	696	
8.	Kendall Wright	2012	626	
9.	Mac Haik	1968	584	
10.	Dorial Green-Beckham	2015	549	

Most <u>receptions</u> by a rookie in franchise history:

Play	yer	Season	Receptions	
1.	Bill Groman	1960	72	
2.	Kendall Wright	2012	64	
3.	Ernest Givins	1986	61	
4.	Sid Blanks	1964	56	
5.	A.J. Brown	2019	52	
6.	Charlie Hennigan	1960	44	
7.	Chris Johnson	2008	43	
8.	Kenny Britt	2009	42	
	Jerry LeVias	1969	42	
10.	Tajaé Sharpe	2016	41	

Most touchdown receptions by a rookie in franchise history:

Play	yer	Season	Rec TD	
1.	Bill Groman	1960	12	
2.	Chris Sanders	1995	9	
3.	A.J. Brown	2019	8	
	Mac Haik	1968	8	
5.	Charlie Hennigan	1960	6	
	Tony Jones	1990	6	
7.	Billy Cannon	1960	5	
	Curtis Duncan	1987	5	
	Jerry LeVias	1969	5	
10.	(several tied)		4	

ROOKIE & IST-YEAR RECEIVING LEADERS

Week 6: Titans vs. Texans

Titans wide receiver **A.J. Brown**, a second-round pick in the 2019 NFL Draft (51st overall), led the 2019 rookie class in receiving yards (1,051), and he tied for the rookie lead in touchdown receptions (eight). He also placed fifth in receptions.

Most receiving yardage in 2019 by NFL rookies and first-year players:

Play	yer	Team	Position	Rec Yds
1.	A.J. Brown	Tennessee Titans	WR	1,051
2.	Terry McLaurin	Washington Redskins	WR	919
3.	DK Metcalf	Seattle Seahawks	WR	900
4.	Deebo Samuel	San Francisco 49ers	WR	802
5.	Darius Slayton	New York Giants	WR	740
6.	Diontae Johnson	Pittsburgh Steelers	WR	680
7.	Hunter Renfrow	Oakland Raiders	WR	605
8.	Marquise Brown	Baltimore Ravens	WR	584
9.	Noah Fant	Denver Broncos	TE	562
10.	Mecole Hardman	Kansas City Chiefs	WR	538

Most receptions in 2019 by NFL rookies and first-year players:

Play	yer	Team	Position	Rec	
1.	Diontae Johnson	Pittsburgh Steelers	WR	59	
2.	Terry McLaurin	Washington Redskins	WR	58	
	DK Metcalf	Seattle Seahawks	WR	58	
4.	Deebo Samuel	San Francisco 49ers	WR	57	
5.	A.J. Brown	Tennessee Titans	WR	52	
6.	Miles Sanders	Philadelphia Eagles	RB	50	
7.	Hunter Renfrow	Oakland Raiders	WR	49	
8.	Darius Slayton	New York Giants	WR	48	
9.	Marquise Brown	Baltimore Ravens	WR	46	
10.	Noah Fant	Denver Broncos	TE	40	

Most <u>touchdown receptions</u> in 2019 by NFL rookies and first-year players:

Play	/er	Team	Position	TD
1.	A.J. Brown	Tennessee Titans	WR	8
	Darius Slayton	New York Giants	WR	8
3.	DK Metcalf	Seattle Seahawks	WR	7
	Terry McLaurin	Washington Redskins	WR	7
	Marquise Brown	Baltimore Ravens	WR	7
6.	Mecole Hardman	Kansas City Chiefs	WR	6
7.	Diontae Johnson	Pittsburgh Steelers	WR	5
	Foster Moreau	Oakland Raiders	TE	5
9.	Hunter Renfrow	Oakland Raiders	WR	4
	Steven Sims	Washington Redskins	WR	4



2019 RECEIVING LEADERS, FINAL 6 GAMES

Over the final six regular season games of 2019, Titans second-round pick **A.J. Brown** not only led all rookies but also led all NFL players with 605 receiving yards and a remarkable average of 24.2 yards per catch. His five touchdown receptions in the final six games tied for the second-most in the NFL.

Most receiving yards in the final six games (team games) of 2019:

Player		Team	Rec	Yds	Avg	TD
1.	A.J. Brown	Tennessee	25	605	24.2	5
2.	DeVante Parker	Miami	32	598	18.7	5
3.	Michael Thomas	New Orleans	55	584	10.6	4
4.	Robert Woods	L.A. Rams	45	568	12.6	2
5.	Breshad Perriman	Tampa Bay	26	550	21.2	5
6.	Tyler Higbee	L.A. Rams	48	542	11.3	2
7.	Allen Robinson	Chicago	41	514	12.5	4
8.	George Kittle	San Francisco	39	512	13.1	3
	Julio Jones	Atlanta	40	512	12.8	2
10.	Travis Kelce	Kansas City	41	488	11.9	2
	Christian McCaffrey	Carolina	57	488	8.6	1

2019 RECEIVING AVERAGE LEADERS

Titans rookie wide receiver **A.J. Brown** finished second among all qualifying NFL players in 2019 in receiving average. Only the Chargers' **Mike Williams** (20.4) averaged more yards per reception than Brown.

Highest receiving average in 2019 (all players; minimum 16 receptions):

Play	yer	Rec	Rec Yds	Rec Avg	
1.	Mike Williams	49	1,001	20.4	
2.	A.J. Brown	52	1,051	20.2	
3.	Kenny Golladay	65	1,190	18.3	
4.	Stefon Diggs	63	1,130	17.9	
	Breshad Perriman	36	645	17.9	
6.	Mike Evans	67	1,157	17.3	
7.	Michael Gallup	66	1,107	16.8	
8.	James Washington	44	735	16.7	
	DeVante Parker	72	1,202	16.7	
10.	Chris Conley	47	775	16.5	



45+ YARD SCRIMMAGE PLAYS

A.J. Brown had a league-leading total among all players of nine scrimmage plays of at least 45 yards during the 2019 regular season. He had eight receptions that went for a minimum of 45 yards and added a 49-yard rushing attempt for a touchdown.

Wide receivers **Mike Williams** of the Los Angeles Chargers and **Stefon Diggs** of the Minnesota Vikings tied for second in the NFL with six scrimmage plays of at least 45 yards in 2019.

Most scrimmage plays of 45 yards or more in 2019:

Week 6: Titans vs. Texans

			45+ Yard
Play	ver er	Team	Scrimmage Plays
1.	A.J. Brown	Tennessee Titans	9
2.	Mike Williams	Los Angeles Charge	ers 6
	Stefon Diggs	Minnesota Vikings	6
4.	Amari Cooper	Dallas Cowboys	5
	Saquon Barkley	New York Giants	5
6.	Derrick Henry	Tennessee Titans	4
	D.J. Moore	Carolina Panthers	4
	DeVante Parker	Miami Dolphins	4
	Kenny Golladay	Detroit Lions	4
	Leonard Fournette	Jacksonville Jaguar	rs 4
	Marquez Valdes-Scantling	Green Bay Packers	4
	Mike Evans	Tampa Bay Buccan	eers 4

45+ YARD RUN & 90+ YARD CATCH

A.J. Brown's longest scrimmage play of his rookie season was a 91-yard touchdown reception at Oakland on Dec. 8. That play in combination with his 49-yard touchdown run on Dec. 22 against New Orleans made him only the fifth NFL player since 1948 with at least one touchdown catch of 90-plus yards and at least one touchdown run of 45-plus yards in the same season.

Prior to Brown, the last time a player did so was 1985, when New England Patriots running back **Craig James** had a 90-yard touchdown reception to go with touchdown runs of 65 and 57 yards.

NFL players since 1948 with a touchdown reception of at least 90 yards and a rushing touchdown of at least 45 yards in the same season:

			Long	Long
Player (Pos)	Team	Year	TD Rec	TD Run
A.J. Brown (WR)	Tennessee	2019	91	49
Craig James (RB)	New England	1985	90	65
Ollie Matson (RB/FL)	L.A. Rams	1961	96	69
John David Crow (RB/TE)	Chicago Cardinals	1958	91	83
Billy Grimes (RB)	Green Bay	1950	96	73

50 RECEPTIONS, 1,000 YARDS

A.J. Brown enjoyed one of the finest seasons in franchise history by a rookie wide receiver. His 2019 regular season totals included 52 receptions, 1,051 receiving yards and eight touchdown catches, and his 20.2-yard receiving average ranked second in the NFL.

Brown achieved a rare statistical combination matched by only three other NFL rookies since 1970. Since then, **John Jefferson** (1978), **Bill Brooks** (1986), **Randy Moss** (1998) and Brown are the league's only rookies to have a minimum of 50 receptions, 1,000 receiving yards and five receiving touchdowns while averaging at least 17.0 yards per catch.

NFL rookies since 1970 with 50 receptions, 1,000 receiving yards, five touchdown receptions and a 17.0-yard receiving average:

Player	Year	Team	Rec	Yards	TD	Avg
A.J. Brown	2019	Tennessee	52	1,051	8	20.2
Randy Moss	1998	Minnesota	69	1,313	17	19.0
Bill Brooks	1986	Indianapolis	65	1,131	8	17.4
John Jefferson	1978	San Diego	56	1,001	13	17.9



6-3, 209, 4th Year, Western Michigan Click for complete bio

Wide receiver Corey Davis is in his fourth NFL season in 2020. He was selected by the Titans with the fifth overall pick in the 2017 NFL Draft.

During his first three seasons, Davis led the Titans in total receptions (142), receiving yards (1,867) and receiving first downs (97), and his six touchdown catches tied for third place on the club.



Week 6: Titans vs. Texans

Davis' 2019 statistics included 43 receptions for 601 yards and a pair of touchdowns in 15 games (11 starts). He added 68 yards and a touchdown on six receptions during the playoffs.

Davis led the Titans offense in 2018 with 65 receptions, 891 receiving yards and four touchdowns. His yardage total ranked ninth among all AFC wide receivers.

As a rookie, Davis totaled 34 receptions for 375 yards in 11 games (nine starts). He started both postseason contests and contributed nine receptions for 98 yards and a team-high two touchdowns.

In four seasons at Western Michigan (2013-2016), Davis played and started 50 games. He registered 332 career receptions for 5,285 yards and 52 touchdowns, setting the Mid-American Conference record in each category and becoming the only player in FBS history with 300 catches, 5,000 yards and 50 touchdowns. His 5,285 career receiving yards were the most in FBS history, and he ended his career ranked second all-time in FBS history with 52 career receiving touchdowns (60 by Jarett Dillard). Davis' 332 career receptions ranked fourth all-time in FBS annals.

As a senior, he set career highs with 97 receptions, 1,500 receiving yards and 19 touchdowns, ranking eighth, seventh and first (tied) in the FBS, respectively. He helped the Broncos win the MAC and go undefeated until suffering their first loss in the Cotton Bowl. Davis' record-setting, All-American campaign included five games of 100-plus yards and six games of two or more receiving touchdowns.

Davis is a native of Wheaton, III.

2020 Notes:

- > At Denver (9/14), led the team on Monday Night Football with seven receptions and 101 receiving yards, including a long reception of 23 yards in the second quarter. His reception total tied for the second-highest number of his career, and his yardage total ranked third in his career. He contributed a nine-yard catch for a first down during the game-winning scoring drive late in the fourth quarter. It was the eighth 100-yard receiving game in franchise history by a player in a Week 1 road game, most recently by A.J. Brown at Cleveland in 2019.
- > Against Jacksonville (9/20), totaled three receptions for 36 yards, including a touchdown on a nine-yard pass from Ryan Tannehill in the first quarter. It was his first touchdown of 2020 and the seventh touchdown of his four-year career. He reached 150 career receptions on his nine-yard touchdown catch and reached the 2,000-yard career receiving mark on his 17-yard catch in the third quarter.
- > At Minnesota (9/27), tied for the team lead with five receptions for 69 receiving yards. On his first reception, he extended his streak to 25 consecutive receptions resulting in a first down. The streak ended on his next catch. It was the longest active streak in the NFL at the time. He turned a pass from Ryan Tannehill into a 38-yard gain in the third quarter, leading



to a Titans touchdown three plays later.

Placed on reserve/COVID-19 on Oct. 7.

Davis' Career Regular Season Statistics:

Year	Team	GP	GS	Rec	Yds	Avg	Lg	TD
2017	Ten	11	9	34	375	11.0	37	0
2018	Ten	16	16	65	891	13.7	51	4
2019	Ten	15	11	43	601	14.0	38	2
2020	Ten	3	3	15	206	13.7	38	1
Totals		45	39	157	2.073	13.2	51	7

Davis' Career Postseason Statistics:

Year	Team	GP	GS	Rec	Yds	Avg	Lg	TD
2017	Ten	2	2	9	98	10.9	17	2
2019	Ten	3	3	6	68	11.3	22	1
Plavof	f Totals	5	5	15	166	11.1	22	3

Davis' Regular Season Single-Game Highs:

Receptions - 9 vs. Philadelphia (9/30/18)

Receiving Yards - 161 vs. Philadelphia (9/30/18)

Long Reception - 51 vs. Philadelphia (9/30/18)

Receiving Touchdowns - 1 (Seven times, last vs. Jacksonville, 9/20/20)

Davis' Playoff Single-Game Highs:

Receptions - 5 (Twice, last at Kansas City, 1/19/20)

Receiving Yards - 65 at Kansas City (1/19/20)

Long Reception - 22 at Kansas City, 1/19/20)

Receiving Touchdowns - 2 at New England (1/13/18)

PCT. OF RECEPTIONS FOR FIRST DOWNS

Since the beginning of the 2019 season, Corey Davis has been one of the NFL's most efficient receivers when it comes to catching passes for first downs. Of all players with at least 32 receptions during that time, only three players have a higher percentage of receptions for first downs.

Highest percentage of receptions for first downs from 2019-2020:

			Receiving		
Player		Receptions	1st Downs	Percentage	
1.	Tre'Quan Smith	34	29	85.3	
2.	Alshon Jeffery	43	36	83.7	
3.	Kenny Golladay	75	60	80.0	
4.	Corey Davis	58	46	79.3	
5.	Mike Williams	61	48	78.7	
6.	Mike Evans	89	70	78.7	
7.	Tyrell Williams	42	33	78.6	
8.	Calvin Ridley	92	72	78.3	
9.	Michael Gallup	83	64	77.1	
10.	A.J. Brown	64	49	76.6	

CONVERTING THIRD DOWNS

Corey Davis led the team in overall receiving in 2018, and he also became a favorite target on third down.

Twenty-three of his 65 catches came on third down, and of those plays, 20 resulted in first downs. His 20 receptions to convert third downs tied for the eighth-highest total in the NFL and were the most by a Titans player since tight end Delanie Walker's 21 such catches in 2015.

Most third-down conversions on receptions in 2018:

Play	/er	3rd Down Receptions	Converted for 1st Down
1.	Julio Jones	32	24
2.	Tyler Boyd	24	22
	Michael Thomas	30	22
	DeAndre Hopkins	30	22
5.	Adam Thielen	29	21
	Travis Kelce	24	21
	T.Y. Hilton	24	21
8.	Corey Davis	23	20
	Mike Evans	21	20
10.	Davante Adams	27	19
	Dede Westbrook	22	19

100 RECEPTIONS IN 29 GAMES

Against Indianapolis on Sept. 15, 2019, Corey Davis reached 100 career receptions. In doing so, he became one of the franchise's fastest players to 100 receptions.

Since the 1970 AFL-NFL merger, only wide receivers Kendall Wright (22 games) and Ernest Givins (24) hit 100 receptions with the Titans/Oilers within their first 30 games prior to Davis.

Fewest career NFL games needed to reach 100 receptions with the franchise, 1970-2019:

			Games to Reach	
Play	yer	Pos	100 Receptions	
1.	Kendall Wright	WR	22	
2.	Ernest Givins	WR	24	
3.	Corey Davis	WR	29	
4.	Kenny Britt	WR	31	
5.	Chris Johnson	RB	33	
6.	Haywood Jeffires	WR	37	
	Ben Troupe	TE	37	
8.	Kevin Dyson	WR	38	
9.	Billy Johnson	WR	39	
10.	Chris Sanders	WR	40	

AMONG FASTEST TO 1,000 REC YARDS

On Nov. 26, 2018 at Houston, Titans wide receiver Corey Davis hit the 1,000-yard career receiving mark in his 22nd NFL game.

Davis reached the 1,000-yard mark in fewer career games than all but two players for the franchise since 1970. In that time period, only **Ernest** Givins and Chris Sanders hit the mark in fewer games. Givins reached 1,000 receiving yards in his 14th career game in 1985, and Sanders took 21 games from 1995-1996 to reach the plateau. Davis tied Kendall Wright, who also hit 1,000 receiving yards in his 22nd game (2012–2013).

Titans/Oilers to reach 1,000 receiving yards in the fewest games at the beginning of a career, 1970-present:

			Games to	
Player		Season(s)	1,000 Rec Yards	
1.	Ernest Givins	1985	14	
2.	Chris Sanders	1995-1996	21	
3.	Corey Davis	2017-2018	22	
	Kendall Wright	2012-2013	22	
5.	Kenny Britt	2009-2010	23	



#10 - WR ADAM HUMPHRIES

5-11, 195, 6th Year, Clemson Click for complete bio

Week 6: Titans vs. Texans

Wide receiver Adam Humphries is in his sixth NFL season and his second campaign with the Titans in 2020. He was signed as an unrestricted free agent on March 15, 2019 after spending the first four years of his career (2015-18) with the Tampa Bay Buccaneers.



Humphries appeared in the first 12 games of

the regular season before suffering an ankle injury, which caused him to be inactive for the final four games in December. His regular season totals included 37 receptions for 374 yards and a pair of touchdowns. He returned for the AFC Championship Game and registered four catches for 25 yards.

In 60 career games with the Buccaneers (17 starts), Humphries totaled 219 receptions for 2,329 yards and nine touchdowns, increasing his reception and yardage totals every season. He also returned 51 punts for 425 yards.

In 2018, Humphries set career highs with 76 receptions, 816 receiving yards and five touchdowns. Aligned in the slot (per Sportradar and Next Gen Stats), he ranked first in the NFL in receiving first downs (42), tied for second in receptions (59), and finished second in total yards after catch

A native of Spartanburg, S.C., Humphries played four seasons at Clemson, where he accumulated 127 catches for 1,097 yards and three touchdowns in 53 career games.

He entered the NFL by signing with the Buccaneers as an undrafted free agent on May 11, 2015.

2020 Notes:

- > At Denver (9/14), finished second on the team with six receptions and 47 receiving yards. He had two receptions for 14 yards during the gamewinning drive in the fourth quarter. His six catches tied his high mark for number of receptions in a Titans uniform.
- > Against Jacksonville (9/20), posted a team-high five receptions for 48 yards and one touchdown. He scored on an 18-yard pass from Ryan Tannehill in the third quarter to register his first touchdown of 2020 and the 12th touchdown catch of his career
- > At Minnesota (9/27), recorded four receptions for 41 yards, including a 23-yard catch.
- > Placed on reserve/COVID-19 on Oct. 2 and removed from the list on Oct. 14, 2020

Humphries' Career Regular Season Receiving Statistics:

Year	Team	GP	GS	Rec	Yds	Avg	Lg	TD
2015	TB	13	0	27	260	9.6	27	1
2016	TB	15	4	55	622	11.3	42t	2
2017	TB	16	3	61	631	10.3	43	1
2018	TB	16	10	76	816	10.7	51	5
2019	Ten	12	3	37	374	10.1	30	2
2020	Ten	3	1	15	136	9.1	23	1
Totals		75	21	271	2.839	10.5	51	12

Humphries' Career Regular Season Punt/Kickoff Return Statistics:

Year	Team	PR	Yds	Avg	Lg	TD	KR	Yds	Avg	Lg	TD
2015	TB	0	0	-	-	0	0	0	-	-	0
2016	TB	24	237	9.9	25	0	4	47	11.8	17	0
2017	TB	6	49	8.2	19	0	0	0	-	0	0
2018	TB	21	139	6.6	16	0	2	17	8.5	13	0
2019	Ten	12	78	6.5	21	0	0	0	-	-	0
2020	Ten	0	0	-	-	0	0	0	-	-	0
Totals		63	503	8.0	25	0	6	64	10.7	17	0

Humphries' 2019/Career Postseason Receiving Statistics:

Year	Team	G٢	GS	Rec	Yds	Avg	Lg	<u> 10</u>	
2019	Ten	1	0	4	25	6.3	9	0	

Humphries' Regular Season Single-Game Highs:

Receptions - 10 vs. Carolina (1/1/17)

Receiving Yards - 102 vs. New Orleans (12/31/17)

Long Reception - 51 at Atlanta (10/14/18)

Receiving Touchdowns - 2 at Carolina (11/4/18)

Punt Returns - 5 at Arizona (9/18/16)

Punt Return Yards - 48 vs. Seattle (11/2716)



Punt Return Long - 25 at Arizona (9/18/16) Kickoff Retuns - 1 (Six times, last vs. Philadelphia 9/16/18) Kick Return Yards - 17 at San Francisco (10/23/16) Kickoff Return Long - 17 at San Francisco (10/23/16)

Humphries' Playoff Single-Game Highs: Receptions - 4 at Kansas City (1/19/20) Receiving Yards - 25 at Kansas City (1/19/20) Long Reception - 9 at Kansas City (1/19/20) Receiving Touchdowns - (none)

2018 RECEIVING FROM THE SLOT

While playing for the Tampa Bay Buccaneers in 2018, Adam Humphries totaled 76 receptions for 816 yards and five touchdowns.

When he was aligned in the slot, Humphries was among the NFL's most productive players. Per Sportradar and Next Gen Stats, among all NFL wide receivers in the slot, Humphries ranked first in receiving first downs (42), tied for second in receptions (59), and finished second in total yards after catch (319).

Most first-down receptions from the slot among wide receivers in

Wic	de Receiver	1st Downs	
1.	Adam Humphries	42	
2.	Adam Thielen	38	
3.	Cole Beasley	36	
4.	JuJu Smith-Schuster	35	
5.	Tyler Boyd	33	

Most receptions from the slot among wide receivers in 2018:

Wic	de Receiver	Receptions
1.	Adam Thielen	69
2.	Adam Humphries	59
	JuJu Smith-Schuster	59
4.	Dede Westbrook	55
5.	Cole Beasley	54

Most receiving yards from the slot among wide receivers in 2018:

Wic	le Receiver	Rec Yards
1.	Tyreek Hill	858
2.	JuJu Smith-Schuster	788
3.	Tyler Boyd	722
4.	Adam Thielen	718
5.	Adam Humphries	666

Most yards after catch from the slot among wide receivers in 2018:

Wic	le Receiver	Yards After Catch
1.	JuJu Smith-Schuste	er 349
2.	Adam Humphries	319
3.	Dede Westbrook	313
4.	Tyreek Hill	301
5.	Tyler Boyd	298

MORE TITANS WIDE RECEIVERS

14 - WR KALIF RAYMOND 5-8, 182, 3rd Year, Holy Cross

> Raymond joined the Titans as a member of the practice squad on Dec. 24, 2018. He was first promoted to the active roster from the practice squad on Oct. 26, 2019.

In eight games in 2019, he produced nine receptions for 170 yards and one touchdown, four punt returns for 45 yards (11.3 avg.) and 18 kickoff returns for 403 yards (22.4 avg.). Additionally, he appeared in



two playoff games and totaled one reception for a 45-yard touchdown, one punt return for nine yards and four kickoff returns for 68 yards (17.0 avg.).

- ➤ In 2018, Raymond spent a total of three games on the Titans practice squad, as well as one game on the New York Giants practice squad.
- > Raymond arrived in Tennessee with 12 games of NFL experience with the Denver Broncos, New York Jets and Giants. His statistics prior to joining the Titans included 29 punt returns for 210 yards and 20 kick returns for 408 yards.
- > Raymond originally signed with the Broncos as a rookie free agent on May 6, 2016. He spent the majority of his rookie season on the Broncos practice squad before being elevated to the active roster and appearing in four contests. He tallied 11 punt returns for 111 yards and six kick returns for 137 yards.
- In 2017, Raymond spent time on the practice squads and active rosters of both the New York Jets and New York Giants. He appeared in two games for the Jets (Weeks 1-2) and returned five punts for 38 yards and three kicks for 85 yards. He was re-signed to the Jets practice squad for Weeks 3-4 before being waived and signed to the Giants' practice squad on Oct. 11, 2017. He was elevated to the active roster and saw action in six total contests for the Giants, returning 13 punts for six yards and 11 kicks for 186 yards.
- > Raymond played in 40 games with 23 starts over four seasons (2012-15) as a wide receiver and return specialist for Holy Cross. He totaled 155 receptions for 1,683 yards and 14 touchdowns, returned 62 punts for 464 yards and a score, as well as 80 kick returns for 1,809 yards and two touchdowns.
- > He is a native of Lawrenceville, Ga.

2020 Notes:

- > At Minnesota (9/27), led the team with a career-high 118 receiving yards on three receptions, logging his first career 100-yard game. He recorded a 44-yard reception during the first series of the game and then posted a career-long 61-yard catch in the third quarter, leading to a Titans touchdown two plays later. His receiving yardage total was the most by a Titans player on three or fewer receptions since Dec. 5, 2004, when Drew Bennett had 124 yards on three catches at Indianapolis. Raymond added a 30-yard kickoff return and two punt returns for five yards.
- > Against Buffalo (10/13), recorded his second start of the season to set a career high. He totaled two receptions for 26 yards, two punt returns for 40 yards and two kickoff returns for 35 yards. He produced a career-long 40-yard punt return in the first quarter, beating his previous long of 25 yards (twice, last at Buffalo on Sept. 10, 2017). It was the longest punt return for the Titans since Adoree' Jackson's 46-yarder at Jacksonville on Sept. 17, 2017. He also caught a 20-yard pass to convert a third-and-20 in the first

15 - WR NICK WESTBROOK-IKHINE (pronounced uh-KEEN-uh)

6-2, 211, Rookie, Indiana

- > The Lake Mary, Fla., native was originally signed by the Titans as an undrafted free agent on May 7, 2020. He was promoted to the Titans active roster on Sept. 16, 2020.
- > The former Indiana product appeared in 52 games with 36 starts and totaled 144 receptions for 2,226 yards with 16 touchdowns over four collegiate seasons.



- > Westbrook-Ikhine ranked sixth in school history in catches, seventh in yardage and touchdowns, and tied for seventh in 100-yard receiving games (six). He became the seventh Hoosier to reach 125 receptions and 2,000 yards.
- As a senior (2019), caught 42 passes for 572 yards and five touchdowns. His touchdowns total tied for the team lead.
- ➤ As a junior (2018), recorded 42 catches for a team-leading 590 yards and four touchdowns. He averaged 49.2 yards per game and 14.0 yards per

- As a sophomore (2016), totaled 995 receiving yards to lead the team and ranked seventh on Indiana's single-season list.
- 2020 Notes:
- > Against Jacksonville (9/20), made his NFL debut at wide receiver and on special teams.
- > Against Buffalo (10/13), registered his first NFL reception in the second quarter, picking up seven yards and a first down.



TITANS OFFENSIVE LINEMEN

CENTERS

No.	Name	Ht	Wt	Exp	College		
62	Brewer, Aaron	6-1	274	R	Texas State		
60	Jones, Ben	6-3	308	9	Georgia		
52	Munyer, Daniel	6-1	305	3	Colorado		
	GUARDS						
No.	Name	Ht	Wt	Exp	College		
64	Davis, Nate	6-3	316	2	Charlotte		

6-4

309 3

325 11

Arizona State

Indiana

TACKLES

Douglas, Jamil

Saffold III, Rodger

75

No.	Name	Ht	Wt	Exp	College
71	Kelly, Dennis	6-8	321	9	Purdue
77	Lewan, Taylor	6-7	309	7	Michigan
70	Sambrailo, Ty	6-5	311	6	Colorado State
79	Wilson, Isaiah	6-6	350	R	Georgia

#64 • G NATE DAVIS

6-3, 316, 2nd Year, Charlotte Click for complete bio

Nate Davis is in his second NFL season in 2020. He was selected by the Titans in the third round (82nd overall) of the 2019 NFL Draft.

As a rookie in 2019, Davis played in 13 games with 12 starts at right guard. It was the highest number of starts at guard by a Titans rookie since Chance Warmack's 16 starts in 2013. He also started all three of the team's postseason games.



In four seasons at Charlotte (2015-18), Davis appeared in 41 career games with 37 starts. A four-year starter on the offensive line, Davis started at guard from 2015-17 before switching to right tackle for his senior season in 2018.

He is a native of Ashburn, Va.

Davis' Career Regular Season Games Played/Games Started:

Year	Team	GP	GS	Starts by Position	
2019	Ten	13	12	RG-12	
2020	Ten	4	4	RG-4	
NFL Totals		17	16	RG-16	

Davis' Career Postseason Games Played/Games Started:

Year	Team	GP	GS	Starts by Position	
2019	Ten	3	3	RG-3	
Playof	f Totals	3	3	RG-3	

#60 - C BEN JONES

6-3, 303, 9th Year, Georgia Click for complete bio

Center **Ben Jones** is in his ninth NFL season and his fifth campaign with the Titans in 2020. He was signed as an unrestricted free agent on March 10, 2016.

From 2012 through 2019, Jones appeared in 127 of 128 possible regular season games, including starts in all but one game during his first four seasons in Tennessee.



In 2019, Jones captained an offensive line that helped running back **Derrick Henry** win the NFL's rushing title (1,540 yards). He started all three playoff games en route to an AFC Championship Game appearance.

On Dec. 12, 2019, Jones was named the Titans nominee for the Walter Payton NFL Man of the Year Award. Considered one of the league's most prestigious honors, the award recognizes an NFL player for outstanding community service activities off the field, as well as excellence on the field.

On Nov. 3, 2019, Jones' streak of 120 consecutive games played and 88 consecutive starts came to an end when he was deactivated with a concussion. At the time, Jones' consecutive games streak tied Kansas City's **Mitchell Schwartz** for the longest active streak in the NFL among offensive linemen, and his starting streak ranked first in the NFL among all centers.

Jones started all 16 games at center in 2018, registering a start in every contest for the fifth consecutive season, dating back to his third year in Houston (2014).

In his first year in Tennessee, Jones played a key role in an offensive turnaround. The veteran was a key cog in a line that helped the Titans finish 11th overall in offense, third in rushing and tied for seventh in fewest sacks allowed.

Jones was originally selected by the Houston Texans in the fourth round (99th overall) of the 2012 NFL Draft. Over the following four seasons, he started contests at center and both guard spots. He was a starter on two playoff teams in Houston (2012 and 2015).

In 2015, Jones started every game at center, extending his streak of consecutive regular season games played to 64, which was the second-longest active streak among NFL centers at the conclusion of the season.

A native of Centreville, Ala., Jones attended the University of Georgia, where his 49 total starts ranked third in school annals. He was a two-time All-SEC selection by the league's coaches and was named to Georgia's Team of the Decade. As a senior (2011), the team captain earned All-SEC first-team honors.

Jones' Career Regular Season Games Played/Games Started:

Year	Team	ĞP	GS	Starts by Position
2012	Hou	16	10	RG-10
2013	Hou	16	1	RG-1
2014	Hou	16	16	LG-16
2015	Hou	16	16	C-16
2016	Ten	16	16	C-16
2017	Ten	16	16	C-16
2018	Ten	16	16	C-16
2019	Ten	15	15	C-15
2020	Ten	4	4	C-4
NFL To	tals	131	110	C-83, LG-16, RG-11

Jones' Career Postseason Games Played/Games Started:

Year	Team	GP	GS	Starts by Position	_
2012	Hou	2	2	RG-2	
2015	Hou	1	1	C-1	
2017	Ten	2	2	C-2	
2019	Ten	3	3	C-3	_
Playoff Totals		8	8	C6, RG-2	

GAME PREVIEW

#71 • T DENNIS KELLY

Week 6: Titans vs. Texans

6-8, 321, 9th Year, Purdue Click for complete bio

TennesseeTitans.com/Media

Dennis Kelly is in his ninth NFL season and his fifth campaign with the Titans in 2020. He was acquired in a trade with the Philadelphia Eagles on Aug. 16, 2016. In exchange for Kelly, the Titans dealt wide receiver Dorial Green-Beckham to the Eagles.

Kelly appeared in 15 games during the 2019 regular season, including starts at left tackle in

each of the team's first four games. He caught a touchdown pass against Jacksonville on Nov. 24 and added another touchdown catch in the AFC Championship Game at Kansas City on Jan. 19.

Kelly played in 11 games in 2018 with five starts at right tackle. It was the third-highest start total of his career.

Kelly played in all 16 games in both 2016 and 2017. During that time he had a regular role in the team's "heavy" personnel package and earned six total starts—six in 2016 and one in 2017. He helped the Titans rush for an average of 136.7 yards per game in 2016, which ranked third in the NFL.

Kelly entered the NFL as a fifth-round selection by the Eagles in the 2012 NFL Draft. In four seasons with the Eagles, he recorded 15 starts and 30 games played. He recorded nine starts with the Eagles at right tackle, four starts at right guard and two starts at left guard.

A native of Chicago Heights, Ill., Kelly was a team captain and a twotime offensive MVP at Purdue. He started his final three seasons at left tackle for the Boilermakers.

Kelly's Career Regular Season Games Played/Games Started:

Year	Team	GP	GS	Starts by Position	
2012	Phi	13	10	RG-3, RT-7	
2013	Phi	0	0		
2014	Phi	3	3	LG-2, RG-1	
2015	Phi	14	2	RT-2	
2016	Ten	16	6	TE-6	
2017	Ten	16	1	TE-1	
2018	Ten	11	5	RT-5	
2019	Ten	15	4	LT-4	
2020	Ten	4	4	RT-4	
NFL To	otals	92	35	LT-4, LG-2, RG-4, RT-18,	TE-7

Kelly's Career Postseason Games Played/Games Started:

Year	Team	GP	GS	Starts by Position
2017	Ten	2	0	
2019	Ten	3	0	
Playoff	Totals	5	0	

#77 - T TAYLOR LEWAN

6-7, 309, 7th Year, Michigan Click for complete bio

Tackle **Taylor Lewan** is in his seventh NFL season in 2020. He was selected by the Titans with the 11th overall pick of the 2014 NFL Draft and received a multi-year contract extension in 2018.

In 2019, Lewan registered 12 starts during the regular season, anchoring an offensive line that helped running back **Derrick Henry** win the NFL's


rushing title (1,540 yards). He started all three playoff games, including the AFC Championship Game.

Lewan was named to the Pro Bowl for the third consecutive season in 2018. He played and started in 15 of the team's 16 games at left tackle, marking his fourth consecutive season with at least 15 starts.

In 2017, Lewan became the team's first offensive lineman to make multiple Pro Bowls since center **Kevin Mawae** from 2008–2009. Lewan started all 16 games for the second consecutive season in 2017 and added starts in both postseason contests.

In 2016, Lewan started all 16 games for the first time. The left tackle was the anchor a line that helped the Titans finish 11th overall in offense, third in rushing and tied for seventh in fewest sacks allowed.

In 2015, Lewan started the first 15 games of the season at left tackle before missing the finale with a concussion.



As a rookie in 2014, Lewan played in 11 games with six starts before suffering an ankle injury. He played as a reserve for the first five games and then started in six consecutive contests before the injury caused him to be inactive the final five weeks. For his efforts, Lewan was named to the Pro Football Writers of America All-Rookie Team.

In four seasons at Michigan, Lewan appeared in 50 games with 48 starts at left tackle. He started the final 41 games of his career and was named the Big Ten Conference Offensive Lineman of the Year in 2012 and 2013. As a senior in 2013, he started all 13 games at left tackle for the third consecutive season and was named second-team *Associated Press* All-American.

At the 2014 NFL Scouting Combine, he ran the 40-yard dash in 4.87 seconds, beating all other offensive linemen in his class and clocking the fourth-fastest time among offensive linemen in the last five years (2010-14). He also ranked among the top offensive linemen at the 2014 combine in the broad jump (first at nine feet, nine inches), vertical jump (tied for third at 30.5 inches) and three-cone drill (fourth at 7.39 seconds).

A native of Cave Creek, Ariz., Lewan became the first offensive tackle selected by the Titans/Oilers in the first round since tackle Brad Hopkins (13th overall) in 1993.

Lewan's Career Regular Season Games Played/Games Started:

rear	ream	GP	GS	Starts by Position	
2014	Ten	11	6	LT-6	
2015	Ten	15	15	LT-15	
2016	Ten	16	16	LT-16	
2017	Ten	16	16	LT-16	
2018	Ten	15	15	LT-15	
2019	Ten	12	12	LT-12	
2020	Ten	4	4	LT-4	
NFL To	tals	89	84	LT-84	

Lewan's Career Postseason Games Played/Games Started:

Year	Team	GP	GS	Starts by Position	_
2017	Ten	2	2	LT-2	
2019	Ten	3	3	LT-3	
Plavof	f Totals	5	5	LT-5	_

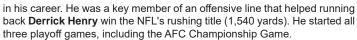
GAME PREVIEW

#76 • G RODGER SAFFOLD III

6-5, 325, 11th Year, Indiana *Click for complete bio*

Guard **Rodger Saffold III** is in his 11th NFL season and his second campaign with the Titans in 2020. He was signed by the Titans as an unrestricted free agent from the Los Angeles Rams on March 15, 2019.

In 2019, Saffold started all 16 games for the second consecutive season and for the fourth time



During the first nine seasons of his career (2010-18), Saffold appeared in 114 regular season games with 111 starts. He also gained experience in the postseason, starting four career playoff games, including all three postseason contests on the Rams' run to Super Bowl LIII at the conclusion of 2018.

From 2017-18, Saffold played an integral role in one of the NFL's topranked offenses. According to STATS Inc., he allowed only two sacks during that time.

Saffold is extremely versatile, having started with the Rams at right tackle (three games), left tackle (36), right guard (13) and left guard (43).

A native of Bedford, Ohio, he spent four seasons at Indiana University (2006-09), where he started 41 career games and earned All-Big Ten honors as a senior.

Saffold was originally selected by the Rams in the second round (33rd overall) of the 2010 NFL Draft.

Saffold's Career Regular Season Games Played/Games Started:

Year	Team	GP	GS	Starts by Position
2010	StL	16	16	LT-16
2011	StL	9	9	LT-9
2012	StL	10	10	LT-10
2013	StL	12	9	RG-5, RT-3, LT-1
2014	StL	16	16	LG-13, RG-3
2015	StL	5	5	RG-5
2016	LAR	15	15	LG-12, LT-2, RT-1
2017	LAR	15	15	LG-15
2018	LAR	16	16	LG-16
2019	Ten	16	16	LG-16
2020	Ten	4	4	LG-4
NFL Totals		134	131	LG-76, LT-38, RG-13, RT-4

Saffold's Career Postseason Games Played/Games Started:

Year	Team	GP	GS	Starts by Position	
2017	LAR	1	1	LG-1	
2018	LAR	3	3	LG-3	
2019	Ten	3	3	LG-3	
Playoff	Totals	7	7	LG-7	

MORE TITANS OFFENSIVE LINEMEN

62 - C AARON BREWER

6-1, 274, Rookie, Texas State

- $\,\succ\,$ Brewer was signed by the Titans as an undrafted free agent on May 7, 2020.
- > The Dallas, Texas, native appeared in 48 games with 47 consecutive starts in four seasons at Texas State.
- ➤ He started at least five games at every position on the offensive line. He totaled eight starts at left tackle, seven starts at left guard, 15 starts at center, five starts at right guard and 12 starts at right tackle.
- ➤ As a senior, he started all 12 contests at right tackle and earned All-Sun Belt second-team recognition. He was the highest-graded offensive lineman in the Sun Belt Conference (82.8) by Pro Football Focus, surrendering just three combined sacks and hits in 496 snaps in pass protection.



75 - G/C JAMIL DOUGLAS 6-4, 309, 3rd Year, Arizona State

Week 6: Titans vs. Texans

> Douglas was signed by the Titans to the practice squad on Oct. 3, 2018.

➤ The 6-foot-4-inch, 309-pounder was originally drafted by the Miami Dolphins in the fourth round (114th overall) of the 2015 NFL Draft and has also spent time with the New England Patriots, Atlanta Falcons and Indianapolis Colts.



Titans and made four starts at right guard and one start at center. Made his postseason debut and saw action in all three playoff contests.

- > Douglas helped open holes for Derrick Henry to lead the NFL with 1,540 rushing yards in 2019.
- ➤ In 2015, rookie Douglas saw action in a career-high 16 games for the Dolphins and made a career-high six starts with four at right guard and two at center.
- ➤ In four seasons at Arizona State (2011-14), Douglas appeared in 53 games and made 40 consecutive starts. A three-year starter, Douglas made 27 starts at guard and 13 at tackle.



6-1, 305, 3rd Year, Colorado

- ➤ Munyer was signed by the Titans to the team's practice squad on Oct. 8, 2019 after previously spending time with the Kansas City Chiefs (2015-16), Arizona Cardinals (2016-2018) and Indianapolis Colts (2019).
- ➤ The 6-foot-1-inch, 305-pounder originally signed with Kansas City as a rookie free agent following the 2015 NFL Draft.
- > The Harbor City, Calif., native appeared in 16 total games with one start at right guard prior to joining the Titans.
- ➤ In four seasons at Colorado (2011-14), Munyer played in 43 games with 39 starts, including 36 consecutive starts over his final three seasons. Thirty of his starts came at right guard, and he made six starts at center.

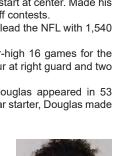
70 - T TY SAMBRAILO 6-5, 311, 6th Year, Colorado State

- > Sambrailo was signed by the Titans as a free agent on March 25, 2020.
- ➤ The 6-foot-5-inch, 311-pounder was originally drafted by the Denver Broncos in the second round (59th overall) of the 2015 NFL Draft. He appeared in 57 games with 13 starts during his first five NFL seasons with the Broncos (2015-16) and the Atlanta
- Falcons (2017-19).

 He started 42 of 48 games during his career at Colorado State, seeing time at all five positions along the offensive line in four seasons with the
- Rams. > He helped lead the Rams to their best record (10-3) since 2000 and blocked for a 4,000-yard passer (Grayson 4,006) and 1,200-yard rusher
- (Hart 1,275). ➤ He is a native of Watsonville, Calif.

79 - T ISAIAH WILSON 6-6, 350, Rookie, Georgia

- > The Brooklyn, N.Y., native was selected by the Titans in the first round (29th overall) of the 2020 NFL Draft.
- ➤ After redshirting in 2017, Wilson played two seasons at Georgia (2018-19), appearing in 25 total games with 24 starts. All of his starts came at right tackle. The Bulldogs finished 11-3 in 2018 and 12-2 in 2019 in his two playing seasons in Athens.
- ➤ As a senior, Wilson played in 11 games, starting in 10. He played every offensive snap vs. Kentucky, Florida, Auburn and Texas A&M and over 95 percent of offensive snaps in three others: Vanderbilt, Tennessee and Missouri.











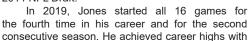
TITANS DEFENSIVE LINEMEN

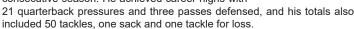
Name	Ht	Wt	Exp	College
Crawford, Jack	6-5	274	9	Penn State
Dickerson, Matt	6-5	292	3	UCLA
Jones, DaQuan	6-4	322	7	Penn State
Mack, Isaiah	6-1	299	2	Chattanooga
Murchison, Larrell	6-2	297	R	North Carolina St.
Simmons, Jeffery (R/COVID)	6-4	305	2	Mississippi State
	Crawford, Jack Dickerson, Matt Jones, DaQuan Mack, Isaiah Murchison, Larrell	Crawford, Jack 6-5 Dickerson, Matt 6-5 Jones, DaQuan 6-4 Mack, Isaiah 6-1	Crawford, Jack 6-5 274 Dickerson, Matt 6-5 292 Jones, DaQuan 6-4 322 Mack, Isaiah 6-1 299 Murchison, Larrell 6-2 297	Crawford, Jack 6-5 274 9 Dickerson, Matt 6-5 292 3 Jones, DaQuan 6-4 322 7 Mack, Isaiah 6-1 299 2 Murchison, Larrell 6-2 297 R

#90 - DL DAQUAN JONES

6-4, 322, 7th Year, Penn State Click for complete bio

Defensive lineman **DaQuan Jones** is in his seventh NFL season in 2020. He was selected by the Titans in the fourth round (112th overall) of the 2014 NFL Draft.





In 2018, Jones started all 16 games and tallied 39 tackles on the season. He added 14 quarterback pressures, a career-high four tackles for loss and one pass defensed.

Jones was placed on injured reserve on Dec. 4, 2017 due to a bicep injury he suffered the previous day against the Houston Texans. It concluded a season in which he totaled a career-high 3.5 sacks. The injury put an end to his streak of 45 consecutive starts.

Jones was one of two Titans who started every game from 2015–2016, holding down a spot at defensive end for consecutive seasons. Outside linebacker **Brian Orakpo** was the other member of the team to start every game in that time period.

As a rookie, Jones appeared in seven games with one start. He registered 13 tackles, a sack, three quarterback pressures, two tackles for loss and a forced fumble.

A leader at Penn State during a time of turmoil, Jones started 23 of 46 college games, with all of his starting assignments coming during the last two seasons. Jones finished his career with 92 tackles, adding 4.5 sacks for minus 28 yards, 15.5 stops for losses totaling 55 yards, two fumble recoveries and a pass deflection.

As a senior in 2013, he started all 12 games at defensive tackle, finishing fifth on the team with a career-high 56 tackles (33 solos). His tackle total was the most for any interior defensive lineman in the Big Ten during the 2013 campaign. Jones was named first-team All-Big Ten by the league's coaches and second-team All-Conference by the media. He was named Penn State's Outstanding Senior Player and the recipient of the team's Reid-Robinson Award.

Jones is a native of Johnson City, N.Y.

2020 Notes:

- > At Denver (9/14), registered two tackles on Monday Night Football.
- Against Jacksonville (9/20), tallied four tackles.
- > At Minnesota (9/27), collected a pair of tackles and two quarterback pressures.
- > Placed on reserve/COVID-19 on Sept. 29 and removed from the list on Oct. 11.
- > Against Buffalo (10/13), posted a pair of tackles.

	C	D	C	Statistics:
nnes	Lareer	Remillar	Season	Statistics.

Week 6: Titans vs. Texans

Year	GP	GS	Tackle	Sack	TFL	QBP	Int	PD	FF	FR
2014	7	1	13	1.0	2	3	0	0	1	0
2015	16	16	67	0.0	2	15	0	0	0	1
2016	16	16	29	1.5	1	8	0	0	0	1
2017	12	12	36	3.5	1	9	0	0	0	0
2018	16	16	39	0.0	4	14	0	1	0	0
2019	16	16	50	1.0	1	21	0	3	0	0
2020	4	4	10	0.0	0	2	0	0	0	0
Totals	87	81	242	7.0	11	72	0	4	1	2

Jones' Career Postseason Statistics:

Year	GP	GS	Tackle	Sack	TFL	QBP	Int	PD	FF	FR
2019	3	3	9	0.5	0	3	0	0	0	0

Jones' Regular Season Single-Game Highs:

Tackles - 7 (Three times, last at Buffalo, 10/7/18)

Sacks - 2 at Indianapolis (11/26/17)

Quarterback Pressures - 4 (Twice, last vs. L.A. Chargers, 10/20/19)

Forced Fumble - 1 vs. Indianapolis (12/28/14)

Fumble Recovery - 1 (Twice, last vs. Houston, 1/1/17)

Jones' Playoff Single-Game Highs:

Tackles - 4 at Kansas City (1/19/20)

Sacks - 0.5 at Kansas City (1/19/20)

#98 • DT JEFFERY SIMMONS

6-4, 305, 2nd Year, Mississippi State Click for complete bio

Defensive lineman **Jeffery Simmons** is in his second NFL season. He was selected by the Titans in the first round (19th overall) of the 2019 NFL Draft.

Simmons began his rookie season on the nonfootball injury list due to a knee injury he suffered during training in February 2019. He missed the first six games of the season before joining the 53-man roster in Week 7.



His rookie totals included 40 tackles, two sacks, two tackles for loss, 14 quarterback pressures and one pass defensed in nine games (seven starts). He added four tackles, three quarterback pressures and a fumble recovery in three playoff contests.

During a three-year career as a defensive tackle at Mississippi State, Simmons appeared in 38 contests with 28 starts. He finished his career ranked sixth in school history with 32.5 in tackles for loss. He also tied for sixth in MSU annals with five forced fumbles and tied for fourth with three blocked kicks. His totals also included 163 tackles, seven sacks, seven passes defensed and two defensive touchdowns.

He was a first-team All-SEC selection as a sophomore and junior and was one of two players in the nation to be named a Bednarik Award Semifinalist in both 2017 and 2018.

As a junior in 2018, Simmons was named second-team All-American after totaling 63 tackles, 17 tackles for loss and two sacks. His 17 tackles for loss led the team, ranked fourth in the SEC and were the third-most in single-season school history.

During his sophomore season (2017), he set a career high with five sacks and added 12 tackles for loss. With three total blocked kicks and punts, he became the first SEC player since 2004 to lead the nation in the category.

Simmons is a native of Macon, Miss.



GAME PREVIEW

- > At Denver (9/14), tallied four tackles and a fumble recovery on Monday Night Football. He notched his first career fumble recovery in the second quarter on a reception by Melvin Gordon III (fumble forced by Kevin Byard). He recovered the ball at Denver's 23-yard line, and the offense scored a touchdown on the ensuing drive.
- > Against Jacksonville (9/20), helped clinch the victory by batting a pass at the line of scrimmage that was then picked off by outside linebacker Harold Landry III on the Jaguars' final possession. It was the second consecutive game in which Simmons was involved in a takeaway after recovering a fumble in the season opener at Denver. He added three tackles against the Jaguars.
- > At Minnesota (9/27), produced five total tackles, one sack, one tackle for loss and a career-high five quarterback pressures. He forced the Vikings to punt with a six-yard sack of Kirk Cousins on third down in the first quarter. It was his first sack of 2020 and the third sack of his career.
- Placed on reserve/COVID-19 on Oct. 3.

Simmons' Career Regular Season Statistics:

Year	GP	GS	Tackle	Sack	TFL	QBP	Int	PD	FF	FR
2019	9	7	40	2.0	2	14	0	1	0	0
2020	3	3	12	1.0	1	5	0	1	0	1
Totals	12	10	52	3.0	3	19	0	2	0	1

Simmons' 2019/Career Postseason Statistics:

Year	GP	GS	Tackle	Sack	TFL	QBP	Int	PD	FF	FR
2019	3	0	4	0.0	0	3	0	0	0	1

Simmons' Regular Season Single-Game Highs:

Tackles - 6 (Twice, last vs. Jacksonville, 11/24/19)

Sacks - 2 (Twice, last at Oakland, 12/8/19)

Quarterback Pressures - 5 at Minnesota (9/27/20)

Tackles for Loss - 1 (Three times, last at Minnesota, 9/27/20)

Fumble Recoveries - 1 at Denver (9/14/20)

Simmons' Playoff Single-Game Highs:

Tackles - 2 (Twice, last at Baltimore, 1/11/20) Fumble Recoveries - 1 at Baltimore (1/11/20)

MORE TITANS DEFENSIVE LINEMEN

94 - DL JACK CRAWFORD 6-5, 274, 9th Year, Penn State

- > Crawford was signed by the Titans as an unrestricted free agent on April 8, 2020.
- > The London, United Kingdom, native was originally selected by the Oakland Raiders in the fifth round (158th overall) of the 2012 NFL Draft and was spent his first two seasons with the Raiders. He then played three seasons with the Dallas Cowboys (2014-16) and three seasons with the Atlanta Falcons (2017-2019).



- In 2019, he played in all 16 games with four starts for the Falcons and totaled 27 tackles, one tackle for loss and a half sack.
- ➤ In 2018, Crawford played in all 16 games with a career-best 11 starts for the Falcons and recorded career-bests with 35 tackles and six sacks.
- ➤ In 2016, his final season in Dallas, Crawford saw action in all 16 games and posted 27 tackles, 3.5 sacks, and 12 quarterback pressures.
- ➤ In 2015, Crawford played in all 16 games for the first time in his career and registered 18 tackles, four sacks which ranked fourth on the team, 10 quarterback pressures and three tackles for loss.
- ➤ In four seasons at Penn State, he saw action in 49 games with 33 starts and tallied 89 tackles, 14 sacks, 26.5 stops for loss, 11 passes defensed, three fumble recoveries and a forced fumble.

2020 Notes:

- > At Denver (9/14), made his Titans debut on Monday Night Football.
- > Against Jacksonville (9/20), recorded a 20-yard sack of quarterback Gardner Minshew in the second quarter. It was his first sack as a member of the Titans and the 17th sack of his career. It was the most sack yards recorded on a single play by the Titans since William Hayes registered a 21-yard sack at San Francisco on Nov. 8, 2009.



92 - DE MATT DICKERSON 6-5, 292, 3rd Year, UCLA

Week 6: Titans vs. Texans

- > Matt Dickerson was signed by the Titans as an undrafted free agent on May 11, 2018.
- > His 2019 totals included two tackles, one quarterback pressure and one tackle for loss in five games. He added one tackle in three playoff contests.
- As a rookie in 2018, he totaled three tackles in three games.
- Dickerson appeared in 44 games with 16 starts over four seasons at UCLA. He totaled 97 tackles, seven tackles for loss, four passes defensed and 1.5 sacks as a Bruin.
- > As a senior in 2017, he started seven games before missing the remainder of the season due to injury. Prior to the injury he recorded 21 tackles and a tackle for loss.
- Dickerson is a native of San Mateo, Calif.

97 - DT ISAIAH MACK 6-1, 299, 2nd Year, Chattanooga

- > The Tunnel Hill, Ga., native was signed by the Titans as a rookie free agent on May 10, 2019.
- As a rookie in 2019, he appeared in 13 games (one start) and totaled 11 tackles, 1.5 sacks, eight quarterback pressures and one fumble recovery.
- Mack started 48 games and made 32 starts over four seasons at Chattanooga and posted 222 tackles, 41 tackles for loss, 21 sacks, two passes

defensed, three forced fumbles and two fumble recoveries. He finished his career ranked third in team history in tackles for loss and fourth in sacks.

91 - DL LARRELL MURCHISON 6-2, 297, Rookie, North Carolina State

- > Murchison was selected by the Titans in the fifth round (174th overall) of the 2020 NFL Draft.
- > During a two-year stint as a defensive tackle at North Carolina State, Murchison started in all 25 contests. He finished his Wolfpack career with 85 tackles, 11 sacks, 20 tackles for loss, five quarterback hits, an interception, three passes defensed and three fumble recoveries.
- In 2019. Murchison was named second-team All-ACC after leading the Wolfpack with a 12 tackles for loss and seven sacks as a senior.
- ➤ In 2018, Murchison received N.C. State's Cary Brewbaker Award for Defensive Lineman of the Year, as well as the Alpha Wolf Rising Award, which is given to the Most Improved Player.
- > The Elizabethtown, N.C., native started his collegiate career at Louisburg (N.C.) College and was named a NJCAA junior-college honorable mention All-American.

2020 Notes:

Against Jacksonville (9/20), made his NFL debut and was credited with one tackle.



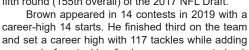


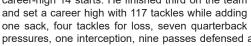
Name	Ht	Wt	Exp	College
Brown, Jayon	6-0	226	4	UCLA
Compton, Will	6-1	235	7	Nebraska
Dzubnar, Nick	6-1	240	6	Cal Poly-San Luis Obispo
Evans, Rashaan	6-2	232	3	Alabama
Long Jr., David	5-11	227	2	West Virginia
	Brown, Jayon Compton, Will Dzubnar, Nick Evans, Rashaan	Brown, Jayon 6-0 Compton, Will 6-1 Dzubnar, Nick 6-1 Evans, Rashaan 6-2	Brown, Jayon 6-0 226 Compton, Will 6-1 235 Dzubnar, Nick 6-1 240 Evans, Rashaan 6-2 232	Brown, Jayon 6-0 226 4 Compton, Will 6-1 235 7 Dzubnar, Nick 6-1 240 6 Evans, Rashaan 6-2 232 3

#55 • ILB JAYON BROWN

6-0, 226, 4th Year, UCLA Click for complete bio

Linebacker **Jayon Brown** is in his fourth NFL season in 2020. He was selected by the Titans in the fifth round (155th overall) of the 2017 NFL Draft.





pressures, one interception, nine passes defensed and one fumble return for a touchdown. He added eight tackles and one pass defensed in two postseason contests.

Brown played in all 16 games with nine starts in 2018. He finished second on the defense with 107 tackles and six sacks, and his 18 quarterback pressures tied for the second-highest total on the team. He was one of only six NFL linebackers with at least six sacks, one interception, one forced fumble and one fumble recovery during the season.

As a rookie, Brown appeared in all 16 regular season games and both postseason games as the team's nickel linebacker. He registered 67 tackles, which tied for the 10th-highest total by a "Titans era" rookie (1999–present) and ranked fifth among the team's rookie linebackers in that span.

In four seasons at UCLA (2013-16), Brown appeared in 49 games with 21 starts and totaled 220 tackles, three sacks, nine tackles for loss, three interceptions, 15 passes defensed, one forced fumble and four fumble recoveries. He started 21 games over his final two seasons and totaled nine games with double-digit tackles.

As a senior in 2016, he earned first-team All-Pac-12 honors after leading the Bruins with 119 tackles, which tied for 16th on the all-time school single-season list. He added 2.5 sacks, seven tackles for loss, three interceptions, 23 passes defensed and two fumble recoveries.

Brown is a native of Long Beach, Calif.

2020 Notes:

- > At Denver (9/14), registered five tackles and a tackle for loss on Monday Night Football.
- > Against Jacksonville (9/20), totaled seven tackles, one tackle for loss, one quarterback pressure and one pass defensed.
- > At Minnesota (9/27), led the defense with eight tackles and added a



pass defensed and two quarterback pressures.

Week 6: Titans vs. Texans

> Against Buffalo (10/13), recorded five tackles and forced fumble (recovered by Buffalo) in his 50th career game.

Brown's Career Regular Season Statistics:

Year	GP	GS	Tackle	Sack	TFL	QBP	Int	PD	FF	FR
2017	16	0	67	1.5	2	6	0	4	0	1
2018	16	9	107	6.0	6	18	1	7	2	1
2019	14	14	117	1.0	4	7	1	9	0	1
2020	4	4	25	0.0	2	3	0	2	1	0
Totals	50	27	316	8.5	14	33	2	22	3	3

Brown's Career Postseason Statistics:

Year	GP	GS	Tackle	Sack	TFL	QBP	Int	PD	FF	FR
2017	2	0	5	0.0	0	0	0	1	0	0
2019	2	2	8	0.0	0	0	0	1	0	0
Totals	4	2	13	0.0	0	0	0	2	0	0

Brown's NFL Regular Season Single-Game Highs:

Tackles - 16 vs. Jacksonville (11/24/19)

Sacks - 1 (Seven times, last at Atlanta, 9/29/19)

Interceptions - 1 (Twice, last vs. Houston, 12/15/19)

Pass Defensed - 3 vs. Tampa Bay, 10/27/19

Forced Fumbles - 1 (Three times, last vs. Buffalo, 10/13/20) Fumble Recoveries - 1 (Three times, last at Oakland, 12/8/19)

Brown's NFL Playoff Single-Game Highs:

Tackles - 5 at Kansas City (1/19/20)

SACKS AMONG YOUNG NFL LINEBACKERS

Inside linebacker **Jayon Brown** was one of the Titans' top pass rushers in 2018, his second NFL season. He finished second on the team with six sacks and also tied for second place on the defense with 18 quarterback pressures.

Brown was one of the NFL's top pass rushers among young linebackers. Counting both inside and outside linebackers in their rookie, first or second seasons, only three players ranked ahead of Brown in sacks—Pittsburgh Steelers 3-4 outside linebacker **T.J. Watt** (13.0), Denver Broncos 3-4 outside linebacker **Bradley Chubb** (12.0) and Indianapolis Colts 4-3 outside linebacker **Darius Leonard** (7.0). Brown tied with Detroit Lions 4-3 middle linebacker **Jarrad Davis** (6.0).

Most sacks in 2018 among rookie, first- or second-year linebackers:

Play	yer	Team	Position	Year	Sacks	
1.	T.J. Watt	Pittsburgh Steelers	OLB	2	13.0	
2.	Bradley Chubb	Denver Broncos	OLB	R	12.0	
3.	Darius Leonard	Indianapolis Colts	OLB	R	7.0	
4.	Jayon Brown	Tennessee Titans	ILB	2	6.0	
	Jarrad Davis	Detroit Lions	MLB	2	6.0	
6.	Roquan Smith	Chicago Bears	ILB	R	5.0	
7.	Harold Landry	Tennessee Titans	OLB	R	4.5	
	Genard Avery	Cleveland Browns	OLB	R	4.5	
9.	Lorenzo Carter	New York Giants	OLB	R	4.0	
	Haason Reddick	Arizona Cardinals	OLB	2	4.0	

BROWN IN ELITE GROUP IN 2018

Jayon Brown emerged in 2018 as one of the top playmakers on the Titans defense. He was one of only six NFL linebackers during the season to accumulate at least six sacks, one interception, one forced fumble and one opponent fumble recovery, joining Denver's **Von Miller**, Chicago's **Khalil Mack**, Kansas City's **Justin Houston**, Indianapolis' **Darius Leonard** and Buffalo's **Lorenzo Alexander**.

NFL linebackers in 2018 with at least six sacks, one interception, one forced fumble and one opponent fumble recovery:

				Forced	Орр
Player	Team	Sacks	Int	Fum	Fum Rec
Von Miller	Denver Broncos	14.5	1	4	3
Khalil Mack	Chicago Bears	12.5	1	6	2
Justin Houston	Kansas City Chiefs	9.0	1	5	3
Darius Leonard	Indianapolis Colts	7.0	2	4	2
Lorenzo Alexander	Buffalo Bills	6.5	2	2	1
Jayon Brown	Tennessee Titans	6.0	1	2	1

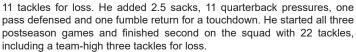
GAME PREVIEW

#54 = ILB RASHAAN EVANS

6-2, 232, 3rd Year, Alabama Click for complete bio

Linebacker **Rashaan Evans** is in his third NFL season in 2020. He was selected by the Titans with the 22nd pick in the first round of the 2018 NFL Draft. The Titans traded up from the 25th spot in order to take the former Alabama standout.

In 2019, Evans started all 16 games at inside linebacker and led the Titans with 139 tackles and



During his rookie season, Evans overcame an injury that kept him out of the preseason. He played in 15 games with seven starts at inside linebacker and totaled 63 tackles, six quarterback pressures, two tackles for loss and three passes defensed.

In four seasons with the Crimson Tide (2014–2017), Evans appeared in 53 games with 14 starts and totaled 152 tackles, 15.0 sacks, 23.5 tackles for loss, five passes defensed, 19 quarterback hurries, two forced fumbles and two fumble recoveries. During his four years there, he appeared in three CFP National Championship contests with two victories.

As a senior in 2017, Evans started 12 games and tied for the team lead with 74 tackles. He led the Crimson Tide with 13 tackles for loss despite missing a pair of games due to injury and also posted seven quarterback hurries, six sacks, three passes defensed, one forced fumble and one fumble recovery.

Following his senior campaign, he was named a first-team All-American by the AFCA, earned first-team All-SEC honors from Associated Press and second-team All-SEC honors from the conference coaches.

Evans is a native of Auburn, Ala.

2020 Notes:

- > Against Jacksonville (9/20), totaled seven tackles.
- > At Minnesota (9/27), recovered a fumble by Dalvin Cook in the first quarter and returned the ball 25 yards to help set up a field goal on the ensuing drive. It was his second career fumble recovery (first of 2020). He also tied for the team lead with seven tackles.
- > Against Buffalo (10/13), led the defense with nine tackles.

Evans' Career Regular Season Statistics:

Year	GP	GS	Tackle	Sack	TFL	QBP	Int	PD	FF	FR
2018	15	7	63	0.0	2	6	0	3	0	0
2019	16	16	139	2.5	11	11	0	1	0	1
2020	4	4	24	0.0	0	0	0	0	0	1
Totals	35	27	226	2.5	13	17	0	4	0	2

Evans' 2019/Career Postseason Statistics:

Year	GP	GS	Tackle	Sack	TFL	QBP	Int	PD	FF	FR
2019	3	3	22	0.0	3	2	0	Λ	Ω	0



Evans' Regular Season Single-Game Highs:

Tackles - 14 vs. Tampa Bay (10/27/19)

Week 6: Titans vs. Texans

Sacks - 1 (Twice, last vs. Jacksonville, 11/24/19)

Fumble Recoveries - 1 (Twice, last at Minnesota, 9/27/20)

Evans' Playoff Single-Game Highs:

Tackles - 12 at New England (1/4/20)

Tackles for Loss - 3 at New England (1/4/20)

2019 TITANS TACKLE LEADERS

Linebacker **Rashaan Evans** set a career high and led the Titans defense with 139 tackles during the 2019 regular season, according to the Titans coaches' film review. It was his first season to lead the team in tackles.

Titans tackle leaders in 2019 (by total tackles)*:

Play	/er	Pos	Total	Solo	Assist
1.	Rashaan Evans	ILB	139	84	55
2.	Logan Ryan	CB	120	76	44
3.	Jayon Brown	ILB	117	89	28
4.	Kenny Vaccaro	S	104	62	42
5.	Kevin Byard	S	91	57	34
6.	Harold Landry III	OLB	81	56	25
7.	Jurrell Casey	DT	61	41	20
8.	DaQuan Jones	DL	50	34	16
9.	Wesley Woodyard	ILB	46	32	14
10.	Adoree' Jackson	СВ	40	36	4

* Titans tackle statistics from coaches' tally

MORE TITANS INSIDE LINEBACKERS

53 - LB WILL COMPTON

6-1, 235, 7th Year, Nebraska

- > Compton is in his seventh NFL season. He rejoined the Titans on August 27, 2020 after spending one season in Oakland.
- > Through the first six seasons of his NFL career, Compton played in 78 games with 39 starts.
- ➤ In 2019, he played in nine games with four starts for the Raiders and totaled 39 tackles and one special teams stop.
- ➤ In 2018, Compton played in 12 games for the Titans and led the team with 11 special teams tackles.
- ➤ He entered the NFL as an undrafted college free agent with Washington in 2013, where he played five seasons (2013-17).
- > A native of Bonne Terre, Mo., Compton was a three-year starter at the University of Nebraska (2010-12) and finished his career with 247 tackles to rank 12th on the Nebraska all-time tackles chart, including 110 tackles in his senior season.

2020 Notes:

> At Denver (9/14), registered three tackles on Monday Night Football.

49 - LB NICK DZUBNAR

6-1, 240, 6th Year, Cal Poly-San Luis Obispo

- > Dzubnar (pronounced duh-ZOOB-nar) was signed by the Titans as an unrestricted free agent on March 26, 2020.
- ➤ The Mission Viejo, Calif., native was originally signed by the San Diego Chargers as undrafted free agent on May 12, 2015.
- > In five seasons with the Chargers, he produced 61 special teams tackles in 65 games.
- > In 2019, Dzubnar appeared in all 16 games for the third time in his career, posting 12 special teams tackles.
- > In 2018, Dzubnar collected 15 special teams tackles on coverage units and tied for the team lead with three special teams tackles in the 2018 postseason.
- ➤ In 2017, Dzubnar led the Chargers with a career-best 21 special teams tackles
- ➤ Played four seasons (2011-14) at Cal Poly-San Luis Obispo, ending his Mustang career as the second-leading tackler in school history with 414 stops.



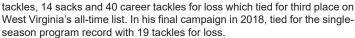
2020 Notes:

- > At Denver (9/14), made his Titans debut on Monday Night Football and registered a tackle.
- Against Buffalo (10/13), led the team with three special teams tackles.

51 - LB DAVID LONG JR.

5-11, 227, 2nd Year, West Virginia

- > The Cincinnati, Ohio, native was selected by the Titans in the sixth round (188th overall) of the 2019 NFL Draft.
- ➤ As a rookie in 2019, Long appeared in 14 games during the regular season. He also played in all three playoff contests with one start.
- > During a three-year career at West Virginia, he played in 34 games with 31 starts and totaled 252



- > As a junior at West Virginia in 2018, he was selected Big 12 Defensive Player of the Year by the coaches and the Associated Press. He also received second-team All-America honors by the Associated Press and first-team All-Big 12 accolades by the Associated Press.
- > Attended Winton Woods High School (Cincinnati, Ohio) where he finished with 283 career tackles, six sacks and six interceptions. **2020 Notes:**
- > At Denver (9/14), posted three tackles and a tackle for loss on Monday Night Football.
- > Against Buffalo (10/13), forced a fumble on Andre Roberts' kickoff return in the fourth quarter, leading to a recovery by Kareem Orr and a Titans touchdown on the ensuing possession. He added two tackles on defense.





No.	Name	Ht	Wt	Exp	College
44	Beasley Jr., Vic	6-3	246	6	Clemson
99	Clowney, Jadeveon	6-5	255	7	South Carolina
58	Landry III, Harold	6-2	252	3	Boston College
50	Roberson, Derick	6-3	250	2	Sam Houston St.

#44 - OLB VIC BEASLEY JR.

6-3, 246, 6th Year, Clemson Click for complete bio

Outside linebacker Vic Beasley Jr. is in his sixth NFL season and his first campaign with the Titans. He was signed as an unrestricted free agent from the Atlanta Falcons in March 2020.

During his first five NFL seasons (2015-19), all of which were spent with the Falcons, Beasley saw action in 78 games with 60 starts. His career totals



with the team included 156 tackles, 37.5 sacks, one interception, 36 tackles for loss, 11 forced fumbles, 12 passes defensed and 46 quarterback hits.

His 37.5 sacks over his first five seasons ranked 16th among all NFL edge rushers (outside linebackers and defensive ends).

In his final season with the Falcons, Beasley notched a career-best 42 tackles, including eight tackles for loss and a team-high eight sacks.

In 2016, Beasley Jr. led the NFL with 15.5 sacks and added 39 tackles, 10 tackles for loss, six forced fumbles and 28 quarterback hurries. He was named to his first Pro Bowl and earned Associated Press All-Pro honors for his breakout performance.

A native of Adairsville, Ga., Beasley played in 48 games with 25 starts in four seasons at Clemson University (2011-14). He finished his collegiate career ranked first in school history in sacks (33) and fourth in tackles for loss (52.5). He was honored twice as a first-team All-American.

Beasley selected by the Atlanta Falcons in the first round (eighth overall) of the 2015 NFL Draft.

2020 Notes:

- > At Denver (9/14) and against Jacksonville (9/20), he was inactive due to a knee injury.
- > At Minnesota (9/27), made his debut in a Titans uniform.
- > Against Buffalo (10/13), registered one tackle.

Beasley's Career Regular Season Statistics:

Year	Team	GP	GS	Tackle	Sack	TFL	QBP	Int	PD	FF	FR
2015	Atl	16	16	26	4.0	2	NA	1	3	2	0
2016	Atl	16	12	39	15.5	11	NA	0	2	6	1
2017	Atl	14	8	29	5.0	8	NA	0	2	1	0
2018	Atl	16	9	20	5.0	7	NA	0	3	0	1
2019	Atl	16	15	42	8.0	8	NA	0	2	2	0
2020	Ten	2	0	1	0.0	0	0	0	0	0	0
Totals		80	60	157	37.5	36	NA	1	12	11	2

Beasley's Career Postseason Statistics:

Year	Team	GP	GS	Tackle	Sack	TFL	QBP	Int	PD	FF	FR		
2016	Atl	3	2	2	0.0	0	NA	0	2	0	0		
2017	Atl	2	2	6	1.0	1	NA	0	1	0	0		
Totals		5	4	8	1.0	1	NΔ	0	3	0	0		

GAME PREVIEW



Beasley's Regular Season Single-Game Highs:

Tackles - 8 at Denver (10/9/16)

Sacks - 3.5 at Denver (10/9/16)

Tackles for Loss - 2 (Six times, last vs. Arizona 12/16/18)

Forced Fumbles - 2 (Twice, last vs. Carolina 12/8/19)

Fumble Recovery - 1 (Twice, last vs. Baltimore 12/2/18)

Passes Defensed - 2 vs. Arizona (12/16/18)

Beasley's Playoff Single-Game Highs:

Tackles - 3 (Twice, last at Philadelphia 1/13/18)

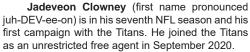
Sacks - 1 at L.A. Rams (1/6/18)

Tackles for Loss - 1 at L.A. Rams (1/6/18)

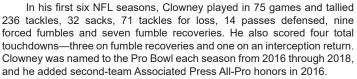
Passes Defensed - 1 (Three times, last at L.A. Rams 1/6/18)

#99 - OLB JADEVEON CLOWNEY

6-5, 255, 7th Year, South Carolina Click for complete bio



Clowney played his first five NFL seasons with the Houston Texans after he was the first overall pick in the 2014 NFL Draft. He was traded to the Seattle Seahawks in 2019

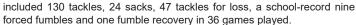


Over a four-season span from 2016 through 2019, Clowney was one of only three NFL players with at least 60 tackles for loss, eight forced fumbles and 150 quarterback pressures, per Sportradar. The others on the list were Aaron Donald and Chandler Jones. Clowney ranked fourth in the NFL over those four seasons with 60 tackles for loss.

In 2019, Clowney played for the Seattle Seahawks and tallied 31 tackles, three sacks, seven tackles for loss, a career-best four forced fumbles and two fumble recoveries in 13 games.

Before being traded to the Seahawks just prior to the 2019 season kicking off, Clowney played five seasons (2014-18) for the Texans. His best statistical output came in 2017, when he started 16 games and recorded 9.5 sacks, 21 quarterback hits, 21 tackles for loss, two forced fumbles and two fumble recoveries. He joined Jones as the only NFL players to register 20 or more tackles for loss and 20 or more quarterback hits.

A native of Rock Hill, S.C., Clowney had a three-year (2011-13) career at the University of South Carolina and became the third Gamecock to earn All-American honors twice during their career. His college career stats



2020 Notes:

- > At Denver (9/14), started in his Titans debut on Monday Night Football. He totaled three tackles, including a tackle for loss, and one quarterback
- > Against Jacksonville (9/20), tallied a pair of tackles and three quarterback pressures.
- > At Minnesota (9/27), collected two tackles, one tackle for loss and one pass defensed.
- Against Buffalo (10/13), posted a tackle and two passes defensed.

Clowney's Career Regular Season Statistics:

Year	Team	GP	GS	Tackle	Sack	TFL	QBP	Int	PD	FF	FR
2014	Hou	4	2	7	0.0	3	0	0	0	0	0
2015	Hou	13	9	40	4.5	8	8	0	6	1	0
2016	Hou	14	14	52	6.0	16	17	0	2	1	0
2017	Hou	16	16	59	9.5	21	21	0	2	2	2
2018	Hou	15	14	47	9.0	16	21	0	1	1	3
2019	Sea	13	11	31	3.0	7	13	1	3	4	2
2020	Ten	4	4	8	0.0	2	6	0	3	0	0
Totals		79	70	180	32.0	73	86	1	17	9	7

Clowney's Career Postseason Statistics:

Year	Team	GP	GS	Tackle	Sack	TFL	QBP	Int	PD	FF	FR
2016	Hou	2	2	3	0	1	3	1	2	0	0
2018	Hou	1	1	5	0	0	3	0	0	0	0
2019	Sea	2	2	12	1.5	3	6	0	0	0	0
NFL T	otals	5	5	20	1.5	4	12	1	2	0	0

Clowney's Regular Season Single-Game Highs:

Tackles - 9 at Philadelphia (12/23/18)

Sacks - 2.0 (five times, last at Jacksonville, 10/21/18)

Tackles for Loss - 4 (three times, last at Indianapolis, 9/30/18)

Forced Fumbles - 1 (nine times, last vs. Minnesota, 12/2/19)

Fumble Recovery - 1 (7 times, last at San Francisco, 11/11/19)

Interceptions - 1 at Arizona (9/29/19)

Passes Defensed - 2 at Carolina (9/20/15)

Touchdowns - 1 (four times, last at San Francisco, 11/11/19)

Clowney's Playoff Single-Game Highs:

Tackles - 7 at Green Bay (1/12/20)

Sacks - 1 at Philadelphia (1/5/20)

Tackles for Loss - 2 at Philadelphia (1/5/20)

Interceptions - 1 vs. Oakland (1/7/17)

Passes Defensed - 2 vs. Oakland (1/7/17)

TACKLES FOR LOSS. 2016-19

During a four-season span from 2016 through 2019, Jadeveon Clowney totaled 60 tackles for loss during his time with the Houston Texans (2016-18) and Seattle Seahawks (2019). Only three NFL players had more tackles for loss than Clowney in that time period: Aaron Donald (77), Chandler Jones (67) and Cameron Jordan (67).

In 2017, the last time current Titans head coach Mike Vrabel was Clowney's defensive coordinator in Houston, Clowney posted a careerhigh 21 tackles for loss, which ranked second in the NFL behind Jones' 28 tackles for loss.

Most tackles for loss from 2016 to 2019:

Play	/er	Tackles For Loss
1.	Aaron Donald	77
2.	Chandler Jones	67
	Cameron Jordan	67
4.	Jadeveon Clowney	60
5.	Danielle Hunter	59
6.	Michael Bennett	57
7.	Calais Campbell	56
8.	Von Miller	54
9.	Brandon Graham	53
	Joey Bosa	53

60 TFLs, 8 FFs, 150 QBPs

TennesseeTitans.com/Media

From 2016 through 2019, Jadeveon Clowney was one of only three NFL players with at least 60 tackles for loss, eight forced fumbles and 150 quarterback pressures, per Sportradar. The others on the list are Aaron Donald and Chandler Jones.

Players with at least 60 tackles for loss, eight forced fumbles and 150 quarterback pressures from 2016-19 (per Sportradar):

	Tackles	Forced	Quarterback	
Player	For Loss	Fumbles	Pressures	
Aaron Donald	77	13	225.0	
Chandler Jones	67	17	183.0	
Jadeveon Clowney	60	8	159.0	

OUARTERBACK PRESSURES. 2018-19

From 2018 through 2019, Jadeveon Clowney totaled 78 quarterback pressures, per Sportradar—48 in 2018 and 30 in 2019. In that time period, he tied Yannick Ngakoue for the eighth-highest total in the NFL.

Most quarterback pressures from 2018-19 (per Sportradar):

Play	/er	Quarterback Pressures
1.	Aaron Donald	122
2.	T.J. Watt	97
3.	Khalil Mack	94
4.	Cameron Jordan	93
5.	J.J. Watt	86
6.	Za'Darius Smith	85
7.	Chandler Jones	80
8.	Jadeveon Clowne	y 78
	Yannick Ngakoue	78
10.	Chris Jones	76



#58 - OLB HAROLD LANDRY III

6-2, 252, 3rd Year, Boston College Click for complete bio

Outside linebacker Harold Landry III is in his third NFL season in 2020. He was selected by the Titans in the second round (41st overall) of the 2018 NFL Draft. The Titans traded up 16 spots in the second round (57 to 41) in order to take the former Boston College standout.



Landry started all 16 games in 2019 and led the

Titans with nine sacks. His 28 quarterback pressures ranked second, and he added 81 tackles, four tackles for loss, one pass defensed, one forced fumble and two fumble recoveries. He also started all three postseason games and registered a sack and a team-high eight quarterback pressures.

As a rookie in 2018, he played in 15 games with three starts. His 4.5 sacks tied for third place on the team, and he also tied for second on the defense with 18 quarterback pressures.

In 46 career games playing defensive end for Boston College, Landry totaled 160 tackles, 26 sacks, 47.5 tackles for loss, seven passes defensed, 10 forced fumbles, one fumble recovery and one interception. His 26 career sacks were exceeded in school history by only Mathias Kiwanuka (37.5 from 2002-05).

As a senior in 2017, Landry played and started eight games before a season-ending ankle injury ended his year. He finished second on the team with five sacks and totaled 38 tackles, 8.5 tackles for loss and two passes defensed

In 2016, Landry set the school's single-season record with 16.5 sacks, which led the nation. He added seven forced fumbles, which also led the country, while his 22 tackles for loss ranked fifth nationally and ranked second all-time for the Eagles. His numerous honors included Walter Camp second-team All-America, AP second-team All-America and second-team All-ACC by the Atlantic Coast Sports Media Association and the league's head coaches.

He is a native of Spring Lake, N.C.

2020 Notes:

- > At Denver (9/14), registered four tackles, three quarterback pressures and a tackle for loss on Monday Night Football.
- > Against Jacksonville (9/20), credited with five tackles, three quarterback pressures and his second career interception. With less than a minute remaining in the fourth quarter, he sealed the victory with an interception of a Gardner Minshew II pass that was deflected at the line of scrimmage.
- > At Minnesota (9/27), collected five tackles, three quarterback pressures and one pass defensed.
- > Against Buffalo (10/13), produced his first sack of the season in the second quarter, dropping Josh Allen for a 10-yard loss. He totaled three tackles.

Landry's Career Regular Season Statistics:

Year	GP	GS	Tackle	Sack	TFL	QBP	Int	PD	FF	FR
2018	15	3	46	4.5	2	18	0	2	1	0
2019	16	16	81	9.0	4	28	1	1	1	2
2020	4	4	17	1.0	2	10	1	3	0	0
Totals	35	23	144	14.5	8	56	2	6	2	

Landry's 2019/Career Postseason Statistics:

Year	GP	GS	Tackle	Sack	TFL	QBP	Int	PD	FF	<u>FR</u>
2019	3	3	8	1.0	1	8	0	1	0	0

Landry's Regular Season Single-Game Highs:

Tackles - 8 vs. Jacksonville (11/24/19)

Sacks - 2 at Atlanta (9/29/19)

Quarterback Pressures - 9 at N.Y. Giants (12/16/18)

Interceptions - 1 (Twice, last vs. Jacksonville, 9/20/20)

Forced Fumbles - 1 (Twice, last vs. Tampa Bay, 10/27/19)

Fumble Recovery - 1 (Twice, last vs. Tampa Bay, 10/27/19)

Passes Defensed - 1 (Three times, last at Carolina, 11/3/19)

Landry's Playoff Season Single-Game Highs:

Tackles - 5 at Baltimore (1/11/20)

Sacks - 1 at Baltimore (1/11/20)

Quarterback Pressures - 3 (Twice, last at Baltimore, 1/11/20)

Titans second-year outside linebacker Harold Landry III tied for 10th place in the AFC with nine sacks during the 2019 regular season.

2019 AFC SACK LEADERS

Most sacks in 2019 among AFC players:

Play	/er	Team	Pos	Sacks
1.	T.J. Watt	Pittsburgh Steelers	LB	14.5
2.	Bud Dupree	Pittsburgh Steelers	LB	11.5
	Joey Bosa	Los Angeles Chargers	DE	11.5
4.	Justin Houston	Indianapolis Colts	DE	11.0
5.	Josh Allen	Jacksonville Jaguars	DE	10.5
6.	Maxx Crosby	Oakland Raiders	DE	10.0
	Myles Garrett	Cleveland Browns	DE	10.0
8.	Jordan Phillips	Buffalo Bills	DT	9.5
	Matt Judon	Baltimore Ravens	LB	9.5
10.	Harold Landry	Tennessee Titans	LB	9.0
	Cameron Heyward	Pittsburgh Steelers	DT	9.0
	Chris Jones	Kansas City Chiefs	DT	9.0
	Carlos Dunlap	Cincinnati Bengals	DE	9.0

SACKS IN FIRST 25 GAMES

Titans outside linebacker Harold Landry III produced 11.5 career sacks in his first 25 career games, placing him in select company for defensive performance in the early stages of a career.

Since individual sacks became an official statistic in 1982, his sack total ranks third for the club among players in their first 25 NFL games.

The only previous Titans/Oilers players to record more sacks than Landry in their initial 25 NFL outings were former defensive end Jevon Kearse (17.5) and defensive lineman Anthony Cook (12.0).

Most sacks for the Titans/Oilers in a player's first 25 NFL games (1982-present):

Play	yer	Seasons	Sacks	
1.	Jevon Kearse	1999-2000	17.5	
2.	Anthony Cook	1995-1997	12.0	
3.	Harold Landry III	2018-2019	11.5	
4.	Jason Jones	2008-2010	11.0	
5.	Jacob Ford	2008-2009	10.5	
6.	Carlos Hall	2002-2003	10.0	
7.	Zach Brown	2012-2013	8.5	
	Kenny Holmes	1997-1998	8.5	
	Travis LaBoy	2004-2005	8.5	
10.	Gary Walker	1995–1996	8.0	

MORE TITANS OUTSIDE LINEBACKERS

50 - DERICK ROBERSON

6-3, 250, 2nd Year, Sam Houston State

- > Roberson signed with the Titans as a rookie free agent on May 10, 2019.
- > In 2019, Roberson played in three regular season games and totaled four tackles and three sacks. He also played in all three playoff games, adding two tackles, three quarterback pressures and one tackle for loss



- > He spent the first six games of his rookie season
- on the practice squad before being elevated to the 53-man roster on Oct. 19. He then spent the next four weeks on the practice squad before being re-signed to the 53-man roster on Nov. 26.
- Roberson appeared in 32 games with 20 starts over three seasons at Sam Houston State (2016-18) and totaled 123 tackles, 23 sacks, eight passes defensed, one interception and seven forced fumbles.
- > Transferred to Sam Houston State from Texas where he played one season as a redshirt freshman. He saw action in 10 contests at Texas and registered six tackles, two sacks and one forced fumble.
- ➤ He is a native of San Antonio, Texas.



Week 6: Titans vs. Texans

TITANS CORNERBACKS

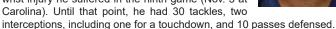
No.	Name	Ht	Wt	Exp	College
21	Butler, Malcolm	5-11	190	7	West Alabama
26	Fulton, Kristian	5-11	197	R	Louisiana State
25	Jackson, Adoree' (IR)	5-11	185	4	Southern California
35	Jackson, Chris	5-10	193	R	Marshall
33	Joseph, Johnathan	5-11	186	15	South Carolina
30	Milton, Chris	5-11	190	5	Georgia Tech
23	Smith, Tye	6-0	195	5	Towson

#21 - CB MALCOLM BUTLER

5-11, 190, 7th Year, West Alabama Click for complete bio

Cornerback Malcolm Butler is in his seventh NFL season and his third campaign with the Titans in 2020. He was signed by the Titans as an unrestricted free agent on March 16, 2018.

Butler's 2019 season was cut short due to a wrist injury he suffered in the ninth game (Nov. 3 at Carolina). Until that point, he had 30 tackles, two



In 2018, Butler led the Titans with 13 passes defensed in his first season as a Titan and was second on the team with three interceptions, which included an interception return for a touchdown. He added 56 tackles, one sack, one quarterback pressure, three tackles for loss and one forced fumble in 16 games (11 starts).

Prior to his arrival in Tennessee, Butler spent the first four seasons of his career with the New England Patriots. During his time in New England, he appeared in 59 career regular season games with 48 starts and amassed 204 tackles, eight interceptions, 47 passes defensed, four forced fumbles and two fumble recoveries.

Butler appeared in 11 career playoff games with seven starts with the Patriots. He started all three postseason contests on the Patriots' run to the Super Bowl LI title in 2016 and made the crucial, game-winning interception at the goal line in New England's Super Bowl XLIX victory over the Seattle Seahawks to conclude the 2014 campaign.

In 2017, he played in all 16 games during the regular season with 15 starts and amassed 60 tackles, two interceptions, a sack, 12 passes defensed and three forced fumbles. He saw action in all three postseason games (two starts) and posted four tackles.

In 2016, Butler earned his second consecutive Pro Bowl invitation and was named Associated Press second-team All-Pro after starting all 16 regular season games and recording 63 tackles, one sack, a career-high four interceptions and 17 passes defensed.

As a rookie free agent in 2014, Butler was involved in one of the most memorable plays in Super Bowl history. With 26 seconds remaining against the Seattle Seahawks in Super Bowl XLIX, he intercepted a pass intended for Ricardo Lockette at the goal line, preventing a go-ahead touchdown by the Seahawks and sealing New England's championship victory.

The Vicksburg, Miss., native was originally signed by the New England Patriots on May 19, 2014, following two seasons at the University of West Alabama, where he was a two-time first team All-Gulf South Conference selection at cornerback. He transferred to West Alabama from Hinds (Miss.) Community College.

2020 Notes:

- > At Denver (9/14), notched three tackles on Monday Night Football in his first action since being injured in Week 9 of the 2019 season.
- > Against Jacksonville (9/20), tied for the team lead with a career-high 11 total tackles and added two passes defensed.
- > At Minnesota (9/27), totaled four tackles and a team-best two passes defensed.



➤ Against Buffalo (10/13), registered his second career game with two interceptions and his first since he played the New York Jets as a member of the New England Patriots on Dec. 24, 2016. Butler ended the Bills' first possession with an interception of a Josh Allen pass. He returned the ball 29 yards to help set up a Titans touchdown on the ensuing drive. It was Butler's first interception of the season. In the third quarter, he intercepted Allen and raced 68 yards on the return to set up a touchdown. It was his longest career interception return, topping his 56-yard touchdown return against Washington on Dec. 22, 2018. It was the longest interception return by a Titans player since Zach Brown's 79-yarder against Jacksonville on Dec. 30, 2012. His 97 total interception return yards were the most by an NFL player in 2020 through five weeks and the most by a Titans player since Brown's 109 yards against Jacksonville (Dec. 30, 2012). Butler registered his sixth consecutive season with at least two interceptions. He added seven tackles against the Bills, including a tackle for loss.

Butler's Career Regular Season Statistics:

Year	Team	GP	GS	Tackle	Sack	TFL	QBP	Int	PD	FF	FR
2014	NE	11	1	14	0.0	NA	NA	0	3	0	0
2015	NE	16	16	67	0.0	NA	NA	2	15	0	0
2016	NE	16	16	63	1.0	NA	NA	4	17	1	2
2017	NE	16	15	60	1.0	NA	NA	2	12	3	0
2018	Ten	16	11	56	1.0	3	1	3	13	1	0
2019	Ten	9	9	30	0.0	0	0	2	10	0	0
2020	Ten	4	4	25	0.0	1	0	2	6	0	0
Totals		88	72	315	3.0	NA	NA	15	76	5	2

Butler's Career Postseason Statistics:

Year	Team	GP	GS	Tackle	Sack	TFL	QBP	Int	PD	FF	FR
2014	NE	3	0	4	0.0	NA	NA	1	3	0	0
2015	NE	2	2	12	0.0	NA	NA	0	3	0	0
2016	NE	3	3	11	0.0	NA	NA	0	1	0	0
2017	NE	3	2	10	0.0	NA	NA	0	1	0	0
2019	Ten	0	0		Ir	njured	Reserv	е			
Totals		11	7	37	0.0	NA	NA	1	8	0	0

Butler's Regular Season Single-Game Highs:

Tackles - 11 vs. Jacksonville (9/20/20)

Interceptions - 2 (Twice, last vs. Buffalo, 10/13/20)

Sacks - 1 (Twice, last vs. Buffalo 12/24/17)
Passes Defensed - 4 vs. Cincinnati (10/16/16)

Forced Fumble - 1 (Five times, last vs. Philadelphia, 9/30/18)

Fumble Recoveries - 1 (Twice, last vs. N.Y. Jets 12/24/16)

Butler's Playoff Single-Game Highs:

Tackles - 7 at Denver (1/24/15) Interceptions - 1 vs. Seattle (2/1/15) Interception Long - 3 vs. Seattle (2/1/15) Passes Defensed - 3 vs. Seattle (2/1/15)

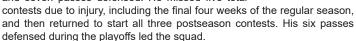


#25 - CB ADOREE' JACKSON

5-11, 185, 4th Year, Southern California Click for complete bio

Cornerback **Adoree' Jackson** is in his fourth NFL season in 2020. He was selected by the Titans with the 18th overall pick in the first round of the 2017 NFL Draft.

Jackson played in 11 games with 10 starts in 2019 and totaled 40 tackles, two tackles for loss and seven passes defensed. He missed five total



In 2018, Jackson appeared in all 16 games for the second consecutive season with 13 starts. He set single-season career highs with 69 tackles and two interceptions. His 11 passes defensed ranked second on the squad, and he added one quarterback pressure and three tackles for loss. He also handled the team's punt return duties, averaging 9.3 yards on 16 returns.

In 2017, Jackson was the first rookie cornerback for the team in the "Titans era" (1999–present) to record 16 starts. His 1,260 total plays (1,017 defensive snaps, 231 special teams snaps and 12 offensive snaps) ranked second in the NFL among all players behind only Arizona Cardinals safety **Tyrann Mathieu** (1,261).

Jackson's rookie defensive totals included a team-high 23 passes defensed, 67 tackles, four tackles for loss, one quarterback pressures and three forced fumbles (tied for team lead). He ranked fifth in the NFL with 290 punt return yards (34 returns), ranked sixth in the NFL with a 23.1-yard kickoff return average (25 returns), and finished sixth with 868 combined kickoff return and punt return yards. He added 55 yards on five rushing attempts.

In three seasons at Southern California, Jackson appeared in 39 games with 36 starts. Although he was a starter at cornerback, he was a three-way threat, contributing as a returner and on offense. He scored 15 total touchdowns during his career in four different ways: via reception (6), interception (1), punt return (4) and kickoff return (4).

Jackson's career defensive totals with the Trojans included 139 tackles, 29 passes defensed, six interceptions, six stops for loss, three fumble recoveries and two forced fumbles.

As a return specialist, Jackson notched 79 kickoff returns for 2,141 yards with four touchdowns and 46 punt returns for 578 yards with four touchdowns. He tied two NCAA records with his eight career touchdowns on kick/punt returns and nine touchdowns on all runbacks. He also set Southern California career records for kickoff returns and kickoff return yards.

As a junior in 2016, Jackson was awarded the Jim Thorpe Award as the nation's top defensive back. Additionally, he was a consensus All-American, the 2016 Pac-12 Defensive Player of the Year, a team captain and the team MVP (the first Trojan to repeat as team MVP since 2004-05), and he earned first-team All-Pac-12 honors at two different positions (defensive back and return specialist). He started all 13 games at cornerback and led the team with five interceptions, 11 passes defensed and two fumble recoveries. He scored twice on kickoff returns, twice on punt returns and once on offense.

A native of East St. Louis, Ill., Jackson also made his name as a world-class track athlete. He was a long jumper and sprinter on USC's track team in 2015 and 2016, winning the Pac-12 outdoor long jump title both years (and placing second in the Pac-12 100 meters in 2016) and earning All-American status both years after twice placing fifth in the NCAA long jump. He also placed 10th in the long jump in the U.S. Olympic Trials.

2020 Notes

> Placed on injured reserve on Sept. 14 due to a knee injury.

Jackson's Career Regular Season Defensive Statistics:

Jackst	Jackson's Career <u>Regular Season</u> Delensive Statistics.													
Year	Team	GP	GS	Tackle	Sack	TFL	QBP	Int	PD	FF	FR			
2017	Ten	16	16	67	0.0	4	1	0	23	3	0			
2018	Ten	16	13	69	0.0	3	1	2	11	0	0			
2019	Ten	11	10	40	0.0	2	0	0	7	0	0			
2020	Ten	0	0	0	0.0	0	0	0	0	0	0			
Totals		43	39	176	0.0	9	2	2	41	3	0			





Jackson's Career Regular Season Punt/Kickoff Return Statistics:

Team	PR	Yds	Avg	Lg	TD	KR	Yds	Avg	Lg	TD
Ten	34	290	8.5	46	0	25	578	23.1	57	0
Ten	16	148	9.3	26	0	0	0	0.0	0	0
Ten	3	26	8.7	17	0	2	23	11.5	23	0
Ten	0	0	-	-	0	0	0	-	-	0
	53	464	8.8	46	0	27	601	22.3	57	0
	Ten Ten Ten Ten	Ten 34 Ten 16 Ten 3 Ten 0	Ten 34 290 Ten 16 148 Ten 3 26 Ten 0 0	Ten 34 290 8.5 Ten 16 148 9.3 Ten 3 26 8.7 Ten 0 0 -	Ten 34 290 8.5 46 Ten 16 148 9.3 26 Ten 3 26 8.7 17 Ten 0 0	Ten 34 290 8.5 46 0 Ten 16 148 9.3 26 0 Ten 3 26 8.7 17 0 Ten 0 0 0	Ten 34 290 8.5 46 0 25 Ten 16 148 9.3 26 0 0 Ten 3 26 8.7 17 0 2 Ten 0 0 - - 0 0	Ten 34 290 8.5 46 0 25 578 Ten 16 148 9.3 26 0 0 0 Ten 3 26 8.7 17 0 2 23 Ten 0 0 - - 0 0 0	Ten 34 290 8.5 46 0 25 578 23.1 Ten 16 148 9.3 26 0 0 0 0.0 Ten 3 26 8.7 17 0 2 23 11.5 Ten 0 0 - - 0 0 0 -	Ten 16 148 9.3 26 0 0 0 0.0 0 Ten 3 26 8.7 17 0 2 23 11.5 23 Ten 0 0 - - 0 0 0 - -

Jackson's Career Postseason Defensive Statistics:

Year	Team	GP	GS	Tackle	Sack	TFL	QBP	Int	PD	FF	FR
2017	Ten	2	2	7	0.0	0	0	0	3	0	0
2019	Ten	3	3	9	0.0	0	0	0	6	0	0
Playof	ff Totals	5	5	16	0.0	0	0	0	9	0	0

Jackson's Career Postseason Punt/Kickoff Return Statistics:

rear	ream	PK	ras	Avg	Lg	טו	KK	Yas	Avg	Lg	טו
2017	Ten	4	18	4.5	13	0	6	126	21.0	25	0
2019	Ten	0	0	-	-	0	0	0	-	-	0
Playof	f Totals	4	18	4.5	13	0	6	126	21.0	25	0

Jackson's NFL Regular Season Single-Game Highs:

Tackles - 10 vs. Jacksonville (11/24/19)

Interceptions - 1 (Twice, last at Buffalo, 10/7/18)

Pass Defensed - 4 vs. Baltimore (11/5/17)

Punt returns - 5 vs. Seattle (9/24/17)

Punt return yards - 55 at Jacksonville (9/17/17)

Long punt return - 46 at Jacksonville (9/17/17)

Kickoff returns - 5 at Pittsburgh (11/16/17)

Kickoff return yards - 109 vs. L.A. Rams (12/24/17)

Long kickoff return - 57 vs. L.A. Rams (12/24/17)

Jackson's NFL Playoff Single-Game Highs:

Tackles - 4 (Twice, last at Kansas City, 1/19/20)

Pass Defensed - 4 at Baltimore (1/11/20)

Punt returns - 3 at Kansas City (1/6/18)

Punt return yards - 18 at Kansas City (1/6/18)

Long punt return - 13 at Kansas City (1/6/18)

Kickoff returns - 4 at New England (1/13/18)

Kickoff return yards - 83 at New England (1/13/18)

Long kickoff return - 25 at New England (1/13/18)

#33 - CB JOHNATHAN JOSEPH

5-11, 186, 15th Year, South Carolina Click for complete bio

Week 6: Titans vs. Texans

Cornerback Johnathan Joseph is in his 15th NFL season and his first campaign with the Titans in 2020. He was signed by the Titans as a free agent on May 6, 2020.

A two-time Pro Bowl selection (2012-13), Joseph appeared in 200 total games for the Cincinnati Bengals (2006-10) and Houston Texans

(2011-19) in 14 seasons prior to his arrival in Tennessee. His career totals during that time included 750 tackles, 31 interceptions, eight touchdown returns, seven forced fumbles and five fumble recoveries.

At the end of the 2019 campaign, Joseph ranked fourth among active NFL players with 31 career interceptions and led all active NFL cornerbacks with 750 career tackles. He also led all NFL players over a 20-year span (2000–2019) in passes defensed (194).

In 2019, his final season with the Texans, he recorded 51 tackles and one interception in 14 games. It marked his 11th consecutive season with at least 11 starts.

The Rock Hill, S.C., native played two years (2004-05) at the University of South Carolina after starting his college career at Coffeyville (Kan.) Community College.

He was originally drafted by the Bengals in the first round (24th overall) of the 2006 NFL Draft.

2020 Notes:

- At Denver (9/14), started in his Titans debut on Monday Night Football and posted two tackles.
- > Against Jacksonville (9/20), notched four tackles and one pass defensed.
- > At Minnesota (9/27), tied for the team lead with seven tackles to go along with an interception, a forced fumble and a tackle for loss. It was the first time in his 15-year career that he produced an interception and a forced fumble in the same game. He was credited with his eighth career forced fumble (first of 2020) in the first quarter on a run by Dalvin Cook. The ball was recovered by linebacker Rashaan Evans to set up a Titans field goal on the ensuing drive. Then, he registered his first interception in a Titans uniform and the 32nd interception of his career in the third quarter, picking off a pass by Kirk Cousins.
- > Against Buffalo (10/13), tallied a pair of tackles and a pass defensed.

Joseph's Career Regular Season Statistics:

<u>Year</u>	Team	GP	GS	<u>Tackle</u>	Sack	TFL	QBP	Int	PD	FF	<u>FR</u>
2006	Cin	16	9	57	0.0	0	1	0	20	0	1
2007	Cin	15	14	58	0.0	0	0	4	15	0	0
2008	Cin	8	7	42	0.0	1	0	1	13	1	1
2009	Cin	16	16	69	0.0	2	0	6	20	1	0
2010	Cin	12	12	42	0.0	2	0	3	8	0	0
2011	Hou	15	15	44	0.0	2	0	4	15	1	0
2012	Hou	14	14	57	0.0	0	0	2	10	0	0
2013	Hou	15	15	47	0.0	1	1	3	16	0	0
2014	Hou	16	16	75	0.0	1	0	2	11	2	2
2015	Hou	16	16	58	0.0	1	0	1	22	1	1
2016	Hou	13	11	45	0.0	0	0	0	9	1	0
2017	Hou	16	16	47	0.0	2	0	2	9	0	0
2018	Hou	14	14	58	0.0	1	0	2	13	0	0
2019	Hou	14	11	51	0.0	0	0	1	13	0	0
2020	Ten	4	4	15	0.0	1	0	1	3	1	0
Totals		204	190	765	0.0	14	2	32	197	8	5

Joseph's Career Postseason Statistics:

Year	Team	GP	GS	Tackle	Sack	TFL	QBP	Int	PD	FF	FR	
2009	Cin	1	1	5	0.0	0	0	0	0	0	0	
2011	Hou	2	2	8	0.0	1	0	1	5	0	0	
2012	Hou	2	2	10	0.0	0	0	1	2	0	0	
2015	Hou	1	1	2	0.0	0	0	0	0	0	0	
2016	Hou	2	2	14	0.0	0	0	0	3	0	0	
2018	Hou	1	1	6	0.0	0	0	0	0	0	0	
2019	Hou	1	0	0	0.0	0	0	0	0	0	0	
Totals		10	9	45	0.0	1	0	2	10	0	0	



Joseph's Regular Season Single-Game Highs:

Tackles - 15 vs. Jacksonville (11/2/08)

Interceptions - 2 (Twice, last vs. Cleveland 10/15/17)

Interception Return Yards - 85 vs. Cleveland (10/15/17)

Passes Defensed - 5 (Twice, last vs. Tampa Bay 9/27/15)

Tackles for Loss - 1 (14 times, last at Minnesota, 9/27/20)

Forced Fumble - 2 at Oakland (9/14/14)

Fumble Recovery - 1 (Five times, last at Miami 10/25/15)

Special Teams Tackles - 3 vs. St. Louis (12/9/07)

Joseph's Playoff Single-Game Highs:

Tackles - 10 vs. Oakland (1/7/17)

Interceptions - 1 (Twice, last vs. Cincinnati 1/5/13)

Interception Return Yards - 14 vs. Cincinnati (1/5/13)

Passes Defensed - 3 (Twice, last vs. Oakland 1/7/17)

Tackles for Loss - 1 vs. Cincinnati (1/7/12)

INTs BY ACTIVE PLAYERS

Among all active NFL players in 2020, **Johnathan Joseph** ranks second behind only **Richard Sherman** in career interceptions.

Most interceptions among active players:

Play	yer	Career Interceptions	
1.	Richard Sherman	35	
2.	Johnathan Joseph	32	
3.	Marcus Peters	29	
4.	Joe Haden	28	
5.	Devin McCourty	27	
6.	Patrick Peterson	26	
7.	Harrison Smith	24	
	Tashaun Gipson	24	
	Janoris Jenkins	24	
10.	Casey Hayward	22	

JOSEPH'S CAREER TOUCHDOWNS

Date	Team	Орр	Return Category	Yards
10/21/07	Cincinnati	N.Y. Jets	Interception Return	42
9/7/08	Cincinnati	at Baltimore	Fumble Return	65
9/27/09	Cincinnati	Pittsburgh	Interception Return	30
11/21/10	Cincinnati	Buffalo	Interception Return	21
10/21/12	Houston	Baltimore	Interception Return	52
11/23/14	Houston	Cincinnati	Interception Return	60
10/15/17	Houston	Cleveland	Interception Return	82
10/14/18	Houston	Buffalo	Interception Return	28
				7 T T

PASSES DEFENSED, 2000-2019

Over a 20-year period from 2000 through 2019, no NFL player produced more passes defensed than **Johnathan Joseph**, who had a total of 194 in that time period. Joseph entered the NFL in 2006 with the Bengals, and after five seasons in Cincinnati, he played for the Houston Texans from 2011-19.

Most total passes defensed from 2000-2019:

Pla	yer	Passes Defensed	
1.	Johnathan Joseph	194	
2.	Champ Bailey	187	
3.	Terence Newman	183	
4.	Ronde Barber	179	
5.	Charles Woodson	168	
6.	Asante Samuel	164	
7.	Tramon Williams	152	
8.	Sheldon Brown	146	
	Dominique Rodgers-Cromarti	e 146	
10.	Nate Clements	144	

MORE TITANS CORNERBACKS

<u>26 - CB KRISTIAN FULTON</u> 5-11, 197, Rookie, Louisiana State

- > The Titans selected Kristian Fulton with the 61st overall pick in the second round of the 2020 NFL Draft.
- The New Orleans, La., native was a two-year starter at Louisiana State. He appeared in 28 games with 25 starts and finished his career with 65 tackles, 25 passes defensed and two interceptions.
- > As a senior in 2019, he started all 15 games and posted 38 tackles, one tackle for loss, 15 passes defensed and one interception. He was recognized with second-team All-SEC honors from the Associated Press.
- ➤ In his final collegiate game, Fulton helped LSU secure a National Championship victory over Clemson with a career-high six tackles and one pass defensed.

2020 Notes:

- > At Denver (9/14), totaled four tackles in his NFL debut on Monday Night Football.
- > Against Jacksonville (9/20), recorded his first career interception in the first quarter on a pass by Gardner Minshew. The second-round pick returned the ball 44 yards to Jacksonville's 30-yard line to help set up a touchdown on the ensuing drive. He added three tackles in the contest.
- > At Minnesota (9/27), registered two tackles, including his first career sack. In the fourth quarter, he blitzed and dropped quarterback Kirk Cousins for a seven-yard loss.
- > Placed on reserve/COVID-19 on Oct. 1 and removed from the list on Oct. 13

35 - DB CHRIS JACKSON 5-10, 193, Rookie, Marshall

- > The Tallahassee, Fla., native was selected by the Titans in the seventh round (243rd overall) of the 2020 NFL Draft.
- ➤ During a four-year career at Marshall, he started 48 games and posted 189 tackles, 6.5 tackles for loss, two sacks, seven interceptions with one returned for a touchdown, 45 passes defensed and two fumble recoveries with one returned for a score for the Thundering Herd.



- > Jackson's 45 passes defensed rank first in Marshall history and his 48 career starts rank 14th in program history. He earned all-conference recognition in all four of his collegiate seasons.
- > Jackson earned all-Conference USA recognition each year of his collegiate career, including first-team all-conference as a senior in 2019 after recording a team-high 11 passes defensed.

2020 Notes:

> At Denver (9/14), started and registered a tackle in his NFL debut on Monday Night Football. He became the franchise's first rookie drafted in the seventh round or later to start a Week 1 game since Sept. 10, 1989, when Oilers ninth-round rookie tight end Bob Mrosko started at Minnesota.

In the seventh-round draft era (since 1994), only four players who were chosen later in the draft than Jackson (243rd) started the season opener (Marques Colston, Bill Nagy, Chris Carson and Will Whitticker). Among all NFL defensive backs drafted in the seventh round since 1994, Jackson became the third player to start his season opener (Marlon McCree and Jimmy Moreland).

- > Against Jacksonville (9/20), registered six tackles.
- > Against Buffalo (10/13), started and totaled four tackles and one pass defensed.

30 - CB CHRIS MILTON 5-11, 190, 5th Year, Georgia Tech

- > Milton was claimed by the Titans off waivers from the Colts on Sept. 2, 2019.
- > The Folkstown, Ga., native excelled on special teams during his first four NFL campaigns.
- ➤ He was limited to six games during his first season in Tennessee (2019) due to injuries. He totaled five special teams tackles before being placed on injured



- > The Georgia Tech product appeared in 35 games for the Colts from 2016-18 and notched 15 special teams tackles and two forced fumbles on coverage units.
- ➤ In 2018, Milton played in 15 games for the Colts and posted three tackles, seven special teams stops and one fumble recovery. He saw action in both postseason games and contributed on special teams with two tackles and one forced fumble.
- ➤ In 2017, Milton appeared in 14 games and recorded four tackles and one fumble recovery while adding five special teams tackles.
- > Milton was originally signed by the Indianapolis Colts as a rookie free agent on May 3, 2016 and spent time on the practice squad and active roster
- ➤ He played in 53 games with 33 starts at Georgia Tech and collected 96 tackles, three tackles for loss, a forced fumble, 14 passes defensed and five interceptions with two returned for touchdowns. He finished his career with seven blocked kicks. Also recorded four kickoff returns for 44 yards and two punt returns for 39 yards.

2020 Notes:

➤ Against Buffalo (10/13), tackled punt returner Andre Roberts for a oneyard loss on Buffalo's nine-yard line in the first quarter. In the third quarter, he downed a punt on Buffalo's three-yard line.





Week 6: Titans vs. Texans

TITANS SAFETIES

No.	Name	Ht	Wt	Exp	College
31	Byard, Kevin	5-11	212	5	Middle Tennessee St.
29	Cruikshank, Dane (IR)	6-1	209	3	Arizona
37	Hooker, Amani	5-11	210	2	Iowa
46	Kalu, Joshua	6-0	203	2	Nebraska
24	Vaccaro, Kenny	6-0	214	8	Texas
	•				

#31 - S KEVIN BYARD

5-11, 212, 5th Year, Middle Tennessee State Click for complete bio

Safety **Kevin Byard** is in his fifth NFL season in 2020. He was selected by the Titans in the third round (64th overall) of the 2016 NFL Draft.

From 2017 through 2019, no NFL player had more interceptions than Byard, who had 17. His 2019 totals included a team-leading five interceptions, 10 passes defensed, 91 tackles, one quarterback



pressure and two tackles for loss. He started all 16 regular season games for the third consecutive season. In three postseason games, he added 20 tackles and one interception.

In 2018, Byard finished with a team-leading four interceptions, 10 passes defensed, 96 tackles and two sacks in 16 games (all starts). He also completed a touchdown pass on a memorable fake punt to help defeat the Houston Texans (Sept. 16).

Byard experienced a breakthrough second-year season in 2017. He was named to the Pro Bowl and earned first-team Associated Press All-Pro honors after tying Detroit's **Darius Slay** for the NFL lead with eight interceptions. He added a pair of fumble recoveries to pace the league with 10 total takeaways.

As a rookie in 2016, Byard played in every game, starting the final seven contests at free safety. His 63 tackles were the most by a Titans rookie safety since **Tank Williams'** 69 tackles in 2002. He also ranked second on the squad with 10 special teams tackles.

During a four-year career at Middle Tennessee State University, he appeared in 49 games and notched 46 starts at safety while becoming one of the most prolific defenders in school history. He set school records with 19 career interceptions, 377 interception return yards and four interception returns for touchdowns, and he finished sixth in MTSU history with 312 career tackles. In total, he had a hand in 25 turnovers (19 interceptions, five forced fumbles and one fumble recovery) during his career and added 17 career passes defensed and five tackles for loss. He was twice named first-team All-Conference USA.

As a senior in 2015, Byard appeared in 12 games with nine starts as a permanent team captain and was named first-team All-Conference USA for the second consecutive year. He ranked fourth on the team with 66 tackles and led the squad with four interceptions and six additional pass breakups.

The Lithonia, Ga., native set a career high in college with six interceptions as a junior and forced to fumbles the same season.

2020 Notes:

- > At Denver (9/14), recorded his first career forced fumble in the second quarter on a reception by Melvin Gordon III. The ball was recovered at Denver's 23-yard line by defensive tackle Jeffery Simmons, and the offense scored a touchdown on the ensuing drive. Byard also led the defense with nine tackles and added a pass defensed.
- > Against Jacksonville (9/20), posted three tackles.
- > At Minnesota (9/27), totaled four tackles and one pass defensed.
- > Against Buffalo (10/13), posted two tackles and one pass defensed.



Byard's Career Regular Season Statistics:

Year	GP	GS	Tackle	Sack	TFL	QBP	Int	PD	FF	FR
2016	16	7	63	1.0	5	3	0	4	0	0
2017	16	16	87	0.0	4	3	8	18	0	2
2018	16	16	96	2.0	0	4	4	10	0	0
2019	16	16	91	0.0	2	1	5	10	0	0
2020	4	4	18	0.0	0	0	0	3	1	0
Totals	68	59	355	3.0	11	11	17	45	1	2

Byard's Career Postseason Statistics:

Year	GP	GS	Tackle	Sack	TFL	QBP	Int	PD	FF	FR
2017	2	2	16	0.0	0	0	0	0	0	0
2019	3	3	20	0.0	0	0	1	1	0	0
Totals	5	5	36	0.0	0	0	1	1	0	0

Byard's Regular Season Single-Game Highs:

Tackles - 16 vs. Washington (12/22/18)

Sacks - 1 (Three times, last at N.Y. Giants, 12/16/18)

Tackles For Loss - 2 (Twice, last at Miami, 10/8/17)

Interceptions - 3 at Cleveland (10/22/17)

Passes Defensed - 3 (Twice, vs. Baltimore, 11/5/17)

Forced Fumbles - 1 at Denver (9/14/20)

Byard's Playoff Single-Game Highs:

Tackles - 11 at Baltimore (1/11/20) Interceptions - 1 at Baltimore (1/11/20)

MOST INTERCEPTIONS FROM 2017-2020

Since the beginning of the 2017 campaign, Titans safety **Kevin Byard** leads the NFL lead with 17 interceptions.

Most interceptions from 2017-2020:

Play	ver er	Interceptions	
1.	Kevin Byard	17	
2.	Marcus Peters	15	
	Xavien Howard	15	
4.	Kyle Fuller	13	
	Darius Slay	13	
6.	Tre'Davious White	12	
	Harrison Smith	12	
8.	Tre Boston	11	
	Duron Harmon	11	
	Janoris Jenkins	11	
	Stephon Gilmore	11	
	Marcus Williams	11	
	Jordan Poyer	11	

2019 NFL INTERCEPTION LEADERS

Titans safety **Kevin Byard** tied for fourth place in the NFL with five interceptions in 2019.

Most interceptions in 2019:

Week 6: Titans vs. Texans

Pla	yer	Interceptions	
1.	Stephon Gilmore	6	
	Anthony Harris	6	
	Tre'Davious White	6	
4.	Kevin Byard	5	
	J.C. Jackson	5	
	Devin McCourty	5	
	Janoris Jenkins	5	
	Marcus Peters	5	
	Minkah Fitzpatrick	5	
	Darius Leonard	5	
	Kevin King	5	
	Joe Haden	5	

INTERCEPTIONS IN FIRST FOUR SEASONS

Titans safety **Kevin Byard** totaled 17 interceptions from the time he entered the NFL in 2016 as a third-round draft pick through 2019. Since the 1970 NFL-AFL merger, his total ranked second among all franchise players in their first four seasons.

Most interceptions in a Titans/Oilers player's first four seasons, 1970–2019:

		First Four		
Player (Position)		Seasons	Interceptions	
1.	Mike Reinfeldt (S)	1976-1979	19	
2.	Kevin Byard (S)	2016-2019	17	
3.	Andre Dyson (CB)	2001-2004	16	
4.	Michael Griffin (S)	2007-2010	15	
5.	Cris Dishman (CB)	1988-1991	14	
	Samari Rolle (CB)	1998-2001	14	

Among all active NFL players in 2019, only two had more interceptions than Byard in their first four NFL seasons: **Richard Sherman** and **Marcus Peters**.

Active NFL players with the most interceptions their first four NFL seasons (through 2019):

		First Four		
P	layer (Position)	Seasons	Interceptions	
1	. Richard Sherman (CB)	2011-2014	24	
2	. Marcus Peters (CB)	2015-2018	22	
3	. Kevin Byard (S)	2016-2019	17	
	Aqib Talib (CB)	2008-2011	17	
5	Devin McCourty (S)	2010-2013	15	
	Earl Thomas (S)	2010-2013	15	
	Patrick Peterson (CB)	2011-2014	15	
	Trumaine Johnson (CB)	2012-2015	15	

SEASON INTERCEPTIONS, TEAM HISTORY

Kevin Byard recorded a team-high eight interceptions in 2017. His total tied for seventh in franchise history and was the highest by any franchise player since Oilers cornerback **Rishard Johnson** picked off eight passes in 1990.

Most interceptions in a season, franchise history:

Pla	yer	Season	Position	Interceptions
1.	Mike Reinfeldt	1979	S	12
	Fred Glick	1963	S	12
3.	Miller Farr	1967	CB	10
4.	Ken Houston	1971	S	9
	W.K. Hicks	1965	CB	9
	Jim Norton	1961	S	9
7.	Kevin Byard	2017	S	8
	Richard Johnson	1990	CB	8
	Pete Jaquess	1964	CB	8
	Jim Norton	1962	S	8
	Tony Banfield	1961	CB	8

GAME PREVIEW

2017 NFL INTERCEPTION LEADERS

Titans safety **Kevin Byard** tied for the NFL lead with eight interceptions in 2017, his second NFL season. He shared the top of the leaderboard with Detroit Lions cornerback **Darius Slay**.

Most interceptions in 2017:

Play	er	Team	Position	Interceptions
1.	Kevin Byard	Tennessee	S	8
	Darius Slay	Detroit	CB	8
3.	Eric Weddle	Baltimore	S	6
	A.J. Bouye	Jacksonville	CB	6
5.	Micah Hyde	Buffalo	S	5
	Jordan Poyer	Buffalo	S	5
	Antoine Bethea	Arizona	S	5
	Marcus Peters	Kansas City	CB	5
	Marshon Lattimore	New Orleans	CB	5
	Tre Boston	LA Chargers	S	5
	Harrison Smith	Minnesota	S	5
5.	Micah Hyde Jordan Poyer Antoine Bethea Marcus Peters Marshon Lattimore Tre Boston	Buffalo Arizona Kansas City New Orleans LA Chargers	S S CB CB S	5 5 5 5 5

2017 TAKEAWAY LEADERS

Kevin Byard tied for the NFL interception lead in 2017. His eight interceptions matched Detroit cornerback **Darius Slay's** total for the most in the league.

Additionally, Byard recorded two fumble recoveries on defense. His 10 total defensive takeaways were the most in the NFL.

Slay ranked second with nine takeaways, while Kansas City cornerback **Marcus Peters** tied Baltimore safety **Eric Weddle** for third place with seven takeaways.

Most total defensive takeaways in 2017:

				Det. Fumble	iotai
Pla	yer	Team	Interceptions	Recoveries	Takeaways
1.	Kevin Byard	Ten	8	2	10
2.	Darius Slay	DeT	8	1	9
3.	Marcus Peters	KC	5	2	7
	Eric Weddle	Bal	6	1	7
5.	A.J. Bouye	Jax	6	0	6
	Jordan Poyer	Buf	5	1	6
	Casey Hayward	LAC	4	2	6
	Tre'Davious White	Buf	4	2	6
9.	(14 tied)				5



INTERCEPTIONS IN A GAME, TEAM HISTORY

With three interceptions at Cleveland on Oct. 22, 2017, safety **Kevin Byard** tied a franchise record and became the ninth player in franchise history to record three interceptions in a regular season game.

Byard became the first NFL player in 2017 to record three interceptions in a game and the first NFL player to do so since Philadelphia Eagles safety **Kurt Coleman** at Washington on Oct. 16, 2011. He was the first Titans player to record three interceptions in a game since linebacker **Keith Bulluck** accomplished the feat at New Orleans on Monday night, Sept. 24, 2007.

Most interceptions in a game, franchise history:

Week 6: Titans vs. Texans

Play	er (Pos)	Date	Opp	Int	Yds	Avg	TD
1.	Kevin Byard (S)	10/22/17	Cle	3	60	20.0	0
	Keith Bulluck (LB)	9/24/07	NO	3	51	17.0	0
	Samari Rolle (CB)	12/26/99	Jac	3	66	22.0	0
	Marcus Robertson (S)	11/21/93	Cle	3	69	23.0	0
	Willie Alexander (CB)	11/14/71	Oak	3	40	13.3	0
	Ken Houston (S)	10/24/71	Pit	3	28	9.3	0
	Miller Farr (CB)	10/15/67	NYJ	3	128	42.7	1
	W.K. Hicks (CB)	10/31/65	Buf	3	50	16.7	0
	Jim Norton (S)	12/2/62	Den	3	22	7.3	0

PLAYERS WITH INTERCEPTION & TD PASS

In a victory over the Houston Texans on Sept. 16, 2018, **Kevin Byard** completed a 66-yard touchdown pass to defensive back **Dane Cruikshank**.

Byard became the first defensive player in franchise history to record a touchdown pass, while Cruikshank became the first defensive player in team annals to record a touchdown reception. Additionally, Byard's touchdown pass was the longest by a defensive player in the Super Bowl era. The previous long was held by Los Angeles Rams defensive back **Ed Meador**, who had an 18-yard touchdown pass at Atlanta on Nov. 19, 1967.

Byard, who tied for the NFL lead in 2017 with eight interceptions, also became only the fifth player in the Super Bowl era to throw at least one touchdown pass and record at least one career interception.

NFL players in the Super Bowl era with at least one career interception and one career touchdown pass (1966 through 2018):

		Career	Career
Player	NFL Seasons	Pass TDs	Interceptions
Kevin Byard	2016-2018	1	12
Randy Moss	1998-2012	2	1
Tom Myers	1972-1981	1	36
Eddie Meador	1966*-1970	1	26
Paul Krause	1966*-1979	1	63

^{*} Meador played from 1959-1970; Krause played from 1964-1979

FIVE INTERCEPTIONS IN TWO GAMES

On Oct. 22, 2017 at Cleveland, Titans safety **Kevin Byard** registered three interceptions. The following game, on Nov. 5, 2017 against Baltimore, Byard tallied two interceptions to become the first player in franchise history to record five interceptions in a two-game span.

Prior to Byard, the last NFL player to accomplish the feat was Washington Redskins cornerback **DeAngelo Hall** in 2010. On Oct. 24, 2010, Hall intercepted four passes at Chicago, and seven days later at Detroit, Hall picked off another pass.

Byard became only the fifth player since the 1970 AFL-NFL merger with five interceptions over two games. In addition to Byard and Hall, the others were Patriots cornerback **Mike Haynes** in 1976, Packers cornerback **Willie Buchanon** in 1978 and Chiefs cornerback **Albert Lewis** in 1985.

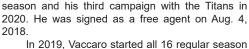
Most interceptions in a two-game span, 1970-2017:

Play	yer	Team	Season	Interceptions in Two Games
1.	Kevin Byard	Ten	2017	5
	DeAngelo Hall	Was	2010	5
	Albert Lewis	KC	1985	5
	Willie Buchanon	GB	1978	5
	Mike Haynes	NE	1976	5



6-0, 214, 8th Year, Texas Click for complete bio

Safety Kenny Vaccaro is in his eighth NFL



games for the second time in his career and for the first time since 2015. He ranked fourth on the Titans

with 104 tackles and added one sack, one quarterback pressure, one tackle for loss, one interception, five passes defensed and seven special teams tackles. He also started all three postseason games and tallied 19 tackles and an interception.

Vaccaro recorded 13 starts in 13 games during his first year in Tennessee. He finished with 70 tackles, two sacks, three quarterback pressures, four tackles for loss, one interception and five passes defensed.

Vaccaro (6-0, 214) joined the Titans after five years as a starter with the New Orleans Saints. In 68 career games with 67 starts in New Orleans, he totaled 482 tackles, eight interceptions, 7.5 sacks, five forced fumbles and three fumble recoveries.

In 2017, Vaccaro started 12 games at strong safety and recorded three interceptions, seven passes defensed, 60 tackles, 1.5 sacks and one fumble recovery. He tallied three total interceptions in a three-game stretch from Weeks 3-6. He missed four total games due to injury, including spending the final two weeks of the campaign on injured reserve.

In 2016, Vaccaro started 11 games at strong safety and totaled 80 tackles (56 solo), one sack, six passes defensed, two forced fumbles, one fumble recovery, two interceptions and a special teams stop.

Vaccaro was named to the PFWA and Bleacher Report All-Rookie teams in 2013, and in 2014 he won the Jim Finks Good Guy Award for cooperation with the New Orleans media.

The Brownwood, Texas, native was selected by the Saints in the first round (15th overall) of the 2013 NFL Draft.

During his time at the University of Texas, Vaccaro appeared in 51 games with 32 starts and totaled 264 tackles and five interceptions. He earned first-team All-American honors as a senior and All-Big 12 first-team recognition from league coaches in each of his final two years. The versatile defender played four different positions including both safety spots for the Longhorns.

2020 Notes:

- At Denver (9/14), finished second on the team with six tackles to go with one tackle for loss and one pass defensed.
- > Against Jacksonville (9/20), notched his first sack of the season in the fourth quarter, dropping quarterback Gardner Minshew II for a four-yard loss. It gave Vaccaro 11.5 career sacks. He also tied for the team lead with 11 total tackles and added two tackles for loss, one quarterback pressure and two passes defensed.
- > At Minnesota (9/27), appeared in his 100th NFL regular season game and posted five tackles.



> Against Buffalo (10/13), recorded his 100th NFL regular season start and posted four tackles, including a tackle for loss.

Vaccaro's Career Regular Season Statistics:

Week 6: Titans vs. Texans

Year	Team	GP	GS	Tackle	Sack	TFL	QBP	Int	PD	FF	FR
2013	NO	14	14	93	1.0	NA	NA	1	6	1	0
2014	NO	15	14	113	1.0	NA	NA	2	5	0	0
2015	NO	16	16	136	3.0	NA	NA	0	5	2	1
2016	NO	11	11	80	1.0	NA	NA	2	6	2	1
2017	NO	12	12	60	1.5	NA	NA	3	7	0	1
2018	Ten	13	13	70	2.0	4	3	1	5	0	0
2019	Ten	16	16	104	1.0	1	1	1	5	0	0
2020	Ten	4	4	26	1.0	4	2	0	3	0	0
Totals		101	100	682	11.5	NA	NA	10	42	5	3

Vaccaro's Career Postseason Statistics:

Year	Team	GP	GS	Tackle	Sack	TFL	QBP	Int	PD	FF	FR	
2013	NO	0	0		Injured Reserve							
2019	Ten	3	3	19	0.0	1	0	1	2	0	0	
Totals		3	3	19	0.0	1	0	1	2	0	0	

Vaccaro's Regular Season Single-Game Highs:

Tackles - 16 (Twice, last at Houston, 11/29/15)

Interceptions - 1 (10 times, last vs. Houston, 12/15/19)

Sacks - 2 vs. Jacksonville (12/27/15)

Forced Fumble - 1 (Five times, last at San Francisco, 11/6/16)

Fumble Recovery - 1 (Three times, last vs. Detroit, 10/15/17)

Passes Defensed - 3 vs. Detroit (10/15/17)

Vaccaro's Playoff Single-Game Highs:

Tackles - 7 (Twice, last at Baltimore, 1/11/20)

Interceptions - 1 at Baltimore (1/11/20)

MORE TITANS SAFETIES

29 - DB DANE CRUIKSHANK 6-1, 209, 3rd Year, Arizona

> The Chino Hills, Calif., native was selected by the Titans in the fifth round (152nd overall) of the 2018 NFL Draft.

From 2018-19, Cruikshank tallied 18 special teams tackles which ranked second on the squad.

In 2019, Cruikshank totaled a career-high 10 special teams tackles, which ranked second on the team, and blocked one extra point and one field goal.



He saw action as a reserve in all 16 games and all three postseason contests. He tied for the team lead in special teams tackles four times in 2019. In 2018, he scored his first career touchdown with a 66-yard reception on a fake punt against Houston (9/16) and was named AFC Special Teams Player of the Week.

During a two-year career at Arizona (2016-2017), he started all 25 games at 'spur' safety and cornerback. Cruikshank recorded 135 tackles, 1.5 sacks, seven tackles for loss, 17 passes defensed, one forced fumble and intercepted five passes for 68 yards

2020 Notes:

Placed on injured reserve on Sept. 6.

37 - DB AMANI HOOKER 5-11, 210, 2nd Year, Iowa

> The Minneapolis, Minn., native was selected by the Titans in the fourth round (116th overall) of the 2019 NFL Draft.

In 2019, Hooker played as a reserve safety in all 16 games as a rookie and collected 13 tackles while ranking third on the team with eight special teams tackles.

> During a three-year career at lowa, he played in

36 games with 19 starts and totaled 125 tackles, six interceptions, a sack, 3.5 tackles for loss and nine passes defensed. He declared for the NFL Draft following his junior campaign.



> As a junior in 2018, Hooker received the Tatum-Woodson award given to the best defensive back in the Big Ten.

2020 Notes:

> At Minnesota (9/27), clinched the victory with his first career interception. With 1 minute and 9 seconds remaining in the fourth quarter, the Minneapolis native intercepted a pass from Kirk Cousins to Adam Thielen on fourth down.

46 - DB JOSHUA KALU 6-0, 203, 2nd Year, Nebraska

- > The Houston, Texas, native was signed by the Titans as an undrafted free agent on May 11, 2018 and has spent time on the practice squad and active roster
- ➤ In Week 10 of 2019 against Kansas City, Kalu secured the victory by coming off the edge and blocking Harrison Butker's potential game-tying 52-yard field goal as time expired.



Week 6: Titans vs. Texans

- > In 2018, made his NFL debut and appeared in five games during his rookie season.
- ➤ Played in 48 games with 37 starts at cornerback and safety over four seasons at Nebraska. Totaled 215 tackles, two sacks, 27 passes defensed, seven interceptions for 78 yards and a score, three forced fumbles and one fumble recovery. His 27 passes defensed rank tied for seventh in Cornhusker history and his 215 career tackles rank fifth all-time among Nebraska defensive backs and among the top 30 overall tacklers in Cornhusker history. 2020 Notes:
- > At Denver (9/14), credited with a forced fumble on the final play of the first half. He also registered a tackle in the contest.
- ➤ Against Jacksonville (9/20), credited with a two-yard kickoff return on one of the key plays of the game. With the Jaguars kicking off with 12 seconds remaining in the second quarter, he got in front of Josh Lambo's attempted squib kick at Tennessee's 49-yard line and moved the ball to the opposite 49. Two plays later, the Titans made a 51-yard field goal as the clock expired





#48 - LS BEAU BRINKLEY

6-4, 260, 9th Year, Missouri Click for complete bio

Long snapper **Beau Brinkley** is in his ninth NFL season in 2020. He was signed by the Titans as an undrafted free agent on May 4, 2012.

In his first eight seasons, Brinkley never missed a game and handled all of the team's long snapping duties in that time period.

In 2019, he registered three special teams tackles while helping punter **Brett Kern** earn his third consecutive Pro Bowl appearance. Kern also was named first-team Associated Press All-Pro.

In 2018, Brinkley posted five special teams tackles and helped Kern get to his second consecutive Pro Bowl. Kicker **Ryan Succop** convert 26 of his 30 field goal attempts.

In 2017, Brinkley's efforts helped punter Kern earn Pro Bowl and second-team Associated Press All-Pro honors while setting new franchise records for gross punting and net punting average.

In 2016, Brinkley helped Succop make 22 of his 24 field goal attempts, with the only misses coming from 51 and 58 yards. Succop's 91.7 percent rate ranked third in the NFL in 2016 behind only **Justin Tucker** (97.4) and **Matt Bryant** (91.9).

In 2014, he Brinkley tied for third on the team with a career-high 10 special teams tackles.

The Kearney, Mo., native spent four seasons as Missouri's long snapper after joining the team as a preferred walk-on. Appeared in 50 career games during his time at Missouri.

Week 6: Titans vs. Texans

Brinkley's Career Regular Season Statistics:

				SpT	
Year	Team	GP	GS	Tackles	
2012	Ten	16	0	6	
2013	Ten	16	0	6	
2014	Ten	16	0	10	
2015	Ten	16	0	7	
2016	Ten	16	0	6	
2017	Ten	16	0	2	
2018	Ten	16	0	5	
2019	Ten	16	0	3	
2020	Ten	4	0	0	
NFL T	otals	132	0	45	

Brinkley's Career Postseason Statistics:

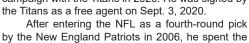
				Spi	
Year	Team	GP	GS	Tackles	
2017	Ten	2	0	1	
2019	Ten	3	0	1	
Totals		5	0	2	

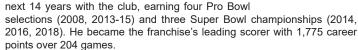
#3 • K STEPHEN GOSTKOWSKI

6-1, 215, 15th Year, Memphis

Click for complete bio

Kicker **Stephen Gostkowski** (pronounced gost-COW-ski) is in his 15th NFL season and his first campaign with the Titans in 2020. He was signed by the Titans as a free agent on Sept. 3, 2020.





In his first 14 seasons, he made 374 of his 428 field goal attempts. At the end of the 2019 season, his 87.4 percent success rate on field goals made him the fifth-most accurate kicker in NFL history.

Gostkowski also scored 205 points in the postseason for the Patriots to rank second in NFL history in playoff scoring.

One of his finest statistical seasons came in 2017, when he scored 156 points, made 37 of 40 field goal attempts and made a career-long 62-yard field goal.

In 2019, he was limited to four games before being placed on injured reserve. He made seven of his eight field goal attempts in his final season in New England.

Gostkowski finished his collegiate career at the University of Memphis ranked 13th in NCAA Division 1-A history with 369 points and ranked 14th with 70 career field goals. He also played baseball at Memphis.

2020 Notes:

- > At Denver (9/14), made his debut in a Titans uniform on Monday Night Football and connected on the game-winning 25-yard field goal with 17 seconds remaining in the fourth quarter. It was his 10th career game-winning field goal (ninth in the regular season).
- ➤ Against Jacksonville (9/20), made a 51-yard field goal as time expired in the second quarter and the game-winning 49-yard field goal with 1 minute and 36 seconds remaining in the fourth quarter. He added three extra points on four attempts. He hit a game-winning field goal for the second consecutive week, marking the second time in his career he made a game-winner in back-to-back games (Nov. 24-Dec. 1, 2013). His kick to beat the Jaguars was his 11th career game-winning field goal (10th in the regular season). He became the first kicker since Adam Vinatieri with New England in 1999 to make a game-winning field goal in the final two minutes of regulation in each of his team's first two games of a season.
- ➤ At Minnesota (9/27), set a career high with six total field goals, including the game-winning field goal from 55 yards with 1 minute and 44 seconds remaining in the fourth quarter. In his 15-year career, he previously made five total field goals on two occasions, most recently against Kansas City on Oct. 14, 2018. In addition to his game-winner, he also connected on field goals of 39 and 31 yards in the first quarter, 30 yards in the second quarter, 51 yards in the third quarter and 54 yards in the fourth quarter. His 55-yard field goal tied for the fourth-longest field goal in franchise history and

the second-longest game-winning field goal in team annals behind Rob Bironas' 60-yarder to beat Indianapolis on Dec. 3, 2006. His 54-yarder at Minnesota ranked as the eighth-longest field goal in team annals. He became the second player in franchise history to make at least six field goals in a game. The other is Rob Bironas, who set the team and NFL record with eight field goals at Houston on Oct. 21, 2007. Gostkowski became the first player in franchise history to record game-winning field goals in three consecutive games, as well as the first NFL player since the 1970 merger to kick a game-winning field goal in the final two minutes of regulation in each of his team's first three games of the season. He hit three field goals of at least 50 yards in distance for the first time in his career and was the first NFL player since Baltimore's Justin Tucker on Nov. 27, 2016 (vs. Cincinnati) to accomplish the feat. He extended his streak to a career-best 28 consecutive games with at least one field goal, which tied for the fifth-longest streak in NFL history (Jim Turner, 1970-72; Chip Lohmiller, 1988-90). He tied his career high with 19 total points in the contest. He was named AFC Offensive Player of the Week.

- > Named AFC Offensive Player of the Month for September. It was his fifth career AFC Special Teams Player of the Month award.
- > Against Buffalo (10/13), made all six extra point attempts.

Gostkowski's Career Regular Season Statistics:

Year	Team	GP	FGM	FGA	Pct	Lg	XPM	XPA	Pts
2006	NE	16	20	26	76.9	52	43	44	103
2007	NE	16	21	24	87.5	45	74	74	137
2008	NE	16	36	40	90.0	50	40	40	148
2009	NE	16	26	31	83.9	53	47	47	125
2010	NE	8	10	13	76.9	43	26	26	56
2011	NE	16	28	33	84.8	50	59	59	143
2012	NE	16	29	35	82.9	53	66	66	153
2013	NE	16	38	41	92.7	54	44	44	158
2014	NE	16	35	37	94.6	53	51	51	156
2015	NE	16	33	36	91.7	57	52	52	151
2016	NE	16	27	32	84.4	53	46	49	127
2017	NE	16	37	40	92.5	62	45	47	156
2018	NE	16	27	32	84.4	52	49	50	130
2019	NE	4	7	8	87.5	41	11	15	32
2020	Ten	4	9	12	75.0	55	11	13	38
NFL T	otals	208	383	440	87.0	62	664	677	1,813

Gostkowski's Career Postseason Statistics:

Year	Team	GP	FGM	FGA	Pct	Lg	XPM	XPA	Pts Pts
2006	NE	3	8	8	100.0	50	9	9	33
2007	NE	3	1	2	50.0	35	9	9	12
2009	NE	1	0	1	0.0	0	2	2	2
2011	NE	3	5	5	100.0	35	10	10	25
2012	NE	2	4	4	100.0	38	6	6	18
2013	NE	2	1	1	100.0	47	6	6	9
2014	NE	3	1	1	100.0	21	15	15	18
2015	NE	2	4	4	100.0	46	3	4	15
2016	NE	3	7	7	100.0	47	7	9	28
2017	NE	3	3	5	60.0	45	11	12	20
2018	NE	3	5	6	83.3	47	10	10	25
2019	NE			Ir	njured R	eserve			
Playo	ff Totals	28	39	44	88.6	50	88	92	205



Field Goal Attempts - 6 (Twice, last at Minnesota, 9/27/20)

Longest Field Goal - 62 at Oakland (11/19/17)

PATs Made - 8 (Three times, last vs. Indianapolis, 11/18/12)

PATs Attempted - 8 (Three times, last vs. Indianapolis, 11/18/12)

Points - 19 (Three times, last at Minnesota, 9/27/20)

Gostkowski's Playoff Single-Game Highs:

Field Goals Made - 3 (Four times, last vs. Pittsburgh, 1/22/17)

Field Goals Attempts - 3 (Six times, last vs. L.A. Rams in Super Bowl, 2/3/19)

Longest Field Goal - 50 at San Diego (1/14/07)

PATs Made - 6 (Twice, last vs. Indianapolis, 1/18/15)

PATs Attempted - 6 (Twice, last vs. Indianapolis, 1/18/15)

Points - 13 vs. N.Y. Jets (1/07/07)

NFL ALL-TIME LEADERS

Stephen Gostkowski ranks 12th in NFL history in career scoring. He is the only active kicker in the NFL's top 15 all-time leading scorers.


Most points in NFL history:

Play	er	Career Points
1.	Adam Vinatieri	2,673
2.	Morten Andersen	2,544
3.	Gary Anderson	2,434
4.	Jason Hanson	2,150
5.	John Carney	2,062
6.	Matt Stover	2,004
7.	George Blanda	2,000
8.	Jason Elam	1,983
9.	John Kasay	1,970
10.	Sebastian Janikowski	1,913
11.	Phil Dawson	1,847
12.	Stephen Gostkowski	1,813
13.	Matt Bryant	1,758
14.	Norm Johnson	1,736
15.	David Akers	1,721

Additionally, Gostkowski is tied for 14th place in NFL history in career field goals. He is second among active players behind **Robbie Gould**.

Most field goals in NFL history:

Play	/er	Career Field Goals
1.	Adam Vinatieri	599
2.	Morten Andersen	565
3.	Gary Anderson	538
4.	Jason Hanson	495
5.	John Carney	476
6.	Matt Stover	471
7.	John Kasay	461
8.	Phil Dawson	441
9.	Jason Elam	436
	Sebastian Janikowsk	ki 436
11.	Matt Bryant	397
12.	Robbie Gould	388
13.	David Akers	386
14.	Stephen Gostkows	ki 383
	Nick Lowery	383



During his career, Gostkowski has made 87.0 percent of his field goal attempts, a rate that ranks sixth in NFL history.

Most accurate field goal kickers in NFL history (min. 50 attempts):

Play	er	FG Made	FG Att	Pct
1.	Justin Tucker	275	303	90.8
2.	Harrison Butker	104	116	89.7
3.	Josh Lambo	126	142	88.7
4.	Wil Lutz	128	145	88.3
5.	Chris Boswell	133	152	87.5
6.	Stephen Gostkowski	383	440	87.0
	Dan Bailey	240	276	87.0
8.	Robbie Gould	388	447	86.8
	Kai Forbath	131	151	86.8
10.	Mike Vanderjagt	230	266	86.5

GOSTKOWSKI'S GAME-WINNING FIELD GOALS

A game-winning field goal is defined as one that was the final score of the game and gave the kicker's team the lead at any time in the fourth quarter or overtime.

			FG	Time		Final
Date	Team	Opp	Distance	Left	Quarter	Score
9/27/20	Ten	@ Min	55	1:44	4th	31-30
9/20/20	Ten	Jax	49	1:36	4th	33-30
9/14/20	Ten	@ Den	25	0:17	4th	16-14
10/14/18	NE	KC	28	0:03	4th	43-40
9/11/16	NE	@ Ari	32	3:44	4th	23-21
11/15/15	NE	@ NYG	54	0:01	4th	27-26
12/1/13	NE	@ Hou	53	3:12	4th	34-31
11/24/13	NE	Den	31	1:56	ОТ	34-31
9/8/13	NE	@ Buf	35	0:05	4th	23-21
10/21/12	NE	NYJ	48	11:02	ОТ	29-26
10/17/10	NE	Bal	35	1:56	ОТ	23-20
1/14/07*	NE	@ SD	31	1:10	4th	24-21

* Playoffs



TEAM NOTES

PLAYER NOTES

MEDIA

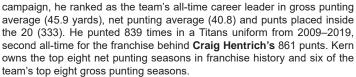
STATISTICS

#6 • P BRETT KERN

6-2, 214, 13th Year, Toledo Click for complete bio

Punter Brett Kern is in his 13th NFL season and his 11th full campaign with the Titans in 2019. He was claimed off waivers by the Titans during the 2009 season.

During his time in Tennessee, Kern has placed his name at the top of most of the franchise's leaderboards at his position. At the end of the 2019



In 2019, Kern was named to the Pro Bowl for the third consecutive season, and he earned first-team Associated Press All-Pro honors for the first time in his career. His 37 punts inside the 20 led the NFL, and his 43.1yard net average ranked second in team history.

At the end of the 2019 campaign, Kern's 170 consecutive games played (regular season) ranked second in team history behind only Bruce Matthews (232). Kern's 170 career games ranked sixth in franchise annals and were the most in the organization's "Titans era" (1999-2019).

In 2018, his 47.1-yard gross average ranked fifth in team history, and his 41.7-yard net average ranked second in team annals. He set a franchise record and recorded a career high with 39 of his 74 punts inside the 20-yard line. He finished the season with a career-long streak of 16 consecutive punts placed inside the 20, including every punt in the final three games of the season.

In 2017, Kern had arguably one of the best seasons by a punter in NFL history and was named to his first career Pro Bowl in addition to earning second-team Associated Press All-Pro honors. He punted 75 times for 3,728 yards with 28 punts placed inside the 20-yard line. His 44.6-yard net average broke his own team record and finished second in NFL history behind only Johnny Hekker's 46.0-yard net average in 2016. Kern's 49.7-yard gross average also broke his team mark and finished eighth in NFL history.

In 2015, Kern continued his annual assault on the team's all-time punting records and accomplished a first-of-its-kind NFL feat, becoming the first punter in league history to record 80 or more punts, a net average of 40 yards, and one or zero touchbacks in a single season. His season totals included 88 punts (tied for fifth place in franchise history), a 47.4-yard gross average (second in franchise history), a 40.3 net average (third in franchise history), a career-high 34 punts inside the 20 (third in franchise history) and only one touchback (career low).

In 2014, Kern launched a career-high 88 total punts for a gross average of 46.8 yards and a net average of 40.8 yards, which broke his own single-season team record (40.4-yard net average in 2012).

Kern produced one of the best punting seasons in team history in 2012. He set then-franchise records with a gross punting average of 47.6 yards and a net punting average of 40.4 yards (he later broke both marks).

Kern was claimed by the Titans off waivers from the Denver Broncos on Oct. 27, 2009. He spent the entire 2008 season and the first six games of 2009 campaign in Denver, totaling 73 punts and a 46.5-yard average in 22 games with the Broncos.

In 2008, Kern ranked fifth in the league with a 46.7-yard punting average that marked the third-best season total by a Bronco in club history. At the time, his punting average was the best in NFL history by a rookie. He was named to the All-Rookie team by Pro Football Weekly/PFWA and The Sporting News.

The Grand Island, N.Y., native was originally signed by the Broncos as a rookie free agent on April 28, 2008, following four seasons at the University of Toledo.

2020 Notes:

> At Denver (9/14), punted four times for a 51.0-yard gross average and a 47.0-yard net average with two punts inside the 20, including a long punt of 66 yards to help pin the Broncos inside their 10-yard line in the second quarter. He became the seventh player in franchise history to play in 12 seasons with the organization, joining Bruce Matthews (1983-2001), Elvin Bethea (1968-1983), Brad Hopkins (1993-2005), Gregg Bingham (1973-1983), Mike Munchak (1982-1993) and Craig Hentrich (1998-2009). Kern

became the first to accomplish the feat exclusively in the "Titans era" (1999-present).

- > Against Jacksonville (9/20), averaged 40.7 yards on three punts with all three punts placed inside the 20. He pinned the Jaguars on their own six-yard line with a 34-yard punt in the second quarter.
- > At Minnesota (9/27), averaged 47.7 yards on three punts (41.0 net) with one punt inside the 20. He tied Gregg Bingham (1973-84) for fifth place on the franchise games played list with his 173rd game.
- > Against Buffalo (10/13), passed Gregg Bingham (173 games) for fifth place on the franchise's career games played list by playing in his 174th game with the Titans. He averaged 42.7 yards (43.0 net) on three punts with all three punts placed inside the 20. He helped pin the Bills on their own nine-yard line with a 55-yard punt in the first quarter, and he pinned the Bills on their own three-yard line with a 41-yard punt in the third quarter.

Kern's Career Regular Season Statistics:

Week 6: Titans vs. Texans

Year	Team	GP	No	Blk	Yds	Avg	Lg	TB	In20	Net
2008	Den	16	46	0	2,150	46.7	64	4	13	37.8
2009	Den/Ten	16	64	0	2,910	45.5	67	10	27	38.5
2010	Ten	16	77	0	3,302	42.9	68	4	24	39.1
2011	Ten	16	86	0	3,747	43.6	64	7	31	39.4
2012	Ten	16	81	2	3,855	47.6	71	5	30	40.4
2013	Ten	16	78	1	3,386	43.4	63	2	32	39.7
2014	Ten	16	88	1	4,118	46.8	79	7	28	40.8
2015	Ten	16	88	0	4,175	47.4	61	1	34	40.3
2016	Ten	16	77	0	3,402	44.2	71	4	32	38.6
2017	Ten	16	75	0	3,728	49.7	74	5	28	44.6
2018	Ten	16	74	1	3,483	47.1	62	3	39	41.7
2019	Ten	16	78	0	3,672	47.1	70	2	37	43.1
2020	Ten	4	13	0	597	45.9	66	1	9	43.2
Totals		196	925	5	42,525	46.0	79	55	364	40.5

Kern's Career Postseason Statistics:

Year	Team	GP	No	Blk	Yds	Avg	Lg	TB	In20	Net
2017	Ten	2	10	0	447	44.7	62	0	4	41.2
2019	Ten	3	15	0	729	48.6	63	4	6	41.3
Totals		5	25	0	1,176	47.0	63	4	10	41.2

Kern's Regular Season Single-Game Highs:

Punts - 10 (Twice, last at Miami, 10/8/17)

Gross Avg. - 56.8 vs. Seattle (9/24/17)

Net Avg. - 50.2 at Miami (10/8/17)

Long Punt - 79 vs. Indianapolis (12/28/14)

In20 - 8 at Denver (10/14/19)

Kern's Playoff Single-Game Highs:

Punts - 6 (Twice, last at Baltimore, 1/11/20)

Gross Avg. - 52.5 at Baltimore (1/11/20)

Net Avg. - 44.0 (three punts) at Kansas City (1/19/20)

Long Punt - 63 at Baltimore (1/11/20)

In20 - 4 at New England (1/4/20)



FRANCHISE CAREER PUNTING LEADERS

Brett Kern is the all-time career leader in Titans/Oilers history in both gross punting average and net punting average. He ranks second in team annals in career punts, behind only Craig Hentrich (861).

Highest career gross punting average, franchise history (minimum 250 punts):

Player		Years	Gross Avg.
1.	Brett Kern	2009-2020	45.9
2.	Greg Montgomery	1988-1993	43.6
3.	Craig Hentrich	1998-2009	42.9
4.	Jim Norton	1960-1968	42.1
5.	Cliff Parsley	1977-1982	39.8
6.	Dan Pastorini	1971-1979	39.7

Highest career net punting average, franchise history (since 1976, minimum 250 punts):

Pla	yer	Years	Net Avg.
1.	Brett Kern	2009-2020	40.8
2.	Craig Hentrich	1998-2009	37.2
3.	Greg Montgomery	1988-1993	36.6
4.	Cliff Parsley	1977-1982	32.3

Most career punts, franchise history:

Pla	yer	Years	Punts	
1.	Craig Hentrich	1998-2009	861	
2.	Brett Kern	2009-2020	852	
3.	Jim Norton	1960-1968	522	

2019 NFL PUNTING LEADERS

Titans punter Brett Kern ranks near the top of the NFL in gross punting average and net punting average in 2019.

He also is at the top of the NFL in total punts placed inside the 20.

Highest gross punting average in 2019:

Player		Team	Gross Average
1.	Tress Way	Washington Redskins	49.6
2.	Andy Lee	Arizona Cardinals	47.8
3.	Johnny Hekker	Los Angeles Rams	47.4
4.	Brett Kern	Tennessee Titans	47.1
5.	Ty Long	Los Angeles Chargers	47.0
6.	Logan Cooke	Jacksonville Jaguars	46.8
7.	Bryan Anger	Houston Texans	46.5
8.	Cameron Johnston	Philadelphia Eagles	46.4
9.	Jamie Gillan	Cleveland Browns	46.2
	Thomas Morstead	New Orleans Saints	46.2

Highest net punting average in 2019:

Play	ver	Team	Net Average
1.	Logan Cooke	Jacksonville Jaguars	44.5
	Bryan Anger	Houston Texans	44.5
3.	Tress Way	Washington Redskins	44.1
4.	Brett Kern	Tennessee Titans	43.1
	Thomas Morstead	New Orleans Saints	43.1
6.	Britton Colquitt	Minnesota Vikings	42.6
7.	Johnny Hekker	Los Angeles Rams	42.4
8.	Cameron Johnston	Philadelphia Eagles	42.3
	Riley Dixon	New York Giants	42.3
10.	Kevin Huber	Cincinnati Bengals	42.1

Most punts placed inside the 20 in 2019:

Week 6: Titans vs. Texans

Player		Team	Inside the 20
1.	Brett Kern	Tennessee Titans	37
2.	Jake Bailey	New England Patriots	36
3.	Michael Dickson	Seattle Seahawks	34
	Corey Bojorquez	Buffalo Bills	34
5.	A.J. Cole	Oakland Raiders	33
6.	Sam Martin	Detroit Lions	31
7.	Kevin Huber	Cincinnati Bengals	30
	Tress Way	Washington Redskins	30
9.	Colby Wadman	Denver Broncos	29
	Thomas Morstead	New Orleans Saints	29
	J.K. Scott	Green Bay Packers	29
	Riley Dixon	New York Giants	29

PERCENT INSIDE 50

Titans punter Brett Kern set a franchise record with 39 punts placed inside the opponent's 20-yard line in 2018. He ranked second in the NFL in the category, but he led the NFL for the highest percentage of his punts placed inside the 20 at 52.7 percent (39 of 74).

Kern finished the season with a career-long streak of 16 consecutive punts placed inside the 20, including every punt in the final three games of the season.

His 52.7 percent of punts placed inside the 20 was the highest percentage for the franchise from 1991-2018.

Highest percentage of punts placed inside the 20 in 2018:

Play	er	Team	Punt	In20	Pct In20	
1.	Brett Kern	Tennessee	74	39	52.7	
2.	Tress Way	Washington	79	41	51.9	
3.	Corey Bojorquez	Buffalo	45	22	48.9	
4.	Johnny Hekker	L.A. Rams	43	21	48.8	
5.	Trevor Daniel	Houston	74	36	48.6	
6.	Dustin Colquitt	Kansas City	45	21	46.7	
7.	Pat O'Donnell	Chicago	62	28	45.2	
8.	Sam Koch	Baltimore	60	27	45.0	
9.	Jordan Berry	Pittsburgh	63	28	44.4	
10.	Sam Martin	Detroit	74	32	43.2	

AVERAGE IN A SEASON. TEAM HISTORY

Titans punter Brett Kern owns the top eight net punting seasons in franchise history and nine of the team's top 11 net punting seasons.

In 2017, he shattered his own franchise record (40.76 net average in 2014) by averaging 44.56 net yards on 75 punts.

He initially set the club mark for the first time in 2011 with a 39.37-yard net average, eclipsing Craig Hentrich's 1998 net average of 39.22 yards.

Highest single-season net punting average, franchise history:

Play	er	Year	Net Average
1.	Brett Kern	2017	44.56
2.	Brett Kern	2019	43.12
3.	Brett Kern	2018	41.69
4.	Brett Kern	2014	40.76
5.	Brett Kern	2012	40.36
6.	Brett Kern	2015	40.34
7.	Brett Kern	2013	39.70
8.	Brett Kern	2011	39.37
9.	Craig Hentrich	1998	39.22
10.	Greg Montgomery	1993	39.13
11.	Brett Kern	2010	39.06

GAME PREVIEW

TEAM NOTES

SINGLE-SEASON GROSS AVG, TEAM HISTORY

Brett Kern's 2017 gross punting average (49.71) broke his own franchise record. He initially set the franchise mark in 2012 by surpassing **Craig Hentrich's** 47.22-yard gross average from 1998.

Highest single-season gross punting average, franchise history:

Play	/er	Year	Gross Average
1.	Brett Kern	2017	49.71
2.	Brett Kern	2012	47.59
3.	Brett Kern	2015	47.44
4.	Craig Hentrich	1998	47.22
5.	Brett Kern	2019	47.08
6.	Brett Kern	2018	47.07
7.	Greg Montgomery	1992	46.92
8.	Brett Kern	2014	46.80
9.	Greg Montgomery	1993	45.59
10.	Reggie Roby	1996	44.37

SINGLE-SEASON NET AVG. NFL HISTORY

Brett Kern led the NFL with a 44.6-yard net punting average in 2017. His average ranked second in NFL history. The only better single-season net punting average in NFL history was Rams punter **Johnny Hekker's** 46.0-yard net average in 2016.

Highest single-season net punting average, NFL history (through 2018):

Play	yer	Year	Team	Net Average
1.	Johnny Hekker	2016	LAR	46.0
2.	Brett Kern	2017	Ten	44.6
3.	Johnny Hekker	2017	LAR	44.3
4.	Johnny Hekker	2013	StL	44.2
	Sam Martin	2016	Det	44.2
6.	Andy Lee	2011	SF	44.0
7.	Shane Lechler	2009	Oak	43.9
8.	Johnny Hekker	2015	StL	43.7
9.	Sam Koch	2014	Bal	43.3
10.	(two tied)			43.2

SINGLE-SEASON GROSS AVG, NFL HISTORY

Titans punter **Brett Kern** led the NFL with a 49.7-yard gross punting average in 2017. His average ranked eighth in NFL history and was the highest of any player since 2012.

Highest single-season gross punting average, NFL history (through 2018):

SINGLE-GAME GROSS AVERAGE, TEAM HISTORY

Week 6: Titans vs. Texans

In 2017, **Brett Kern** has recorded three of the franchise's top seven single-game gross punting averages (minimum four punts). His average against the Seattle Seahawks on Sept. 24 was 56.8 yards, good for the fourth-highest mark in franchise history. Two weeks later visiting the Miami Dophins, his gross average was 54.9 yards, which ranks seventh (sixth at the time). On Nov. 12 against the Cincinnati Bengals, he posted a 56.5-yard average, ranking fifth in team annals.

Highest single-game gross punting average, since 1976 (min. 4 punts):

					Gross
Play	yer	Date	Орр	Punts	Avg
1.	Greg Montgomery	12/27/92	Buffalo	5	59.2
2.	Greg Montgomery	09/19/93	San Diego	5	57.6
3.	Craig Hentrich	11/04/01	Jacksonville	4	57.5
4.	Brett Kern	09/24/17	Seattle	6	56.8
5.	Brett Kern	11/12/17	Cincinnati	6	56.5
6.	Craig Hentrich	11/15/98	Pittsburgh	4	55.3
7.	Brett Kern	10/08/17	Miami	10	54.9
8.	Brett Kern	12/28/14	Indianapolis	7	54.7
9.	Brett Kern	12/20/15	New England	5	54.4
10.	Brett Kern	01/03/10	Seattle	4	53.5

SINGLE-GAME NET AVERAGE, TEAM HISTORY

On Oct. 8, 2017 at Miami, **Brett Kern** punted 10 times for 549 yards with no blocks and no touchbacks, averaging 54.9 yards per attempt. The Dolphins returned seven of the punts for 47 total yards. Kern's net punting average of 50.2 set a career high and set the franchise's singlegame record, topping **Greg Montgomery's** previous mark of a 49.8-yard net average against the San Diego Chargers on Sept. 19, 1993 (statistic tracked since 1976).

In doing so, Kern became the first NFL player to punt at least 10 times and finish a game with a net punting average of at least 50 yards.

Kern has recorded nine of the franchise's top 12 net punting performances.

Highest single-game net punting average, since 1976 (min. 4 punts):

					Gross			Net
Play	/er	Date	te Opp I		Avg	TB	In20	Avg
1.	Brett Kern	10/8/17	Mia	10	54.9	0	4	50.2
2.	Brett Kern	11/10/19	KC	4	51.0	0	2	49.8
3.	Greg Montgomery	9/19/93	SD	5	57.6	1	0	49.8
4.	Greg Montgomery	12/27/92	Buf	5	59.2	1	2	49.4
5.	Brett Kern	10/6/19	Buf	6	49.7	0	1	49.3
6.	Brett Kern	11/25/12	Jax	4	50.3	0	1	49.0
7.	Brett Kern	11/9/14	Bal	8	51.8	0	0	48.8
8.	Brett Kern	10/26/14	Hou	6	51.7	0	2	48.7
9.	Brett Kern	9/16/12	SD	7	51.6	1	3	48.6
10.	Craig Hentrich	11/4/01	Jac	4	57.5	0	2	48.5
11.	Brett Kern	10/1/17	Hou	5	49.2	0	1	48.4
12.	Brett Kern	9/24/17	Sea	6	56.8	1	2	48.2



2017 NFL PUNTING LEADERS

Titans punter **Brett Kern** finished in first place on the 2017 NFL leaderboard in gross punting average and net punting average.

Highest gross punting average in 2017:

Play	yer	Team	Gross Average
1.	Brett Kern	Tennessee	49.7
2.	Shane Lechler	Houston	49.0
3.	Drew Kaser	LA Chargers	48.1
4.	Johnny Hekker	LA Rams	47.9
5.	Britton Colquitt	Cleveland	47.6
6.	Marquette King	Oakland	47.4
7.	Andy Lee	Arizona	47.3
8.	Thomas Morstead	New Orleans	47.0
	Pat O'Donnell	Chicago	47.0
10.	Kevin Huber	Cincinnati	46.6

Highest net punting average in 2017:

ver er	Team	Net Average
Brett Kern	Tennessee	44.6
Johnny Hekker	LA Rams	44.3
Marquette King	Oakland	42.7
Rigoberto Sanchez	Indianapolis	42.6
Michael Palardy	Carolina	42.4
Thomas Morstead	New Orleans	42.2
Justin Vogel	Green Bay	41.6
Chris Jones	Dallas	41.4
Drew Kaser	LA Chargers	41.3
Shane Lechler	Houston	41.3
	Brett Kern Johnny Hekker Marquette King Rigoberto Sanchez Michael Palardy Thomas Morstead Justin Vogel Chris Jones Drew Kaser	Brett Kern Johnny Hekker Johnny Hekker Marquette King Rigoberto Sanchez Michael Palardy Thomas Morstead Justin Vogel Chris Jones Drew Kaser Tennessee LA Rams Oakland Indianapolis Carolina New Orleans Green Bay Dallas LA Chargers

MOST CONSECUTIVE GAMES, TEAM HISTORY

Titans punter **Brett Kern** began the 2020 regular season with 170 consecutive games played in a Titans uniform. His streak currently ranks second in franchise history, behind only Hall of Fame offensive lineman **Bruce Matthews** (232).

Most consecutive games played in franchise history (regular season):

Play	/er	Position Years		Consec. Games
1.	Bruce Matthews	OL	1987-2001	232
2.	Brett Kern	Р	2009-2020	174
3.	Robert Brazile	LB	1975-1984	147
4.	Craig Hentrich	Р	1998-2007	146
5.	Rob Bironas	K	2005-2013	144
6.	Keith Bulluck	LB	2000-2009	135
	Elvin Bethea	DE	1968-1977	135
8.	Gregg Bingham	LB	1973-1981	134
9.	Beau Brinkley	LS	2012-2020	132
10.	Eddie George	RB	1996-2003	128





Week 6: Titans vs. Texans

TITANS PRACTICE SQUAD

No.	Name	Pos	Ht	Wt	Ехр	College
56	Bates, Daren	LB	5-11	225	8	Auburn
13	Batson, Cameron	WR	5-8	175	3	Texas Tech
39	Borders, Breon *	CB	6-0	189	2	Duke
45	Foreman, D'Onta	RB	6-1	236	3	Texas
16	Hollister, Cody	WR	6-4	216	3	Arkansas
89	Hudson, Tommy **	TE	6-3	255	R	Arizona State
66	Kemp, Brandon	Т	6-6	317	R	Valdosta State
38	Mabin, Greg	CB	6-2	200	4	lowa
7	McCann, Tucker	K	6-0	218	R	Missouri
36	Orr, Kareem	CB	5-11	195	1	Chattanooga
47	Overton, Matt	LS	6-1	243	8	Western Washington
72	Quessenberry, David	OL	6-5	310	2	San Jose State
57	Ray, Wyatt	OLB	6-3	255	1	Boston College
80	Rogers, Chester	WR	6-0	184	5	Grambling State
4	Siemian, Trevor	QB	6-3	220	6	Northwestern
59	Skipper, Tuzar	OLB	6-3	246	2	Toledo
42	Smith, Maurice	DB	6-0	194	3	Georgia
78	Tart, Teair	DT	6-2	304	R	Florida International

- * Reserve/Practice Squad COVID-19
- ** Practice Squad/Suspended

TITANS PRACTICE SOUAD CAPSULES

56 - LB DAREN BATES

5-11, 225, 8th Year, Auburn

- > Spent the 2017-19 seasons on the Titans active roster. Appeared in 45 games and totaled 37 special teams tackles for Tennessee.
- > In 2018, Bates was a team captain (special teams) for the first time and tallied 10 special teams tackles.
- ➤ In 2017, Bates set a career high and ranked second on the team with 16 special teams tackles.
- ➤ For the My Cause, My Cleats campaign, Bates has worn specially designed cleats featuring the words "American Heart Association" to raise awareness for the organization's life-saving mission. His mother, Weslynn Bates, was a heart transplant recipient. She passed away in 2015 at the age of 56.

13 - WR CAMERON BATSON

5-8, 175, 3rd Year, Texas Tech

- ➤ Signed with the Titans as an undrafted free agent following the 2018 NFL Draft and made the 53-man roster out of training camp. Appeared in 11 games with two starts at wide receiver and posted eight catches for 82 yards as a rookie.
- > Batson was roommates with Kansas City Chiefs quarterback Patrick Mahomes at Texas Tech.
- ➢ He was the valedictorian of his class at Millwood (Okla.) High School. 2020 Notes:
- > Against Jacksonville (9/20), returned to the lineup for the first time since 2018 and snared two passes for 26 yards. Rushed once for 11 yards on a jet sweep.
- ➤ Placed on reserve/practice squad COVID-19 on Oct. 2 and removed from the list on Oct. 14, 2020.

39 - CB BREON BORDERS

6-0, 189, 2nd Year, Duke

- > Signed by the Titans to the team's practice squad during Week 3 of 2020.
- ➤ Originally signed with the Oakland Raiders as an undrafted free agent following the 2017 NFL Draft. Has also spent time with the Buffalo Bills, Houston Texans, Jacksonville Jaguars, Washington Football Team, Pittsburgh Steelers and Miami Dolphins.
- > In 2019, saw action in 12 games with one start, including 11 contests and one start for Jacksonville and one game for Washington. Recorded seven tackles and one fumble recovery.
- In 2018, played in one game for Jacksonville.

TITANS PRACTICE SQUAD CAPSULES

A three-year starter for Duke, Borders played in 49 games with 35 starts over four seasons (2013-16). He finished his career ranked third in passes defensed (46) and tied for sixth in interceptions (12) in program history. 2020 Notes:

Placed on reserve/practice squad COVID-19 on Oct. 8.

45 - RB D'ONTA FOREMAN

6-1, 236, 3rd Year, Texas

- > Signed by the Titans as a free agent on Sept. 29, 2020.
- > Originally entered the NFL as a third-round pick (89th overall) of the Houston Texans in the 2017 NFL Draft.
- > Prior to his arrival in Tennessee, the University of Texas product appeared in 11 NFL contests with one start over two seasons (2017-18) with the Texans. He posted 326 rushing yards on 85 carries with two rushing touchdowns and added eight catches for 111 yards with a receiving score.
- Foreman was released by the Texans during the 2019 preseason and was claimed off waivers by the Indianapolis Colts. He did not see any game action in 2019 after being waived injured by the Colts prior to the regular

16 - WR CODY HOLLISTER

6-4, 216, 3rd Year, Arkansas

- > Signed by the Titans as a free agent following a tryout during 2019 rookie minicamp. Appeared in five games and posted two catches for 13 yards on the season.
- Originally signed by the New England Patriots as an undrafted free agent following the 2017 NFL Draft.
- > Hollister's twin brother, Jacob, was also signed by the New England Patriots along with Cody as rookie free agents in 2017. The two brothers were teammates with the Patriots for the 2017 and 2018 campaigns. Jacob was traded to the Seattle Seahawks during the 2019 offseason.
- > Hollister is a talented singer/songwriter. He has used social media to post several song performances.

89 - TE TOMMY HUDSON

6-3, 255, Rookie, Arizona State

- > Signed by the Titans as an undrafted free agent following the 2020 NFL Draft.
- In four seasons at Arizona State (2016-19), Hudson totaled 25 receptions for 205 yards and played primarily as a blocking tight end.
- > Hudson has always wanted to be in the military and has post-football plans of joining the Navy to become a Navy SEAL.

2020 Notes:

- > Placed on reserve/practice squad COVID-19 on Sept. 29.
- Placed on reserve/practice squad suspended on Oct. 8.

66 - T BRANDON KEMP

6-6, 317, Rookie, Valdosta State

- Signed by the Titans as an undrafted free agent following the 2020 NFL
- > Appeared in 41 games with 38 starts at tackle over four seasons at Valdosta State (2016-19).
- As a senior (2019), he started all 11 games at tackle and earned D2CCA second team All-America and first-team all-conference recognition.
- As a junior (2018), recorded 11 starts at tackle and helped lead the Blazers to the first undefeated season in school history and the fourth national title in program history.

38 - CB GREG MABIN

6-2, 200, 4th Year, Iowa

- > Signed by the Titans to the team's practice squad during Week 3 of 2020.
- Originally signed with the Tampa Bay Buccaneers as a rookie free agent following the 2017 NFL Draft and has also spent time with the Buffalo Bills, San Francisco 49ers and Cincinnati Bengals. His career totals prior to his arrival in Tennessee included 29 games (one start) with 13 tackles, three passes defensed, one forced fumble and one fumble recovery.
- ➤ In 2019, saw action in nine games for Cincinnati and totaled one tackle and one pass defensed.
- ➤ In 2018, played in 13 games and made one start for San Francisco. Recorded 11 tackles, one pass defensed, one forced fumble and one fumble recovery.
- ➤ In 2017, appeared in seven games as a rookie, including one for Buffalo and six for San Francisco. Totaled one tackle and one pass defensed.

> Mabin initially accepted a scholarship to lowa to play wide receiver before switching to cornerback following his freshman season.

➤ Placed on reserve/practice squad COVID-19 on Sept. 24 and removed from the list on Oct. 10.

7 - K TUCKER MCCANN

6-0, 218, Rookie, Missouri

- > Signed by the Titans as an undrafted free agent following the 2020 NFL Draft.
- > Appeared in 49 games over four seasons at Missouri and finished his career with 358 points which ranked second in program history. Was successful on 61 of 84 career field goals for a 72.6-percent career success rate. His 61 field goals were good for the second-most in Missouri history.

36 - CB KAREEM ORR

5-11, 195, 1st Year, Chattanooga

- > Signed by the Titans as an undrafted free agent following the 2019 NFL
- > Spent 2019 on the Titans' practice squad and active roster. Appeared in two games as a rookie and collected nine tackles and a special teams stop.

Orr is a Tennessee native, originally hailing from Chattanooga, Tenn. 2020 Notes:

> Against Buffalo (10/13), recovered Andre Roberts' fumble on a kickoff return in the fourth quarter, leading to a Titans touchdown on the ensuing possession. He added four tackles on defense.

47 - LS MATT OVERTON

6-1, 243, 8th Year, Western Washington

- > Added to the Titans practice squad on Oct. 12, 2020.
- > Joined the Titans with seven years and 100 games of NFL experience with the Indianapolis Colts (2012-16) and Jacksonville Jaguars (2017-18).
- > Following the 2013 season, he was selected as the long snapper for the AFC's Pro Bowl team.
- > A native of Tracy, Calif., he entered the NFL as an undrafted college free agent with the Seattle Seahawks in 2007 following his collegiate career at Western Washington.

72 - OL DAVID QUESSENBERRY

6-5, 310, 2nd Year, San Jose State

- In 2019, Quessenberry appeared in a career-high four games for the Titans and caught his first career touchdown on a one-yard catch.
- First joined the Titans as a member of the practice squad in 2018.
- > Quessenberry was diagnosed with non-Hodgkin's lymphoma in June 2014. He returned to Houston's practice squad in 2017 and made his NFL debut in Week 16 of the 2017 season.
- Originally drafted by the Texans in the sixth round (176th overall) of the 2013 NFL Draft.
- ➤ His brother, Scott, is an offensive lineman for the Los Angeles Chargers.

57 - OLB WYATT RAY

6-3, 255, 1st Year, Boston College

- > Signed by the Titans during 2020 training camp.
- > Originally signed with the Cleveland Browns as an undrafted free agent following the 2019 NFL Draft. He has also spent time with the Houston Texans, Buffalo Bills and New York Jets.
- > Ray is the grandson of the late legendary singer Nat King Cole, and is the nephew of the late Natalie Cole.

80 - WR CHESTER ROGERS

6-0, 184, 5th Year, Grambling State

- > Signed by the Titans during Week 3 of the 2020 season.
- ➤ Before arriving in Tennessee, Rogers gained 53 games of NFL experience, including 22 starts with the Indianapolis Colts over a four-year career. During that time he had 111 receptions for 1,221 yards and five touchdowns as a receiver, as well as a 9.2-yard career punt return average.
- ➤ In 2018, registered 53 receptions for 485 yards in 16 games for the Colts.

4 - QB TREVOR SIEMIAN

6-3, 220, 6th Year, Northwestern

- > Signed by the Titans during 2020 training camp.
- In 2016, Siemian started 14 games for Denver, completing 289 of 486

TEAM NOTES

TITANS PRACTICE SQUAD CAPSULES

passes for 3,401 yards with 18 touchdowns and 10 interceptions.

- Siemian became the first quarterback in NFL history to throw for 300 yards, four touchdowns and zero interceptions in his first career road start when he accomplished the feat at Cincinnati (9/26/16).
- Despite just 25 career NFL starts, Siemian has posted multiple wins on both Monday Night Football and Thursday Night Football.
- ➤ Siemian was originally drafted by the Denver Broncos in the seventh round (250th overall) of the 2015 NFL Draft. He also spent time with the Minnesota Vikings and New York Jets.

59 - OLB TUZAR SKIPPER

6-3, 246, 2nd Year, Toledo

- > Signed by the Titans to the practice squad during Week 2 of the 2020 season.
- > Originally signed as an undrafted free agent by the Pittsburgh Steelers following the 2019 NFL Draft. Skipper has also spent time with the New
- ➤ In 2019, appeared in six games for the Giants and totaled two tackles, 0.5 sacks and a fumble recovery as a rookie.
- His first name is pronounced "TWO-zahr."

42 - DB MAURICE SMITH

6-0, 194, 3rd Year, Georgia

- > Signed by the Titans as a free agent on Sept. 29, 2020.
- Originally signed as a rookie free agent with the Miami Dolphins in 2017. He appeared in six games with the Dolphins in 2017 and seven contests with the club in 2018.
- > Smith was with Washington in 2019 and appeared in two games.
- ➤ He played collegiately for Alabama from 2013 to 2015 and transferred to Georgia in 2016 as a graduate transfer. In his only season as a Bulldog, he was named team captain and finished the season with 50 total tackles, three passes defended, two interceptions and two forced fumbles.

78 - DT TEAIR TART

6-2, 304, Rookie, Florida International

- > Signed by the Titans as an undrafted free agent following the 2020 NFL
- > Tart appeared in 23 games with 10 starts over two seasons at Florida International (2018-19), and totaled 51 tackles, 19.0 tackles for loss, 6.0 sacks, one pass defensed, five quarterback pressures and two forced
- His first name is pronounced "tee-AIR."

TITANS TIDBITS: OFF-THE-FIELD NOTES

OLB VIC BEASLEY JR.

- Beasley Jr.'s late father, Victor, played football at Auburn from 1982-1984.
- Played running back in high school. During his senior year, he had 120 rushes for 828 yards and seven touchdowns. Also had seven punt returns for a 17.3-yard average and two touchdowns. In his only kickoff return, he took it 80 yards for a touchdown.
- Beasley was named all-county and all-area as a junior and senior while playing high school and AAU basketball. He averaged a double-double for the
- > He graduated Aug. 8, 2014, before his final season at Clemson with a degree in sociology.

FB/RB KHARI BLASINGAME

- Blasingame enjoys playing the saxophone.
- > He originally started his Vanderbilt career at linebacker before transitioning to running back as a sophomore in 2016.
- > After his football career, Blasingame's goal is to become the CEO of a hospital or health care system. Once there, he wants to focus on improving health care outcomes for disadvantaged populations.
- > He earned his undergraduate degree in medicine, health and society from Vanderbilt in 2017 and is working towards a master's degree in education, after playing his final collegiate season in 2018 as a graduate student.

C AARON BREWER

> The Dallas, Texas, native competed in throws for the track and field team in high school.

LS BEAU BRINKLEY

- > Brinkley's father, Mike, was an All-American defensive end and long snapper at Missouri Valley College. He taught Beau the skill of long snapping when he was just seven years old. Beau's football idol growing up was Kansas City Chiefs long snapper Kendall Gammon.
- ➤ Brinkley raced four-wheelers in the Extreme Dirt Track Racing Series while growing up in Missouri. He traveled the country competing in both motor cross and flat track competitions and won a flat track regional title in 2005.
- > As a true freshman at Missouri, he joined the team as a walk-on and improbably won the long-snapping job for both placekicks and punts in fall camp, despite his collegiate inexperience.

WR A.J. BROWN

- Brown was selected in the 19th round of the 2016 Major League Baseball Draft by the San Diego Padres as a centerfielder and he participated in the team's extended spring training program each summer from 2016-18.
- > He has a dog, Bentley Juan Brown, and runs an Instagram account for him @bentleyjuan1.
- > During a pre-draft visit to San Francisco, Brown was able to link up and work out with Hall of Fame NFL receiver and fellow Mississippian Jerry Rice. Rice took Brown on the horse trail at Edgewood Park in Redwood City, known as one of Rice's training sites, where the pair ran hills as part of their work out. Brown's hometown Starkville, Miss., and Rice's hometown Crawford, Miss., are a 30-minute drive apart.

LB JAYON BROWN

- > Former Long Beach Poly and New England Patriots star Willie McGinest is a close friend of the Brown family.
- > Brown's younger brother, Joshua, is a defensive end at the University of Arizona, and his two older brothers also played college football. Jason played linebacker at Idaho, while Juwuan was a defensive lineman at Southern Oregon.
- ➤ He likes spending as much time as possible with his dogs, "a mutt named Lou" and a Rottweiler named Kali. He also enjoys puzzles and watching movies.

CB MALCOLM BUTLER

- ➤ In February 2017, the production company Narrative Capital acquired the rights to the story of Butler for a film tentatively titled "The Secondary."
- > Following Butler's crucial goal line interception to seal Super Bowl XLIX, Patriots quarterback Tom Brady, who received a 2015 Chevrolet Colorado as part of his Super Bowl XLIX MVP Award, requested Chevrolet award the truck directly to Butler.
- > Prior to securing a rookie free agent tryout with the Patriots in 2014, Butler was operating the fryolator at a Popeye's restaurant.
- > Every offseason since 2015. Butler has hosted free skills and multi-sport experience camps in his hometown of Vicksburg, Miss., for 500 boys and girls in first through 12th grades.

S KEVIN BYARD

- In July 2020, Byard was named the official spokesperson for the United Way of Greater Nashville. His first order of business was to participate in the organization's virtual Stuff the Bus school supply drive.
- In May 2020, Byard was able to accomplish a goal of helping to purchase his mother, Artina Stanley, her "forever home."
- > During the 2019 offseason, Byard hosted 200-plus youngsters at the inaugural Kevin Byard Football Camp at Ensworth School. He plans to hold the camp - which was free - every year.
- > The Titans had an inside track in their scouting of Byard. Titans general manager Jon Robinson received glowing reports on Byard from his friend and MTSU recruiting coordinator Steve Ellis. When Robinson was a linebackers coach at Nicholls State, Ellis was one of his pupils, and the two remained close through the years. Additionally, Patrick Callaway, college scout for the Titans, was Byard's high school teammate.
- > Byard says his football role models are Ed Reed, Brian Dawkins and Troy Polamalu.

OLB JADEVEON CLOWNEY (first name pronounced juh-DEV-ee-on)

- Attended South Pointe High School in Rock Hill, S.C., where he was named South Carolina's 2010 Mr. Football and lettered for the school's basketball
- > Majored in African-American studies at South Carolina.

LB WILL COMPTON

> Prior to his first training camp as a rookie free agent, Compton typed out five personal goals in his iPad that he wanted to accomplish over the next five years.

TITANS TIDBITS: THE BEST OF TITANS OFF-THE-FIELD NOTES

Although he truly never imagined being able to achieve each of the goals, he checked off all the boxes. They included playing a vital role for Washington, earning a starting spot, being named a captain, reaching a specific financial goal by age 27 and doing at least three speaking engagements a year despite no prior experience.

> Compton is the co-founder of the popular podcast Bussin' With The Boys with teammate Taylor Lewan. The two friends host guests on an old Monte Carlo Budweiser bus and discuss any and everything.

DL JACK CRAWFORD

- > Crawford was born in London, England and moved to the United States in 2005. He initially moved to the United States to pursue a career playing basketball.
- > It wasn't until 2006 that Crawford joined the football team at St. Augustine Prep (N.J.), where he found immediate success. During his senior season, he emerged as a standout, being rated the No. 15 defensive end in the nation by Scout.com.

DB DANE CRUIKSHANK (pronounced CROOK-shank)

- > Growing up a Southern California fan, his most memorable college football moment was playing the Trojans in the Coliseum. Cruikshank posted 10 tackles and one interception in the contest.
- ➤ Cruikshank's nickname is 'Smoove.' He wore jersey No. 2 in high school, earning the nickname '2 Smoove,' which was then shortened to Smoove.
- > He lists owning his own business as a goal on his bucket list. He would one day like to open his own training facility.

WR COREY DAVIS

- ➤ Davis' brother, Titus, played football at Central Michigan and was signed by the Chargers as a rookie free agent in 2015. Titus also spent time with the Jets, Bills and Bears.
- > One of Davis' favorite quotes is "Never die easy" by Walter Payton, who used the saying as the title to his autobiography.
- > Davis studied special education at Western Michigan.

OL NATE DAVIS

- > Growing up, Davis was 'always a pretty big kid.' He played on the offensive or defensive line during Pop Warner and estimates that in the fourth grade he weighed around 200 pounds.
- ➤ Davis was invited to the 2019 Senior Bowl, which he credits for helping him during the draft process. He went head-to-head with defensive linemen from larger conferences, and as an athlete from a smaller conference, he credits his performance at the Senior Bowl for helping put his name into the conversation ahead of the draft.
- > Davis' father purchased him a fishing rod as a child and would take him to the pond near their home in Ashburn, Va., to fish and relax.
- > Davis is a car enthusiast who has a knack for identifying the year, make and model of a car. He lists his dream car as a Rolls-Royce.

DE MATT DICKERSON

- \succ Dickerson's father, Clarence, played college football at Henderson State (Ark.).
- > Dickerson has a twin sister named Megan.
- > Dickerson played football for the first time as a high school freshman.
- Dickerson majored in political science at UCLA.

G JAMIL DOUGLAS (first name pronounced juh-MILL)

- > Douglas was on the New England Patriots practice squad when the team won Super Bowl LI.
- > He graduated with a degree in in Criminal Justice and Criminology from Arizona State in 2013.
- ➤ Played tight end/H-back as a senior in high school after primarily being featured at left tackle during the early part of his high school career. He caught three passes for 79 yards and one touchdown and carried four times for 19 yards.

LB NICK DZUBNAR (pronounced duh-ZOOB-nar)

- > Dzubnar feels he was better at hockey than football in high school. He participated as a Junior Anaheim Duck in his youth.
- > His brother-in-law is former Chargers tackle Cory Lekkerkerker.
- > Earned a degree in construction management from Cal Poly San Luis Obispo
- \succ In high school, he was the senior class president and a four-year ASB member.

RB DARRYNTON EVANS

- > At the NFL Scouting Combine in February, Evans raised money and brought awareness to ECANA (Endometrial Cancer Action Network for African-Americans) by getting pledges for every inch of his vertical leap. He raised more than \$3,200 with a vertical of 37 inches.
- ➤ Evans grew up with and went to high school with San Francisco 49ers running back Raheem Mostert, Tampa Bay Buccaneers safety D'Cota Dixon and Washington linebacker Cole Holcolmb. Mostert, who led the NFC champion 49ers in rushing in 2019 and was among the first to reach out to Evans on social media during the draft, tweeting three simple words: "We built different!"
- ➤ Evans got a head start on the Titans' playbook during his final season at Appalachian State. Every year, the Mountaineer coaches' study one NFL offense and incorporate some of its principles into their own playbook. It just so happened that App State chose the Titans prior to the 2019 season.
- ➤ Evans earned a grade point average of 3.34 and was tabbed the Sun Belt's Top Scholar by Street & Smith magazine.
- ➤ Evans enjoys playing video games, particularly NBA2K, Call of Duty and Madden, solving Rubik's Cubes and producing music in his spare time.

LB RASHAAN EVANS

- > Upon being drafted by Tennessee, Evans was reunited with former Crimson Tide teammate Derrick Henry. Henry phoned Evans immediately after he was selected with the 22nd pick to congratulate him.
- > At Alabama, Evans shared the field with his brother, Alex, a member of the Crimson Tide spirit squad.
- > Growing up in rural Alabama, Evans would chase wild horses to work on improving his speed and athleticism.
- > Evans' father, Alan, was a star running back at Auburn. Evans' mother, Chenavis, received four degrees from Auburn, including her doctorate. Evans' older sister was a cheerleader at Auburn, and despite the family ties including his cousins attending Auburn, Evans stuck with his gut and instead chose Alabama.
- > He has two pregame rituals. Evans prays before each game and pulls grass from the field early in pregame to get a feel for the turf.
- > His nickname is 'Razor, because I cut up.'

TE ANTHONY FIRSKER (pronounced FERK-sir)

- > Firkser grew up playing basketball and both roller and ice hockey at elite levels and didn't begin playing football until his sophomore year of high school.
- ➤ In the offseason, Firkser volunteers with his former high school football coach to help train and give advice to aspiring young football players in his hometown community of Manalapan, N.J.
- > His brother, Josh, played football at Wagner College.

CB KRISTIAN FULTON

- > Fulton's older brother, Keith Fulton, played wide receiver at LSU. Kristian and Keith were teammates in 2018.
- > Fulton wears jersey No. 26 to fuel his competitive fire. "It just reminds me every day that I had eight corners selected before me," Fulton told the Official Titans Podcast. Two plus six equals eight, "So, if you add it up, it's a reminder for me every day."
- > Graduated in December of 2019 with a degree in sports administration from LSU.

K STEPHEN GOSTKOWSKI (pronounced gost-COW-ski)

> The Madison, Miss., native received an athletic scholarship to pitch for the University of Memphis baseball team coming out of high school. He also made the football team as a walk-on and finished his college career as the team's all-time leading scorer with 369 points.

RB DERRICK HENRY

- ➤ In high school, Henry broke the 51-year-old national high school rushing record with 12,124 yards after compiling 4,261 rushing yards as a senior.
- ➤ Henry sealed an Iron Bowl victory with an epic, career-best 271 rushing yards against the Tigers. He put the Crimson Tide on his back by carrying the ball a school-record 46 times. His 271 rushing yards were 11 more yards than Auburn had in total offense (260). He ended the game with 14 consecutive rushes to run out the clock.
- > His late grandmother, Gladys Henry, helped raise him and played a key inspirational role in his development. In 2018, he fulfilled a promise to her and graduated from Alabama with his bachelor's degree. He has a portrait tattoo of her on his chest.
- > Gladys Henry nicknamed him "Shocka" as a baby because he "shocked the

TITANS TIDBITS: THE BEST OF TITANS OFF-THE-FIELD NOTES

whole family" when he was born.

> Henry has been growing out his hair since he was in elementary school.

DB AMANI HOOKER

- > Hooker was named a finalist for Minnesota's Mr. Football in 2015, yet he had just two FBS scholarship offers. When the in-state university showed hesitancy after multiple workouts, Hooker knew he belonged at lowa saying, "love who loves me."
- > Amani's brother, Quinton, played basketball for North Dakota and helped take the team to the NCAA tournament his senior year. Quinton was Minnesota's Mr. Basketball in high school and currently plays basketball professionally in France.
- ➤ In February 2019, Hooker helped crowdfund about \$1,200 for the Park Center high school football program through a Pledge-It campaign raising a dollar amount for every inch of his vertical jump at the NFL Scouting Combine. His 37-inch jump ranked fifth among safeties and equaled money for better equipment at his alma mater.

WR ADAM HUMPHRIES

- ➤ Humphries was originally a rookie tryout invitee with the Tampa Bay Buccaneers following the 2015 NFL Draft. Titans general manager Jon Robinson was a member of the Bucs player personnel department at the time and saw the 5-foot-11-inch wideout grind it out in practice and eventually earn a spot on the team's 53-man roster. "Humph came in as a tryout and won a spot on the 90-man roster," said Robinson. "He was a tough guy to cover all through training camp and he kept working and working and working. I've always had an affinity for him and liked his style. He's earned everything he's got."
- ➤ Clemson head football coach Dabo Swinney took a visit to Humphries' high school, Dorman, before the 2011 season to scout eventual signee Charone Peake during a basketball game. But once the game began, Swinney couldn't help but notice Dorman's 5-foot-11 point guard running the show. "I go watch a basketball game at Dorman High School to see Charone Peake, and I'm going, 'Dang, who's this point guard?" Swinney said. "And I've got Coach (Dave) Gutshall going, 'Well that's the best football player I've got on the team.' And I'm like, 'Really? We need to watch this guy a little bit.' He played corner, he played receiver, he played running back, he played quarterback. He was the best football player on the team. Adam Humphries was his name. I don't think he had any offers. So we offer the guy, 'Well, we're only offering the guy to get Charone Peake. No, no, no. We want Humphries."
- > Humphries maintains a friendship with former Clemson teammate DeAndre Hopkins.
- > After going down with an injury in the 2019 season, Humphries adopted a shiba inu puppy, Gigi, to keep him company.
- > An avid golfer, Humphries is around a 7 handicap.
- > During the unique 2020 offseason, Humphries helped pass the time by playing video games. His main purpose was to connect with old friends from high school and college, and former teammates from the Buccaneers. He enjoys Fortnite and Rory McIlroy PGA Tour.

CB ADOREE' JACKSON

- ➤ Jackson was a long jumper and sprinter on USC's track team in the springs of 2015 and 2016, winning the Pac-12 outdoor long jump title both years (and placing second in the Pac-12 100 meters in 2016) and earning All-American status both years after twice placing fifth in the NCAA long jump. He also placed 10th in the long jump during the U.S. Olympic Trials.
- ➤ Vianca Jackson, a survivor of breast cancer, served as the team's Honorary 12th Titan prior to the team's 2017 Breast Cancer Awareness Game (Oct. 16).
- > Jackson's father, Chris Jackson, is the ultimate grill master and can be found at Titans home games smoking turkey legs, Cornish hams, chicken, rabbits, alligator and frog legs for a pre-game tailgate among family and friends, as well as a post-game meal with players and coaches. He makes all of his own rubs and sauces and has been cooking since 1984.
- > Jackson, business partner James Moore, and Jay Levine co-founded Kor Media Entertainment (KME), a Los Angeles-based entertainment agency under the Warner Brothers Digital umbrella. Their tagline is "Where Creatives Come to Play" and their goal is to create culture relevance for both creators and brands through interactive and labs which a focus on gaming and esports.
- > Jackson is a Reese's Peanut Butter Cups enthusiast. He names creator Harry Burnett Reese as a historical person he would have loved to meet. "He's a genius. That's by far and away my favorite candy. I eat that like it ain't nothing."
- > Jackson watched the movie "Space Jam" continuously as a child to the point he memorized most of the movie.
- > In May 2018, Jackson and his business partner James Moore paid for the

burial costs of Jaylon McKenzie, an eighth-grade football player who was killed by a stray bullet. McKenzie, a St. Louis, Ill., native, grew up idolizing Jackson.

DB CHRIS JACKSON

- > A two-time state track champion in high school, Jackson runs a 4.47 second 40-yard dash. 'I still work out like a track athlete when I can,' Jackson said. 'I watch it a lot and keep up with it.'
- ➤ He has a love of cars that he attributes to his father and uncle, the latter of which does competitive drag racing. Jackson lists his top three cars as a 1969 Camaro, a 1984 Buick Grand National and a Ferrari F40.
- > Jackson was a two-time Florida state high school track champion in the 110-meter hurdles, and a runner-up in the 300 hurdles.

C BEN JONES

- > Jones switched from jersey #61 to #60 prior to his senior season at Georgia, to honor his father, Steve, a former collegiate star, who was killed in a helicopter crash when he was 10 years old.
- > Jones' pregame ritual consists of walking barefoot on the field "to get a feel for the turf." The routine began before one game with his brother in high school and after enjoying success that night, it has continued ever since.
- ➤ When he was 10 years old, Jones suffered a blow to the head with a baseball bat. The impact caused a blood clot to develop on his brain and fractured his skull. The injury kept him out of all athletic activity for a year.
- ➤ In 2017, Jones established The Jones Mission Fund at The Community Foundation to provide at-risk youth with opportunities they might otherwise not have.
- > For the past three offseasons, Jones and his wife has hosted the annual Ben Jones Celebrity Clay Shoot. The three events combined have raised more than \$400,000 benefitting The Jones Mission Fund.
- > Jones hosts a free Friday Night Lights youth football camp in his native Alabama every June.
- > Jones sponsors a trip to a Titans game each fall for the seniors of his high school's football team in Alabama. The experience includes round trip transportation from his hometown, tickets, a private tailgate, swag bags, and a meet-and-greet with a tour of the Titans practice facility after the game with Jones.
- > Jones' brother, Clay, played baseball for the University of Alabama and then was drafted by the Detroit Tigers

DL DAQUAN JONES

- > Jones has a reputation as an upbeat, positive influence. "I've always had that positive mindset, even when things weren't as good," he says. "The guys laugh at me sometimes because I'm always smiling ... It's not that I'm happy all the time, but I just feel like in today's world, if you let anything get you down, it will. The smallest thing will turn into the biggest problem if you let it, so I just try my best to keep a positive mindset."
- > Jones majored in criminal justice at Penn State and spent a portion of his 2013 summer as an intern observing the Spring Township Police Department near State College.
- > Jones entered the Penn State program after being rated the second-best offensive lineman in the nation during his playing days at Johnson City High School. He switched to the other side of the ball and made an immediate impact as a true freshman.
- > Jones lists his father, Steve, as the most inspirational person in his life. Steve raised DaQuan as a single father and one of his father's greatest traits is that he works extremely hard in everything he does. Steve works as an executive chef at Cornell University.
- ➤ Jones is in the process of launching his own non-profit organization called "Create Your Legacy." In June 2019, he hosted the DaQuan Jones Create Your Legacy Football Camp for more than 100 kids ages 11-18 at Johnson City (N.Y.) High School.
- Jones has four dogs, one of which he named Titan.

CB JOHNATHAN JOSEPH

- ➤ Joseph established the Johnathan Joseph Foundation in December 2012 to create and support programs that emphasize character development, to promote academic excellence and to support and create initiatives for disadvantaged youth from single-parent homes.
- > Joseph holds an annual football camp at Northwestern High School for youth in his hometown of Rock Hill, S.C.
- > Joseph annually hosts "Operation Backpack" to offer students in Rock Hill, S.C. new backpacks for the upcoming school year.
- > During the 2017 season, Joseph donated \$5,000 per interception, \$1,000 for every pass defensed and \$250 per tackle to Habitat for Humanity in Houston for Hurricane Harvey relief.

GAME PREVIEW

GAME PREVIEW

TITANS TIDBITS: THE BEST OF TITANS OFF-THE-FIELD NOTES

> Joseph's father, John, worked at a cotton mill for over 30 years taking just one sick day over that timespan. He credits his father for molding him into the man he is today and instilling core values.

DB JOSHUA KALU (pronounced kuh-LOO)

- > In the 2020 offseason during the COVID-19 pandemic, Kalu spent time giving back to his hometown of Houston, Texas. He partnered with local restaurants and hand-delivered free meals to healthcare workers fighting the pandemic.
- ➤ Kalu was heavily involved in the Lincoln community while at Nebraska. He was named to the Brook Berringer Citizenship Team and the Tom Osborne Citizenship Team as a sophomore, junior and senior for his work with Make-A-Wish, NFL Fuel Up to Play 60, the Souper Bowl of Caring, Husker Heroes and Husker Hotline, as well as local hospital and school outreach events.
- > He earned his degree in child, youth and family studies in December of 2017, finishing his undergraduate work in 3 1/2 years.

T DENNIS KELLY

- ➤ Kelly went back to school during the 2014 offseason to earn his degree in organizational leadership from Purdue, and in May 2019, Kelly received his MBA from the Kelley School of Business at Indiana University.
- > Kelly is an avid professional wrestling fan that does not let the opportunity pass him by whenever a live WWE show is in town. He lists the Undertaker as the one person in the world he would like to have dinner with.
- > Kelly's brother, Tim, played football at Eastern Illinois and is currently the offensive coordinator for the Houston Texans.
- \succ Kelly's favorite football player growing up was former Titans great Jevon Kearse.
- > Kelly claims that the biggest influence on his life and career has been his entire family. "We're a Southside [Chicago] Irish family, so we share a really tight bond and they've inspired me to get to where I am today."

P BRETT KERN

- ➤ Kern's father, Cal, is a former professional soccer goalie.
- ➤ Kern is an avid golfer that sports a +1 handicap. He picked the game up late in his high school years and caddied for three summers at Inverness Golf Club while in college.
- > Kern played basketball and was a long jumper and high hurdler in high school

OLB HAROLD LANDRY III

- > Landry could have entered the NFL Draft following his 16.5-sack junior season at Boston College. However, he chose to stay in school and received his degree in communications in December 2017.
- > Landry enjoys traveling. One of his favorite getaways is Destin, Fla.
- ➤ He and his son, Greyson, share the same June 5 birthday.
- > Landry's 26 career sacks at Boston College were exceeded in school history by only Mathias Kiwanuka (37.5 from 2002-05).
- ➤ In 2016, he set a Boston College record and led the nation with 16.5 sacks. His seven forced fumbles also ranked first nationally.

T TAYLOR LEWAN (pronounced leh-WAHN)

- > Lewan is the co-founder of the popular podcast Bussin' With The Boys with teammate Will Compton. The two friends host guests on an old Monte Carlo Budweiser bus and discuss any and everything.
- > Lewan owns a taxidermied beaver named Steve. The fedora-donning stuffed rodent, who was a gift from Lewan's wife, Taylin, makes appearances around the Titans locker room, often appearing at the locker of an unsuspecting rookie.
- > Lewan chose to wear jersey number 77 at Michigan and then at the pro level because of the legacy of Wolverine tackles who have donned the number, including Jake Long and Jon Jansen.
- > Lewan has a mustache tattooed on his right index finger and a stick figure tattooed on the outside edge of his right hand that he calls his "right-hand man."
- ➤ One of Lewan's close friends is former Carolina Panthers defensive end Craig Roh. The two played together as high school seniors and then went to Michigan at the same time.
- > At the 2014 NFL Scouting Combine, Lewan ran the 40-yard dash in 4.87 seconds, beating all other offensive linemen in his class and clocking the fourth-fastest time among offensive linemen from 2010-14. He also ranked among the top offensive linemen at the 2014 combine in the broad jump (first at nine feet, nine inches), vertical jump (tied for third at 30.5 inches) and three-cone drill (fourth at 7.39 seconds).

LB DAVID LONG JR.

- > David's father, David Sr., is a former professional boxer who went 12-5-2 as a heavyweight. He once fought future world champ Deontay Wilder.
- > During the offseason, Long still uses on-the-bell, three-minute-round boxing training to focus on his mental awareness. In 2018, Long Jr. went into the ring with headgear against his old man for the first time. They went for three 90-second rounds. "He busted up my lip, but it was fun," Long Jr. says. "He was really iffy that I knew how to throw my hands for real. It was just jabs, but it's grown-man strength."
- Long was a high school teammate of safety Mike Edwards, who was drafted by the Tampa Bay Buccaneers in the third round of the 2019 NFL Draft

DT ISAIAH MACK

- > For part of his time at Chattanooga, Mack's position coach was former Titans and Mocs defensive lineman Tony Brown.
- > Mack is extremely close with his mother, Sequoyah, who calls him 'D' because his middle name is Dwight.
- > Mack's mother is a nurse and he initially majored in nursing at Chattanooga. He switched to criminal justice after taking a course in violence against women as a freshman.
- > He lists his favorite hobby as 'going mudding' in his pickup truck, and also enjoys hunting, fishing and cooking

RB JEREMY MCNICHOLS

> McNichols was coached by hip-hop artist Snoop Dogg while playing youth football in the Snoop Youth Football League in Los Angeles, Calif. McNichols played both alongside and against numerous NFL players. The SYFL serves children between the ages of five and 13 years old, teaching them the values of teamwork, good sportsmanship, discipline, and self-respect, while also stressing the importance of academics.

CB CHRIS MILTON

- ➤ Milton is related to former NFL running back Tashard Choice, who played six seasons (2008-2013) in the NFL with the Dallas Cowboys, Washington, Buffalo Bills and Indianapolis Colts.
- > Milton had the opportunity to learn from Pro Football Hall of Famer Champ Bailey. Their families were close, and when Milton was getting ready for the NFL, he reached out to Bailey for tips. They trained together during the weeks leading up to the draft. Now if he ever has questions, he still reaches out to the legendary cornerback.
- > Milton enjoys fishing in his free time and when he is not playing or training for football he feels like a full-time fisherman on the water.

C DANIEL MUNYER

- > As a senior at Colorado, Munyer was awarded the department of communication's Academic Leadership Award for his dedication to learning and strong positive presence in the classroom.
- > He earned his degree in communication, with a certificate in digital media from Colorado in December 2014. He was named to the honorable mention Pac-12 All-Academic Team as a redshirt freshman, sophomore and junior.
- ➤ He enjoys fishing, hiking, playing video games, handing out with friends and watching movies and lists the best movie he has seen recently as the Book of Eli.

DL LARRELL MURCHISON

- > Murchison grew up working with his mother at her restaurant in Elizabethtown called Glenda's Just Desserts and Lunch Counter, which she has owned for 10 years. He would work doing whatever needed to be done mopping floors, sweeping, waiting tables and taking orders. "Everything is good, but if you go, I'd say start with the fried pork chops, mac and cheese and cabbage."
- ➤ Murchison loves everything music and enjoys playing the drums. His dad played drums in the church when he was younger, and he just followed in his footsteps.

RB SENORISE PERRY (first name pronounce suh-nah-RISS)

- ➤ Perry wasn't among the rookie free agents signed in the days following the 2014 NFL Draft. He hit the tryout circuit and hoped to make an impression. Perry was one of two players signed by the Chicago Bears after a May tryout. He excelled on special teams in the preseason games and sealed his 53-man roster spot as an undrafted free agent.
- > Perry excelled in track and field as a high school senior, winning the Georgia state titles in the 100 meters and long jump.
- > Perry's hobbies include photography, and he has a desire to learn how to deep sea fish.

TITANS TIDBITS: THE BEST OF TITANS OFF-THE-FIELD NOTES

TE MYCOLE PRUITT

- > The name MyCole has a unique origin. Pruitt's mother's name is Colette. Cole means "people's victory" in Greek baby names. She named him MyCole for My-Victory. MyCole is his mother's victory.
- > Named best tight end in Missouri Valley Football Conference history as part of the MVFC's 30-year anniversary celebration.
- > Pruitt graduated in December 2014 with a bachelor's degree in industrial technology from Southern Illinois.
- Pruitt attended the same high school as former NFL wide receiver Jeremy Maclin

WR KALIF RAYMOND

- > Raymond was a dual-sport collegiate athlete, competing in football as well as track and field during his senior season at Holy Cross. He placed second in the 100-meter dash at the 2015 New England Outdoor Championship with a time of 10.71 seconds.
- > Raymond received little interest from college football programs when he was a student at Greater Atlanta Christian (Ga.) High School, partly due to a serious injury he suffered as a senior. Undeterred, he began sending emails to colleges with football programs with high academic standards. The only schools to respond were Lehigh, Georgetown and Holy Cross, and he chose the latter.
- ➤ In preparation for the 2016 NFL Draft, Raymond, who was not invited to the NFL Scouting Combine, was allowed to participate in Harvard's pro day since Holy Cross did not host a pro day.

OLB DERICK ROBERSON (pronounced ROW-ber-son)

- > Roberson enjoys painting on and designing sneakers and cleats.
- > Roberson is unsure how many tattoos he has at this point, but he has drawn and designed some of the ones he has inked on his body.

G RODGER SAFFOLD III

- > Saffold is the owner of competitive "Call of Duty" and "Fortnite" teams called Rise Nation. He invested in the video game industry in April 2014.
- ➤ His father, Rodger II, played football at the University of Iowa in the mid-1970s.
- > Rodger and his wife Asia grew up on the same street as eight-year olds in Ohio. The childhood friend's romance didn't begin until quite awhile later when the two re-connected on Facebook during Saffold's second-year with the Rams.

T TY SAMBRAILO

- > Sambrailo is an avid skier who as a youth earned USSA titles in the slalom, giant slalom and super-G events for his age group.
- Sambrailo's dad, Mark, graduated from the University of Colorado, where he was a pole vaulter, his brother, Erik, also is a CU graduate and competed as a skier in the Junior Olympics, his sister, Kiersten, played volleyball at Oregon State, and his grandfather, Bill Sambrailo, played football at Santa Clara, helping the team to a berth in the Orange Bowl.

DT JEFFERY SIMMONS

- > During college Simmons was a two-time member of the SEC Academic Honor Roll.
- > Simmons' brother, Dylan Bradley, played football at Southern Miss and then spent time with the Minnesota Vikings. His uncle, Jason Hatcher, played 10 total seasons with the Dallas Cowboys and Washington.
- Away from football, Simmons enjoys fishing and spending time outdoors.

TE JONNU SMITH (first name pronounced JAH-new)

- > Smith competed in weightlifting, finishing second in the county in the 219-pound weight class in high school at West Port.
- > Smith credits his mother, Karen, for his successes. Jonnu's father passed away as a result of a tow truck accident when he was four years old and his mother raised all six children by herself. "My mother is my rock. It was tough, but we always got what we needed—not necessarily what we wanted all the time—but what we needed. She was so strong all the time."
- > Smith endured a lot of challenges as a youngster in Philadelphia and after his brother was arrested and one of his friends was killed on the streets, a decision needed to be made. His family didn't have the financial means to just uproot, so for his own safety Jonnu moved in with his mother's sister and brother-in-law, Darla and Mike Kirkland, in Ocala, Fla. He started playing high school football and even though he was far from a touted recruit, he earned a scholarship to Florida International where his play took off.
- > Smith's best friend Willie "Quasim" Jefferson tragically died from a gun shot in October 2016. Jonnu gave his son the middle name Quasim in honor of him.

CB TYE SMITH

- ➤ In 2018, Smith began hosting the annual "Simple Greatness" youth football clinic at St. Augustine University in his hometown of Raleigh, N.C. Smith says Simple Greatness to him means, "It can't be measured. It means heart, dedication. It's all the intangibles that we as a society overlook because we look so much at things we can measure."
- > Smith enjoys volunteering his free time in the community and he helped raise money for Habitat for Humanity in 2018 with a bowling event and kids field day activity in his hometown of Raleigh, N.C.
- ➤ He has his own website, www.simplegns.com.

TE GEOFF SWAIM

- > Two-time member of the Big 12 Commissioner's Honor Roll.
- > Brother, Mycal, also attended Butte College and then played safety at Eastern Michigan (2012-13) before signing as a free agent with the Tampa Bay Buccaneers following the 2014 NFL Draft.

QB RYAN TANNEHILL

- ➤ Ryan founded the Tannehill's A.C.E.S. (Achieving Community Educations Success) program with wife, Lauren, which consisted of 17 sophomores from American Senior High School and is focused on awarding scholarships to the participating students who strive for good grades and took on an active role in their community by hosting monthly events to reward the students and help them give back to the community.
- > Ryan's father, Tim, played wide receiver at Texas Tech from 1985-87.

S KENNY VACCARO

- > Vaccaro traveled to Kenya during the 2016 offseason with former Texas and Saints teammate Alex Okafor and is involved in community and fundraising efforts to construct a school in the region.
- ➤ Vaccaro's uncle, A.J. Johnson, played for Washington (1989-94), helping them to Super Bowl XXVI win before spending a season with the San Diego Chargers (1995).
- > Vaccaro founded the Kenny Vaccaro Foundation to provide economically challenged students with literacy and education resources so that they can achieve academic excellence, develop confident personal skills, and make positive decisions to avoid high risk behavior.

WR NICK WESTBROOK-IKHINE (pronounced uh-KEEN-UH)

- ➤ Westbrook-lkhine attended Lake Mary (Fla.) High School where he set the program's career, single-season and single-game receiving yardage and touchdowns records.
- ➤ He also lettered in lacrosse and track and field in high school, participating in the 300-meter hurdles, long jump and triple jump.
- ➤ Graduated with a business marketing degree in December 2019 from Indiana's No. 10 ranked Kelley School of Business.

T ISAIAH WILSON

- > Wilson enjoys watching cartoons, and he has a particular fondness for "SpongeBob SquarePants." "I can really dissect it deeply and learn a lot from it," he says.
- > Wilson is comfortable working in the kitchen, dishing out everything from French toast to mac and cheese and collard greens to his family. He was employed at a summer camp for three summers in high school, spending much of that time in the camp kitchen.
- > One of his rituals is eating an ice cream sundae the night before every game.
- > Wilson welcomed the opportunity to begin his career in Music City. He listens to a diverse range of music, listing Travis Scott, Brantley Gilbert, Aretha Franklin and Mötley Crüe as a sampling of his many favorites.
- ➤ Prior to being drafted by the Titans, Wilson, a video game enthusiast, would choose the Titans when he played Madden NFL because of Derrick Henry. "You can't stop him," Wilson says.

QB LOGAN WOODSIDE

- \succ In his free time, Woodside enjoys playing golf and fishing in his home state of Kentucky.
- > His hometown of Frankfort, Ky., is a three-hour drive from Nashville.
- ➤ During the 2019 offseason, Woodside played for the Alliance of American Football League's San Antonio Commanders. In seven AAF games, he completed 116 of 201 passes for 1,385 yards and seven touchdowns.

GAME PREVIEW

THIS WEEK'S MEDIA CALENDAR

All media availabilities will take place via video conferencing unless otherwise noted.

13 Tuesday	14 Wednesday	15 Thursday	16 Friday	17 Saturday	18 Sunday	19 Monday
Titans vs. Bills 6 p.m. CDT Nissan Stadium	9:05 a.m. Conference call for Nashville media with Texans coach Romeo Crennel 12:30 p.m. Mike Vrabel Press Conference	11 a.m. Mike Vrabel Press Conference 11:15 a.m. Ryan Tannehill, other players available 12:20 p.m. Practice (stretch, individual periods open to media)	8:40 a.m. Titans coordinators available 11 a.m. Mike Vrabel press conference, players available 11:15 a.m. Derrick Henry, other players available 12:20 p.m. Practice (stretch, individual periods open to media)	No Access	Titans vs. Texans Noon CDT Nissan Stadium	TBA Mike Vrabel Press Conference

TITANS RADIO AFFILIATES

Titans Radio brings football to fans across the Mid-South in one of the NFL's largest radio networks, including Nashville flagship 104.5 The Zone.

Play-by-play announcer Mike Keith connection with pro football across the Mid-South dates back to 1996, a year before the Oilers arrived in Tennessee, and he became the "Voice of the Titans" in 1999. Former Titans assistant coach and NFL head coach Dave McGinnis began serving as Titans Radio's color analyst in 2017, while Titans Radio gameday host Rhett Bryan's involvement with the broadcast dates back to 1997. Jonathan **Hutton** has been a member of the Titans Radio gameday crew since 2014, while Amie Wells has been reporting on the sidelines since 2018.

TITANS RADIO AFFILIATES:

Flagship				Tri-Cities
Nashville	WGFX	FM	104.5	Union City
				Waverly
Tennessee				
Camden	WRJB	FM	95.9	Wincheste
	WFWL	AM	1220	
Centerville	WNKX	FM	96.7	Alabama
Chattanooga	WGOW	FM	102.3	Birmingha
		AM	1150	Florence
Clarksville	WKFN	AM	540	Huntsville
		FM	104.1	
Cleveland	WCLE	FM	104.1	Huntsville
Columbia	WMCP	AM	1280	
Cookeville	WKXD	FM	106.9	Scottsbor
Fayetteville	WYTM	FM	105.5	
Jackson	WZDQ	FM	102.3	Kentucky
Knoxville	WOKI	FM	98.7	Benton
Lawrenceburg	WTNX	FM	106.7	Bowling G
Lebanon	WANT	FM	98.9	Cadiz
Lebanon	WCOR	AM	1490	Elizabetht
Lewisburg	WJJM	FM	94.3	
Manchester	WMSR	FM	107.9	Hardinsbu
		AM	1230	Henderso
Memphis	WMFS	FM	92.9	
		AM	680	Madisonv
Memphis	WMC	AM	790	Owensbo
Morristown	WCRK	FM	105.7	
Nashville	WGFX	FM	104.5	Paducah
Pulaski	WKSR	FM	100.9	
		AM	1420	

		,	0.0
Union City	WQAK	FM	105.7
Waverly	WQMV	FM	93.5
•		AM	1060
Winchester	WCDT	AM	1340
Alabama			
Birmingham	WJOX	FM	94.5
Florence	WQLT	FM	107.3
Huntsville	WUMP	AM	730
		FM	103.9
Huntsville	WVNN	AM	770
		FM	92.5
Scottsboro	WWIC	AM	1050
Kentucky			
Benton	WCBL	AM	1290
Bowling Green	WPTQ	FM	105.3
Cadiz	WKDZ	FM	106.5
Elizabethtown	WIEL	FM	106.1
		AM	1400
Hardinsburg	WXBC	FM	104.3
Henderson	WSON	AM	860
		FM	96.5
Madisonville	WWKY	FM	97.7
Owensboro	WVJS	FM	92.9
		AM	1420
Paducah	WPAD	FM	99.5
		AM	1560

WXSM

AM 640

MEDIA CONTACT INFORMATION

Titans Practice Facility/Training Camp Site: Saint Thomas Sports Park 460 Great Circle Road Nashville, TN 37228

Nissan Stadium:

One Titans Way Nashville, TN 37213

Media-Only Website/Credential Application:

www.TennesseeTitans.com/media/credentials (username and password available through Titans media relations)

Phone:

(615) 565-4000 (main)

(615) 565-4100 (media relations)

(615) 565-4200 (ticket office)

Titans Media Relations:

Robbie Bohren | Senior Director of Communications

(615) 565-4101 | rbohren@titans.nfl.com

Dwight Spradlin | Assistant Director of Media Relations

(615) 565-4102 | dspradlin@titans.nfl.com

Jared Puffer | Media Relations Manager

(615) 565-4107 | jpuffer@titans.nfl.com


Kate Guerra | Team Publicist

(615) 565-4139 | kguerra@titans.nfl.com

Kim Smith | Media Relations Coordinator

(615) 565-4103 | ksmith@titans.nfl.com





Click to access the 2020 Titans Media Guide

TITANS TV RATINGS

2020 Titans television ratings in the Nashville market:

D-1-/0	D /Ti	Material	D = 1' 101	D I-
Date/Opponent	Day/Time	Network	Rating/Share	Rank
9/14 at Den	Mon. 9:20 p.m.	ESPN/WZT\	/ 18.4/43	1
9/20 vs Jax	Sun. noon	CBS	23.5/48	1
9/27 at Min	Sun. noon	CBS	23.7/47	1
10/13 vs Buf	Tues. 6 p.m.	CBS	TBA	TBA
10/18 vs Hou	Sun. noon	CBS	-	-
10/25 vs. Pit	Sun. noon	CBS	-	-
11/1 at Cin	Sun. noon	CBS	-	-
11/8 vs Chi	Sun. noon	FOX	-	-
11/12 vs Ind	Thu. 7:20 p.m.	FOX/NFLN	-	-
11/22 at Bal	Sun. noon	CBS	-	-
11/29 at Ind	Sun. noon	CBS	-	-
12/6 vs Cle	Sun. noon	CBS	-	-
12/13 at Jax	Sun. noon	CBS	-	-
12/19-20 vs Det	TBD	TBD	-	-
12/27 at GB	Sun. 7:20 p.m.	NBC	-	-
1/3 at Hou	Sun. noon	CBS	-	-
2020 Regular Seas	on Average		21.9 / 46	

Note: One rating point is equal to 10,218 TV homes in the Nashville

television market

Previous yearly Titans television ratings in the Nashville market (regular season only):

Dta/Shr

Dta/Shr

Season	Ktg/SIII	Season	Ktg/3III	Season	Ktg/3III	
2019	24.1/44	2012	23.5/39	2005	21.8/42	
2018	22.7/39	2011	27.7/46	2004	26.5/48	
2017	19.9/35	2010	30.2/50	2003	33.4/57	
2016	22.0/38	2009	30.9/50	2002	26.8/49	
2015	21.3/37	2008	32.4/55	2001	24.5/42	
2014	20.7/36	2007	28.6/49	2000	29.1/50	
2013	25.0/41	2006	23.0/42	1999	19.8/35	

FREE LIVE ONLINE STREAMING

Local & Primetime Games Only

Watch Titans games live for free in the official Titans Mobile App (iOS & Android) and on TennesseeTitans.com mobile web.

Primetime and nationally televised games are free and available to anyone located in the United States. Local market games are restricted. Please check local TV listings for availability.

Be sure to "Allow Location Access" if and when prompted to access the live stream.

For more information, **CLICK HERE**.

DOWNLOAD THE TITANS MOBILE APP

Geographic and device restrictions apply. Local & primetime games only. Data charges may apply.

TITANS ON THE AIR

Programs listed for the Nashville market. Outside of Nashville, check local listings for Titans Radio and "Titans All Access" stations and times.

MONDAYS

Radio

"The Mike Vrabel Show" | 6-7 p.m. | Titans Radio/104.5 The Zone
TUESDAYS

Radio

"Titans Tonight" with Keith Bulluck | 6-7 p.m. | Titans Radio/104.5 The Zone

"The Mike Vrabel Show" | 6:30-7 p.m. | WKRN News 2

WEDNESDAYS

Radio

"Mac Talk" with Dave McGinnis | 6-7 p.m. | 104.5 The Zone

T۷

"Titans Blitz" with Eddie George | 6:30-7 p.m. | MyTV 30

SATURDAYS

TV

"Titans All Access" | 11:30 a.m.-noon | FOX 17

SUNDAYS

ΤV

Dta/Shr

"Titans All Access" | 10:30-11 a.m. | FOX 17

Radio (Noon Kickoff)

"Countdown to Kickoff" | 10-11 a.m. | 104.5 The Zone

"Titans Countdown" | 11 a.m.-12 p.m. | Titans Radio/104.5 The Zone

"Titans Postgame Show" | 3-5 p.m. | 104.5 The Zone

THE OTP: OFFICIAL TITANS PODCAST

Hosted by **Mike Keith** and **Amie Wells**, The OTP features contributions from TennesseeTitans.com senior writer/editor **Jim Wyatt**, Titans Radio analyst **Dave McGinnis** and various Titans players and guests each week throughout the season. The OTP is available at <u>TennesseeTitans.com/podcasts</u>.

TITANS ALL ACCESS

The Titans' 30-minute, official magazine-style TV show returns for its 18th season in 2020. **Mike Keith** and **Amie Wells** co-host the show, joined by Titans general manager **Jon Robinson**.

Titans All Access features a variety of longform stories every week. The show always reviews and previews Titans games, but also shares on-and-



off-field stories about the players, coaches and their families. Other Titans All Access staples include one-on-one chats with players and exclusive insight from Robinson, plus Titans news from TennesseeTitans.com senior writer/editor **Jim Wyatt**.

Titans All Access is shown locally on Nashville's FOX 17 Saturdays at 11:30 a.m. and Sundays at 10:30 a.m. It also airs in Nashville on CW 58 and on MyTV 30.

Titans All Access also has affiliates in Memphis, Knoxville, Chattanooga, Jackson, Huntsville and Paducah.

GAME PREVIEW

2020 NFL DIVISIONAL STANDINGS																	
AFC East	W		т	Pct	Home		Div	Conf	NFC East	W	7	Т	Pct	Home	Road	Div	Conf
Buffalo Bills	4	1	0	0.800	2-0	2-1	2-0	3-1	Dallas Cowboys	2	3	0	0.400	2-1	0-2	1-0	2-2
New England Patriots	2	2	0	0.500	2-0	0-2	1-0	2-1	Philadelphia Eagles	1	3	1	0.300	0-1-1	1-2	0-1	1-2
Miami Dolphins	2	3	0	0.400	0-2	2-1	0-2	1-2	Washington Football Team	1	4	0	0.200	1-2	0-2	1-0	1-2
New York Jets	0	5	0	0.000	0-3	0-2	0-1	0-3	New York Giants	0	5	0	0.000	0-2	0-3	0-1	0-4
AFC North	W	L	т	Pct	Home	Road	Div	Conf	NFC North	w	L	т	Pct	Home	Road	Div	Conf
Pittsburgh Steelers	4	0	0	1.000	3-0	1-0	0-0	2-0	Green Bay Packers	4	0	0	1.000	2-0	2-0	2-0	4-0
Baltimore Ravens	4	1	0	0.800	2-1	2-0	2-0	3-1	Chicago Bears	4	1	0	0.800	2-1	2-0	1-0	4-0
Cleveland Browns	4	1	0	0.800	3-0	1-1	1-1	2-1	Detroit Lions	1	3	0	0.250	0-2	1-1	0-2	1-3
Cincinnati Bengals	1	3	1	0.300	1-1	0-2-1	0-2	1-3	Minnesota Vikings	1	4	0	0.200	0-2	1-2	0-1	0-2
AFC South	W	L	Т	Pct	Home	Road	Div	Conf	NFC South	w	L	т	Pct	Home	Road	Div	Conf
Tennessee Titans	4	0	0	1.000	2-0	2-0	1-0	3-0	New Orleans Saints	3	2	0	0.600	2-1	1-1	1-0	2-1
Indianapolis Colts	3	2	0	0.600	2-0	1-2	0-1	1-2	Tampa Bay Buccaneers	3	2	0	0.600	2-0	1-2	1-1	1-2
Houston Texans	1	4	0	0.200	1-2	0-2	1-0	1-3	Carolina Panthers	3	2	0	0.600	1-1	2-1	1-1	2-1
Jacksonville Jaguars	1	4	0	0.200	1-1	0-3	1-2	1-4	Atlanta Falcons	0	5	0	0.000	0-3	0-2	0-1	0-5
AFC West	W	L	т	Pct	Home	Road	Div	Conf	NFC West	w	L	т	Pct	Home	Road	Div	Conf
Kansas City Chiefs	4	1	0	0.800	2-1	2-0	1-1	4-1	Seattle Seahawks	5	0	0	1.000	3-0	2-0	0-0	3-0
Las Vegas Raiders	3	2	0	0.600	1-1	2-1	1-0	1-2	Los Angeles Rams	4	1	0	0.800	2-0	2-1	0-0	4-0
Denver Broncos	1	3	0	0.250	0-2	1-1	0-0	1-2	Arizona Cardinals	3	2	0	0.600	1-1	2-1	1-0	2-2
Los Angeles Chargers	1	4	0	0.200	0-2	1-2	0-1	1-1	San Francisco 49ers	2	3	0	0.400	0-3	2-0	0-1	1-2

Week 6: Titans vs. Texans

TITANS OFFENSIVE AND DEFENSIVE RANKINGS BY THE WEEK AND BY THE SEASON

2020 S			L <u>OFFEN</u>		l	C OFFEN			Season		L <u>DEFEN</u>			C DEFEN	
Week 1	at Den	<u>Tot</u> 12T	Rush 14	Pass 12	Tot 3T	<u>Rush</u> 7	Pass 4	Week 1	Opp. at Den	<u>Tot</u> 11	Rush 13T	<u>Pass</u> 14	Tot 7	Rush 7T	Pass 9
2	Jax	18	14	18T	10	8	9T	2	Jax	26	23	23	14	11	11
3	at Min	11	13	101	5	7	4	3	at Min	29	29	23	16	14	12
4	Bye	10	10	11	5	6	5	4	Bye	28	29	22	16	15	10
5	Buf	16	9	17	8	5	8	5	Buf	29	27	23	15	13	10
6	Hou	10	J	.,		O	O	6	Hou	20	21	20	10	10	10
7	Pit							7	Pit						
8	at Cin							8	at Cin						
9	Chi							9	Chi						
10	Ind							10	Ind						
11	at Bal							11	at Bal						
12	at Ind							12	at Ind						
13	Cle							13	Cle						
14	at Jax							14	at Jax						
15	Det							15	Det						
16	at GB							16	at GB						
_17	at Hou							_17	at Hou						
	egular se								egular se						
	in 2019	12	3	21	5	2	9		in 2019	21	12	24	11	7	13
	in 2018	25	7	29	11	3	14		in 2018	8	18	6	5	8	4
	in 2017	23	15	23	9	8	11		in 2017	13	4	25	5	1	12
	in 2016	11	3	25 25	5	2	11		in 2016	20	2	30	11	1	16
	in 2015	30	25	25T	16 14	10	14		in 2015	12	18	7	8	12	3
	in 2014 in 2013	29 22	26 14	22 21	14	14	11 11	1	in 2014 in 2013	27 14	31 20	15	16 8	15	9 6
	in 2013 in 2012	22 26	21	22	12	7 10	11	1	in 2013 in 2012	27	20 24	11 26	15	8 11	6 14
Titans		20 17	31	12	8	16	5	Titans		18T	24	14	11	11	10
	in 2011	27	17	25	15	10	13		in 2011	26	20	29	13	10	14
	in 2009	12	2	23	6	2	10	1	in 2010	28	11T	31	14	5T	16
	in 2008	21	7	27	10	3	12	1	in 2008	7	6	9	3	3	4
	in 2007	21	5	27	10	3	14		in 2007	5	5	10	4	3	9
	in 2006	27	5	30	12	3	15	1	in 2006	32	30	27	16	15	15
	in 2005	17	23	9	10	12	5	1	in 2005	19	22	17	10	11	7
	in 2004	11	14	10	6	10	5		in 2004	27	18	26	13	11	12
	in 2003	8	26	5	4	14	3	1	in 2003	12	1	30	9	1	15
	in 2002	17	11	20	9	7	11	1	in 2002	10	2	25	5	2	13
Titans	in 2001	8	12	8T	5	8	4	Titans	in 2001	25	5	31	15	3	16
Titans	in 2000	14	7	16	8	6	8	Titans	in 2000	1	3	1	1	2	1
Titans	in 1999	13	13	13T	6	9	5T	Titans	in 1999	17	10	25	12	6	15
								I							

TENNESSEE TITANS OFFENSIVE AND DEFENSIVE STATS, 1999–2019 (REGULAR SEASON) 🖊																					
1999–2019 TITANS - <u>OFFENSE</u>																					
OFFENSE	2019	2018	2017	2016	2015	2014	2013	2012	2011	2010	2009	2008	2007	2006	2005	2004	2003	2002	2001	2000	1999
GAMES (Won-Lost)	9-7	9-7	9-7	9-7	3-13	2-14	7-9	6-10	9-7	6-10	8-8	13-3	10-6	8-8	4-12	5-11	12-4	11-5	7-9	13-3	13-3
FIRST DOWNS	317 104	289	290	322	298	258	311	260	281	252	288	268	306 110	261	279	308	310	312	288	299	294
Rushing	104 177	106 156	97 157	115 175	66 195	75 159	103 172	70 166	71 185	73 155	115 154	108 143	118 171	105 133	72 191	85 200	84 211	112 182	87 179	107 167	109 167
Passing Penalty	36	27	36	32	37	24	36	24	25	24	19	17	17	23	16	23	15	18	22	25	18
YDS GAINED (tot)	5,805	4,998	5,024	5,728	4,988	4,859	5,390	5,010	5,361	4,834	5,623	5,018	4,987	4,810	5,122	5,487	5,501	5,272	5,352	5,350	5,296
Avg per Game	362.8	312.4	314.0	358.0	311.8	303.7	336.9	313.1	335.1	302.1	351.4	313.6	311.7	300.6	320.1	342.9	343.8	329.5	334.5	334.4	331.0
RUSHING (net)	2223	2,023	1,833	2,187	1,485	1,447	1,894	1,687	1,438	1,727	2,592	2,199	2,109	2,214	1,525	1,871	1,623	1,952	1,794	2,085	1,811
Avg per Game	138.9	126.4	114.6	136.7	92.8	90.4	118.4	105.4	89.9	107.9	162.0	137.4	131.8	138.4	95.3	116.9	101.4	122.0	112.1	130.3	113.2
Rushes	445	454	443	476	371	356	462	378	376	406	499	508	543	469	397	420	486	511	468	546	459
Yards per Rush	5.0	4.5	4.1	4.6	4.0	4.1	4.1	4.5	3.8	4.3	5.2	4.3	3.9	4.7	3.8	4.5	3.3	3.8	3.8	3.8	3.9
PASSING (net)	3,582	2,975	3,191	3,541	3,503	3,412	3,496	3,323	3,923	3,107	3,031	2,819	2,878	2,596	3,597	3,616	3,878	3,320	3,558	3,265	3,485
Avg per Game	223.9	185.9	199.4	221.3	218.9	213.3	218.5	207.7	245.2	194.2	189.4	176.2	179.9	162.3	224.8	226.0	242.4	207.5	222.4	204.1	217.8
Passes Att.	448	437	496	504	551	513	533	540	584	474	476	453	464	447	594	589	502	500	515	462	527
Completed	297	293	306	307	342	299	328	318	353	273	271	265	288	226	358	356	315	306	307	286	304
Pct Completed	66.3	67.0	61.7	60.9	62.1	58.3	61.5	58.9	60.4	57.6	56.9	58.5	62.1	50.6	60.3	60.4	62.7	61.2	59.6	61.9	57.7
Yards Gained	3,956	3,255	3,394	3,720	3,893	3,738	3,710	3,577	4,113	3,278	3,104	2,902	3,077	2,748	3,797	3,933	4,031	3,441	3,867	3,430	3,622
Sacked	56	47	35	28	54	50	37	39	24	27	15	12	30	29	31	44	25	21	43	28	25
Yards Lost	374	280	203	179	390	326	214	254	190	171	73	83	199	152	200	317	153	121	309	165	137
Had intercepted	8	12	17	11	17	16	16	16	14	15	15	9	17	19	14	19	9	15	17	16	13
Yards Opp Ret	204	219	262	203	263	214	132	260	167	120	121	88	116	250	293	306	264	179	163	236	227
Opp TDs on Int	0	1	2	3	3	1	1	4	3	1	0	0	0	2	4	2	3	2	2	3	2
PUNTS	78	75	75	77	88	89	79	83	86	77	69	87	73	88	78	79	71	66	85	76	90
Avg Yards	47.1	46.4	49.7	44.2	47.4	46.3	42.9	46.4	43.6	42.9	43.4	42.8	41.9	42.7	43.2	42.9	43.9	41.3	42.0	40.8	42.5
PUNT RETURNS	22	27	36	30	38	30	31	31	47	27	33	34	42	37	45	40	37	28	36	53	40
Avg Return	7.7	8.8	8.5	7.9	8.1	6.9	7.7	15.3	10.4	12.2	6.7	9.7	8.7	12.6	9.3	4.3	11.6	7.8	7.8	12.7	9.0
Returned for TD	0	0	0	0	0	0	0	3	1	1	0	0	0	3	1	0	1	0	0	1	1
KICKOFF RETURNS	30	23	28	33	33	48	44	63	32	64	69	52	52	79	70	79	68	50	71	47	56
Avg Return	21.3	32.0	22.1	19.1	20.6	23.4	24.9	23.6	26.0	24.3	20.5	25.4	21.1	23.2	24.2	19.7	19.1	19.6	19.9	26.1	18.6
Returned for TD	0	1	0	0	0	0	0	1	1	1	0	0	0	0	0	0	0	0	1	0	0
PENALTIES	99	82	85	110	93	111	101	106	104	128	98	108	101	94	125	110	110	112	119	107	114
Yards Penalized	932	727	785	1,012	779	961	900	847	960	1,040	821	855	773	803	1,002	923	887	891	1,025	870	1,069
FUMBLES BY	21	18	10	17	25	23	27	21	17	22	27	18	32	29	27	33	24	20	18	24	17
Fumbles Lost	9	6	8	7	16	10	9	12	8	14	16	8	17	7	12	12	12	10	11	14	9
Opp Fumbles	16	14	23	12	16	7	24	15	20	25	20	28	26	19	20	22	21	22	21	39	39
Opp Fum Lost	9	6	9	6	8	4	12	5	12	8	7	11	12	11	11	12	13	11	11	13	24
POSS. TIME (avg) TOUCHDOWNS	28:31 54	29:28 34	29:51	30:32 46	29:25	27:31	30:00 41	27:18 36	27:52 34	25:54 40	28:27	29:09 41	31:38 28	27:17 36	31:13	31:40 41	32:52 48	32:47 42	31:29 39	33:48	31:30 46
Rushing	21	15	18	16	10	6	16	10	8	13	19	24	17	15	8	12	11	16	12	14	19
Passing	29	16	14	29	25	20	22	17	22	24	16	13	9	13	20	27	30	22	23	18	23
Returns	4	3	1	1	2	2	3	9	4	3	4	4	2	8	5	2	7	4	4	6	4
EXTRA-PT KICKS	50/52	28/31	31/33	39/41	29/31	27/27	41/41	35/35	34/34	38/38	37/37	40/40	28/28	32/32	30/32	39/39	43/44	36/36	34/35	37/38	43/43
2-PT CONVERSIONS		0/1	0/0	0/5	3/5	0/1	0/0	1/1	0/0	1/2	1/2	1/1	0/0	3/3	0/1	1/2	3/4	2/6	3/4	0/0	1/3
FIELD GOALS/FGA	8/18	26/30	35/42	22/24	14/16	19/22	25/29	25/31	29/32	24/26	27/32	29/33	35/39	22/28	23/29	19/27	32/37	25/31	20/28	27/33	21/25
POINTS SCORED	402	310	334	381	299	254	362	330	325	356	354	375	301	324	299	344	435	367	336	346	392
TURNOVER DIFF.	+6	-1	-4	0	-14	-10	0	-4	+1	-4	-4	+14	0	+2	-6	-1	+13	+4	-4	0	+19
										TANS - [_									
DEFENSE	2019	2018	2017	2016	2015	2014	2013	2012	2011	2010	2009	2008	2007	2006	2005	2004	2003	2002	2001	2000	1999
POINTS ALLOWED	331	303	356	378	423	438	381	471	317	339	402	234	297	400	421	439	324	324	388	191	324
OPP FIRST DOWNS	335	298	323	324	317	357	329	358	324	356	323	276	268	329	294	318	275	297	300	215	300
Rushing	95	98	68	70	101	119	108	122	111	107	89	81	80	121	89	99	79	75	79	62	81
Passing	213	182	231	227	192	211	191	210	187	214	210	166	165	181	180	189	167	197	192	134	193
Penalty	27	18	24	27	24	27	30	26	26	35	24	29	23	27	25	30	29	25	29	19	26
OPP YARDS GAINED		5,334	5,248	5,720	5,475	5,968	5,407	5,999	5,682	5,883	5,850	4,698	4,665	5,915	5,110	5,724	4,901	4,964	5,515	3,814	5,245
Avg per Game	359.5	333.4	328.0	357.5	342.2	373.0	337.9	374.9	355.1	367.7	365.6	293.6	291.6	369.7	319.4	357.8	306.3	310.3	344.7	238.4	327.8
OPP RUSHING(net)	1,672	1,863	1,420	1,413	1,797	2,195	1,795	2,035	2,053	1,851	1,711	1,502	1,478	2,313	1,894	1,917	1,295	1,424	1,431	1,390	1,550
Avg per Game	104.5	116.4	88.8	88.3	112.3	137.2	112.2	127.2	128.3	115.7	106.9	93.9	92.4	144.6	118.4	119.8	80.9	89.0	89.4	86.9	96.9
Rushes	415	429	398	356	462	515	446	483 4.2	461	474	402	403	369	506	449	421	342	372	405	387	383
Yards per Rush OPP PASSING(net)	4.0	4.3 3,471	3.6 3,828	4.0 4,307	3.9	4.3 3,773	4.0 3,612	3,964	4.5 3,629	3.9 4,032	4.3 4,139	3.7	4.0	4.6 3,602	4.2 3,216	4.6	3.8 3,606	3.8 3,540	3.5 4,084	3.6 2,424	4.0 3,695
	4,080	216.9	239.3	4,307 269.2	3,678 229.9	235.8	225.8	3,964 247.8	226.8	4,032 252.0	4,139 258.7	3,196	3,187 199.2	225.1	201.0	3,807	225.4	221.3	4,084 255.3	2,424 151.5	
Avg per Game Passes Att.	255.0 598	533	605	635	502	235.8 545	545	247.8 564	226.8 591	252.0 625	258.7 604	199.8 575	569	530	201.0 470	237.9 524	546	562		466	230.9 557
Completed	386	337	369	388	319	545 347	344	374	369	625 410	404	342	349	335	296	333	332	339	559 328	466 242	312
Pct Completed	64.5	63.2	61.0	61.1	63.5	63.7	63.1	66.3	62.4	65.6	66.9	59.5	61.3	63.2	63.0	63.5	60.8	60.3	58.7	51.9	56.0
	43	39	43	40	39	39	36	39	28	40	32	44	40	26	41	32	38	40	32	55	54
Sacked			70	70	00	0.0	1 00	03	20	70	02	1	70	20	71	UZ	1 30	70	02	55	J-1

Yards Lost

Avg return

Avg return

Rushing

Passing

Returns

INTERCEPTED BY

Yards Returned

Returned for TD

OPP KICKOFF RET

OPP TOUCHDOWNS

OPP PUNT RETURNS 30

9.0

23.7

9.0

27.8

7.0

23.4

9.6

22.0

12.9

27.2

8.1

27.6

6.0

24.4

10.4

26.1

6.1

22.7

6.1

24.8

7.2

24.1

9.1

25.0

8.8

24.2

8.4

21.8

4.5

22.6

6.3

20.1

9.2

18.8

13.9

20.0

7.3

24.9

,814	5,245	
38.4	327.8	Ú
,390	1,550	5
36.9	96.9	E
387	383	ď
3.6	4.0	OIAIOIICO
,424	3,695	ù
51.5	230.9	
466	557	
242	312	
51.9	56.0	
55	54	
337	305	
17	16	
285	257	
4	1	7
28	45	ĉ
5.7	7.4	Ū
76	76	П
20.9	21.0	ZCO I EZO
20	39	U
7	8	

GAME PREVIEW

TEAM NOTES

PLAYER NOTES

Long TD

A. Brown

C. Davis

Tannehill

Opponents

Pruitt

Team

Humphries

OSTERS

2020 TENNESSEE TITANS REGULAR SEASON STATISTICS

			20	2U I	ENNE	55EE	: 1	IIANS	REU	JULAR 5	<u> EASUN</u>
Won 4, Los	st 0									Rushing	No.
										Henry	101
Date	W-L	Score	ОТ	Oppon	ent		Att	<u>endance</u>		Tannehill	15
09/14	W	16-14		at Denv	er er		0			McNichols	11
09/20	W	33-30		Jackso	nville		0			D. Evans	5
09/27	W	31-30		at Minn	esota		0			Batson	1
10/13	W	42-16		Buffalo	00010		8,4	03		Perry	2
10/18	**	72 10		Housto	n		0,4	00		Humphries	0
				Pittsbu						•	1
10/25					0					Raymond	-
11/01				at Cinc						Team	136
11/08				Chicag					'	Opponents	108
11/12				Indiana							
11/22				at Balti	nore				Į.	Receiving	No.
11/29				at India	napolis					J. Smith	18
12/06				Clevela	nd					C. Davis	15
12/13				at Jack	sonville					Humphries	15
12/20				Detroit						A. Brown	12
12/27					n Pov					Firkser	9
				at Gree	•						
01/03				at Hous	ston					Henry	6
Statistic			Tor	n	0	an.				Raymond	5
	Davina		Ter			<u>op.</u>				Pruitt	3
Total First		•	97		94					Batson	2
Rushing			32		32					McNichols	2
Passing			56		59)				Hollister	1
Penalty			9		3				,	Westbrook	1
3rd Dow	n: Mad	e/Att	23/	50	30	/50				Blasingame	1
3rd Dow	n Pct.		46.	0	60	0.0				Tannehill	1
4th Dow	n: Made	e/Att	3/3		1/3	3					=
4th Dow			100			5.3				Team	91
Possession			29:			:24			ļ '	Opponents	97
Total Net Y			150			37					
Avg. Per			377			9.3				<u>Interceptions</u>	No.
										Butler	2
Total Pla			272		26					Fulton	1
Avg. Per			5.5		6.					J. Joseph	1
Net Yards F		_	526		59					Hooker	1
Avg. Per	Game		131	1.5	14	8.3				Landry	1
Total Rus	shes		136	3	10	8				Team	6
Net Yards F	Passin	g	983	3	10	44				Opponents	1
Avg. Per	Game	_	245	5.8	26	1.0			'	Opponents	
Sacked/			4/2	1	5/	47					
Gross Ya			100			91				Punting	No.
Att./Com		6		2/91		1/97				Kern	13
			68.		64					Team	13
Completi				9						Opponents	12
Had Inte		1	1	45.0	6						
Punts/Aver	_			45.9		/48.7				Punt Returns	Ret
Net Punt		j .	13/	43.2	12	2/43.3				Raymond	8
Penalties/Y	′ards		19/	158	26	/192				Team	8
Fumbles/B	all Los	t	2/0		10	/3				Opponents	4
Touchdown	ns		14		12				'	Opponents	4
Rushing			5		3				Ι.	v: 1	
Passing			9		9					Kickoff Retur	
Returns			0		0					Raymond	7
Returns			U		U					Kalu	1
Score By P	Periods	. 01	Q2	Q3	Q4	ОТ		PTS		Team	8
Team	GIIOUS	27	34	29	32	0		122		Opponents	9
										- 1/1	-
Opponents	•	28	16	14	32	0		90		Field Goals	1-19
										Gostkowski	0/0
Scoring	TD	Rush	Rec	Ret	K-PAT	FG	S	PTS			
Gostkowski	0	0	0	0	11/13	9/12	0	38		Team	0/0
J. Smith	5	0	5	0			0	30	'	Opponents	0/0
Henry	4	4	0	0			0	24			
A Brown	1	0	1	0			0	6		Gostkowski: (4	7N,44B,42N

Henry	101	376	3.7	16	4			
Tannehill	15	77	5.1	23	1			
McNichols	11	35	3.2	7	0			
D. Evans	5	21	4.2	9	0			
Batson	1	11	11.0	11	0			
Perry	2	9	4.5	6	0			
Humphries	0	0			0			
Raymond	1	-3	-3.0	-3	0			
Team	136	526	3.9	23	5			
Opponents	108	593	5.5	39t	3			
Receiving	<u>No.</u>	Yds 004	Avg	Long	<u></u>			
J. Smith	18 15	221	12.3 13.7	63	5 1			
C. Davis	15	206 136	9.1	38 23	1			
Humphries	12	121			1			
A. Brown Firkser	9	69	10.1 7.7	16t 16	0			
Henry	6	32	5.3	6	0			
Raymond	5	32 144	28.8	61	0			
Pruitt	3	17	5.7	10	1			
Batson	2	26	13.0	18	0			
McNichols	2	8	4.0	5	0			
Hollister	1	12	12.0	12	0			
Westbrook	1	7	7.0	7	0			
Blasingame	1	5	5.0	5	0			
Tannehill	1	0	0.0	0	0			
Team	91	1004	11.0	63	9			
Opponents	97	1091	11.2	71t	9			
Interceptions	No.	Yds	Avg	Long	TD			
Butler	2	97	48.5	68	0			
Fulton	1	44	44.0	44	0			
J. Joseph	1	5	5.0	5	0			
Hooker	1	3	3.0	3	0			
Landry	1	0	0.0	0	0			
Team	6	149	24.8	68	0			
Opponents	1	16	16.0	16	0			
Punting	No.	Yds	Avg	Net	ТВ	In	Lg	В
Kern	13	597	45.9	43.2	1	9	66	0
Team	13	597	45.9	43.2	1	9	66	0
Opponents	12	584	48.7	43.3	0	6	71	0
Punt Returns	Ret	FC	Yds	Avg	Long	TD		
Raymond	8	2	64	8.0	40	0		
Team	8	2	64	8.0	40	0		
Opponents	4	5	15	3.8	9	0		
Орронения	•	J		0.0	•	•		
Kickoff Returns	No.	Yds	Avg	Long	TD			
Raymond	7	136	19.4	30	0			
Kalu	1	2	2.0	2	0			
Team	8	138	17.3	30	0			
Opponents	9	185	20.6	30	0			
Field Goals	1-19	20-29	30-39	40-49	50±			
					4/4			
Gostkowski	0/0	1/1	3/3	1/4	4/4			

Gostkowski: (47N,44B,42N,25G) (51G,49G) (39G,31G,30G,51G,54G,55G) () OPP: () (35G) (41G,49N) (43G)

3/3

1/1

4/4

0/0

1/4

2/3

1/1

0/0

2-Pt Conv: TM 0-1, OPP 0-2

14

0

0

0

0

1

5

1

1

0

9

9

Sacks: Crawford 1, Fulton 1, Landry 1, Simmons 1, Vaccaro 1, TM 5, OPP 4

0

0

0

0

0

0

11/13

9/10

FUM/Lost: Tannehill 2/0

Passing	Att	Cmp	Yds	Cmp%	Yds/Att	TD	TD%	Int	Int%	Long	Sack/Lost	Rating
Tannehill	132	91	1004	68.9	7.61	9	6.8	1	8.0	63	3/21	110.8
Humphries	0	0	0			0		0			1/0	
Team	132	91	1004	68.9	7.61	9	6.8	1	8.0	63	4/21	110.8
Opponents	151	97	1091	64.2	7.23	9	6.0	6	4.0	71t	5/47	89.0

0

0

0

0

0

0

0

9/12

3/4

6

6

6

6

6

122

90

2020 TENNESSEE TITANS REGULAR SEASON DEFENSIVE STATISTICS TACKLES INTERCEPTIONS **SACKS FUMBLES** QBP **PLAYER** Solo **TFL** TD PD FF Tot Sk Yds Yds FR Yds Asst No Lg Vaccaro, Kenny 1.0 4.0 Butler, Malcolm 0.0 0.0 0.0 0.0 Brown, Jayon Evans, Rashaan 0.0 0.0 Byard, Kevin 0.0 0.0 Landry III, Harold 1.0 10.0 n Joseph, Johnathan 0.0 0.0 1.0 Simmons, Jeffery 6.0 Jackson, Chris 0.0 0.0 Jones, DaQuan 0.0 0.0 Fulton, Kristian 1.0 7.0 Clowney, Jadeveon 0.0 0.0 Hooker, Amani 0.0 0.0 Long Jr., David 0.0 0.0 Smith, Tye 0.0 0.0 Compton, Will 0.0 0.0 Crawford, Jack 20.0 n n 1.0 Murchison, Larrell 0.0 0.0 0.0 Correa, Kamalei 0.0 0.0 0.0 Dickerson, Matt Dzubnar, Nick 0.0 0.0 Kalu, Joshua 0.0 0.0 n Beasley Jr., Vic 0.0 0.0 Cruikshank, Dane 0.0 0.0 Λ 0.0 0.0 Λ Jackson, Adoree' 0.0 Mack, Isaiah 0.0 Milton, Chris 0.0 0.0 Roberson, Derick 0.0 0.0 Total 5.0 47.0

Week 6: Titans vs. Texans

TITANS SPECIA	L TEAMS STATISTICS
---------------	--------------------

	TACKLES			FUMI	BLES	В		
PLAYER	Tot	Solo	Asst	FF	FR	PAT	FG	PUNT
Dzubnar, Nick	3	2	1	0	0	0	0	0
Hooker, Amani	2	2	0	0	0	0	0	0
Kalu, Joshua	2	2	0	0	0	0	0	0
Milton, Chris	2	2	0	0	0	0	0	0
Long Jr., David	2	1	1	1	0	0	0	0
Perry, Senorise	1	1	0	0	0	0	0	0
Orr, Kareem	0	0	0	0	1	0	0	0
TEAM TOTALS:	12	10	2	1	1	0	0	0

MISCELLANEOUS STATISTICS

		TACKLE	FUMBLE		
PLAYER	Tot	Solo	Asst	FF	FR
Sambrailo, Ty	1	0	1	0	0
Westbrook-Ikhine, Nick	1	0	1	0	1
Tannehill, Ryan	0	0	0	0	1
TEAM TOTALS:	2	0	2	0	2

Legend:

Total Tackles Unassisted Tackles Asst.... Assisted Tackles Quarterback Sacks Yards Lost on Sack Yds QBP.... Quarterback Pressure Tackle for Loss Interceptions

Interception Return Yards TD Interceptions Return Touchdowns

PD Passes Defensed FF Forced Fumble FR Fumble Recoveries Yds Yards on Fumble Returns

4.3

4.4

3.5

1.0

0.0

4.1

4.7

Avg Long TD

29

14

8

1 0

0

29

44

2 1

0

0

3

6

Yds

293

83

46

1

0

423

802

No.

68

19

13

1

1

102

169

2020 HOUSTON TEXANS REGULAR SEASON STATISTICS

* RUSHING

Watson

Prosise

Fuller

TEAM OPPONENTS

Da. Johnson

Du. Johnson

WON 1, LOST 4		
09/10 L 20-34	at Kansas City	15,895
09/20 L 16-33	Baltimore	
09/27 L 21-28	at Pittsburgh	
10/04 L 23-31	Minnesota	12,102
10/11 W 30-14	Jacksonville	12,413
10/18	at Tennessee	
10/25	Green Bay	
11/08	at Jacksonville	
11/15	at Cleveland	
11/22	New England	
11/26	at Detroit	
12/06	Indianapolis	
12/13	at Chicago	
12/20	at Indianapolis	
12/27	Cincinnati	
01/03	Tennessee	
	HOU.	Opp.

01/03 Tennessee								
	Hou.	Opp.						
TOTAL FIRST DOWNS	96	122						
Rushing	23	49						
Passing	68	66						
Penalty	5	7						
3rd Down: Made/Att	20/53	33/73						
3rd Down Pct.	37.7	45.2						
4th Down: Made/Att	3/5	7/9						
4th Down Pct.	60.0	77.8						
POSSESSION AVG.	25:00	35:00						
TOTAL NET YARDS	1796	1937						
Avg. Per Game	359.2	387.4						
Total Plays	282	346						
Avg. Per Play	6.4	5.6						
NET YARDS RUSHING	423	802						
Avg. Per Game	84.6	160.4						
Total Rushes	102	169						
NET YARDS PASSING	1373	1135						
Avg. Per Game	274.6	227.0						
Sacked/Yards Lost	17/78	14/78						
Gross Yards	1451	1213						
Att./Completions	163/109	163/112						
Completion Pct.	66.9	68.7						
Had Intercepted	5	0						
PUNTS/AVERAGE	17/46.4	16/44.8						
NET PUNTING AVG.	17/42.9	16/39.2						
PENALTIES/YARDS	20/148	14/111						
FUMBLES/BALL LOST	5/2	3/2						
TOUCHDOWNS	12	16						
Rushing	3	6						
Passing	9	9						
Returns	0	1						
* SCORE BY PERIODS		Q3 Q4 OT PTS						
TEAM	14 40 1	13 43 0 110						

I appiling						_				
Returns					0		1			
* SCORE BY PE	RIODS		Q1	Q2	2 Q3	Q4	OT	PTS		
TEAM			14	4(13	43	0	110		
OPPONENTS			13	65	5 20	42	0	140		
* SCORING	TD-I	Ru-	Pa-I	Rt I	C-PAT	FC	3 S	PTS		
Fairbairn	0	0	0	0 1	11/11	9/10	0 (38		
Fuller	3	0	3	0			0	18		
Fells	2	0	2	0			0	12		
Da. Johnson	2	2	0	0			0	12		
Akins	1	0	1	0			0	6		
Cobb	1	0	1	0			0	6		
Cooks	1	0	1	0			0	6		
Stills	1	0	1	0			0	6		
Watson	1	1	0	0			0	6		
TEAM	12	3	9	0 1	11/11	9/10	0 (110		
OPPONENTS	16	6	9	1 1	L5/15	9/12	2 0	140		
2-Pt Conv: TM	0-1,	OP	P 1-	-1						

SACKS: Mercilus 3, Cunningham 2, J. Martin 2, Omenihu 2, Watt 2, P. Hall 1, C. Watkins 1, (group) 1, TM 14, OPP 17

55N)(24N,49N)

FUM/LOST: Watson 2/0, Carter 1/1, Coutee 1/1, Mercilus 1/0

* PASSING	Att	Cmp	Yds	Cmp%	Yds/Att	TD	TD%	Int	Int%	Long	Sack/	Lost	Rating
Watson	163	109	1451	66.9	8.90	9	5.5	5	3.1	44t	17/	78	100.5
TEAM	163	109	1451	66.9	8.90	9	5.5	5	3.1	44t	17/	78	100.5
OPPONENTS	163	112	1213	68.7	7.44	9	5.5	0	0.0	51	14/	78	108.8



OFFORENTS		Τ.	, ,	002	5	T./	77	U
* RECEIVING		N	ю.	Yds	3	Avg	Long	TD
Fuller		2	22	332	2 1	5.1	43	3
Cobb		1	.9	260) 1	3.7	34	1
Cooks		1	.8	299	9 1	6.6	38	1
Akins		1	. 4	168	3 1	2.0	26	1
Da. Johnson		1	.1	107	7	9.7	20	0
Fells			8	120) 1	5.0	44t	2
Stills			8	104	1 1	3.0	24t	1
Du. Johnson			4	32	2	8.0	15	0
Coutee			2	11	L	5.5	6	0
Carter			1	8	3	8.0	8	0
Gillaspia			1	6	5	6.0	6	0
Brown			1	4	1	4.0	4	0
TEAM		10	9	1451	L 1	3.3	44t	9
OPPONENTS		11	.2	1213	3 1	0.8	51	9
* INTERCEPTIONS		No	٠.	Yds	A	vg	Long	TD
TEAM		C)	0	-			0
OPPONENTS		5	,	104	20	.8	48	0
* PUNTING	No.	Yds	A	vg	Net	TB	In L	gВ
Anger	17						6 5	9 0
TEAM	17	788						9 0
OPPONENTS	16	716	44	.8	39.2	1	7 5	4 0
* PUNT RETURNS					ls		Long	TD
Carter		7	2	: 6	58	9.	7 19	0
Fuller		1	0		1	1.0) 1	0
TEAM		8	2		59	8.6		0
OPPONENTS		4	8	3	39	9.8	3 13	0
* KICKOFF RETURNS		No	٠.	Yds		vg 1	Long	TD
Carter		9)	191		. 2	29	0
TEAM		9)	191		. 2	29	0
OPPONENTS		10)	230	23	.0	40	0
* FIELD GOALS	1-1	9 20-	29	30-	-39	40-4	49 5	0+
Fairbairn	0/	0 2/	2		/ 3	3/	3 1	/ 2
TEAM	0/	0 2/	2	3 /	/ 3	3/	3 1	/ 2
OPPONENTS	1/	- ,		4,				/ 1
Fairbairn: (51N)(4	4G,3	5G,45	G)	() ([50G,	28G	,25G)	
(36G,33G,46G)								

OPP: (29G,19G)(32G,39G,47G,20G)(33G,26G)(31G,

REGULAR SEASON: THE LAST TIME THE TENNESSEE TITANS ...

GAMES WON

WON BY SCORING IN THE LAST TWO MINUTES OF REGULATION

By Titans—Stephen Gostkowski 55-yard FG (1:44 remaining) at Minnesota, 9/27/20 (W)

By Opponents—Stephen Hauschka 46-yard field goal (0:00 remaining), at Buffalo, 10/7/18 (L)

WON OVERTIME GAME

By Titans—Philadelphia 23, at Tennessee 26, 9/30/18 (W)

By Opponents—vs. Arizona 37, Tennessee 34, 12/15/13 (L)

WON BY 20 OR MORE POINTS

By Titans—Tennessee 42, vs. Buffalo 16, 10/13/20 (W)

By Opponents—at Indianapolis 38, Tennessee 10, 11/18/18 (L)

WON BY SHUTOUT

By Titans—Tennessee 17, at New York Giants 0, 12/16/18 (W)

By Opponents—at Denver 16, Tennessee 0, 10/13/19 (L)

TEAM SCORING

SCORED 50 POINTS

By Titans—Never in Titans era (since 1999)

By Oilers—Houston 58, vs. Cleveland 14, 12/9/90 (W)

By Opponents—at Houston 57, Tennessee 14, 10/1/17 (L)

SCORED 40 POINTS

By Titans—Tennessee 42, vs. Buffalo 16, 10/13/20 (W)

By Opponents—at Pittsburgh 40, Tennessee 17, 11/16/17 (L)

SCORED 20 POINTS IN A QUARTER

By Titans—28 points in third quarter, vs. Jacksonville, 11/24/19 (W)

By Opponents—21 points in third quarter, vs. New Orleans, 12/22/19 (L)

SCORED 30 POINTS IN A HALF

By Titans—35 points in second half, vs. Jacksonville, 11/24/19 (W)

By Opponents—30 points in first half, at Houston, 10/1/17 (L)

SCORED TOUCHDOWNS ON OFFENSE, DEFENSE AND SPECIAL TEAMS

By Titans—One rushing, two interception returns, two punt returns, vs. Jacksonville, 12/30/12 (W)

By Opponents—Four passing, one interception return, two punt returns, at Oakland, 9/29/02 (L)

SCORED A TOUCHDOWN ON FIRST OFFENSIVE POSSESSION

By Titans—A.J. Brown 16-yard reception, vs. Buffalo, 10/13/20 (W)

By Opponents—Duke Johnson 1-yard run, at Houston,12/29/19 (W)

TEAM YARDAGE TOTALS

500 TOTAL NET YARDS

By Titans—at Oakland (552 yards), 12/8/19 (W) By Opponents—vs. Kansas City (530 yards), 11/10/19 (W)

400 TOTAL NET YARDS

By Titans—at Minnesota (444 yards), 9/27/20 (W)

By Opponents—at Minnesota (464 yards), 9/27/20 (W)

TEAM DEFENSE

HELD OPPONENT WITHOUT A TOUCHDOWN

By Titans—Tennessee 17, at New York Giants 0, 12/16/18 (W)

By Opponents—at Denver 16, Tennessee 0, 10/13/19 (L)

HELD OPPONENT TO 200 OR FEWER NET YARDS OF OFFENSE

By Titans—at Miami (178 net yards), 10/8/17 (L)
By Opponents—vs. Baltimore (106 net yards), 10/14/18 (L)

HELD OPPONENT TO 50 OR FEWER YARDS RUSHING

By Titans—vs. L.A. Chargers (39 yards), 10/20/19 (W)

By Opponents—at Denver (39 yards), 10/13/19 (L)

HELD OPPONENT TO 100 OR FEWER NET YARDS PASSING

By Titans—at Miami (78 net yards), 10/8/17 (L) **By Opponents**—vs. Baltimore (51 net yards), 10/14/18 (L)

SEVEN OR MORE SACKS BY TEAM

By Titans—at Arizona (8 sacks), 12/10/17 (L)

By Opponents—at Denver (7 sacks), 10/13/19 (L)

SIX OR MORE SACKS BY TEAM

By Titans—at Arizona (8 sacks), 12/10/17 (L)

By Opponents—at Indianapolis (6 sacks), 12/1/19 (W)

FIVE OR MORE SACKS BY TEAM

By Titans—at Atlanta (5 sacks), 9/29/19 (W)

By Opponents—vs. New Orleans (5 sacks), 12/22/19 (L)

FORCED FIVE OR MORE OPPONENT TURNOVERS

By Titans—vs. N.Y. Jets (4 interceptions, 1 fumble), 12/17/12 (W)

By Opponents—at Houston (4 interceptions, 1 fumble), 10/1/17 (L)

FORCED FOUR OR MORE OPPONENT TURNOVERS

By Titans—vs. Tampa Bay (2 interceptions, 2 fumbles), 10/27/19 (W)

By Opponents—at Pittsburgh (4 interceptions), 11/16/17 (L)

SPECIAL TEAMS

KICKOFF RETURNED FOR TOUCHDOWN

By Titans—Darius Jennings (94 yards) at Miami, 9/9/18 (L)

By Opponents—Jakeem Grant (102 yards) at Miami, 9/9/18 (L)

OPENING KICKOFF RETURNED FOR TOUCHDOWN

By Titans—Derrick Mason (101 yards) at Cincinnati, 11/18/01 (W)

By Opponents—Josh Huff (107 yards) at Philadelphia, 11/23/14 (L)

PUNT RETURNED FOR TOUCHDOWN

By Titans—Darius Reynaud (twice—69 yards and 81 yards) vs. Jacksonville, 12/30/12 (W)

By Opponents—Jakeem Grant (74 yards) at Miami, 10/9/16 (W)

FIELD GOAL BLOCKED

By Titans—(two) Austin Johnson and Dane Cruikshank at Indianapolis (Adam Vinatieri), 12/1/19 (W)

By Opponents—Shelby Harris, at Denver (Stephen Gostkowski), 9/14/20 (W)

FIELD GOAL BLOCKED, RETURNED FOR TD

By Titans—Tye Smith (63 yards) at Indianapolis (Adam Vinatieri's FG blocked by Dane Cruikshank), 12/1/19 (W)

By Opponents—Rob Morris (68 yards) at Indianapolis (Gary Anderson's FG blocked by Montae Reagor), 12/5/04 (L)

PUNT BLOCKED

By Titans—Tim Shaw vs. Pittsburgh (Drew Butler), 10/11/12 (W)

By Opponents—Kevin Pierre-Louis vs. New York Jets (Brett Kern), 12/2/18 (W)

PUNT BLOCKED AND RETURNED FOR TD

By Titans—Jason McCourty vs. Indianapolis (Pat McAfee's punt blocked by Patrick Bailey and recovered in end zone by McCourty), 10/30/11 (W)

By Opponents—Mike Harris (19 yards) vs. Jacksonville (Brett Kern's punt blocked by Mike Harris), 12/30/12 (W)

FIVE FIELD GOALS

By Titans—Stephen Gostkowski (6) at Minnesota, 9/27/20 (W)

By Opponents—Jason Myers (5), vs. New York Jets, 12/2/18 (W)

FOUR FIELD GOALS

By Titans—Stephen Gostkowski (6) at Minnesota, 9/27/20 (W)

By Opponents—Harrison Butker, vs. Kansas City, 11/10/19 (W)

THREE FIELD GOALS

By Titans—Stephen Gostkowski (6) at Minnesota, 9/27/20 (W)

By Opponents—Harrison Butker (4), vs. Kansas City, 11/10/19 (W)

SUCCESSFUL ONSIDE KICK

By Titans—Rob Bironas kicks and Daimion Stafford recovers, vs. Arizona, 12/15/13 (L)

PLAYER NOTES

GAME PREVIEW

SIATISTICS

ROSTERS

REGULAR SEASON: THE LAST TIME THE TENNESSEE TITANS ...

By Opponents—Connar Barth kicks and Adrian Amos recovers, at Chicago, 11/27/16 (W)

MISSED PAT

By Titans—Stephen Gostkowski vs. Jacksonville, 9/20/20 (W)

By Opponents—Josh Lambo, vs. Jacksonville, 9/20/20 (W)

TWO-POINT CONVERSIONS

TWO-POINT CONVERSION MADE

By Titans—Ryan Tannehill (run) vs. Kansas City, 11/10/19 (W)

By Opponents—DJ Chark (pass from Nick Foles), vs. Jacksonville, 11/24/19 (W)

TWO-POINT CONVERSION FAILED

By Titans—at Minnesota (pass failed), 9/27/20 (W)

By Opponents—vs. Buffalo (pass failed), 10/13/20 (W)

INDIVIDUAL OFFENSIVE PERFORMANCES

INDIVIDUAL WITH 200 SCRIMMAGE YARDS

By Titans—Derrick Henry (211 yards) at Houston, 12/29/19 (W)

By Opponents—Todd Gurley (276 yards), vs. Los Angeles Rams, 12/24/17 (L)

RUSHING TOUCHDOWN AND RECEIVING TOUCHDOWN

By Titans—Derrick Henry (1 rushing, 1 receiving) at Carolina, 11/3/19 (L)

By Opponents—Christian McCaffrey (2 rushing, 1 receiving), at Carolina, 11/3/19 (L)

RUSHING TOUCHDOWN AND PASSING TOUCHDOWN

By Titans—Ryan Tannehill (3 passing, 1 rushing) vs. Buffalo, 10/13/20 (W)

By Opponents—Deshaun Watson (2 passing, 1 rushing), at Houston, 11/26/18 (L)

INDIVIDUAL RUSHING

200 YARDS RUSHING

By Titans—Derrick Henry (211 yards) at Houston, 12/29/19 (W)

By Opponents—Le'Veon Bell (204 yards) vs. Pittsburgh, 11/17/14 (L)

150 YARDS RUSHING

By Titans—Derrick Henry (211 yards) at Houston, 12/29/19 (W)

By Opponents—Dalvin Cook (181 yards), at Minnesota, 9/27/20 (W)

100 YARDS RUSHING

By Titans—Derrick Henry (119 yards) at Minnesota, 9/27/20 (W)

By Opponents—Dalvin Cook (181 yards), at Minnesota. 9/27/20 (W)

CONSECUTIVE 100-YARD RUSHING GAMES

By Titans— Derrick Henry (2) at Houston (211 yards), 12/29/19 (W); at Denver (116), 9/14/20 (W)

30 OR MORE CARRIES

By Titans—Derrick Henry (31 att) at Denver, 9/14/20 (W)

By Opponents—Melvin Gordon (32 carries) at San Diego, 11/6/16 (L)

RUSHING PLAY OF 80 OR MORE YARDS

By Titans—Derrick Henry (99 yards) vs. Jacksonville, 12/6/18 (W)

By Opponents—Lamar Miller (97 yards), at Houston, 11/26/18 (L)

RUSHING PLAY OF 50 OR MORE YARDS

By Titans—Derrick Henry (53 yards) at Houston, 12/29/19 (W)

By Opponents—Christian McCaffrey (58 yards), at Carolina, 11/3/19 (L)

THREE TOUCHDOWNS RUSHING

By Titans—Derrick Henry (3) at Houston, 12/29/19 (W)

By Opponents—Corey Dillon (4) at Cincinnati, 12/4/97 (L)

TWO TOUCHDOWNS RUSHING

By Titans—Derrick Henry (2) vs. Buffalo, 10/13/20 (W)

By Opponents—Alvin Kamara (2), vs. New Orleans, 12/22/19 (L)

INDIVIDUAL PASSING

400 YARDS PASSING

By Titans—Ryan Fitzpatrick (402 yards) vs. Arizona, 12/15/13 (L)

By Opponents—Patrick Mahomes (446 yards), vs. Kansas City, 11/10/19 (W)

300 YARDS PASSING

By Titans—Ryan Tannehill (321 yards) at Minnesota, 9/27/20 (W)

By Opponents—Gardner Minshew II (339 yards), vs. Jacksonville, 9/20/20 (W)

CONSECUTIVE 300-YARD PASSING GAMES

By Titans—Matt Hasselbeck vs. Baltimore (358 yards), 9/18/11 (W), vs. Denver (311 yards), 9/25/11 (W)

FIVE TOUCHDOWN PASSES

By Titans—Steve McNair vs. Jacksonville, 12/26/99 (W)

By Opponents—Blake Bortles vs. Jacksonville, 12/6/15 (W)

FOUR TOUCHDOWN PASSES

By Titans—Ryan Tannehill vs. Jacksonville, 9/20/20 (W)

By Opponents—Jared Goff, vs. Los Angeles Rams, 12/24/17 (L)

50 OR MORE PASS ATTEMPTS

By Titans—Zach Mettenberger (51 att) vs. Houston, 12/27/15 (L)

By Opponents—Patrick Mahomes (50 att), vs. Kansas City, 11/10/19 (W)

40 OR MORE PASS ATTEMPTS

By Titans—Ryan Tannehill (43 att) at Denver, 9/14/20 (W)

By Opponents—Josh Allen (41 att), vs. Buffalo, 10/13/20 (W)

30 OR MORE COMPLETIONS

By Titans—Marcus Mariota (30 comp) vs. Philadelphia, 9/30/18 (W)

By Opponents—Gardner Minshew (30 comp), vs. Jacksonville, 9/20/20 (W)

NO SACKS ALLOWED

By Titans—vs. Buffalo, 10/13/20 (W)

By Opponents—at Denver, 9/14/20 (W)

COMPLETION OF 80 OR MORE YARDS

By Titans—Ryan Tannehill (91 yards) at Oakland, 12/8/19 (W)

By Opponents—Jared Goff (80 yards), vs. Los Angeles Rams, 12/24/17 (L)

COMPLETION OF 50 OR MORE YARDS

By Titans—Ryan Tannehill (61 yards) vs. Minnesota, 9/27/20 (W)

By Opponents—Kirk Cousins (71 yards), at Minnesota, 9/27/20 (W)

INDIVIDUAL RECEIVING

200 YARDS RECEIVING

By Titans—Kenny Britt (225 yards) vs. Philadelphia, 10/24/10 (W)

By Opponents—DeAndre Hopkins (238 yards) at Houston, 11/30/14 (L)

150 YARDS RECEIVING

By Titans—A.J. Brown (153 yards) at Oakland, 12/8/19 (W)

By Opponents—Justin Jefferson (175 yards), at Minnesota, 9/27/20 (W)

100 YARDS RECEIVING

By Titans—Kalif Raymond (118 yards) at Minnesota, 9/27/20 (W)

By Opponents—Stefon Diggs (106 yards), vs. Buffalo, 10/13/20 (W)

CONSECUTIVE 100-YARD RECEIVING GAMES

By Titans—A.J. Brown at Oakland (153 yards), 12/8/19 (W), vs. Houston (114 yards), 12/15/19 (L)

10 OR MORE RECEPTIONS

By Titans—Delanie Walker (10 rec.) vs. Dallas, 9/14/14 (L)

By Opponents—Stefon Diggs (10 rec.), vs. Buffalo, 10/13/20 (W)

RECEPTION OF 80 OR MORE YARDS

By Titans—A.J. Brown (91 yards) at Oakland, 12/8/19 (W)

By Opponents—Todd Gurley (80 yards), vs. Los Angeles Rams, 12/24/17 (L)

REGULAR SEASON: THE LAST TIME THE TENNESSEE TITANS ...

RECEPTION OF 50 OR MORE YARDS

By Titans—Kalif Raymond (61 yards) at Minnesota, 9/27/20 (W)

By Opponents—Justin Jefferson (71 yards), at Minnesota, 9/27/20 (W)

THREE TOUCHDOWN RECEPTIONS

By Titans—Kenny Britt vs. Philadelphia, 10/24/10 (W)

By Opponents—Antonio Brown at Pittsburgh, 11/16/17 (L)

TWO TOUCHDOWN RECEPTIONS

By Titans—Jonnu Smith vs. Buffalo, 10/13/20 (W)

By Opponents—Jared Cook, vs. New Orleans, 12/22/19 (L)

COMBINED OFFENSIVE PERFORMANCES BY TEAMMATES

100-YARD RUSHER AND 100-YARD RECEIVER IN A GAME

By Titans—Derrick Henry (119 rush.) and Kalif Raymond (118 rec.) at Minnesota, 9/27/20 (W)

By Opponents—Dalvin Cook (181 rush.) and Justin Jefferson (175 rec.) at Minnesota, 9/27/20 (W)

By One Player (Opponent)—Todd Gurley (118 rush. and 158 receiving), vs. Los Angeles Rams, 12/24/17 (L)

100-YARD RUSHER, 100-YARD RECEIVER AND 300-YARD PASSER IN A GAME

By Titans—Derrick Henry (119 rush.), Kalif Raymond (118 rec.) and Ryan Tannehill (321 pass.) at Minnesota, 9/27/20 (W)

By Opponents—Todd Gurley (118 rush. and 158 rec.) and Jared Goff (301 pass.), vs. Los Angeles Rams, 12/24/17 (L)

300-YARD PASSER AND 100-YARD RECEIVER IN A GAME

By Titans— Ryan Tannehill (321 pass.) and Kalif Raymond (118 rec.) at Minnesota, 9/27/20 (W)

By Opponents—Jacoby Brissett (319 pass.), Zach Pascal (109 rec.), at Indianapolis, 12/1/19 (W)

100-YARD RUSHER AND 300-YARD PASSER IN A GAME

By Titans—Derrick Henry (119 rush.) and Ryan Tannehill (321 pass.) at Minnesota, 9/27/20 (W)

By Opponents— Gardner Minshew II (339 pass.) and James Robinson (102 rush.), vs. Jacksonville, 9/20/20 (W)

TWO 100-YARD RUSHERS IN A GAME

By Titans—Chris Johnson (125 yards) and LenDale White (106 yards) at Detroit, 11/27/08 (W)

By Opponents—Arian Foster (115 yards) and Ben Tate (104 yards) vs. Houston, 10/23/11 (L)

TWO 100-YARD RECEIVERS IN A GAME

By Titans—Justin Hunter (109 yards) and Kendall Wright (103 yards) at Oakland, 11/24/13 (W)

By Opponents—Zach Ertz (112 rec.) and Alshon Jeffery (105 rec.), vs. Philadelphia, 9/30/18 (W)

INDIVIDUAL DEFENSE

INTERCEPTION RETURNED FOR TOUCHDOWN

By Titans—Malcolm Butler (38 yards) at Cleveland, 9/8/19 (W)

By Opponents—Trumaine Johnson (31 yards), vs. New York Jets, 12/2/18 (W)

GAME PREVIEW

TEAM NOTES

PLAYER NOTES

FUMBLE RETURNED FOR TOUCHDOWN

By Titans—Jayon Brown (46 yards) at Oakland, 12/8/19 (W)

By Opponents—Yannick Ngakoue (67 yards) vs. Jacksonville, 12/31/17 (W)

SAFETY SCORED

By Titans—Browns quarterback Baker Mayfield sacked in end zone by Cameron Wake, at Cleveland, 9/8/19 (W)

By Opponents—Cameron Batson tackled in end zone vs. Jacksonville, 12/6/18 (W)

THREE INTERCEPTIONS

By Titans—Kevin Byard (3) at Cleveland, 10/22/17 (W)

By Opponents—Glover Quin (3) at Houston, 11/28/10 (L)

TWO INTERCEPTIONS

By Titans—Malcolm Butler (2) vs. Buffalo, 10/13/20 (W)

By Opponents—Reshad Jones at Miami, 9/9/18 (L)

THREE SACKS

By Titans—Jason Jones (3.5) vs. Pittsburgh, 12/21/08 (W)

By Opponents—Jordan Phillips, vs. Buffalo, 10/6/19 (L)

POSTSEASON: THE LAST TIME THE TENNESSEE TITANS ...

GAMES WON (PLAYOFFS)

WON BY SCORING IN THE LAST TWO MINUTES OF REGULATION

By Titans—Gary Anderson 46-yard field goal with 0:29 remaining, at Baltimore, 1/3/04 (W)

By Opponents—Matt Stover 43-yard field goal with 0:53 remaining, vs. Baltimore, 1/10/09 (L)

WON OVERTIME GAME

By Titans—Tennessee 34, vs. Pittsburgh 31, 1/11/03 (W)

By Opponents—at Buffalo 41, Houston 38, 1/3/93 (L)

WON BY 20 OR MORE POINTS

By Titans/Oilers—Never Happened

By Opponents—at New England 35, Tennessee 14, 1/13/18 (L)

WON BY SHUTOUT

By Titans/Oilers—Never Happened

By Opponents—Never Happened

TEAM SCORING (PLAYOFFS)

SCORED 50 POINTS

By Titans/Oilers—Never Happened

By Opponents—at Oakland 56, Houston 7, 12/21/69 (L)

SCORED 40 POINTS

By Titans/Oilers—Never Happened

By Opponents—at Oakland 41, Tennessee 24, 1/19/03 (L)

SCORED 20 POINTS IN A QUARTER

By Titans—Never in Titans era (since 1999)

By Oilers—21 points in second quarter, at Buffalo, 1/3/93 (L)

By Opponents—21 points in second quarter, at New England, 1/13/18 (L)

SCORED 30 POINTS IN A HALF

By Titans/Oilers—Never Happened

By Opponents—35 points in second half, at Buffalo, 1/3/93 (L)

SCORED TOUCHDOWNS ON OFFENSE DEFENSE AND SPECIAL TEAMS

By Titans/Oilers—Never Happened

By Opponents—Never Happened

SCORED A TOUCHDOWN ON FIRST OFFENSIVE POSSESSION

By Titans—Anthony Firkser 12-yard pass from Ryan Tannehill, at New England, 1/4/20 (W)

By Opponents—Bethel Johnson 41-yard pass from Tom Brady, at New England, 1/10/04 (L)

TEAM YARDAGE TOTALS (PLAYOFFS)

500 TOTAL NET YARDS

By Titans/Oilers—Never Happened

By Opponents—at Baltimore (530 yards), 1/11/20 (W)

400 TOTAL NET YARDS

By Titans—vs. Pittsburgh (430 yards), 1/11/03

By Opponents—at Kansas City (404 yards), 1/19/20 (L)

POSTSEASON: THE LAST TIME THE TENNESSEE TITANS ...

TEAM DEFENSE (PLAYOFFS)

HELD OPPONENT WITHOUT A TOUCHDOWN

By Titans—Never in Titans era (since 1999)

By Oilers—Houston 10, at San Diego 3, 12/24/61 (W)

By Opponents—at San Diego 17, Tennessee 6, 1/6/08 (L)

HELD OPPONENT TO 200 OR FEWER NET YARDS OF OFFENSE

By Titans—vs. Baltimore (134 net yards), 1/7/01 (L)

By Opponents—vs. Buffalo (194 net yards), 1/8/00 (W)

HELD OPPONENT TO 50 OR FEWER YARDS RUSHING

By Titans—vs. Baltimore (50 yards), 1/10/09 (L) By Opponents—vs. Kansas City (39 yards), 1/16/94 (L)

HELD OPPONENT TO 100 OR FEWER NET YARDS PASSING

By Titans—vs. Buffalo (97 net yards), 1/8/00 (W)

By Opponents—at Baltimore (83 net yards), 1/11/20 (W)

SEVEN OR MORE SACKS BY TEAM

By Titans/Oilers—Never Happened

By Opponents—at New England (8 sacks), 1/13/18 (L)

SPECIAL TEAMS (PLAYOFFS)

KICKOFF RETURNED FOR TOUCHDOWN

By Titans—Derrick Mason (80 yards) at Jacksonville, 1/23/00 (W)

By Opponents—Never Happened

RETURNED OPENING KICKOFF FOR TOUCHDOWN

By Titans/Oilers—Never Happened

By Opponents—Never Happened

PUNT RETURNED FOR TOUCHDOWN

By Titans/Oilers—Never Happened

By Opponents—Never Happened

FIELD GOAL BLOCKED

By Titans/Oilers—Never Happened

By Opponents—Richard Seymour at New England (Gary Anderson), 1/10/04 (L)

FIELD GOAL BLOCKED, RETURNED FOR TD

By Titans/Oilers—Never Happened

By Opponents—Anthony Mitchell (90 yards) vs. Baltimore (Al Del Greco's FG blocked by Keith Washington), 1/7/01 (L)

PUNT BLOCKED

By Titans—Chris Coleman vs. Baltimore (Kyle Richardson, twice), 1/7/01 (L)

By Opponents—Jerry Olsavsky vs. Pittsburgh (Greg Montgomery), 12/31/89 (L)

PUNT BLOCKED AND RETURNED FOR TD

By Titans/Oilers—Never Happened

By Opponents—Never Happened

FIVE FIELD GOALS

By Titans/Oilers—Never Happened

By Opponents—Never Happened

FOUR FIELD GOALS

By Titans—Al Del Greco at Indianapolis, 1/16/00 (W)

By Opponents—Gary Anderson (OT) vs. Pittsburgh, 12/31/89 (L)

THREE FIELD GOALS

By Titans—Al Del Greco (4) at Indianapolis, 1/16/00 (W)

By Opponents—Jeff Reed vs. Pittsburgh, 1/11/03 (W)

MISSED PAT (KICK)

By Titans/Oilers—Never Happened

By Opponents—David Treadwell (Wide Left) at Denver, 1/4/92 (L)

TWO-POINT CONVERSIONS (PLAYOFFS)

TWO-POINT CONVERSION MADE

By Titans/Oilers—Never Happened

By Opponents—Plaxico Burress (pass from Hines Ward) vs. Pittsburgh, 1/11/03 (W)

TWO-POINT CONVERSION FAILED

By Titans—at New England (run failed), 1/4/20 (W)

By Opponents—at Baltimore (pass failed), 1/11/20 (W)

INDIVIDUAL OFFENSIVE PERFORMANCES (PLAYOFFS)

INDIVIDUAL WITH 200 SCRIMMAGE YARDS

By Titans—Derrick Henry (202 yards) at Baltimore, 1/11/20 (W)

By Opponents—Never Happened

RUSHING TOUCHDOWN AND RECEIVING TOUCHDOWN

By Titans—Never in Titans era (since 1999)

By Oilers—Allen Pinkett at Cleveland, 12/24/88 (W)

By Opponents—James White at New England, 1/13/18 (L)

RUSHING TOUCHDOWN AND PASSING TOUCHDOWN

By Titans—Ryan Tannehill at Baltimore, 1/11/20 (W)

By Opponents—Patrick Mahomes at Kansas City, 1/19/20 (L)

INDIVIDUAL RUSHING (PLAYOFFS)

200 YARDS RUSHING

By Titans/Oilers—Never Happened

By Opponents—Never Happened

150 YARDS RUSHING

By Titans—Derrick Henry (195 yards) at Baltimore, 1/11/20 (W)

By Opponents—Paul Lowe (165 yards) vs. Los Angeles Chargers, 1/1/61 (W)

100 YARDS RUSHING

By Titans—Derrick Henry (195 yards) at Baltimore, 1/11/20 (W)

By Opponents—Fred Taylor (110 yards) at Jacksonville, 1/23/00 (W)

CONSECUTIVE 100-YARD RUSHING GAMES

By Titans—Derrick Henry at New England (182 yards), 1/4/20 (W), at Baltimore (195 yards), 1/11/20 (W)

30 OR MORE CARRIES

By Titans—Derrick Henry (30) at Baltimore, 1/11/20 (W)

By Opponents—Never Happened

RUSHING PLAY OF 80 OR MORE YARDS

By Titans/Oilers—Never Happened

By Opponents—Never Happened

RUSHING PLAY OF 50 OR MORE YARDS

By Titans—Derrick Henry (66 yards) at Baltimore, 1/11/20 (W)

By Opponents—Never Happened

THREE TOUCHDOWNS RUSHING

By Titans/Oilers—Never Happened

By Opponents—Never Happened

TWO TOUCHDOWNS RUSHING

By Titans—Steve McNair at Oakland, 1/19/03

By Opponents—Antowain Smith vs. Buffalo, 1/8/00 (W)

INDIVIDUAL PASSING (PLAYOFFS)

400 YARDS PASSING

By Titans/Oilers—Never Happened

By Opponents—Kurt Warner (414 yards) vs. St. Louis, 1/30/00 (L)

300 YARDS PASSING

By Titans—Steve McNair (338 yards) vs. Pittsburgh, 1/11/03 (W)

By Opponents—Lamar Jackson (365 yards), at Baltimore, 1/11/20 (W)

CONSECUTIVE 300-YARD PASSING GAMES Playoffs:

By Titans/Oilers—Never Happened

POSTSEASON: THE LAST TIME THE TENNESSEE TITANS ...

FIVE TOUCHDOWN PASSES

By Titans/Oilers—Never Happened

By Opponents-Daryle Lamonica (6) at Oakland, 12/21/69 (L)

FOUR TOUCHDOWN PASSES

By Titans—Never in Titans era (since 1999)

By Oilers—Warren Moon at Buffalo. 1/3/93 (L)

By Opponents—Frank Reich at Buffalo. 1/3/93

50 OR MORE PASS ATTEMPTS

By Titans—Never in Titans era (since 1999)

By Oilers-Warren Moon (50 att) at Buffalo,

By Opponents-Lamar Jackson (59 att), at Baltimore, 1/11/20 (W)

40 OR MORE PASS ATTEMPTS

By Titans—Kerry Collins (42 att) vs. Baltimore, 1/10/09 (L)

By Opponents-Lamar Jackson (59 att), at Baltimore, 1/11/20 (W)

30 OR MORE COMPLETIONS

By Titans—Never in Titans era (since 1999)

By Oilers— Warren Moon (32 comp) vs. Kansas City, 1/16/94 (L)

By Opponents-Lamar Jackson (31 comp), at Baltimore, 1/11/20 (W)

NO SACKS ALLOWED

By Titans—at Baltimore, 1/3/04 (W)

By Opponents—at New England, 1/4/20 (W)

COMPLETION OF 80 OR MORE YARDS

By Titans/Oilers—Never Happened

By Opponents—Never Happened

COMPLETION OF 50 OR MORE YARDS

By Titans—Never in Titans era (since 1999)

By Oilers- Dan Pastorini (71 yards) at New England, 12/31/78 (L)

By Opponents-Patrick Mahomes (60 yards), at Kansas City, 1/19/20 (L)

INDIVIDUAL RECEIVING (PLAYOFFS)

200 YARDS RECEIVING

By Titans/Oilers—Never Happened

By Opponents—Never Happened

150 YARDS RECEIVING

By Titans/Oilers—Never Happened

By Opponents—Isaac Bruce (162 yards) vs. St. Louis, 1/30/00 (L)

100 YARDS RECEIVING

By Titans-Justin Gage (135 yards) vs. Baltimore, 1/10/09 (L)

By Opponents-Sammy Watkins (114 yards), at Kansas City, 1/19/20 (L)

CONSECUTIVE 100-YARD RECEIVING GAMES

By Titans—Never in Titans era (since 1999)

By Oilers—Ernest Givins at Denver (111 yards), 1/4/92 (L), at Buffalo (117 yards), 1/3/93 (L)

10 OR MORE RECEPTIONS

By Titans-Justin Gage (11 rec.) vs. Baltimore, 1/10/09 (L)

By Opponents-Danny Amendola (11 rec.) at New England, 1/13/18 (L)

RECEPTION OF 80 OR MORE YARDS

By Titans/Oilers—Never Happened

By Opponents—Never Happened

RECEPTION OF 50 OR MORE YARDS

By Titans—Never in Titans era (since 1999)

By Oilers- Ken Burrough (71 yards) at New England, 12/31/78 (L)

By Opponents-Sammy Watkins (60 yards), at Kansas City, 1/19/20 (L)

THREE TOUCHDOWN RECEPTIONS

By Titans/Oilers—Never Happened

By Opponents—Andre Reed at Buffalo, 1/3/93

TWO TOUCHDOWN RECEPTIONS

By Titans/Oilers—Corey Davis at New England, 1/13/18 (L)

By Opponents-Tyreek Hill, at Kansas City, 1/19/20 (L)

COMBINED OFFENSIVE PERFORMANCES BY **TEAMMATES (PLAYOFFS)**

100-YARD RUSHER AND 100-YARD RECEIVER **IN A GAME**

By Titans/Oilers—Never Happened

By Opponents—Lamar Jackson (143 rush.) and Marquis Brown (126 rec.), at Baltimore, 1/11/20 (W)

100-YARD RUSHER, 100-YARD RECEIVER AND 300-YARD PASSER IN A GAME

By Titans/Oilers—Never Happened

By Opponents-Lamar Jackson (143 rush.), Lamar Jackson (365 pass.) and Marquis Brown (126 rec.), at Baltimore, 1/11/20 (W)

300-YARD PASSER AND 100-YARD RECEIVER IN A GAME

By Titans—Steve McNair (338 pass.) and Frank Wycheck (123 rec.) vs. Pittsburgh, 1/11/03 (W)

By Opponents—Lamar Jackson (365 pass.) and Marquis Brown (126 rec.), at Baltimore, 1/11/20 (W)

100-YARD RUSHER AND 300-YARD PASSER IN A GAME

By Titans/Oilers—Never Happened

By Opponents-Lamar Jackson (143 rush. and 365 pass.), at Baltimore, 1/11/20 (W)

TWO 100-YARD RUSHERS IN A GAME

By Titans/Oilers—Never Happened

By Opponents—Hewritt Dixon (144 vards) and Pete Banaszak (116 yards) at Oakland, 12/31/67

TWO 100-YARD RECEIVERS IN A GAME

By Titans—Never in Titans era (since 1999)

By Oilers-Mike Barber (112 yards) and Ken Burrough (103 yards) at Miami, 12/24/78 (W)

By Opponents—Chris Chambers (121 yards) and Vincent Jackson (114 yards) at San Diego, 1/6/08 (L)

INDIVIDUAL DEFENSE (PLAYOFFS)

INTERCEPTION RETURNED FOR TOUCHDOWN

By Titans-Logan Ryan (9 yards) at New England, 1/4/20 (W)

By Opponents-Will Demps (56 yards), at Baltimore, 1/3/04 (W)

FUMBLE RETURNED FOR TOUCHDOWN

By Titans/Oilers—Never Happened

By Opponents—Never Happened

SAFETY SCORED

By Titans-Josh Evans and Jason Fisk (sacked Mark Brunell), at Jacksonville, 1/23/00 (W)

By Opponents- Dan Pastorini ran out of the End Zone, at Miami, 12/24/78 (W)

THREE INTERCEPTIONS

By Titans—Never in Titans era (since 1999)

By Oilers-Vernon Perry (4*) at San Diego, 12/29/79 (W)

By Opponents—Never Happened

TWO INTERCEPTIONS

By Titans—Never in Titans era (since 1999)

By Oilers-Bubba McDowell vs. N.Y. Jets, 12/29/91 (W)

By Opponents-Johnny Robinson vs. Dallas Texans, 12/23/62 (L)

THREE SACKS

By Titans—Never in Titans era (since 1999)

By Oilers-Andy Dorris vs. Denver, 12/23/79 (W)

By Opponents-Willie McGinest at New England, 1/10/04 (L)

TennesseeTitans.com/Media

LAST TIME IN A SEASON THE TITANS ...

TEAM OFFENSE

Ranked 1st in Overall Offense — 1990

Ranked 1st in Rushing Offense — 1967 (AFL)

 ${\bf Ranked~1st~in~Passing~Offense} - 1992$

TEAM DEFENSE

Ranked 1st in Overall Defense — 2000

Ranked 1st in Rushing Defense - 2003

Ranked 1st in Passing Defense — 2000

GAMES WON (REGULAR SEASON)

10 Wins — 2008 (13-3)

11 Wins — 2008 (13-3) **12 Wins** — 2008 (13-3) **13 Wins** — 2008 (13-3)

ADVANCED IN PLAYOFFS

Wild Card Round — 2019

Divisional Round — 2019

Conference Championship — 2019

Super Bowl — 1999

RUSHING

1,000 Yards — **Derrick Henry** (1,540), 2019

1,500 Yards — **Derrick Henry** (1,540), 2019 **2,000 Yards** — Chris Johnson (2,006), 2009

300 Attempts — Derrick Henry (303), 2019

400 Attempts — Eddie George (403), 2000

10 Touchdowns — Derrick Henry (16), 2019

15 Touchdowns — Derrick Henry (16), 2019

PASSING

3,000 Yards — Marcus Mariota (3,232), 2017

3,500 Yards — Matt Hasselbeck (3,571), 2011

4,000 Yards — Warren Moon (4,690), 1991

400 Attempts — Marcus Mariota (453), 2017

500 Attempts — Matt Hasselbeck (518), 2011

600 Attempts — Warren Moon (655), 1991

20 Touchdowns — Ryan Tannehill (22), 2019

30 Touchdowns — Warren Moon (33), 1990

90.0 Passer Rating — Ryan Tannehill (117.5), 2019

100.0 Passer Rating — Ryan Tannehill (117.5), 2019

RECEIVING

80 Receptions — Delanie Walker (94), 2015

90 Receptions — Delanie Walker (94), 2015

100 Receptions — Haywood Jeffires (100), 1991

1,000 Yards — **A.J. Brown** (1,051), 2019

1,500 Yards — Charlie Hennigan (1,546), 1964

10 Touchdowns — Drew Bennett (11), 2004

15 Touchdowns — Bill Groman (17), 1961

SCORING

100 Points — Derrick Henry (108), 2019

110 Points — Ryan Succop (136), 2017

120 Points — Ryan Succop (136), 2017

130 Points — Ryan Succop (136), 2017

30 Field Goals — Ryan Succop (35), 2017

35 Field Goals — Ryan Succop (35), 2017

10 Touchdowns — Derrick Henry (18), 2019

15 Touchdowns — Derrick Henry (18), 2019

DEFENSE

7 Interceptions — Kevin Byard (8), 2017

8 Interceptions — Kevin Byard (8), 2017

9 Interceptions — Mike Reinfeldt (12), 1979

10 Interceptions — Mike Reinfeldt (12), 1979

10 Sacks — Brian Orakpo (10.5), 2016 12 Sacks — Jason Babin (12.5), 2010 14 Sacks — Jevon Kearse (14.5), 1999

150 Tackles — Wesley Woodyard (172), 2017

175 Tackles — Keith Bulluck (180), 2002

200 Tackles — Gregg Bingham (212), 1980

TITANS RECORDS AT A GLANCE

Team record holders in major statistical categories

SCORING

Points (Game) — 30 by Billy Cannon (5 TDs) at N.Y. Titans, 12/10/61

Points (Season) — 136 by Al Del Greco, 1998; by Ryan Succop, 2017

Points (Career) — 1,060 by Al Del Greco, 1991-00

Touchdowns (Game) — 5 by Billy Cannon at N.Y. Titans, 12/10/61

Touchdowns (Season) — 19 by Earl Campbell, 1979 Touchdowns (Career) — 74 by Eddie George, 1996-03

Field Goals (Game) — 8 by Rob Bironas at Hou., 10/21/07

Field Goals (Season) — 36 by Al Del Greco, 1998

Field Goals (Career) — 246 by Al Del Greco, 1991-00

RUSHING

Rushing Yards (Game) — 238 by Derrick Henry vs. Jax, 12/6/18

Rushing Yards (Season) — 2,006 by Chris Johnson, 2009

Rushing Yards (Career) — 10,009 by Eddie George, 1996-03

Rushing Touchdowns (Game) — 4 by Earl Campbell vs. Mia., 11/20/78;

Lorenzo White vs. Cle., 12/9/90; Derrick Henry vs. Jax, 12/6/18

Rushing Touchdowns (Season) — 19 by Earl Campbell, 1979

Rushing Touchdowns (Career) — 73 by Earl Campbell, 1978-84

PASSING

Passing Yards (Game) — 527 by Warren Moon at K.C., 12/16/90

Passing Yards (Season) — 4,690 by Warren Moon, 1991

Passing Yards (Career) — 33,685 by Warren Moon, 1984-93

Passing Touchdowns (Game) — 7 by George Blanda vs. N.Y. Titans, 11/19/61

Passing Touchdowns (Season) — 36 by George Blanda, 1961

Passing Touchdowns (Career) — 196 by Warren Moon, 1984-93

Passer Rating (Game) — 158.3 by Chris Chandler at Cin., 9/24/95

Passer Rating (Season) — 117.5 by Ryan Tannehill, 2019 Passer Rating (Career) — 90.5 by Marcus Mariota, 2015-19

RECEIVING

Receptions (Game) — 13 (three times, last by Drew Bennett at Oak., (12/19/04)

Receptions (Season) — 101 by Charlie Hennigan, 1964

Receptions (Career) — 542 by Ernest Givins, 1986-94

Receiving Yards (Game) — 272 by Charlie Hennigan at Bos., 10/13/61

Receiving Yards (Season) — 1,746 by Charlie Hennigan, 1961

Receiving Yards (Career) — 7,935 by Ernest Givins, 1986-94
Receiving Touchdowns (Game) — 3 (17 times, last by Kenny Britt vs.

Phi.. 10/24/10)

Receiving Touchdowns (Season) — 17 by Bill Groman, 1961

Receiving Touchdowns (Career) — 51 by Charlie Hennigan, 1960-66

PUNTING

Punts (Game) — 11 (twice by Rich Camarillo, last at Pit., 12/3/95)

Punts (Season) — 96 by Rich Camarillo, 1994

Punts (Career) — 861 by Craig Hentrich, 1998-09

PUNT RETURNS

Punt Return Yards (Game) — 160 by Darius Reynaud vs. Jax., 12/30/12

Punt Return Average (Season) — 15.4 by Billy Johnson, 1977

Punt Return Average (Career) — 13.2 by Billy Johnson, 1974-80

KICKOFF RETURNS

Kickoff Return Yards (Game) — 240 by Bobby Jancik at Oak.,

Kickoff Return Average (Season) — 31.7 by Darius Jennings, 2018 Kickoff Return Average (Career) — 26.5 by Bobby Jancik, 1962-67

INTERCEPTIONS

Interceptions (Game) — 3 (nine times, last by Kevin Byard at Cle.,

Interceptions (Season) — 12 by Freddy Glick, 1963; by Mike Reinfeldt, 1979

Interceptions (Career) — 45 by Jim Norton, 1960-68

SACKS Sacks (Game) — 4 (five times, last by William Fuller vs. Pit., 11/28/93)

Sacks (Season) — 17 by Elvin Bethea, 1973

Sacks (Career) - 105 by Elvin Bethea, 1968-83

Part				T	ENN	ESSI	EE T	ITAN	IS 2	020	PAI	RTICI	PAT	ION	CHA	ART					
Blasts Darkers PS PS PS PS PS PS PS P																		ı			
Selson, Cameron, PS						Hou	Pit	@Cin	Chi	Ind	@Bal	@Ind	Cle	@Jax	Det	@GB	@Hou				
Seasony J. V. V. A A P P	,																				
Blaingaine, North																					
Server Anno P																				0	
P P P P P P P P P P P P P P P P P P P			X	PS	R/PSC														0	0	0
Brown A.J MR A A P																		ı		•	
Strown, Jayon																					
Revent Pricesson X P S X X																					
Bullet Makesom. CB CB CB CB																		ı			
Systems FS FS FS FS FS FS FS F																					
Closeney, Jadeveen O.L.B O.L.B O.L.B O. D. Compton, Nill P P P P A O. D. O. D. Compton, Nill P P P P A O. D. O. D. Compton, Nill P P P P A O. D. O. D. D. Compton, Nill P P P P A O. D.																		ı		-	
Corregion, Will P P P P P P P P Careford, Jack P P P P P P P P P																		ı			
Correal Kamalel P P P R 3 0 0 1	• •																	ı			
Careford, Jack. P DE DE DE DE DE DE DE				P														ı			
Davis I, Jamail PS X X X Davis Corespond PS			DE	DE	DE													4	3	0	0
Davis, Crorey. WR WR WR RF (C) January, Same Brown, WR WR WR RF (C) Jointenan, Mart. P RG RG RG RG Jointenan, Mart. P P LA P Jointenan, Mart. P P P P P P Jointenan, Mart. P P P P P P P P Jointenan, Mart. P P P P P P P P P P P P P P P P P P P	Cruikshank, Dane.	IR	IR	IR	IR													0	0	0	0
Davis, Nale RG	Davis II, Jamal	PS																		0	
Discherson, Matt. P P IA P P Discherson, Matt. P P Discherson, Matt. P P Discherson, Matt. P P Discherson, Matt. P P P Discherson, Matt. Discherson, Discherson, Matt. Discherson, Matt. Discherson, Discherson, Discherson, Matt. Discherson, Discherson, Matt. Discherson,																		ı			
Douglas, Jamil A A P P Dughter, Jamil A A A P P A A A D Dughter, Jamil A A A D Dughter, Jamil A A A D Dughter, Jamil A Dughter,																					
Dispute Part Part	,																			-	
Evens, Barrynton . IA IA P P P Evens, Rasham ILB	0 ,																				
Evens, Rashaman ILB ILB 4 4 0 0 0 Fintesse, Anthony P P P TE 4 1 0 0 0 Fintesse, Anthony P P P TE 4 1 0 0 0 0 Fintesse, Anthony P P P TE 4 1 0 0 0 0 0 0 0 0 0 0 0 0 0 0 0 0 0 0																				-	
Firkser, Arthorny. P P P P TE Foreman, D'Ontal X X X PS P O 0 0 0 0 0 0 0 0 0 0 0 0 0 0 0 0 0 0																		ı			
Foreman, D'Onfa. X X X X PS (Tutton, Kristan P P P P P P P P P P P P P P P P P P P																		_			
Fulton, Kristlan P P P P IA Socialistowski, Stephen P P P P P S P P 4 0 0 0 0 Henry, Derrick RB RB RB RB RB																		ı		-	
Sostlowski, Stephen	,																				
Holister, Cody			Р	Р	Р													4	0	0	0
Hooker, Amani	Henry, Derrick	RB	RB	RB	RB													4	4	0	0
Hudson, Tommy,	Hollister, Cody	P	PS	PS	Р													2	0	0	0
Humphries, Adam. P P WR R/C Roberts Robert	,																	ı		0	
Jackson, Adoree R																				-	
Jackson, Chris DB P JA CB Jackson, Chris . DB P JA CB Jackson, Chris . DB P JA CB Jackson . The Jackson . C C C C C Jackson . Jackson . C C C C C Jackson . Jackson . C C C C C Jackson . Jackson																		ı			
Jones, Ben																		-			
Jones DaGuan																					
Joseph, Johnsthan																		ı			
Cally Joshus P P P P P P P P P	,																	ı			
Kelly Dennis																					
Kemp, Brandon																					
Kern, Brett.																		ı			
Lewan, Taylor. LT LT LT LT LT LT LT L	Kern, Brett	P	Р	Р	Р													4	0	0	0
Long Jr., David	Landry III, Harold .	OLB	OLB	OLB	OLB													4	4	0	0
Mabin, Greg																		_			
Mack, Isalañ P IA P P McCann, Tucker PS PS PS PS McKinney, Anthony R/O R/O R/O R/O 0 0 McKinney, Anthony P P P P 4 0 0 McKinney, Anthony P P P P 4 0 0 0 McKinney, Daniel P P P P 4 0 <td>•</td> <td></td> <td>· ·</td> <td></td> <td>-</td> <td></td>	•																	· ·		-	
McCann, Tucker PS PS PS PS PS PS PS P																				-	
McKinney Anthony R/O R/O																					
McNichols, Jeremy. P P P P P D D D D D D D D D D D D D D																		1 -	-		
Milton, Chris P P P P P P P P P P Number 1					P																
Muryer, Daniel P P P P P P A 3 0 0 1 Murchison, Larrell IA P P P P P P 1 0 0 0 1 0																		ı			
Orr, Kareem PS PS PS P Overton, Matt X X X PS Perry, Senorise P P IR IR Pruitt, MyCole TE P P RIR Quessenberry, David PS PS PS P 1 0 0 Ray, Wyatt PS PS PS PS N 1 0 0 Raymond, Kalif P PS PS PS N 0				P																	
Overton, Matt	Murchison, Larrell.	IA	Р	Р	Р													3	0	0	1
Perry, Senorise P P IR IR 2 0 0 0 Pruitt, MyCole TE P P RIC 3 1 0 0 Quessenberry, David PS PS PS P 1 0	Orr, Kareem	PS																			
Pruitf, MyColeTE P P R/C Quessenberry, David. PS PS PS PS Ray, Wyatt	,																			-	
Quessenberry, David. PS PS PS PS PS PS PS Ray, Wyatt PS																					
Ray, Wyatt																		ı			
Raymond, Kalif																					
Roberson, Derick IA IA<																		_			
Rogers, Chester																		ı		-	
Saffold III, RodgerLG LG LG LG LG LG LG LG O O Sambrailo, Ty																					
Sambrailo, Ty P P P P P P O O O Siemian, Trevor PS PS PS PS PS O																					
Siemian, Trevor																		ı			
Skipper, Tuzar. X PS PS PS PS N 0			PS	PS														0		0	
Skipper, Tuzar. X PS PS PS PS NB PS PS PS NB NB <td>,</td> <td></td> <td>0</td> <td></td>	,																			0	
Smith, Kobe PS PS X X Smith, Maurice X PS X PS Smith, Maurice X PS X PS Smith, Tye P P P P Q 0 0 0 0 Smith, Tye P P P P P P 0	Skipper, Tuzar	X																0	0	0	
Smith, Maurice X PS X PS Smith, Tye P P P P Q 0 0 0 0 Smith, Tye PS PS <td< td=""><td>,</td><td></td><td></td><td></td><td></td><td></td><td></td><td></td><td></td><td></td><td></td><td></td><td></td><td></td><td></td><td></td><td></td><td>ı</td><td></td><td></td><td></td></td<>	,																	ı			
Smith, Tye																		_			
Swaim, Geoff IA IA IA TE Tannehill, Ryan QB QB QB QB Tart, Teair PS PS PS PS Vaccaro, Kenny SS SS SS SS SS Westbrook-lkhine, NicklA P P P A A A 0 0 0 1 Wilson, Isaiah R/C R/C R/C R/C R/C 0 0 0 0 Woodside, Logan DNP DNP DNP DNP DNP DNP 0 0 0 0																					
Tannehill, RyanQB QB <																		ı			
Tart, Teair PS	,																	I '			
Vaccaro, Kenny SS SS SS SS SS SS Westbrook-Ikhine, NickIA P P P P 3 0 0 1 Wilson, Isaiah R/C R/C R/C R/C 0 0 0 0 Woodside, Logan DNP DNP DNP DNP DNP 0 0 4 0																		ı			
Westbrook-Ikhine, NickIA P P P P Wilson, Isaiah R/C R/C R/C R/C 0 0 0 Woodside, Logan DNP DNP DNP DNP DNP 0 4 0										-											
Wilson, Isaiah R/C R/C R/C R/C 0 0 0 0 Woodside, Logan DNP DNP DNP DNP DNP DNP 0 4 0																					
Woodside, Logan DNP DNP DNP DNP DNP DNP																					
						1				1				1				•			

August 26

August 19

August 20

August 22

2020 TRANSACTIONS

	TENNESSEE TITANS 2
January 20	Signed DE AMANI BLEDSOE, RB DALYN DAWKINS, LB NIGEL
•	HARRIS, TE PARKER HESSE, C DANIEL MUNYER, CB KAREEM
	ORR, OL DAVID QUESSENBERRY, WR TREVION THOMPSON, RB SHAUN WILSON and QB LOGAN WOODSIDE to future contracts
January 21	Signed OLB JOSH SMITH to a future contract
January 23	Signed CB KENNETH DURDEN to a future contract
January 30	Hired ANTHONY MIDGET as secondary coach
February 3	Signed TE COLE HERDMAN to a future contract
February 6	Hired JIM HASLETT as inside linebackers coach; elevated RYAN
	CROW to assistant special teams coach, MATT EDWARDS to defensive assistant and SCOTT BOOKER to safeties coach
February 24	Hired ZAK KUHR as defensive quality control
March 11	Terminated vested veteran CB CHRIS MILTON
March 12	Signed free agent CB CHRIS MILTON; terminated vested veterans RB DION LEWIS and OLB CAMERON WAKE
March 13	Terminated vested veteran K RYAN SUCCOP; terminated vested veteran TE DELANIE WALKER with failed physical
March 16	Designated RB DERRICK HENRY as the Franchise Player
March 19	Traded DT JURRELL CASEY to the Denver Broncos for their 2020 seventh-round selection (237th overall)
March 21	Signed unrestricted free agent T DENNIS KELLY
March 24	Signed unrestricted free agent TE MYCOLE PRUITT
March 25	Signed free agent T TY SAMBRAILO
March 26	Signed unrestricted free agent LB NICK DZUBNAR
March 31	Signed unrestricted free agent OLB VIC BEASLEY JR.
April 2	Signed RB DERRICK HENRY as the Franchise Player
April 8	Signed unrestricted free agent DL JACK CRAWFORD
April 10 April 17	Signed unrestricted free agent OLB KAMALEI CORREA Signed free agent OL AVERY GENNESY
April 21	Signed unrestricted free agent CB TYE SMITH
April 23	Drafted T ISAIAH WILSON (first round, 29th overall)
April 24	Drafted CB KRISTIAN FULTON (second round, 61st overall) and RB DARRYNTON EVANS (third round, 93rd overall)
April 25	Drafted DL LARRELL MURCHISON (fifth round, 174th overall) and QB COLE McDONALD (seventh round, 224th overall); traded a 2020 seventh-round pick (237th overall) to the Kansas City Chiefs for their
	2021 sixth-round pick; drafted DB CHRIS JACKSON (seventh round,
April 29	243rd overall) Signed free agent G ZAC KERIN
April 30	Signed free agent 8 SENORISE PERRY
May 1	Signed free agent DB IBRAHEIM CAMPBELL
May 6	Signed free agent CB JOHNATHAN JOSEPH
May 7	Signed the following undrafted free agents: C AARON BREWER, LB
	CALE GARRETT, TE TOMMY HUDSON, LB KHAYLAN KEARSE- THOMAS, T BRANDON KEMP, WR MASON KINSEY, K TUCKER McCANN, T ANTHONY McKINNEY, RB CAMERON SCARLETT, NT
	KOBE SMITH, DT TEAIR TART, WR NICK WESTBROOK-IKHINE, WR KRISTIAN WILKERSON and WR KYLE WILLIAMS
May 27	Signed fifth-round choice DL LARRELL MURCHISON and seventh- round choice DB CHRIS JACKSON
June 22	Signed seventh-round choice QB COLE McDONALD
July 22 July 26	Signed third-round choice RB DARRYNTON EVANS Terminated vested veteran G ZAC KERIN; waived DE AMANI
·, _ ·	BLEDSOE, LB NIGEL HARRIS, TE COLE HERDMAN and WR TREVION THOMPSON; waived RB SHAUN WILSON non-football injury
July 28	Signed second-round choice CB KRISTIAN FULTON; terminated vested veteran OLB JORDAN WILLIAMS; placed LB JAYON BROWN and WR COREY DAVIS on physically unable to perform; placed OLB VIC BEASLEY JR. on reserve/did not report; placed T ANTHONY McKINNEY on reserve/voluntary opt-out; placed T ISAIAH WILSON on reserve/COVID-19
August 3	Signed first-round choice T ISAIAH WILSON; activated T ISAIAH WILSON off reserve/COVID-19; signed free agent G ZAC KERIN
August 5	Moved LB JAYON BROWN from physically unable to perform to active roster
August 7	Activated OLB VIC BEASLEY JR. from reserve/did not report; placed DL JACK CRAWFORD on reserve/COVID-19
August 10	Placed OLB VIC BEASLEY IP, on pon-football injury: waived injured
August 11	Placed OLB VIC BEASLEY JR. on non-football injury; waived injured OLB REGGIE GILBERT
August 16	Signed free agent OLB WYATT RAY
August 16 August 17	Signed free agent OLB JAMAL DAVIS II Moved WR COREY DAVIS from physically unable to perform to active
August 10	Waived DR DALYN DAWKINS TE DARKED HESSE OR COLE

Waived RB DALYN DAWKINS, TE PARKER HESSE, QB COLE

McDONALD and WR KYLE WILLIAMS; signed free agents WR

KRISHAWN HOGAN, RB MARCUS MARSHALL, QB TREVOR

Activated OLB JOSH SMITH off reserve/COVID-19; waived OLB

Activated DL JACK CRAWFORD off reserve/COVID-19

SIEMIAN and TE GEOFF SWAIM

JOSH SMITH

October 14

	0
August 27	Signed free agent LB WILL COMPTON
September 2	Waived OL AVERY GENNESY; signed free agent DB DOUG
	MIDDLETON
September 3	Waived K GREG JOSEPH; signed free agent K STEPHEN
0	GOSTKOWSKI
September 5	Activated OLB VIC BEASLEY JR. from non-football injury; terminated vested veterans DB IBRAHEIM CAMPBELL, G ZAC KERIN, DB
	· · · · · · · · · · · · · · · · · · ·
	DOUG MIDDLETON, CB CHRIS MILTON, RB SENORISE PERRY,
	QB TREVOR SIEMIAN and CB TYE SMITH; waived OLB JAMAL
	DAVIS II, WR RASHARD DAVIS, CB KENNETH DURDEN, LB CALE
	GARRETT, WR KRISHAWN HOGAN, TE TOMMY HUDSON, DT
	JOEY IVIE, T BRANDON KEMP, WR MASON KINSEY, RB MARCUS
	MARSHALL, K TUCKER McCANN, RB JEREMY McNICHOLS, CB KAREEM ORR, T DAVID QUESSENBERRY, OLB WYATT RAY, NT
	KOBE SMITH, DT TEAIR TART, OLB D'ANDRE WALKER, WR NICK
	WESTBROOK-IKHINE and WR KRISTIAN WILKERSON
September 6	Signed OLB JAMAL DAVIS II, TE TOMMY HUDSON, T BRANDON
September 0	KEMP, K TUCKER McCANN, RB JEREMY McNICHOLS, CB
	KAREEM ORR, T DAVID QUESSENBERRY, OLB WYATT RAY, QB
	TREVOR SIEMIAN, NT KOBE SMITH, CB TYE SMITH, DT TEAIR
	TART and WR NICK WESTBROOK-IKHINE to the practice squad;
	placed DB DANE CRUIKSHANK on injured reserve; placed T ISAIAH
	WILSON on reserve/COVID-19; signed free agents CB CHRIS
	MILTON and RB SENORISE PERRY
September 7	Waived WR CAMERON BATSON
September 8	Signed free agent OLB JADEVEON CLOWNEY; signed DB CHRIS
	MILLER to the practice squad; waived OLB REGGIE GILBERT from
	reserve/injured with an injury settlement
September 9	Signed WR CAMERON BATSON and LB MALIK JEFFERSON to the
	practice squad
September 13	Released LB MALIK JEFFERSON and DB CHRIS MILLER from the
	practice squad; signed LB DAREN BATES to the practice squad
September 14	Placed CB ADOREE' JACKSON on injured reserve; signed CB TYE
	SMITH from the practice squad to the active roster; activated RB
	JEREMY McNICHOLS and WR NICK WESTBROOK-IKHINE from
	the practice squad to the active roster standard elevation
September 15	Waived WR CODY HOLLISTER; released OLB JAMAL DAVIS II from
•	the practice squad; signed OLB TUZAR SKIPPER to the practice
	squad
September 16	Signed WR NICK WESTBROOK-IKHINE from the practice squad to
-	the active roster
September 17	Signed WR CODY HOLLISTER, DB PICASSO NELSON and DB
	MAURICE SMITH to the practice squad
September 19	Activated WR CAMERON BATSON and RB JEREMY McNICHOLS
	from the practice squad to the active roster standard elevation
September 21	Released DB PICASSO NELSON, DB MAURICE SMITH and NT
	KOBE SMITH from the practice squad; signed CB BREON BORDERS,
	CB GREG MABIN and WR CHESTER ROGERS to the practice squad
	OB CITED INVESTIGATION OF THE PROGRESS EQUAL
September 23	Placed RB SENORISE PERRY on injured reserve; signed RB JEREMY
September 23	
September 23 September 24	Placed RB SENORISE PERRY on injured reserve; signed RB JEREMY
·	Placed RB SENORISE PERRY on injured reserve; signed RB JEREMY McNICHOLS from the practice squad to the active roster
September 24	Placed RB SENORISE PERRY on injured reserve; signed RB JEREMY McNICHOLS from the practice squad to the active roster Placed CB GREG MABIN on practice squad reserve/COVID-19
September 24	Placed RB SENORISE PERRY on injured reserve; signed RB JEREMY McNICHOLS from the practice squad to the active roster Placed CB GREG MABIN on practice squad reserve/COVID-19 Activated WR CAMERON BATSON from the practice squad to the
September 24 September 26	Placed RB SENORISE PERRY on injured reserve; signed RB JEREMY McNICHOLS from the practice squad to the active roster Placed CB GREG MABIN on practice squad reserve/COVID-19 Activated WR CAMERON BATSON from the practice squad to the active roster standard elevation Placed LS BEAU BRINKLEY and DL DAQUAN JONES on reserve/COVID-19; placed TE TOMMY HUDSON on practice squad reserve/
September 24 September 26	Placed RB SENORISE PERRY on injured reserve; signed RB JEREMY McNICHOLS from the practice squad to the active roster Placed CB GREG MABIN on practice squad reserve/COVID-19 Activated WR CAMERON BATSON from the practice squad to the active roster standard elevation Placed LS BEAU BRINKLEY and DL DAQUAN JONES on reserve/COVID-19; placed TE TOMMY HUDSON on practice squad reserve/COVID-19; signed RB D'ONTA FOREMAN and DB MAURICE SMITH
September 24 September 26	Placed RB SENORISE PERRY on injured reserve; signed RB JEREMY McNICHOLS from the practice squad to the active roster Placed CB GREG MABIN on practice squad reserve/COVID-19 Activated WR CAMERON BATSON from the practice squad to the active roster standard elevation Placed LS BEAU BRINKLEY and DL DAQUAN JONES on reserve/COVID-19; placed TE TOMMY HUDSON on practice squad reserve/
September 24 September 26	Placed RB SENORISE PERRY on injured reserve; signed RB JEREMY McNICHOLS from the practice squad to the active roster Placed CB GREG MABIN on practice squad reserve/COVID-19 Activated WR CAMERON BATSON from the practice squad to the active roster standard elevation Placed LS BEAU BRINKLEY and DL DAQUAN JONES on reserve/COVID-19; placed TE TOMMY HUDSON on practice squad reserve/COVID-19; signed RB D'ONTA FOREMAN and DB MAURICE SMITH
September 24 September 26 September 29	Placed RB SENORISE PERRY on injured reserve; signed RB JEREMY McNICHOLS from the practice squad to the active roster Placed CB GREG MABIN on practice squad reserve/COVID-19 Activated WR CAMERON BATSON from the practice squad to the active roster standard elevation Placed LS BEAU BRINKLEY and DL DAQUAN JONES on reserve/COVID-19; placed TE TOMMY HUDSON on practice squad reserve/COVID-19; signed RB D'ONTA FOREMAN and DB MAURICE SMITH to the practice squad
September 24 September 26 September 29 September 30	Placed RB SENORISE PERRY on injured reserve; signed RB JEREMY McNICHOLS from the practice squad to the active roster Placed CB GREG MABIN on practice squad reserve/COVID-19 Activated WR CAMERON BATSON from the practice squad to the active roster standard elevation Placed LS BEAU BRINKLEY and DL DAQUAN JONES on reserve/COVID-19; placed TE TOMMY HUDSON on practice squad reserve/COVID-19; signed RB D'ONTA FOREMAN and DB MAURICE SMITH to the practice squad Placed OLB KAMALEI CORREA on reserve/COVID-19
September 24 September 26 September 29 September 30 October 1	Placed RB SENORISE PERRY on injured reserve; signed RB JEREMY McNICHOLS from the practice squad to the active roster Placed CB GREG MABIN on practice squad reserve/COVID-19 Activated WR CAMERON BATSON from the practice squad to the active roster standard elevation Placed LS BEAU BRINKLEY and DL DAQUAN JONES on reserve/COVID-19; placed TE TOMMY HUDSON on practice squad reserve/COVID-19; signed RB D'ONTA FOREMAN and DB MAURICE SMITH to the practice squad Placed OLB KAMALEI CORREA on reserve/COVID-19 Placed CB KRISTIAN FULTON on reserve/COVID-19
September 24 September 26 September 29 September 30 October 1	Placed RB SENORISE PERRY on injured reserve; signed RB JEREMY McNICHOLS from the practice squad to the active roster Placed CB GREG MABIN on practice squad reserve/COVID-19 Activated WR CAMERON BATSON from the practice squad to the active roster standard elevation Placed LS BEAU BRINKLEY and DL DAQUAN JONES on reserve/COVID-19; placed TE TOMMY HUDSON on practice squad reserve/COVID-19; signed RB D'ONTA FOREMAN and DB MAURICE SMITH to the practice squad Placed OLB KAMALEI CORREA on reserve/COVID-19 Placed CB KRISTIAN FULTON on reserve/COVID-19; placed WR
September 24 September 26 September 29 September 30 October 1 October 2	Placed RB SENORISE PERRY on injured reserve; signed RB JEREMY McNICHOLS from the practice squad to the active roster Placed CB GREG MABIN on practice squad reserve/COVID-19 Activated WR CAMERON BATSON from the practice squad to the active roster standard elevation Placed LS BEAU BRINKLEY and DL DAQUAN JONES on reserve/COVID-19; placed TE TOMMY HUDSON on practice squad reserve/COVID-19; signed RB D'ONTA FOREMAN and DB MAURICE SMITH to the practice squad Placed OLB KAMALEI CORREA on reserve/COVID-19 Placed CB KRISTIAN FULTON on reserve/COVID-19 Placed WR ADAM HUMPHRIES on reserve/COVID-19; placed WR CAMERON BATSON on practice squad reserve/COVID-19
September 24 September 26 September 29 September 30 October 1 October 2 October 3	Placed RB SENORISE PERRY on injured reserve; signed RB JEREMY McNICHOLS from the practice squad to the active roster Placed CB GREG MABIN on practice squad reserve/COVID-19 Activated WR CAMERON BATSON from the practice squad to the active roster standard elevation Placed LS BEAU BRINKLEY and DL DAQUAN JONES on reserve/COVID-19; placed TE TOMMY HUDSON on practice squad reserve/COVID-19; signed RB D'ONTA FOREMAN and DB MAURICE SMITH to the practice squad Placed OLB KAMALEI CORREA on reserve/COVID-19 Placed CB KRISTIAN FULTON on reserve/COVID-19 Placed WR ADAM HUMPHRIES on reserve/COVID-19; placed WR CAMERON BATSON on practice squad reserve/COVID-19
September 24 September 26 September 29 September 30 October 1 October 2 October 3 October 5	Placed RB SENORISE PERRY on injured reserve; signed RB JEREMY McNICHOLS from the practice squad to the active roster Placed CB GREG MABIN on practice squad reserve/COVID-19 Activated WR CAMERON BATSON from the practice squad to the active roster standard elevation Placed LS BEAU BRINKLEY and DL DAQUAN JONES on reserve/COVID-19; placed TE TOMMY HUDSON on practice squad reserve/COVID-19; signed RB D'ONTA FOREMAN and DB MAURICE SMITH to the practice squad Placed OLB KAMALEI CORREA on reserve/COVID-19 Placed GB KRISTIAN FULTON on reserve/COVID-19; placed WR ADAM HUMPHRIES on reserve/COVID-19; placed WR CAMERON BATSON on practice squad reserve/COVID-19 Placed DT JEFFERY SIMMONS on reserve/COVID-19 Placed FB/RB KHARI BLASINGAME on reserve/COVID-19
September 24 September 26 September 29 September 30 October 1 October 2 October 3 October 5 October 7	Placed RB SENORISE PERRY on injured reserve; signed RB JEREMY McNICHOLS from the practice squad to the active roster Placed CB GREG MABIN on practice squad reserve/COVID-19 Activated WR CAMERON BATSON from the practice squad to the active roster standard elevation Placed LS BEAU BRINKLEY and DL DAQUAN JONES on reserve/COVID-19; placed TE TOMMY HUDSON on practice squad reserve/COVID-19; signed RB D'ONTA FOREMAN and DB MAURICE SMITH to the practice squad Placed OLB KAMALEI CORREA on reserve/COVID-19 Placed CB KRISTIAN FULTON on reserve/COVID-19 Placed WR ADAM HUMPHRIES on reserve/COVID-19 Placed DT JEFFERY SIMMONS on reserve/COVID-19 Placed TB/RB KHARI BLASINGAME on reserve/COVID-19
September 24 September 26 September 29 September 30 October 1 October 2 October 3 October 5 October 7	Placed RB SENORISE PERRY on injured reserve; signed RB JEREMY McNICHOLS from the practice squad to the active roster Placed CB GREG MABIN on practice squad reserve/COVID-19 Activated WR CAMERON BATSON from the practice squad to the active roster standard elevation Placed LS BEAU BRINKLEY and DL DAQUAN JONES on reserve/COVID-19; placed TE TOMMY HUDSON on practice squad reserve/COVID-19; signed RB D'ONTA FOREMAN and DB MAURICE SMITH to the practice squad Placed OLB KAMALEI CORREA on reserve/COVID-19 Placed CB KRISTIAN FULTON on reserve/COVID-19; placed WR CAMERON BATSON on practice squad reserve/COVID-19 Placed TD JEFFERY SIMMONS on reserve/COVID-19 Placed FB/RB KHARI BLASINGAME on reserve/COVID-19 Placed WR COREY DAVIS on reserve/COVID-19 Placed TE MYCOLE PRUITT on reserve/COVID-19; placed CB
September 24 September 26 September 29 September 30 October 1 October 2 October 3 October 5 October 7	Placed RB SENORISE PERRY on injured reserve; signed RB JEREMY McNICHOLS from the practice squad to the active roster Placed CB GREG MABIN on practice squad reserve/COVID-19 Activated WR CAMERON BATSON from the practice squad to the active roster standard elevation Placed LS BEAU BRINKLEY and DL DAQUAN JONES on reserve/COVID-19; placed TE TOMMY HUDSON on practice squad reserve/COVID-19; signed RB D'ONTA FOREMAN and DB MAURICE SMITH to the practice squad Placed OLB KAMALEI CORREA on reserve/COVID-19 Placed CB KRISTIAN FULTON on reserve/COVID-19 Placed WR ADAM HUMPHRIES on reserve/COVID-19 Placed WR ADAM HUMPHRIES on reserve/COVID-19 Placed DT JEFFERY SIMMONS on reserve/COVID-19 Placed FB/RB KHARI BLASINGAME on reserve/COVID-19 Placed WR COREY DAVIS on reserve/COVID-19 Placed TE MYCOLE PRUITT on reserve/COVID-19; placed CB BREON BORDERS on practice squad reserve/COVID-19; placed TE TOMMY HUDSON on practice squad/suspended Activated T ISAIAH WILSON from reserve/COVID-19 with an
September 24 September 26 September 29 September 30 October 1 October 2 October 3 October 5 October 7 October 8	Placed RB SENORISE PERRY on injured reserve; signed RB JEREMY McNICHOLS from the practice squad to the active roster Placed CB GREG MABIN on practice squad reserve/COVID-19 Activated WR CAMERON BATSON from the practice squad to the active roster standard elevation Placed LS BEAU BRINKLEY and DL DAQUAN JONES on reserve/COVID-19; placed TE TOMMY HUDSON on practice squad reserve/COVID-19; signed RB D'ONTA FOREMAN and DB MAURICE SMITH to the practice squad Placed OLB KAMALEI CORREA on reserve/COVID-19 Placed CB KRISTIAN FULTON on reserve/COVID-19; placed WR CAMERON BATSON on practice squad reserve/COVID-19 Placed DT JEFFERY SIMMONS on reserve/COVID-19 Placed FB/RB KHARI BLASINGAME on reserve/COVID-19 Placed WR COREY DAVIS on reserve/COVID-19 Placed TE MYCOLE PRUITT on reserve/COVID-19; placed CB BREON BORDERS on practice squad reserve/COVID-19; placed TE TOMMY HUDSON on practice squad reserve/COVID-19; placed TE TOMMY HUDSON on practice squad reserve/COVID-19 with an exemption; restored CB GREG MABIN to the practice squad from
September 24 September 26 September 29 September 30 October 1 October 2 October 3 October 5 October 7 October 8 October 10	Placed RB SENORISE PERRY on injured reserve; signed RB JEREMY McNICHOLS from the practice squad to the active roster Placed CB GREG MABIN on practice squad reserve/COVID-19 Activated WR CAMERON BATSON from the practice squad to the active roster standard elevation Placed LS BEAU BRINKLEY and DL DAQUAN JONES on reserve/COVID-19; placed TE TOMMY HUDSON on practice squad reserve/COVID-19; signed RB D'ONTA FOREMAN and DB MAURICE SMITH to the practice squad Placed OLB KAMALEI CORREA on reserve/COVID-19 Placed GB KRISTIAN FULTON on reserve/COVID-19; placed WR ADAM HUMPHRIES on reserve/COVID-19; placed WR CAMERON BATSON on practice squad reserve/COVID-19 Placed DT JEFFERY SIMMONS on reserve/COVID-19 Placed FB/RB KHARI BLASINGAME on reserve/COVID-19 Placed WR COREY DAVIS on reserve/COVID-19 Placed TE MYCOLE PRUITT on reserve/COVID-19; placed CB BREON BORDERS on practice squad reserve/COVID-19; placed TE TOMMY HUDSON on practice squad reserve/COVID-19 with an exemption; restored CB GREG MABIN to the practice squad from practice squad reserve/COVID-19
September 24 September 26 September 29 September 30 October 1 October 2 October 3 October 5 October 7 October 8	Placed RB SENORISE PERRY on injured reserve; signed RB JEREMY McNICHOLS from the practice squad to the active roster Placed CB GREG MABIN on practice squad reserve/COVID-19 Activated WR CAMERON BATSON from the practice squad to the active roster standard elevation Placed LS BEAU BRINKLEY and DL DAQUAN JONES on reserve/COVID-19; placed TE TOMMY HUDSON on practice squad reserve/COVID-19; signed RB D'ONTA FOREMAN and DB MAURICE SMITH to the practice squad Placed OLB KAMALEI CORREA on reserve/COVID-19 Placed GB KRISTIAN FULTON on reserve/COVID-19; placed WR CAMERON BATSON on practice squad reserve/COVID-19 Placed TJ JEFFERY SIMMONS on reserve/COVID-19 Placed TB MYCOLE PRUITT on reserve/COVID-19; placed CB BREON BORDERS on practice squad reserve/COVID-19; placed TE TOMMY HUDSON on practice squad reserve/COVID-19; placed TE TOMMY HUDSON on practice squad reserve/COVID-19; placed TE TOMMY HUDSON on practice squad reserve/COVID-19 with an exemption; restored CB GREG MABIN to the practice squad from practice squad reserve/COVID-19 Activated LS BEAU BRINKLEY and DL DAQUAN JONES from
September 24 September 26 September 29 September 30 October 1 October 2 October 3 October 5 October 7 October 8 October 10 October 11	Placed RB SENORISE PERRY on injured reserve; signed RB JEREMY McNICHOLS from the practice squad to the active roster Placed CB GREG MABIN on practice squad reserve/COVID-19 Activated WR CAMERON BATSON from the practice squad to the active roster standard elevation Placed LS BEAU BRINKLEY and DL DAQUAN JONES on reserve/COVID-19; placed TE TOMMY HUDSON on practice squad reserve/COVID-19; signed RB D'ONTA FOREMAN and DB MAURICE SMITH to the practice squad Placed OLB KAMALEI CORREA on reserve/COVID-19 Placed GB KRISTIAN FULTON on reserve/COVID-19; placed WR CAMERON BATSON on practice squad reserve/COVID-19 Placed TJ JEFFERY SIMMONS on reserve/COVID-19 Placed TB MYCOLE PRUITT on reserve/COVID-19; placed CB BREON BORDERS on practice squad reserve/COVID-19; placed TE TOMMY HUDSON on practice squad reserve/COVID-19; placed TE TOMMY HUDSON on practice squad reserve/COVID-19 with an exemption; restored CB GREG MABIN to the practice squad from practice squad reserve/COVID-19 Activated LS BEAU BRINKLEY and DL DaQUAN JONES from reserve/COVID-19
September 24 September 26 September 29 September 30 October 1 October 2 October 3 October 5 October 7 October 8 October 10 October 11	Placed RB SENORISE PERRY on injured reserve; signed RB JEREMY McNICHOLS from the practice squad to the active roster Placed CB GREG MABIN on practice squad reserve/COVID-19 Activated WR CAMERON BATSON from the practice squad to the active roster standard elevation Placed LS BEAU BRINKLEY and DL DAQUAN JONES on reserve/COVID-19; placed TE TOMMY HUDSON on practice squad reserve/COVID-19; signed RB D'ONTA FOREMAN and DB MAURICE SMITH to the practice squad Placed OLB KAMALEI CORREA on reserve/COVID-19 Placed CB KRISTIAN FULTON on reserve/COVID-19 Placed WR ADAM HUMPHRIES on reserve/COVID-19 Placed DT JEFFERY SIMMONS on reserve/COVID-19 Placed TJ JEFFERY SIMMONS on reserve/COVID-19 Placed FB/RB KHARI BLASINGAME on reserve/COVID-19 Placed TE MYCOLE PRUITT on reserve/COVID-19; placed CB BREON BORDERS on practice squad reserve/COVID-19; placed TE TOMMY HUDSON on practice squad/suspended Activated T ISAIAH WILSON from reserve/COVID-19 with an exemption; restored CB GREG MABIN to the practice squad from practice squad reserve/COVID-19 Signed LS MATT OVERTON to the practice squad
September 24 September 26 September 29 September 30 October 1 October 2 October 3 October 5 October 7 October 8 October 10 October 11	Placed RB SENORISE PERRY on injured reserve; signed RB JEREMY McNICHOLS from the practice squad to the active roster Placed CB GREG MABIN on practice squad reserve/COVID-19 Activated WR CAMERON BATSON from the practice squad to the active roster standard elevation Placed LS BEAU BRINKLEY and DL DAQUAN JONES on reserve/COVID-19; placed TE TOMMY HUDSON on practice squad reserve/COVID-19; signed RB D'ONTA FOREMAN and DB MAURICE SMITH to the practice squad Placed OLB KAMALEI CORREA on reserve/COVID-19 Placed CB KRISTIAN FULTON on reserve/COVID-19 Placed WR ADAM HUMPHRIES on reserve/COVID-19 Placed DT JEFFERY SIMMONS on reserve/COVID-19 Placed DT JEFFERY SIMMONS on reserve/COVID-19 Placed FB/RB KHARI BLASINGAME on reserve/COVID-19 Placed TE MYCOLE PRUITT on reserve/COVID-19; placed CB BREON BORDERS on practice squad reserve/COVID-19; placed TE TOMMY HUDSON on practice squad/suspended Activated T ISAIAH WILSON from reserve/COVID-19 with an exemption; restored CB GREG MABIN to the practice squad from practice squad reserve/COVID-19 Activated LS BEAU BRINKLEY and DL DaQUAN JONES from reserve/COVID-19
September 24 September 26 September 29 September 30 October 1 October 2 October 3 October 5 October 7 October 8 October 10 October 11	Placed RB SENORISE PERRY on injured reserve; signed RB JEREMY McNICHOLS from the practice squad to the active roster Placed CB GREG MABIN on practice squad reserve/COVID-19 Activated WR CAMERON BATSON from the practice squad to the active roster standard elevation Placed LS BEAU BRINKLEY and DL DAQUAN JONES on reserve/COVID-19; placed TE TOMMY HUDSON on practice squad reserve/COVID-19; signed RB D'ONTA FOREMAN and DB MAURICE SMITH to the practice squad Placed OLB KAMALEI CORREA on reserve/COVID-19 Placed CB KRISTIAN FULTON on reserve/COVID-19 Placed WR ADAM HUMPHRIES on reserve/COVID-19 Placed DT JEFFERY SIMMONS on reserve/COVID-19 Placed TJ JEFFERY SIMMONS on reserve/COVID-19 Placed FB/RB KHARI BLASINGAME on reserve/COVID-19 Placed TE MYCOLE PRUITT on reserve/COVID-19; placed CB BREON BORDERS on practice squad reserve/COVID-19; placed TE TOMMY HUDSON on practice squad/suspended Activated T ISAIAH WILSON from reserve/COVID-19 with an exemption; restored CB GREG MABIN to the practice squad from practice squad reserve/COVID-19 Signed LS MATT OVERTON to the practice squad

Waived LB KHAYLAN KEARSE-THOMAS and RB CAMERON

from the practice squad to the active roster COVID-19 replacement

Activated WR ADAM HUMPHRIES from reserve/COVID-19; restored

WR CAMERON BATSON to the practice squad from practice squad

reserve/COVID-19; traded OLB KAMALEI CORREA and a 2021

seventh-round draft choice to the Jacksonville Jaguars in exchange for

a 2021 sixth-round draft choice

SCARLETT; signed free agent RB JEREMY McNICHOLS

TENNESSEE TITANS UNOFFICIAL DEPTH CHART

OFFENSE

WR	14	Kalif Raymond	<u>15</u>	Nick Westbrook-Ikhine		
TE	81	Jonnu Smith	86	Anthony Firkser	87	Geoff Swaim
LT	77	Taylor Lewan	70	Ty Sambrailo		
LG	76	Rodger Saffold III	52	Daniel Munyer		
С	60	Ben Jones	62	Aaron Brewer		
RG	64	Nate Davis	75	Jamil Douglas		
RT	71	Dennis Kelly	79	Isaiah Wilson		
WR	10	Adam Humphries				
WR	11	A.J. Brown				
QB	17	Ryan Tannehill	5	Logan Woodside		
RB	22	Derrick Henry	32	Darrynton Evans	28	Jeremy McNichols

DEFENSE

DE	94	Jack Crawford	<u>91</u>	Larrell Murchison		
NT	90	DaQuan Jones	92	Matt Dickerson		
DT	97	Isaiah Mack				
OLB	99	Jadeveon Clowney	44	Vic Beasley Jr.	50	Derick Roberson
ILB	54	Rashaan Evans	53	Will Compton	49	Nick Dzubnar
ILB	55	Jayon Brown	51	David Long Jr.		
OLB	58	Harold Landry III				
СВ	33	Johnathan Joseph	<u>35</u>	Chris Jackson	23	Tye Smith
SS	24	Kenny Vaccaro	46	Joshua Kalu		
FS	31	Kevin Byard	37	Amani Hooker		
СВ	21	Malcolm Butler	<u>26</u>	Kristian Fulton	30	Chris Milton

SPECIAL TEAMS

K	3	Stephen Gostkowski	6	Brett Kern		
KO	3	Stephen Gostkowski	6	Brett Kern		
Р	6	Brett Kern	3	Stephen Gostkowski		
Н	6	Brett Kern	17	Ryan Tannehill		
PR	14	Kalif Raymond				
KOR	14	Kalif Raymond	<u>32</u>	Darrynton Evans		
LS	48	Beau Brinkley	60	Ben Jones	86	Anthony Firkser

As of Oct. 14, 2020

Rookies are underlined

TITANS PRONUNCIATION GUIDE

Kevin BYARD (BY-urd); JAMIL Douglas (juh-MILL); Nick DZUBNAR (duh-ZOOB-nar); Anthony FIRKSER (FERK-sir); Stephen GOSTKOWSKI (gost-COW-ski); DAQUAN Jones (day-QUAN); Joshua KALU (kuh-LOO); Taylor LEWAN (leh-WAHN); TY SAMBRAILO (sam-BRY-low); JONNU Smith (JAH-new); Ryan TANNEHILL (TAN-uh-hill); Nick Westbrook-IKHINE (uh-KEEN-uh)

TENNESSEE TITANS ROSTER BY EXPERIENCE **6TH YEAR 3RD YEAR ROOKIE DRAFT PICKS 15TH YEAR** Vic Beasley Jr. Stephen Gostkowski Κ OLB Dane Cruikshank (IR) DB **Darrynton Evans** CB Johnathan Joseph CB Nick Dzubnar LB Matt Dickerson DE RB Kristian Fulton WR Jamil Douglas Adam Humphries G Chris Jackson DB 13TH YEAR Larrell Murchison Senorise Perry (IR) RB Rashaan Evans LB DL Brett Kern Р Ty Sambrailo Anthony Firkser Isaiah Wilson TE Т Т Geoff Swaim ΤE Harold Landry III OLB 11TH YEAR **Daniel Munyer ROOKIE FREE AGENTS** WR Kalif Raymond Rodger Saffold III G **5TH YEAR** Aaron Brewer Kevin Byard S Anthony McKinney (R/Opt-Out) T **9TH YEAR** Derrick Henry RB **2ND YEAR** Nick Westbrook-Ikhine WR Beau Brinkley LS Chris Milton СВ Khari Blasingame (R/COVID) FB/RB Jack Crawford DL MyCole Pruitt (R/COVID) TE A.J. Brown WR As of Oct. 14, 2020 Ben Jones С Tye Smith CB Nate Davis OL Dennis Kelly Т Amani Hooker DB Ryan Tannehill QB **4TH YEAR** Joshua Kalu DB David Long Jr. LB LB Jayon Brown **8TH YEAR** Corey Davis (R/COVID) WR Isaiah Mack DT Kenny Vaccaro S Adoree' Jackson (IR) CB Derick Roberson OLB Jeffery Simmons (R/COVID) DT Jonnu Smith ΤE **7TH YEAR** Malcolm Butler CB **1ST YEAR** Jadeveon Clowney OLB Jeremy McNichols RB Will Compton LB Logan Woodside QB DaQuan Jones DL Taylor Lewan Τ

Week 6: Titans vs. Texans

TENNIESSE:	PITANO BOOTED B	/ DDAET BOILING
	TITANS ROSTER B	Y IIDAEL DIIIMIL
	IIIANJ NUJIEN D	I DNALL NOUND

ROUND 4

ROUND 1		
Player	Pos.	Year
Isaiah Wilson	T	2020
Jeffery Simmons (R/COVID)	DT	2019
Rashaan Evans	LB	2018
Corey Davis (R/COVID)	WR	2017
Adoree' Jackson (IR)	CB	2017
Vic Beasley Jr.	OLB	2015 (Atl)
Jadeveon Clowney	OLB	2014 (Hou)
Taylor Lewan	Т	2014
Kenny Vaccaro	S	2013 (NO)
Ryan Tannehill	QB	2012 (Mia)
Johnathan Joseph	CB	2006 (Cin)
ROUND 2		
Player	Pos.	Year
<u>Player</u> Kristian Fulton	Pos. CB	Year 2020
Kristian Fulton	СВ	2020
Kristian Fulton A.J. Brown	CB WR	2020 2019
Kristian Fulton A.J. Brown Harold Landry III	CB WR OLB	2020 2019 2018
Kristian Fulton A.J. Brown Harold Landry III Derrick Henry	CB WR OLB RB	2020 2019 2018 2016
Kristian Fulton A.J. Brown Harold Landry III Derrick Henry Ty Sambrailo	CB WR OLB RB T	2020 2019 2018 2016 2015 (Den)
Kristian Fulton A.J. Brown Harold Landry III Derrick Henry Ty Sambrailo Rodger Saffold III	CB WR OLB RB T	2020 2019 2018 2016 2015 (Den)
Kristian Fulton A.J. Brown Harold Landry III Derrick Henry Ty Sambrailo Rodger Saffold III ROUND 3 Player Darrynton Evans	CB WR OLB RB T	2020 2019 2018 2016 2015 (Den) 2010 (StL) Year 2020
Kristian Fulton A.J. Brown Harold Landry III Derrick Henry Ty Sambrailo Rodger Saffold III ROUND 3 Player Darrynton Evans Nate Davis	CB WR OLB RB T G	2020 2019 2018 2016 2015 (Den) 2010 (StL) Year 2020 2019
Kristian Fulton A.J. Brown Harold Landry III Derrick Henry Ty Sambrailo Rodger Saffold III ROUND 3 Player Darrynton Evans	CB WR OLB RB T G	2020 2019 2018 2016 2015 (Den) 2010 (StL) Year 2020
Kristian Fulton A.J. Brown Harold Landry III Derrick Henry Ty Sambrailo Rodger Saffold III ROUND 3 Player Darrynton Evans Nate Davis	CB WR OLB RB T G	2020 2019 2018 2016 2015 (Den) 2010 (StL) Year 2020 2019

Player	Pos.	Year
Amani Hooker	DB	2019
Jamil Douglas	G	2015 (Mia)
DaQuan Jones	DL	2014
Ben Jones	С	2012 (Hou)
Stephen Gostkowski	K	2006 (NE)
ROUND 5		
Player	Pos.	Year
Larrell Murchison	DL	2020
Dane Cruikshank (IR)	DB	2018
Jayon Brown	LB	2017
Jeremy McNichols	RB	2017 (TB)
MyCole Pruitt (R/COVID)	TE	2015 (Min)
Tye Smith	CB	2015 (Sea)
Jack Crawford	DL	2012 (Oak)
Dennis Kelly	G/T	2012 (Phi)
DOLIND A		
ROUND 6	Daa	V
Player	Pos.	Year
David Long Jr.	LB	2019
ROUND 7		
Player	Pos.	Year
Chris Jackson	DB	2020
Logan Woodside	QB	2018 (Cin)
Geoff Swaim	TE	2015 (Cill)
Coon Owalli		2010 (Dai)

UNDRAFTED		
Player	Pos.	Year
Aaron Brewer	С	2020
Anthony McKinney (R/Opt-Out)	Т	2020
Nick Westbrook-Ikhine	WR	2020
Khari Blasingame (R/COVID)FB/RB	2019 (Min)
Isaiah Mack	DT	2019
Derick Roberson	OLB	2019
Matt Dickerson	DE	2018
Joshua Kalu	DB	2018
Anthony Firkser	TE	2017 (NYJ)
Chris Milton	CB	2016 (Ind)
Kalif Raymond	WR	2016 (Den)
Nick Dzubnar	LB	2015 (SD)
Adam Humphries	WR	2015 (TB)
Daniel Munyer	С	2015 (KC)
Malcolm Butler	CB	2014 (NE)
Senorise Perry (IR)	RB	2014 (Chi)
Will Compton	LB	2013 (Was)
Beau Brinkley	LS	2012
Brett Kern	Р	2008 (Den)

DIELL NEITI	
As of Oct.	14, 2020

YEAR	DR	AFTEES (17)	FRE	EE AGENTS (29)	TR	TRADES/WAIVERS (3		
2020	T CB RB DL DB	Isaiah Wilson (1) Kristian Fulton (2) Darrynton Evans (3) Larrell Murchison (5) Chris Jackson (7b)	T LB OLB DL CB C WR TE RB LB K CB OLB	Ty Sambrailo (FA) Nick Dzubnar (UFA-LAC)				
2019	WR OL DB LB	A.J. Brown (2) Nate Davis (3) Amani Hooker (4) David Long Jr. (6)	WR G QB DT OLB C	Adam Humphries (UFA-TB) Rodger Saffold III (UFA-LAR) Logan Woodside (FA) Isaiah Mack (FA) Derick Roberson (FA) Daniel Munyer (FA)	QB	Ryan Tannehill (T-MIA)		
2018	LB OLB	Rashaan Evans (1) Harold Landry III (2)	CB DE S TE DB G/C WR	Malcolm Butler (UFA-NE) Matt Dickerson (FA) Kenny Vaccaro (FA) Anthony Firkser (FA) Joshua Kalu (FA) Jamil Douglas (FA) Kalif Raymond (FA)				
2017	TE LB	Jonnu Smith (3b) Jayon Brown (5)	СВ	Tye Smith (FA)				
2016	RB S	Derrick Henry (2c) Kevin Byard (3)	С	Ben Jones (UFA-HOU)	Т	Dennis Kelly (T-PHI)		
2014	T DL	Taylor Lewan (1) DaQuan Jones (4a)						
2012			LS	Beau Brinkley (FA)				

Reserve/COVID-19: FB Khari Blasingame (FA-2019), WR Corey Davis (D1a-2017), TE MyCole Pruitt (FA-2018), DT Jeffery Simmons (D1-2019)

Reserve/Injured: DB Dane Cruikshank (D5–2018); CB Adoree' Jackson (D1-2017), RB Senorise Perry (FA-2020)

Reserve/Voluntary Opt-Out: T Anthony McKinney (FA-2020)

As of Oct. 14, 2020

TENNESSEE TITANS POSITIONAL ROSTER - OFFENSE											
QUARTERBACKS (2)											
17	Tannehill, Ryan	QB	6-4	217	7/27/88	9	Texas A&M	Big Spring, Texas	T (MIA)-'19		
5	Woodside, Logan	QB	6-1	213	1/27/95	1	Toledo	Frankfort, Ky.	FA-'19		
RUNNING BACKS (3)											
32	Evans, Darrynton	RB	5-10	203	7/9/98	R	Appalachian State	Oak Hill, Fla.	D3-'20		
22	Henry, Derrick	RB	6-3	247	1/4/94	5	Alabama	Yulee, Fla.	D2c-'16		
28	McNichols, Jeremy	RB	5-9	205	12/26/95	1	Boise State	Santa Margarita, Calif.	FA-'20		
WIDE	RECEIVERS (4)										
11	Brown, A.J.	WR	6-1	226	6/30/97	2	Mississippi	Starkville, Miss.	D2-'19		
10	Humphries, Adam	WR	5-11	195	6/24/93	6	Clemson	Spartanburg, S.C.	UFA (TB)-'19		
14	Raymond, Kalif	WR	5-8	182	8/8/94	3	Holy Cross	Lawrenceville, Ga.	FA-'18		
15	Westbrook-Ikhine, Nick	WR	6-2	211	3/21/97	R	Indiana	Lake Mary, Fla.	FA-'20		
TIGH	T ENDS (3)										
86	Firkser, Anthony	TE	6-2	246	2/19/95	3	Harvard	Manalapan, N.J.	FA-'18		
81	Smith, Jonnu	TE	6-3	248	8/22/95	4	Florida International	Ocala, Fla.	D3b-'17		
87	Swaim, Geoff	TE	6-4	260	9/16/93	6	Texas	Chico, Calif.	FA-'20		
CENT	TERS (3)										
62	Brewer, Aaron	С	6-1	274	10/28/97	R	Texas State	Dallas, Texas	FA-'20		
60	Jones, Ben	С	6-3	308	7/2/89	9	Georgia	Brent, Ala.	UFA (HOU)-'16		
52	Munyer, Daniel	С	6-1	305	3/4/92	3	Colorado	Harbor City, Calif.	FA-'19		
GUAF	RDS (3)										
64	Davis, Nate	OL	6-3	316	9/23/96	2	Charlotte	Ashburn, Va.	D3-'19		
75	Douglas, Jamil	G/C	6-4	309	2/28/92	3	Arizona State	Cypress, Calif.	FA-'18		
76	Saffold III, Rodger	G	6-5	325	6/6/88	11	Indiana	Bedford, Ohio	UFA (LAR)-'19		
TACK	(LES (4)										
71	Kelly, Dennis	Т	6-8	321	1/16/90	9	Purdue	Chicago Heights, III.	T (PHI)-'16		
77	Lewan, Taylor	Т	6-7	309	7/22/91	7	Michigan	Cave Creek, Ariz.	D1-'14		
70	Sambrailo, Ty	Т	6-5	311	3/10/92	6	Colorado State	Watsonville, Calif.	FA-'20		
79	Wilson, Isaiah	Т	6-6	350	2/12/99	R	Georgia	Brooklyn, N.Y.	D1-'20		
LONG	S SNAPPER (1)										
48	Brinkley, Beau	LS	6-4	260	1/25/90	9	Missouri	Kearney, Mo.	FA-'12		
PLAC	CEKICKERS (1)										
3	Gostkowski, Stephen	K	6-1	215	1/28/84	15	Memphis	Madison, Miss.	FA-'20		

As of Oct. 14, 2020

1		TEN	NESS	EE TI	TANS PO	ISITI	ONAL ROSTER -	DEFENSE	
DEFE	NSIVE LINEMEN (5)								
94	Crawford, Jack	DL	6-5	274	9/7/88	9	Penn State	London, United Kingdom	UFA (ATL)-'20
92	Dickerson, Matt	DE	6-5	292	11/9/95	3	UCLA	San Mateo. Calif.	FA-'18
90	Jones, DaQuan	DL	6-4	322	12/27/91	7	Penn State	Johnson City, N.Y.	D4a-'14
97	Mack, Isaiah	DT	6-1	299	3/19/96	2	Chattanooga	Tunnel Hill, Ga.	FA-'19
91	Murchison, Larrell	DL	6-2	297	4/24/97	R	North Carolina State	Elizabethtown, N.C.	D5-'20
LINE	BACKERS (9)								
44	Beasley Jr., Vic	OLB	6-3	246	7/8/92	6	Clemson	Adairsville, Ga.	UFA (ATL)-'20
55	Brown, Jayon	LB	6-0	226	2/26/95	4	UCLA	Long Beach, Calif.	D5-'17
99	Clowney, Jadeveon	OLB	6-5	255	2/14/93	7	South Carolina	Rock Hill, S.C.	FA-'20
53	Compton, Will	LB	6-1	235	9/19/89	7	Nebraska	Bonne Terre, Mo.	FA-'20
49	Dzubnar, Nick	LB	6-1	240	8/15/91	6	Cal Poly-San Luis Obispo	Mission Viejo, Calif.	UFA (LAC)-'20
54	Evans, Rashaan	LB	6-2	232	11/8/95	3	Alabama	Auburn, Ala.	D1-'18
58	Landry III, Harold	OLB	6-2	252	6/5/96	3	Boston College	Spring Lake, N.C.	D2-'18
51	Long Jr., David	LB	5-11	227	10/12/96	2	West Virginia	Cincinnati, Ohio	D6-'19
50	Roberson, Derick	OLB	6-3	250	11/15/95	2	Sam Houston State	San Antonio, Texas	FA-'19
CORI	NERBACKS (7)								
21	Butler, Malcolm	CB	5-11	190	3/2/90	7	West Alabama	Vicksburg, Miss.	UFA (NE)-'18
26	Fulton, Kristian	CB	5-11	197	9/3/98	R	Louisiana State	New Orleans, La.	D2-'20
35	Jackson, Chris	DB	5-10	193	4/13/98	R	Marshall	Tallahassee, Fla.	D7b-'20
33	Joseph, Johnathan	CB	5-11	186	4/16/84	15	South Carolina	Rock Hill, S.C.	FA-'20
30	Milton, Chris	CB	5-11	190	9/15/92	5	Georgia Tech	Folkston, Ga.	W (IND)-'19
23	Smith, Tye	СВ	6-0	195	5/3/93	5	Towson	Raleigh, N.C.	FA-'17
SAFE	TIES (4)								
31	Byard, Kevin	S	5-11	212	8/17/93	5	Middle Tennessee State	Lithonia, Ga.	D3-'16
37	Hooker, Amani	DB	5-11	210	6/14/98	2	Iowa	Minneapolis, Minn.	D4-'19
46	Kalu, Joshua	DB	6-0	203	8/28/95	2	Nebraska	Houston, Texas	FA-'18
24	Vaccaro, Kenny	S	6-0	214	2/15/91	8	Texas	Brownwood, Texas	FA-'18
PUN1	TERS (1)								
6	Kern, Brett	Р	6-2	214	2/17/86	13	Toledo	Grand Island, N.Y.	W (DEN)-'09

Week 6: Titans vs. Texans

As of Oct. 14, 2020

TENNESSEE TITANS ALPHABETICAL ROSTER										
NO.	NAME	POS.	HT.	WT.	BIRTHDATE	EXP.	COLLEGE	HOMETOWN	ACQUIRED	
44	Beasley Jr., Vic	OLB	6-3	246	7/8/92	6	Clemson	Adairsville, Ga.	UFA (ATL)-'20	
62	Brewer, Aaron	С	6-1	274	10/28/97	R	Texas State	Dallas, Texas	FA-'20	
48	Brinkley, Beau	LS	6-4	260	1/25/90	9	Missouri	Kearney, Mo.	FA-'12	
11	Brown, A.J.	WR	6-1	226	6/30/97	2	Mississippi	Starkville, Miss.	D2-'19	
55	Brown, Jayon	LB	6-0	226	2/26/95	4	UCLA	Long Beach, Calif.	D5-'17	
21 31	Butler, Malcolm	CB S	5-11 5-11	190 212	3/2/90 8/17/93	7 5	West Alabama Middle Tennessee State	Vicksburg, Miss. Lithonia, Ga.	UFA (NE)-'18 D3-'16	
99	Byard, Kevin Clowney, Jadeveon	OLB	6-5	255	2/14/93	7	South Carolina	Rock Hill, S.C.	FA-'20	
53	Compton, Will	LB	6-1	235	9/19/89	7	Nebraska	Bonne Terre, Mo.	FA-'20	
94	Crawford, Jack	DL	6-5	274	9/7/88	9	Penn State	London, United Kingdom	UFA (ATL)-'20	
64	Davis, Nate	OL	6-3	316	9/23/96	2	Charlotte	Ashburn, Va.	D3-'19	
92	Dickerson, Matt	DE	6-5	292	11/9/95	3	UCLA	San Mateo, Calif.	FA-'18	
75	Douglas, Jamil	G/C	6-4	309	2/28/92	3	Arizona State	Cypress, Calif.	FA-'18	
49	Dzubnar, Nick	LB	6-1	240	8/15/91	6	Cal Poly - San Luis Obispo	Mission Viejo, Calif.	UFA (LAC)-'20	
32	Evans, Darrynton	RB	5-10	203	7/9/98	R	Appalachian State	Oak Hill, Fla.	D3-'20	
54	Evans, Rashaan	LB	6-2	232	11/8/95	3	Alabama	Auburn, Ala.	D1-'18	
86	Firkser, Anthony	TE	6-2	246	2/19/95	3	Harvard	Manalapan, N.J.	FA-'18	
26	Fulton, Kristian	CB	5-11	197	9/3/98	R	Louisiana State	New Orleans, La.	D2-'20	
3	Gostkowski, Stephen	K	6-1	215	1/28/84	15	Memphis	Madison, Miss.	FA-'20	
22	Henry, Derrick	RB	6-3	247	1/4/94	5	Alabama	Yulee, Fla.	D2c-'16	
37	Hooker, Amani	DB	5-11	210	6/14/98	2	lowa	Minneapolis, Minn.	D4-'19	
10 35	Humphries, Adam Jackson, Chris	WR DB	5-11 5-10	195 193	6/24/93 4/13/98	6 R	Clemson Marshall	Spartanburg, S.C. Tallahassee, Fla.	UFA (TB)-'19 D7b-'20	
35 60	Jackson, Chris Jones, Ben	С	5-10 6-3	308	4/13/98 7/2/89	Я 9	Marsnall Georgia	Brent, Ala.	UFA (HOU)-'16	
90	Jones, Ben Jones, DaQuan	DL	6-4	308	7/2/89 12/27/91	9 7	Penn State	Johnson City, N.Y.	D4a-'14	
33	Joseph, Johnathan	CB	5-11	186	4/16/84	15	South Carolina	Rock Hill, S.C.	FA-'20	
33 46	Kalu, Joshua	DB	6-0	203	8/28/95	2	Nebraska	Houston, Texas	FA-'18	
71	Kelly, Dennis	T	6-8	321	1/16/90	9	Purdue	Chicago Heights, III.	T (PHI)-'16	
6	Kern, Brett	P	6-2	214	2/17/86	13	Toledo	Grand Island, N.Y.	W (DEN)-'09	
58	Landry III, Harold	OLB	6-2	252	6/5/96	3	Boston College	Spring Lake, N.C.	D2-'18	
77	Lewan, Taylor	T	6-7	309	7/22/91	7	Michigan	Cave Creek, Ariz.	D1-'14	
51	Long Jr., David	LB	5-11	227	10/12/96	2	West Virginia	Cincinnati, Ohio	D6-'19	
97	Mack, Isaiah	DT	6-1	299	3/19/96	2	Chattanooga	Tunnel Hill, Ga.	FA-'19	
28	McNichols, Jeremy	RB	5-9	205	12/26/95	1	Boise State	Santa Margarita, Calif.	FA-'20	
30	Milton, Chris	CB	5-11	190	9/15/92	5	Georgia Tech	Folkston, Ga.	W (IND)-'19	
52	Munyer, Daniel	С	6-1	305	3/4/92	3	Colorado	Harbor City, Calif.	FA-'19	
91	Murchison, Larrell	DL	6-2	297	4/24/97	R	North Carolina State	Elizabethtown, N.C.	D5-'20	
14	Raymond, Kalif	WR	5-8	182	8/8/94	3	Holy Cross	Lawrenceville, Ga.	FA-'18	
50	Roberson, Derick	OLB	6-3	250	11/15/95	2	Sam Houston State	San Antonio, Texas	FA-'19	
76 70	Saffold III, Rodger	G	6-5	325	6/6/88	11	Indiana	Bedford, Ohio	UFA (LAR)-'19	
70 81	Sambrailo, Ty Smith, Jonnu	T TE	6-5 6-3	311 248	3/10/92 8/22/95	6 4	Colorado State Florida International	Watsonville, Calif. Ocala, Fla.	FA-'20 D3b-'17	
23	Smith, Tye	CB	6-0	195	5/3/93	5	Towson	Raleigh, N.C.	FA-'17	
87	Swaim, Geoff	TE	6-4	260	9/16/93	6	Texas	Chico, Calif.	FA-'20	
17	Tannehill, Ryan	QB	6-4	217	7/27/88	9	Texas A&M	Big Spring, Texas	T (MIA)-'19	
24	Vaccaro, Kenny	S	6-0	214	2/15/91	8	Texas	Brownwood, Texas	FA-'18	
15	Westbrook-Ikhine, Nick	WR	6-2	211	3/21/97	R	Indiana	Lake Mary, Fla.	FA-'20	
79	Wilson, Isaiah	T	6-6	350	2/12/99	R	Georgia	Brooklyn, N.Y.	D1-'20	
5	Woodside, Logan	QB	6-1	213	1/27/95	1	Toledo	Frankfort, Ky.	FA-'19	
PRA	CTICE SQUAD (16):									
56	Bates, Daren	LB	5-11	225	11/27/90	8	Auburn	Olive Branch, Miss.	FA-'20	
13	Batson, Cameron	WR	5-8	175	12/20/95	3	Texas Tech	Oklahoma City, Okla.	FA-'18	
45	Foreman, D'Onta	RB	6-1	236	4/24/96	3	Texas	Texas City, Texas	FA-'20	
16	Hollister, Cody	WR	6-4	216	11/18/93	3	Arkansas	Bend, Ore.	FA-'19	
66	Kemp, Brandon	T	6-6	317	1/18/97	R	Valdosta State	Atlanta, Ga.	FA-'20	
38	Mabin, Greg	CB	6-2	200	6/25/94	4	lowa	Fort Lauderdale, Fla.	FA-'20	
7 36	McCann, Tucker	K CB	6-0 5-11	218	11/10/97	R 1	Missouri	O'Fallon, III. Chattanooga, Tenn.	FA-'20 FA-'19	
36 47	Orr, Kareem Overton, Matt	CB LS	5-11 6-1	195 243	1/2/97 7/6/85	1 8	Chattanooga Western Washington	Tracy, Calif.	FA-19 FA-'20	
41 72	Quessenberry, David	OL	6-5	310	8/24/90	2	San Jose State	La Jolla, Calif.	FA-'18	
57	Ray, Wyatt	OLB	6-3	255	10/24/96	1	Boston College	Boca Raton, Fla.	FA-'20	
80	Rogers, Chester	WR	6-0	184	1/12/94	5	Grambling State	Huntsville, Ala.	FA-'20	
4	Siemian, Trevor	QB	6-3	220	12/26/91	6	Northwestern	Windermere, Fla.	FA-'20	
- 59	Skipper, Tuzar	OLB	6-3	246	6/5/95	2	Toledo	Norwich, Conn.	FA-'20	
42	Smith, Maurice	DB	6-0	194	6/14/95	3	Georgia	Sugar Land, Texas	FA-'20	
78	Tart, Teair	DT	6-2	304	2/28/97	R	Florida International	Philadelphia, Pa.	FA-'20	
	ERVE/COVID-19 (4):							, ,		
41	Blasingame, Khari	FB/RB	6-0	233	7/1/96	2	Vanderbilt	New Market, Ala.	FA-'19	
84	Davis, Corey	WR	6-3	209	1/11/95	4	Western Michigan	Wheaton, III.	D1a-'17	
85	Pruitt, MyCole	TE	6-2	245	3/24/92	5	Southern Illinois	South Bend, Ind.	FA-'18	
98	Simmons, Jeffery	DT	6-4	305	7/28/97	2	Mississippi State	Macon, Miss.	D1-'19	
	ERVE/INJURED (3):									
29	Cruikshank, Dane	DB	6-1	209	4/27/95	3	Arizona	Chino Hills, Calif.	D5-'18	
25	Jackson, Adoree'	CB	5-11	185	9/18/95	4	Southern California	East St. Louis, III.	D1b-'17	
20 DEC	Perry, Senorise	RB	6-0	210	9/19/91	6	Louisville	Summerville, Ga.	FA-'20	
	ERVE/PRACTICE SQUAD C			400	7/20/05	2	Duko	Stateoville N.C	EA 220	
39 DD A	Borders, Breon CTICE SQUAD/SUSPENDE	CB D (1):	6-0	189	7/22/95	2	Duke	Statesville, N.C.	FA-'20	
89	Hudson, Tommy	TE	6-3	255	2/22/97	R	Arizona State	San Jose, Calif.	FA-'20	
	ERVE/VOLUNTARY OPT-OL		0-3	200	LILLIJI	11	Anzona otate	Can JUSE, Calli.	177-20	
61	McKinney, Anthony	T (1).	6-7	316	10/25/97	R	Texas Christian	Rockford, III.	FA-'20	
٠,		•	٠.	3.0	. 5, 20, 61		. Sauce Carriotteri	. 10011101 4, 1111	=0	
Activ	e Roster Count: 49	As of Oc	t. 14, 2020							

HEAD COACH: MIKE VRABEL

ASSISTANT COACHES: ARTHUR SMITH (offensive coordinator), CRAIG AUKERMAN (special teams), BRIAN BELL (strength and conditioning assistant), SCOTT BOOKER (safeties), SHANE BOWEN (outside linebackers), KEITH CARTER (offensive line), RYAN CROW (assistant special teams), TONY DEWS (running backs), TODD DOWNING (tight ends), MATT EDWARDS (defensive assistant), MONDRAY GEE (strength and conditioning assistant), JIM HASLETT (inside linebackers), CHANDLER HENLEY (quality control), ZAK KUHR (defensive quality control), ANTHONY MIDGET (secondary), ROB MOORE (wide receivers), PAT O'HARA (quarterbacks), FRANK PIRAINO (strength and conditioning), LUKE STECKEL (offensive assistant), MIKE SULLIVAN (assistant offensive line), TERRELL WILLIAMS (defensive line)

~	TENNESSEE TITANS NUMERICAL ROSTER									
NO.	NAME	POS.	HT.	WT.	AGE	EXP.	COLLEGE	HOMETOWN	ACQUIRED	
3 5	Stephen Gostkowski Logan Woodside	K QB	6-1 6-1	215 213	36 25	15 1	Memphis Toledo	Madison, Miss. Frankfort, Ky.	FA-'20 FA-'19	
6	Brett Kern	P	6-2	214	34	13	Toledo	Grand Island, N.Y.	W (DEN)-'09	
10	Adam Humphries	WR	5-11	195	27	6	Clemson	Spartanburg, S.C.	UFA (TB)-'19	
11	A.J. Brown	WR	6-1	226	23	2	Mississippi	Starkville, Miss.	D2-'19	
14	Kalif Raymond	WR	5-8	182	26	3	Holy Cross	Lawrenceville, Ga.	FA-'18	
15	Nick Westbrook-Ikhine	WR	6-2	211	23	R	Indiana	Lake Mary, Fla.	FA-'20	
17 21	Ryan Tannehill Malcolm Butler	QB CB	6-4 5-11	217 190	32 30	9 7	Texas A&M West Alabama	Big Spring, Texas Vicksburg, Miss.	T (MIA)-'19 UFA (NE)-'18	
22	Derrick Henry	RB	6-3	247	26	5	Alabama	Yulee, Fla.	D2c-'16	
23	Tye Smith	CB	6-0	195	27	5	Towson	Raleigh, N.C.	FA-'17	
24	Kenny Vaccaro	S	6-0	214	29	8	Texas	Brownwood, Texas	FA-'18	
26	Kristian Fulton	CB	5-11	197	22	R	Louisiana State	New Orleans, La.	D2-'20	
28	Jeremy McNichols	RB	5-9	205	24	1	Boise State	Santa Margarita, Calif.	FA-'20	
30	Chris Milton	СВ	5-11	190	28	5	Georgia Tech	Folkston, Ga.	W (IND)-'19	
31	Kevin Byard	S	5-11	212	27	5	Middle Tennessee State	Lithonia, Ga.	D3-'16	
32 33	Darrynton Evans Johnathan Joseph	RB CB	5-10 5-11	203 186	22 36	R 15	Appalachian State South Carolina	Oak Hill, Fla. Rock Hill, S.C.	D3-'20 FA-'20	
35	Chris Jackson	DB	5-10	193	22	R	Marshall	Tallahassee, Fla.	D7b-'20	
37	Amani Hooker	DB	5-11	210	22	2	Iowa	Minneapolis, Minn.	D4-'19	
44	Vic Beasley Jr.	OLB	6-3	246	28	6	Clemson	Adairsville, Ga.	UFA (ATL)-'20	
46	Joshua Kalu	DB	6-0	203	25	2	Nebraska	Houston, Texas	FA-'18	
48	Beau Brinkley	LS	6-4	260	30	9	Missouri	Kearney, Mo.	FA-'12	
49	Nick Dzubnar	LB	6-1	240	29	6	Cal Poly - San Luis Obispo	Mission Viejo, Calif.	UFA (LAC)-'20	
50	Derick Roberson	OLB	6-3	250	24	2	Sam Houston State	San Antonio, Texas	FA-'19	
51 52	David Long Jr. Daniel Munyer	LB C	5-11 6-1	227 305	24 28	2	West Virginia Colorado	Cincinnati, Ohio Harbor City, Calif.	D6-'19 FA-'19	
53	Will Compton	LB	6-1	235	20 31	3 7	Nebraska	Bonne Terre, Mo.	FA-19 FA-20	
54	Rashaan Evans	LB	6-2	232	24	3	Alabama	Auburn, Ala.	D1-'18	
55	Jayon Brown	LB	6-0	226	25	4	UCLA	Long Beach, Calif.	D5-'17	
58	Harold Landry III	OLB	6-2	252	24	3	Boston College	Spring Lake, N.C.	D2-'18	
60	Ben Jones	С	6-3	308	31	9	Georgia	Brent, Ala.	UFA (HOU)-'16	
62	Aaron Brewer	С	6-1	274	22	R	Texas State	Dallas, Texas	FA-'20	
64	Nate Davis	OL	6-3	316	24	2	Charlotte	Ashburn, Va.	D3-'19	
70	Ty Sambrailo		6-5	311	28	6 9	Colorado State	Watsonville, Calif.	FA-'20	
71 75	Dennis Kelly Jamil Douglas	G/C	6-8 6-4	321 309	30 28	3	Purdue Arizona State	Chicago Heights, III. Cypress, Calif.	T (PHI)-'16 FA-'18	
76	Rodger Saffold III	G	6-5	325	32	11	Indiana	Bedford, Ohio	UFA (LAR)-'19	
77	Taylor Lewan	T	6-7	309	29	7	Michigan	Cave Creek, Ariz.	D1-'14	
79	Isaiah Wilson	Т	6-6	350	21	R	Georgia	Brooklyn, N.Y.	D1-'20	
81	Jonnu Smith	TE	6-3	248	25	4	Florida International	Ocala, Fla.	D3b-'17	
86	Anthony Firkser	TE	6-2	246	25	3	Harvard	Manalapan, N.J.	FA-'18	
87	Geoff Swaim	TE	6-4	260	27	6	Texas	Chico, Calif.	FA-'20	
90	DaQuan Jones	DL	6-4	322	28	7	Penn State	Johnson City, N.Y.	D4a-'14	
91 92	Larrell Murchison Matt Dickerson	DL DE	6-2 6-5	297 292	23 24	R 3	North Carolina State UCLA	Elizabethtown, N.C. San Mateo, Calif.	D5-'20 FA-'18	
94	Jack Crawford	DL	6-5	274	32	9	Penn State	London, United Kingdom	UFA (ATL)-'20	
97	Isaiah Mack	DT	6-1	299	24	2	Chattanooga	Tunnel Hill, Ga.	FA-'19	
99	Jadeveon Clowney	OLB	6-5	255	27	7	South Carolina	Rock Hill, S.C.	FA-'20	
PRA	CTICE SQUAD (16):									
4	Trevor Siemian	QB	6-3	220	28	6	Northwestern	Windermere, Fla.	FA-'20	
7	Tucker McCann	K	6-0	218	22	R	Missouri	O'Fallon, III.	FA-'20	
13	Cameron Batson	WR WR	5-8 6-4	175	24 26	3	Texas Tech	Oklahoma City, Okla.	FA-'18	
16 36	Cody Hollister Kareem Orr	CB	5-11	216 195	23	3 1	Arkansas Chattanooga	Bend, Ore. Chattanooga, Tenn.	FA-'19 FA-'19	
38	Greg Mabin	CB	6-2	200	26	4	Iowa	Fort Lauderdale, Fla.	FA-'20	
42	Maurice Smith	DB	6-0	195	25	3	Georgia	Sugar Land, Texas	FA-'20	
45	D'Onta Foreman	RB	6-1	236	24	3	Texas	Texas City, Texas	FA-'20	
47	Matt Overton	LS	6-1	243	35	8	Western Washington	Tracy, Calif.	FA-'20	
56	Daren Bates	LB	5-11	225	29	8	Auburn	Olive Branch, Miss.	FA-'20	
57	Wyatt Ray	OLB	6-3	255	23	1	Boston College	Boca Raton, Fla.	FA-'20	
59	Tuzar Skipper Brandon Kemp	OLB	6-3	246	25 23	2 R	Toledo Valdosta State	Norwich, Conn.	FA-'20 FA-'20	
66 72	David Quessenberry	T OL	6-6 6-5	317 305	30	2	San Jose State	Atlanta, Ga. La Jolla, Calif.	FA-20 FA-'18	
78	Teair Tart	DT	6-2	304	23	R	Florida International	Philadelphia, Pa.	FA-'20	
80	Chester Rogers	WR	6-0	184	26	5	Grambling State	Huntsville, Ala.	FA-'20	
	ERVE/COVID-19 (4):						3	,		
41	Khari Blasingame	FB/RB	6-0	233	24	2	Vanderbilt	New Market, Ala.	FA-'19	
84	Corey Davis	WR	6-3	209	25	4	Western Michigan	Wheaton, III.	D1a-'17	
85	MyCole Pruitt	TE	6-2	245	28	5	Southern Illinois	South Bend, Ind.	FA-'18	
98 BES	Jeffery Simmons	DT	6-4	305	23	2	Mississippi State	Macon, Miss.	D1-'19	
20	ERVE/INJURED (3): Senorise Perry	RB	6-0	210	29	6	Louisville	Summerville, Ga.	FA-'20	
20 25	Adoree' Jackson	CB	5-10	186	29 25	4	Southern California	East St. Louis, III.	D1b-'17	
29	Dane Cruikshank	DB	6-1	209	25	3	Arizona	Chino Hills, Calif.	D5-17 D5-18	
	ERVE/PRACTICE SQUAD					Ü		, 		
39	Breon Borders	CB	6-0	189	25	2	Duke	Statesville, N.C.	FA-'20	
	CTICE SQUAD/SUSPEND									
89	Tommy Hudson	TE	6-3	255	23	R	Arizona State	San Jose, Calif.	FA-'20	
	ERVE/VOLUNTARY OPT-		6.7	240	20		Toyon Christian	Doolsford III	EA 220	
61	Anthony McKinney	T	6-7	316	22	R	Texas Christian	Rockford, III.	FA-'20	

Active Roster Count: 49

As of Oct. 14, 2020

HEAD COACH: MIKE VRABEL

ASSISTANT COACHES: ARTHUR SMITH (offensive coordinator), CRAIG AUKERMAN (special teams), BRIAN BELL (strength and conditioning assistant), SCOTT BOOKER (safeties), SHANE BOWEN (outside linebackers), KEITH CARTER (offensive line), RYAN CROW (assistant special teams), TONY DEWS (running backs), TODD DOWNING (tight ends), MATT EDWARDS (defensive assistant), MONDRAY GEE (strength and conditioning assistant), JIM HASLETT (inside linebackers), CHANDLER HENLEY (quality control), ZAK KUHR (defensive quality control), ANTHONY MIDGET (secondary), ROB MOORE (wide receivers), PAT O'HARA (quarterbacks), FRANK PIRAINO (strength and conditioning), LUKE STECKEL (offensive assistant), MIKE SULLIVAN (assistant offensive line), TERRELL WILLIAMS (defensive line)