ASCENSION SAINT THOMAS SPORTS PARK | 460 Great Circle Road | Nashville, TN 37228 | 615-565-4100 | TennesseeTitans.com | @Titans

ROBBIE BOHREN Vice President of Football Communications | DWIGHT SPRADLIN Director of Football Communications | JARED PUFFER Associate Director of Football Communications | KAYLEE CONNORS Coordinator of Football Communications

FOR IMMEDIATE RELEASE DECEMBER 12, 2023



# TITANS HOST SEAHAWKS ON CHRISTMAS EVE

Tennessee Titans (5-9) vs. Seattle Seahawks (6-7\*)

Sunday, Dec. 24, 2023 • Noon CST • Nissan Stadium • Nashville, Tenn. • TV: CBS

NASHVILLE — The Tennessee Titans (5-9) host the Seattle Seahawks (6-7\*) this week in a Christmas Eve battle at Nissan Stadium (capacity 69,143). Kickoff is scheduled for noon CST on Dec. 24.

The Seahawks will make their third all-time appearance at Nissan Stadium and their first since a 33-27 Titans victory on Sept. 24, 2017. The only other meeting in Tennessee was a 28-24 Seahawks triumph on Dec. 18, 2005.

Overall, the Titans franchise is 8-10 against the Seahawks. However, the Titans have won three of the last four meetings, including each of the past two. Most recently, **Derrick Henry** rushed for 182 yards and three touchdowns in a 33-30 overtime victory at Seattle on Sept. 19, 2021.

### THE BROADCAST

The contest will be regionally televised on CBS, including Nashville affiliate WTVF NewsChannel 5, as well as on Paramount+ in the Nashville market. The broadcast team includes play-by-play announcer **Andrew Catalon**, analysts **Tiki Barber** and **Matt Ryan**, and reporter **AJ Ross**.

Fans in Nashville can stream live Titans games on mobile devices with NFL+, which offers access to local games and all primetime games on phones and tablets. Out of market, fans can watch every Sunday afternoon game with <a href="Sunday Ticket">Sunday Ticket</a>. More information on ways to watch NFL games <a href="Can be found here">Can be found here</a>.

The Titans Radio Network and Nashville flagship 104.5 The Zone carry all Titans games across the Mid-South with the "Voice of the Titans" **Mike Keith**, analyst **Dave McGinnis**, sideline reporter **Ramon Foster** and gameday host **Rhett Bryan**. Streaming is available at the <u>Titans Mobile App</u> for listeners in the Nashville market and available everywhere for desktop users.

### TITANS LOOK TO BOUNCE BACK AFTER OVERTIME LOSS

The Titans hosted the Houston Texans last week and fell in overtime by a final score of 19-16. **Ka'imi Fairbairn** made a 54-yard field goal as time expired in overtime to provide the winning margin. It was the Titans' third overtime game of 2023 and marked their fifth contest of the season that was decided by three points or less.

Rookie quarterback **Will Levis** started his eighth consecutive game and completed 17 of 26 passes for 199 yards with one interception. He also rushed for 25 yards, including his first career touchdown on a one-yard run.

The defensive highlights included defensive back **Elijah Molden's** 44-yard interception return for a touchdown. Molden tallied the team's first pick-six since **Andrew Adams**' 76-yarder against Indianapolis on Oct. 23, 2022.

Defensive lineman **Denico Autry** led the Titans against the Texans with a teamhigh two sacks. His 11 total sacks in 2023 represent a career high, and Autry joined **Jevon Kearse** (1999 and 2000), **Kyle Vanden Bosch** (2005 and 2007), **Jason Babin** (2010) and **Harold Landry III** (2021) as the only players for the team in its "Titans era" (since 1999) to record at least 11 sacks in a season.

Following this week's game, the Titans will travel to Houston for a New Year's Eve rematch with the Texans. They close out the regular season at home in Week 18 against the Jacksonville Jaguars (Jan. 6 or 7).

### THE SEAHAWKS

The Seahawks will have a short week to prepare for their road game against the Titans. They are scheduled to host the Philadelphia Eagles on Monday, Dec. 18.

Pete Carroll is in his 14th season as head coach of the Seahawks. He owns the NFL's fourth-longest tenure among head coaches with their current clubs behind only New England's Bill Belichick, Pittsburgh's Mike Tomlin and Baltimore's John Harbaugh.

Quarterback **Geno Smith** is in his 11th NFL season and his fifth campaign with the Seahawks. He moved into the full-time starting role in 2022 and was subsequently named the AP Comeback Player of the Year. He started the first 12 games of 2023 before sitting out Dec. 10 at San Francisco due to a groin injury.

### **2023 TITANS SCHEDULE**

### **REGULAR SEASON**

			Result/	
Day	Date	Opponent	Kickoff	Score/TV
Sun	9/10	at New Orleans	L	15-16
Sun	9/17	L.A. CHARGERS	W (OT)	27-24
Sun	9/24	at Cleveland	L	3-27
Sun	10/1	CINCINNATI	W	27-3
Sun	10/8	at Indianapolis	L	16-23
Sun	10/15	<b>BALTIMORE</b> (London)	L	16-24
Sun	10/22	BYE		
Sun	10/29	ATLANTA	W	28-23
Thu	11/2	at Pittsburgh	L	16-20
Sun	11/12	at Tampa Bay	L	6-20
Sun	11/19	at Jacksonville	L	14-34
Sun	11/26	CAROLINA	W	17-10
Sun	12/3	INDIANAPOLIS	L (OT)	28-31
Mon	12/11	at Miami	W	28-27
Sun	12/17	HOUSTON	L (OT)	16-19
Sun	12/24	SEATTLE	Noon	CBS
Sun	12/31	at Houston	Noon*	FOX
Sat/Sun	1/6-7	JACKSONVILLE	TBD	TBD

All kickoff times Central

### **AFC SOUTH STANDINGS**

TEAM	W	L	T	PCT	CONF	DIV	
Jacksonville Jaguars	8	6	0	.571	6-5-0	4-1-0	
Indianapolis Colts	8	6	0	.571	6-4-0	3-2-0	
Houston Texans	8	6	0	.571	5-4-0	2-2-0	
Tennessee Titans	5	9	0	.357	3-7-0	0-4-0	

**LAST WEEK:** PIT 13 at IND 30, HOU 19 at TEN 16 (OT), BAL 23 at JAX 7

THIS WEEK (CT): IND at ATL (Sun 12:00), CLE at HOU (Sun 12:00), SEA at TEN (Sun 12:00), JAX at TB (Sun 3:05)

NEXT WEEK (CT): TEN at HOU (Sun 12:00), LV at IND (Sun 12:00), CAR at JAX (Sun 12:00)

<sup>\*</sup> Seattle's record does not include their game vs. Philadelphia on Monday, Dec. 18.

<sup>\*</sup> Time, TV subject to change

### **GAME INFORMATION**

Date of Game . . . . . . . . . . Sunday, Dec. 24, 2023

 Kickoff Time
 Noon CST

 Venue
 Nissan Stadium

 Location
 Nashville, Tenn.

Surface . . . . . . . . . . Matrix Helix Turf

Capacity . . . . . . . . . . . . 69,143

### Home Team ..... Tennessee Titans (5-9)

Tennessee Oilers)

Ownership . . . . . . . . . . Amy Adams Strunk (Controlling Owner/

Co-Chairman, Board of Directors); Kenneth S. Adams, IV (Board of Directors Co-Chair); Barclay Adams;

Susan Lewis

President/CEO ..... Burke Nihill
Head Coach ..... Mike Vrabel (since 2018)

General Manager . . . . . . . . Ran Carthon (since 2023)

**Defensive Coordinator** . . . . . Shane Bowen **Offensive Coordinator** . . . . . Tim Kelly

**2023 NFL Offensive Rank** . . . . . 26 (Total), 18 (Rush), 24 (Pass) **2023 NFL Defensive Rank** . . . . 19 (Total), 17 (Rush), 22 (Pass)

### Visiting Team.....Seattle Seahawks (6-7\*)

Website..... www.seahawks.com

Franchise since . . . . . . . . . . . . . 1976

EVP/General Manager...... John Schneider (since 2010)
EVP Football Ops/Head Coach. Pete Carroll (since 2010)

Offensive Coordinator. . . . . Shane Waldron Defensive Coordinator. . . . Clint Hurtt Special Teams Coordinator. . . Larry Izzo

**2023 NFL Offensive Rank** . . . . . 20 (Total), 28 (Rush), 15 (Pass) **2023 NFL Defensive Rank** . . . . 28 (Total), 23 (Rush), 26 (Pass)

### Referee.....TBA

### Television.....CBS

In Nashville ..... WTVF NewsChannel 5, Paramount+

\* Live local and primetime games only. Subscription required.

Play-by-PlayAndrew CatalonAnalystTiki BarberAnalystMatt RyanReporterAJ Ross

### Radio ..... Titans Radio Network

Flagship . . . . . . . . . . . . . . . . . WGFX 104.5 FM-The Zone

Streaming ... <u>Titans Mobile App</u> (Nashville market only), <u>TennesseeTitans.com</u> (desktop)

Satellite Radio . . . . . . . . Sirius 109, XM 230, SXM 230,

 Analyst
 Dave McGinnis

 Gameday Host
 Rhett Bryan

 Reporter
 Ramon Foster

### Gameday Promotions & Entertainment (subject to change)

Charitable Drive..... "Fill the Boot" for Muscular Dystrophy

Association

Fans Will Receive . . . . . . . . Winter Smartphone Gloves presented

by Nissan (limited supply)

Honorary 12th Titan ..... TBA

 Legend of the Game
 Michael Griffin

 Tailgate Stage
 Stretta Band

 National Anthem
 Drew Holcomb

Halftime ..... DraftKings Concert Series: Frank Ray



Page 2

### **SERIES AT A GLANCE**

- Overall series (regular & postseason): Seahawks lead 10.8
- > Regular season series: Seahawks lead 10-7
- Postseason series: Titans lead 1-0
- > Total points: Titans 363, Seahawks 375
- Current streak: Two wins by Titans
- Titans at home vs. Seahawks: 5-3 (including 1-0 playoffs)
- Titans on road vs. Seahawks: 3-7
- Longest winning streak by Titans: 3 (1981-87)
- ➤ Longest losing streak by Titans: 5 (1994-05)
- > Titans vs. Seahawks at Nissan Stadium: 1-1
- Last time at Nissan Stadium: Seahawks 27 at TITANS 33 (9-24-17)
- > Titans vs. Seahawks at Lumen Field: 2-1
- Last time at Lumen Field: TITANS 33 at Seahawks 30 in OT (9-19-21)
- First time: OILERS 22 at Seahawks 10 (11-20-77)
- Mike Vrabel's record vs. Seahawks: 1-0
- Pete Carroll's record vs. Titans: 2-3 (0-1 with N.Y. Jets, 1-0 with New England, 1-1 with Seattle)
- Mike Vrabel's record vs. Pete Carroll: 1-0

### A TITANS VICTORY WOULD ...

- Give the Titans three consecutive victories against the Seahawks.
- Improve the Titans' 2023 record at Nissan Stadium to 5-2.
- Improve the Titans' all-time record at Nissan Stadium to 117-89, including the regular season and playoffs. A win would give the Titans more total wins at Nissan Stadium (117) than the Astrodome (116-105-2), which would be the most at any venue in franchise history.
- Improve Mike Vrabel's career record to 56-46 as a head coach, including regular season and playoffs.
- Improve rookie QB Will Levis' starting record to 4-5.

### **GAMEDAY CHARITABLE DRIVE**

THIS WEEK'S PARTNER: "Fill the Boot" for Muscular Dystrophy Association

**ITEMS NEEDED: Monetary donations** 

Prior to the game, fans are encouraged to participate in the "Fill the Boot" drive for the <u>Muscular Dystrophy Association</u>. The Titans, in partnership with MDA and the International Association of Fire Fighters, will be collecting monetary donations at the game to <u>help battle muscular dystrophy and related life-threatening diseases</u>. Volunteers near stadium entrances will collect donations from those who would like to make a donation.

<sup>\*</sup> Record does not include Monday night game on Dec. 18

2023 Regular Season Week 16: Titans vs. Seahawks

**QUICK CLICKS** 

### From Last Week's Game

**Game Center** 

Gamebook (PDF)

**Watch Highlights** 

Postgame Press Conference Video: Mike Vrabel

Jim Wyatt: Six Things That Stood Out

**Game Photos** 

### **Titans Information**

**New Stadium Information** 

Titans 2023 Media Guide

**Titans Tickets** 

**Titans in the Community** 

**Nissan Stadium Information** 

**Titans Podcasts** 

### **SERIES HISTORY**

The Titans and Seahawks have met 18 times during the regular season and postseason. The Seahawks lead the series 10-8, although the Titans have won the lone playoff game between the clubs. Seattle took five consecutive meetings from 1994 to 2005. Since then, the Titans won three of the last four. Each of the past nine meetings have been decided by seven points or less.

The Seahawks visited Nissan Stadium most recently on Sept. 24, 2017. The Titans used 115 rushing yards by **DeMarco Murray** and two touchdown passes by **Marcus Mariota** to pull out a 33-27 win. Murray picked up 75 of his rushing yards on a touchdown run.

The last time the Titans and Seahawks met at Lumen Field was Sept. 19, 2021. The Titans scored the final 17 points of the game to stun the Seahawks 33-30 in overtime. Titans running back **Derrick Henry** rushed for 182 yards and scored three second-half touchdowns, and Ryan Tannehill passed for 347 yards. **Randy Bullock's** 36-yard field goal in overtime provided the winning margin.

In a memorable 2009 season finale at Lumen Field (Jan. 3, 2010), Titans running back **Chris Johnson** became the sixth player in NFL history to reach 2,000 rushing yards in a season, and he also set a new NFL record with 2,509 yards from scrimmage in a season. His final carry of the day resulted in a one-yard touchdown run in the fourth quarter to give the Titans a 17-13 win.

The Seahawks began play as an expansion team in the NFC West in 1976. One season later, they were moved to the AFC West and played the then-Houston Oilers for the first time. The Oilers won the initial meeting (Nov. 20) by a 22-10 final score.

In a 1987 Wild Card Playoff game, the Oilers defeated the Seahawks at the Astrodome 23-20 in overtime. It was the Oilers' first playoff victory since the 1979 season.

The Seahawks migrated from the AFC West to the NFC West to begin the 2002 season, when the league was realigned to eight four-team divisions. The same year Lumen Field opened. Prior to that the Seahawks played their home games at the Kingdome.



### **MOST RECENT MATCHUPS**

### 2009 Week 17 • Jan. 3, 2010 • TITANS 17 at Seahawks 13

Chris Johnson scores both of Tennessee's touchdowns and rushes for 134 yards, making him the sixth player in NFL history to rush for more than 2,000 yards in a single season ... Titans defense holds the Seahawks to only 16 first downs and one touchdown and sacks Matt Hasselbeck three times ... With the victory, the Titans went 8-2 in their last 10 games, becoming the first team in NFL history to finish with a .500 record after an 0-6 start.

### 2013 Week 6 • Oct. 13, 2013 • Titans 13 at SEAHAWKS 20

The Seahawks score 13 unanswered points in the second half after the Titans take a 10-7 halftime lead ... Marshawn Lynch rushes for two touchdowns, while Seahawks quarterback Russell Wilson goes 23-of-31 for 257 yards and adds 61 rushing yards ... After a botched field goal by the Seahawks, Jason McCourty returns a fumble 77 yards for a touchdown on the final play of the first half ... Ryan Fitzpatrick starts at quarterback for the second consecutive week with Jake Locker out with hip and knee injuries.

### 2017 Week 3 • Sept. 24, 2017 • Seahawks 27 at TITANS 33

The Titans score 24 points in the second half, including 21 in the third quarter ... Marcus Mariota completes touchdown passes to Rishard Matthews (55 yards) and Jonnu Smith (24 yards) ... DeMarco Murray rushes for 115 yards, including a 75-yard touchdown, and the team totals 195 yards on the ground ... Ryan Succop makes all five field goal attempts ... Seattle's Russell Wilson passes for 373 yards and four touchdowns.

### 2021 Week 2 • Sept. 19, 2021 • TITANS 33 at Seahawks 30 (OT)

Randy Bullock's 36-yard field goal in overtime caps a Titans comeback ... The Seahawks hold a 24-9 lead at halftime and a 30-16 lead in the fourth quarter, after which the Titans score the game's final 17 points ... Derrick Henry totals 35 rushing attempts for 182 yards and three touchdowns and adds 55 yards on six receptions ... In his second game with the Titans, Julio Jones catches six passes for 128 yards ... Russell Wilson completes three passes of 50-plus yards, including 68- and 63-yard touchdowns.

### **ALL-TIME SERIES RESULTS**

TITANS vs. SEAHAWKS Seahawks lead 10-8

Date	Site	W/L	Score
11-20-77	Sea	W	22-10
10-21-79	Sea	L	14-34
10-5-80	Hou	L	7-26
10-11-81	Hou	W	35-17
9-19-82	Hou	W	23-21
1-3-88	Hou	W	23-20 OT (WC)
11-13-88	Sea	L	24-27
12-2-90	Sea	L	10-13 OT
11-7-93	Hou	W	24-14
12-11-94	Hou	L	14-16
11-3-96	Sea	L	16-23
10-5-97	Sea	L	13-16
11-29-98	Sea	L	18-20
12-18-05	Ten	L	24-28
1-3-10	Sea	W	17-13
10-13-13	Sea	L	13-20
9-24-17	Ten	W	33-27
9-19-21	Sea	W	33-30 OT

### WHAT TO LOOK FOR THIS WEEK

### **THE TITANS**

Will play their 200th regular season game at Nissan Stadium (114-85).

### LB AZEEZ AL-SHAAIR

Needs 13 tackles (137 entering the game) to reach 150 tackles on the season.

### **DL DENICO AUTRY**

- Enters the game with a career-high 11 sacks in 2023. With one more sack, he would own the organization's 10th individual season with 12 or more sacks since individual sacks became an official statistic in 1982. He would register the franchise's sixth individual season in its "Titans era" (1999–present), joining Jevon Kearse (14.5 in 1999), Jason Babin (12.5 in 2010), Kyle Vanden Bosch (12.5 in 2005; 12 in 2007) and Harold Landry III (12 in 2021).
- A two-sack performance would give him back-to-back games with two sacks for the second time in his career (2018).
- A two-sack performance also would give him 13 sacks in 2023, which would be second only to **Jevon Kearse** (14.5 in 1999) for the most single-season sacks for the franchise in its "Titans era" (1999–present).

### **K NICK FOLK**

Enters the game with an all-time NFL-record streak of 77 consecutive field goals made on attempts from less than 40 yards.

### **RB DERRICK HENRY**

- Needs 116 rushing yards (884 entering the game) to record his fifth career 1,000-yard rushing season.
- A 116-yard rushing effort would also make him the 10th player in NFL history to record at least five seasons with 1,000 rushing yards and 10 rushing touchdowns.
- Can record his 41st total 100-yard rushing game, including regular season (38) and playoffs (three). He would surpass Earl Campbell (40) for the most such games in franchise history. His 38th such regular-season game would be only one game behind only Campbell (39) for the franchise record.
- With six career 200-yard rushing games, he needs one more to surpass Adrian Peterson (six) and O.J. Simpson (six) for the most such games all-time.
- ➤ Enters the game with 88 career rushing touchdowns, which ranks 15th in NFL history. He needs two rushing touchdowns to tie **Eric Dickerson** (90) and **Curtis Martin** (90) for 13th place all-time.
- Can register his seventh game of 2023 with 100 or more scrimmage yards and his 49th career game (regular season) with 100-plus scrimmage yards. In franchise history, only **Eddie George** (54) has more.
- ➤ Needs 49 rushing yards to reach 10,000 combined career rushing yards in the regular season (9,219 entering the game) and postseason (732).

### WR Deandre Hopkins

- Can extend his active streak to 160 consecutive games with a reception—every game he has played since he entered the NFL. He owns the third-longest such streak to begin a career in NFL history behind only Marvin Harrison (190 consecutive games) and Keyshawn Johnson (167).
- Can register his 43rd career 100-yard receiving game and his fourth 100-yard game as a member of the Titans.
- $\,\,>\,\,$  Enters the week with six touchdown catches in his last eight games.
- With 81 receiving yards (919 entering the game), he will register his seventh career 1,000-yard receiving season.

### **OLB HAROLD LANDRY III**

- With 39.5 career sacks (11th in franchise history), he needs a half sack to become the 11th player in franchise history with 40 career sacks.
- Has 7.5 sacks in his last nine games.
- Entering the contest with 8.5 sacks in 2023, he needs 1.5 sacks to reach 10 sacks for the second time in his career (12 in 2021).

### **QB WILL LEVIS**

Can become the third rookie quarterback in franchise history to start at least eight games, joining Vince Young (13 starts in 2006) and Marcus Mariota (12 starts in 2015).

### TE CHIG OKONKWO

Needs 56 receiving yards (395 entering the game) to surpass his rookie total of 450 receiving yards.

### NOTABLE PERFORMANCES VS. THE SEAHAWKS

### LB AZEEZ AL-SHAAIR

On 12/5/21 at Seattle, Al-Shaair recorded a career-high-tying 15 tackles and one forced fumble as a member of the San Francisco 49ers.

#### DL DENICO AUTRY

On 9/19/21 at Seattle, Autry recorded three tackles and 1.5 sacks. It was his ninth career game with 1.5 or more sacks and his first sacks as a member of the Titans.

### S TERRELL EDMUNDS

On 9/15/19 against Seattle, Edmunds recorded a career-high 11 tackles as a member of the Pittsburgh Steelers.

#### **RB DERRICK HENRY**

On 9/19/21 at Seattle, Henry rushed for 182 yards and three touchdowns on a career-high 35 attempts. Also established a career-high with six receptions for 55 yards. It was his fourth career game with at least three touchdowns. Helped send the game to overtime with a one-yard touchdown run with 29 seconds remaining in regulation.

### WR Deandre Hopkins


- On 10/29/17 at Seattle, Hopkins had eight receptions for 224 yards and one touchdown as a member of the Houston Texans. The 224 yards is the second highest of his career.
- On 10/25/20 against Seattle, Hopkins totaled 10 receptions for 103 yards and one touchdown in the win for the Arizona Cardinals.

### **OLB ARDEN KEY**

On 10/14/18 against Seattle, Key recorded a career-high four tackles and his first career sack while with the Oakland Raiders.

### **QB RYAN TANNEHILL**

- On 11/25/12 against Seattle, rookie Tannehill completed 18 of 26 passes for 253 yards and one touchdown as a member of the Miami Dolphins. He added four carries for 33 yards (8.3-yard avg.).
- On 9/19/21 at Seattle, Tannehill completed 27 of 40 passes for 347 yards leading the team to an overtime victory. He added 27 rushing yards on four attempts. Recorded his 23rd career game-winning drive and his 10th as a member of the Titans.



Click to access the 2023 Titans Media Guide

### TITANS-SEAHAWKS: THE LAST MEETING



### Week 2: Titans 33, Seahawks 30 (OT) Sunday, Sept. 19, 2021 • 1:25 p.m. PT • Lumen Field



In Week Two of the 2021 season, the Titans traveled to Seattle to face the Seahawks and won in overtime by a score of 33-30. Tennessee overcame a double-digit deficit to tie the contest with under a minute to play to force an additional stanza of football. RB **Derrick Henry** rushed for 182 yards and scored three touchdowns while K **Randy Bullock**, in his Titans debut, made the game-winning field goal in overtime.

In the first quarter, both Tennessee and Seattle converted one field goal apiece to make it a 3-3 game. In the second quarter, the Titans tacked on another field goal on a seven-play scoring drive that saw QB Ryan Tannehill connect with WR Julio Jones for a 51-yard pass. Tennessee took a 6-3 lead as Bullock converted a 30-yard attempt. However, Seattle then scored on back-to-back possessions. First, Seahawks QB Russell Wilson connected with Seahawks WR Tyler Lockett for a 63-yard touchdown. On the following Titans drive, Tannehill was strip-sacked by Seahawks DE Alton Robinson and the ball was recovered by Seahawks DE Kerry Hyder Jr. at the Tennessee six-yard line. Seattle capitalized on the turnover as ultimately Seahawks RB Chris Carson ran in a two-yard touchdown to make it a 17-6 game.

Later in the second quarter, Tannehill orchestrated a 63-yard scoring drive with first-down receptions by Henry and Jones. The possession culminated in a 24-yard field goal by Bullock, as the Titans cut the lead 17-9. Seattle took the field with just over a minute left in the half, and promptly moved down the field for a 75-yard scoring drive as Carson scored his second touchdown of the day on a one-yard run. Seattle took a 24-9 advantage into halftime.

The Titans began the second half with possession of the ball and swiftly scored a touchdown. Tannehill connected with WR **A.J. Brown** and TE **MyCole Pruitt** for a pair of 15-yard passes, with the drive culminating in a nine-yard touchdown run by Henry, 24-16.

Seattle began the fourth quarter with a touchdown as Wilson threw a 68-yard score to Seahawks WR **Freddie Swain**. However, the extra point attempt was no good, as Seattle increased the lead 30-16. Tennessee responded with a two-play scoring drive of their own, as Henry took the handoff and raced 60 yards for his second score of the day to make it 30-23.

Later in the fourth quarter with the Titans trailing by seven points, Tennessee engineered a 12-play scoring drive. With under a minute remaining in regulation, Henry scored his third touchdown of the day, a game-tying one-yard rush to make it 30-30 and force overtime.

Tennessee punted on their first possession in overtime, pinning the Seahawks at their

own 13-yard line. After Wilson threw two incomplete passes, OLB **Ola Adeniyi** sacked Wilson for a loss of 12 to make it fourth down. Beginning the drive at the Seattle 39-yard line, Henry tallied four consecutive rushes for 21 yards. Then, on fourth down, Bullock converted a game-winning 36-yard field goal to give the Titans a 33-30 walk-off victory in Seattle.

SCORING							
	1	2	3	4	ОТ	Final	
Tennessee	3	6	7	14	3	33	
Seattle	3	21	0	6	0	30	

TEAM	SCORING PLAY	TIME
Seahawks	J.Myers 31 yd. Field Goal	1-9:25
Titans	R.Bullock 33 yd. Field Goal	1-2:45
Titans	R.Bullock 30 yd. Field Goal	2-8:18
Seahawks	T.Lockett 63 yd. pass from R.Wilson (J.Myers kick)	2-6:34
Seahawks	C.Carson 2 yd. run (J.Myers kick)	2-5:20
Titans	R.Bullock 24 yd. Field Goal	2-1:05
Seahawks	C.Carson 1 yd. run (J.Myers kick)	2-0:17
Titans	D.Henry 9 yd. run (R.Bullock kick)	3-10:37
Seahawks	F.Swain 68 yd. pass from R.Wilson (kick failed, hru)	4-13:06
Titans	D.Henry 60 yd. run (R.Bullock kick)	4-12:17
Titans	D.Henry 1 yd. run (R.Bullock kick)	4-0:29
Titans	R.Bullock 36 yd. Field Goal	5-4:45

Missed FGs: R. Bullock 44WR

Attendance: 68,585 Time of Game: 3:27

Weather: 61°, Cloudy, Wind S 12 mph

Referee: John Hussey

CLICK TO WATCH HIGHLIGHTS



### **TEAM STATISTICS**

	Titans	Seahawks
TOTAL FIRST DOWNS	33	17
THIRD DOWN EFFICIENCY	6-14-42.9%	4-12-33.3%
FOURTH DOWN EFFICIENCY	0-1-0.0%	0-0-0.0%
TOTAL NET YARDS	532	397
Plays - Avg.	83-6.4	52-7.6
NET YARDS RUSHING	212	77
Rushes - Avg.	40-5.3	18-4.3
NET YARDS PASSING	320	320
Sacks - Yards Lost	3-27	3-23
PASS ATT-COMP-INT	40-27-0	31-22-0
PUNTS - Avg.	2-47.0	6-51.7
Net Punting Average	47.0	39.7
PUNT RETURNS - Yards	3-32	0-0
KICKOFF RETURNS - Yards	6-100	3-30
INTERCEPTIONS - Yards	0-0	0-0
PENALTIES Number and Yards	5-45	10-100
FUMBLES Number and Lost	1-1	0-0
TOUCHDOWNS	3	4
EXTRA POINTS Made-Attempts	3-3	3-4
RED ZONE EFFICIENCY	2-6-33%	2-3-67%
GOAL TO GO EFFICIENCY	2-3-67%	2-2-100%
SAFETIES	0	0
GIVEAWAYS	1	0
TAKEAWAYS	0	1
TIME OF POSSESSION	42:33	22:42

TITANS STARTERS						SEAHAWKS STARTERS						
OFF	ENS	Ε	DEFENSE			OFF	OFFENSE			DEFENSE		
WR	2	J.Jones	DE	91	L.Murchison	WR	14	D.Metcalf	EDG	E10	B.Mayowa	
TE	87	G.Swaim	NT	93	T.Tart	LT	76	D.Brown	DE	51	K.Hyder	
LT	70	T.Sambrailo	DT	98	J.Simmons	LG	68	D.Lewis	NT	97	P.Ford	
LG	76	R.Saffold	OLB	48	B.Dupree	С	61	K.Fuller	DT	99	A.Woods	
С	60	B.Jones	ILB	51	D.Long	RG	66	G.Jackson	OLB	94	R.Green	
RG	64	N.Davis	ILB	54	R.Evans	RT	72	B.Shell	MLB	54	B.Wagner	
RT	72	D.Quessenberry	OLB	58	H.Landry	TE	81	G.Everett	OLB	56	J.Brooks	
FB	41	K.Blasingame	CB	20	J.Jenkins	WR	16	T.Lockett	LCB	2	D.Reed	
WR	11	A.Brown	S	31	K.Byard	QB	3	R.Wilson	RCB	21	T.Flowers	
QB	17	R.Tannehill	S	30	B.McDougald	FB	89	W.Dissly	SS	33	J.Adams	
RB	22	D.Henry	СВ	26	K.Fulton	RB	32	C.Carson	FS	6	Q.Diggs	

Rushing		Att	Yds	Avg		Lg	TD
D.Henry		35	182	5.2		60	3
R.Tannehill		4	27	6.8		19	0
J.McNichols		1	3	3.0		3	0
Total		40	212	5.3		60	3
Passing	Att	Cmp		TD	Lg	IN	Rt
R.Tannehill	40	27	347	0	51	0	94.5
Total	40	27	347	0	51	0	94.5
Receiving		No	Yds	Avg		Lg	TD
J.Jones		6	128	21.3		51	0
D.Henry		6	55	9.2		15	0
A.Brown		3	43	14.3		15	0
M.Pruitt		3	43	14.3		22	0
J.McNichols		3	26	8.7		12	0
C.Rogers		2	22	11.0		12	0
G.Swaim		2	10	5.0		5	0
T.Hudson		1	14	14.0		14	0
N.Westbrook-II	khine	1	6	6.0		6	0
Total		27	347	12.9		51	0
Interceptions		No	Yds	Avg		Lg	TD
None							

### Leading Tacklers (Press Box Totals)

H.Landry 7-4-3; C. Jackson 6-5-1; J. Jenkins 6-4-2

Sacks: D. Autry 1.5; O. Adeniyi 1; J. Simmons 0.5 FF: None FR: None

### SEAHAWKS INDIVIDITAL STATISTICS

		SEAHAWKS INDIVIDUAL STATISTICS								
Rushing		Att	Yds	Avg		La	TD			
						Lg				
C.Carson		13	31	2.4		8	2			
A.Collins		1	25	25.0		25	0			
R.Wilson		3	16	5.3		12	0			
F.Swain		1	5	5.0		5	0			
Total		18	77	4.3		25	2			
Passing	Att	Cmp	Yds	TD	Lg	IN	Rt			
R.Wilson	31	22	343	2	68	0	128.8			
Total	31	22	343	2	68	0	128.8			
Receiving		No	Yds	Avg		١	TD			
rtooorving		110	tus	Avy		Lg	<u> </u>			
T.Lockett		8	178	22.3		63	1			
T.Lockett		8	178	22.3		63	1			
T.Lockett D.Metcalf		8	178 53	22.3 8.8		63 16	1 0			
T.Lockett D.Metcalf F.Swain		8 6 5	178 53 95	22.3 8.8 19.0		63 16 68	1 0 1			
T.Lockett D.Metcalf F.Swain T.Homer		8 6 5 2	178 53 95 14	22.3 8.8 19.0 7.0		63 16 68 11	1 0 1 0			
T.Lockett D.Metcalf F.Swain T.Homer G.Everett		8 6 5 2 1	178 53 95 14 3	22.3 8.8 19.0 7.0 3.0		63 16 68 11 3	1 0 1 0			

### **Leading Tacklers (Press Box Totals)**

B. Wagner 20-16-4; Q. Diggs 10-5-5-; D. Reed 9-5-4

Sacks: A. Robinson 1; B. Wagner 1; A. Woods 1 FF: A. Robinson 1 FR: K. Hyder 1

2023 TALE O	FTH	ETAP	Œ
OFFENSE	TEN	CART CONTRACTOR OF THE ABOVE	NFL/Avg
GAMES (W-L-T) FIRST DOWNS	5-9-0 245	6-7-0 245	 268.7
Rushing	82	70	88.7
Passing	131	147	154.7
Penalty YDS GAINED (tot)	32 4112	28 4224	25.3 4614.6
Avg per Game	293.7	324.9	331.1
RUSHING (net)	1456	1196	1563.1
Avg per Game Rushes	104.0 366	92.0 298	112.1 373.2
Yards per Rush	4.0	4.0	4.2
PASSING (net) Avg per Game	2656 189.7	3028 232.9	3051.5 218.9
Avg per Game Attempts	414	445	472.6
Completions	250	285	304.3
Completion Pct Yards Gained	60.4% 2996	64.0% 3253	64.4% 3296.7
Sacked	50	3233	36.8
Yards Lost	340	225	245.1
Had Intercepted Yards Opp Ret	10 72	12 39	10.9 143.0
Opp TDs on Int	1	0	1.2
PUNTS	69	50	58.7
Avg Yards PUNT RETURNS	50.7 39	49.4 22	47.2 25.6
Avg Return	7.6	11.0	9.3
Returned for TD	0	0	0.2
KICKOFF RETURNS Avg Return	17 20.4	20 26.2	14.4 22.8
Returned for TD	0	0	0.1
PENALTIES	92	96	82.9
Yards Penalized FUMBLES BY	741 16	847 5	688.3 17.0
Fumbles Lost	8	4	8.1
Opp Fumbles	17	14	17.0
Opp Fumbles Lost POSS. TIME (avg)	8 29:11	8 27:22	8.1 30:00
TOUCHDOWNS	25	29	33.3
Rushing Passing	13 11	9 17	12.0 19.3
Returns	1	3	2.0
EXTRA POINT KICKS	22/24	26/26	96.5%
2-PT CONVERSIONS FIELD GOALS	1/1 27/28	1/2 26/33	53.4% 85.6%
POINTS SCORED	257	280	
DEFENSE	TEN	SEA	NFL/Avg
POINTS ALLOWED	301	318	303.4
OPP FIRST DOWNS Rushing	273 88	285 93	268.7 88.7
Passing	151	161	154.7
Penalty (1.4)	34	31	25.3
OPP YARDS GAINED (tot) Avg per Game	339.3	4771 367.0	4614.6 331.1
OPP RUSHING (net)	1580	1604	1563.1
Avg per Game	112.9	123.4	112.1
Rushes Yards per Rush	409 3.9	362 4.4	373.2 4.2
OPP PASSING (net)	3170	3167	3051.5
Avg per Game Pass Attempts	226.4 460	243.6 473	218.9 472.6
Pass Completions	309	314	304.3
Completion Pct	67.2%	66.4%	64.4%
Yards Gained Sacked	3461 41	3416 39	3296.7 36.8
Yards Lost	291	249	245.1
INTERCEPTED BY	4	9	10.9
Yards Returned Returned for TD	82 1	177 3	143.0 1.2
OPP PUNT RETURNS	25	26	25.6
Avg Return	11.2	6.3	9.3
Returned for TD OPP KICKOFF RETURNS	0 27	0 17	0.2 14.4
Avg Return	23.0	22.1	22.8
Returned for TD OPP TOUCHDOWNS	0 27	0	0.1 33.3
Rushing	10	36 17	33.3 12.0
Passing	15	19	19.3
Returns	2	0	2.0

### **2023 SCHEDULE & RESULTS**

# ENNESSEE

NEGOLAN GEAGGN								
Date	Opponent	W/L	Score					
09/10	at New Orleans	L	15-16					
09/17	L.A. Chargers	W (OT)	27-24					
09/24	at Cleveland	L	3-27					
10/01	Cincinnati	W	27-3					
10/08	at Indianapolis	L	16-23					
10/15	Baltimore (London)	L	16-24					
10/29	Atlanta	W	28-23					
11/02	at Pittsburgh	L	16-20					
11/12	at Tampa Bay	L	6-20					
11/19	at Jacksonville	L	14-34					
11/26	Carolina	W	17-10					
12/03	Indianapolis	L (OT)	28-31					
12/11	at Miami	W	28-27					
12/17	Houston	L (OT)	16-19					
12/24	Seattle							
12/31	at Houston							
TBD	Jacksonville							

Page 6

**Rtg** 85.3

27/175 19/135 71.9 27/210 89.1

### **REGULAR SEASON**

	ILLOOLAIL OLA		
Date	Opponent	W/L	Score
09/10	L.A. Rams	L	13-30
09/17	at Detroit	W (OT)	37-31
09/24	Carolina	W	37-27
10/02	at N.Y. Giants	W	24-3
10/15	at Cincinnati	L	13-17
10/22	Arizona	W	20-10
10/29	Cleveland	W	24-20
11/05	at Baltimore	L	3-37
11/12	Washington	W	29-26
11/19	at L.A. Rams	L	16-17
11/23	San Francisco	L	13-31
11/30	at Dallas	L	35-41
12/10	at San Francisco	L	16-28
12/18	Philadelphia		
12/24	at Tennessee		
12/31	Pittsburgh		
01/07	at Arizona		
	09/10 09/17 09/24 10/02 10/15 10/22 10/29 11/05 11/12 11/19 11/23 11/30 12/10 12/18 12/24 12/31	Date         Opponent           09/10         L.A. Rams           09/17         at Detroit           09/24         Carolina           10/02         at N.Y. Giants           10/15         at Cincinnati           10/22         Arizona           10/29         Cleveland           11/05         at Baltimore           11/12         Washington           11/19         at L.A. Rams           11/23         San Francisco           11/30         at Dallas           12/10         at San Francisco           12/18         Philadelphia           12/24         at Tennessee           12/31         Pittsburgh	Date         Opponent         W/L           09/10         L.A. Rams         L           09/17         at Detroit         W (OT)           09/24         Carolina         W           10/02         at N.Y. Giants         W           10/15         at Cincinnati         L           10/22         Arizona         W           10/29         Cleveland         W           11/05         at Baltimore         L           11/12         Washington         W           11/19         at L.A. Rams         L           11/23         San Francisco         L           11/30         at Dallas         L           12/10         at San Francisco         L           12/18         Philadelphia           12/24         at Tennessee           12/31         Pittsburgh

### **2023 REGULAR SEASON INDIVIDUAL LEADERS**

Seahawks statistics do not include game vs. Philadelphia on Monday, Dec. 18										
Passing		Att	Cmp	Yds	Pct	Y/Att	TD	Int	Lq	Sack/Lost
Titans	W. Levis	249	147	1,792	59.0	7.2	8	4	61t	27/175
	R. Tannehill	158	98	1,128	62.0	7.1	2	6	70	19/135
Seahawks	G. Smith	402	259	2,918	64.4	7.3	15	9	73t	27/210
Rushing		No.	Yds		Long	TD				
Titans	D. Henry	230	884	3.8	63	10				
	T. Spears	82	388	4.7	23	1				
Seahawks		157	634	4.0	45	6				
	Z. Charbonnet	95	412	4.3	23	1				
Receiving		No.	Yds	Ανα	Long	TD				
Titans	D. Hopkins	59	919	15.6	61t	6				
iitaiio	C. Okonkwo	43	395	9.2	39	0				
	T. Spears	40	288	7.2	48	Ő				
	N. Westbrook-Ikhi		370	13.2	33t	3				
	D. Henry	27	203	7.5	46	0				
Seahawks	,	65	711	10.9	36	4				
	D. Metcalf	51	864	16.9	73t	7				
	J. Smith-Njigba	49	493	10.1	35	2				
	Z. Charbonnet	25	146	5.8	39	0				
Interception		No.	Yds	Avg	Long	TD				
Titans	(four tied)	1								
Seahawks	(three tied)	2								
Dunting		Ma	Vda	A	Nat	TD	l	۱	ь	
Punting Titans	D Stanahausa	No.	<u>Yds</u> 2,812	Avg	Net 42.0	<u>TB</u>	In	<u>Lg</u> 74	<u>В</u>	
Titans	R. Stonehouse T. Zentner	53 13	606	53.1 46.6	43.9 41.0	10 2	28 3	58	0	
Soohowke	M. Dickson	50	2,472	49.4	43.8	6	20	73	0	
Seallawks	IVI. DICKSOIT	50	2,412	43.4	45.0	U	20	73	U	
Punt Retur	ns	No.	FC	Yds	Avg	Lq	TD			
Titans	E. Garror	21	5	159	7.6	15	0			
Seahawks	D. Dallas	22	13	243	11.0	32	0			
Kickoff Re		No.	Yds	Avg	Lg	TD				
Titans	T. Spears	13	270	20.8	33	0				
Seahawks	D. Dallas	11	284	25.8	34	0				
0 1/4:	-1	DAT		Di-						
Scoring/Ki Titans		PAT 22/24	<b>FG</b> 27/28	Pts 103						
Seahawks	J. IVIYEIS 2	26/26	26/33	104						
Sacks		Tot								
Titans	D. Autry	11.0								
Seahawks	,	7.0								
Committee	D. Maio	7.0								

Tot

137

132

A. Al-Shaair

Seahawks B. Wagner

Solo

71

72

Asst

66

60

**Tackles** 

Titans

### 2023 INDIVIDUAL NFL RANKINGS

(qualifiers only, where applicable)

Category	Team	Player	Stat	NFL Rank
Passer Rating	Titans	Will Levis	85.3	22
	Seahawks	Geno Smith	89.1	19
Passing Yards	Titans	Will Levis	1,792	29
	Seahawks	Geno Smith	2,918	17
Passing TDs	Titans	Will Levis	8	27t
	Seahawks	Geno Smith	15	19t
Rushing Yards	Titans	Derrick Henry	884	5
	Seahawks	Kenneth Walker	634	30
Rushing Average	Titans	Derrick Henry	3.8	33
	Seahawks	Zach Charbonnet	4.3	14t
Rushing TDs	Titans	Derrick Henry	10	5t
	Seahawks	Kenneth Walker	6	12t
Receptions	Titans	DeAndre Hopkins	59	36t
	Seahawks	Tyler Lockett	65	29t
<b>Receiving Yards</b>	Titans	DeAndre Hopkins	919	18
	Seahawks	DK Metcalf	864	25
Receiving TDs	Titans	DeAndre Hopkins	6	19t
	Seahawks	DK Metcalf	7	8t
Sacks	Titans	Denico Autry	11.0	13t
	Seahawks	Boye Mafe	7.0	31t
Interceptions	Titans	(four tied)	1	84t
	Seahawks	(three tied)	2	30t

### **2023 SITUATIONAL RECORDS**

TENNES	SSEE TITANS	SEATTLE	SEAHAWKS
Total	5 - 9	Total	6 - 7
Home	4 - 3	Home	4 - 2
Away	1 - 6	Away	2 - 5
Grass	1 - 4	Grass	0 - 2
Turf	4 - 5	Turf	6 - 5
AFC	3 - 7	AFC	1 - 2
NFC	2 - 2	NFC	5 - 5
In Division	0 - 4	In Division	1 - 4
Out Division	5 - 5	Out Division	5 - 3
Indoor	0 - 1	Indoor	1 - 1
Outdoor	5 - 8	Outdoor	5 - 6
September	1 - 2	September	2 - 1
October	2 - 2	October	3 - 1
November	1 - 3	November	1 - 4
December	1 - 2	December	0 - 1
Sunday	4 - 8	Sunday	5 - 5
Monday	1 - 0	Monday	1 - 0
Thursday	0 - 1	Thursday	0 - 2

**SINCE 2018, THE TITANS ARE 5-1 AT HOME AGAINST TEAMS FROM THE MOUNTAIN AND PACIFIC TIME ZONES** 

### THIS WEEK'S NFL SCHEDULE

**All Times Central** 

New Orleansat Los Angeles Rams7:15 Prime VideoSaturday, Dec. 23Cincinnatiat Pittsburgh3:30NBCBuffaloat Los Angeles Chargers7:00PeacockSunday, Dec. 24Validianapolisat Atlanta12:00FOXGreen Bayat Carolina12:00FOXClevelandat Houston12:00FOXWashingtonat New York Jets12:00FOXSeattleat Tennessee12:00CBSJacksonvilleat Tampa Bay3:05CBSArizonaat Chicago3:25FOXDallasat Miami3:25FOXNew Englandat Denver7:15NFLNMonday, Dec. 25Las Vegasat Kansas City12:00CBSNew York Giantsat Philadelphia3:30FOXBaltimoreat San Francisco7:15ABC	Thursday, Dec.	<u>21</u>		
Cincinnati at Pittsburgh 3:30 NBC Buffalo at Los Angeles Chargers 7:00 Peacock  Sunday, Dec. 24 Indianapolis at Atlanta 12:00 FOX Green Bay at Carolina 12:00 FOX Cleveland at Houston 12:00 CBS Detroit at Minnesota 12:00 FOX Washington at New York Jets 12:00 CBS Seattle at Tennessee 12:00 CBS Jacksonville at Tampa Bay 3:05 CBS Arizona at Chicago 3:25 FOX Dallas at Miami 3:25 FOX New England at Denver 7:15 NFLN  Monday, Dec. 25 Las Vegas at Kansas City 12:00 CBS New York Giants at Philadelphia 3:30 FOX	New Orleans	at Los Angeles Rams	7:15 P	rime Video
Cincinnati at Pittsburgh 3:30 NBC Buffalo at Los Angeles Chargers 7:00 Peacock  Sunday, Dec. 24 Indianapolis at Atlanta 12:00 FOX Green Bay at Carolina 12:00 FOX Cleveland at Houston 12:00 CBS Detroit at Minnesota 12:00 FOX Washington at New York Jets 12:00 CBS Seattle at Tennessee 12:00 CBS Jacksonville at Tampa Bay 3:05 CBS Arizona at Chicago 3:25 FOX Dallas at Miami 3:25 FOX New England at Denver 7:15 NFLN  Monday, Dec. 25 Las Vegas at Kansas City 12:00 CBS New York Giants at Philadelphia 3:30 FOX	Saturday Dec	23		
Buffalo at Los Angeles Chargers 7:00 Peacock  Sunday, Dec. 24 Indianapolis at Atlanta 12:00 FOX Green Bay at Carolina 12:00 FOX Cleveland at Houston 12:00 CBS Detroit at Minnesota 12:00 FOX Washington at New York Jets 12:00 CBS Seattle at Tennessee 12:00 CBS Jacksonville at Tampa Bay 3:05 CBS Arizona at Chicago 3:25 FOX Dallas at Miami 3:25 FOX New England at Denver 7:15 NFLN  Monday, Dec. 25 Las Vegas at Kansas City 12:00 CBS New York Giants at Philadelphia 3:30 FOX			0-20	NDC
Sunday, Dec. 24 Indianapolis at Atlanta 12:00 FOX Green Bay at Carolina 12:00 FOX Cleveland at Houston 12:00 CBS Detroit at Minnesota 12:00 FOX Washington at New York Jets 12:00 CBS Seattle at Tennessee 12:00 CBS Jacksonville at Tampa Bay 3:05 CBS Arizona at Chicago 3:25 FOX Dallas at Miami 3:25 FOX New England at Denver 7:15 NFLN  Monday, Dec. 25 Las Vegas at Kansas City 12:00 CBS New York Giants at Philadelphia 3:30 FOX				
Indianapolis at Atlanta 12:00 FOX Green Bay at Carolina 12:00 FOX Cleveland at Houston 12:00 CBS Detroit at Minnesota 12:00 FOX Washington at New York Jets 12:00 CBS Seattle at Tennessee 12:00 CBS Jacksonville at Tampa Bay 3:05 CBS Arizona at Chicago 3:25 FOX Dallas at Miami 3:25 FOX New England at Denver 7:15 NFLN  Monday, Dec. 25 Las Vegas at Kansas City 12:00 CBS New York Giants at Philadelphia 3:30 FOX	Buffalo	at Los Angeles Chargers	7:00	Реасоск
Green Bay at Carolina 12:00 FOX Cleveland at Houston 12:00 CBS Detroit at Minnesota 12:00 FOX Washington at New York Jets 12:00 CBS Seattle at Tennessee 12:00 CBS Jacksonville at Tampa Bay 3:05 CBS Arizona at Chicago 3:25 FOX Dallas at Miami 3:25 FOX New England at Denver 7:15 NFLN Monday, Dec. 25  Las Vegas at Kansas City 12:00 CBS New York Giants at Philadelphia 3:30 FOX	Sunday, Dec. 24			
Cleveland at Houston 12:00 CBS Detroit at Minnesota 12:00 FOX Washington at New York Jets 12:00 CBS Seattle at Tennessee 12:00 CBS Jacksonville at Tampa Bay 3:05 CBS Arizona at Chicago 3:25 FOX Dallas at Miami 3:25 FOX New England at Denver 7:15 NFLN  Monday, Dec. 25 Las Vegas at Kansas City 12:00 CBS New York Giants at Philadelphia 3:30 FOX	Indianapolis	at Atlanta	12:00	FOX
Detroit at Minnesota 12:00 FOX Washington at New York Jets 12:00 CBS Seattle at Tennessee 12:00 CBS Jacksonville at Tampa Bay 3:05 CBS Arizona at Chicago 3:25 FOX Dallas at Miami 3:25 FOX New England at Denver 7:15 NFLN  Monday, Dec. 25 Las Vegas at Kansas City 12:00 CBS New York Giants at Philadelphia 3:30 FOX	Green Bay	at Carolina	12:00	FOX
Washington at New York Jets 12:00 CBS Seattle at Tennessee 12:00 CBS Jacksonville at Tampa Bay 3:05 CBS Arizona at Chicago 3:25 FOX Dallas at Miami 3:25 FOX New England at Denver 7:15 NFLN  Monday, Dec. 25 Las Vegas at Kansas City 12:00 CBS New York Giants at Philadelphia 3:30 FOX	Cleveland	at Houston	12:00	CBS
Seattle at Tennessee 12:00 CBS Jacksonville at Tampa Bay 3:05 CBS Arizona at Chicago 3:25 FOX Dallas at Miami 3:25 FOX New England at Denver 7:15 NFLN  Monday, Dec. 25 Las Vegas at Kansas City 12:00 CBS New York Giants at Philadelphia 3:30 FOX	Detroit	at Minnesota	12:00	FOX
Seattle at Tennessee 12:00 CBS Jacksonville at Tampa Bay 3:05 CBS Arizona at Chicago 3:25 FOX Dallas at Miami 3:25 FOX New England at Denver 7:15 NFLN  Monday, Dec. 25 Las Vegas at Kansas City 12:00 CBS New York Giants at Philadelphia 3:30 FOX	Washington	at New York Jets	12:00	CBS
Jacksonville at Tampa Bay 3:05 CBS Arizona at Chicago 3:25 FOX Dallas at Miami 3:25 FOX New England at Denver 7:15 NFLN  Monday, Dec. 25 Las Vegas at Kansas City 12:00 CBS New York Giants at Philadelphia 3:30 FOX		at Tennessee	12:00	CBS
Arizona at Chicago 3:25 FOX Dallas at Miami 3:25 FOX New England at Denver 7:15 NFLN  Monday, Dec. 25 Las Vegas at Kansas City 12:00 CBS New York Giants at Philadelphia 3:30 FOX	Jacksonville		3:05	CBS
Dallas at Miami 3:25 FOX New England at Denver 7:15 NFLN  Monday, Dec. 25  Las Vegas at Kansas City 12:00 CBS New York Giants at Philadelphia 3:30 FOX			3:25	FOX
Monday, Dec. 25 Las Vegas at Kansas City 12:00 CBS New York Giants at Philadelphia 3:30 FOX	Dallas		3:25	FOX
Las Vegas at Kansas City 12:00 CBS New York Giants at Philadelphia 3:30 FOX	New England	at Denver	7:15	NFLN
Las Vegas at Kansas City 12:00 CBS New York Giants at Philadelphia 3:30 FOX	Monday, Dec. 2	5		
New York Giants at Philadelphia 3:30 FOX			12:00	CBS
Baitimore at San Francisco 7:15 ABC				
	Baitimore	at San Francisco	7:15	ABC

### **LAST WEEK'S STARTERS**

		Titans vs. Texans   Seal	nawks v	/s. 49	Pers (Dec. 10)
	TI	TANS OFFENSE		SEA	HAWKS DEFENSE
WR	10	DeAndre Hopkins	DE	99	Leonard Williams
LT	79	Jaelyn Duncan	NT	90	Jarran Reed
LG	77	Peter Skoronski	DE	97	Mario Edwards Jr.
С	55	Aaron Brewer	LB	52	Darrell Taylor
RG	60	Daniel Brunskill	OLB	53	Boye Mafe
RT	75	Dillon Radunz	ILB	54	Bobby Wagner
TE	85	Chig Okonkwo	ILB	56	Jordyn Brooks
WR	15	Nick Westbrook-Ikhine	СВ	21	Devon Witherspoon
WR	16	Treylon Burks	RCB	27	Tariq Woolen
QB	8	Will Levis	S	33	Jamal Adams
RB	22	Derrick Henry	S	6	Quandre Diggs
	<b>T</b> 1-	TANS DEFENSE		SE VI	HAWKS OFFENSE
OLB	96	Denico Autry	WR	11	Jaxon Smith-Njigba
DL	69	TK McI endon Jr	WR	14	DK Metcalf
DL	97	Quinton Bohanna	LT	67	Charles Cross
DL	94	Jaleel Johnson	LG	68	Damien Lewis
OLB	58	Harold Landry III	C	63	
ILB	50	Jack Gibbens	RG	75	Anthony Bradford
ILB	2	Azeez Al-Shaair	RT	72	Abraham Lucas
СВ	21	Roger McCreary	TE	87	Noah Fant
СВ	0	Sean Murphy-Bunting	WR	16	Tyler Lockett
S	35	K'Von Wallace	QB	2	Drew Lock
S	37	Amani Hooker	RB	9	Kenneth Walker III

NOTE: Seattle's record and statistics do not include game vs. Philadelphia on Monday, Dec. 18



### WHERE THE TEAMS RANK IN 2023

2022 OFFENSIV	E STATISTICS AND N	FL RANKING	2022 <u>DEFENSIVE</u> STATISTICS AND NFL RANKING					
	TITANS	SEAHAWKS		TITANS	SEAHAWKS			
OFFENSIVE CATEGORY	STAT (RANK)	STAT (RANK)	DEFENSIVE CATEGORY	STAT (RANK)	STAT (RANK)			
Yards / Game	293.7 (26)	324.9 (20)	Yards / Game	339.3 (19)	367.0 (28)			
Yards / Play	4.95 (23)	5.45 (10)	Yards / Play	5.22 (17)	5.46 (24)			
Rushing Yards / Game	104.0 (18)	92.0 (28)	Rushing Yards / Game	112.9 (17)	123.4 (23)			
Rushing Yards / Play	3.98 (22)	4.01 (19)	Rushing Yards / Play	3.86 (7)	4.43 (23)			
Passing Yards / Game	189.7 (24)	232.9 (15)	Passing Yards / Game	226.4 (22)	243.6 (26)			
Passing Yards / Play	6.42 (20)	6.80 (9)	Passing Yards / Play	6.89 (25)	6.70 (20)			
Interception Rate	2.42% (22)	2.70% (25)	Interception Rate	0.87% (32)	1.90% (23)			
Sacks / Pass Attempt	12.08% (30)	7.19% (16)	Sacks / Pass Attempt	8.91% (9)	8.25% (12)			
First Downs / Game	17.5 (27)	18.8 (20)	First Downs / Game	19.5 (17)	21.9 (30)			
Punt Return Avg	7.6 (26)	11.0 (6)	Punt Return Avg	11.2 (23)	6.3 (5)			
Kickoff Return Avg	20.4 (27)	26.2 (3)	Kickoff Return Avg	23.0 (16t)	22.1 (13)			
Field Goals Made	96.43% (3)	78.79% (25t)	3rd Down Pct	36.79% (10)	45.76% (30)			
3rd Down Pct	32.77% (28)	33.33% (27)	4th Down Pct	66.67% (30t)	36.84% (1)			
4th Down Pct	57.14% (9t)	37.50% (32)	Red Zone Pct	37.25% (1)	65.00% (26)			
Red Zone Pct	43.90% (31)	50.00% (22t)	Goal to Go%	44.00% (1)	78.57% (24t)			
Goal to Go%	61.11% (28t)	68.00% (22t)	Points / Game	21.5 (17t)	24.5 (25t)			
Avg Time of Possession	29:11 (21)	27:22 (32)	Point Differential / Game	-3.1 (24)	-2.9 (21)			
Points / Game	18.4 (26t)	21.5 (18)	Yard Differential / Game	-45.6 (25)	-42.1 (22)			
Turnover Ratio	-6 (24t)	+1 (14t)						

### SEAHAWKS HEAD COACH PETE CARROLL

### PETE CARROLL AT A GLANCE

- Regular season record: 167-119-1
- Postseason record: 11-11
- Overall record: 178-130-1
- vs. Titans: 2-3
- on the road vs. Titans: 0-2
- at home vs. Titans: 2-1
- vs. Mike Vrabel: 0-1
- Year as Seahawks head coach: 14
- Year as NFL head coach: 18



### Pete Carroll's Assistant Coaching Staff:

Roy Anderson Secondary

Nate Carroll **Assistant Special Teams** 

Andy Dickerson Running Backs

Strength and Conditioning Assistant Thomas Garcia

John Glenn Linebackers Clint Hunt

Larry Izzo Special Teams Coordinator Donovan Jackson Offensive Assistant BT Jordan Pass Rush Specialist Kerry Joseph Assistant Quarterbacks Keli'l Kekuewa Assistant Offensive Line

Sanjay Lal Offensive Passing Game Coordinator **Damione Lewis** Assistant Defensive Line/Defensive Tackles

**Defensive Coordinator** 

Ivan Lewis Head Strength and Conditioning

Pat McPherson Tight Ends

Run Game Coordinator/Running Backs **Chad Morton** 

Greg Olson Quarterbacks

Mark Philipp Strength and Conditioning Assistant

Robbie Picazo Offensive Assistant

Defensive Passing Game Coordinator/Senior Assistant Karl Scott **Deshawn Shead** Assistant Defensive Backs/Cornerbacks

Carl Smith Associate Head Coach Tracy Smith **Assistant Special Teams** 

**Grant Steen** Strength and Conditioning Assistant

Neiko Thorpe **Defensive Assistant** 

Will Tukuafu Defensive Assistant/Defensive Line Danny van Dijk Strength and Conditioning Assistant

Shane Waldron Offensive Coordinator

Jamie Yanchar Assistant Strength and Conditioning

Pete Carroll was named the eighth head coach in Seattle Seahawks history on Jan. 11, 2010.

Page 8

In 2022, despite the departure of several key veterans, the Seahawks returned to the postseason with a 9-8 regular season record.

In his tenure as head coach in Seattle, Carroll and Executive VP/General Manager John Schneider constructed the best teams in franchise history with a 134-88-1 regular season record, back-to-back Super Bowl appearances in 2013-14, five consecutive 10-plus win seasons from 2012-16, and five NFC West division titles.

Between 2012 and 2015, Seattle led the NFL in scoring defense four years in a row, becoming the first defense in the Super Bowl era to accomplish the feat. The famous 'Legion of Boom' unit was led by Pro Bowl defensive backs Richard Sherman, Kam Chancellor and Earl Thomas. In 2013, Carroll led the team to its first title in franchise history with a win over the Broncos in Super Bowl XLVIII before returning to the Super Bowl in 2014, falling to the Patriots in Super Bowl

Carroll's time in Seattle came after nine seasons (2001-09) as the head coach at the University of Southern California, where he won seven consecutive Pac-10 titles (2002-08), two national championships (2003-04), coached three Heisman Trophy winners (Carson Palmer, Matt Leinart, Reggie Bush), and led the Trojans to a 97-19 record.

He began his NFL career as defensive backs coach for the Bills in 1984 and the Vikings from 1985-89 before becoming the Jets defensive coordinator from 1990-93 and head coach of the Jets in 1994. He then spent two seasons as defensive coordinator of the 49ers from 1995-96, before leading the Patriots to a 28-23 overall record as a head coach from 1997-99.

Carroll began his coaching career as a graduate assistant at his alma mater, the University of the Pacific, from 1974-76. He then served in the same role at Arkansas in 1977, and then a season each as an assistant with the secondary at Iowa State (1978) and Ohio State (1979). He spent the next three seasons as defensive coordinator at North Carolina State (1980-82), before returning to Pacific as offensive coordinator and assistant head coach (1983).

Carroll was a two-time All-Pacific Coast Conference free safety at Pacific after transferring from Marin Junior College after the 1970 season. He is a native of San Francisco, Calif.

### PETE CARROLL'S COACHING BACKGROUND

2010-present: Seattle Seahawks - Head Coach 2001-09: Southern California - Head Coach 1997-99: New England Patriots - Head Coach 1995-96: San Francisco 49ers - Defensive Coordinator

1994: New York Jets - Head Coach

1990-93: New York Jets - Defensive Coordinator 1985-89: Minnesota Vikings - Defensive Backs 1984: Buffalo Bills - Defensive Backs

1983: University of the Pacific - Asst. to the Head Coach/Offensive Coordinator 1980-82: North Carolina State - Defensive Coordinator/Secondary

1979: Ohio State - Secondary 1978: Iowa State - Secondary Arkansas - Graduate Assistant 1977:

1974-76: University of the Pacific - Graduate Assistant

### TITANS-SEAHAWKS CONNECTIONS

### TEAM AND LOCAL CONNECTIONS

### **FORMER TITANS**

Seahawks defensive end Mario Edwards Jr. played for the Titans in 2022. He started seven games and finished with 17 tackles, three sacks, and a career-high 11 quarterback hits in 13 games played.

### SEAHAWKS WITH TENNESSEE CONNECTIONS

- ➤ Seahawks offensive lineman McClendon Curtis is a native of Chattanooga, Tenn., and attended Central High School (Chattanooga) and was named a three-star prospect by 247sports.com and an all-state selection. He spent six collegiate seasons at the University of Tennessee-Chattanooga from 2017-22. He played in 49 games with 38 starts for the Mocs, was named first team All-America by Phil Steele among others, and was given the Jacobs Blocking Award in 2022, honoring the top offensive lineman in the Southern Conference.
- Seahawks linebacker Darrell Taylor played collegiately at the University of Tennessee, where he finished his career with 118 tackles, 19.5 sacks, and 26.5 tackles for loss in 43 games played with 22 starts. His 19.5 sacks are tied for tenth-most in school history.
- Seahawks pass rush specialist B.T. Jordan served as a graduate assistant at Austin Peay University in 2013 before becoming the full-time defensive line coach in 2014-15.

### **TITANS WITH SEATTLE/WASHINGTON AREA CONNECTIONS**

- ➤ Titans defensive back **Elijah Molden** went to West Linn High School in his hometown of West Linn, Ore. He was listed as the No. 2 overall prospect in the state by ESPN.com and 247sports.com. Molden then played four seasons at the University of Washington (2017-20), where he appeared in 44 games with 20 starts. He finished his college career with 153 tackles, five interceptions, 25 passes defensed, four forced fumbles, two fumble recoveries and seven tackles for loss. He earned first team All-Pac-12 honors on defense as a junior and senior, and was named second team All-Pac-12 as an all-purpose/special teams player as a sophomore.
- ➤ Titans offensive lineman **Andre Dillard** was born in Woodinville, Wash., located just across Lake Washington from Seattle. Dillard attended Woodinville High School, where he was named All-KingCO first team and KingCO 4A Credit Division Offensive Lineman of the Year as a senior. He played collegiately at Washington State University from 2014-18, where he appeared in 42 career games with 39 starts at left tackle and was a two time All-Pac-12 selection. Dillard's father, Mitch, also played football at Washington State and is a former Cougars offensive line coach.
- ➤ Titans offensive lineman Calvin Throckmorton was born in Bellevue, Wash., and attended Newport (Bellevue) High School, where he was a consensus three-star and top-10 prospect in the state. He played collegiately at the University of Oregon from 2015-19, and made 52 consecutive starts for the Ducks.

### **COACHING CONNECTIONS**

- Titans head coach **Mike Vrabel** and Seahawks special teams coordinator **Larry Izzo** played together with the Patriots for eight years (2001-08). Vrabel and Izzo both played linebacker and helped the Patriots to three Super Bowl wins during their time there. Also during Vrabel's time in New England, Seahawks offensive line coach **Andy Dickerson** worked in the operations department, first as an intern in 2004 and then on a full-time basis the following year. Seahawks offensive coordinator **Shane Waldron** also worked with the Patriots in various capacities across five seasons with the franchise. Beginning in 2002, Waldron served as an operations intern for two seasons before being promoted to the title of an operations assistant in 2004, when he handled special teams quality control duties in addition to overseeing the completion of weekly game plans.
- Titans head coach Mike Vrabel and Seahawks special teams coordinator Larry Izzo would cross paths again, but this time as coaches in Houston (2016-17). Vrabel served as the linebackers coach before getting promoted to defensive coordinator, while Izzo served as the assistant special teams coach for the club. Also on the staff during that time were Titans assistant director of sports performance Brian Bell, defensive coordinator Shane Bowen, inside linebackers coach Bobby King, offensive coordinator Tim Kelly, quarterbacks coach Charles London and passing game analyst Pat O'Hara.

	FOR	MER NFL TEAMMAT	ES
		LS Morgan Cox Roy Anderson (coach)	(2010-20) (2009-11)
		OLB Trevis Gipson  DE Mario Edwards Jr.  DB Artie Burns  OL Jason Peters	(2020-22) (2020-21) (2021) (2021)
	<b>*</b>	LB Luke Gifford  OL Jason Peters Sanjay Lai (coach)	(2019-22) (2022) (2018-19)
		Justin Outten (coach)  DL Dre'Mont Jones	(2022) (2019-22)
<b>S</b>		WR DeAndre Hopkins WR Chris Moore Mike Vrabel (coach) Shane Bowen (coach) Pat O'Hara (coach) Bobby King (coach) Charles London (coach) Tim Kelly (coach) Larry Izzo (coach) Robbie Picazo (coach) Carl Smith (coach) Tracy Smith (coach)	(2013-19) (2021-22) (2014-17) (2016-17) (2015-17) (2017-21) (2014-17) (2014-21) (2016-17) (2022) (2019-20) (2018-20)
		Chris Harris (as player) Greg Olson (coach)	(2012) (2012)
P	<b>*</b>	Ran Carthon (GM)  Andy Dickerson (coach)	(2012-16) (2012-20)
RAIDERS		DL Denico Autry Rob Moore (coach) DL Mario Edwards Jr. Tracy Smith (coach) Greg Olson (coach) Neiko Thorpe (coach)	(2014-17) (2015-17) (2015-17) (2015-17) (2013-14) (2014-15)
NEW TORK JETS		K Nick Folk  DB Jamal Adams  DL Myles Adams  QB Geno Smith	(2010-16) (2017-19) (2011-14) (2013-17)

### **TITANS-SEAHAWKS CONNECTIONS**

2023 Regular Season Week 16: Titans vs. Seahawks

### **FORMER NFL TEAMMATES**





Tom Quinn (coach) (2006-21)



**DB Julian Love** (2019-21)DL Mario Edwards Jr. (2018)Larry Izzo (coach) (2011-15) Chad Morton (coach) (2005-06)



Mike Vrabel (as player)

(2001-08)



Larry Izzo (as player) Shane Waldron (coach) Andy Dickerson (coach) (2001-08) (2002-04, 08-09) (2004-05)





OL Andre Dillard

(2019-22)

OL Jason Peters (2009-20)





**DB Terrell Edmunds** 

(2018-22)

**DB Artie Burns** (2016-19)





LB Azeez Al-Shaair OL Daniel Brunskill **OLB Arden Key** Ran Carthon (GM)

(2019-22) (2021)(2017-22)

(2019-22)

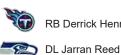


DL Myles Adams

(2015-16)

### **FORMER COLLEGE TEAMMATES**





**RB** Derrick Henry

(2013-15)(2014-15)





**DB Roger McCreary** 

(2018-21)





LB Derick Hall

(2019-22)





TE Josh Whyle (2018-22)**DB Coby Bryant** (2017-21)





WR Kyle Philips

(2018-21)

**RB Zach Charbonnet** 

(2021-22)





DB Amani Hooker

TE Noah Fant

(2016-18)

(2016-18)





OLB Arden Key

**DB Jamal Adams** 

(2015-17)



Mike Sullivan (coach)

(2000)

(2014-16)

Damione Lewis (as player)

(1997-2000)





LB Jack Gibbens

**DB Julian Love** 

LS Chris Stall

**DB Tre Avery** 

(2021)

LB Boye Mafe (2018-21)





Scott Booker (coach)

(2010-16)(2016-18)





QB Will Levis

(2019-22)

(2019-20)







OL Raiqwon O'Neal

(2018-21)(2018-21)





DB Elijah Molden TE Will Dissly

(2017-20)(2014-17)





OL Andre Dillard

(2017-21)

(2014-18)



### CAREER GAME-BY-GAME STATS VS. THE SEAHAWKS: TITANS OFFENSE

### **QUARTERBACKS**

Ryan Tanne	hill (Passi	na)														
Date	Opp	W-L	G/S	Att	Cmp	Pct	Yds	Yd/A	TD	TD%	Int	Int%	Lg	Sk	Lst	Rate
11/25/12	Sea	W	QB	26	18	69.2	253	9.73	1	3.8	1	3.8	39	1	7	97.1
9/11/16	@Sea	L	QB	29	16	55.2	186	6.41	0	0.0	0	0.0	50	5	36	74.8
9/19/21	@Sea	W	QB	40	27	67.5	347	8.68	0	0.0	0	0.0	51	3	27	94.5
Totals		2-1	3/3	95	61	64.2	786	8.27	1	1.1	1	1.1	51	9	70	89.2
Ryan Tanne	ehill (Rushi	ng)														
Date	Opp	W-L	G/S	Att	Yds	Avg	Lg	TD								
11/25/12	Sea	W	QB	4	33	8.3	19	0								
9/11/16	@Sea	L	QB	5	17	3.4	11	1								
9/19/21	@Sea	W	QB	4	27	6.8	19	0								
Totals		2-1	3/3	13	77	5.9	19	1								
Will Levis (	Passing)															
Date	Opp	W-L	G/S	Att	Cmp	Pct	Yds	Yd/A	TD	TD%	Int	Int%	Lq	Sk	Lst	Rate
None																
Totals		0-0	0/0	0	0	-	0	-	0	-	0	0.0	-	0	0	-
Will Levis (	Rushina)															
Date	Opp	W-L	G/S	Att	Yds	Avg	Lg	TD								
None	Орр	44-L	G/3	All	ius	Avg	Lg	10								
Totals		0-0	0/0	0	0	_	_	0								
Malik Willis	(Passing)															
Date	Орр	W-L	G/S	Att	Cmp	Pct	Yds	Yd/A	TD	TD%	Int	Int%	Lg	Sk	Lst	Rate
None																
Totals		0-0	0/0	0	0	-	0	-	0	-	0	0.0	-	0	0	-
Malik Willis	(Rushina)															
Date	Opp	W-L	G/S	Att	Yds	Avg	Lg	TD								
None																
Totals		0-0	0/0	0	0	-	-	0								

### **RUNNING BACKS**

Derrick Henr	у				R	ushing				Re	eceiving		
Date	Орр	W-L	G/S	Att	Yds	Avg	Lg	TD	Rec	Yds	Avg	Lg	TD
9/24/17	Sea	W		13	54	4.2	25	0	1	10	10.0	10	0
9/19/21	@Sea	W	RB	35	182	5.2	60	3	6	55	9.2	15	0
Totals		2-0	2/1	48	236	4.9	60	3	7	65	9.3	15	0
Tyjae Spears	<b>.</b>			R	ushing				R	eceiving			
Date	Орр	W-L	G/S	Att	Yds	Avg	Lg	TD	Rec	Yds	Avg	Lg	TD
None													
Totals		0-0	0/0	0	0	-	-	0	0	0	-	-	0
Jonathan Wa	ard			R	ushing				R	eceiving			
Date	Орр	W-L	G/S	Att	Yds	Avg	Lg	TD	Rec	Yds	Avg	Lg	TD
10/25/20	Sea	W		0	0	-	-	0	0	0	-	-	0
11/19/20	@Sea	L		0	0	-	-	0	0	0	-	-	0
1/9/22	Sea	L		0	0	-	-	0	1	2	2.0	2	0
Totals		1-2	3/0	0	0	-	-	0	1	2	2.0	2	0

### **TIGHT ENDS**

Chig Oko	Chig Okonkwo											
Date	Орр	W-L	G/S	Rec	Yds	Avg	Lg	TD				
None												
Totals		0-0	0/0	0	0	-	-	0				
Kevin Rad	der											
Date	Орр	W-L	G/S	Rec	Yds	Avg	Lg	TD				
None												
Totals		0-0	0/0	0	0	-	-	0				

Trevon W	esco							
Date	Орр	W-L	G/S	Rec	Yds	Avg	Lg	TD
12/13/20	@Sea	L	TE	0	0	-	-	0
Totals		0-1	1/1	0	0	-	-	0
Josh Why	le							
Date	Орр	W-L	G/S	Rec	Yds	Avg	Lg	TD
None								
Totals		0-0	0/0	0	0	-	-	0

### CAREER GAME-BY-GAME STATS VS. THE SEAHAWKS: TITANS OFFENSE

### **WIDE RECEIVERS**

Treylon Bu	rks							
Date	Орр	W-L	G/S	Rec	Yds	Avg	Lg	TD
None								
Totals		0-0	0/0	0	0	-	-	0
Colton Dov	vell							
Date	Орр	W-L	G/S	Rec	Yds	Avg	Lg	<u>TD</u>
None								
Totals		0-0	0/0	0	0	-	-	0
DeAndre H	opkins							
Date	Opp	W-L	G/S	Rec	Yds	Avg	Lg	TD
9/29/13	Sea	L	WR	2	27	13.5	16	0
10/29/17	@Sea	L	WR	8	224	28.0	72	1
10/25/20	Sea	W	WR	10	103	10.3	35	1
11/19/20	@Sea	L	WR	5	51	10.2	23	0
11/6/22	Sea	L	WR	4	36	9.0	22	1
Totals		1-4	5/5	29	441	15.2	72	3

Mason Kin	sey							
Date	Орр	W-L	G/S	Rec	Yds	Avg	Lg	<u>TD</u>
None								
Totals		0-0	0/0	0	0	-	-	0
Chris Moor	·e							
Date	Орр	W-L	G/S	Rec	Yds	Avg	Lg	TD
10/20/19	@Sea	W		1	3	3.0	3	0
Totals		1-0	1/0	1	3	3.0	3	0
Kyle Philip	s							
Date	Opp	W-L	G/S	Rec	Yds	Avg	Lg	TD
None								
Totals		0-0	0/0	0	0	-	-	0
Nick Westh	rook-lkhin	e						
Date	Opp	W-L	G/S	Rec	Yds	Avg	Lg	TD
9/19/21	@Sea	W		1	6	6.0	6	0
Totals	•	1-0	1/0	1	6	6.0	6	0

Page 12

### CAREER GAME-BY-GAME STATS VS. THE SEAHAWKS: TITANS SPECIALISTS

### **KICKERS**

Nick Folk															
Date	Орр	W-L	FGM	FGA	Pct	XPM	XPA	1-19	20-29	30-39	40-49	50+	Lg	KO	TB
11/27/08	Sea	W	2	2	100.0	4	4	0-0	0-0	0-0	2-2	0-0	42	7	0
11/1/09	Sea	W	1	2	50.0	5	5	0-0	0-0	0-0	1-2	0-0	40	0	0
11/11/12	@Sea	L	0	0	-	1	1	0-0	0-0	0-0	0-0	0-0	-	2	0
10/2/16	Sea	L	1	1	100.0	2	2	0-0	0-0	1-1	0-0	0-0	34	3	1
9/20/20	@Sea	L	1	2	50.0	3	3	0-0	1-1	0-0	0-0	0-1	25	0	0
Totals		2-3	5	7	71.4	15	15	0-0	1-1	1-1	3-4	0-1	42	12	1

### **PUNTERS**

Ty Zentner										
Date	Орр	W-L I	Num	Blk	Yds	Avg	Lg	TB	In20 Ne	tAvg
None										
Totals		0-0	0	0	0	-	-	0	0	-

### **RETURNERS**

Eric Garro	r												
Date	Орр	W-L	PR	FC	Yds	Avg	Lg	TD	KR	Yds	Avg	Lg	TD
None													
Totals		0-0	0	0	0	-	-	0	0	0	-	-	0
Mason Kin	sey												
Date	Орр	W-L	PR	FC	Yds	Avg	Lg	TD	KR	Yds	Avg	Lg	TD
None													
Totals		0-0	0	0	0	-	-	0	0	0	-	-	0
Chris Moo	re												
Date	Орр	W-L	PR	FC	Yds	Avg	Lg	TD	KR	Yds	Avg	Lg	TD
10/20/19	@Sea	W	0	0	0	-	-	0	0	0	-	-	0
Totals		1-0	0	0	0	-	-	0	0	0	-	-	0
Kyle Philip	s												
Date	Орр	W-L	PR	FC	Yds	Avg	Lg	TD	KR	Yds	Avg	Lg	TD
None													
Totals		0-0	0	0	0	-	-	0	0	0	-	-	0
Tyjae Spea	ırs												
Date	Орр	W-L	PR	FC	Yds	Avg	Lg	TD	KR	Yds	Avg	Lg	TD
None													
Totals		0-0	0	0	0	-	-	0	0	0	-	-	0

#### 🗑 TennesseeTitans.com/Media CAREER GAME-BY-GAME STATS VS. THE SEAHAWKS: TITANS DEFENSE Azeez Al-Shaair (LB) Date Opp W-L G/S Tackle Sack FR 11/11/19 Sea 0 0.0 0 0 0 12/29/19 @Sea W SLB 3 0.0 0 0 0 11/1/20 @Sea L 1 0.0 0 0 0 1/3/21 Sea SLB 9 0.0 0 0 L 0 10/3/21 Sea L SLB 10 0.0 0 0 0 @Sea SLB 12/5/21 L 15 0.5 0 1 0 9/18/22 Sea W LB 1 0.0 0 0 0 12/15/22 @Sea W SLB 3 0.0 0 0 0 **Totals** 8/6 42 0.5 0 **Playoffs** W 3 1/14/23 Sea SLB 0.0 0 0 0 **Playoff Totals** 3 1-0 1/1 0.0 0 0 0 Denico Autry (DL) FR Date Opp W-L G/S Tackle Sack Int FF 0.0 11/2/14 0 0 0 0 @Sea L 9/19/21 @Sea W 3 1.5 0 0 0 2/0 3 0 **Totals** 1-1 1.5 0 0 Tre Avery (CB) Date W-L G/S Tackle Sack FF FR None **Totals** 0-0 0/0 0 0.0 0 0 0 Quinton Bohanna (DL) Date Opp W-L G/S Tackle Sack Int FF FR None **Totals** 0-0 0/0 0 0.0 0 0 0 Mike Brown (S) G/S FF FR Date Opp W-L Tackle Sack Int None **Totals** 0-0 0/0 0 0.0 0 0 0 **Keondre Coburn (DL)** FF Date Opp W-L G/S Tackle Sack Int FR None **Totals** 0-0 0/0 0 0.0 0 0 0 Terrell Edmunds (S) W-L G/S FF FR Date Opp **Tackle** Sack Int Sea 9/15/19 SS 0.0 0 0 L 11 0 10/17/21 Sea W SS 3 0.0 0 0 0 **Totals** 1-1 2/2 14 0.0 0 0 0 Eric Garror (DB) Date W-L G/S **Tackle** Sack Int FF FR Opp None **Totals** 0-0 0/0 0 0.0 0 0 0 Jack Gibbens (LB) Date W-L G/S **Tackle** Sack FF FR Opp Int None **Totals** 0-0 0/0 0 0.0 0 0 0 Luke Gifford (LB) W-L G/S Tackle Sack FF FR Date Opp Int 9/27/23 @Sea L 0 0.0 0 0 0 **Totals** 0-1 1/0 0 0.0 0 0 0 Trevis Gipson (OLB) Date Opp W-L G/S **Tackle** Sack Int FF FR 12/26/21 W LB 3 0.5 0 0 0 @Sea 1/1 3 0.5 0 0 **Totals** 1-0 0 Amani Hooker (S) W-L FR Date Opp G/S **Tackle** Sack Int FF

None **Totals** 

0-0

0/0

0

0.0

0

0

0

**Totals** 

Date	Орр	W-L	G/S	Tackle	Sack	Int	FF	FR
12/10/18	@Sea	L		1	0.0	0	0	0
12/2/19	@Sea	L		2	0.0	0	0	0
10/11/20	@Sea	L	DT	2	0.0	0	0	0
12/12/21	Sea	L		2	0.0	0	0	0
Totals		0-4	4/1	7	0.0	0	0	0
	endall (CB)		- 10					
Date None	Орр	W-L	G/S	Tackle	Sack	Int	FF	FR
Totals		0-0	0/0	0	0.0	0	0	0
Arden Key	(OLB)							
Date	Орр	W-L	G/S	Tackle	Sack	Int	FF	FR
10/14/18	Sea	L	DE	4	1.0	0	0	0
10/3/21	Sea	L		2	0.0	0	0	0
12/5/21	@Sea	L		3	0.5	0	0	0
Totals		0-3	3/1	9	1.5	0	0	0
Harold Lan	•	•	- 10					
Date	Opp	W-L	G/S	Tackle	Sack	Int		FR
9/19/21 <b>Totals</b>	@Sea	W <b>1-0</b>	LB <b>1/1</b>	7 <b>7</b>	0.0 <b>0.0</b>	0 <b>0</b>	0 <b>0</b>	0 <b>0</b>
iotais		1-0	1/1	,	0.0	U	U	U
Roger McC Date	reary (CB) Opp	W-L	G/S	Tackle	Sack	Int	FF	FR
None	Орр		0/0	Taorrio	Ouck			
Totals		0-0	0/0	0	0.0	0	0	0
TK McLenc	don Jr. (DE)	)						
Date	Орр	W-L	G/S	Tackle	Sack	Int	FF	FR
None								
Totals		0-0	0/0	0	0.0	0	0	0
Elijah Mold	. ,	147.1	0.10	T11-	01-	la t		<b>-</b>
Date	Opp	W-L	G/S	Tackle	Sack	Int	<u>FF</u>	FR
9/19/21 <b>Totals</b>	@Sea	W <b>1-0</b>	1/0	2 <b>2</b>	0.0 <b>0.0</b>	0 <b>0</b>	0 <b>0</b>	0 <b>0</b>
		1-0	170	_	0.0	Ů	Ū	Ū
Caleb Murp	. ,	\A/ I	CIC	Taakla	Cook	lm4		ED
Date None	Орр	W-L	G/S	Tackle	Sack	Int	FF	FR
None Totals		0-0	0/0	0	0.0	0	0	0
			5,70	·	0.0			·
Sean Murp Date	hy-Bunting Opp	(CB) W-L	G/S	Tackle	Sack	Int	FF	FR
11/3/19	@Sea	L	CB	3	0.0	0	0	0
11/13/13	Sea	W	OD	3	0.0	0	0	0
Totals	Oca	1-1	2/1	6	0.0	0	0	0
O.: D	n/ // 5\							
Otis Reese Date	Opp	W-L	G/S	Tackle	Sack	Int	FF	FR
None								
Totals		0-0	0/0	0	0.0	0	0	0
Jeffery Sim Date	-	) W-L	G/S	Tackle	Sack	Int	FF	FR
9/19/21	Opp @Sea	W-L	DT	1 1 1	0.5	0	<u></u>	<u> </u>
Totals	woca	1-0	1/1	1	0.5	0	0	0
K'Von Wall	ace (S)							
Date	Opp	W-L	G/S	Tackle	Sack	Int	FF	FR
11/30/20	Sea	L	5,0	0	0.0	0	0	0
10/22/23	@Sea	L		0	0.0	0	0	0
Totals	<u> </u>	0-2	2/0	0	0.0	0	0	0
Rashad We	eaver (OLB)	)						
Date	Орр	W-L	G/S	Tackle	Sack	Int	FF	FR
9/19/21	@Sea	W		0	0.0	0	0	0
5/ 15/Z I	<i>w</i> sea	٧V		U	0.0	U	U	

1/0

0.0

### **REGULAR TITANS LINEUP**

### **OFFENSIVE STARTERS**

16-Treylon Burks (6-2, 225, 2nd Year/2nd with Titans, Arkansas) - The 18th overall pick in 2022 tied for third on the team in receiving yards (444) and tied for third in receptions (33) as a rookie. In three years at Arkansas (2019-21), he became the sixth all-time leading receiver in school history (146 receptions for 2,399 yards) and tied for the fifth-most touchdown catches in school annals (18).

	G	GS	Rec	Yds	Avg	Lg	TD
2023	8	7	12	185	15.4	70	0
Career	19	13	45	629	14.0	70	1

88-Trevon Wesco (6-3, 267, 5th year/1st with Titans, West Virginia) - A fourth-round pick in 2019, Wesco began his career with three years at the New York Jets (2019-21) and one season with the Bears (2022) before joining the Titans as an unrestricted free agent in 2023.

	G	GS	Rec	Yds	Avg	Lg	TD
2023	14	10	1	21	21.0	21	0
Career	68	23	9	134	14.9	32	0

79-Jaelyn Duncan (6-6, 306, Rookie, Maryland) - The sixth-round pick (186th overall) played five seasons at Maryland, where he appeared in 42 games with 39 starts at left tackle.

2023 & Career G/GS: 8/4

TennesseeTitans.com/Media

77-Peter Skoronski (6-4, 313, Rookie, Northwestern) - The 11th overall pick did not miss a game or a start in his three seasons at Northwestern, appearing in 33 contests at left tackle. In his third year, he became the first unanimous first-team All-American in Northwestern history. 2023 & Career G/GS: 11/11

55-Aaron Brewer (6-1, 295, 4th Year/4th with Titans, Texas State) - The former undrafted free agent emerged as a full-time starter in 2022 at left guard before shifting to center for 2023. He started 23 games from 2020-22. 2023 G/GS: 14/14, Career G/GS: 55/37

60-Daniel Brunskill (6-5, 300, 5th Year/1st with Titans, San Diego St.) -After entering the NFL as a rookie free agent in 2017, he spent two years with Atlanta before joining the 49ers in 2019. He started 42 total games at four different positions before arriving in Tennessee. 2023 G/GS: 13/13, Career G/GS: 74/55

75-Dillon Radunz (6-6, 301, 3rd Year/3rd with Titans, North Dakota State) - The 2021 second-round draft pick appeared in 23 games with five starts in his first two seasons, including four starts in 2022. He started 32 career games at left tackle in college.

2023 G/GS: 13/8, Career G/GS: 36/13

85-Chig Okonkwo (6-3, 238, 2nd Year/2nd with Titans, Maryland) - The 2022 fourth-rounder set the franchise rookie tight end record with 450 receiving yards and tied for the third-best reception total (32) among Titans/ Oilers rookie tight ends. At Maryland (2018-21), he had 77 catches for 717 vards and eight touchdowns.

	G	GS	Rec	Yds	Avg	Lg	TD
2023	14	9	43	395	9.2	39	0
Career	31	17	75	845	11.3	48	3

WR 10-DeAndre Hopkins (6-1, 212, 11th Year/1st with Titans, Clemson) - A first-round pick in 2013, the five-time Pro Bowler played in Houston from 2013-19 and in Arizona from 2020-22. During his first 10 seasons, he led the NFL in receptions (853) and was second in receiving yards (11,298).

	G	GS	Rec	ras	Avg	Lg	עו
2023	14	14	59	919	15.6	61t	6
Career	159	159	912 1	2,217	13.4	76t	77

8-Will Levis (6-4, 229, Rookie, Kentucky) - The second-round pick (33rd overall) spent two years at Kentucky after beginning his collegiate career at Penn State. He was 17-7 as a starter at Kentucky, passing for 5,233 yards and 43 touchdowns with 11 additional rushing touchdowns.

	G	GS	Att	Cmp	Pct	Yds	TD	Int	Lg	Sk	Rate
'23/Career	8	8	249	147	59.0	1,792	8	4	61t	27	85.3

22-Derrick Henry (6-3, 247, 8th Year/8th with Titans, Alabama) - The former Heisman winner, 2016 second-round pick and two-time NFL rushing champion (2019-20) finished second in the NFL in rushing in 2022 (1,538 yards). No NFL player had more rushing yards (8,335) or rushing touchdowns (78) from 2016 to 2022.

	G	GS	Att	Yds	Avg	Lg	TD	Rec	Yds	Avg	Lg	TD
2023	14	14	230	884	3.8	63	10	27	203	7.5	46	0
Career	116	85	1,980	9,219	4.7	99t	88	154	1,447	9.4	75t	3

### **OFFENSIVE RESERVES**

Page 14

71-Andre Dillard (6-5, 315, 5th Year/1st with Titans, Washington State) -The 22nd overall pick in 2019 spent four years in Philadelphia before signing with the Titans in 2023. He appeared in 43 games with nine starts for the Eagles

2023 G/GS: 13/8, Career G/GS: 56/17

WR 14-Colton Dowell (6-3, 312, Rookie, Tennessee-Martin) - The seventhround pick and native of Lebanon, Tenn., appeared in 47 collegiate games and totaled 177 receptions for 2,796 yards and 19 touchdowns.

G GS Rec Yds Avg Lg TD 2023/Career 0 0 0

C/G 62-Corey Levin (6-4, 307, 5th Year/5th with Titans, Chattanooga) - A sixthround pick in 2017, Levin re-joined the Titans in 2021 after being claimed off waivers from the N.Y. Jets. He also spent time with the Broncos, Bears and Patriots. His 17 games played and three starts in 2022 were career highs. 2023 G/GS: 13/0, Career G/GS: 58/4

11-Chris Moore (6-1, 200, 8th Year/1st with Titans, Cincinnati) - A fourth-WR round pick in 2016, Moore spent five seasons with the Ravens before playing with the Texans from 2021-22. He had a career-best 48 receptions and 548 vards in 2022.

	G	GS	Rec	ras	Avg	Lg	עו
2023	14	4	17	353	20.8	49	0
Career	103	17	133	1,639	12.3	67t	8

18-Kyle Philips (5-11, 189, 2nd Year/2nd with Titans, UCLA) - The fifthround receiver was limited to four games as a rookie due to injuries. At UCLA, he totaled 163 receptions for 1,821 yards and 17 touchdowns, and he added 25 punt returns for 496 yards (19.8 avg.) and two scores.

	G	GS	Rec	Yds	Avg	Lg	10
2023	8	0	13	166	12.8	29	0
Career	12	0	21	244	11.6	29	0

32-Tviae Spears (5-11, 195, Rookie, Tulane) - The third-round pick appeared in 33 games with 20 starts at Tulane, totaling 2,910 yards and 31 touchdowns on 427 carries and adding 48 receptions for 564 yards and three scores. He ended his career as the school's all-time leader in yards per carry (6.8).

G	GS	Att	Yds	Avg	Lg	TD	Rec	Yds	Avg	Lg	TD
'23/Career 14	0	82	388	4.7	23	1	40	288	7.2	48	0

QB 17-Ryan Tannehill (6-4, 217, 12th Year/5th with Titans, Texas A&M) -Acquired via trade from Miami in 2019, he led the Titans to three consecutive playoff appearances and two division titles in his first three seasons. From the time he took over as the Titans' starter in 2019 through 2022, his 100.7 passer rating ranked fourth in the NFL.

	G	GS	Att	Cmp	Pct	Yds	TD	Int	Lg	Sk	Rate
2023	7	6	158	98	62.0	1,128	2	6	70	19	71.9
Career	152	149	4.692	3.012	64.2	34.393	214	114	91t	402	91.2

15-Nick Westbrook-Ikhine (6-2, 211, 4th Year/4th with Titans, Indiana) -The former undrafted free agent emerged as a regular on offense in 2021, and in 2022, he set a career high in games (17) and starts (13).

	G	GS	Rec	Yds	Avg	Lg	TD
2023	14	9	28	370	13.2	33t	3
Career	61	30	94	1276	13.6	63t	10

ΤE 81-Josh Whyle (6-7, 248, Rookie, Cincinnati) - The fifth-round pick appeared in 52 games with 20 starts over five seasons at Cincinnati, catching 88 passes for 1,062 yards. His 15 career touchdown grabs set the Bearcats' school record for a tight end.

Avg Rec Yds G GS 2023/Career 11 3 9 94 10.4 24

QB 7-Malik Willis (6-1, 219, 2nd Year/2nd with Titans, Liberty) - The 2022 thirdrounder appeared in eight games with three starts as a rookie. In college, he spent three years at Liberty after transferring from Auburn, and during two seasons as Liberty's starter (2020-21), he led the FBS with 74 total passing (47) and rushing (27) touchdowns.

	G	GS	Att	Cmp	Pct	Yds	TD	Int	Lg	Sk Rate
2023	3	0	5	4	80.0	74	0	0	48	4 118.8
Career	11	3	66	35	53.0	350	0	3	48	14 49.4

### **SPECIALISTS**

46-Morgan Cox (6-4, 233, 14th Year/3rd with Titans, Tennessee) - Cox earned his fifth Pro Bowl berth in 2022. He was signed as an unrestricted free agent in 2021 after playing his first 11 seasons in Baltimore, where he was selected to four Pro Bowls

2023 G/GS: 14/0, Career G/GS: 213/0

### **REGULAR TITANS LINEUP**

S

K 6-Nick Folk (6-1, 225, 16th Year/1st with Titans, Arizona) - Folk spent 15 previous seasons with Dallas (2007-09), New York Jets (2010-2016), Tampa Bay (2017) and New England (2019-22) before a 2023 trade sent him from the Patriots to the Titans. He holds the NFL record for consecutive field goals made (64) under 50 yards.

	G	FGM	FGA	Pct	Lg	XPM	XPA	Pts
2023	14	27	28	96.4	53	22	24	103
Career	225	380	454	83.7	56	480	497	1,620

13-<u>Ty Zentner</u> (6-2, 199, Rookie, Kansas State) - The undrafted rookie was added to the roster with five games remaining following Ryan Stonehouse's season-ending injury. He was originally signed by the Eagles and then spent four games with the Texans in 2023, averaging 42.1 yards on 14 punts.

G	Punt	Yds	Avg	TB	In20	Lg	Blk	NetAvg
<b>2023/Career</b> 6	27	1196	44.3	4	5	58	0	39.8

### **DEFENSIVE STARTERS**

96-<u>Denico Autry</u> (6-5, 285, 10th Year/3rd with Titans, Mississippi State) - Originally a rookie free agent with the Raiders in 2014, he played for the Raiders (2014-17) and Colts (2018-20) before joining the Titans in 2021. His 17 sacks from 2021-22 led the Titans, as did his eight sacks in 2022.

	GP	GS	Tackle	Sack	QBP	TFL	Int	PD	FF	FR	
2023	14	12	44	11.0	50	12	0	4	2	0	
Career	139	87	319	58.5	192	80	0	33	7	3	

NT 94-Jaleel Johnson (6-3, 316, 7th Year/1st with Titans, lowa) - The former fourth-round spent time with the Vikings (2017-20), Texans (2021-22) and Falcons (2022) before joining the Titans in 2023. He appeared in 74 games with 21 starts before arriving in Tennessee.

	GP	GS	Tackle	Sack	QBP	TFL	Int	PD	FF	FR	
2023	9	1	19	1.0	2	0	0	0	1	0	
Career	83	22	144	7.5	17	11	0	0	2	2	

DT 98-Jeffery Simmons (6-4, 305, 5th Year/5th with Titans, Mississippi State) - The 19th overall draft pick in 2019 appeared in 56 games with 54 starts in his first four seasons. From 2020-22, he led the team with 19 sacks, including 7.5 sacks in 2022. He earned Pro Bowl berths in 2021 and 2022.

	GP	GS	Tackle	Sack	QBP	TFL	Int	PD	FF	FR
2023	12	12	44	5.5	38	11	0	1	1	1
Career	68	66	240	26.5	173	37	0	20	3	4

OLB 49-Arden Key (6-5, 240, 6th Year/1st with Titans, Louisiana State) - The former third-round pick signed in Tennessee in 2023 following stops in Oakland/Las Vegas (2018-20), San Francisco (2021) and Jacksonville (2022). He totaled 14 sacks in 71 career games before arriving in Tennessee.

	GP	GS	Tackle	Sack	QBP	TFL	Int	PD	FF	FR
2023	14	6	22	5.0	53	3	0	1	1	0
Career	85	19	120	19.0	171	21	Ω	6	1	1

LB 2-Azeez Al-Shaair (6-2, 228, 5th Year/1st with Titans, Florida Atlantic) The former undrafted free agent signed with the Titans in 2023 after appearing in 56 games with 31 starts in four seasons with the 49ers (2019-22).

	GP	GS	Tackle	Sack	QBP	TFL	Int	PD	FF	<u>FR</u>
2023	14	14	137	2.0	10	6	0	4	0	1
Career	70	45	328	4.0	19	17	2	11	2	4

LB 50-<u>Jack Gibbens</u> (6-3, 242, 2nd Year/2nd with Titans, Minnesota) - The 2022 undrafted rookie appeared in four games with one start in 2022. In college, he posted 92 tackles in one season at Minnesota (2021) after playing four seasons at Abilene Christian (2017-20).

	GP	GS	Tackle	Sack	QBP	TFL	Int	PD	FF	FR
2023	14	13	92	1.0	7	3	0	3	0	0
Career	19	15	119	1.0	7	3	1	4	0	0

OLB 58-Harold Landry III (6-2, 252, 6th Year/6th with Titans, Boston College)

- The 41st overall draft pick in 2018 totaled a team-high 31 sacks from 201821. He started every game for the third consecutive season in 2021 and led the defense with a career-high 12 sacks, earning his first Pro Bowl berth. He missed the entire 2022 campaign while on injured reserve.

	GP	GS	Tackle	Sack	QBP	TFL	Int	PD	FF	FR
2023	14	9	60	8.5	41	9	0	0	0	0
Career	78	61	331	39.5	168	39	2	8	3	2

CB 0-Sean Murphy-Bunting (6-0, 195, 5th Year/1st with Titans, Central Michigan) - The 2019 second-rounder spent his first four seasons in Tampa Bay before signing with the Titans in 2023. In 53 career games with the Bucs, he notched 36 starts and six interceptions.

	GP	GS	Tackle	Sack	QBP	TFL	Int	PD	FF	FR
2023	12	12	48	0.0	3	2	1	6	2	1
Career	65	48	226	1.0	10	8	7	27	6	2

21-Roger McCreary (5-11, 190, 2nd Year/2nd with Titans, Auburn) - The 2022 second-rounder started all 17 games as a rookie and ranked third on the team with 85 tackles. He was a two-year starter at Auburn, where he compiled six interceptions and 35 passes defensed in 42 games (23 starts).

	GP	GS	Tackle	Sack	QBP	TFL	Int	PD	FF	FR	
2023	12	8	63	2.0	4	5	1	5	1	0	
Career	29	25	147	2.0	5	7	2	13	1	0	

37-Amani Hooker (5-11, 210, 5th Year/5th with Titans, Iowa) - The 2019 fourth-round pick played in 53 games with 24 starts in his first four seasons. His six total interceptions from 2020-22 ranked second on the team. Injuries limited him to nine games in 2022.

	GP	GS	Tackle	Sack	QBP	TFL	Int	PD	FF	FR
2023	13	13	80	0.0	2	3	1	7	0	0
Career	66	37	245	0.0	6	6	7	22	2	1

S 35-K'Von Wallace (5-11, 205, 4h Year/1st with Titans, Clemson) - Originally a fourth-round pick by Philadelphia in 2020, he was claimed by the Titans off waivers from Arizona on Oct. 2, 2023. He appeared in 52 games with 12 starts prior to arriving in Tennessee.

	GP	GS	Tackle	Sack	QBP	TFL	Int	PD	FF	FR
2023	15	10	70	0	1	1	1	6	0	0
Career	60	17	122	0.0	2	2	1	8	0	1

CB 23-Tre Avery (5-11, 181, 2nd Year/2nd with Titans, Rutgers) - As an undrafted rookie in 2022, he appeared in 14 games with three starts and led the team with nine passes defensed. At Rutgers, he played 35 games with 22 starts and totaled four career interceptions.

	GP	GS	Tackle	Sack	QBP	TFL	Int	PD	FF	FR
2023	13	1	25	0.0	0	2	0	2	0	0
Career	27	4	48	0.0	0	3	0	11	0	0

### **DEFENSIVE RESERVES**

PL 97-Quinton Bohanna (6-4, 360, 3rd Year/1st with Titans, Kentucky) - The former sixth-round draft pick was signed by the Titans off Detroit's practice squad. He totaled 27 games and 10 starts with Dallas from 2021-22 and then appeared in three games with two starts for Detroit in 2023.

	GP	GS	Tackle	Sack	QBP	TFL	Int	PD	FF	FR
2023	4	3	8	0.0	1	2	0	0	0	0
Career	31	13	37	0.0	11	3	0	0	0	0

S 38-Terrell Edmunds (6-1, 217, 6th Year/1st with Titans, Virginia Tech) -The 28th overall draft pick in 2018 spent five seasons with the Steelers before signing with the Eagles in 2023. He was acquired by the Titans in a trade on Oct. 23, 2023.

	GP	GS	Tackle	Sack	QBP	TFL	Int	PD	FF	FR
2023	13	4	36	2	3	2	0	0	1	0
Career	92	79	441	7.0	22	17	5	26	1	1

DB 33-<u>Eric Garror</u> (5-8, 174, Rookie, Louisiana-Lafayette) - The undrafted rookie appeared in 62 games in college and totaled nine interceptions. He also returned 93 punts for a 8.4-yard average and three touchdowns.

GP	GS	Tackle	Sack	QBP	TFL	Int	PD	FF	FR
<b>2023/Career</b> 9	1	16	0.0	2	1	0	1	0	0

LB 57-<u>Luke Gifford</u> (6-3, 243, 5th Year/1st with Titans, Nebraska) - Gifford was signed as an unrestricted free agent in 2023 after spending the first four seasons of his career in Dallas, where he totaled 30 special teams tackles in 46 games.

	GP	GS	Tackle	Sack	QBP	TFL	Int	PD	FF	FR
2023	11	1	0	0.0	0	0	0	0	0	0
Career	57	1	11	0.0	0	1	0	0	1	0

DL 69-TK McLendon Jr. (6-4, 275, Rookie, Eastern Kentucky) - The undrafted rookie played two seasons at Eastern Kentucky (2021-22) after transferring from Louisiana State, where he played tight end. He began his collegiate career as a tight end at Copiah-Lincoln Community College.

GP	GS	Tackle	Sack	QBP	TFL	Int	PD	FF	FR
<b>2023/Career</b> 6	2	6	0.0	0	0	0	0	0	1

DB 24-Elijah Molden (5-10, 192, 3rd Year/3rd with Titans, Washington) - The third-round draft pick (100th overall) appeared in 16 games as a rookie in 2021, including seven starts in sub-packages. He was limited to two games and one start in 2022 due to two separate stints on injured reserve.

	GP	GS	Tackle	Sack	QBP	TFL	Int	PD	FF	FR
2023	12	5	53	0.0	4	1	1	3	0	1
Career	30	13	118	0.0	11	5	2	7	1	2

OLB 99-Rashad Weaver (6-4, 259, 3rd Year/3rd with Titans, Pittsburgh) - The fourth-round pick recovered from a season-ending injury in 2021 to appear in 16 games in 2022, when his 5.5 sacks ranked fourth on the team.

	GP	GS	Tackle	Sack	QBP	TFL	Int	PD	FF	FR
2023	12	0	15	0.0	6	4	0	1	0	0
Career	30	4	44	5.5	45	11	0	7	2	1

### LAST WEEK VS. THE TEXANS

### Week 15: Titans 16, Texans 19 Sunday, Dec. 17, 2023 • 12:00 p.m. CST • Nissan Stadium



In Week 15 of the 2023 season, the Titans hosted division rival Houston Texans and lost in overtime by a score of 19-16

After forcing a three-and-out on defense on the opening possession, the Titans took over at their own 17-yard line and strung together an 11-play, 83-yard drive capped off by a one-yard touchdown run by QB Will Levis. The drive featured RB Derrick Henry converting a fourth-and-one as well as long completions of 37 yards to WR Treylon Burks and 33 yards to WR Nick Westbrook-Ikhine to give Tennessee

Early in the second quarter, DB Elijah Molden intercepted QB Case Keenum and returned it 44 yards for a touchdown. The pick-six made it 13-0 with 13:56 left in the

The Texans finally got on the board at the end of the half with a 13-play, 52-yard drive that culminated in a 23-yard K Ka'imi Fairbairn field goal to make it 13-3 as time expired in the first half. RB Devin Singletary rushed eight times for 58 yards on the drive including three yards on a fourth-and-one conversion.

Levis was intercepted by CB Steven Nelson on the Titans' opening possession of the second half and the Texans took over at their own 40-yard line. Houston was able to drive down to the Tennessee eight-yard line, but was forced to settle for another short field goal by Fairbairn, which made it 13-6 with 6:27 left in the third quarter.

After a three-and-out by the Titans, a third field goal by Fairbairn, this one from 53 vards made it 13-9 with 2:42 left in the third

Later in the fourth quarter, K Nick Folk extended the Titans lead with a 45-yard field goal with 7:28 left.

But the Texans drove 79 yards on 10 plays to score their first touchdown of the day and tie the score at 16 with 3:03 left in the game. The drive included three receptions by TE Dalton Schultz for 42 yards, a 20-yard pass interference call on Tennessee and a three-yard touchdown catch by WR Noah Brown.

Neither team were able to score again in regulation and the game headed to over-

Both teams were forced to punt after the quarterbacks were sacked multiple times on their first possessions of overtime

Tennessee started driving with 4:15 left but a sack on Levis once again halted the drive and the Titans were forced to punt it back to the Texans.

Houston took over at their own 20-yard line and Keenum found Singletary for a 41-yard completion. Two more runs by Singletary put the Texans at the Titans 36-yard line. Fairbairn made the 54-yard field goal as time expired in overtime to win the game. The loss dropped the Titans to 5-9 and officially eliminated them from playoff conten-

SCORING						
	1	2	3	4	ОТ	Final
Texans	0	3	6	7	3	19
Tennesse	e 6	7	0	3	0	16
TEAM	SCORING PLA	ΔY				TIME
Titans	W.Levis 1 yd. r	un (kick	failed, wr	)		1-7:09
Titans	E.Molden 44 y	2-13:56				
Texans	K.Fairbairn 23	yd. Field	Goal			2-0:00
Texans	K.Fairbairn 27	yd. Field	Goal			3-6:27
Texans	K.Fairbairn 53	yd. Field	Goal			3-2:42
Titans	N.Folk 45 yd. F	4-7:28				
Texans	N.Brown 3 yd.	4-3:03				
Texans	K.Fairbairn 54	yd. Field	Goal			5-0:00

Missed FGs: None Attendance: 66.219 Time of Game: 3:23

Weather: 48°, Cloudy, Humidity 77%, Wind NW 9 mph

Referee: Clete Blakeman

CLICK TO WATCH HIGHLIGHTS



### TEAM STATISTICS

	Texans	Titans
TOTAL FIRST DOWNS	21	14
THIRD DOWN EFFICIENCY	4-15-26.7%	5-15-33.3%
FOURTH DOWN EFFICIENCY	1-1-100.0%	1-1-100.0%
TOTAL NET YARDS	340	204
Plays - Avg.	72-4.7	63-3.2
NET YARDS RUSHING	148	66
Rushes - Avg.	32-4.6	30-2.2
NET YARDS PASSING	192	138
Sacks - Yards Lost	4-37	7-61
PASS ATT-COMP-INT	36-23-1	26-17-1
PUNTS - Avg.	6-46.7	8-45.3
Net Punting Average	43.8	38.6
PUNT RETURNS - Yards	2-33	4-17
KICKOFF RETURNS - Yards	3-71	1-19
INTERCEPTIONS - Yards	1-0	1-44
PENALTIES Number and Yards	8-67	5-50
FUMBLES Number and Lost	1-0	1-0
TOUCHDOWNS	1	2
EXTRA POINTS Made-Attempts	1-1	1-2
RED ZONE EFFICIENCY	1-3-33.3%	1-2-50.0%
GOAL TO GO EFFICIENCY	1-1-100.0%	1-1-100.0%
SAFETIES	0	0
GIVEAWAYS	1	1
TAKEAWAYS	1	1
TIME OF POSSESSION	36:32	33:28

TEXANS	STARTERS				TITA	NS S	STARTERS			
OFFENS	SE	DEFE	ENSE		OFF	ENS	E	DEFE	NSE	
WR 85	N.Brown	DE	52	J.Greenard	WR	10	D.Hopkins	OLB	58	H.Landry
TE 9	B.Jordan	DT	96	M.Collins	TE	85	C.Okonkwo	DE	69	T.McLendon
LT 78	L.Tunsil	DT	98	S.Rankins	LT	79	J.Duncan	DL	97	Q.Bohanna
LG 70	J.Scruggs	DE	95	D.Barnett	LG	77	P.Skoronski	DT	94	J.Johnson
C 63	M.Delter	LB	48	C.Harris	С	55	A.Brewer	DL	96	D.Autry
RG 69	S.Mason	LB	6	D.Perryman	RG	60	D.Brunskill	ILB	2	A.Al-Shaair
RT 67	C.Heck	CB	24	D.Stingley	RT	75	D.Radunz	ILB	50	J.Gibbens
WR 2	R.Woods	CB	21	S.Nelson	WR	15	N.Westbrook-likhine	CB	0	S.Murphy-Bunting
QB 18	C.Keenum	CB	25	D.King	WR	16	T.Burks	CB	21	R.McCreary
FB 47	A.Beck	S	1	J.Ward	QB	8	W.Levis	S	35	K.Wallace
RB 26	D.Singletary	S	5	J.Pitre	RB	22	D.Henry	S	37	A.Hooker

TEXANS INDIVIDUAL STATISTICS									
Rushing	Att	Yds	Avg	Lg	TD				
D.Singletary	26	121	4.7	19	0				
D.Ogunbowale	1	17	17.0	17	0				
X.Hutchinson	1	5	5.0	5	0				
D.Pierce	1	3	3.0	3	0				
C.Keenum	2	1	0.5	1	0				
S.Sims	1	1	1.0	1	0				
Total	32	148	4.6	19	0				

EVANO INDIVIDUAL OTATIOTICO

Passing	Att	Cmp	Yds	TD	Lg	IN	Rt
C.Keenum	36	23	229	1	41	1	79.5
Total	36	23	229	1	41	1	79.5
Receiving		No	Yds	Avg		Lg	TD
N.Brown		8	82	10.3		22	1
D.Schultz		4	58	14.5		19	0
D.Singletary		4	49	12.3		41	0
R.Woods		3	30	10.0		15	0
B.Jordan		1	14	14.0		14	0
J.Metchie		1	1	1.0		1	0
S.Sims		1	0	0.0		0	0
A.Beck		1	-5	-5.0		-5	0
Total		23	229	10.0		41	1
Interceptions		No	Yds	Avg		Lg	TD
S Nelson		1	Λ	0.0		0	Λ

### Leading Tacklers (Press Box Totals)

D.King 11-6-5; D.Perryman 10-7-3; C.Harris 8-7-1

Sacks: J.Greenard 2.5; M.Collins 1.5; D.Barnett 1; K.Davis 1; D.King 1

FF: J.Greenard 1 FR: None

<b>TITANS</b>	INDIVIDUAL	<b>STATISTICS</b>

Rushing		Att	Yds	Avg		Lg	TD
T.Spears		9	30	3.3		9	0
W.Levis		4	25	6.3		11	1
D.Henry		16	9	0.6		6	0
T.Burks		1	2	2.0		2	0
Total		30	66	2.2		11	1
Passing	Att	Cmp	Yds	TD	Lg	IN	Rt
W.Levis	26	17	199	0	37	1	72.4
Total	26	17	199	0	37	1	72.4

Receiving	No	Yds	Avg	Lg	TD
D.Henry	4	1	0.3	3	0
T.Burks	3	62	20.7	37	0
C.Moore	3	39	13.0	23	0
C.Okonkwo	3	36	12.0	22	0
D.Hopkins	2	21	10.5	17	0
N.Westbrook-Ikhine	1	33	33.0	33	0
T.Spears	1	7	7.0	7	0
Total	17	199	11.7	37	0

Interceptions	No	Yds	Avg	Lg	TD
F Molden	1	11	44.0	44	1

### Leading Tacklers (Press Box Totals)

A.Al-Shaair 13-7-6; A.Hooker 8-8-0; J.Gibbens 8-3-5

Sacks: D.Autry 2; M.Davidson 1; T.Edmunds 1

FF: None FR: None

### **NOTES FROM LAST WEEK'S GAME**

### **TEAM NOTES**

- ➤ The Titans lost 19-16 in their third overtime game of the season after previously defeating the Los Angeles Chargers in overtime (Sept. 17) and losing to the Indianapolis Colts in overtime (Dec. 3). The three overtime games in a season tied the 1983 (0-3) and 2021 (2-1) teams for the most in a season in franchise history.
- The Titans had six defensive linemen active for the game. Apart from Denico Autry, the other five were not on the team's 53-man roster in Week 1: TK McLendon Jr. (practice squad in Week 1), Keondre Coburn (active with Kansas City), Jaleel Johnson (free agent), Quinton Bohanna (Detroit's practice squad) and Marlon Davidson (San Francisco's practice squad). Coburn and Bohanna registered their Titans debuts, including a start for Bohanna.
- The Titans defense limited the Texans offense to four conversions on 15 third-down attempts (26.7 percent). It marked the fifth time in 2023 that the opposing offense was kept under 30 percent by the Titans on third down.
- The Texans offense was limited by the Titans defense to 192 net passing yards. It was the fourth time in 2023 that the Titans defense did not allow an opponent to reach 200 net passing yards.
- The Titans defense totaled four sacks, marking the fifth time this season that the unit tallied at least four sacks and the 10th time this season that the unit tallied at least three sacks. Through the early afternoon games of Dec. 17, the Titans' 10 games with at least three sacks tied the Baltimore Ravens and Kansas City Chiefs for the NFL lead.
- The Titans limited the Texans offense to one touchdown in three redzone drives. The Titans, who entered the week ranked first in the NFL in red-zone defense, have allowed only 19 touchdowns on 51 opponent possessions inside the 20 in 2023 (37.3 percent).
- For the second time in 2023 and the second time in a three-week span, the Titans scored a touchdown on their first offensive possession. Against Houston, they marched 83 yards on 11 plays, culminating with a one-yard touchdown run by quarterback **Will Levis**. It was the eighth total occasion in 2023 in which the Titans scored on their first drive, having also managed six drives for field goals to open games.

### **ILB AZEEZ AL-SHAAIR**

- Led the team with 13 tackles. His two tackles for loss tied for the team lead
- Notched his sixth game of the season in which he led the team in tackles.
- Logged his seventh double-digit tackle performance of the season.

### **DL DENICO AUTRY**

- Registered four tackles, including a team-high two sacks.
- Produced his 12th career game with two or more sacks, including his fifth-such performance since joining the Titans in 2021.
- In the fourth quarter, he ended a Houston drive with a nine-yard sack of **Case Keenum** on third down. In overtime, he ended another drive with a 10-yard sack of Keenum on third down.
- Recorded his 10th and 11th sacks of the season to set a career high, eclipsing the nine sacks he recorded in 2018 and 2021.
- Joined Jevon Kearse (14.5 sacks in 1999; 11.5 in 2000), Kyle Vanden Bosch (12.5 in 2005; 12 in 2007), Jason Babin (12.5 in 2010) and Harold Landry III (12 in 2021) as the only members of the team in its "Titans era" (since 1999) to record at least 11 sacks in a season.
- Registered the team's 11th double-digit sack season in its "Titans era" (1999–present) and the first since **Harold Landry III** in 2021 (12).

- Leads the Titans with 28 sacks since joining the team in 2021.
- Increased his career total to 58.5 sacks.

### **DL QUINTON BOHANNA**

Started in his first game with the Titans and totaled two tackles.

### WR TREYLON BURKS

- Led the team with 62 receiving yards on three receptions.
- Hauled in a 37-yard pass in the first quarter during a touchdown drive and added a 20-yard catch later in the first quarter.

### **DL MARLON DAVIDSON**

- Totaled two tackles, including a sack.
- Sacked Case Keenum for an eight-yard loss in overtime. It was his second career sack and his first as a member of the Titans.

### S TERRELL EDMUNDS

- Registered a 10-yard sack of Davis Mills on the final play of regulation to help force overtime.
- Tallied his seventh career sack and his second sack with the Titans in 2023.

### **K NICK FOLK**

- Was successful on his only field goal attempt and made one of his two extra point attempts. He made a 45-yard field goal in the fourth quarter.
- Reached the 100-point mark (103) for the 11th time in his career and for the fourth consecutive season.

### LB JACK GIBBENS

Tied for second on the team with eight tackles, including a tackle for loss.

### **RB DERRICK HENRY**

- Rushed for nine yards on 16 attempts and also totaled one yard on a team-high four receptions.
- ➤ With 16 rushing attempts, he finished the game with 1,980 career attempts to pass **Earl Campbell** (1,979) for the second-highest total in franchise history behind **Eddie George** (2,733).

### **S AMANI HOOKER**

Tied for second on the defense with eight tackles.

### WR Deandre Hopkins

- Tallied a pair of receptions for 21 yards.
- Recorded a 17-yard catch that helped lead to a field goal in the fourth quarter.
- Extended his active streak to 159 consecutive games with a reception—every game he has played since he entered the NFL. He surpassed **Marshall Faulk** (158) for the third-longest such streak to begin a career in NFL history behind only **Marvin Harrison** (190 consecutive games) and **Keyshawn Johnson** (167).

### WR MASON KINSEY

> Totaled 17 yards on a career-high four punt returns.

### **OLB HAROLD LANDRY III**

- Totaled six tackles.
- Forced an intentional grounding penalty with his pass rush in the second quarter.

### **NOTES FROM LAST WEEK'S GAME**

### **QB WILL LEVIS**

- Completed 17 of 26 passes for 199 yards with one interception.
- Added 25 rushing yards and a touchdown on four attempts.
- On the team's first drive, he completed a 37-yard pass to Treylon Burks and a 33-yarder to Nick Westbrook-Ikhine to help set up his one-yard rushing touchdown.
- Scored his first career touchdown on a one-yard run in the first quarter.
- Became the fourth rookie quarterback in franchise history to start at least eight games, joining Dan Pastorini (eight starts in 1971), Vince Young (13 starts in 2006) and Marcus Mariota (12 starts in 2015).

### **CB ROGER McCREARY**

Totaled seven tackles, one tackle for loss and one pass defensed.

### **DB ELIJAH MOLDEN**

- Recorded an interception and tied for the team lead with two passes defensed. He added three tackles.
- In the second quarter, he intercepted a **Case Keenum** pass and returned the ball 44 yards for a touchdown. It was his second career interception—both of which went for touchdowns. His first was a two-yard return for a score at Indianapolis on Oct. 31, 2021. Against Houston, he recorded the team's first interception return for a touchdown since **Andrew Adams**' 76-yarder against Indianapolis on Oct. 23, 2022.

### **WR CHRIS MOORE**

- Totaled 39 yards on three receptions.
- Hauled in a 23-yard pass to convert a third-and-10 in overtime.
- Added a 19-yard kickoff return.

### **TE CHIG OKONKWO**

- Totaled 36 yards on three receptions.
- Caught a 22-yard pass in the third quarter.

### **RB TYJAE SPEARS**

Recorded a team-high 30 yards on nine carries and added a reception for seven yards.

### **S K'VON WALLACE**

Totaled four tackles and tied for the team lead with two passes defensed.

### OLB RASHAD WEAVER

- Posted three tackles and one tackle for loss on defense.
- Led the team with two special teams tackles.

### WR NICK WESTBROOK-IKHINE

Caught a 33-yard pass in the first quarter to help set up a touchdown two plays later.

### **PTY ZENTNER**

- Punted eight times for a 45.3-yard gross average and a 38.6-yard net average with one punt placed inside the 20.
- Launched a 58-yard punt in the final minute of the fourth quarter. It was his longest career punt through six games.
- Pinned the Texans on their own three-yard line with a 47-yard punt on the final play of the third quarter.

### **SELECT TITANS POSTGAME QUOTES**

SUNDAY, DEC. 17, 2023

### **HEAD COACH MIKE VRABEL**

### Why was Devin Singletary and the Texans run game so difficult to stop today?

Probably looking back, I mean, we'll watch the tape and we'll be able to see. But maybe some missed tackles and misfits or just—probably usually missed tackles. We'll have to do a better job there. But I feel like we were able to get some really great stops throughout the day. Don't want to give up those type of rushing yards. But give those guys a lot of credit, defensively for us, that did a good job on third down. Got a huge stop there at the end of the half. So, we'll have to work to fix and assess the run game, but also, recognize that we did some really good things defensively as well.

Why when Derrick Henry was having such a difficult time, did you guys continue to feed him the ball when he's averaging under a yard? Well, we have to be able to establish a run, whether that's with Derrick (Henry), whether that's Tyjae (Spears), whether that's Jonathan Ward. So, we've won a lot of football games with that formula. And we've seen where it's been some inefficient runs, and then we break one and turn things around, and that didn't happen today.

### With the lack of success running on first down, why continue to do that when it wasn't really working?

Again, just trying to get off in a drive, and there were times where we threw the ball on first down, had success. There were times where we threw it on first down, didn't have success. It's all—offensively, there wasn't a lot of—we needed more positive plays, more conversions, more complementary football.

Do you think that first down running play was predictable? It seemed like it was to them.

I think that when they're—when we don't play well or we don't block or protect, I think that forces negative plays and non-efficient plays. So, whether we call a run or a pass, we're still going to have to block and execute.

### How is Will Levis and what did you see on that last sack?

Saw the same thing you saw. We'll see how he comes out. I'm sure he'll have to get looked at and see where things go. Again, when you talk about pass protection and you talk about sacks or pressure, it starts with getting into the route quick, and getting open quick, and protecting longer. All those things have to happen, and we have to do a better job of it.

### Were you able to get a read of why the rushing game was so inefficient today?

No, I just think that we know how critical it is to get these runs started. Give them credit being able to split us on some of the combinations or not be able to get there on the second level. I think every time you just probably go back and look at it, it's going to be one guy here, or a block there, or a cut. And it was just not a very good day for us.

With you guys being eliminated from the playoffs officially at this point, how do you go about the rest of the season, the message to the team?

I don't think we're ready to discuss that. I think we're just trying to get back, get healthy. We had a lot of guys play far less than 100 percent, which we know that's going to happen where we're at in the season. A lot of fight, a lot of competitiveness, rely on our leaders, and make sure that we do everything we can to give them an opportunity to feel confident coming into the game and play with great effort.

Understanding that the guys getting hurt is part of it, is there any sense of organizational guilt for what was assembled to be in front of your two quarterbacks, that they've both gotten hurt?

PREVIEW



### **SELECT TITANS POSTGAME QUOTES**

Nobody likes to see any player get hurt. And the responsibility to protect the guy with the ball, whether that's the quarterback, the running back, the receiver, kickers. We have to do a better job of protecting all of them.

### How about the level beyond that in terms of roster assembly?

We have to do everything that we can to continue to protect the guy with football.

### **QUARTERBACK WILL LEVIS**

### How are you feeling, Will?

I'm alright. You know, it could've been a lot worse. It was definitely scarier in the moment than it was, but we will see what the trainers say. But feel alright.

### You couldn't really establish anything consistently, what do you think the problem was today?


Yeah, we just couldn't get it done and never got it rolling. We had a couple of drives where we had spurts here and there, but the rest of the day I just felt like we got up to the ball and we didn't have that same confidence, I felt like. So, we got to keep doing a better job of everyone focusing on their job and focusing on their keys. But can't have a day offensively like that.

### How can you guys more consistently run the football, Will? That seems like it's been a struggle for the unit all year long.

Yeah, I don't know. We just got to keep leaning on our guys, keep trusting and teaching what these coaches are preaching every day. Sometimes it's a miscommunication thing, sometimes guys are just getting beat. Guys just have to take a lot of pride in what they're doing and just play hard. We're just trying to do a better job as a team overall, and obviously today we didn't do that.

### You and DHop (DeAndre Hopkins) have been on the same page a lot, what maybe was off today?

Yeah. I mean just a couple times where we weren't on the same page, like you said. We had that streak down the middle, I didn't really know that was happening. Still got to put some more on it and he's got to make that catch and he knows that. That's a big play that could have changed the course of that game. Just a couple other times, stuff like that happens. We got to move through it. We got to learn from it. But yeah, that was weird. It doesn't really happen between us.



### On the interception, Will, on replay I'm sure it's easy to see, did you see (Treylon) Burks during the play going down?

Yeah, that's on me. One of my keys that I was reminding myself on that play was to make sure the corner carries. So, I saw his back turned, and then I was waiting for DHop (DeAndre Hopkins). During that time with my eyes on him, the corner's falling off of Treylon (Burks) where it happened. So, I just didn't see him, didn't feel him, got to learn from it. Next time, that ball's got to be launched and that's a touchdown.

# What's the pain level right now? Obviously, you jogged around the sideline after you went in the tent. Do you feel like it's better than you initially thought?

Yeah, for sure. I thought it was worse just how I got kind of rolled up on. We'll see how it feels tomorrow when all the adrenaline and everything wears off. Like I said, it could have been a lot worse, but I think I'll be alright.

### Will, that first drive you guys went flying right down the field. How much of that was all scripted all week long? Were those the types of plays you were running on that first drive?

Still didn't necessarily go the way we talked about. I mean, we have our openers we talk about visualizing how we see it going, like, "This will get five, and then we'll get the first, and then get on the ball and do this." How it went wasn't how we imagined it. We got the plays off that we knew we were going to get off in that opening series. When you're able to work on your openers and execute like that and get points in that first drive, usually that leads to confidence the rest of the game. We've got to figure out how we can continue that energy and that focus throughout the rest of the game like we had on that first drive.

## As far as the pressure they were getting, was it something like where they were overloading? What was the issue? Why were there so many leaks?

I mean, it wasn't anything that we didn't discuss, nothing that we didn't see. We just had some guys just get beat on some games and a couple of miscommunication errors. But, for me, I got to make sure I can get the ball out sooner too. A couple of times too where I tried to escape, where I just felt—I wasn't feeling the space as well as I usually do. And I got caught up like on that last drive, sacked myself essentially. So, I got to be better in that area. But they know upfront that they got to do their job too. But we're going to work to get better this week and get back on track.

# Does there come a point where some of the stuff you guys are doing that isn't working is banging your head against the wall and that needs to be something different over the course of a game?

Yeah. As a coaching staff, you definitely evaluate what you do well and what we do not well. If it's something not doing well for reasons that can easily be fixed, obviously, we want to fix them so that we can try to do it at a high level. You always want to have an idea of what your bread and butter is and what you're good at, but you want to mix it up, too. I thought that Tim (Kelly) had a good game plan and he called it well, and we've just got to do a better job executing out there on the field.

### How much input do you have as you guys are sitting there looking at the tablet? How much influence do you have on some of the things that Tim Kelly calls or doesn't call?

I'm not telling him, "Hey, call this play," but we have an open dialog about how I feel about certain plays and usually we're going to the game already having taken out all the plays that I don't feel very comfortable with. We feel good about everything that's on that script on game day, and we're on the same page because of that and how we set up the week and set up the game plan so that when we get to Sunday, it's not, "I don't like that one actually, we're going to do whatever." I think we can do a better job, like we talked about a couple weeks ago, of just adjusting in game, seeing what they're doing and how we can attack it better and what to expect. But like I said, I thought Tim called a fine game and it's on us as players to execute the game plan.

# You guys were officially eliminated from postseason consideration. How does that change the motivation going forward in the last three games?

It doesn't change anything. I'd say props to them. I mean, for Case (Keenum) to step up and do that and play a more efficient game than me and come in here and win. It's a good team and they straight up beat us and

### **SELECT TITANS POSTGAME QUOTES**

2023 Regular Season Week 16: Titans vs. Seahawks

good luck to them going forward, but it's not going to change how we play. We're still going to just try to win every game and hopefully play spoiler for these last few weeks.

### **LINEBACKER AZEEZ AL-SHAAIR**

### On battling through adversity including an illness this week

I've always been a fighter. My mom always told me that I don't come from kings and queens, but I come from warriors and survivors. So, I just think that's just how I've always been. So many people in the world going through so many worse things. So, I think when you just look at the totality of what's going on, it's like, 'Okay, you've got the flu. You're not dead. You know?' And while it did suck for sure, think just draw all my strength knowing there's other people going through a lot worse in this world. So, I think just perspective, I guess.

As a leader on this team, I imagine that's part of your message as you guys try to finish out the season, but how will you kind of prompt these guys to finish strong?

I think it goes without explaining. I don't expect anybody to tuck their tail or pack it up. End of the day, we've got three games left and this 2023 group that we have, it's going to be the last time that we get to play together for these last three games. And we got to take full advantage of it, take it one day at a time, show back up to work, try to finish the season strong.

### **RUNNING BACK DERRICK HENRY**

Looked like it was hard to get too much going in the run game today. Were they doing some things, penetrating, so-forth to slow the running game down?

Yeah, it was tough sledding today. They were the better team on each side of the ball today. They did a great job. They had a great plan. They stopped the run effectively, and we didn't do well enough on our side.

Asked him (Mike Vrabel) about continuing to go to you on first downs despite the fact that things weren't going well. He said in the past we've had success even if things were going well early, we've broken one. Did you feel like one was coming? And do you think that's a good rationale to keep doing it when it's not working?

I mean, like he said, in the past, we've had times where we weren't having success early, and then once we stuck to it, it eventually would pop for us. And I felt like it would have, but it just didn't today. I know they try to switch it up every now and then, run to pass on first down. If any changes need be, I'm sure they will look at that to switch it up and give ourselves a better chance on those downs to be able to have success. But like he said, in the past, we've had success when it wasn't early, but we end up finding it. And being able to string some plays together and get drives going and be able to run the ball effectively. But today, that was not the case.

What was the frustration level like for you guys on the field? You had an early drive and put up points but just really could never get into sync throughout the day?

Yeah, it's very frustrating. You have success and you want to continue that, and it's just not going the way you want it to. All you can just do is review it, watch the film, learn from it and move on. But at the end of the day, just wasn't good enough on our side of the ball to be able to win. We got to be better.

How do you stay motivated when there isn't a playoffs to play for?

I mean, it's football. I mean, it's fun. Something that we've been playing since we were kids. If you don't get ready for the next game or you are not excited to play, then I don't know what to tell you. That's just what it is. You can't do nothing about it. We're out of the playoffs. but we still got three games left. Still got to go out there and play and put your best foot forward. I ain't laying down, I'm sure nobody else is trying to lay down. But at the end of the day, that is just what it is right now.

Inconsistency; you win a game where things are going well and then a couple where they don't. How frustrating has been each week to just kind of lack that consistency?

Yeah, I put a lot on myself. I feel like I could be better and do a lot of things better. But at the end of the day, this is what it is. I'm always going continue to work hard and work to continue to improve. Never going point the finger

and never going to blame anybody else. If anything, I'm gonna criticize myself first if I do not anybody else, and that's just what it is this year. I seen a quote from a guy from the Detroit Pistons when he said that, 'You work hard for something, you might not get the reward right away. But you've just got to keep working and believe that it will eventually happen.' And that's what I'll continue to do. Continue to work hard and do the best that I can each and every day I step on the field. And when I'm away from it, just continuing to work and knowing that, eventually what I want to happen, will happen.

When you sit in there and take your time getting dressed before you come in here, knowing there are two just more home games and you don't know what the future is. Do you ever stop and just and I know you try to stay in the moment, but do you stop and just think like, 'Man, it could be over?'

Yeah, definitely today you had that feeling. We had a hope of kind of slipping in there. And then being eliminated, knowing its three games left. I've been here my whole career. I definitely want to go out strong, which isn't the case. Just trying to give it my all these last three games and leave it all on the field.

### SAFETY AMANI HOOKER

That final drive, he was able to make that one play to (Devin) Singletary to kind of get them into field goal range. How tough was that to give up? Because, like you said, you guys were hardly giving up anything. Yes, it's tough, because especially like if that happens earlier in the game and you give it up, you have time to regroup and come back. But it just sucks. It was a scramble play. He found the open guy, someone was loose, and they just made the play.

5-9, what's going to be the mindset for you guys for the remaining games?

Find a way to improve and find a way to be better. Because we still have games to play, so we can't just tuck our tails and hide. We need to hold ourselves accountable. We have to go out, and be professionals, and do our job.

### **OUTSIDE LINEBACKER ARDEN KEY**

Run defense is one area where you guys didn't hold up as well as you have in past weeks. Was that a result of guys being sick, as you mentioned? OR did guys just not have it today?

I mean, I feel like that wasn't a big effect on us. I mean, our guys are tough, so you couldn't tell who was or not. It's just that we came out there strong. I saw us playing strong, it's just that we didn't finish, and that's what we got to focus on. Finishing and not feeling this way anymore.

Case Keenum is obviously a veteran quarterback. He took his lumps out there, but he kept battling. What can you say about his performance today?

I mean, there's a reason why they put him out there. I feel like they had faith in him, and I feel like he did good as a quarterback. I mean, we could have made plays on it. We just have to make when it comes to us.

### **WIDE RECEIVER NICK WESTBROOK-IKHINE**

On why the offense struggled to run the ball today

I feel like personally, I know there were some missed assignments, just poor technique in blocking, and stuff like that. Not being able to cover guys up. I feel like that could have helped, if I were able to do that, just to get guys blocked, So, the running back can run free.

Record of 5-9, with three games left, what do you guys have to do to finish the season strong?

Yeah, I mean, we just have to take this approach of 'next game,' and just try to make the most of it. We have another tough opponent ahead of us, and then a couple more division games. So, we have meaningful football left. We have the ability at least to create some momentum going forward. It's just trying to find a way to win the next game and do it again.

Page 21

### TITANS ROSTER BREAKDOWN

### The following is a breakdown of the 53-man roster as of Dec. 18, 2023:

Years in NFL (including	. 2023).	First-Round Draft Picks:
16th	1 <b>2023).</b>	OL Peter Skoronski (2023)
14th	1	WR Treylon Burks (2022)
12th	1	CB Caleb Farley (2021) **
· <del>- · ·</del> ·	1	, , ,
11th	-	T Andre Dillard (2019)
10th	1	DT Jeffery Simmons (2019)
8th	2	S Terrell Edmunds (2018)
7th	1	WR DeAndre Hopkins (2013)
6th	3	QB Ryan Tannehill (2012)
5th	9	
4th	5	Pro Bowl Seasons:
3rd	6	LS Morgan Cox (2015-16,
2nd	6	2019-20, 2022)
1st	3	K Nick Folk (2007)
Rookie	13	RB Derrick Henry (2019-20,
		2022)
By Age:		DeAndre Hopkins (2015, 2017-
20-24	19	20)
25-28	24	DT Jeffery Simmons (2021-22)
29-32	6	QB Ryan Tannehill (2019)
33+	4	
	·	Drafted by the Titans: 18
By Position:		
OL	8	New players in 2023: 29
WR	7	
DL	6	Oldest player:
СВ	5	K Nick Folk (11/5/84)
S	5	,
OLB	5	Youngest player:
ILB	4	OL Peter Skoronski (7/31/01)
TE	4	
Specialists	3	Tallest player:
QB	3	TE Josh Whyle (6-7)
RB	3	TE JOSH Whyle (0 7)
NB	3	Shortest player:
By Draft Round:		DB Eric Garror (5-8)
First Round	7	DB Life Gallor (5-6)
Second Round	6	* Injured Become
Third Round	4	* Injured Reserve
	-	PUP
Fourth Round	7	
Fifth Round	3	
Sixth Round	5	
Seventh Round	1	
Undrafted	20	I

### States that produced the most current Titans (high school location):

**Georgia -** 7 (Arden Key, Mason Kinsey, Corey Levin, TK McLendon, Jr., Chig Okonkwo, Otis Reese IV, Malik Willis)

**Florida -** 6 (Azeez Al-Shaair, Derrick Henry, Anthony Kendall, Chris Moore, Rashad Weaver, Nick Westbrook-Ikhine)

**Texas -** 4 (Aaron Brewer, Keondre Coburn, Jack Gibbens, Trevis Gipson, Ryan Tannehill)

### Universities that produced the most current Titans:

Central Michigan - 2 (Sean Murphy-Bunting, Jonathan Ward)

Cincinnati - 2 (Chris Moore, Josh Whyle)

Clemson - 2 (DeAndre Hopkins, K'Von Wallace)

lowa - 2 (Amani Hooker, Jaleel Johnson)

Kentucky - 2 (Quinton Bohanna, Will Levis)

Maryland - 2 (Jaelyn Duncan, Chig Okonkwo)

Mississippi State - 2 (Denico Autry, Jeffery Simmons)

### **NEW FACES IN 2023**

The following lists include executives, coaches and players who joined the Titans after the 2022 season ended. Players listed include only players on the 53-man roster.

Defensive Quality Central Assistant Coach

### **General Manager and Assistant General Managers**

Ran Carthon General Manager

Chad Brinker Assistant General Manager, Strategy
Anthony Robinson Assistant General Manager, Personnel

### Coaching Staff

Justin Hamilton	Defensive Quality Control Assistant Coach
Chris Harris	Defensive Passing Game Coordinator
Matt Jones	Offensive Line Assistant Coach
Anthony Levine	Special Teams Assistant Coach
Lo Locust	Defensive Quality Control Assistant Coach
Charles London	Offensive Passing Game Coordinator
Justin Outten	Run Game Coordinator
Tom Quinn	Special Teams
Haley Roberts	Sports Performance Assistant

Luke Stocker Offensive Assistant

### Veteran Players with Two or More Years of Experience

Azeez Al-Shaair	LB	Jaleel Johnson	DT
Quinton Bohanna	DL	Arden Key	OLB
Daniel Brunskill	OL	Chris Moore	WR
Andre Dillard	T	Sean Murphy-Bunting	CB
Terrell Edmunds	S	Kyle Peko	DT
Nick Folk	K	Calvin Throckmorton	OL
Luke Gifford	LB	K'Von Wallace	S
Trevis Gipson	OLB	Trevon Wesco	TE
DeAndre Hopkins	WR		
Chris Hubbard (IR)	OL		

### <u>Draft Picks (Round)</u>

Peter Skoronski (1)	OL	Jaelyn Duncan (6)	OL
Will Levis (2)	QB	Colton Dowell (7)	WR
Tyjae Spears (3)	RB		

Josh Whyle (5) TE

### Undrafted Rookies (R) and First-Year Free Agents (1)

Keondre Coburn (R)	DL	Caleb Murphy (R)	OLB
` '	DB	. , ,	LB
Eric Garror (R)		Otis Reese IV (R)	LD
Anthony Kendall (R)	CB	Ty Zentner (R)	Р
TK McLendon Jr. (R)	DE		

As of Dec. 18, 2023



The 2023 Titans draft class: (top row, left to right) OL Peter Skoronski, TE Josh Whyle, OL Jaelyn Duncan, (bottom row, left to right) WR Colton Dowell, QB Will Levis, RB Tyjae Spears

### GENERAL MANAGER RAN CARTHON

Ran Carthon, Assistant GMs Brinker and Robinson open 2023 Training Camp

The OTP: Exlusive Interview with Ran Carthon

Video: Ran Carthon 1-on-1 with Mike Keith

Video: Ran Carthon Introduced as Titans GM



Ran Carthon was named the 14th general manager in franchise history on Jan. 18, 2023. He joined the Titans after spending six seasons with the San Francisco 49ers, including the last two as the team's director of player personnel.

"We are excited to add Ran to our organization as our new general manager," Titans controlling owner **Amy Adams Strunk** said upon announcing the hire. "He brings a variety of valuable experiences to our team – as a former player and a successful personnel executive for multiple teams. I was impressed with his natural leadership qualities and his ability to connect with people. With talent evaluation being critical to this role, the roster they have built in San Francisco stands out. He played an important role there constructing one of our league's best teams."

Carthon arrived bringing a range of experience from multiple teams to Tennessee. While in San Francisco, he was the 49ers director of pro personnel for four seasons (2017-20) and then promoted to director of player personnel in 2021, serving in that capacity until joining the Titans. In his role as director of player personnel, Carthon was responsible for evaluating the top college prospects and assisting in the construction of the pro free agent board and evaluations. He joined the 49ers when head coach **Kyle Shanahan** and general manager **John Lynch** took over in 2017 and played a part in the team's three playoff appearances, two division titles and an NFC championship in 2019. Additionally, the 49ers had nine players account for 13 total Pro Bowl selections from 2021 (seven selections) to 2022 (six selections)—evidence of the talented roster the personnel staff amassed.

In his first offseason with the Titans, Carthon re-worked the roster adding wide receiver **DeAndre Hopkins**, tackle **Andre Dillard**, outside linebacker **Arden Key**, linebacker **Azeez Al-Shaair**, cornerback **Sean Murphy-Bunting**, tight end **Trevon Wesco** and linebacker **Luke Gifford** in free agency. In his first draft, offensive lineman **Peter Skoronski** and quarterback **Will Levis** were selected in the first two rounds.

Before joining San Francisco, Carthon spent five seasons (2012-16) with the St. Louis/Los Angeles Rams as their director of pro personnel. He entered the NFL scouting world as a pro scout with the Atlanta Falcons for four years (2008-11).

As a player, Carthon spent three seasons in the NFL (2004-06) primarily with the Indianapolis Colts, after entering the league as an undrafted college free agent. At the University of Florida, he tallied 1,353 career rushing yards over four seasons and was part of the Gators 2000 SEC Championship team.

Carthon was raised in an NFL family with his dad, Maurice, having a distinguished playing and coaching career. His father played for the New York Giants and Indianapolis Colts, and he coached for New England, New York Jets, Detroit, Dallas, Cleveland, Arizona and Kansas City.

Following his playing career, Carthon received his bachelor's degree in sociology from the University of Florida in 2008. As a member of the Rams (2013) and 49ers (2018) he was selected to participate in the NFL Career Development Symposium at the Wharton School of Business. And in 2022, he took part in the inaugural NFL coach and front office accelerator program.

Born Arandic Kornell Carthon in February of 1981, in Osceola, Ark., he attended Key West High School in Key West, Florida.

### RAN CARTHON'S BACKGROUND:

2023: Tennessee Titans - General Manager

2021-22: San Francisco 49ers - Director of Player Personnel
2017-20: San Francisco 49ers - Director of Pro Personnel
2012-16: St. Louis/Los Angeles Rams - Director of Pro Personnel

2008-11: Atlanta Falcons - Pro Scout 2004-06: Indianapolis Colts\* - Running Back 1999-03: University of Florida - Running Back

\* Also spent time with the Green Bay Packers, Seattle Seahawks and Detroit Lions

### TITANS PLAYER PERSONNEL STAFF

Ran Carthon ..... General Manager

Chad Brinker ..... Assistant General Manager, Football

Strategy

Anthony Robinson.. Assistant General Manager, Personnel Vin Marino ....... Vice President, Football Administration

Sarah Bailey...... Director, Football Research &

Development

Brian Gardner ..... Director, Pro Scouting

Jon Salge ...... Director, College Scouting

Kevin Turks ...... Assistant Director, Pro Scouting

Bryce Wasserman . Manager, Football Strategy

Mike Boni ....... National Scout Dale Thompson.... National Scout

Brandon Taylor . . . . Pro Scout Casey Callahan . . . . Area Scout

Patrick Callaway .. Area Scout
TJ Earley..... Area Scout
Matt Miller ..... College Scout

Tom Roth..... Area Scout

Wes Slay ..... Area Scout

Max Curtis ...... Coordinator, Player Personnel Rob Riederer ..... Coordinator, Pro Scouting Patrick Woo ...... Coordinator, College Scouting

Corey Cooper..... Assistant, Scouting Mical Johnson.... Assistant, Scouting

Aaron Sanders..... Assistant, Scouting

Adam Bondi ...... Lead Developer, Football Technology
Matt Iammarino ... Assistant Developer, Analytical Football

Research

### FRANCHISE GENERAL MANAGER HISTORY

**Ran Carthon** became the 14th general manager in franchise history when he was hired in 2023. In the "Titans era," which began in 1999, he is the team's fifth general manager.

Franchise general managers (records include postseason):

General Manager	Seasons	W	L	Т	Pct	
Ran Carthon	2023	5	9	0	.357	
Jon Robinson	2016-2022	69	47	0	.595	
Ruston Webster	2012-2015	18	46	0	.281	
Mike Reinfeldt	2007-2011	46	36	0	.561	
Floyd Reese	1994-2006	111	106	0	.512	
Mike Holovak	1989-1993	52	34	0	.605	
Ladd Herzeg	1981-1988	44	80	0	.355	
O.A. "Bum" Phillips	1975-1980	59	38	0	.608	
Sid Gillman	1973-1974	8	20	0	.286	
John Breen	1971-1972	5	22	1	.196	
Don Klosterman	1966-1969	25	30	3	.457	
Carroll Martin	1964-1965	8	20	0	.286	
Pop Ivy	1963	6	8	0	.429	
Don Suman	1961-1962	22	7	1	.750	

Note: No general manager title was held in 1960 or 1970.

### RECENT TITANS FREE AGENCY

### 2023

Free Agents Signed Former Team LB Azeez Al-Shaair San Francisco **OL Daniel Brunskill** San Francisco OL Andre Dillard Philadelphia LB Luke Gifford Dallas WR DeAndre Hopkins Arizona DT Jaleel Johnson Atlanta Jacksonville **OLB Arden Key** WR Chris Moore Houston CB Sean Murphy-Bunting Tampa Bay LB Ben Niemann Arizona TE Trevon Wesco Chicago

Free Agents Lost New Team **OLB Tarell Basham** Cincinnati T Le'Raven Clark Pittsburgh LB Dylan Cole Chicago WR Chris Conley San Francisco T Dennis Daley Arizona G Nate Davis Chicago QB Joshua Dobbs Cleveland Seattle DE Mario Edwards Jr. TE Austin Hooper Las Vegas **New Orleans** DB Lonnie Johnson Jr. LB David Long Jr. Miami DT Kevin Strong Arizona DE DeMarcus Walker Chicago

### 2022

Free Agents Signed Former Team **RB Trenton Cannon** San Francisco TE Austin Hooper Cleveland OL Jamarco Jones Seattle LB Justin Lawler L.A. Rams WR Josh Malone Green Bay DB A.J. Moore Houston **DL DeMarcus Walker** Houston

Free Agents Lost **New Team** WR Cameron Batson Atlanta FB Khari Blasingame Chicago LB Jayon Brown Las Vegas S Dane Cruikshank Chicago LB Rashaan Evans Atlanta TE Anthony Firkser Atlanta RB D'Onta Foreman Carolina WR Marcus Johnson San Francisco RB Jeremy McNichols Atlanta DT Kyle Peko Las Vegas OL David Quessenberry Buffalo

### 2021

Free Agents Signed Former Team OLB Ola Adeniyi Pittsburgh DL Denico Autry Indianapolis LB B.J. Bello L.A. Chargers WR Fred Brown Denver **DT Trevon Coley** N.Y. Jets LS Morgan Cox Baltimore T Christian DiLauro Pittsburgh **OLB Bud Dupree** Pittsburgh S Matthias Farley N.Y. Jets DT Woodrow Hamilton IV Carolina **DT Bruce Hector** Carolina **RB** Brian Hill Atlanta CB Jackrabbit Jenkins **New Orleans** CB Kevin Johnson Cleveland DT Abry Jones Jacksonville **CB Chris Jones** Minnesota T Kendall Lamm Cleveland WR Kalija Lipscomb Green Bay CB Greg Mabin Jacksonville

LB Justin March-Lillard Dallas
CB Kevin Peterson Arizona
WR Josh Reynolds L.A. Rams

**Free Agents Lost New Team OLB Jadeveon Clowney** Cleveland WR Corey Davis N.Y. Jets DE Matt Dickerson Las Vegas Buffalo G/C Jamil Douglas DT DaQuan Jones Carolina DB Joshua Kalu N.Y. Giants **CB** Desmond King Houston CB Chris Milton N.Y. Giants TE MyCole Pruitt San Francisco WR Kalif Raymond Detroit TE Jonnu Smith New England CB Tye Smith Minnesota

### 2020

**Free Agents Signed Former Team** OLB Vic Beasley Jr. Atlanta DB Ibraheim Campbell Green Bay DL Jack Crawford Atlanta LB Nick Dzubnar L.A. Chargers Houston CB Johnathan Joseph **RB** Senorise Perry Buffalo T Ty Sambrailo Atlanta

Free Agents Lost New Team T Jack Conklin Cleveland WR Darius Jennings L.A. Chargers DL Austin Johnson N.Y. Giants QB Marcus Mariota Las Vegas CB Logan Ryan **New York Giants** WR Tajaé Sharpe Minnesota CB LeShaun Sims Cincinnati

### 2019

**Former Team** Free Agents Signed DL Frank Herron New England TE Ryan Hewitt Indianapolis WR Cody Hollister New England WR Adam Humphries Tampa Bay G Rodger Saffold L.A. Rams DL Brent Urban Baltimore **OLB Cameron Wake** Miami

Free Agents Lost New Team
TE Luke Stocker Atlanta
G Quinton Spain Buffalo

### 2018

Free Agents Signed **Former Team CB Malcolm Butler** New England WR Michael Campanaro Baltimore LB Will Compton Washington **QB** Blaine Gabbert Arizona **RB Dion Lewis** New England S Kendrick Lewis Baltimore DL Bennie Logan Kansas City G Kevin Pamphile Tampa Bay OL Xavier Su'a-Filo Houston S Kenny Vaccaro New Orleans WR Nick Williams Atlanta **Free Agents Lost New Team** 

Free Agents Lost

DB Curtis Riley

QB Brandon Weeden

LB Avery Williamson

G/C Brian Schwenke

WR Eric Decker

New Team

N.Y. Giants

Houston

N.Y. Jets

New England

WR England

# STATI

### **TITANS DRAFTS SINCE 2018**

2023					
Rd.	Pick	Player	Pos.	College	
1	11	Peter Skoronski	OL	Northwestern	
2a	33	Will Levis	QB	Kentucky	
2b	41	(Traded to Arizona)			
3a	72	(Traded to Arizona)			
3b	81	Tyjae Spears	RB	Tulane	
4	110	(Traded to Atlanta)			
5	147	Josh Whyle	TE	Cincinnati	
6a	186	Jaelyn Duncan	OL	Maryland	
6b	189	(Traded to L.A. Rams)			
7	228	Colton Dowell	WR	Tennessee-Martin	

### **Draft Notes**

General Manager: Ran Carthon

TennesseeTitans.com/Media

- 2a, 3b Picks acquired from Arizona for 2b, 3a and a third-round pick in 2024
- 4 Pick traded to Atlanta in 2021 (see 2022, 2b)
- 6a Pick acquired from Atlanta in 2021 (see 2022, 2b)
- 6b Pick traded to L.A. Rams in 2022 for WR Robert Woods

### 2022

### Draft Notes

General Manager: Jon Robinson

- 4b, 6b Awarded as a compensatory selections
- 1a, 3d Picks acquired from Philadelphia for WR A.J. Brown
- 2b Pick traded with a fourth-round pick in 2023 to Atlanta for WR Julio Jones and a sixth-round pick in 2023
- 2a, 3a, 5a Picks acquired from N.Y. Jets for 1b, 3d
- 3b Pick acquired from Las Vegas for 3c and 5b
- 7 Pick traded with T Isaiah Wilson to Miami in 2021 (see 2021 7a)

### 2021

Rd.	Pick	Player	Pos.	College
1	22	Caleb Farley	CB	Virginia Tech
2	53	Dillon Radunz	OL	North Dakota State
3a	85	(Traded to Green Bay)		
3b	92	Monty Rice	LB	Georgia
3c	100	Elijah Molden	CB	Washington
4a	109	Dez Fitzpatrick	WR	Louisville
4b	126	(Traded to Carolina)		
4c	135	Rashad Weaver	OLB	Pittsburgh
5	166	(Traded to Carolina)		
6a	185	(Traded to L.A. Chargers)		
6b	205	Racey McMath	WR	Louisiana State
6c	215	Brady Breeze	S	Oregon
7a	232	(Traded to Carolina)		
7b	249	(Traded to L.A. Rams)		

### **Draft Notes**

General Manager: Jon Robinson

- 3b, 4c Picks acquired from Green Bay for 3a
- 3c Awarded as a compensatory selection
- 4a Pick acquired from Carolina for 4b, 5 and 7a
- 6a Pick acquired from Jacksonville in 2020 for OLB Kamalei Correa and 7b; traded to L.A. Chargers in 2020 for CB Desmond King II

- 6c Pick acquired from Kansas City in 2020 (see 2020, 7b)
- 7a Pick originally from Atlanta acquired from Miami for T Isaiah Wilson and a seventh-round choice in 2022; traded to Carolina with 4b and 5 for 4a
- 7b Pick and OLB Kamalei Correa traded to Jacksonville in 2020 for 6a

### 2020

Rd.	Pick	Player	Pos.	College
1	29	Isaiah Wilson	Т	Georgia
2	61	Kristian Fulton	CB	Louisiana State
3	93	Darrynton Evans	RB	Appalachian State
4	135	(Traded to Miami)		
5	174	Larrell Murchison	DL	North Carolina State
6	208	(Traded to Green Bay)		
7a	224	Cole McDonald	QB	Hawaii
7b	237	(Traded to Kansas City)		
7c	243	Chris Jackson	DB	Marshall

### **Draft Notes**

General Manager: Jon Robinson

- 4 Pick traded to Miami in 2019 (see 2019, 6a)
- 6 Pick traded to Green Bay in 2019 for OLB Reggie Gilbert
- 7a Pick acquired in a 2019 trade with Cleveland for WR Taywan Taylor
- 7b Pick acquired in a trade with Denver for DT Jurrell Casey and then traded to Kansas City for a sixth-round choice in 2021

### 2019

Rd.	Pick	Player	Pos.	College
1	19	Jeffery Simmons	DT	Mississippi State
2	51	A.J. Brown	WR	Mississippi
3	82	Nate Davis	OL	Charlotte
4a	116	Amani Hooker	DB	lowa
4b	121	(Traded to N.Y. Jets)		
5a	157	(Traded to N.Y. Jets)		
5b	168	D'Andre Walker	OLB	Georgia
6a	188	David Long	LB	West Virginia
6b	191	(Traded to Baltimore)		
7	233	(Traded to Miami)		
_				

### Draft Notes

General Manager: Jon Robinson

- 4a, 5b Picks acquired in a trade with N.Y. Jets for 4b and 5a
- 6a Pick and QB Ryan Tannehill acquired in a trade with Miami for a seventh-round pick (233 overall) and a fourth-round pick in 2020
- 6b Pick acquired in a trade with Baltimore for LB Kamalei Correa

### 2018

Rd.	Pick	Player	Pos.	College
1a	22	Rashaan Evans	LB	Alabama
1b	25	(traded to Baltimore)		
2a	41	Harold Landry III	OLB	Boston College
2b	57	(traded to Oakland)		
3	89	(traded to Oakland)		
4	125	(traded to Baltimore)		
5a	152	Dane Cruikshank	DB	Arizona
5b	162	(traded to Baltimore)		
6a	199	Luke Falk	QB	Washington State
6b	215	(acquired from Baltimore	and trad	ed back to Baltimore)
7	243	(traded to Kansas City)		

### **Draft Notes**

General Manager: Jon Robinson

- 1a, 6b Picks acquired in a trade with Baltimore for 1b and 4 (6b later traded back to Baltimore)
- 2a Pick acquired in a trade with Oakland for 2b and 3
- 5a Pick acquired in a trade with Baltimore for 5b and 6b (6b originally traded from Baltimore to Tennessee before being traded back to Baltimore)
- 7 Pick traded to Kansas City in 2017 for defensive lineman David King

### RECENT TITANS TRADE HISTORY

### **2023 TRADES**

Trade Date/Teams	Compensation		Overa	II Player Selected	Note
1. April 28, 2023 (Draft D	ay Trade)			-	
Tennessee Receives:	Draft Choice: Draft Choice:	Round 2, 2023 Round 3, 2023	#33 #81	QB Will Levis RB Tyjae Spears	Pick originally from Houston Pick originally from Detroit
Arizona Receives:	Draft Choice: Draft Choice: Draft Choice:	Round 2, 2023 Round 3, 2023 Round 3, 2024	#41 #72	OLB B.J. Ojulari DB Garrett Williams	
2. Aug. 29, 2023					
Tennessee Receives:	Player:	K Nick Folk			
New England Receives:	Draft Choice:	Round 7, 2025			
3. Oct. 23, 2023					
Tennessee Receives:	Player: Draft Choice: Draft Choice:	S Terrell Edmund Round 5, 2024 Round 6, 2024	ds		
Philadelphia Receives:	Player:	S Kevin Byard			

### **2022 TRADES**

Trade Date/Teams	Compensation		Overall	Player Selected	Note
1. March 23, 2022					
Tennessee Receives:	Player:	WR Robert Wood	ls		
L.A. Rams Receive:	Draft Choice:	Round 6, 2023	#189	OLB Ochaun Mathis	
2. April 28, 2022 (Draft I	Day Trade)				
Tennessee Receives:	Draft Choice: Draft Choice:	Round 1, 2022 Round 3, 2022	#18 #101	WR Treylon Burks (TE Jeremy Ruckert)	Pick originally from New Orleans Pick originally a New Orleans compensatory selection; traded to NY Jets
Philadelphia Receives:	Player:	WR A.J. Brown			
3. April 28, 2022 (Draft I	Day Trade)				
Tennessee Receives:	Draft Choice: Draft Choice: Draft Choice:	Round 2, 2022 Round 3, 2022 Round 5, 2022	#35 #69 #163	CB Roger McCreary OL Nicholas Petit-Frere WR Kyle Philips	Pick originally from Pittsburgh
N.Y. Jets Receive:	Draft Choice: Draft Choice:	Round 1, 2022 Round 3, 2022	#26 #101	OLB Jermaine Johnson TE Jeremy Ruckert	Pick originally a New Orleans compensatory selection
4. April 29, 2022 (Draft I	Day Trade)				
Tennessee Receives:	Draft Choice:	Round 3, 2022	#86	QB Malik Willis	
Las Vegas Receives:	Draft Choice: Draft Choice:	Round 3, 2022 Round 5, 2022	#90 #169	G Dylan Parham (RB Ty Chandler)	Pick traded to Minnesota
5. Aug. 17, 2022					
Tennessee Receives:	Player:	S Tyree Gillespie			
Las Vegas Receives:	Draft Choice:	Round 7, 2024			Conditional draft choice
6. Aug. 24, 2022					
Tennessee Receives:	Player: Draft Choice:	DB Ugo Amadi Round 7, 2024			
Philadelphia Receives:	Draft Choice:	Round 6, 2024			
7. Aug. 29, 2022					
Tennessee Receives:	Player: Draft Choice:	OL Dennis Daley Round 7, 2024			
Carolina Receives:	Draft Choice:	Round 5, 2024			

### **2021 TRADES**

Trade Date/Teams	Compensation		Overal	I Player Selected	Note
1. March 17, 2021	-			-	
Tennessee Receives:	Draft Choice:	Round 7, 2021	#232	(DT Phil Hoskins)	Pick originally from Atlanta; traded to Carolina
Miami Receives:  2. April 30, 2021 (Draft I	Player: Draft Choice:  Day Trade)	T Isaiah Wilson Round 7, 2022	#247	QB Skylar Thompson	
Tennessee Receives:	Draft Choice: Draft Choice:	Round 3, 2021 Round 4, 2021	#92 #135	ILB Monty Rice OLB Rashad Weaver	
Green Bay Receives:	Draft Choice:	Round 3, 2021	#85	WR Amari Rodgers	

4. August 31, 2019

Tennessee Receives:

Cleveland Receives:

Draft Choice:

Player:

Round 7, 2020

WR Taywan Taylor

#224

QB Cole McDonald

		RECENT	TITAN	S TRADE HISTO	RY
3. May 1, 2021 (Draft Da	y Trade)				
Tennessee Receives:	Draft Choice:	Round 4, 2021	#109	WR Dez Fitzpatrick	Pick originally from Houston
Carolina Receives:	Draft Choice:	Round 4, 2021	#126	RB Chuba Hubbard	,
	Draft Choice:	Round 5, 2021	#166	DB Keith Taylor	
	Draft Choice:	Round 7, 2021	#232	DT Phil Hoskins	Pick originally from Atlanta through Miami
4. June 6, 2021	Discour	MD Into Lance			
Tennessee Receives:	Player:	WR Julio Jones	<b>#400</b>		
Atlanta Danii ina	Draft Choice:	Round 6, 2023	#186	I.D. Trav. An dans an	
Atlanta Receives:	Draft Choice: Draft Choice:	Round 2, 2022 Round 4, 2023	#58 #110	LB Troy Andersen	Conditional draft choice
	Diali Choice.	Round 4, 2023	#110		Conditional diant choice
			2020	TRADES	
Trade Date/Teams	Compensation		Overal	I Player Selected	Note
1. March 19, 2020	Joinpolloddoll		- 701ai		
Tennessee Receives:	Draft Choice:	Round 7, 2020	#237	(CB Thakarius Keyes)	Pick originally from New England; traded to Kansas Ci
Denver Receives:	Player:	DT Jurrell Casey	/	(- , , ,	3 , 3 ,
	•	•			
2. April 25, 2020 (Draft D	Day Trade)				
Tennessee Receives:	Draft Choice:	Round 6, 2021	#215	S Brady Breeze	
Kansas City Receives:	Draft Choice:	Round 7, 2020	#237	CB Thakarius Keyes	Pick originally from New England through Denver
3. Oct. 14, 2020	Don't Oberine	D	<b>!!</b> 405	(LD NE -L-NE )	Distance de el facilità de A. Observano
Tennessee Receives:	Draft Choice:	Round 6, 2021 Round 7, 2021	#185	(LB Nick Niemann)	Pick traded to L.A. Chargers Pick traded to L.A. Rams
Jacksonville Receives:	Draft Choice: Player:	OLB Kamalei Co	#249	(WR Ben Skowronek)	PICK traded to L.A. Rams
	riayei.	OLD Namalei Co	пса		
4. Nov. 2, 2020					
Tennessee Receives:	Player:	CB Desmond Kir	na II		
L.A. Chargers Receive:	Draft Choice:	Round 6, 2021	#185	LB Nick Niemann	Pick originally from Jacksonville
ŭ					<i>,</i>
			<u>2019</u>	TRADES	
Trade Date/Teams	Compensation		Overal	I Player Selected	Note
1. March 15, 2019					
Tennessee Receives:	Player:	QB Ryan Tannel			
	Draft Choice:	Round 6, 2019	#188	LB David Long Jr.	
Miami Receives:	Draft Choice:	Round 7, 2019	#233	RB Chandler Cox	
	Draft Choice:	Round 4, 2020	#135	(G Kevin Dotson)	Pick traded to Pittsburgh
0 Ameil 07 0040 /Du-ft F	Nov. Trodo				
<b>2. April 27, 2019 (Draft D</b> Tennessee Receives:	Day Trade) Draft Choice:	Dound 4, 2040	#116	DR Amoni Hooker	Diek eriginally from Miemi through New Orleans
rennessee Receives:	Draπ Choice:	Round 4, 2019 Round 5, 2019	#116 #168	DB Amani Hooker OLB D'Andre Walker	Pick originally from Miami through New Orleans Pick originally from New Orleans
N.Y. Jets Receive:	Draft Choice:	Round 4, 2019	#100	TE Trevon Wesco	Tion originally nontrivew orieans
14. 1. 0013 11005145.	Draft Choice:	Round 5, 2019	#157	LB Blake Cashman	
	3.2 0/10/00.				
3. August 29, 2019					
Tennessee Receives:	Player:	OLB Reggie Gill	pert		
Green Bay Receives:	Draft Choice:	Round 6, 2020	#208	C Jake Hanson	

### HEAD COACH MIKE VRABEL

Click For Complete Online Bio

TennesseeTitans.com/Media

The OTP: Exclusive Interview with Mike Vrabel

Video: Watch "The Mike Vrabel Show"

<u>Video: Watch Mike Vrabel's latest press conference</u>

<u>Video: Introducing Mike Vrabel's Second and Seven</u> Foundation

Mike Vrabel Named AP 2021 NFL Coach of the Year

Video: Igniting the Fire - Who is Mike Vrabel?

**Mike Vrabel** was named head coach of the Titans on Jan. 20, 2018, becoming the 19th head coach in franchise history.

Vrabel, who enters 2023 as the NFL's ninth-longest tenured head coach with his current team, is the organization's fourth head coach to serve for at least five complete seasons, joining **Wally Lemm** (1966–1970), **Bum Phillips** (1975–1980) and **Jeff Fisher** (1994–2010). Measured against each member of the group in years one through five of their respective terms, Vrabel's 50 wins from 2018 to 2022 set a new benchmark, and his .575 winning percentage (50-37) ranked second behind only Phillips, who was 48-32 (.600) in his initial five years with the Oilers.

Vrabel finished the 2022 campaign ranked third in Titans/Oilers history in total career wins among head coaches. His 50 wins trailed only franchise Ring of Honor members Fisher (147) and Phillips (59).

With three playoff appearances in his first five years (2019, 2020 and 2021), Vrabel is the sixth head coach in Oilers/Titans history to coach at least three playoff teams. The others are Fisher (six), **Jack Pardee** (four), Phillips (three), **Jerry Glanville** (three) and Lemm (three). The Titans won back-to-back AFC South titles in 2020 and 2021, marking the first time the organization accomplished the feat since the Oilers won the first three AFL Eastern division titles from 1960 to 1962.

In each of Vrabel's first five seasons, the Titans had a minimum of a win-and-in scenario to reach the postseason entering the final week of the regular season. The two non-playoff seasons under his leadership came down to such circumstances in 2018 and 2022.

Situationally, Vrabel's teams have fared among the NFL leaders in several categories. From 2018 to 2022, the Titans had a .640 winning percentage in three-point games (16-9), which ranked second in the league

### MIKE VRABEL AT A GLANCE

- Year as Titans head coach: 6
- Year as NFL head coach: 6
- Regular season record: 53-43
- Postseason record: 2-3
- Overall record: 55-46
- Regular season home record: 29-19
- Regular season road record: 24-24
- vs. Seahawks: 1-0
- At home vs. Seahawks: 0-0
- On the road vs. Seahawks: 1-0
- vs. Pete Carroll: 1-0

Mike Vrabel's Career Coaching Ledger:

Years	Team	Position
2018-23	Tennessee Titans	Head Coach
2017	Houston Texans	<b>Defensive Coordinator</b>
2014-16	Houston Texans	Linebackers Coach
2012-13	Ohio State University	<b>Defensive Line Coach</b>
2011	Ohio State University	Linebackers Coach

### Mike Vrabel's Career Playing Ledger:

Years	Team	Position
2009-10	Kansas City Chiefs	Linebacker
2001-08	New England Patriots	Linebacker
1997-00	Pittsburgh Steelers	Linebacker

behind only the Green Bay Packers (.658). In the same period, their .855 winning percentage (47-8) in regular season games in which they had a fourth-quarter lead tied for sixth in the NFL. Vrabel's team was 5-2 in overtime games from 2018 through 2022, tying the Kansas City Chiefs (5-0) for the second-most overtime wins behind the Las Vegas Raiders (7-3). On the road, the Titans were 28-18 (.561), tying for the league's sixth-best road record.

From 2018 to 2022, the Titans had the NFL's second-best rushing offense, averaging 139.9 yards per game on the ground. Only the Baltimore Ravens were better (170.8). The offense ranked first in the NFL in the red zone, scoring touchdowns on 66.8 percent of drives inside the opponent's 20-yard line (173 of 259), and the Titans also had the NFL's ninth-best team passer rating at 95.8.

On the other side of the ball, the Titans ranked fourth in rushing defense from 2018 to 2022, allowing 100.2 rushing yards per contest. Also Also in that five-year stretch, the Titans were seventh in scoring defense (21.8 opponent points per game).

During the 2022 season, the Titans led the NFL in total number players used for the second consecutive season. A total of 86 players took the field for at least one game, partly as a result of 31 players being placed on injured reserve from the time the roster was cut to 53 players through the end of the campaign. The Titans relied heavily upon their youth, as rookies combined for 145 games played (tied for third in the NFL) and 56 starts (sixth).

The 2022 Titans led the NFL in rushing defense for the first time as a team since 2003. They allowed only 1,307 total rushing yards for a league-best average of 76.9 yards per contest—the second-best finish in franchise history (73.4 in 1960). The Titans also ranked third in third-down defense in 2022, allowing a conversion rate of 34.2 percent (77 of 225).

### Vrabel Honored as NFL's Top Coach in 2021

Vrabel was named the Associated Press NFL Coach of the Year in 2021 after directing the Titans to a 12-5 record during the regular season. The Titans won the AFC South, and they claimed the top seed in the AFC playoff field for the first time since 2008. They did so despite needing to use 91 total players during the season—the most in NFL history in a non-strike year. After the final preseason roster cuts through the end of the season, the team placed 26 different players on injured reserve and 21 different players on the reserve/COVID-19 list, plus additional practice squad players that received those designations.

The 2021 Titans ranked second in rushing defense (84.6 yards allowed per game), 12th in total defense (329.8), sixth on third down (36.7 percent), sixth in scoring defense (20.8 points per game) and ninth in sacks (43). Offensively, the Titans finished fifth in rushing (141.4 yards per game) despite missing **Derrick Henry** for nine games due to injury. The offense also ranked eighth on third down (43.6 percent), fifth in the red zone (63.9 percent) and first in goal-to-go efficiency (87.5 percent).

In 2021, Vrabel joined Pardee and Glanville as the only head coaches in team annals to preside over at least three playoff squads in their initial four seasons as head coach, and he tied Pardee (43-26) for the most total wins by a head coach in his first four seasons with the organization.

### Titans Take the AFC South in Year 3 Under Vrabel

The Titans won the 2020 AFC South title with an 11-5 record in the regular season, claiming their best record and first division title since going 13-3 in 2008. They finished with a 5-1 record within the division and a 6-2 mark in road games, all while navigating the challenges of the COVID-19 pandemic.

The Titans led the NFL in 2020 with a plus-11 turnover differential. Their 23 takeaways ranked seventh in the NFL, while their 12 turnovers were the second-fewest in the league in 2020 and tied for the ninth-lowest number since the NFL went to a 16-game schedule in 1978.

In 2020, the Titans tied for second place in total offense (396.4 yards per game) and ranked fourth in scoring offense (30.7 points per game). They became the first team in NFL history to generate at least 2,500 rushing yards (2,690) and 3,500 net passing yards (3,653) while surrendering 25 or fewer sacks (25). Their 6,343 total yards and 381 first downs established franchise records, while their 491 points amounted to the organization's second-best total.

The 2020 Titans joined the 1997 Detroit Lions as the only teams in NFL history to feature a 2,000-yard rusher, a 3,000-yard passer and a 1,000-yard receiver. Henry led the NFL in rushing for the second consecutive season, and his 2,027 rushing yards gave him the fifth-best total in league history. Meanwhile, **Ryan Tannehill** passed for 3,819 yards, and his 106.5 passer rating was the fifth-best number in the NFL. **A.J. Brown** was named to the

### TITANS 2023 COACHING STAFF

Mike Vrabel ..... Head Coach

Brian Bell ..... Assistant Director of Sports Performance

Scott Booker ..... Safeties

Shane Bowen...... Defensive Coordinator
Kylan Butler...... Offensive Assistant

Ryan Crow ..... Outside Linebackers

Tony Dews ..... Tight Ends

Justin Hamilton ..... Defensive Quality Control

Chris Harris ..... Defensive Pass Game Coordinator/

Cornerbacks

Jason Houghtaling... Offensive Line

Matt Jones . . . . . Offensive Line Assistant
Tim Kelly . . . . Offensive Coordinator
Bobby King . . . . . Inside Linebackers

Zak Kuhr ..... Inside Linebackers Assistant

Anthony Levine . . . . . Special Teams Assistant

Lori Locust ...... Defensive Quality Control

Charles London..... Pass Game Coordinator/Quarterbacks

Clinton McMillan.... Defensive Line Assistant

Rob Moore..... Wide Receivers

Pat O'Hara ..... Passing Game Analyst

Justin Outten..... Run Game Coordinator/Running Backs

Frank Piraino . . . . . Director of Sports Performance

Tom Quinn..... Special Teams

Haley Roberts . . . . . Sports Performance Assistant Tyler Rouse . . . . . . Sports Performance Assistant

Luke Stocker . . . . . Offensive Assistant

John Streicher..... Director of Football Administration

Mike Sullivan . . . . . Assistant Offensive Line

Terrell Williams..... Assistant Head Coach-Defense/

**Defensive Line** 

Pro Bowl after recording his second consecutive 1,000-yard season (1,075) and tying for fifth place in the NFL with 11 touchdown catches.

### Titans to AFC Championship Game in Vrabel's Second Season

In 2019, Vrabel became the first head coach in the organization's history to win multiple playoff games within his first two seasons. The Titans won a pair of road games—at New England in the wild card round and at Baltimore in the divisional round—to advance to the 2019 AFC championship game, falling at Kansas City to the eventual Super Bowl champion Chiefs.

The Titans began the 2019 campaign with two wins in their first six games but rallied to win seven of their final 10 games in the regular season. From the time the NFL went to its current playoff format in 1990 through 2019, 345 teams went 2-4 or worse in their first six games of a season. From that group, the Titans became only the third team to advance to a conference championship game, joining the 2002 Titans (2-4) and the 1996 Jacksonville Jaguars (2-4).

The 2019 Titans ranked in the NFL's top 10 in scoring margin (eighth, +71), turnover margin (sixth, +6), offensive yards per play (fourth, 6.12), rushing offense (third, 138.9 yards per game), red zone efficiency (first, 75.6 percent), total touchdowns (tied for third, 54) and third-down defense (eighth, 36.3 percent)

In his first season as head coach, Vrabel directed the Titans to a 9-7 record. His nine wins tied for the fourth-highest total in franchise history by a first-year head coach.

With only 82 penalties enforced against the Titans in 2018, Vrabel's team led the NFL and set a franchise record (16-game season) for fewest penalties in a season. The 2018 Titans also placed third in points allowed (18.9 per game), eighth in total defense (333.4 yards per game), sixth in passing defense (216.9), second in red zone defense (44.7 percent touchdown rate) and seventh in rushing offense (126.4) in the league rankings.

### Background as a Player and Coach

Vrabel arrived in Tennessee with 18 years of NFL experience, including four seasons as a coach and 14 seasons as a player. His distinguished playing career included three Super Bowl wins (2001, 2003 and 2004), one Pro Bowl selection (2007) and an All-Pro honor (2007). Vrabel played in 206 NFL games and totaled 57 sacks, 496 tackles, 11 interceptions, 20 forced fumbles, nine fumble recoveries and 10 touchdown receptions. Additionally, his teams advanced to the playoffs eight times (20 postseason games), with Vrabel recording eight postseason sacks and two postseason touchdown receptions.

Vrabel joined the Titans after four seasons with the Houston Texans, spending the first three seasons (2014-16) coaching linebackers and one year (2017) as the team's defensive coordinator. During his time in Houston, the Texans built one of the best defenses in the NFL and experienced tremendous success as a team – earning two division titles (2015, 2016).

Between 2014-16, the Texans defense ranked third in the NFL in yards allowed per game (319.9) and net passing yards (218.4). Houston also ranked first in third-down defense (33.6), fourth in opponent completion percentage (59.5) and sixth in points allowed per game (19.8). The 2016 defense ranked number one in the NFL, for the first time in franchise history, in yards allowed (301.3).

In 2017, his first year as a defensive coordinator, the Texans finished the campaign with 19 players on injured reserve. Despite the injuries, Vrabel led the defense to the fifth-best third-down percentage in the NFL and a franchise-record 3.97 yards per carry by opponents. Houston also had 18 different players record at least half a sack and 26 players tally at least one tackle for loss.

Vrabel spent his career playing and coaching with accomplished leaders, including Bill Belichick, Bill Cowher, Romeo Crennel, Urban Meyer, Bill O'Brien and Todd Haley.

As the Texans linebackers coach from 2014-16, Vrabel developed several players into top-notch performers, including **Jadeveon Clowney** (Pro Bowl, 2016), **Whitney Mercilus**, **Benardrick McKinney** (second-team All-Pro, 2016) and **Brian Cushing**. The 2015 Texans defense had the top third-down defense in the NFL (28.5 percent), which was the lowest percentage in franchise history and the lowest by any NFL team since the 2003 Titans (27.7 percent). The 2015 defense also set a franchise mark for sacks in a season with 45 - 22.5 coming from Vrabel's linebacking corps.

Prior to joining the NFL coaching ranks, Vrabel transitioned immediately from an NFL player to college coach. He started as the linebacker coach at Ohio State in 2011 and coached the defensive line from 2012–2013. The 2012 Buckeyes finished the season undefeated at 12-0. He also was named Big Ten Recruiter of the Year by ESPN.com in 2012.

Vrabel was selected by the Pittsburgh Steelers in the third round (91st overall) of the 1997 NFL Draft, after his playing career at Ohio State, where he earned All-America honors and Big Ten Conference Defensive Lineman of the Year in both 1995 and 1996.

A native of Akron, Ohio, Vrabel attended Walsh Jesuit High School. He and his wife, Jennifer, have two sons: Tyler and Carter.

### **MOST WINS IN FRANCHISE HISTORY**

In 2022, **Mike Vrabel** passed **Jack Pardee** for the third-highest win total in franchise history among head coaches. He trails only **Jeff Fisher** (147) and **Bum Phillips** (59).

Vrabel is also the sixth head coach in Oilers/Titans history to coach at least three playoff teams. The others are Fisher (six), Pardee (four), Phillips (three), **Jerry Glanville** (three) and **Wally Lemm** (three).

Franchise leaders in career wins among head coaches (including playoffs):

							Playoff
Hea	d Coach	Years	Won	Lost	Tied	Pct.	Seasons
1.	Jeff Fisher	1994-2010	147	126	0	.538	6
2.	O.A. "Bum" Phillips	1975-80	59	38	0	.608	3
3.	Mike Vrabel	2018-23	55	46	0	.545	3
4.	Jack Pardee	1990-94	44	35	0	.556	4
5.	Wally Lemm	1961, 1966-70	38	40	4	.487	3
6.	Jerry Glanville	1985-89	35	35	0	.500	3
7.	Mike Munchak	2011-13	22	26	0	.458	0
8.	Mike Mularkey	2015-17	21	22	0	.488	1
9.	Frank "Pop" Ivy	1962-63	17	12	0	.586	1
10.	Lou Rymkus	1960-61	12	7	1	.625	1

Records include postseason

### **HEAD COACH CLASS OF 2018**

When Mike Vrabel was hired in 2018, he joined six other head coaches who joined (or rejoined) their respective clubs in the same offseason: Jon Gruden (Oakland/Las Vegas Raiders), Matt Nagy (Chicago Bears), Matt Patricia (Detroit Lions), Frank Reich (Indianapolis Colts), Pat Shurmur (New York Giants) and Steve Wilks (Arizona Cardinals). Of those seven coaches, Vrabel was the only one still with his team at the conclusion of 2022 and had the most wins of the group. Vrabel's three playoff appearances also was the highest number among the coaches.

Most total wins from 2018 to 2022 by head coaches hired during the 2018 offseason (through 2022):

							Piayon
Coa	ıch	Team	Wins	Losses	Ties	Pct.	Appearances
1.	Mike Vrabel	Tennessee	50	37	0	.575	3
2.	Frank Reich	Indianapolis	38	30	0	.559	2
3.	Matt Nagy	Chicago	34	33	0	.507	2
4.	Jon Gruden	Las Vegas	22	31	0	.415	0
5.	Matt Patricia	Detroit	13	29	1	.314	0
6.	Pat Shurmur	N.Y. Giants	9	23	0	.281	0
7.	Steve Wilks	Arizona	3	13	0	.188	0

### MOST WINS IN FIRST FIVE SEASONS

**Mike Vrabel** won 50 games in his first five seasons after joining the Titans as head coach in 2018. In doing so, he surpassed **Bum Phillips** for the most total wins by a head coach in his first five seasons with the organization. In Phillips' first five seasons as head coach from 1975 through 1979, the Oilers were 48-32, including playoffs.

Most total wins in Titans/Oilers history in a head coach's <u>first five seasons</u>, including playoffs\*:

Playoff Berths

0

12

.586

.625

Coa	ch	Seasons	Season 1-5	W	L	T	Pct
1.	Mike Vrabel	2018-2022	3	50	37	0	.575
2.	O.A. "Bum" Phillips	1975-1979	2	48	32	0	.600
3.	Jeff Fisher	1995-1999*	1	47	37	0	.560
4.	Jack Pardee	1990-1994*	4	44	35	0	.557
5.	Jerry Glanville	1986-1989*	3	35	33	0	.515
6.	Wally Lemm	1966-1970*	2	28	40	4	.417
7.	Mike Munchak	2011-2013	0	22	26	0	.458
8.	Mike Mularkey	2016-2017*	1	19	15	0	.559

<sup>\*</sup> Does not include interim seasons

Frank "Pop" Ivy

Lou Rymkus

10.

Note: Glanville, Munchak, Mularkey, Ivy and Rymkus coached fewer than five seasons

1962-1963

1960-1961

### TITANS/OILERS HEAD COACH HISTORY

Head Coach	Years	Won	Lost	Tied	Pct.
Mike Vrabel	2018-23	55	46	0	.545
Mike Mularkey	2015-17	21	22	0	.488
Ken Whisenhunt	2014-15	3	20	0	.130
Mike Munchak	2011-13	22	26	0	.458
Jeff Fisher	1994-2010	147	126	0	.538
Jack Pardee	1990-94	44	35	0	.556
Jerry Glanville	1985-89	35	35	0	.500
Hugh Campbell	1984-85	8	22	0	.266
Chuck Studley	1983	2	8	0	.200
Ed Biles	1981-83	8	23	0	.258
O.A. "Bum" Phillips	1975-80	59	38	0	.608
Sid Gillman	1973-74	8	15	0	.347
Bill Peterson	1972-73	1	18	0	.052
Ed Hughes	1971	4	9	1	.321
Wally Lemm	1961, 1966-70	38	40	4	.487
Hugh "Bones" Taylor	1965	4	10	0	.285
Sammy Baugh	1964	4	10	0	.285
Frank "Pop" Ivy	1962-63	17	12	0	.586
Lou Rymkus	1960-61	12	7	1	.625

### **VRABEL'S RECORD VS. THE NFL**

Mike Vrabel's record by opponent since becoming Titans head coach in 2018:

	Regu	lar Sea	ason	Play	offs	
Opponent	W	L	Т	W	L	
Arizona	0	1	0			
Atlanta	2	0	0			
Baltimore	1	2	0	1	1	
Buffalo	2	3	0			
Carolina	1	1	0			
Chicago	1	0	0			
Cincinnati	1	2	0	0	1	
Cleveland	1	2	0			
Dallas	1	1	0			
Denver	2	1	0			
Detroit	1	0	0			
Green Bay	11	1	0			
Houston	6	5	0			
Indianapolis	6	6	0			
Jacksonville	7	4	0			
Kansas City	2	1	0	0	1	
L.A. Chargers	2	2	0			
L.A. Rams	1	0	0			
Las Vegas	2	0	0			
Miami	2	1	0			
Minnesota	1	0	0			
N.Y. Giants	1	1	0			
N.Y. Jets	1	1	0			
New England	11	11	0	1	0	
New Orleans	1	2	0			
Philadelphia	1	1	0			
Pittsburgh	0	3	0			
San Francisco	1	0	0			
Seattle	1	0	0			
Tampa Bay	1	1	0			
Washington	2	0	0			

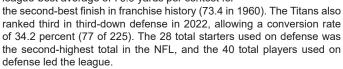


### **SHANE BOWEN DEFENSIVE COORDINATOR**

🗑 TennesseeTitans.com/Media

Click For Complete Online Bio

- Bowen was promoted to defensive coordinator in 2021 after spending his first three seasons with the Titans as outside linebackers coach.
- In 2022, the Titans led the NFL in rushing defense for the first time since 2003, surrendering a league-best average of 76.9 yards per contest for



- In 2021, the Titans ranked second in rushing defense (84.6), 12th in total defense (329.8 per game), sixth on third down (36.7 percent) and sixth in scoring defense (20.8 points per game). They tied for ninth in sacks (43), while outside linebacker Harold Landry III (12 sacks) and defensive linemen Denico Autry (nine sacks) and Jeffery Simmons (8.5) made the Titans the only NFL team in 2021 to have three players with at least eight sacks. Landry, Simmons and safety Kevin Byard were all named to the Pro Bowl, with Byard adding first-team All-Pro honors.
- In 2020, he added defensive play-caller to his responsibilities as outside linebackers coach. The Titans defense ranked seventh in the NFL with 23 takeaways, which tied for the most by a Titans defense since 2013 (25). The Titans also tallied 15 interceptions, which ranked seventh in the NFL and the most by the Titans since 2012 (19).
- ➤ Bowen joined the Titans in 2018 after spending two seasons (2016-17) as a defensive assistant for the Houston Texans. He arrived with nine years of coaching experience.
- In 2016, Bowen was part of a Texans staff that produced the NFL's number one defense (yards allowed) for the first time in franchise history. In 2017, the defense ranked fifth in third-down defense and set a franchise record for yards per carry by opponents (3.97).
- > He also served at Kennesaw State as linebackers coach (2013-15). at Ohio State as a defensive graduate assistant (2012). He began his coaching career as an assistant at Georgia Tech (2009-11).
- A native of Pickerington, Ohio, Bowen was a three-year letter winner at Georgia Tech as an outside linebacker.

### **TIM KELLY OFFENSIVE COORDINATOR**

Click For Complete Online Bio

- > Kelly was promoted to offensive coordinator in 2023 after initially joining the Titans in 2022 as passing game coordinator. Prior to joining the Titans, he spent three seasons as the offensive coordinator for the Houston Texans.
- Kelly arrived in Tennessee with eight years of NFL experience, all with the Texans. He initially joined the Texans as an offensive quality control coach in 2014 and then was named offensive quality control/assistant offensive line coach in 2016. He was promoted to tight ends coach in 2017 and then elevated to offensive coordinator in 2019.
- In 2021, he guided quarterback Davis Mills to the second-best passer rating (88.8) among all rookie quarterbacks.
- ▶ In 2020, he directed an offense that ranked fourth in passing yards and 13th overall. Quarterback Deshaun Watson led the NFL with a careerbest 4,823 passing yards, while also setting career marks in passing touchdowns (33), passer rating (112.7) and lowest interception total
- ➤ In 2019, his first season as offensive coordinator, Kelly's offense featured a 3,500-yard passer (Watson), a 1,000-yard receiver (DeAndre Hopkins) and a 1,000-yard rusher (Carlos Hyde).
- ➤ Kelly also has six years of college coaching experience with stops at Penn State (2012-13), Ball State (2011), Minnesota State-Moorhead (2010) and Illinois Wesleyan (2008-09).
- > As a college player, Kelly played 48 games at defensive tackle and served as a team captain for Eastern Illinois.



### **BRIAN BELL** ASSISTANT DIRECTOR OF SPORTS PERFORMANCE

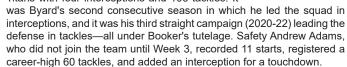
Click For Complete Online Bio

Bell joined the Titans in 2018 after spending three seasons with the Houston Texans as assistant strength and conditioning coach. He was a member of back-to-back AFC South Division Championships in his first two campaigns in Houston.



- > Bell was an assistant strength and conditioning coach at Penn State from 2012-13 and the head football strength and conditioning coach at his high school alma mater, DeMatha Catholic, in Hyattsville, Md., from 2011-12.
- > Bell was a tight end and fullback at Kent State from 2002-06. In 2007, Bell signed with the Washington Commanders as an undrafted free agent and served on the team's practice squad.

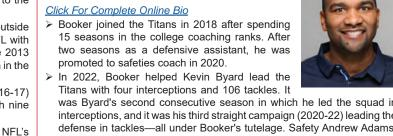
### SCOTT BOOKER **SAFETIES**



- > In 2021, Booker helped Byard earn first-team All-Pro and Pro Bowl honors. Byard became the franchise's first player to lead the team in tackles (88) and interceptions (five) in the same season since the team began tracking individual tackle statistics in 1974. Byard's 13 passes defensed led all NFL safeties. Meanwhile, Amani Hooker was a full-time starter for the first time in his career and totaled a career-best 62 tackles.
- In 2020, the Titans defense ranked seventh in the NFL with 15 interceptions, which was most by the Titans since 2012. Byard led the defense and set a career high with 111 tackles.
- > He spent the 2017 season as the safeties coach/special teams coordinator at Nebraska.
- > Previously, Booker spent seven years (2010-16) at Notre Dame, as a tight ends/special teams coordinator (2012-16) and offensive intern (2010-11). He coached the secondary at Western Kentucky for one season (2009).
- Booker began his coaching career at his alma mater Kent State as a graduate assistant (2003-04) and secondary coach (2005-08).
- The Pittsburgh, Pa., native played collegiately at Kent State.

### **KYLAN BUTLER OFFENSIVE ASSISTANT**

- > Butler joined the Titans for 2021 as part of the The NFL Bill Walsh Diversity Coaching Fellowship after seven years coaching at the collegiate level.
- > Before arriving in Tennessee, he spent two seasons coaching wide receivers at Morehead State University. He also served as co-special
  - teams coordinator in 2019 and was promoted to associate head coach for 2020-21. After the fall 2020 season was postponed due to the COVID-19 pandemic, Butler helped coach the team in its games during the spring of 2021.
- > He spent two years at Glenville (W.Va.) State College, first as running backs coach in 2017 and then as offensive coordinator/wide receivers
- > Butler began his coaching career in 2014 at his alma mater, the University of Arizona, and spent three total seasons as an offensive graduate assistant.



A native of Antioch, Calif., he appeared in 35 career games as a running back and on special teams for the Arizona Wildcats.

### **RYAN CROW OUTSIDE LINEBACKERS**

TennesseeTitans.com/Media

### Click For Complete Online Bio

- Crow was promoted to outside linebackers coach in 2021 after initially joining the Titans in 2018. He arrived with seven previous seasons of coaching experience in the college ranks.
- In 2022, Crow worked with versatile defender Denico Autry, who led the defense with eight sacks and a career-high 45 quarterback pressures despite being limited to 12 games. Autry, Rashad Weaver (5.5) and Bud Dupree (four) combined for 17.5 of the defense's 39 sacks.
- In 2021, Titans outside linebackers accounted for 19 total sacks, including 12 sacks by Harold Landry III, who led the team, set a career high and ranked 10th in the NFL. Landry was named to his first career Pro Bowl.
- After serving as a defensive assistant for his first two seasons with the Titans, his title was changed to assistant special teams coach in 2020.
- Crow served as a graduate assistant at Ohio State (2017) and worked primarily with linebackers.
- > Crow spent three seasons at Baldwin Wallace University as offensive coordinator/offensive line coach (2015-16) and offensive line coach (2014). He also spent three seasons at Purdue as a graduate assistant working with the offensive line (2012-13) and one season as assistant strength coach (2011).
- > A native of Findlay, Ohio, Crow played linebacker at Bowling Green and earned a scholarship after initially walking on.

### **TONY DEWS TIGHT ENDS**

### Click For Complete Online Bio

- > Dews joined the Titans in 2018 with 20 previous years of coaching in the college ranks. He spent his first five years with the club as running backs coach before moving to tight ends coach in 2023.
- With Dews as his position coach from 2018 to 2022, Derrick Henry led the NFL with 7,101 rushing yards and 55 rushing touchdowns. During that time, Henry led the NFL in rushing two times (2019 and 2020) and was selected to three
- In 2022, Henry was named to the Pro Bowl after finishing the season with 1,538 yards and 13 touchdowns. He finished second in the NFL in rushing yards behind Las Vegas Raiders tailback Josh Jacobs (1,653). With a career-high 398 receiving yards, Henry's 1,936 scrimmage yards ranked fifth in franchise history and was the second-best number of his career (2,141 in 2020).
- ➤ In 2021, the Titans were fifth in rushing offense, averaging 141.4 rushing yards per game. Henry ranked ninth in the NFL with 937 rushing yards despite missing nine games. With Henry out, D'Onta Foreman (566 rushing yards) and Dontrell Hilliard (350) each set career highs in rushing yards.
- In 2020, the Titans had the NFL's second-ranked rushing offense (168.1 yards per game). Henry led the NFL in rushing for the second consecutive season and produced the eighth 2,000-yard rushing season in league history. Henry's 2,027 rushing yards ranked fifth in NFL history.
- ▶ In 2019, the Titans finished third in the NFL in rushing offense with Henry leading the league with 1,540 rushing yards.
- In 2018, the Titans finished with the NFL's seventh-ranked rushing offense, as Henry ranked second in the AFC with 1,059 rushing yards.
- > Prior to his arrival in Tennessee, Dews coached running backs at West Virginia in 2017.
- Dews had stints coaching wide receivers at Arizona (2012-16), tight ends at Pittsburgh (2011), wide receivers at Michigan (2008-10), wide receivers at West Virginia (2007), linebackers at UNLV (2006), special teams (2005) and tackles/tight ends (2004) at Central Michigan, defensive line at Holy Cross (2002), offensive line at California (Pa.) and defensive line at Millersville (1998). He was a graduate assistant at West Virginia from 1999-2001.

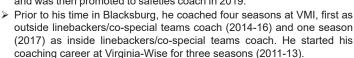


> A native of Clifton, Va., Dews played tight end at Liberty University, where he was the team's leading receiver in both of his final two seasons.

### JUSTIN HAMILTON **DEFENSIVE QUALITY CONTROL**

### Click For Complete Online Bio

- > Hamilton ioined the Titans in 2023 after 11 seasons coaching in the college ranks.
- > He was the defensive coordinator at Virginia Tech from 2020 to 2021. He initially joined the Hokies in 2018 as director of player development-defense and was then promoted to safeties coach in 2019.



- > Hamilton played 12 games in the NFL with Cleveland (10 games in 2006) and Washington (two games in 2008), after being a seventh-round selection by the Browns in the 2006 NFL Draft.
- > As a college player at Virginia Tech (2002-05), Hamilton played in 52 career games as a defensive back, running back and wide receiver.

### **CHRIS HARRIS DEFENSIVE PASS GAME COORDINATOR/ CORNERBACKS**

- > Harris was hired in 2023 as defensive pass game coordinator/cornerbacks coach.
- > He arrived in Tennessee with nine previous seasons in the NFL as a coach in addition to eight NFL seasons as a player.
- From 2020 to 2022, he was the defensive backs coach for the Washington Commanders.
- From 2020-22, the Commanders defense ranked eighth in the NFL in passing yards allowed (213.1 yards per game) and fourth in total yards allowed (323.4 yards per game).
- The Commanders ended the 2022 season in the top 10 in a number of categories, including total defense (third), passing yards allowed (fourth), points allowed (seventh), third-down defense (first) and redzone defense (eighth).
- > Prior to his time in Washington, Harris spent four seasons (2016-19) with the Los Angeles Chargers as assistant defensive backs coach.
- > He began his coaching career as a defensive quality control coach for the Chicago Bears from 2013 to 2014.
- ➤ Harris played eight seasons at safety with Chicago (2005-06, 2010-11), Carolina (2007-08), Detroit (2011) and Jacksonville (2012). He earned Associated Press second-team All-Pro honors in 2010 with the Bears. His career totals included 16 interceptions in 101 games (88 starts).
- Harris was selected by the Bears in the sixth round of the 2005 NFL Draft following his collegiate playing career at Louisiana-Monroe.





### **TITANS 2023 ASSISTANT COACHES**

### JASON HOUGHTALING OFFENSIVE LINE

### Click For Complete Online Bio

- Houghtaling (pronounced "HO-tail-ing") was promoted to offensive line coach in 2023. He initially joined the Titans in 2021 as offensive line assistant.
- In 2022, the Titans used six different starting offensive line combinations. Three members of
  - the line recorded career highs in starts: Aaron Brewer (17), Dennis Daley (15) and rookie Nicholas Petit-Frere (16). Petit-Frere became the fourth offensive lineman in the franchise's "Titans era" (1999–present) to start at least 16 games as a rookie, and center Ben Jones was named to his first Pro Bowl. The line helped Derrick Henry finish second in the NFL with 1,538 rushing yards.
- In 2021, injuries forced the Titans to use seven different starting offensive line combinations, including five different starters at left tackle. However, the offense managed to finish fifth in rushing, averaging 141.4 rushing yards per game. Left guard Rodger Saffold III was named to his first career Pro Bowl.
- Prior to arriving in Tennessee, he spent 2020 as the offensive line coach at Colgate.
- ➤ Houghtaling spent 12 total seasons over three stints at Wagner College (2006-09, 2011-12, 2014-19), including serving as head coach for the Seahawks from 2015 to 2019.
- ➤ He also served as head coach at Hudson Valley Community College in 2010 and as the offensive coordinator at Cornell in 2013.
- ➤ A native of Windsor, N.Y., he attended Lafayette College and played defensive line before injuries ended his career. He graduated from the University of Binghamton.

### MATT JONES OFFENSIVE LINE ASSISTANT

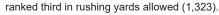
### Click For Complete Online Bio

- Jones joined the Titans in 2023 after spending four seasons (2019-22) at the University of Tennessee-Martin, as the team's run game coordinator and tight end/offensive tackle coach.
- He helped the UT-Martin Skyhawks to back-toback Ohio Valley Conference titles in 2021 and 2022.
- Prior to joining UT-Martin, Jones had stops as an offensive line coach at Texas Southern (2017-18), Jackson State (2016), Tulane (2014-15), Villanova (tight ends, 2013), Avila University (2011-12) and the University of Saint Francis (Illinois) (2009-10).
- ➤ A native of Chicago, Ill., Jones attended Eastern Illinois University.

### BOBBY KING INSIDE LINEBACKERS

### Click For Complete Online Bio

- King joined the Titans in 2022 after spending the previous five seasons with the Houston Texans.
- In 2022, five different players started multiple games at inside linebacker: Zach Cunningham, David Long Jr., Dylan Cole, Monty Rice and Jack Gibbens. Long set career highs with 12 starts
  - and 86 tackles, while Cole established career bests with eight starts and 51 tackles. The unit helped the Titans finish first in the NFL in rushing defense (76.9 opponent rushing yards per game).
- King arrived in Tennessee with 12 years of NFL coaching experience, including eight total seasons with the Houston Texans (2017-21, 2011-13). He coached the defensive line in 2021 after leading the inside linebackers from 2017 to 2020.
- In 2020, linebacker Zach Cunningham led the NFL with a career-high 163 tackles on the season.
- In 2018, linebacker Benardrick McKinney earned Pro Bowl honors after posting 105 stops, seven passes defensed, five tackles for loss, 1.5 sacks, a forced fumble and an interception. The Texans 2018 defense led the league in opponent average rushing yards per carry (3.44) and



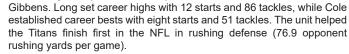
- ➢ Before returning to the Texans in 2017, King spent three seasons (2014-16) with the San Diego Chargers as assistant linebackers coach. His first stint in Houston was as assistant linebackers coach (2012-13) and defensive assistant (2011). He entered the NFL as defensive quality control/assistant linebackers coach for Dallas in 2010.
- King spent seven seasons in the college game with stops at West Texas A&M (2008-09, 2005), Baylor (2006-07) and his alma mater, Texas–El Paso (2002-03), where he previously was a two-year starter on the defensive line.

### **ZAK KUHR**

### **INSIDE LINEBACKERS ASSISTANT**

### Click For Complete Online Bio

- Kuhr joined the Titans in 2020 after a season as offensive analyst at the University of Texas in 2019.
- In 2022, five different players started multiple games at inside linebacker: Zach Cunningham, David Long Jr., Dylan Cole, Monty Rice and Jack



- In 2021, the rotation at inside linebacker included Rashaan Evans, Jayon Brown, David Long Jr. and Zach Cunningham. The quartet accounted for 212 total tackles and five interceptions, including Long's career highs of 75 tackles and two interceptions.
- ➤ He spent two seasons at Texas State. In addition to coaching running backs for the Bobcats from 2017-18, he was the co-offensive coordinator in 2017 and the offensive coordinator/assistant head coach in 2018.
- He coached running backs at Rutgers in 2016.
- Following the 2013 season as a graduate assistant at Old Dominion, he spent two years at James Madison, where he coached running backs in 2014 and added co-offensive coordinator to his title in 2015.
- He interned under Urban Meyer at Ohio State from 2011 to 2012 after a two-year stint as a special teams coordinator at Edward Waters College.
- > A native of Jacksonville, Fla., he attended the University of Florida.

### ANTHONY LEVINE SPECIAL TEAMS ASSISTANT

- ➤ Levine joined the Titans in 2023 after spending the 2022 campaign working in coaching and scouting for the Baltimore Ravens.
- He spent 10 years playing for the Ravens (2012-21), gaining notoriety as one of the league's top performers on special teams.
- He originally entered the NFL in 2010 as an undrafted rookie with the Green Bay Packers and spent two campaigns on Green Bay's practice squad
- During his playing career, he appeared in 146 games and recorded 62 special teams stops, one forced fumble and one fumble recovery. As a defensive back/linebacker, he additionally tallied five starts, 149 tackles and two interceptions.
- ➤ In Baltimore, he earned the nickname "Co-Cap" for his status as special teams captain.
- > A native of Abbeville, La., Levine was a defensive back for four seasons at Tennessee State University (2006-09).

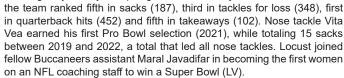


### LORI LOCUST DEFENSIVE QUALITY CONTROL

TennesseeTitans.com/Media

### Click For Complete Online Bio

- Locust joined the Titans in 2023 after four seasons (2019-22) as the assistant defensive line coach for the Tampa Bay Buccaneers.
- During her four-year tenure in Tampa Bay, the Buccaneers led the NFL in rushing defense, allowing only 92.3 yards per game. Additionally,



- Prior to joining Tampa Bay, Locust served as the assistant defensive line coach for the Birmingham Iron of the Alliance of American Football and served as a coaching intern with the Baltimore Ravens during their 2018 training camp.
- Locust also spent time coaching with the Lehigh Valley Steelhawks (National Arena League), Central Penn Capitals (NAL), the York Capitals (American Indoor Football), the Central Penn Piranha (semiprofessional) and her high school alma mater, Susquehanna Township (Harrisburg, Pa.) High School.
- She attended Temple University and also played football (2004-08) for the Central Penn Vipers in the Independent Women's Football League.

# CHARLES LONDON PASS GAME COORDINATOR/ QUARTERBACKS

### Click For Complete Online Bio

- ➤ London re-joined the Titans in 2023 after spending the 2021 and 2022 seasons with the Atlanta Falcons as quarterbacks coach. He previously served on the Titans staff in 2011.
- In 2022, he worked with Falcons rookie quarterback Desmond Ridder, who started the final four games of the season and posted a quarterback rating of 86.4 with each game seeing a higher rating than the previous game. As an offense, the Falcons ranked 10th on third down and 14th in the red zone.
- ➢ Prior to joining the Falcons, London spent three seasons (2018-20) with the Chicago Bears as running backs coach. During his time with the Bears, he worked with a trio of running backs who reached 1,000 scrimmage yards in at least one season − Jordan Howard (2018), Tarik Cohen (2018) and David Montgomery (2019 and 2020). Cohen and Montgomery posted career-high rushing totals under his tutelage.
- London spent four seasons with the Houston Texans (2014-17) as running backs coach after two seasons at Penn State (2012-13) as running backs coach/recruiting coordinator.
- ➤ He entered the coaching profession as a graduate assistant (2004-05) and then running backs coach (2006) at his alma mater, Duke, followed by a stint as offensive quality control coach in Chicago (2007-09), a season as a pro scout in Philadelphia (2010) and one season with the Titans as offensive assistant/quality control coach (2011).

### CLINTON McMILLAN DEFENSIVE LINE ASSISTANT

### Click For Complete Online Bio

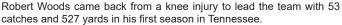
- McMillan initially joined the Titans in 2021 as part of the NFL's Bill Walsh Coaching Fellowship.
- Working with the defensive line in 2022, he helped the Titans finish first in the NFL in rushing defense (76.9 opponent rushing yards per game). Defensive tackle Jeffery Simmons was named to
  - the Pro Bowl after posting 7.5 sacks, while nose tackle Teair Tart recorded a career-high 16 starts. Defensive end DeMarcus Walker established career highs in several categories, including 32 tackles and seven sacks.
- In 2021, McMillan primarily worked with the Titans outside linebackers. The group accounted for 19 total sacks, including 12 sacks by Harold Landry III, who led the team, set a career high and ranked 10th in the



- NFL. Landry was named to his first career Pro Bowl.
- McMillan was a senior analyst at Florida State from 2020 until joining the Titans in 2021.
- McMillan was defensive line coach at the University of Tennessee at Martin from 2017-19 and also held the titles of defensive run game coordinator and co-special teams coordinator in his time with the Skyhawks. He coached four all-conference performers during his tenure and in 2019 helped UTM lead the conference with 25 sacks.
- He began his coaching career at Sanford Seminole High School and Winter Park High School before stints at Weber State (2012-14), Marshall (2014-16) and Ohio Dominican (2017).
- McMillan played four years at defensive tackle for the University of Florida, appearing in 48 games and helping the Gators win the 2006 national championship.

### ROB MOORE WIDE RECEIVERS

- Moore joined the Titans in 2018 with 16 years of NFL experience as a player and coach.
- In 2022, rookie wide receiver Treylon Burks ranked ninth among NFL rookies with 444 receiving yards on 33 catches. Nick Westbrooklkhine recorded a career-high 13 starts, while



- ➤ In 2021, A.J. Brown posted a team-best 63 receptions, 869 receiving yards and five touchdown catches, becoming the first player in franchise annals to begin his career with at least 50 receptions and five touchdown receptions in three consecutive seasons. Nick Westbrook-Ikhine set career highs with 38 receptions, 476 receiving yards and four touchdown catches, helping to make up for significant time lost in 2021 by the receiving corps due to injuries. Brown, Julio Jones, Marcus Johnson, Cameron Batson and Racey McMath all had at least one stint on injured reserve.
- In 2020, Brown was selected to the Pro Bowl in his second year after posting 70 receptions for 1,075 yards and 11 touchdowns. Corey Davis set career highs with 984 receiving yards and five touchdowns and tied his career high with 65 catches.
- In 2019, Brown led the 2019 NFL rookie class in receiving yards (1,051), tied for the rookie lead in touchdown receptions (eight), ranked fifth among rookies in receptions (52) and ranked second among all NFL players in receiving average (20.2).
- In 2018, Davis, led the offense in his second season with 65 receptions, 891 receiving yards and four touchdowns, seeing dramatic increases from his rookie campaign.
- Moore spent three seasons (2015-17) as the wide receivers coach for the Oakland Raiders and one year (2014) with the Buffalo Bills.
- During his three years in Oakland, he worked with Amari Cooper and Michael Crabtree, who totaled 435 receptions, 5,556 receiving yards and 43 touchdowns in that time.
- During his one year in Buffalo, he worked with Sammy Watkins, who set franchise records for a rookie with 65 receptions for 982 yards.
- Moore also spent time coaching at Syracuse (2010-13), Phoenix (Ariz.) Junior College (2009) and Montclair (N.J.) High School (2002-03).
- A native of Hempstead, N.Y., Moore had a 12-year NFL career playing for the New York Jets (1990-94) and Arizona Cardinals (1995-2001).

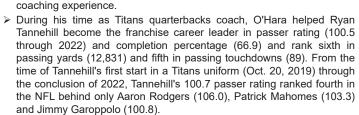


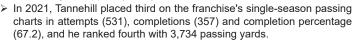
### **PAT O'HARA** PASSING GAME ANALYST

🗑 TennesseeTitans.com/Media

Click For Complete Online Bio

- > O'Hara became the passing game analyst in 2023 after serving as quarterbacks coach from 2018 through 2022.
- ➤ He arrived in Tennessee in 2018 after spending three seasons (2015-17) with the Houston Texans as an offensive assistant who helped coach quarterbacks. He arrived in Tennessee with 19 previous seasons of





- In 2020, Tannehill ranked fifth in the NFL with a 106.5 passer rating, which was second in franchise history behind Tannehill's own 2019 record of 117.5. Tannehill produced top-five numbers on several other franchise single-season lists in 2020, including 40 total touchdowns (first), 3,819 passing yards (third), 33 touchdown passes (tied for second), 65.5 completion percentage (fourth) and 7.9 yards per attempt (tied for fifth).
- In 2019, Tannehill led the NFL in passer rating (117.5—fourth in NFL history) and passing average (9.6). Tannehill set franchise records in both categories in addition to the team's completion percentage benchmark (70.3).
- In 2018, quarterback Marcus Mariota set a then-franchise record with a 68.9 completion percentage. He also finished with a career-best average of 7.64 yards per attempt and a career-low eight interceptions.
- > O'Hara spent 10 years coaching in the Arena Football League, including stints as a head coach for the Los Angeles Avengers (2009), Tri-Cities Fever (AF2, 2009), Orlando Predators (2010-11) and New Orleans Voo-Doo (2012-14).
- He was an offensive coordinator for the AFL's Tampa Bay Storm for three seasons (2005, 2007-08).
- A native of Santa Monica, Calif., O'Hara was a 10th round selection for the Tampa Bay Buccaneers in the 1991 NFL Draft.

### **JUSTIN OUTTEN RUN GAME COORDINATOR/ RUNNING BACKS**

Click For Complete Online Bio

- Outten (pronounced "OW-ten") joined the Titans coaching staff in 2023 after one season as the offensive coordinator for the Denver Broncos.
- > Outten arrived in Tennessee with 17 years of coaching experience, including seven seasons in the NFL.
- ➤ In 2022, the Broncos tied for fifth place in the NFL in completions of 25plus vards, trailing only Kansas City (49), Philadelphia (38), Miami (37) and New England (36). Outten, who called plays for the Broncos in the last two games of the season, helped the offense post 471 total yards of offense in Week 18, which was the most by the team in a single game since Jan. 3, 2016.
- Outten coached tight ends with the Green Bay Packers from 2019 through 2021, during which time the unit collectively tallied 60-plus catches and 700-plus receiving yards in each of his three seasons. During his tenure in Green Bay, six different tight ends registered at least one touchdown reception, which tied for the second-most in the NFL during that span.
- In 2020, Outten coached tight end Robert Tonyan, who recorded 52 receptions for 586 yards (11.3 avg.). Tonyan totaled 11 touchdown receptions to set the single-season franchise mark for the position and tie All-Pro Travis Kelce for the league lead among tight ends.
- > Outten joined the Atlanta Falcons in 2016 as an offensive intern and then as an offensive assistant in 2017 and 2018, helping to coach the



- In addition to his time in the NFL, Outten spent eight seasons (2008-15) coaching at Westfield High School in Houston after beginning his coaching career at his alma mater, Syracuse University (2007).
- The Doylestown, Pa., native was a three-year letterwinner at Syracuse, and over his final two seasons as a player (2005-06), he appeared in all 23 games (22 starts) at center and was named team captain as a senior.

### **FRANK PIRAINO**

### **DIRECTOR OF SPORTS PERFORMANCE**

Click For Complete Online Bio

- > Piraino joined the Titans in 2019 after serving as head strength and conditioning coach for football at Boston College, where he spent six total seasons (2013-18).
- > Piraino joined head coach Steve Addazio at Boston College after spending two seasons (2011-12) as his head strength and conditioning coach at Temple and one year as the head strength and conditioning coach for football at Marshall (2010).
- > He served on the strength and conditioning staff at the University of Florida for five years (2005-09), during a stretch when Florida won a pair of national championships (2006 and 2008) under head coach Urban
- ➤ He also spent time at Notre Dame (2004), Michigan State (2003-04) and Walsh Jesuit (Cuyahoga Falls, Ohio) High School (2000-03), as well as an internship with the Cleveland Indians (2000-01).
- > Piraino graduated from the University of Akron and later earned a master's degree from Michigan State.

### **TOM QUINN SPECIAL TEAMS**

- > During his Giants tenure, he worked under four different head coaches, starting with Tom Coughlin and ending with Joe Judge, and he helped the team capture two Super Bowl titles.
- > Before joining the NFL coaching ranks, he served 15 seasons in college coaching, including four seasons (2002-05) at Stanford coaching special teams. He also had stints at Davidson, James Madison, Boston University, Holy Cross and San Jose State.
- > A native of Pasadena, Calif., he played linebacker at Arizona from 1986 to 1990.

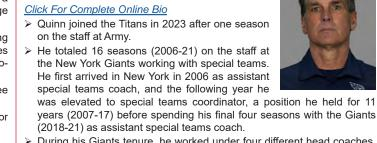
### **TYLER ROUSE** SPORTS PERFORMANCE ASSISTANT

Click For Complete Online Bio

- > Rouse joined the Titans in 2022 as sports performance assistant after five seasons coaching in the collegiate ranks.
- > In 2021, Rouse was on the staff at Colorado State University as assistant strength and conditioning coach. He spent the previous four seasons (2017-

20) with the same title at his alma mater, Boston College.

- > During a four-year playing career as a running back at Boston College, Rouse appeared in 48 games and rushed for 852 yards and 12 touchdowns on 199 attempts. A three-year starter, he added 22 receptions for 284 yards and a score and also returned 24 punts for 313
- The Baldwinsville, N.Y., native received his bachelor's degree from Boston College in 2017 and added a master's in sport administration in 2019.





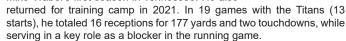


### LUKE STOCKER OFFENSIVE ASSISTANT

TennesseeTitans.com/Media

Click For Complete Online Bio

- Stocker joined the coaching staff in 2023 following 11 years in the NFL as a player.
- As a player, Stocker was signed by the Titans as a free agent during the 2017 campaign and stayed with the club through 2018, head coach Mike Vrabel's first season in Tennessee. He also



- ➤ A fourth-round pick by the Tampa Bay Buccaneers in the 2011 NFL Draft, Stocker spent six-plus seasons with the Buccaneers until joining the Titans. He later appeared in games for the Atlanta Falcons (2019-20) and Minnesota Vikings (2021). In 142 career games, he registered 91 starts and 85 receptions for 705 yards and five touchdowns. He also participated in two playoff games with the Titans in 2017.
- The Berea, Ky., native attended the University of Tennessee (2007-10), where he tied a then-school record with 52 career games played, totaling 85 receptions for 956 yards and eight touchdowns.

# JOHN STREICHER DIRECTOR OF FOOTBALL ADMINISTRATION

Click For Complete Online Bio

Streicher was promoted to director of football administration in 2023. He served as the coordinator of football development from 2020 to 2022 after beginning his tenure with the team as assistant to head coach Mike Vrabel from 2018 to 2019.

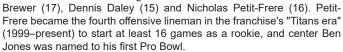


- ➤ Working closely with Vrabel, Streicher helped the Titans finish with four winning records and three postseason appearances in his first five seasons with the organization (2018-22). Vrabel finished the 2022 campaign ranked third in Titans/Oilers history among head coaches with 50 career wins, including postseason.
- Streicher joined the Titans in 2018 following two years (2016-17) as Texas State's director of football operations. There he managed the dayto-day operations of the program and oversaw recruiting under Bobcats head coach Everett Withers.
- From 2014-15, Streicher served on James Madison's football staff. He was promoted to the director of football operations and player personnel in 2015 after originally joining JMU as special assistant to the head coach.
- > A native of Cincinnati, Ohio, Streicher went to James Madison after spending six seasons on the football staff at Ohio State.

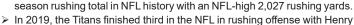
### MIKE SULLIVAN ASSISTANT OFFENSIVE LINE

Click For Complete Online Bio

- Sullivan joined the Titans in 2014 and has worked with the offensive line since that time.
- In 2022, Sullivan completed his ninth season with the team. The Titans used six starting offensive line combinations, while three members of the line recorded career highs in starts: Aaron



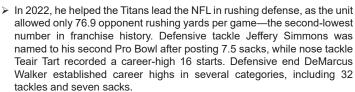
- In 2021, injuries forced the team to use seven starting offensive line combinations, including five different starters at left tackle. The offense still managed to finish fifth in rushing (141.4 rushing yards per game). Left guard Rodger Saffold III was named to his first career Pro Bowl.
- In 2020, the Titans ranked second in rushing (168.1 yards per game) and sixth in sacks allowed (25). Henry recorded the fifth-highest single-



- In 2019, the Titans finished third in the NFL in rushing offense with Henry leading the league in rushing yards (1,540). Rookie Nate Davis started 15 consecutive games (including playoffs) at right guard.
- He joined the Titans in 2014 after one season as offensive line coach for the Cleveland Browns (2013). He had two other stints with the Browns (2001-04 and 2007-08) and also spent four seasons (2009-12) as offensive line coach for the San Diego Chargers.
- ➢ He has three seasons of college experience, as offensive line coach for Western Michigan (2005-06) and as a graduate assistant for his alma mater, the University of Miami (Fla.) (2000). He began his coaching career in 1997, spending five seasons coaching in Europe.
- A native of Chicago, Ill., Sullivan played in 48 games for the Tampa Bay Buccaneers from 1992-95.

# TERRELL WILLIAMS ASSISTANT HEAD COACH-DEFENSE/ DEFENSIVE LINE

- Williams was promoted to assistant head coachdefense/defensive line in 2023 after spending five seasons as defensive line coach.
- He initially joined the Titans in 2018 with 20 previous years of coaching experience, including six seasons in the NFL.



- ➢ In 2021, the Titans defensive line accounted for 22 total sacks, including nine sacks by Denico Autry, who tied his career high. Simmons was named to his first career Pro Bowl after setting career highs in several categories, including sacks (8.5).
- In 2020, Simmons became the first player in the franchise's "Titans era" (since 1999) to post at least three fumble recoveries, three sacks and five passes defensed in the same season.
- In 2018 and 2019, Williams helped Jurrell Casey earn his fourth and fifth Pro Bowl berths.
- Williams spent three seasons coaching the defensive line with the Miami Dolphins (2015-17). During that time, Cameron Wake tallied 29 sacks, the eighth-highest total by a player, and Ndamukong Suh posted 15.5 sacks, the eighth-highest number of sacks among defensive tackles.
- Williams also spent three seasons coaching the defensive line with the Oakland Raiders (2012-14).
- Williams also spent time at Texas A&M (2010-11), Purdue (2006-09), Akron (2004-05), Youngstown State (2002-03), North Carolina A&T (1999-2001) and Fort Scott Community College (1998).
- A native of Los Angeles, Calif., Williams played collegiately at East Carolina as a nose tackle.





### **NISSAN STADIUM**

In 2015, the Titans and Nissan North America announced the formation of an exclusive naming-rights partnership that rebranded

# NISSAN

Nashville's downtown stadium as Nissan Stadium.

Eight years later, on Nov. 17, 2023, the Titans and Nissan North America announced a new agreement: a 20-year, exclusive naming-rights partnership that brands the new Titans home venue as 'Nissan Stadium.'

Slated for completion in 2027, the new Nissan Stadium will host Titans home games, Tennessee State University football games, concerts, large-scale events and other community events.

"This partnership is a natural extension of our already longstanding friendship with Nissan," said Burke Nihill, Titans President and CEO. "Our mission at the Titans is to Win, Serve, and Entertain. We pride ourselves on collaborating with organizations who love this city and state as much as we do, and for the past 40 years, Nissan has invested more than \$10.5 billion statewide, serving as a great example of an outstanding corporate steward and community advocate. We look forward to the continued positive impact of this relationship for the Titans organization and the City of Nashville."

"Since 2015 our fans and organization have called our home 'Nissan Stadium,' and we are proud to continue that tradition in the new stadium as we deepen and expand our relationship with them," said Titans Chief Revenue Officer Adam Nuse. "The new stadium will host the world's largest events, as well as serve as a community hub for our local neighbors. We're excited to have a partner like Nissan embark on this journey with us as we look towards the future."

The partnership will feature dedicated areas in the new stadium for brand experiences and displays, innovative technology integration, and involvement in Titans broadcast platforms. Nissan also will support a to-be-determined program in the Titans' ONE Community philanthropic platform, which reaches Nashville's most underrepresented and marginalized communities with a focus on three areas – Opportunity, Neighborhoods and Education.

"Nissan Stadium is a centerpiece of the Nashville skyline and has become a household name in Middle Tennessee. It is important for Nissan to keep our name on the new stadium," said Jérémie Papin, chairperson, Nissan Americas. "As more people come to Nashville both to visit and to live in this wonderful city, Nissan Stadium is true showcase for our brand and for the career opportunities we've offered here for more than four decades. This partnership sends a strong message about the bright future for Nissan, the Titans, Nashville and the State of Tennessee."

Nissan's ever-growing footprint in Tennessee includes vehicle and powertrain manufacturing facilities in Smyrna and Decherd respectively, along with its North American headquarters in Franklin. Nissan is home to more than 11,000 employees across all three locations.

"Nissan has been a strong partner to middle Tennessee for four decades, and I'm thrilled that the Titans have united with a partner that invests in our community and its people," said Nashville Mayor Freddie O'Connell. "The familiarity and trust they've established with the Titans in the last eight years will undoubtedly be a great asset as we plan for the stadium's opening in 2027."

The new Nissan stadium will be built on the east side of the current stadium campus, along Nashville's East Bank. Features of the building include: a circular translucent roof; exterior porches with panoramic views of Nashville; improved sightlines for all spectators through a range of diverse



seating experiences; and a 12,000 square foot community space available for use year-round. A waitlist for those interested in purchasing PSLs or suites is now open at <a href="MewNissanStadium.com">NewNissanStadium.com</a>.

### Titans/Oilers all-time regular-season record by home venue:

Stadium	Seasons	W-L-T	Pct.
Jeppesen Stadium	1960-1964	25-11-0	.694
Rice Stadium	1965-1967	11-10-0	.524
Astrodome	1968-1996	113-103-2	.523
Liberty Bowl	1997	6-2-0	.750
Dudley Field (Vanderbilt Stadium)	1998	3-5-0	.375
Nissan Stadium	1999-2023	114-85-0	.573

### **NISSAN STADIUM RECORD WHEN...**

The Titans at Nissan Stadium (1999-present):

	Games	Record	Pct.	
Regular Season	199	114-85	.573	
Postseason	6	2-4	.333	
Combined	205	116-89	.566	

Record When	Reg. Season	Playoffs
September	23-17	-
October	28-21	
November	26-19	
December	34-27	
January	3-1	2-4
Thursday	5-4	
Friday	0-1	
Saturday	2-2	2-2
Sunday	99-75	0-2
Monday	7-3	
Tuesday	1-0	
Against own division	44-36	0-1
Against AFC	82-66	2-4
Against NFC	32-19	
Overtime games	8-8	1-0
In primetime	14-12	
Temperature 80+	8-6	
Temperature <40	10-11	1-2
Titans score 20 points	94-35	2-0
Titans score 30 points	39-6	1-0
Titans allow <20 points	73-15	1-2
Titans allow <10 points	17-0	
Titans net 300 yards	84-51	1-3
Opponents net <300 yard	ds 54-12	1-2
Titans commit 0 turnover	s 39-12	
Titans force 2 turnovers	71-26	

### **WINNING AT HOME**

Since the 2016 season, the Titans have been one of the NFL's most successful teams at home. From 2016 through 2023, their 40-24 record at home is tied for the league's 11th-best mark.

### Highest winning percentage in home games (regular season) since 2016:

Tea	m	Wins	Losses	Ties	Win Pct
1.	Kansas City Chiefs	48	16	0	.750
2.	Green Bay Packers	46	17	1	.727
3.	Dallas Cowboys	46	18	0	.719
4.	Baltimore Ravens	44	20	0	.688
5.	Buffalo Bills	44	21	0	.677
6.	Pittsburgh Steelers	43	21	1	.669
7.	Philadelphia Eagles	41	21	1	.659
8.	Miami Dolphins	42	22	0	.656
9.	Minnesota Vikings	41	22	0	.651
10.	Seattle Seahawks	40	23	0	.635
11.	Tennessee Titans	40	24	0	.625
	New Orleans Saints	40	24	0	.625

## TITANS/OILERS ALL-TIME RECORD

TennesseeTitans.com/Media

	W	L	Т
Regular Season:	475	499	6
Home	272	216	2
Road	203	283	4
As Titans (1999-present)	208	192	0
As Oilers (1960-1998)	267	307	6
Postseason:	17	23	0
Home	6	7	0
Road	11	15	0
Super Bowl (XXXIV)	0	1	0
As Titans (1999-present)	8	10	0
As Oilers (1960-1998)	9	13	0

**All-time playoff appearances by the Oilers/Titans:** 1960, 1961, 1962, 1967, 1969, 1978, 1979, 1980, 1987, 1988, 1989, 1990, 1991, 1992, 1993, 1999, 2000, 2002, 2003, 2007, 2008, 2017, 2019, 2020, 2021

**All-time division titles by the Oilers/Titans:** 1960, 1961, 1962, 1967, 1991, 1993, 2000, 2002, 2008, 2020, 2021

## WINNING IN THE AFC SOUTH

Since **Mike Vrabel** arrived as head coach in 2018, the Titans have built the best division record in the AFC South.

Best division winning percentage in the AFC South, 2018-2023:

Team		Wins	Losses	Ties	Win %
1.	Tennessee Titans	19	15	0	.559
2.	Houston Texans	18	15	1	.544
3.	Indianapolis Colts	18	16	1	.529
4.	Jacksonville Jaguars	13	22	0	.371

## SEVEN-POINT COMEBACKS UNDER VRABEL

**Mike Vrabel's** Titans have won eight times after trailing by at least seven points in the fourth quarter, most recently accomplishing the feat after being 14 points down with three minutes remaining in the fourth quarter at Miami on Dec. 11, 2023. Since Vrabel's tenure began in 2018, only the Green Bay Packers have had more fourth-quarter comebacks of seven or more points than the Titans, who are tied with the Pittsburgh Steelers.

Most victories since 2018 after trailing by seven or more points in the fourth quarter:

Tear	m	Wins
1.	Green Bay Packers	9
2.	Tennessee Titans	8
	Pittsburgh Steelers	8
4.	Minnesota Vikings	7
5.	Kansas City Chiefs	6
	Tampa Bay Buccaneers	6
	New York Jets	6
8.	(seven tied)	5

Titans wins from 2018 to 2023 after trailing by seven or more points in the fourth quarter:

		Largest 4th	
Date	Opponent	Quarter Deficit	Final Score
Sept. 30, 2018	Philadelphia	10-17	26-23 (OT)
Dec. 2, 2018	N.Y. Jets	13-22	26-22
Nov. 10, 2019	Kansas City	20-29	35-32
Oct. 18, 2020	Houston	29-36	42-36 (OT)
Nov. 22, 2020	at Baltimore	13-21	30-24 (OT)
Sept. 19, 2021	at Seattle	16-30	33-30 (OT)
Oct. 18, 2021	Buffalo	24-31	34-31
Dec. 11, 2023	at Miami	13-27	28-27



## **WINNING CLOSE GAMES**

Since the beginning of the 2018 season, when **Mike Vrabel** began his tenure as Titans head coach, no NFL team has more wins than the Titans in games decided by three points or less. From 2018 to 2022, they won 16 games by three points or less and had a .640 winning percentage in such contests (16-9).

Most wins in games decided by three points or less, 2018-2023:

Team		W	L	Т	Win%
1.	Tennessee Titans	18	12	0	.600
2.	Cleveland Browns	16	10	1	.611
3.	New Orleans Saints	15	10	0	.600
	Los Angeles Chargers	15	19	0	.441
5.	Kansas City Chiefs	14	10	0	.583
	Green Bay Packers	14	9	1	.604
	Baltimore Ravens	14	13	0	.519
	Seattle Seahawks	14	10	0	.583
	Houston Texans	14	12	1	.537
10.	Pittsburgh Steelers	13	10	2	.560
	Las Vegas Raiders	13	12	0	.520
	Minnesota Vikings	13	13	1	.500

## **TITANS ON LONG REST**

Since **Mike Vrabel** became the head coach of the Titans in 2018, the Titans are 6-0 following their bye. That includes a Week 8 win over the Atlanta Falcons following the Titans' bye in 2023.

Additionally, the Titans are 4-2 since 2018 on Sundays following a Thursday game the previous week.

Best winning percentage from 2018 to 2023 with nine or more rest days between games (regular season):

Tea	m	Games	Wins	Losses	Ties	Win Pct
1.	Pittsburgh Steelers	12	11	1	0	.917
2.	Tennessee Titans	12	10	2	0	.833
	Baltimore Ravens	12	10	2	0	.833
4.	Buffalo Bills	12	9	3	0	.750
	Atlanta Falcons	12	9	3	0	.750
6.	Indianapolis Colts	11	8	3	0	.727
	New Orleans Saints	11	8	3	0	.727
8.	Dallas Cowboys	14	10	4	0	.714
9.	Kansas City Chiefs	13	9	4	0	.692
10.	Detroit Lions	14	8	5	1	.607

Note: Does not include season openers; nine-day rest period does not include game days



## **TOP RUSHING OFFENSES SINCE 2018**

Since **Mike Vrabel** was hired as head coach in 2018, the Titans have had one of the NFL's most productive rushing offenses. From 2018 through 2022, their 139.9 rushing yards per game ranked second in the NFL behind only the Baltimore Ravens (170.8).

NFL's top-ranked <u>rushing offenses</u> from 2018 to 2023 (yards per game):

Tea	m	Rush Yards Per Game
1.	Baltimore Ravens	169.8
2.	Tennessee Titans	134.7
3.	Cleveland Browns	134.0
4.	San Francisco 49ers	131.1
5.	Philadelphia Eagles	130.3
6.	Buffalo Bills	126.9
7.	Seattle Seahawks	126.8
8.	Chicago Bears	124.6
9.	Dallas Cowboys	124.5
10.	Indianapolis Colts	123.5

## **RED ZONE SUCCESS SINCE 2019**

During the last five seasons, the Titans have fielded one of the NFL's most efficient offenses in the red zone. From 2019 to 2022, they had 148 touchdowns in 212 possessions inside their opponent's 20-yard line (69.8 percent).

During the 2019 campaign alone, they scored touchdowns on 75.6 percent (34 of 45) of their drives inside the opponent's 20-yard line to lead the league. That was the third-best figure in the NFL since 1991 and the highest since the 2013 Denver Broncos (76.1 percent).

In 2022, the Titans ranked sixth in the NFL with a red-zone efficiency of 64.3 percent. They scored 27 touchdowns on 42 drives inside the 20.

#### Top red zone offenses (touchdown percentage) from 2019-2023:

Tea	m	RZ Drives	Touchdowns	TD Pct.
1.	Tennessee Titans	253	166	65.6%
2.	Philadelphia Eagles	268	171	63.8%
3.	Buffalo Bills	299	185	61.9%
4.	Minnesota Vikings	276	170	61.6%
5.	Tampa Bay Buccanee	rs 273	168	61.5%
	San Francisco 49ers	288	177	61.5%
7.	Green Bay Packers	286	175	61.2%
8.	Detroit Lions	259	158	61.0%
9.	Kansas City Chiefs	302	184	60.9%
10.	Miami Dolphins	257	156	60.7%

## **GOAL-TO-GO SINCE 2019**

From 2019 through 2022, the Titans were the most efficient NFL team in scoring in goal-to-go situations. Over that time period, they reached the end zone 97 times in 107 total goal-to-go possessions (90.7 percent).

In 2022, they led the NFL in the category for the fourth consecutive season, crossing the goal line 15 times in 16 opportunities for a rate of 93.8 percent.

Since 2000, the Titans own the best two single-season goal-to-go percentages in the NFL. The 2020 squad established the best mark in that period with a 94.1 percentage (32 of 34), followed by their 2022 effort.

#### Best goal-to-go touchdown efficiency from 2019-2023:

Tea	m	Poss	TD	Pct
1.	Tennessee Titans	125	108	86.4%
2.	Seattle Seahawks	124	96	77.4%
3.	Philadelphia Eagles	163	126	77.3%
4.	Green Bay Packers	144	111	77.1%
5.	Kansas City Chiefs	179	137	76.5%
6.	New York Giants	101	77	76.2%
	Tampa Bay Buccaneers	172	131	76.2%
8.	Detroit Lions	145	110	75.9%
9.	Los Angeles Rams	157	119	75.8%
10.	Buffalo Bills	156	118	75.6%

## **RUSHING DEFENSE SINCE 2021**

Since the beginning of the 2021 season, the Titans have had one of the NFL's stingiest defenses against the run.

In 2022, the Titans led the NFL in rushing defense for the first time since 2003. They allowed only 1,307 total rushing yards in 17 games for a league-best average of 76.9 yards per contest.

In 2021, the Titans placed second in the NFL in rushing defense. Their opponents rushed for an average of 84.6 yards per contest. Only the Baltimore Ravens (84.5) defense allowed fewer yards on the ground.

From 2021 through 2022, the Titans allowed a total of two individual 100-yard rushers—one each season. In 2021, they did not allow a 100-yard individual rushing performance after Jacksonville's **James Robinson** had 149 rushing yards in Week 5 (Oct. 10). In 2022, the New York Giants' **Saquon Barkley** opened the campaign with 164 rushing yards against the Titans, marking the first and only 100-yard game of the season by a Titans

#### Top rushing defenses from 2021 to 2023 (yards per game):

Tear	m	Opp Rush Yards	Per Game
1.	Tennessee Titans	4,325	90.1
2.	San Francisco 49ers	4,333	90.3
3.	Baltimore Ravens	4,432	92.3
4.	Miami Dolphins	4,883	101.7
5.	Tampa Bay Buccaneers	4,969	103.5
6.	New England Patriots	5,085	105.9
7.	Buffalo Bills	5,110	108.7
8.	Philadelphia Eagles	5,124	109.0
9.	Los Angeles Rams	5,261	109.6
10.	Cincinnati Bengals	5,244	111.6





## **THIRD-DOWN DEFENSE SINCE 2021**

The Titans have fielded one of the NFL's best third-down defenses since the start of the 2021 season.

The Titans placed third in third-down defense in 2022. Opponents converted 77 of 225 attempts for a rate of 34.2 percent. Only the Washington Commanders (31.9) and Denver Broncos (34.1) were better.

They concluded 2021 ranked sixth on third down, allowing opponents to convert on 77 of their 210 chances for a rate of 36.7 percent. Over the final month of the 2021 campaign (Weeks 15-18), the Titans ranked third in the NFL by allowing opponents to convert only 28.6 percent on third down (12 of 42).

Opponents Third Down

246

240

38 1%

38.3%

#### Top third-down defenses from 2021 to 2023:

**New England Patriots** 

Minnesota Vikings

		Орро	nents inita-	DOWII	
Tea	m	Att	Conv	Pct	
1.	Baltimore Ravens	616	216	35.1%	
2.	Buffalo Bills	603	215	35.7%	
3.	Tennessee Titans	628	225	35.8%	
4.	Cleveland Browns	621	224	36.1%	
5.	Dallas Cowboys	629	230	36.6%	
6.	New York Giants	611	227	37.2%	
7.	Denver Broncos	610	231	37.9%	
8.	New Orleans Saints	668	254	38.0%	

646

## **RED-ZONE DEFENSE IN 2023**

With opposing offenses in the red zone, the Titans defense has been among the NFL's stingiest units during the 2023 season.

Since the beginning of the season, the Titans defense is allowing opponents to score touchdowns on 37.3 percent of drives inside the 20. That is the best defensive rate in the NFL.

#### Top red-zone defenses (touchdown percentage) in 2023:

		Орр.	Орр.	Орр.
Tea	m	<b>RZ Drives</b>	Touchdowns	TD Pct.
1.	Tennessee Titans	51	19	37.3%
2.	Baltimore Ravens	40	15	37.5%
	Atlanta Falcons	40	15	37.5%
4.	Tampa Bay Buccaneers	48	20	41.7%
5.	New York Jets	39	17	43.6%
6.	New England Patriots	42	20	47.6%
7.	Minnesota Vikings	37	18	48.6%
8.	Pittsburgh Steelers	43	21	48.8%
9.	Green Bay Packers	49	25	51.0%
10.	San Francisco 49ers	33	17	51.5%



## **KEY NUMBERS**

## 6

Consecutive seasons by **Derrick Henry** with at least 1,000 scrimmage yards and 10 rushing touchdowns. He joined **LaDainian Tomlinson** (eight seasons) and **Adrian Peterson** (seven) as the NFL's only players to record such a streak.

#### 11

Sacks by **Denico Autry** in 2023. He already has a career high and owns the franchise's 11th double-digit sack season in its "Titans era" (1999–present) and the first since **Harold Landry III** in 2021 (12).

## 12.19

Average yards per completion by **Will Levis** in 2023. He ranks third in the NFL among qualifiers.

## 20.8

Yards per reception by **Chris Moore** in 2023. He ranks first in the NFL in receiving average among all players with at least 15 catches.

## 25

Seasons the franchise has played as the Tennessee Titans, including 2023, since changing the team name and opening Nissan Stadium in 1999.

#### 39.5

Career sacks by outside linebacker **Harold Landry III**, who passed Kyle Vanden Bosch (38.5) for 11th place on the franchise's all-time career sack list.

## **55**

Total wins, including playoffs, by Titans head coach **Mike Vrabel**, who is in his sixth season with the franchise. He passed **Jack Pardee** (44-35) for the third-highest win total in franchise history.

#### 77

Consecutive field goals made by **Nick Folk** on attempts from less than 40 yards. In Week 9, he broke **Justin Tucker's** mark for the NFL's all-time longest such streak (70).

#### 88

Career rushing touchdowns by **Derrick Henry**, who in Week 14 moved into sole possession of 15th place in NFL history.

#### 101

Career games as a head coach by **Mike Vrabel**, who surpassed **Bum Phillips** (97) for second place on the team's all-time list for games by a head coach. Only **Jeff Fisher** (273) has more.

#### 159

Consecutive games to begin his career with at least one reception by **DeAndre Hopkins**.

#### 676

Scrimmage yards by **Tyjae Spears**, who ranks fourth in 2023 among rookie running backs.

## 912

NFL-leading number of receptions by **DeAndre Hopkins** since 2013. Since then he also leads the league in receiving yards (12,217) and receptions for first downs (636), and he is third in receiving touchdowns (77).

## 9,219

Career rushing yards by **Derrick Henry**, who in Week 4 moved past **Earl Campbell** (8,574) and into second place on the franchise's all-time rushing list behind only **Eddie George** (10,009). Henry ranks 37th in NFL history in career rushing yards.



## TITANS QUARTERBACKS


No.	Name	Ht	Wt	Exp	College
8	Levis, Will	6-4	229	R	Kentucky
17	Tannehill, Ryan	6-4	217	12	Texas A&M
7	Willis, Malik	6-1	219	2	Liberty

## **#17 • QB RYAN TANNEHILL**

6-4, 207, 12th Year (5th with Titans), Texas A&M Click for complete bio

Quarterback **Ryan Tannehill** is in his 12th NFL season and his fifth campaign with the Titans in 2023

During his first four seasons in Tennessee, Tannehill built a 36-19 record as a starting quarterback and led the team to the postseason three times (2019 to 2021), becoming the franchise's



first starting quarterback since **Warren Moon** (1987 to 1993) to direct his team to the playoffs in at least three consecutive seasons. After appearing in the AFC championship game as a wild card team in 2019, the Titans won consecutive division titles in 2020 and 2021, a first for the franchise since the Oilers took the first three AFL Eastern Division titles from 1960 to 1962.

Tannehill's 36 wins as a starting quarterback at the end of the 2022 season ranked fifth in franchise history and were more than any other player in team annals in his first four years with the club. His win total trailed only that of **Steve McNair** (76), Moon (70), **Dan Pastorini** (53) and **George Blanda** (44).

At the conclusion of 2022, Tannehill ranked among the franchise career leaders in several categories: first in passer rating (100.5), first in completion percentage (66.9), sixth in passing yards (12,831), fifth in passing touchdowns (89), sixth in passing attempts (1,623) and sixth in completions (1,085).

Since the week of Tannehill's first start in a Titans uniform (Oct. 20, 2019) through the conclusion of 2022, Tannehill's 100.7 passer rating ranked fourth in the NFL behind only **Aaron Rodgers** (106.0), **Patrick Mahomes** (103.3) and **Jimmy Garoppolo** (100.8).

Tannehill started every game from Week 7 of the 2019 campaign through the sixth game of 2022. His 49 consecutive starts in the regular season broke McNair's record (2001-03) for the most in franchise history by a starting quarterback.

In 2021, he placed third on the franchise's single-season passing charts in attempts (531), completions (357) and completion percentage (67.2), and he ranked fourth with 3,734 passing yards. He became the only quarterback other than Moon (1989–1991) to record multiple seasons with at least 3,500 passing yards with the franchise. Additionally, he rushed for 270 yards, and his seven rushing touchdowns ranked second among NFL signal callers behind **Jalen Hurts'** 10. Tannehill was the first quarterback in franchise annals with at least seven rushing touchdowns in back-to-back seasons.

After receiving a multi-year contract extension during the 2020 offseason, Tannehill responded with 16 starts for the first time since 2015 and produced one of the best seasons of any quarterback in franchise history. A Titans team captain for the first time, his statistics finished in the top five of several of the organization's single-season record lists, including 40 total touchdowns (first), a 106.5 passer rating (second), 3,819 passing yards (third), 33 touchdown passes (tied for second), 65.5 completion percentage (fourth) and 7.9 yards per attempt (tied for fifth). Tannehill became the fourth player in NFL history with a passer rating of at least 106.0 in consecutive seasons, joining **Drew Brees** (2018-20), **Russell Wilson** (2018-19) and Rodgers (2011-12).

Also in 2020, Tannehill and Buffalo's **Josh Allen** became the fourth and fifth quarterbacks in NFL history with at least 3,800 passing yards, 33 passing touchdowns and seven rushing touchdowns in the same season. Only **Cam Newton** (2015), **Daunte Culpepper** (2000) and **Steve Young** (1994) had done so previously.

In 2019, Tannehill set single-season franchise records and led the NFL with a 117.5 passer rating and a passing average of 9.6 yards per

attempt. His passer rating was the fourth-highest figure in NFL history among qualifiers. Additionally, he set a club record and placed third in the NFL with a 70.3 completion percentage.

Tannehill was named AFC Offensive Player of the Month for December 2019 and was named to his first career Pro Bowl. He also won the Associated Press Comeback Player of the Year Award.

Originally a first-round selection (eighth overall) by the Miami Dolphins in the 2012 NFL Draft, Tannehill was acquired by the Titans in a trade with the Dolphins on March 15, 2019. The Titans sent a 2019 seventh-round pick and a 2020 fourth-round selection to Miami in exchange for Tannehill and a 2019 sixth-rounder.

Over his seven seasons in Miami, he started 88 games, threw for 20,434 yards and 123 touchdowns, and rushed for 1,210 yards and six scores. When he left Miami, he ranked second in franchise history behind **Chad Pennington** in both career completion percentage (62.8) and career passer rating (87.0). He authored 13 game-winning drives for the Dolphins.

From 2012 through 2015, Tannehill's passing yardage total—15,460 yards—was the third highest mark in NFL history for a player's first four seasons, behind only **Peyton Manning** and **Dan Marino**. Tannehill's two 4,000-yard passing seasons (2015 and 2014) were the only ones recorded by a Dolphins quarterback other than Marino (six times). The Dolphins reached the playoffs in 2016, breaking an eight-year postseason drought.

A native of Big Spring, Texas, Tannehill attended Texas A&M, where he earned honorable mention All-America honors as a senior. He played both quarterback and wide receiver, passing for 5,450 yards and 42 touchdowns and adding 112 receptions for 1,596 yards and 10 scores.

#### 2023 Game Notes:

- > At New Orleans (9/10), completed 16 of 34 passes for 198 yards with three interceptions and added three rushing attempts for five yards. In the second quarter, he completed a screen pass to Derrick Henry for a 46-yard gain.
- > Against the Los Angeles Chargers (9/17), completed 20 of 24 passes for 246 yards and one touchdown. He set a new career high and ranked fourth in franchise history in single-game completion percentage (minimum 20 attempts) with a rate of 83.3 percent. In leading an overtime win, he was credited with his 27th career game-winning drive (14th with the Titans), including the regular season and postseason. His 123.3 passer rating against the Chargers gave him 23 career games with a passer rating of 120.0 or better (minimum 20 attempts). He registered the 16th game of his career in which he completed at least one touchdown pass and rushed for at least one touchdown. In the second quarter, he completed a 70yard pass to Treylon Burks for the ninth-longest pass of his career and the team's longest completion since Tannehill and Corey Davis connected for a 75-yard touchdown against Detroit on Dec. 20, 2020. In the third quarter, he rushed for a 12-yard touchdown, his first of the season and the 27th rushing touchdown of his career. He completed a 49-yard pass to Chris Moore in the fourth quarter to help set up his four-yard touchdown pass to Nick Westbrook-Ikhine. During the contest, he surpassed Marcus Mariota (1,110 completions) for fourth place on the franchise's all-time completions list and also eclipsed Mariota (13,207 passing yards) for fifth place on the franchise's all-time passing yards list.



Tannehill's	Tannehill's Career Regular Season Statistics (2012-18 with Miami):																			
					F	Passing											R	ushing		
Year	G	S	Att	Cmp	Pct	Yds	Yd/Att	TD	TD%	Int	Int%	Lg	Sack	Lost	Rate	Att	Yds	Avg	Lg	TD
2012	16	16	484	282	58.3	3,294	6.8	12	2.5	13	2.7	80	35	234	76.1	49	211	4.3	31	2
2013	16	16	588	355	60.4	3,913	6.7	24	4.1	17	2.9	67	58	399	81.7	40	238	6.0	48	1
2014	16	16	590	392	66.4	4,045	6.9	27	4.6	12	2.0	50	46	337	92.8	56	311	5.6	40	1
2015	16	16	586	363	61.9	4,208	7.2	24	4.1	12	2.0	54	45	420	88.7	32	141	4.4	28	1
2016	13	13	389	261	67.1	2,995	7.7	19	4.9	12	3.1	74	29	216	93.5	39	164	4.2	18	1
2017	0	0						li	njured F	Reserv	/e									
2018	11	11	274	176	64.2	1,979	7.2	17	6.2	9	3.3	75	35	279	92.7	32	145	4.5	20	0
2019	12	10	286	201	70.3	2,742	9.6	22	7.7	6	2.1	91	31	212	117.5	43	185	4.3	25	4
2020	16	16	481	315	65.5	3,819	7.9	33	6.9	7	1.5	75	24	173	106.5	43	266	6.2	45	7
2021	17	17	531	357	67.2	3,734	7.0	21	4.0	14	2.6	57t	47	327	89.6	55	270	4.9	28	7
2022	12	12	325	212	65.2	2,536	7.8	13	4.0	6	1.8	69	33	238	94.6	34	98	2.9	17	2
2023	7	6	158	98	62.0	1,128	7.1	2	1.3	6	3.8	70	19	135	71.9	12	40	3.3	13	1
Totals	152	149 4	4,692	3,012	64.2	34,393	7.3	214	4.6	114	2.4	91t	402	2,970	91.2	435	2,069	4.8	48	27

#### Tannehill's Career Postseason Statistics:

					P	assing											R	ushing		
Year	G	S	Att	Cmp	Pct	Yds	Yd/Att	TD	TD%	Int	Int%	Lg	Sack	Lost	Rate	Att	Yds	Avg	Lg	TD
2016	0	0	0	0	-	0	-	0	-	0	-	-	0	0	-	0	0	-	-	0
2019	3	3	60	36	60.0	369	6.2	5	8.3	1	1.7	45	5	40	98.5	13	35	2.7	9	1
2020	1	1	26	18	69.2	165	6.3	1	3.8	1	3.8	35	1	7	83.0	2	6	3.0	4	0
2021	1	1	24	15	62.5	220	9.2	1	4.2	3	12.5	41	1	7	66.7	3	12	4.0	8	0
Totals	5	5	110	69	62.7	754	6.9	7	6.4	5	4.5	45t	7	54	85.2	18	53	2.9	9	1

#### Tannehill's Regular Season Single-Game Highs:

Attempts - 58 at N.Y. Jets (11/29/15)

Completions - 35 (Twice, last vs. Houston, 11/21/21)

Passing Yards - 431 at Arizona (9/30/12)

Touchdown Passes - 4 (Five times, last at Houston, 1/9/22)

Long Completion - 91t at Oakland (12/8/19)

Completion Percentage - 83.3 vs. L.A. Chargers (9/17/23)

Passer Rating - 155.3 vs. Oakland (9/23/18)

Rushing Attempts - 8 (Twice, last at N.Y. Jets, 9/16/18)

Rushing Yards - 56 (Twice, last vs. Indianapolis, 9/26/21)

Long Rush - 48 at Pittsburgh (12/8/13)

Rushing Touchdowns - 2 (Three times, last at Houston, 1/3/21)

#### Tannehill's Playoff Single-Game Highs:

Attempts - 31 at Kansas City (1/19/20)

Completions - 21 at Kansas City (1/19/20)

Passing Yards - 220 vs. Cincinnati (1/22/22)

Touchdown Passes - 2 (Twice, last at Kansas City, 1/19/20)

Long Completion - 45t at Baltimore (1/11/20)

Completion Percentage - 69.2 vs. Baltimore (1/10/21)

Passer Rating - 108.1 at Kansas City (1/19/20)

Rushing Attempts - 6 at Baltimore (1/11/20)

Rushing Yards - 13 at Baltimore (1/11/20)

Long Rush - 9 at Baltimore (1/11/20)

Rushing Touchdowns - 1 at Baltimore (1/11/20)

- ➤ At Cleveland (9/24), completed 13 of 25 passes for 104 yards. During a two-minute drive near the end of the first half, he completed a 26-yard pass to DeAndre Hopkins to convert a third down and a 33-yard pass to Chris Moore to convert a fourth down.
- > Against Cincinnati (10/1), completed 18 of 25 passes for 240 yards with one touchdown and one interception for a 98.8 passer rating. He also rushed for 11 yards on six attempts. On three consecutive plays in the second quarter, he completed a 38-yard pass to DeAndre Hopkins to convert a third down, a 24-yard pass to Josh Whyle and a 13-yard touchdown pass to Nick Westbrook-Ikhine. He added a 44-yard pass to Chris Moore in the second quarter. It was the 51st game of his career with a passer rating of at least 98.0 (minimum 20 attempts).
- ➤ At Indianapolis (10/8), appeared in his 150th career game (regular season) and completed 23 of 34 passes for 264 yards. He helped convert a third-and-one with a 21-yard pass to Trevon Wesco in the first quarter. In the third quarter, he completed consecutive passes to DeAndre Hopkins of 16 yards and 36 yards, leading to a Titans touchdown on the next play. He became the seventh active NFL quarterback to reach 3,000 career completions, joining Aaron Rodgers, Matthew Stafford, Russell Wilson, Andy Dalton, Kirk Cousins and Derek Carr.
- ➤ Against Baltimore (10/15), completed eight of 16 passes for 76 yards before exiting in the fourth quarter with an injury. He surpassed Marcus Mariota (1,765) for fifth place on the franchise's all-time passing attempts list, trailing only Warren Moon (4,546), Steve McNair (3,871), George Blanda (2,784) and Dan Pastorini (2,768).
- > Against Atlanta (10/29) and at Pittsburgh (11/2), he was inactive with an ankle injury.
- > At Tampa Bay (11/12), he was the inactive/third quarterback.

## **ALL-TIME FRANCHISE PASSING LEADERS**

**Ryan Tannehill** now ranks among the Titans/Oilers career passing leaders in several categories. He owns the franchise's top passer rating and top completion percentage among all qualifiers (minimum 1,500 attempts).

#### Franchise career passer rating leaders (min. 1,500 attempts):

Player		Years	Passer Rating	
1.	Ryan Tannehill	2019-2023	98.0	
2.	Marcus Mariota	2015-2019	89.6	
3.	Steve McNair	1995-2005	83.3	
4.	Warren Moon	1984-1993	80.4	
5.	George Blanda	1960-1966	62.5	
6.	Dan Pastorini	1971–1979	61.0	

#### Franchise career completion percentage leaders (min. 1,500 attempts):

Pla	yer	Years	Completion %	
1.	Ryan Tannehill	2019-2023	66.4	
2.	Marcus Mariota	2015-2019	62.9	
3.	Steve McNair	1995-2005	59.5	
4.	Warren Moon	1984-1993	57.9	
5.	Dan Pastorini	1971-1979	51.5	
6.	George Blanda	1960-1966	48.4	
	_			



#### Franchise career passing yardage leaders:

TennesseeTitans.com/Media

Pla	yer	Years	Passing Yards
1.	Warren Moon	1984-1993	33,685
2.	Steve McNair	1995-2005	27,141
3.	George Blanda	1960-1966	19,149
4.	Dan Pastorini	1971-1979	16,846
5.	Ryan Tannehill	2019-2023	13,959
6.	Marcus Mariota	2015-2019	13,207

#### Franchise career passing touchdown leaders:

Play	/er	Years	Passing TDs
1.	Warren Moon	1984-1993	196
2.	George Blanda	1960-1966	165
3.	Steve McNair	1995-2005	156
4.	Dan Pastorini	1971-1979	96
5.	Ryan Tannehill	2019-2023	91
6.	Marcus Mariota	2015-2019	76

#### Franchise career completion leaders:

Pla	yer	Years	Completions	
1.	Warren Moon	1984-1993	2,632	
2.	Steve McNair	1995-2005	2,305	
3.	Dan Pastorini	1971-1979	1,426	
4.	Ryan Tannehill	2019-2023	1,183	
5.	Marcus Mariota	2015-2019	1,110	
6.	Vince Young	2006-2010	689	

## **A NEW START**

From the time of **Ryan Tannehill's** first start with the Titans, which took place Oct. 20, 2019 against the Los Angeles Chargers, through the end of the 2022 campaign, he was one of the NFL's passing leaders in several categories. In that span, his 100.7 passer rating ranked fourth in the NFL behind only **Aaron Rodgers** (106.0), **Patrick Mahomes** (103.3) and **Jimmy Garoppolo** (100.8).

Highest passer rating among active players from Ryan Tannehill's first start with the Titans in Week 7 of 2019 through 2022 (minimum 14 attempts per team game):

Play	yer	Att	Cmp	Pct	Yds	TD	Int	Rating
1.	Aaron Rodgers	1,949	1,304	66.9%	14,521	129	23	106.0
2.	Patrick Mahomes	2,148	1,433	66.7%	16,756	128	35	103.3
3.	Jimmy Garoppolo	1,219	829	68.0%	10,158	63	29	100.8
4.	Ryan Tannehill	1,607	1,072	66.7%	12,687	89	32	100.7
	Kirk Cousins	2,009	1,344	66.9%	15,262	114	37	100.7
6.	Deshaun Watson	1,008	674	66.9%	8,133	54	21	100.6
7.	Joe Burrow	1,530	1,044	68.2%	11,774	82	31	100.4
8.	Dak Prescott	1,597	1,063	66.6%	12,183	88	34	98.8
9.	Matthew Stafford	1,550	1,030	66.5%	12,169	87	38	98.7
10.	Lamar Jackson	1,290	829	64.3%	9,501	84	30	98.3

# RYAN TANNEHILL'S STARTING RECORD WHEN ...

	R	egular Seas	on	Playoff
Record When Tannehill	2023	2019-23	Career	Career
Starts at quarterback	2-4	38-23	80-69	2-3
Starts vs. division opponents	0-1	15-5	28-24	0-0
Passes for 300 or more yards	0-0	6-3	12-13	0-0
Completes 1 or more TD passes	<b>s</b> 2-0	33-15	70-46	2-3
Completes 2 or more TD passes	s 0-0	22-7	49-19	1-1
Completes 3 or more TD passes	<b>0-0</b>	9-2	20-5	0-0
Starts and passes for no INTs		25-8	50-23	1-1
Completes 70.0% of his passes	2-0	21-1	40-6	0-0
Has a passer rating of 80.0+	2-0	35-12	72-32	1-1
Has a passer rating of 90.0+	2-0	33-9	65-17	1-1
Has a passer rating of 100.0+	1-0	25-4	43-8	1-1
Sacked 0 times	0-0	4-0	7-3	0-0
Rushes for 1 or more TDs		12-6	14-10	1-0
Rushes for 2 or more TDs	0-0	3-0	3-0	0-0
Rushes and Passes for 1 TD	1-0	10-4	11-5	1-0

## **QB WINNING PERCENTAGE SINCE 2019**

Since the time he took over as the starting quarterback for the Titans in Week 7 of the 2019 season, **Ryan Tannehill** built one of the NFL's best records. From 2019 through 2022, his .655 winning percentage ranked eighth in the NFL among all signal callers with at least 25 starts during that time.

Highest winning percentage by starting quarterbacks from 2019 to 2023 (minimum 35 starts):

Qua	rterback	Starts	W	L	Т	Win Pct.
1.	Patrick Mahomes	77	60	17	0	.779
2.	Lamar Jackson	68	50	18	0	.735
3.	Aaron Rodgers	66	48	18	0	.727
4.	Jalen Hurts	47	33	14	0	.702
5.	Josh Allen	79	55	24	0	.696
6.	Tom Brady	66	44	22	0	.667
7.	Jimmy Garoppolo	53	35	18	0	.660
8.	Tua Tagovailoa	48	31	17	0	.646
9.	Ryan Tannehill	61	38	23	0	.623
10.	Dak Prescott	63	39	24	0	.619

## **QB WINS, FIRST FOUR SEASONS**

In 2022, Titans quarterback **Ryan Tannehill** improved to 36-19 as a starter since he was traded from the Dolphins to the Titans in 2019.

Tannehill is off to arguably the best beginning to any quarterback's tenure in franchise history. He has more regular season wins—36—than any other starting signal caller in franchise history over the player's first four years with the club, surpassing **George Blanda**, who won 34 regular season starts for the Oilers from 1960 to 1963.

Tannehill moved past **Vince Young** (30 wins) for fifth place on the team's all-time wins list for starting quarterbacks. He trails only **Steve McNair** (76), **Warren Moon** (70), **Dan Pastorini** (53) and Blanda (44).

Most wins by a starting quarterback in his first four regular seasons with the Titans/Oilers franchise:

				V	viiis iii .	••		
Qua	rterback	Years 1-4	Year 1	Year 2	Year 3	Year 4	Total	
1.	Ryan Tannehill	2019-2022	7	11	12	6	36	
2.	George Blanda	1960-1963	8	9	11	6	34	
3.	Marcus Mariota	2015-2018	3	8	9	7	27	
4.	Vince Young	2006-2009	8	9	1	8	26	
5.	Steve McNair	1995-1998	2	2	8	8	20	
	Warren Moon	1984-1987	3	4	5	7	19	



## **2020 NFL PASSING LEADERS**

Ryan Tannehill finished among the 2020 NFL passing leaders in several categories.

#### Highest passer rating in 2020 (qualifiers only):

Play	yer	Team	Passer Rating
1.	Aaron Rodgers	Green Bay Packers	121.5
2.	Deshaun Watson	Houston Texans	112.4
3.	Patrick Mahomes	Kansas City Chiefs	108.2
4.	Josh Allen	Buffalo Bills	107.2
5.	Ryan Tannehill	Tennessee Titans	106.5
6.	Drew Brees	New Orleans Saints	106.4
7.	Russell Wilson	Seattle Seahawks	105.1
8.	Kirk Cousins	Minnesota Vikings	105.0
9.	Tom Brady	Tampa Bay Buccanee	ers 102.2
10.	Derek Carr	Las Vegas Raiders	101.4

#### Most touchdown passes in 2020:

Play	/er	Team	TD Passes
1.	Aaron Rodgers	Green Bay Packers	48
2.	Russell Wilson	Seattle Seahawks	40
	Tom Brady	Tampa Bay Buccaneer	rs 40
4.	Patrick Mahomes	Kansas City Chiefs	38
5.	Josh Allen	Buffalo Bills	37
6.	Kirk Cousins	Minnesota Vikings	35
7.	Ryan Tannehill	Tennessee Titans	33
	Deshaun Watson	Houston Texans	33
	Ben Roethlisberger	Pittsburgh Steelers	33
10.	Justin Herbert	Los Angeles Chargers	31

#### Highest passing average in 2020 (yards per attempt):

Pla	yer	Team	Yards/Att	
1.	Deshaun Watson	Houston Texans	8.9	
2.	Kirk Cousins	Minnesota Vikings	8.3	
3.	Aaron Rodgers	Green Bay Packers	8.2	
4.	Patrick Mahomes	Kansas City Chiefs	8.1	
5.	Josh Allen	Buffalo Bills	7.9	
	Ryan Tannehill	Tennessee Titans	7.9	
	Derek Carr	Las Vegas Raiders	7.9	
8.	Ryan Fitzpatrick	Miami Dolphins	7.8	
9.	Matthew Stafford	Detroit Lions	7.7	
	Philip Rivers	Indianapolis Colts	7.7	

#### Highest touchdown-to-interception ratio in 2020:

Play	/er	Team	TDs per INT
1.	Aaron Rodgers	Green Bay Packers	9.60
2.	Patrick Mahomes	Kansas City Chiefs	6.33
3.	Ryan Tannehill	Tennessee Titans	4.71
	Deshaun Watson	Houston Texans	4.71
5.	Drew Brees	New Orleans Saints	4.00
6.	Josh Allen	Buffalo Bills	3.70
7.	Tom Brady	Tampa Bay Buccaneer	rs 3.33
8.	Ben Roethlisberger	Pittsburgh Steelers	3.30
9.	Baker Mayfield	Cleveland Browns	3.25
10.	Gardner Minshew	Jacksonville Jaguars	3.20

## SINGLE-SEASON FRANCHISE RECORDS

**Ryan Tannehill** has enjoyed one of the finest three-year statistical runs of any quarterback in Titans/Oilers franchise history. His performances have ranked among the franchise greats in several passing categories, including his 3,734 passing yards in 2021 (fourth in franchise history) and 67.2 completion percentage (third).

In 2019, Tannehill's passer rating of 117.5 ranked first in the NFL and was one of three major single-season passing records he set for the franchise. He also established new benchmarks for completion percentage (70.3) and passing average (9.6).

#### Single-season passing yardage leaders, franchise history:

Pla	yer	Season	Pass Yards	
1.	Warren Moon	1991	4,690	
2.	Warren Moon	1990	4,689	
3.	Ryan Tannehill	2020	3,819	
4.	Ryan Tannehill	2021	3,734	
5.	Warren Moon	1989	3,631	

#### Single-season touchdown pass leaders, franchise history:

Pla	yer	Season	TD Passes	
1.	George Blanda	1961	36	
2.	Ryan Tannehill	2020	33	
	Warren Moon	1990	33	
4.	George Blanda	1962	27	
5.	Marcus Mariota	2016	26	

#### Single-season passer rating leaders, franchise history:

Play	ver er	Season	Rating	
1.	Ryan Tannehill	2019	117.5	
2.	Ryan Tannehill	2020	106.5	
3.	Steve McNair	2003	100.4	
4.	Warren Moon	1990	96.8	
5.	Marcus Mariota	2016	95.6	

#### Single-season completion percentage leaders, franchise history:

Play	yer	Season	Comp Pct	
1.	Ryan Tannehill	2019	70.3	
2.	Marcus Mariota	2018	68.9	
3.	Ryan Tannehill	2021	67.2	
4.	Cody Carlson	1992	65.6	
5.	Ryan Tannehill	2020	65.5	

## Single-season <u>passing average</u> leaders (yards per attempt), franchise history:

Pla	yer	Season	Yards/Att	
1.	Ryan Tannehill	2019	9.6	_
2.	George Blanda	1961	9.2	
3.	Steve McNair	2003	8.0	
	Warren Moon	1990	8.0	
5.	Ryan Tannehill	2020	7.9	
	Warren Moon	1988	7.9	

## Single-season <u>combined passing and rushing touchdown</u> leaders, franchise history:

yer	Season	Pass + Rush TD	
Ryan Tannehill	2020	40	
George Blanda	1961	36	
Warren Moon	1990	35	
Ryan Tannehill	2021	28	
Steve McNair	2003	28	
Marcus Mariota	2016	28	
George Blanda	1960	28	
	Ryan Tannehill George Blanda Warren Moon Ryan Tannehill Steve McNair Marcus Mariota	Ryan Tannehill         2020           George Blanda         1961           Warren Moon         1990           Ryan Tannehill         2021           Steve McNair         2003           Marcus Mariota         2016	Ryan Tannehill         2020         40           George Blanda         1961         36           Warren Moon         1990         35           Ryan Tannehill         2021         28           Steve McNair         2003         28           Marcus Mariota         2016         28

# TANNEHILL'S CAREER 300-YARD PASSING GAMES

🕡 TennesseeTitans.com/Media

Date	Орр	W/L	Att	Cmp	Pct	Yds	TD	Int	Rtg
9/30/12	at Arizona	L	41	26	63.4	431	1	2	86.5
12/21/14	Minnesota	W	47	35	74.5	396	4	1	118.7
12/8/19	at Oakland	W	27	21	77.8	391	3	1	140.4
12/6/20	Cleveland	L	45	29	64.4	389	3		104.8
9/18/16	at New England	L	45	32	71.1	387	2	2	93.5
10/18/20	Houston	W	41	30	73.2	366	4	1	122.6
9/20/15	at Jacksonville	L	44	30	68.2	359	2	0	108.0
11/29/15	at N.Y. Jets	L	58	33	56.9	351	3		84.8
1/3/16	New England	W	38	25	65.8	350	2	0	112.8
9/19/21	at Seattle	W	40	27	67.5	347	0	0	94.5
12/14/14	at New England	L	47	29	61.7	346	1	2	73.5
11/17/22	at Green Bay	W	27	22	81.5	333	2	1	127.3
11/3/19	at Carolina	L	39	27	69.2	331	1	2	82.3
12/1/13	at N.Y. Jets	W	43	28	65.1	331	2	1	94.2
12/27/15	Indianapolis	L	38	26	68.4	329	0	1	84.2
11/21/21	Houston	L	52	35	67.3	323		4	58.4
9/27/20	at Minnesota	W	37	23	62.2	321	0		78.8
9/25/16	Cleveland	W	39	25	64.1	319	3	2	93.9
9/15/13	at Indianapolis	W	34	23	67.6	319		0	107.4
10/20/19	L.A. Chargers	W	29	23	79.3	312	2		120.1
12/15/13	New England	W	37	25	67.6	312	3	0	120.6
11/24/13	Carolina	L	42	28	66.7	310	1	1	86.4
11/8/15	at Buffalo	L	35	26	74.3	307	0	0	100.5
10/6/13	Baltimore	L	40	21	52.5	307	1	0	86.1
10/29/15	at New England	L	44	28	63.6	300	0	2	64.6

## **TEAM SINGLE-GAME PASSER RATING**

On Dec. 20, 2020, **Ryan Tannehill** recorded a 145.8 passer rating against the Detroit Lions. It qualified as the seventh best single-game passer rating in franchise history (minimum 20 attempts) and was Tannehill's second-highest passer rating in a qualifying game (155.3 vs. Oakland on Sept. 23, 2018).

On Sept. 20, 2020, Tannehill posted a 145.7 passer rating against the Jacksonville Jaguars that at the time ranked seventh in team history.

Highest single-game passer ratings in franchise history (min. 20 attempts):

Play	/er	Opp	Date	Att	Cmp	Yds	TD	Int	Rtg
1.	Chris Chandler	at Cin	9/24/95	26	23	352	4	0	158.3
2.	Marcus Mariota	GB	11/13/16	26	19	295	4	0	149.8
3.	Marcus Mariota	Jax	10/27/16	22	18	270	2	0	148.1
4.	Marcus Mariota	at Hou	11/26/18	23	22	303	2	0	147.7
5.	Steve McNair	Hou	10/12/03	27	18	421	3	0	146.8
6.	Warren Moon	at Cle	11/18/90	32	24	322	5	0	146.1
7.	Ryan Tannehill	Det	12/20/20	27	21	273	3	0	145.8
8.	Ryan Tannehill	Jax	9/20/20	24	18	239	4	0	145.7
9.	Warren Moon	Buf	11/26/90	22	16	300	2	0	145.1
10.	Chris Chandler	Den	11/26/95	26	18	280	3	0	143.1



## **LEADING VETERAN QBS ON NEW TEAMS**

In 2019, **Ryan Tannehill** set a new standard for veteran quarterbacks in their first year with a new team. Tannehill, who was acquired in a trade after seven years with the Miami Dolphins, had a passer rating of 117.5. No quarterback has ever finished with a passer rating that high in his first season with a new team after playing at least one year with another team.

**Brett Favre** held the distinction until 2019. In 2009, Favre's 107.2 passer rating with the Minnesota Vikings became the best figure in league annals by a veteran in his first campaign with a new club.

Highest passer rating in a veteran's first season with a new team (through 2019):

Player		Season	New Team	Former Team	Rating
1.	Ryan Tannehill	2019	Tennessee	Miami	117.5
2.	Brett Favre	2009	Minnesota	N.Y. Jets	107.2
3.	Peyton Manning	2012	Denver	Indianapolis	105.8
4.	Vinny Testaverde	1998	N.Y. Jets	Baltimore	101.6
5.	Kirk Cousins	2018	Minnesota	Washington	99.7
6.	Tyrod Taylor	2015	Buffalo	Baltimore	99.4
7.	Sam Bradford	2016	Minnesota	Philadelphia	99.3
8.	Len Dawson	1962	Dallas Texans	Cleveland	98.3
	Case Keenum	2017	Minnesota	L.A. Rams	98.3
10.	Brian Griese	2004	Tampa Bay	Miami	97.5

## **SINGLE-SEASON NFL LEADERS**

**Ryan Tannehill** established the fourth-highest single-season passer rating in NFL history in 2019. His 117.5 passer rating is surpassed in league annals by only **Aaron Rodgers**' 122.5 passer rating in 2011, **Peyton Manning's** 121.1 in 2004 and **Nick Foles**' 119.2 in 2013.

Meanwhile, his 9.6-yard passing average tied for eighth in NFL annals.

NFL all-time single-season passer rating leaders (through 2019):

Player		Team	Season	Rating
1.	Aaron Rodgers	Green Bay Packers	2011	122.5
2.	Peyton Manning	Indianapolis Colts	2004	121.1
3.	Nick Foles	Philadelphia Eagles	2013	119.2
4.	Ryan Tannehill	Tennessee Titans	2019	117.5
5.	Tom Brady	New England Patriots	2007	117.2
6.	Matt Ryan	Atlanta Falcons	2016	117.1
7.	Drew Brees	New Orleans Saints	2019	116.3
8.	Drew Brees	New Orleans Saints	2018	115.7
9.	Peyton Manning	Denver Broncos	2013	115.1
10.	Patrick Mahomes	Kansas City Chiefs	2018	113.8

#### NFL all-time single-season passing average leaders (through 2019):

Play	yer	Team	Season	Yds/Att
1.	Sid Luckman	Chicago Bears	1943	10.9
2.	Otto Graham	Cleveland Browns	1953	10.6
3.	Otto Graham	Cleveland Browns	1947	10.2
4.	Norm Van Brocklin	Los Angeles Rams	1954	10.1
5.	Ed Brown	Chicago Bears	1956	9.9
	Kurt Warner	St. Louis Rams	2000	9.9
7.	Otto Graham	Cleveland Browns	1949	9.8
8.	Chris Chandler	Atlanta Falcons	1998	9.6
	Ryan Fitzpatrick	Tampa Bay Buccaneers	2018	9.6
	Ryan Tannehill	Tennessee Titans	2019	9.6



## **2019 NFL PASSING LEADERS**

**Ryan Tannehill** led the NFL in 2019 with a 117.5 passer rating and a 9.6-yard passing average. He also placed third in completion percentage (70.3) and second in touchdown percentage (7.7).

Tannehill became the organization's only quarterback other than **Steve McNair** in 2003 to lead the NFL in passer rating. New Orleans' **Drew Brees** finished in second place behind Tannehill with a 116.3 passer rating.

#### Highest passer rating in 2019 (qualifiers only):

Player		/er	Team	Passer Rating
	1.	Ryan Tannehill	Tennessee Titans	117.5
	2.	Drew Brees	New Orleans Saints	116.3
	3.	Lamar Jackson	Baltimore Ravens	113.3
	4.	Kirk Cousins	Minnesota Vikings	107.4
	5.	Russell Wilson	Seattle Seahawks	106.3
	6.	Matthew Stafford	Detroit Lions	106.0
	7.	Patrick Mahomes	Kansas City Chiefs	105.3
	8.	Jimmy Garoppolo	San Francisco 49ers	102.0
	9.	Derek Carr	Oakland Raiders	100.8
	10.	Dak Prescott	Dallas Cowboys	99.7

#### Highest completion percentage in 2019 (qualifiers only):

Player		Team	Comp. Pct.
1.	Drew Brees	New Orleans Saints	74.3
2.	Derek Carr	Oakland Raiders	70.4
3.	Ryan Tannehill	Tennessee Titans	70.3
4.	Kirk Cousins	Minnesota Vikings	69.1
	Jimmy Garoppolo	San Francisco 49ers	69.1
6.	Deshaun Watson	Houston Texans	67.3
7.	Matt Ryan	Atlanta Falcons	66.2
8.	Russell Wilson	Seattle Seahawks	66.1
	Lamar Jackson	Baltimore Ravens	66.1
10.	Philip Rivers	Los Angeles Chargers	66.0

#### Highest passing average in 2019 (yards per attempt; qualifiers only):

Player		Team	Yards/Att.	
1.	Ryan Tannehill	Tennessee Titans	9.6	
2.	Matthew Stafford	Detroit Lions	8.6	
3.	Jimmy Garoppolo	San Francisco 49ers	8.4	
4.	Patrick Mahomes	Kansas City Chiefs	8.3	
5.	Dak Prescott	Dallas Cowboys	8.2	
	Jameis Winston	Tampa Bay Buccaneers	8.2	
7.	Kirk Cousins	Minnesota Vikings	8.1	
8.	Russell Wilson	Seattle Seahawks	8.0	
9.	Derek Carr	Oakland Raiders	7.9	
	Drew Brees	New Orleans Saints	7.9	

#### Highest touchdown percentage in 2019 (qualifiers only):

Pla	yer	Team	TD Pct.	
1.	Lamar Jackson	Baltimore Ravens	9.0	
2.	Ryan Tannehill	Tennessee Titans	7.7	
3.	Drew Brees	New Orleans Saints	7.1	
4.	Matthew Stafford	Detroit Lions	6.5	
5.	Russell Wilson	Seattle Seahawks	6.0	
6.	Kirk Cousins	Minnesota Vikings	5.9	
7.	Jimmy Garoppolo	San Francisco 49ers	5.7	
8.	Patrick Mahomes	Kansas City Chiefs	5.4	
9.	Jameis Winston	Tampa Bay Buccaneers	5.3	
	Deshaun Watson	Houston Texans	5.3	

## **GAMES WITH A 130 PASSER RATING**

During the 2019 campaign, **Ryan Tannehill** produced a streak of four consecutive games with a passer rating greater than 130. The run included a 133.9 passer rating against the Kansas City Chiefs (Nov. 10), a 155.8 against the Jacksonville Jaguars (Nov. 24), a 131.2 at the Indianapolis Colts (Dec. 1) and a 140.4 at the Oakland Raiders (Dec. 8).

In franchise history, no quarterback prior to Tannehill had ever produced four consecutive starts with a passer rating of 130 or better (minimum 10 attempts per game). **Marcus Mariota** (2016) was the most recent of six Titans/Oilers signal callers to do so for three games before Tannehill.

Most consecutive games in a single season with a 130 passer rating, franchise history (minimum 10 attempts each game):

Pla	ıyer	Dates	Games	
1.	Ryan Tannehill	Nov. 10-Dec. 8, 2019	4	
2.	Marcus Mariota	Nov. 13-Nov. 27, 2016	3	
	Ryan Fitzpatrick	Nov. 10-Nov. 24, 2013	3	
	Steve McNair	Dec. 2-Dec. 16, 2001	3	
	Warren Moon	Oct. 22-Nov. 5, 1989	3	
	Dan Pastorini	Nov. 11-Nov. 22, 1979	3	
	George Blanda	Dec. 3-Dec. 17, 1961	3	

Tannehill joined **Russell Wilson** (2015) and **John Hadl** (1973) as the only players in NFL history to register four consecutive games with a minimum of 10 pass attempts and a passer rating of at least 130.

Most consecutive games in a single season with a 130 passer rating, NFL history (through 2019; minimum 10 attempts each game):

Player		Team Dates		Games	
1.	Ryan Tannehill	ill Tennessee Nov. 10-Dec. 8, 2019		4	
	Russell Wilson	Seattle	Nov. 22-Dec. 13, 2015	4	
	John Hadl	L.A. Rams	Sept. 16-Oct. 7, 1973	4	
4.	(several tied)		•	3	

Tannehill registered a total of six single-game passer ratings of 130 or greater in only 10 starts during the 2019 regular season. He tied Wilson with the most such performances in 2019 and also tied for the most by any NFL starting quarterback in any season since 1960. Green Bay's **Aaron Rodgers** (2011) and Dallas' **Tony Romo** (2014) are the only other quarterbacks to accomplish the feat.

In franchise history, former Oilers quarterback **Chris Chandler** previously had the most season games with a 130-plus passer rating, with four in 1995.

Most starts in a season by a quarterback with a passer rating of 130.0 or greater, 1960–2019:

Player		Season	Team	Games
1.	Ryan Tannehill	2019	Tennessee Titans	6
	Russell Wilson	2019	Seattle Seahawks	6
	Tony Romo	2014	Dallas Cowboys	6
	Aaron Rodgers	2011	Green Bay Packers	6
5.	(seven tied)		•	5

## **MOST TD PASSES IN A POSTSEASON**

During the 2019 playoffs, **Ryan Tannehill** completed at least one touchdown pass in all three of the team's games and totaled five touchdown passes. Tannehill tied **Warren Moon's** 1991 franchise record for the most touchdown passes in a single postseason.

Most touchdown passes in a single postseason, franchise history:

Pla	yer	Season	TD Passes	
1.	Ryan Tannehill	2019	5	
	Warren Moon	1991	5	
3.	Marcus Mariota	2017	4	
	Warren Moon	1992	4	
	Dan Pastorini	1978	4	
6.	Steve McNair	2002	3	
	George Blanda	1960	3	



## RYAN TANNEHILL'S GAME-WINNING DRIVES

In his NFL career, quarterback **Ryan Tannehill** has led 27 game-winning drives in the fourth quarter or overtime, including the regular season and postseason. That includes 14 total games with the Titans from 2019 to 2023.

Per the Elias Sports Bureau, a game-winning drive is defined as when a quarterback's team scores on an offensive possession to put the team ahead (whether tied or from behind) for good in the fourth quarter or overtime.

#### Ryan Tannehill's game-winning drives:

Date/Opp.	Largest 4th Qtr Deficit/Tie	Score, Star	rt Drive Start	Tannehill's Drive Stats (Att-Cmp-Yds, TD, Rushing)	Drive Totals	Drive End	Game-Winning Scoring Play	Final Score
Dolphins Care				, , , , , , , , , , , , , , , , , , , ,			<u> </u>	
11/25/12 at Se	a 14-21	21-21	1:32	4-3-51, 0 TD, 1 rush for 15 yds	7-65-1:32	0:00	D. Carpenter 43-yard FG	24-21
9/22/13 vs. Atl	20-23	20-23	4:46	12-9-69, 1 TD, 0 rushes	13-75-4:08	0:38	Tannehill 1-yard pass to D. Sims	27-23
12/8/13 at Pit	24-28	24-28	4:31	3-3-25, 1 TD, 0 rushes	4-80-1:38	2:53	Tannehill 12-yard pass to C. Clay	34-28
12/15/13 vs. N	E 17-20	17-20	4:07	8-6-66, 1 TD, 0 rushes	9-60-2:52	1:15	Tannehill 14-yard pass to M. Thigpen	24-20
12/1/14 at NYJ	6-13	13-13	5:42	5-4-43, 0 TD, 0 rushes	9-57-3:45	1:57	C. Sturgis 26-yard FG	16-13
11/15/15 at Ph	i 13-16	13-16	3:09 (3rd Q)	3-3-62, 1 TD, 0 rushes	7-87-3:14	14:55	Tannehill 4-yard pass to J. Landry	20-19
1/3/16 vs. NE	10-10	10-10	9:50	4-4-77, 1 TD, 0 rushes	6-82-2:52	6:58	Tannehill 2-yard pass to J. Cameron	20-10
9/25/16 vs. Cle	24-24	24-24	9:39 (OT)	1-1-32, 0 TD, 0 rushes	3-44-1:13	8:26	J. Ajayi 11-yard run	30-24
10/23/16 vs. B	uf 14-17	14-17	7:45	1-1-18, 0 TD, 0 rushes	6-64-3:49	3:56	D. Williams 12-yard run	28-25
11/20/16 at LA	R 0-10	7-10	2:11	5-5-53, 1 TD, 0 rushes	7-75-1:35	0:36	Tannehill 9-yard pass to D. Parker	14-10
9/23/18 vs. Oa	k 14-17	14-17	8:06	0-0-0, 0 TD, 1 rush for 18 yds	2-70-0:48	7:18	A. Wilson end around 52-yard pass to J. Grant	28-20
12/2/18 vs. But	f 14-17	14-17	12:00	3-3-25, 1 TD, 0 rushes	6-75-3:18	8:42	Tannehill 13-yard pass to K. Stllls	21-17
12/9/18 vs. NE	28-33	28-33	0:07	1-1-69, 1 TD, 0 rushes	1-69-0:07	0:00	K. Drake 69-yard pass play by R. Tannehill	34-33
Titans Career:	:							
10/20/19 vs. L/	AC 10-10	10-10	5:20 (3rd Q)	8-6-76, 1 TD, 1 rush for 2 yds	14-85-7:09	13:11	Tannehill 5-yard pass to T. Sharpe	23-20
10/27/19 vs. TI	B 20-23	20-23	13:49	11-9-85, 1 TD, 0 rushes	12-90-6:54	6:55	Tannehill 8-yard pass to A. Brown	27-23
11/10/19 vs. K	C 20-29	27-32	1:21	3-2-43, 1 TD, 1 rush for 18 yds	4-61-0:58	14:37	Tannehill 23-yard pass to A. Humphries	35-32
9/14/20 at Den	13-14	13-14	3:05	7-5-40, 0 TD, 0 rushes	12-83-2:48	0:17	Gostkowski 25-yard FG	16-14
9/20/20 vs. Jax	30-30	30-30	3:29	4-2-10, 0 TD, 0 rushes	8-29-1:53	1:36	Gostkowski 49-yard FG	33-30
9/27/20 at Min	25-30	28-30	3:42	5-4-34, 0 TD, 0 rushes	9-44-1:58	1:44	Gostkowski 55-yard FG	31-30
10/18/20 vs. H	ou 29-36	36-36	10:00 (OT)	2-2-55, 0 TD, 0 rushes	6-82-3:30	6:30	Henry 5-yard run	42-36
11/22/20 at Ba	l 13-21	24-24	7:58 (OT)	3-3-36, 0 TD, 0 rushes	6-73-2:37	5:21	Henry 29-yard run	30-24
1/3/21 at Hou	31-35	38-38	0:18	1-1-52, 0 TD, 0 rushes	3-56-0:18	0:00	Sloman 37-yard FG	41-38
9/19/21 at Sea	16-30	30-30	7:19 (OT)	0-0-0, 0 TD, 0 rushes	5-21-2:34	4:45	Bullock 36-yard FG	33-30
10/18/21 vs. B	uf 24-31	27-31	8:01	5-5-58, 0 TD, 0 rushes	8-70-4:56	3:05	Henry 13-yard run	34-31
10/31/21 at Inc	1 21-24	31-31	5:48 (OT)	1-2-13, 0 TD, 0 rushes	4-5-1:45	4:03	Bullock 44-yard FG	34-31
12/23/21 vs. S	F 17-17	17-17	2:16	2-2-10, 0 TD, 2 rushes for 22 yds	8-49-2:16	0:04	Bullock 44-yard FG	20-17
9/17/23 vs. LA	C 27-24	24-24	9:32 (OT)	2-2-20, 0 TD, 0 rushes	8-38-4:30	5:02	Folk 41-yard FG	27-24

## **GAME-WINNING DRIVES FROM 2019-2023**

Since the time **Ryan Tannehill** joined the Titans in 2019, he has directed 14 total game-winning drives. Only Raiders quarterback **Derek Carr** (14), Vikings quarterback **Kirk Cousins** and Broncos quarterback **Russell Wilson** have more in that time period.

In 2023, Tannehill has been credited with one game-winning drive: against the Los Angeles Chargers (Sept. 17).

Per the Elias Sports Bureau, a game-winning drive is defined as when a quarterback's team scores on an offensive possession to put the team ahead (whether tied or from behind) for good in the fourth quarter or overtime

## Quarterbacks with the most game-winning drives from 2019 to 2023 (regular season):

PI	ayer	GW Drives				
1.	Derek Carr	18				
2.	Kirk Cousins	16				
	Russell Wilson	16				
4.	Ryan Tannehill	14				
	Tom Brady	14				
	Justin Herbert	14				
	Josh Allen	14				
8.	Patrick Mahomes	12				
9.	Aaron Rodgers	11				
	Ben Roethlisberger	11				
	Matthew Stafford	11				
	Jared Goff	11				

## **BAUGH, MONTANA & TANNEHILL**

During the 2019 season, Titans quarterback **Ryan Tannehill** accomplished a statistical feat only reached previously by a pair of Pro Football Hall of Fame quarterbacks.

Tannehill's season statistics included a 70.3 completion percentage and an average of 9.6 yards per passing attempt.

In the history of the NFL, only two previous qualifying passers have enjoyed a season in which they completed at least 70.0 percent of their passes and averaged at least 9.0 yards per attempt: **Sammy Baugh** and **Joe Montana**.

Montana led the San Francisco 49ers to a Super Bowl XXIV title and won the NFL MVP award following a 1989 season in which he completed 70.2 percent of his passes (271 of 386) and averaged 9.1 yards per attempt (3,521 yards).

Baugh directed the Washington Redskins to the NFL Championship game in 1945, while completing 70.3 percent of his passes (128 of 182) and averaging 9.2 yards per attempt (1,669 yards).

Players in NFL history (through 2019) with a completion rate of at least 70.0 percent and a passing average of at least 9.0 yards per attempt (qualifiers only):

Player	Team	Year	Comp %	Yards/Att	
Ryan Tannehill	Tennessee	2019	70.3	9.6	
Joe Montana	San Francisco	1989	70.2	9.1	
Sammy Baugh	Washington	1945	70.3	9.2	

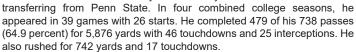
## #8 • QB WILL LEVIS

6-4, 229, Rookie, Kentucky Click for complete bio

🕡 TennesseeTitans.com/Media

Quarterback **Will Levis** was selected by the Titans in the second round (33rd overall) of the 2023 NFL Draft. He was the fourth quarterback chosen in the draft after the Titans traded up in the second round to select him.

Prior to entering the NFL, Levis spent two seasons at the University of Kentucky after



At Kentucky, Levis went 17-7 as a starter, tying Terry Wilson for the second-most quarterback wins since 1993. The two-time team captain completed 418 of 636 passes for 5,233 yards with 43 passing touchdowns and 11 rushing scores for the Wildcats. His six 300-yard passing games were the fourth-most in school history.

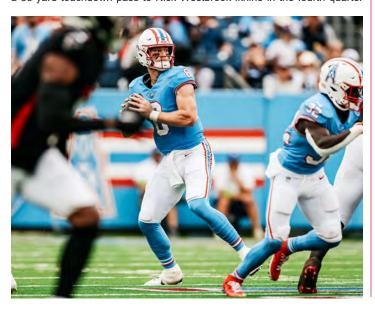
As a senior in 2022, he started 11 games at quarterback and connected on 185 of 283 passes for 2,406 yards with 19 passing scores, while ranking fourth in the SEC in pass efficiency (151.9). He finished fifth in the SEC with 19 passing scores.

As a junior in 2021, he transferred from Penn State to Kentucky and started in all 13 games, helping to lead UK to 10 wins for the fourth time in school history. He totaled 3,203 yards total offense, becoming the seventh player in school history to reach 3,000 yards of total offense in a season. He was 233-of-353 passing for 2,826 yards and 24 touchdowns, and he also registered 107 rushes for 376 yards and a team-high tying nine rushing touchdowns.

He is a native of Madison, Conn.

#### 2023 Game Notes:

> Against Atlanta (10/29), recorded a start in the first game of his NFL career, becoming the 12th rookie starting quarterback in franchise history and the first since Malik Willis at Houston on Oct. 30, 2022. He completed 19 of 29 passes for 238 yards and four touchdowns without throwing an interception. His passer rating of 130.5 was the best in franchise history among qualifying players (minimum 20 attempts) in the first start of a rookie season. He became the fifth player in NFL history with a minimum 20 attempts and a passer rating of 130.0 or better in his first NFL game, joining San Francisco's Nick Mullens (151.9 vs. Oakland on Nov. 1, 2018), Minnesota's Fran Tarkenton (148.6 vs. Chicago on Sept. 17, 1961), Washington's Robert Griffin III (139.9 at New Orleans on Sept. 9, 2012) and St. Louis' Marc Bulger (134.1 vs. Oakland on Oct. 13, 2002). Levis also became the third player to record four touchdown passes in his NFL debut, joining Tarkenton and the Titans' Marcus Mariota. He registered his first NFL touchdown pass in the first quarter on a 47-yard bomb to DeAndre Hopkins. He added touchdown passes to Hopkins of 16 yards in the second quarter and 61 yards in the third quarter. He also tossed a 33-yard touchdown pass to Nick Westbrook-Ikhine in the fourth quarter



to join San Francisco's Brock Purdy (Oct. 8 vs. Dallas) and Miami's Tua Tagovailoa (Sept. 24 vs. Denver) as the NFL's only quarterbacks to date in 2023 to complete a touchdown pass in all four quarters of a game. Levis became the first Titans quarterback to accomplish the feat since at least the beginning of the 2000 season. Levis was the first Titans quarterback with four touchdown passes in a game since Ryan Tannehill at Houston on Jan. 9, 2022. He also rushed for 11 yards on seven attempts, including quarterback sneaks for first downs on each of his first two career rushing attempts. He was named the NFL Rookie of the Week for Week 8.

- ➤ At Pittsburgh (11/2), registered his second career start, becoming the 11th rookie in franchise history with two starts at quarterback. Within the franchise's "Titans era" (1999–present), he joined Vince Young (2006), Zach Mettenberger (2014), Marcus Mariota (2015) and Malik Willis (2022) as the only two-game rookie starters at quarterback. On Thursday Night Football, he completed 22 of 39 passes for 262 yards with one interception and had seven completions of 20-plus yards. During a touchdown drive in the second quarter, he delivered a 23-yard pass to Nick Westbrook-Ikhine. In the final minute of the first half, he recorded completions of 24 and 21 yards to Kyle Philips on consecutive plays to help set up a field goal. In the fourth quarter, he completed a 21-yard pass to Treylon Burks from the team's own eight-yard line and added a 29-yard pass to Chris Moore. Levis directed at least one scoring drive in each of his first seven quarters after entering the starting lineup on Oct. 29 against Atlanta. The streak ended in the fourth quarter at Pittsburgh.
- ➤ At Tampa Bay (11/12), became the eighth rookie quarterback in franchise history to start at least three games. He completed 19 of 39 passes for 199 yards with one interception. In the fourth quarter, he found Kyle Philips for gains of 23 and 29 yards. Among eight rookies in franchise history with at least three starts at quarterback, his 699 passing yards through his first three starts ranked third behind only Marcus Mariota's 833 yards (2015) and Zach Mettenberger's 741 yards (2014).
- > At Jacksonville (11/19), completed 13 of 17 passes for 158 yards with two touchdowns and no interceptions for a passer rating of 143.8. On the final play of the third quarter, he connected with DeAndre Hopkins on a 43-yard touchdown pass. In the fourth quarter, he tossed a two-yard touchdown pass to Jeffery Simmons. It gave him six touchdown passes through four games.
- ➤ Against Carolina (11/26), completed 18 of 28 passes for 185 yards without throwing an interception (83.2 passer rating). In the first quarter, he delivered a 25-yard pass to Chig Okonkwo to set up a touchdown. In the fourth quarter, he found Chris Moore for a 22-yard connection. He also completed a pair of 19-yard strikes to DeAndre Hopkins.
- ➤ Against Indianapolis (12/3), completed 16 of 33 passes for 224 yards with one touchdown and no interceptions (80.9 passer rating). He registered his third consecutive game without throwing an interception. In the fourth quarter, he tallied his seventh touchdown pass of the season on a three-yard strike to DeAndre Hopkins. During the first drive of the game, he found Chig Okonkwo for a 39-yard completion to help set up a touchdown. In the second quarter, he tossed a 27-yard pass to Hopkins, leading to a touchdown on the next snap. In the fourth quarter, Levis completed a 28-yard pass to Nick Westbrook-Ikhine during a touchdown drive. After losing a fumble to defensive end Samson Ebukam in the first quarter, he recovered a fumble by Ebukam to give the Titans possession and a first down.
- > At Miami (12/11), completed 23 of 38 passes for 327 yards and a touchdown with one interception (86.2 passer rating). He registered the fifth 300-yard passing game by a rookie in franchise history, joining Marcus Mariota (two in 2015), Zach Mettenberger (2014) and Jacky Lee (1960) as the team's only rookies to do so. He became the fourth rookie quarterback in franchise history to start at least seven games, joining Dan Pastorini (eight starts in 1971), Vince Young (13 starts in 2006) and Marcus Mariota (12 starts in 2015). He was the franchise's first rookie starting quarterback to win a primetime game since the 1970 AFL-NFL merger. Tallying seven completions of 20-plus yards, he registered the team's first 300-yard individual passing performance since Ryan Tannehill's 333 passing yards at Green Bay on Nov. 17, 2022. In the second quarter, he led a 14-play, 86yard touchdown drive that included a 22-yard completion to Chris Moore. He also rushed twice for 16 yards on the drive. He tossed a 45-yard pass to DeAndre Hopkins to set up a field goal as time expired in the first half. With less than three minutes remaining in the fourth quarter, he led the team back from a 14-point deficit (27-13), engineering a pair of touchdown drives. He completed a three-yard touchdown pass to DeAndre Hopkins with 2:40 on the clock, immediately followed by a completion to Nick Westbrook-Ikhine for a two-point conversion. On the offense's next drive, he led a 64yard march for a touchdown that included back-to-back passes of 36 yards to Hopkins and 16 yards to Chig Okonkwo. A Derrick Henry touchdown run and subsequent extra point gave Levis the first game-winning drive of his



career. Levis became the first NFL rookie quarterback to pass for 300 or more yards on Monday Night Football. Previously, the most passing yards in a Monday night game by a rookie were 291 by Chicago's Justin Fields at Pittsburgh on Nov. 8, 2021.

➤ Against Houston (12/17), completed 17 of 26 passes for 199 yards with one interception and added 25 rushing yards and his first career touchdown on four attempts. On the team's first drive, he completed a 37-yard pass to Treylon Burks and a 33-yarder to Nick Westbrook-Ikhine to help set up his one-yard rushing touchdown. He became the fourth rookie quarterback in franchise history to start at least eight games, joining Dan Pastorini (eight starts in 1971), Vince Young (13 starts in 2006) and Marcus Mariota (12 starts in 2015).

#### Levis' 2023/Career Regular Season Passing Statistics:

Year	G	GS	Att	Cmp	Pct Yds	TD	Int	Lg	Sack	Rate
2023	8	8	249	147	59.0 1,792	8	4	61t	27	85.3

Levis' Regular Season Single-Game Highs:

Attempts - 39 (Twice, last at Tampa Bay, 11/12/23)

Completions - 23 at Miami (12/11/23)

Passing Yards - 327 at Miami (12/11/23)

Touchdown Passes - 4 vs. Atlanta (10/29/23)

Long Completion - 61t vs. Atlanta (10/29/23) Completion Percentage - 65.5 vs. Atlanta (10/29/23)

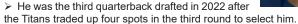
#### Levis' College Passing Statistics:

Year	Team	G	GS	Att	Cmp	Pct	Yds	Yd/Att	TD	INT	Lg
2019	Penn St	7	1	47	28	59.6	223	4.74	2	2	44t
2020	Penn St	8	1	55	33	60.0	421	7.65	1	0	74
2021	Kentucky	13	13	353	233	66.0	2,826	8.01	24	13	79
2022	Kentucky	11	11	283	185	65.4	2,406	8.50	19	10	70t
Colle	ge Totals	39	26	738	479	64.9	5,876	7.96	46	25	79

## **MORE TITANS QUARTERBACKS**

#### 7 - QB MALIK WILLIS 6-1, 219, 2nd Year, Liberty

- > Malik Willis was selected by the Titans in the third round (86th overall) of the 2022 NFL Draft.
- ➤ In 2022, he appeared in eight games with three starts as a rookie. He completed 31 of 61 passes for 276 yards with three interceptions and also rushed for 123 yards and a touchdown.



- ➤ Willis spent three total years at Liberty, including a 2019 redshirt campaign, after transferring from Auburn. In four total seasons, he registered 38 games played with 23 starts, completing 388 of 618 passes for 5,186 yards and 48 touchdowns with 18 interceptions. He also rushed for 2,131 yards and 29 touchdowns on 366 career rushing attempts.
- > During his two seasons as Liberty's starting signal caller, he directed the Flames to a 17-6 record in 23 starts, including two bowl victories. During those two seasons he led the FBS with 74 total passing (47) and rushing (27) touchdowns.
- ➤ In his final season at Liberty in 2021, Willis led the Flames to an 8-5 record and a bowl win. He completed 207 of 339 passes for 2,857 yards and 27 touchdowns to go along with 197 rushing attempts for 878 yards and 13 touchdowns.
- > Willis was named the 2021 Bobby Bowden Trophy winner. The award is presented annually to "a college football player who epitomizes a student-athlete of faith and conducts himself as an exemplary model in the classroom, on the field, on the campus and in the community."
- ➤ As a junior in 2020, he started all 10 games in which he played in his first season as Liberty's quarterback after sitting out 2019 due to transfer rules. He won each of his first seven career starts and completed 170 of 265 passes for 2,260 yards, 20 touchdowns and six interceptions during the season. He added 141 rushing attempts for 944 yards and 14 touchdowns, leading all FBS quarterbacks in rushing yards and touchdowns.
- > He is a native of Atlanta, Ga.

#### 2023 Game Notes:

- > Against Baltimore (10/15), entered the game with 12:49 on the clock in the fourth quarter and completed four of his five passes for 74 yards, including a 48-yard completion to Tyjae Spears. He added 17 rushing yards on three attempts.
- Against Atlanta (10/29), rushed for four yards on two attempts.



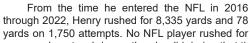
## TITANS RUNNING BACKS

No.	Name	Ht	Wt	Exp	College
36	Chestnut, Julius (IR)	5-11	228	2	Sacred Heart
25	Haskins, Hassan (IR)	6-2	228	2	Michigan
22	Henry, Derrick	6-3	247	8	Alabama
32	Spears, Tyjae	5-11	195	R	Tulane
20	Ward, Jonathan	6-0	202	4	Central Michigan

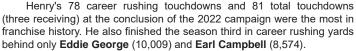
## **#22 • RB DERRICK HENRY**

6-3, 247, 8th Year, Alabama Click for complete bio

Running back **Derrick Henry** is in his eighth NFL season in 2023. He was selected by the Titans with the 45th overall pick in the second round of the 2016 NFL Draft.



more yards or touchdowns than he did during that timespan.



Henry tallied 34 100-yard rushing games from 2016 to 2022 (regular season), which ranks fourth in team annals behind Campbell (39), George (36) and **Chris Johnson** (35). Additionally, Henry has authored three career postseason performances with 100-plus rushing yards. Henry's six career 200-yard rushing games are tied with **O.J. Simpson** and **Adrian Peterson** for the most in NFL history, and his six career games with at least 200 rushing yards and at least two rushing touchdowns are the most.

Henry was named to his third Pro Bowl in 2022 after finishing the season with 1,538 yards and 13 touchdowns on 349 rushing attempts (4.4 avg.). He finished second in the NFL in rushing yards behind Las Vegas Raiders tailback **Josh Jacobs** (1,653). His yardage total was the third-best of his career and ranked sixth in franchise history. With a career-high 398 receiving yards, his 1,936 scrimmage yards ranked fifth in franchise history and was the second-best number of his career (2,141 in 2020). His nine 100-yard rushing games ranked fifth in franchise history.

In 2021, Henry's season was affected by a foot injury that caused him to be placed on injured reserve for the final nine games of the regular season. Prior to the injury, he was leading the NFL with 937 rushing yards and 10 rushing touchdowns, numbers that still ranked ninth and tied for sixth, respectively, at the conclusion of the regular season. He returned to start in the team's divisional playoff contest and rushed for 62 yards and one score.

Henry was honored in 2021 with his first career nomination for the NFL's Walter Payton Man of the Year Award.

In 2020, Henry was named the Associated Press NFL Offensive Player of the Year after an historic campaign in which he totaled 378 rushing attempts for 2,027 yards and 17 touchdowns. His rushing yardage total established a new franchise record and led the NFL. As the eighth player in NFL annals to hit the 2,000-yard mark, his 2,027 yards finished fifth on the all-time single-season rushing charts. He was recognized with his second consecutive Pro Bowl, named first-team Associated Press All-Pro, and won the FedEx Ground Player of the Year Award for the second consecutive year.

Henry was a first-time team captain in 2020. He started all 16 regular season games for the first time and became the first player since Tomlinson (2006-07) to lead the NFL in rushing yards in consecutive years. He was the first player in more than 50 years to lead the league in rushing yards, attempts and rushing touchdowns in consecutive seasons and the fifth player ever to do so. The most recent prior to him was Cleveland's **Leroy Kelly** from 1967 to 1968.

Henry's 17 rushing touchdowns in 2020 set a career high and finished

as the second-best total in franchise history behind Campbell's 19 rushing touchdowns in 1979.

In 2019, Henry was named to his first Pro Bowl and added second-team Associated Press All-Pro honors after leading the NFL in rushing. In 15 games, he totaled 1,540 yards on 303 carries (5.1 avg.), joining **Billy Cannon** (AFL, 1961), Campbell (1978-80) and Johnson (2009) as the only running backs in franchise history to lead their respective leagues in rushing. At the time, Henry's single-season total ranked fourth in franchise annals behind Johnson's 2009 total (2,006) and Campbell's 1979 (1,697) and 1980 (1,934) performances.

With 16 rushing touchdowns in 2019, Henry tied for the NFL lead (**Aaron Jones**). Adding his two receiving touchdowns, his 18 total touchdowns were third in the NFL and tied for second in franchise annals (19 by Campbell in 1979; 18 by **Bill Groman** in 1961).

Henry's performance late in the 2019 season was instrumental in the team's run to the AFC championship game. Over the final six games of the regular season plus three playoff appearances, Henry registered seven 100-yard games. During a three-game stretch (Dec. 29 at Houston, Jan. 4 at New England and Jan. 11 at Baltimore), he became the first player in NFL history to rush for at least 180 yards in three consecutive regular season and/or postseason games.

Henry authored his first career 1,000-yard season in 2018 and the 28th 1,000-yard rushing season in franchise history, totaling 1,059 yards and 12 touchdowns on 215 carries—all then-career highs.

His 2018 rushing yardage ranked second in the AFC to **Joe Mixon's** 1,168 yards, and he finished seventh in the NFL. Henry's 12 rushing touchdowns tied **James Connor** for third place in the NFL behind **Todd Gurley** (17) and **Alvin Kamara** (14).

Henry was named AFC Offensive Player of the Month for December 2018. His 625 rushing yards in the month were the most by any NFL player in any month during the season.

Against the Jacksonville Jaguars on Dec. 6, 2018, Henry recorded one of the greatest single games in franchise history in front of a national primetime television audience. He broke Johnson's single-game franchise record (228) with 238 rushing yards, including a 99-yard touchdown run—one of his four touchdowns in the contest. He joined **Tony Dorsett** as the only two players in NFL history to rush for a 99-yard score.

In 2017, Henry shared time in the Titans backfield with **DeMarco Murray**. Henry led the team with 744 rushing yards on 176 carries, and he added 11 receptions for 136 yards and a touchdown. His five rushing touchdowns tied for second on the club.

As a rookie in 2016, Henry played in 15 games with one start, splitting reps in the backfield with Murray. He carried the ball 110 times for 490 yards and five touchdowns and added 137 yards on 13 receptions. Henry became the third rookie for the franchise in the "Titans era" to score at least five touchdowns in a season, joining **Vince Young** (seven rushing touchdowns in 2006) and Johnson (nine rushing and one receiving in 2008).

The Heisman Trophy winner played three seasons (2013–2015) at the University of Alabama, where he set numerous school and SEC records while helping his team win a National Championship in 2015. He played in 39



games and totaled 602 carries for 3,591 yards and 42 rushing touchdowns and added 285 yards on 17 career receptions with three receiving scores. During Alabama's victory over Clemson in the 2016 College Football Playoff National Championship, he broke **Shaun Alexander's** record for most career rushing yards in Alabama history.

In his final collegiate season, Henry rushed for an Alabama and Southeastern Conference record 2,219 yards, which led the nation and ranked fifth in FBS history. He recorded 100-yard rushing games 10 times and had four 200-yard games during the season. His 28 rushing touchdowns were a national best and an SEC record, snapping **Tim Tebow** and **Tre Mason's** old mark of 23. In addition to the Heisman, he also won the Doak Walker Award, Walter Camp Award and Maxwell Award, among a multitude of other honors.

Henry is a native of Yulee, Fla.

#### 2023 Game Notes:

- > At New Orleans (9/10), led the team with 119 scrimmage yards, including 63 rushing yards on 15 carries and 56 receiving yards on a pair of catches. He registered his 43rd career game with at least 100 scrimmage yards. His 18-yard run in the first quarter helped set up a Titans field goal. In the second quarter, he took a screen pass 46 yards to record the fifthlongest reception of his career.
- > Against the Los Angeles Chargers (9/17), led the team with 95 scrimmage yards, including a team-high 80 rushing yards on 25 attempts and three receptions for 15 yards. It was the 36th regular-season game of his career with a minimum of 80 rushing yards and a rushing touchdown. He scored his first touchdown of the season and the 79th rushing touchdown of his career on a one-yard plunge in the second quarter.
- > At Cleveland (9/24), rushed for 20 yards on 11 attempts.
- > Against Cincinnati (10/1), totaled 122 rushing yards and one touchdown on 22 carries (5.5 avg.) and added one reception for 11 yards. He also completed a two-yard touchdown pass. Early in the third quarter, he moved past Earl Campbell (8,574 rushing yards with the franchise) for second place on the franchise's all-time rushing list behind only Eddie George (10,009). In the second quarter, he rushed for a 29-yard touchdown to give him a franchise-best 80 career rushing touchdowns. He became the seventh NFL player in the Super Bowl era (1966-present) to reach 8,000 rushing yards and 80 rushing touchdowns within his first eight seasons, joining Eric Dickerson, Barry Sanders, Emmitt Smith, Shaun Alexander, LaDainian Tomlinson and Adrian Peterson. Henry took a shotgun snap and completed a two-yard touchdown pass to tight end Josh Whyle with 10 seconds remaining in the first half. It was Henry's third career touchdown pass in the regular season in addition to one in the postseason. He became the sixth running back in NFL history to rush for at least one touchdown and pass for at least one touchdown in multiple games during his career (at Green Bay on Nov. 17, 2022), joining Tomlinson (five games), Chuck Muncie (three), Walter Payton (three), Jerome Bettis (two) and Clinton Portis (two). His 38th career 100-yard rushing game, including regular season (35) and playoffs (three), tied Eddie George (38 total) for the second-most such games in franchise history, trailing only Earl Campbell (40). His 35th 100-yard rushing performance in the regular season tied Chris Johnson's mark for the thirdmost in franchise history, behind only Campbell (39) and George (36).
- ➤ At Indianapolis (10/8), led the offense with 43 rushing yards on 13 carries and added three receptions for 19 yards. In the first half, he moved into second place in franchise history in career scrimmage yards, surpassing Chris Johnson's career total (9,968). Henry finished the game with 10,008 career scrimmage yards, second only to Eddie George (12,153) in franchise annals.
- ➤ Against Baltimore (10/15), led the team with 97 yards on 12 rushing attempts, including a touchdown. He added 16 yards on a pair of receptions to account for 113 scrimmage yards. In the third quarter, he took a shotgun snap and raced 64 yards to set up a field goal. It was his ninth career rushing attempt of 60-plus yards, the highest total in the NFL since 2016. He also scored on a 15-yard run in the third quarter. His 81st career rushing touchdown matched Ottis Anderson and Frank Gore for the 19th-highest total in NFL history.
- > Against Atlanta (10/29), led the team with 101 rushing yards on 22 carries (4.6 avg.) and added four receptions for 21 yards. He registered his 39th total 100-yard rushing game, including regular season (36) and playoffs (three). He surpassed Eddie George (38 total) for the second-most such games in franchise history, trailing only Earl Campbell (40). His 36th such regular-season game eclipsed Chris Johnson's mark (35) and tied George (36) for the second-most in franchise history, behind only Campbell (39). He logged his fourth game of 2023 (46th career game) with at least 100 scrimmage yards.
- > At Pittsburgh (11/2), led the team with 75 rushing yards and one

touchdown on 17 carries. He added three receptions for 27 yards to give him 102 total scrimmage yards. In the second quarter, he scored on a two-yard run for his 82nd career rushing touchdown, tying Corey Dillon for the 18th highest total in NFL history. He tallied his third consecutive game with 100 or more scrimmage yards and his 47th career game (regular season) with 100-plus scrimmage yards. In doing so, he surpassed Chris Johnson (46) for the second-most 100-yard scrimmage games in franchise history behind only Eddie George (54). He caught a screen pass for a 23-yard gain in the third quarter.

TennesseeTitans.com/Media

- > At Tampa Bay (11/12), led the team with 24 rushing yards on 11 attempts.
- > At Jacksonville (11/19), tied for the team lead with 38 rushing yards on 10 attempts. He added one reception for six yards. In the fourth quarter, he helped set up a Titans touchdown with a 16-yard rushing attempt.
- > Against Carolina (11/26), led the team with 76 yards and two touchdowns on 18 attempts. He reached the end zone on a one-yard rushing attempt in the first quarter and scored his second touchdown of the game and his sixth rushing touchdown of the season on a 10-yard run in the second quarter. With his 83rd and 84th career rushing touchdowns, he surpassed Corey Dillon (82) and Jim Taylor (83) for the 17th highest total in NFL history. In the first quarter, he moved past the 9,000-yard career rushing mark to become the 38th player in NFL history to reach the plateau. He also became the eighth player in NFL history to reach 9,000 rushing yards and 80 rushing touchdowns before celebrating his 30th birthday, joining Adrian Peterson, Barry Sanders, Emmitt Smith, Jim Brown, LaDainian Tomlinson, Eric Dickerson and Marshall Faulk. It was his 21st career game with at least two rushing touchdowns, equaling Barry Sanders and Marshall Faulk for the 11th-highest total by a player since the 1970 NFL-AFL merger. He joined Marshall Faulk, LaDainian Tomlinson, Eddie George and Ricky Watters as the only NFL players in the Super Bowl era (since 1966) with at least five rushing touchdowns in each of their first eight career seasons.
- > Against Indianapolis (12/3), led the team with 102 rushing yards and two touchdowns on 21 attempts (4.9 avg.). He added one reception for 18 yards to give him 120 scrimmage yards in the contest. He exited the game in the fourth quarter with an injury. It was his 40th total 100-yard rushing game, including regular season (37) and playoffs (three), which tied Earl Campbell (40) for the most such games in franchise history. His 37th 100yard rushing performance in the regular season surpassed Eddie George (36) for the second-most in franchise history, behind only Campbell (39). Henry went over the 1,000-yard scrimmage mark for the sixth consecutive season, logging his sixth game of 2023 with 100 or more scrimmage yards and his 48th career game (regular season) with 100-plus scrimmage yards. In franchise history, only Eddie George (54) has more. He scored on a 22yard carry in the first quarter and a five-yard carry in the second quarter, marking the fifth time in his career he rushed for multiple touchdowns in the first half of a game. It was the second consecutive week in which he rushed for two touchdowns. With his 85th and 86th career rushing touchdowns, he moved past Marshawn Lynch (85) and tied Priest Holmes (86) for 15th place the NFL's all-time list for career rushing touchdowns. His 86 career rushing touchdowns put him in a tie with Eric Dickerson (86) and Adrian Peterson (86) for the fifth-most by a player in his first eight career seasons in NFL history, behind only LaDainian Tomlinson (126), Emmitt Smith (112), Jim Brown (89) and Shaun Alexander (100). Henry also became the sixth player in NFL annals with at least eight rushing touchdowns in six consecutive seasons, joining LaDainian Tomlinson (nine seasons), Jim Brown (seven), Emmitt Smith (seven), Adrian Peterson (seven) and Melvin Gordon (six).
- At Miami (12/11), rushed for 34 yards and two touchdowns on 17 carries and added one reception for 17 yards. In the second quarter, he crossed the goal line on a one-yard run, and later he helped the Titans win the game with a three-yard rushing touchdown with 1:49 remaining in the fourth quarter. The touchdown tied the game, and the extra point provided the winning margin in the 28-27 finish. With his 87th and 88th career rushing touchdowns, he surpassed Priest Holmes (86) for 15th place in NFL history. Eric Dickerson (90) and Curtis Martin (90) are the next two players directly in front of Henry on the all-time list, tied for 13th place. With two rushing touchdowns in three consecutive games, he matched the best streak of his career (Sept. 27-Oct. 18, 2020). Henry, Earl Campbell (1980) and Chris Johnson (2009) are the franchise's only players to do so, and Henry is the only one from the group to accomplish the feat twice. With his ninth and 10th rushing touchdowns of the season, he became the third player in NFL history to record 10 or more rushing touchdowns in six consecutive seasons, joining LaDainian Tomlinson (nine seasons) and Adrian Peterson (seven). He also joined Tomlinson (eight seasons from 2001-08) and Peterson (seven seasons from 2007-13) as the only players in NFL annals with 1,000 scrimmage yards and 10 rushing touchdowns in six consecutive
- > Against Houston (12/17), rushed for nine yards on 16 attempts and

also totaled one yard on a team-high four receptions. With 16 rushing attempts, he finished the game with 1,980 career attempts to pass Earl Campbell (1,979) for the second-highest total in franchise history behind Eddie George (2,733).

#### Henry's Career Regular Season Statistics:

Year	GP	GS	Att	Yds	Avg	Lg	TD	Rec	Yds	Avg	Lg	<u>TD</u>
2016	15	2	110	490	4.5	22	5	13	137	10.5	29	0
2017	16	2	176	744	4.2	75t	5	11	136	12.4	66t	1
2018	16	12	215	1,059	4.9	99t	12	15	99	6.6	21	0
2019	15	15	303	1,540	5.1	74t	16	18	206	11.4	75t	2
2020	16	16	378	2,027	5.4	94t	17	19	114	6.0	53	0
2021	8	8	219	937	4.3	76t	10	18	154	8.6	16	0
2022	16	16	349	1,538	4.4	56	13	33	398	12.1	69	0
2023	14	14	230	884	3.8	63	10	27	203	7.5	46	0
<b>Totals</b>	116	85	1.980	9.219	4.7	99t	88	154	1.447	9.4	75t	3

#### Henry's Career Postseason Statistics:

Year	GP	GS	Att	Yds	Avg	Lg	TD	Rec	Yds	Avg	Lg	TD
2017	2	2	35	184	5.3	35t	1	5	56	11.2	29	0
2019	3	3	83	446	5.4	66	2	5	21	4.2	22	0
2020	1	1	18	40	2.2	8	0	3	11	3.7	7	0
2021	1	1	20	62	3.1	9	1	0	0	-	-	0
Totals	7	7	156	732	4.7	66	4	13	88	6.8	29	0

#### Henry's Regular Season Single-Game Highs:

Rushing Attempts - 35 at Seattle (9/19/21)

Rushing Yards - 250 at Houston (1/3/21)

Long Rush - 99t vs. Jacksonville (12/6/18)

Rushing Touchdowns - 4 vs. Jacksonville (12/6/18)

Receptions - 6 at Seattle (9/19/21)

Receiving Yards - 79 vs. Cincinnati (11/27/22)

Long Reception - 75t at Cleveland (9/8/19)

Receiving Touchdowns - 1 (Three times, last at Carolina, 11/3/19)

#### Henry's Playoff Single-Game Highs:

Rushing Attempts - 34 at New England (1/4/20)

Rushing Yards - 195 at Baltimore (1/11/20)

Long Rush - 66 at Baltimore (1/11/20)

Rushing Touchdowns - 1 (Four times, last vs. Cincinnati, 1/22/22)

Receptions - 3 (Twice, last vs. Baltimore, 1/10/21)

Receiving Yards - 35 at Kansas City (1/6/18)

Long Reception - 29 at Kansas City (1/6/18)

Receiving Touchdowns - (none)

## FRANCHISE ALL-TIME LEADERS

On Oct. 1, 2023, **Derrick Henry** passed **Earl Campbell** (8,574) for second place on the franchise's all-time rushing list. He trails only **Eddie George** (10,009) in franchise annals. On Dec. 11, 2022, Henry passed **Chris Johnson** (7,965 career rushing yards) for third place on the list.

#### Franchise all-time rushing leaders:

Play	er	Seasons	Rushing Yards
1.	Eddie George	1996-2003	10,009
2.	Derrick Henry	2016-2023	9,219
3.	Earl Campbell	1978–1984	8,574
4.	Chris Johnson	2008-2013	7,965
5.	Lorenzo White	1988-1994	4,079
6.	Hoyle Granger	1966-1970,1972	3,514
7.	Steve McNair (QB)	1995-2005	3,439
8.	Mike Rozier	1985–1990	3,426
9.	Charles Tolar	1960-1966	3,277
10.	Ronnie Coleman	1974–1981	2,769

On Nov. 6, 2022, Henry moved into first place in franchise history for career rushing touchdowns. With his 74th rushing touchdown, he passed Campbell (73 career rushing touchdowns) for the franchise lead.

## Most career rushing touchdowns in franchise history:

Play	yer	Seasons	Rushing TDs
1.	Derrick Henry	2016-2023	88
2.	Earl Campbell	1978-1984	73
3.	Eddie George	1996-2003	64
4.	Chris Johnson	2008-2013	50
5.	Steve McNair	1995-2005	36
6.	Lorenzo White	1988–1994	29
7.	Mike Rozier	1985-1990	27
8.	LenDale White	2006-2009	24
9.	(three tied)		21

On Oct. 30, 2022, Henry scored two touchdowns at Houston to establish the franchise's all-time career touchdown record. His 75th career touchdown broke George's mark of 74 (64 rushing, 10 receiving), followed Campbell (73 rushing) with 73.

#### Most total touchdowns in franchise history:

			Rush	Rec	Ret	Total
Play	yer	Seasons	TDs	TDs	TDs	TDs
1.	Derrick Henry	2016-2023	88	3	0	91
2.	Eddie George	1996-2003	64	10	0	74
3.	Earl Campbell	1978-1984	73	0	0	73
4.	Chris Johnson	2008-2013	50	8	0	58
5.	Charlie Hennigan	1960-1966	0	51	0	51
6.	Ken Burrough	1971–1981	1	47	0	48
	Ernest Givins	1986–1994	1	46	1	48
8.	Drew Hill	1985–1991	0	47	0	47
	Haywood Jeffires	1987-1995	0	47	0	47
10.	Derrick Mason	1997–2004	0	37	3	40

On Oct. 8, 2023, Henry surpassed Johnson (9,968 scrimmage yards) for second place on the franchise's all-time scrimmage yards list. Only George (12,153) has more than Henry.

#### Most career scrimmage yards in franchise history:

			Rushing	Receiving	Scrimmage
Play	/er	Seasons	Yards	Yards	Yards
1.	Eddie George	1996-2003	10,009	2,144	12,153
2.	Derrick Henry	2016-2023	9,219	1,447	10,666
3.	Chris Johnson	2008-2013	7,965	2,003	9,968
4.	Earl Campbell	1978-1984	8,574	718	9,292
5.	Ernest Givins	1986-1994	345	7,935	8,280
6.	Drew Hill	1985-1991	1	7,477	7,478
7.	Ken Burrough	1971-1981	59	6,906	6,965
8.	Charlie Hennigan	1960-1966	0	6,823	6,823
9.	Haywood Jeffires	1987-1995	0	6,119	6,119
10.	Derrick Mason	1997–2004	2	6,114	6,116

## **2023 RUSHING LEADERS**

Titans running back **Derrick Henry** once again ranks among the top rushers in the NFL. Prior to 2023, he had five consecutive top-10 finishes on the rushing yardage list (2018–2022), including three top-three finishes (first in 2019 and 2020; second in 2022).

#### NFL rushing yardage leaders in 2023:

Play	/er	Team	Rushing Yards
1.	Christian McCaffrey	San Francisco 49ers	1,292
2.	James Cook	Buffalo Bills	968
3.	Raheem Mostert	Miami Dolphins	966
4.	Kyren Williams	Los Angeles Rams	953
5.	Derrick Henry	Tennessee Titans	884
6.	David Montgomery	Detroit Lions	855
7.	Tony Pollard	Dallas Cowboys	848
8.	Travis Etienne	Jacksonville Jaguars	837
9.	Rachaad White	Tampa Bay Buccanee	ers 834
10.	D'Andre Swift	Philadelphia Eagles	822



## **NFL LEADERS SINCE HENRY'S ROOKIE YEAR**

Since he entered the NFL as a second-round draft pick in 2016, **Derrick Henry** leads the NFL in rushing yards. Henry has accomplished the feat despite not being the Titans' regular starter until 2018.

#### NFL rushing yards leaders since 2016:

Play	/er	Rushing Yards
1.	Derrick Henry	9,219
2.	Ezekiel Elliott	8,784
3.	Nick Chubb	6,511
4.	Dalvin Cook	6,207
5.	Joe Mixon	6,193
6.	Christian McCaffrey	6,018
7.	Melvin Gordon	5,874
8.	Alvin Kamara	5,765
9.	Aaron Jones	5,582
10.	Josh Jacobs	5,545

Henry leads the NFL in rushing touchdowns since entering the league. From 2016 to 2022, his 78 rushing touchdowns were 10 more than the next-closest rusher on the list, **Ezekiel Elliott** (68).

#### NFL rushing touchdown leaders since 2016:

Player		Rushing TDs	
1.	Derrick Henry	88	
2.	Ezekiel Elliott	70	
3.	Todd Gurley	57	
4.	Melvin Gordon	55	
5.	Alvin Kamara	54	
6.	Latavius Murray	51	
	Christian McCaffrey	51	
8.	Josh Allen	49	
	James Conner	49	
10.	Nick Chubb	48	
	Joe Mixon	48	

## **2022 RUSHING LEADERS**

Titans running back **Derrick Henry** ranked second in the NFL in rushing in 2022 with 1,538 yards. He trailed only Raiders running back **Josh Jacobs** (1,653).

### NFL rushing yardage leaders in 2022:

Play	ver	Team	Rushing Yards
1.	Josh Jacobs	Las Vegas Raiders	1,653
2.	Derrick Henry	Tennessee Titans	1,538
3.	Nick Chubb	Cleveland Browns	1,525
4.	Saquon Barkley	New York Giants	1,312
5.	Miles Sanders	Philadelphia Eagles	1,269
6.	Dalvin Cook	Minnesota Vikings	1,173
7.	Justin Fields	Chicago Bears	1,143
8.	Christian McCaffrey	San Francisco 49ers	1,139
9.	Travis Etienne	Jacksonville Jaguars	1,125
10.	Aaron Jones	Green Bay Packers	1,121



## 1,000 SCRIMMAGE YARDS/10 RUSHING TDs

In 2023, Titans running back **Derrick Henry** has become the organization's third player to reach the 1,000-yard scrimmage mark in six consecutive seasons, joining **Eddie George** (eight consecutive seasons) and **Chris Johnson** (six).

Henry has also secured his sixth consecutive campaign with at least 10 rushing touchdowns. In NFL history, only Henry, **LaDainian Tomlinson** (nine consecutive seasons) and **Adrian Peterson** (seven) have done so.

Furthermore, Henry joined Tomlinson (eight) and Peterson (seven) as the NFL's only players to reach both the 1,000-yard scrimmage mark and 10 rushing touchdowns in six consecutive seasons. The only additional player to reach five such consecutive seasons is **Shaun Alexander**.

Players who have accumulated at least 1,000 scrimmage yards and 10 rushing touchdowns for five consecutive seasons:

Pla	yer	Team	Seasons	Total
1.	LaDainian Tomlinson	San Diego Chargers	2001-2008	8
2.	Adrian Peterson	Minnesota Vikings	2007-2013	7
3.	Derrick Henry	Tennessee Titans	2018-2023	6
4.	Shaun Alexander	Seattle Seahawks	2001-2005	5

## 1,000 RUSH YARDS/12 TOUCHDOWNS

From 2018 to 2022, **Derrick Henry** reached the 1,000-yard and 12-touchdown rushing marks in four out of five seasons, including rushing for 1,538 yards and 13 scores in 2022. He became the eighth player in NFL history to tally four or more seasons in which he rushed for at least 1,000 rushing yards and 12 touchdowns. He joined **Emmitt Smith** (six), **LaDainian Tomlinson** (six), **Shaun Alexander** (five), **Adrian Peterson** (four), **Eric Dickerson** (four), **Earl Campbell** (four) and **Jim Brown** (four).

Most seasons in NFL history with 1,000 rushing yards and 12 rushing touchdowns:

Pla	yer	Seasons	
1.	LaDainian Tomlinson	6	
	Emmitt Smith	6	
3.	Shaun Alexander	5	
4.	Derrick Henry	4	
	Adrian Peterson	4	
	Eric Dickerson	4	
	Earl Campbell	4	
	Jim Brown	4	

From 2018 to 2020, Henry accomplished the feat in three consecutive seasons. He became the first NFL player since Tomlinson (2002-07) and the ninth player in NFL history to record at least three consecutive seasons in which he rushed for at least 1,000 yards and 12 touchdowns. His streak was broken in 2021 with 937 yards and 10 rushing touchdowns when he was placed on injured reserve after eight games.

Players in NFL history with 1,000 rushing yards and 12 rushing touchdowns in three consecutive seasons:

Player	Team	Seasons	Total	
Derrick Henry	Tennessee	2018-2020	3	
LaDainian Tomlinson	San Diego	2002-2007	6	
Rudi Johnson	Cincinnati	2004-2006	3	
Shaun Alexander	Seattle	2001-2005	5	
Terrell Davis	Denver	1996-1998	3	
Emmitt Smith	Dallas	1994-1996	3	
Barry Sanders	Detroit	1989-1991	3	
Eric Dickerson	L.A. Rams	1983-1985	3	
Earl Campbell	Houston	1978-1980	3	

## HENRY'S CAREER 100-YARD RUSHING GAMES

Page 52

Date	Орр	W/L	No.	Yds.	Avg.	Lg	TD
1/3/21	at Houston	W	34	250	7.4	52t	2
12/6/18	Jacksonville	W	17	238	14.0	99t	4
10/30/22	at Houston	W	32	219	6.8	41	2
12/13/20	at Jacksonville	W	26	215	8.3	47	2
10/18/20	Houston	W	22	212	9.6	94t	2
12/29/19	at Houston	W	32	211	6.6	53t	3
1/11/20	at Baltimore*	W	30	195	6.5	66	0
11/10/19	Kansas City	W	23	188	8.2	68t	2
9/19/21	at Seattle	W	35	182	5.2	60t	3
1/4/20	at New England	* W	34	182	5.4	29	1
11/29/20	at Indianapolis	W	27	178	6.6	31	3
12/16/18	at N.Y. Giants	W	33	170	5.2	22	2
11/24/19	Jacksonville	W	19	159	8.4	74t	2
10/3/21	at N.Y. Jets	L	33	157	4.8	22	
1/6/18	at Kansas City*	W	23	156	6.8	35t	1
12/1/19	at Indianapolis	W	26	149	5.7	34	1
12/20/20	Detroit	W	24	147	6.1	33	
10/18/21	Buffalo	W	20	143	7.2	76t	3
11/22/20	at Baltimore	W	28	133	4.8	29t	1
10/16/17	Indianapolis	W	19	131	6.9	72t	1
10/10/21	at Jacksonville	W	29	130	4.5	15	3
10/23/22	Indianapolis	W	30	128	4.3	23	0
12/24/22	Houston	L	23	126	5.5	48t	
10/1/23	Cincinnati	W	22	122	5.5	29t	1
12/11/22	Jacksonville	L	17	121	7.1	50	1
9/27/20	at Minnesota	W	26	119	4.6	16	2
9/14/20	at Denver	W	31	116	3.7	13	0
11/6/22	at Kansas City	L	17	115	6.8	56	2
10/2/22	at Indianapolis	W	22	114	5.2	19t	1
9/26/21	Indianapolis	W	28	113	4.0	19	0
11/1/20	at Cincinnati	L	18	112	6.2	21	1
1/7/23	at Jacksonville	L	30	109	3.6	14	0
12/3/17	Houston	W	11	109	9.9	75t	1
12/18/22	at L.A. Chargers	L	21	104	5.0	13	1
11/12/20	Indianapolis	L	19	103	5.4	20	0
12/8/19	at Oakland	W	18	103	5.7	24	2
12/3/23	Indianapolis		21	102	4.9	22t	2
10/9/22	at Washington	W	28	102	3.6	15	2
10/29/23	Atlanta	W	22	101	4.6	14	0
9/29/19	at Atlanta	W	27	100	3.7	16	0
* Plavoffs							


#### Playoffs

## **RUSHING TDs IN FIRST 7 SEASONS**

**Derrick Henry's** 13 rushing touchdowns in 2022 gave him 78 total rushing touchdowns in the first seven seasons of his career. In NFL history, only six players reached the end zone more times in their first seven seasons than Henry: **LaDainian Tomlinson** (115), **Emmitt Smith** (108), **Shaun Alexander** (96), **Adrian Peterson** (86), **Jim Brown** (82) and **Eric Dickerson** (82).

Most rushing touchdowns in a player's first seven NFL seasons:

			Rushing
Play	yer	Team(s)	Touchdowns
1.	LaDainian Tomlinson	San Diego Chargers	115
2.	Emmitt Smith	Dallas Cowboys	108
3.	Shaun Alexander	Seattle Seahawks	96
4.	Adrian Peterson	Minnesota Vikings	86
5.	Jim Brown	Cleveland Browns	82
	Eric Dickerson	Indianapolis Colts/L.A. Rams	82
7.	Derrick Henry	Tennessee Titans	78
8.	Earl Campbell	Houston Oilers/New Orleans Sair	nts 73
	Barry Sanders	Detroit Lions	73
	Jim Taylor	Green Bay Packers	73





## 65+ YARD SCRIMMAGE TOUCHDOWNS

Since the beginning of the 2017 campaign, **Derrick Henry** has scored nine total touchdowns—seven rushing and two receiving—that went for 65 yards or more.

Most scrimmage touchdowns of 65-plus yards, 2017-23:

65+ Yard Scrimmage
Touchdowns

Player		Touchdowns	
1.	Derrick Henry	9	
	Tyreek Hill	9	
3.	Robbie Chosen	6	
4.	A.J. Brown	5	
	Ja'Marr Chase	5	
6.	Jonathan Taylor	4	
	Marquez Valdes-Scantling	4	
	JuJu Smith-Schuster	4	
	Kenyan Drake	4	
	Saquon Barkley	4	
	Cooper Kupp	4	

#### Derrick Henry's career scrimmage touchdowns of 65-plus yards:

Date	Opponent	Rush/Rec	Yards
Dec. 6, 2018	Jacksonville	Rushing	99
Oct. 18, 2020	Houston	Rushing	94
Oct. 18, 2021	Buffalo	Rushing	76
Sept. 9, 2019	at Cleveland	Receiving	75
Dec. 3, 2017	Houston	Rushing	75
Nov. 24, 2019	Jacksonville	Rushing	74
Oct. 16, 2017	Indianapolis	Rushing	72
Nov. 10, 2019	Kansas City	Rushing	68
Dec. 31, 2017	Jacksonville	Receiving	66

## **RUSHING TDS OF 50+ YARDS**

Since he entered the NFL as a second-round draft pick in 2016, **Derrick Henry** has had a league-high 11 touchdown runs of at least 50 yards.

**Chris Johnson** (11) and **DeMarco Murray** (two) are the only other Tennessee players in the "Titans era" (1999–present) with more than one total rushing touchdown of at least 50 yards.

#### Most rushing touchdowns of 50 yards or more from 2016-2023:

Player		Rushing TDs	
1.	Derrick Henry	11	
2.	Saquon Barkley	6	
3.	Nick Chubb	5	
4.	Kenyan Drake	4	
	Christian McCaffrey	4	
	Jonathan Taylor	4	
	Dalvin Cook	4	
8.	Isaiah Crowell	3	
	Justin Fields	3	
	Aaron Jones	3	
	Tony Pollard	3	
	Miles Sanders	3	

## **RUSHING YARDS SINCE WEEK 14 OF 2018**

Since Dec. 6, 2018, when **Derrick Henry** set a then-franchise record with 238 rushing yards in a game against Jacksonville, he has been the NFL's rushing leader. He is more than 1,500 yards ahead of any other player since that time.

NFL rushing yards leaders since Week 14 of 2018:

Player		Rushing Yards	
1.	Derrick Henry	Tennessee Titans	7,511
2.	Nick Chubb	Cleveland Browns	5,817
3.	Josh Jacobs	Las Vegas Raiders	5,545
4.	Dalvin Cook	New York Jets	5,541
5.	Ezekiel Elliott	New England Patriots	5,021
6.	Joe Mixon	Cincinnati Bengals	4,812
7.	Lamar Jackson	Baltimore Ravens	4,774
8.	Christian McCaffrey	San Francisco 49ers	4,720
9.	Aaron Jones	Green Bay Packers	4,492
10.	David Montgomery	Detroit Lions	4,464

## **RUSHING IN THE FOURTH QUARTER**

Since 2017, running back **Derrick Henry** has accumulated more rushing yards in the fourth quarter than any other NFL running back, including a league-high 523 fourth-quarter rushing yards in 2020.

Most fourth-quarter rushing yards from 2017–2023:


Play	ver er	Att	Yards	Avg	TD
1.	Derrick Henry	472	2,293	4.9	17
2.	Nick Chubb	303	1,847	6.1	17
3.	Ezekiel Elliott	371	1,522	4.1	14
4.	Kareem Hunt	332	1,463	4.4	15
5.	Joe Mixon	357	1,357	3.8	15
6.	Alvin Kamara	325	1,295	4.0	13
7.	Dalvin Cook	286	1,242	4.3	11
8.	Melvin Gordon	266	1,192	4.5	9
9.	Kenyan Drake	243	1,159	4.8	11
10.	Christian McCaffrey	275	1,136	4.1	13

## **ACTIVE RUSHING AVERAGE LEADERS BY RBs**

Among active NFL running backs, **Derrick Henry** ranks among the career leaders in rushing average (min. 750 career rushing attempts).

Best career rushing average among all active NFL running backs (minimum 750 career attempts):

Pla	yer	Rushing Average	
1.	Nick Chubb	5.3	
2.	Aaron Jones	5.0	
	Jonathan Taylor	5.0	
4.	Miles Sanders	4.8	
5.	Derrick Henry	4.7	
	Christian McCaffrey	4.7	
7.	Devin Singletary	4.6	
	Dalvin Cook	4.6	
9.	Kenyan Drake	4.4	
	Alvin Kamara	4.4	



## FRANCHISE SINGLE-SEASON RUSHING

**Derrick Henry** recorded the top rushing season in franchise history with 2,027 rushing yards in 2020. He now owns three of the top six rushing seasons in franchise annals.

In 2019, Henry led the NFL with 1,540 yards, which is the fifth-best total for a single Titans/Oilers season. His 2022 total of 1,538 yards ranks sixth.

Most rushing yards in a season, franchise history:

Pla	iyer	Season	Att	Yds	Avg	Long	<u>TD</u>
1.	Derrick Henry	2020	378	2,027	5.4	94t	17
2.	Chris Johnson	2009	358	2,006	5.6	91	14
3.	Earl Campbell	1980	373	1,934	5.2	55	13
4.	Earl Campbell	1979	368	1,697	4.6	61	19
5.	Derrick Henry	2019	303	1,540	5.1	74	16
6.	Derrick Henry	2022	349	1,538	4.4	56	13
7.	Eddie George	2000	403	1,509	3.7	35	14
8.	Earl Campbell	1978	302	1,450	4.8	81	13
9.	Eddie George	1997	357	1,399	3.9	30	6
10	Earl Campbell	1981	361	1,376	3.8	43	10

## FRANCHISE SINGLE-SEASON RUSHING TDs

**Derrick Henry's** 17 rushing touchdowns in 2020 gave him the second-highest single-season total in team history. Only **Earl Campbell**—with 19 rushing touchdowns in 1979—had more.

Most rushing touchdowns in a season, franchise history:

Player		Season	Rushing TDs
1.	Earl Campbell	1979	19
2.	Derrick Henry	2020	17
3.	Derrick Henry	2019	16
4.	LenDale White	2008	15
5.	Eddie George	2000	14
	Chris Johnson	2009	14
7.	Derrick Henry	2022	13
	Earl Campbell	1978	13
	Earl Campbell	1980	13
10.	Derrick Henry	2018	12
	Earl Campbell	1983	12
	Eddie George	2002	12

## **SINGLE-SEASON SCRIMMAGE YARDS**

**Derrick Henry** owns three of the top 10 seasons in franchise history in scrimmage yards production. His 2020 campaign in which he totaled 2,141 scrimmage yards ranks second for the franchise behind only **Chris Johnson's** NFL record-setting 2,509 yards in 2009. Henry's 1,936 scrimmage yards in 2022, including 1,538 rushing and 398 receiving yards, ranks fifth for the organization.

Most scrimmage yards in a season, franchise history:

			Rusning	Receiving	Scrimmage
Pla	yer	Season	Yards	Yards	Yards
1.	Chris Johnson	2009	2,006	503	2,509
2.	Derrick Henry	2020	2,027	114	2,141
3.	Earl Campbell	1980	1,934	47	1,981
4.	Eddie George	2000	1,509	453	1,962
5.	Derrick Henry	2022	1,538	398	1,936
6.	Lorenzo White	1992	1,226	641	1,867
7.	Earl Campbell	1979	1,697	94	1,791
8.	Eddie George	1999	1,304	458	1,762
9.	Derrick Henry	2019	1,540	206	1,746
	Charley Hennigan	1961	0	1,746	1,746



## SINGLE-GAME FRANCHISE RUSHING

On Jan. 3, 2021, **Derrick Henry** rushed for 250 yards to break his own franchise single-game record. He now owns six of the top nine single-game rushing totals in team annals.

Most rushing yards in a game, franchise history:

				Rushing	
Play	yer	Date	Opponent	Yards	
1.	Derrick Henry	1/3/21	at Houston	250	
2.	Derrick Henry	12/6/18	Jacksonville	238	
3.	Chris Johnson	11/1/09	Jacksonville	228	
4.	Derrick Henry	10/30/22	at Houston	219	
5.	Eddie George	8/31/97	Oakland	216	
	Billy Cannon	12/10/61	at New York	216	
7.	Derrick Henry	12/13/20	at Jacksonville	215	
8.	Derrick Henry	10/18/20	Houston	212	
9.	Derrick Henry	12/29/19	at Houston	211	
10.	Earl Campbell	11/16/80	at Chicago	203	
	Earl Campbell	10/19/80	Tampa Bay	203	

## **2021 NFL RUSHING LEADERS**

Despite having not played from Week 9 to Week 18 due to injury, Titans running back **Derrick Henry** ranked ninth in the NFL in rushing in 2021 after taking the league's rushing crown for the 2019 and 2020 seasons.

Henry also tied for sixth place in the NFL in 2021 with 10 rushing touchdowns.

#### NFL rushing leaders in 2021:

				Rushing
Play	yer	Team	Games	Yards
1.	Jonathan Taylor	Indianapolis Colts	17	1,811
2.	Nick Chubb	Cleveland Browns	14	1,259
3.	Joe Mixon	Cincinnati Bengals	16	1,205
4.	Najee Harris	Pittsburgh Steelers	17	1,200
5.	Dalvin Cook	Minnesota Vikings	13	1,159
6.	Antonio Gibson	Washington Football Team	16	1,037
7.	Ezekiel Elliott	Dallas Cowboys	17	1,002
8.	Elijah Mitchell	San Francisco 49ers	11	963
9.	Derrick Henry	Tennessee Titans	8	937
10.	Damien Harris	New England Patriots	15	929

Page 55



## **2020 NFL RUSHING LEADERS**

Titans running back **Derrick Henry** won the NFL's 2020 rushing title with 2,027 yards in 2020, outdistancing the next-closest competitor by 470 yards (1,557 by **Dalvin Cook**).

Henry became the first player to lead the NFL in rushing in consecutive seasons since **LaDainian Tomlinson** in 2006 and 2007. Since the 1970 AFL-NFL merger, Henry is the eighth different player to lead the league in rushing in back-to-back seasons. The list includes Tomlinson, **O.J. Simpson** (1972-73, 1975-76), **Earl Campbell** (1978-80), **Eric Dickerson** (1983-84), **Emmitt Smith** (1991-93), **Barry Sanders** (1996-97) and **Edgerrin James** (1999–2000).

#### NFL rushing <u>yardage</u> leaders in 2020:

Player		Team	Rushing Yards
1.	Derrick Henry	Tennessee Titans	2,027
2.	Dalvin Cook	Minnesota Vikings	1,557
3.	Jonathan Taylor	Indianapolis Colts	1,169
4.	Aaron Jones	Green Bay Packers	1,104
5.	James Robinson	Jacksonville Jaguars	1,070
	David Montgomery	Chicago Bears	1,070
7.	Nick Chubb	Cleveland Browns	1,067
8.	Josh Jacobs	Las Vegas Raiders	1,065
9.	Lamar Jackson	Baltimore Ravens	1,005
10.	Melvin Gordon	Denver Broncos	986

Henry also led the NFL with 17 rushing touchdowns in 2020. The total was tied for the second most in the NFL in a 10-year span (2011-20). In that time, only **LeGarrette Blount** (18 in 2016) had more than Henry, **Todd Gurley** (17 in 2018) and **LeSean McCoy** (17 in 2011).

#### NFL rushing touchdown leaders in 2020:

Player		Team	Rushing TDs
1.	Derrick Henry	Tennessee Titans	17
2.	Alvin Kamara	New Orleans Saints	16
	Dalvin Cook	Minnesota Vikings	16
4.	Josh Jacobs	Las Vegas Raiders	12
	Cam Newton	New England Patriots	12
	Nick Chubb	Cleveland Browns	12
7.	Jonathan Taylor	Indianapolis Colts	11
	Antonio Gibson	Washington Football T	eam 11
	Kyler Murray	Arizona Cardinals	11
10.	Kenyan Drake	Arizona Cardinals	10

## THE 2,000-YARD CLUB

**Derrick Henry** was the eighth player in NFL history to reach the 2,000-yard rushing mark in a season. His 2,027 yards rank fifth all-time.

#### All-time NFL single-season rushing leaders:

				Rushing
Play	/er	Team	Season	Yards
1.	Eric Dickerson	Los Angeles Rams	1984	2,105
2.	Adrian Peterson	Minnesota Vikings	2012	2,097
3.	Jamal Lewis	Baltimore Ravens	2003	2,066
4.	Barry Sanders	Detroit Lions	1997	2,053
5.	Derrick Henry	Tennessee Titans	2020	2,027
6.	Terrell Davis	Denver Broncos	1998	2,008
7.	Chris Johnson	Tennessee Titans	2009	2,006
8.	O.J. Simpson	Buffalo Bills	1973	2,003



## **DERRICK HENRY IN 2020**

- Led the NFL and set a franchise record with 2,027 rushing yards in 2020, becoming the eighth player in league annals to rush for at least 2,000 yards in a season. His 2,027 rushing yards gave him the fifth-highest total in NFL history behind Eric Dickerson's 2,105 (1984), Adrian Peterson's 2,097 (2012), Jamal Lewis' 2,066 (2003) and Barry Sanders' 2,053 (1997). Henry broke Chris Johnson's franchise mark of 2,006 rushing yards in 2009.
- Named the <u>Associated Press NFL Offensive Player of the Year</u> and was named to his second consecutive Pro Bowl. He won his second consecutive FedEx Ground Player of the Year Award and added first-team AP All-Pro honors. Additionally, he earned first-team All-Pro honors from Pro Football Focus, Pro Football Writers of America and Sporting News and was the 101 Awards AFC Offensive Player of the Year.
- Became the first player since LaDainian Tomlinson (2006-07) to lead the NFL in rushing yards in consecutive seasons. Henry previously led the league in 2019 with 1,540 rushing yards.
- Became the <u>fifth all-time NFL player to lead the NFL in rushing yards</u>, <u>attempts and rushing touchdowns in consecutive seasons</u>. It is a feat that had not been attained since Cleveland's **Leroy Kelly** did it from 1967 to 1968. The only other players to achieve it are **Jim Brown** (1958-59), **Steve Van Buren** (1947-49) and **Bill Paschal** (1943-44).
- Established a <u>single-game franchise record with 250 rushing yards</u> on Jan. 3 at Houston. He broke his own club record of 238 rushing yards, established against the Jacksonville Jaguars on Dec. 6, 2018. Henry's 250 rushing yards tied for the 13th-best single-game total in the NFL since 1948.
- Became the first player in NFL history with <u>five career games with at least 200 rushing yards and two rushing touchdowns.</u>
- Became the fourth player in NFL history with at least <u>five career 200-yard rushing games</u>, joining O.J. Simpson (six), Adrian Peterson (six) and Tiki Barber (five).
- Set a career high with <u>17 rushing touchdowns in 2020</u>, finishing with the second-best total in franchise history behind **Earl Campbell's** 19 rushing touchdowns in 1979.
- Finished the 2020 season with 1,221 rushing yards in road games, the most by any NFL running back since 1948. The previous high was held by **Eric Dickerson**, who had 1,087 rushing yards in road games for the Los Angeles Rams in 1984.
- Dating back to 2019, he had a streak of <u>nine consecutive road games</u> with at least 100 rushing yards, passing **Chris Johnson** (eight games from 2009-10) for the second-longest such streak in NFL history behind only Barry Sanders' 10-game road streak from 1996-97).
- Became the fifth player in NFL history with three 200-yard rushing games in a season, joining Earl Campbell (four in 1980), O.J. Simpson (1973), Tiki Barber (2005) and Jay Ajayi (2016).
- Became the first NFL player since LaDainian Tomlinson (2002-07) and the ninth player in NFL history to record at least three consecutive seasons in which he rushed for at least 1,000 yards and 12 touchdowns.
- Finished the season with <u>2,141 scrimmage yards</u> (2,027 rushing and 114 receiving), which ranks second in franchise history behind **Chris Johnson's** 2,509 scrimmage yards in 2009.
- Registered 10 games in 2020 with at least 100 rushing yards to tie Earl Campbell (1980) for the third-most in franchise history. Only Campbell in 1979 (11) and Chris Johnson in 2009 (12) had more 100-yard rushing games in a Titans/Oilers season than Henry. Henry's 10 100-yard games in 2020 were the most in the NFL since Dallas running back DeMarco Murray had 12 in 2014.
- Became the NFL's <u>first player to rush for at least 175 and two touchdowns four times in a season</u>.
- ➤ Joined Terrell Davis (1997-98), Shaun Alexander (2004-05) and Larry Johnson (2005-06) as the only players in NFL history to rush for 1,500 yards and 15 touchdowns in two consecutive seasons.
- Established a streak of 20 consecutive games in the regular season and playoffs with at least 18 rushing attempts, the second-longest streak of its kind in the NFL since 1948. The only player with more consecutive 18-carry games in the regular season and postseason



was **Emmitt Smith**, whose streak was 23 games with the Dallas Cowboys from 1995 to 1996.

- Became the <u>first player in NFL history to produce more than one overtime touchdown run in a season</u>. He joined **LaDainian Tomlinson** as the NFL's only players with multiple career touchdown runs in overtime. Tomlinson had three during his career.
- Joined Bo Jackson, Ahman Green, Chris Johnson and Lamar Miller as the only NFL players to record two career rushing touchdowns of at least 90 yards. Henry joined Miller (two 97-yard touchdown runs) as the only players to ever record multiple touchdown runs of at least 94 yards.

## 300 CARRIES/15 TOUCHDOWNS/5.0 AVG

**Derrick Henry** won the NFL's rushing title with 303 carries for 1,540 yards and 16 touchdowns in 2019. He followed in 2020 with 378 carries for 2,027 yards and 17 touchdowns.

He became the first player in NFL history to produce multiple seasons with a minimum of 300 rushing attempts, a rushing average of at least 5.0 yards per carry and a minimum of 15 rushing touchdowns

The only other players to do so once in their careers are O.J. Simpson (1975), Terrell Davis (1998), Priest Holmes (2002), Ahman Green (2003), Larry Johnson (2005), Shaun Alexander (2005), LaDainian Tomlinson (2016), Ezekiel Elliott (2016) and Dalvin Cook (2020).

Individual seasons in NFL history with a minimum of 300 rushing attempts, 15 rushing touchdowns and a 5.0 rushing average in a single season:

Player	Team	Season	Att	Yards	Avg	TD
Derrick Henry	Tennessee	2020	378	2,027	5.4	17
Dalvin Cook	Minnesota	2020	312	1,557	5.0	16
Derrick Henry	Tennessee	2019	303	1,540	5.1	16
Ezekiel Elliott	Dallas	2016	322	1,631	5.1	15
LaDainian Tomlinson	San Diego	2006	348	1,815	5.2	28
Shaun Alexander	Seattle	2005	370	1,880	5.1	27
Larry Johnson	Kansas City	2005	336	1,750	5.2	20
Ahman Green	Green Bay	2003	355	1,883	5.3	15
Priest Holmes	Kansas City	2002	313	1,615	5.2	21
Terrell Davis	Denver	1998	392	2,008	5.1	21
O.J. Simpson	Buffalo	1975	329	1,817	5.5	16

## **CONSECUTIVE 100-YARD ROAD GAMES**

Titans running back **Derrick Henry** recorded 149 rushing yards at Indianapolis on Dec. 1, 2019. Over the course of the next year, he registered at least 100 rushing yards in eight more consecutive regular season road games, increasing his streak to nine games before it ended with a 98-yard effort at Green Bay on Dec. 27, 2020.

In NFL history, Henry's streak is the second-longest continuous stretch of its kind. Detroit's **Barry Sanders** had 10 road games in a row with 100-plus yards from 1996 to 1997.

Most consecutive road games with at least 100 rushing yards in NFL history:

Player		Team	Dates	Games
1.	Barry Sanders	Detroit	11/24/1996-12/14/1997	10
2.	Derrick Henry	Tennessee	12/1/2019-12/13/2020	9
3.	Chris Johnson	Tennessee	10/18/2009-10/18/2010	8
4.	Marcus Allen	L.A. Raiders	11/3/1985–9/14/1986	7
5.	Arian Foster	Houston	12/22/2011-11/22/2012	6
	Gerald Riggs	Atlanta	10/13/1985-12/22/1985	6
	DeMarco Murray	Dallas	9/14/2014—12/4/2014	6

## FIVE CONSEC. TEAM GAMES WITH RUSHING TD

**Derrick Henry** recorded a streak in 2020 of at least one rushing touchdown in five consecutive team games. It was his second such streak in as many seasons and tied for the longest such streak in franchise history. **DeMarco Murray** (2016) and **Earl Campbell** (twice—1979 and 1983) are the only other franchise players with five consecutive team games with a rushing touchdown.

Most consecutive team games with a rushing touchdown, franchise history:

Consec. Team Games

Pla	yer	Season	with a Rushing TD
1.	Derrick Henry	2020	5
	Derrick Henry	2019	5
	DeMarco Murray	2016	5
	Earl Campbell	1983	5
	Earl Campbell	1979	5
6.	(eight tied)		4

## **2019 NFL RUSHING LEADERS**

Titans running back **Derrick Henry** claimed the NFL's 2019 rushing title with 1,540 yards on 303 carries (5.1 avg.). The next-closest finisher was Cleveland's **Nick Chubb**, who had 1,494 rushing yards.

Henry joined **Billy Cannon** (AFL, 1961), **Earl Campbell** (1978-80) and **Chris Johnson** (2009) as the only running backs in franchise history to lead their respective leagues in rushing.

#### NFL rushing leaders in 2019:

Player		Team	Rushing Yards
1.	Derrick Henry	Tennessee Titans	1,540
2.	Nick Chubb	Cleveland Browns	1,494
3.	Christian McCaffrey	Carolina Panthers	1,387
4.	Ezekiel Elliott	Dallas Cowboys	1,357
5.	Chris Carson	Seattle Seahawks	1,230
6.	Lamar Jackson	Baltimore Ravens	1,206
7.	Leonard Fournette	Jacksonville Jaguars	1,152
8.	Josh Jacobs	Oakland Raiders	1,150
9.	Joe Mixon	Cincinnati Bengals	1,137
10.	Dalvin Cook	Minnesota Vikings	1,135



## **2019 TOUCHDOWN LEADERS**

Titans running back **Derrick Henry** tied Green Bay's **Aaron Jones** for the NFL lead with 16 rushing touchdowns in 2019.

Additionally, Henry ranked third in the NFL with 18 total touchdowns behind Carolina's **Christian McCaffrey** and Jones, who each scored 19 total touchdowns.

#### NFL leaders in rushing touchdowns in 2019:

Player		Team	Rushing TDs
1.	Derrick Henry	Tennessee Titans	16
	Aaron Jones	Green Bay Packers	16
3.	Christian McCaffrey	Carolina Panthers	15
4.	Dalvin Cook	Minnesota Vikings	13
5.	Todd Gurley	Los Angeles Rams	12
	Ezekiel Elliott	Dallas Cowboys	12

#### NFL leaders in total touchdowns in 2019:

Player		Team	Total TDs
1.	Christian McCaffrey	Carolina Panthers	19
	Aaron Jones	Green Bay Packers	19
3.	Derrick Henry	Tennessee Titans	18
4.	Mark Ingram	Baltimore Ravens	15
5.	Ezekiel Elliott	Dallas Cowboys	14
	Todd Gurley	Los Angeles Rams	14

#### 3 CONSEC. GAMES W/ 200 SCRIMMAGE YDS

From the final week of the 2019 regular season (Dec. 29 at Houston) through the Titans' first two playoff games (Jan. 4 at New England and Jan. 11 at Baltimore), **Derrick Henry** became the **first player in NFL history** to rush for at least 180 yards in three consecutive regular season or postseason games.

He also became only the third player since the 1970 NFL-AFL merger to have 200 scrimmage yards in three consecutive games. The other two players to accomplish the feat were Chicago Bears running back **Walter Payton** (1977) and Pittsburgh Steelers running back **Le'Veon Bell** (2014).

During the 2019 regular season and playoffs, Henry and Carolina Panthers running back **Christian McCaffrey** (two) were the only two players with multiple 200-yard scrimmage games. Together they accounted for five of the 14 such individual performances.

Most consecutive games with at least 200 scrimmage yards in the regular season and/or postseason, 1970–2022:

Player		Team	Dates	Games
1.	<b>Derrick Henry</b>	Tennessee	Dec. 29, 2019-Jan. 11, 2020	3
	Le'Veon Bell	Pittsburgh	Nov. 17-Dec. 7, 2014	3
	Walter Payton	Chicago	Nov. 13-Nov. 24, 1977	3
4.	(several tied)			2

## **2018 NFL RUSHING LEADERS**

**Derrick Henry** recorded 215 carries in 2018 for 1,059 yards. He ranked second in the AFC in rushing yardage behind Cincinnati's **Joe Mixon** (1,168) and ranked seventh overall in the NFL.

#### NFL rushing leaders in 2018 (rushing yards):

Player		Team	Rushing Yards
1.	Ezekiel Elliott	Dallas Cowboys	1,434
2.	Saquon Barkley	New York Giants	1,307
3.	Todd Gurley	Los Angeles Rams	1,251
4.	Joe Mixon	Cincinnati Bengals	1,168
5.	Chris Carson	Seattle Seahawks	1,151
6.	Christian McCaffrey	Carolina Panthers	1,098
7.	Derrick Henry	Tennessee Titans	1,059
8.	Adrian Peterson	Washington Redskins	1,042
9.	Phillip Lindsay	Denver Broncos	1,037
10.	Nick Chubb	Cleveland Browns	996

## **2018 RUSHING TOUCHDOWN LEADERS**

**Derrick Henry's** scored a career-high 12 rushing touchdowns in 2018. He tied for the third-highest rushing touchdown total in the NFL.

Henry became the first Titans player with 12 rushing touchdowns in a season since **Chris Johnson** had 14 rushing touchdowns in 2009.

## Most rushing touchdowns in 2018:

Pla	yer	Team	Rushing TDs
1.	Todd Gurley	Los Angeles Rams	17
2.	Alvin Kamara	New Orleans Saints	14
3.	Derrick Henry	Tennessee Titans	12
	James Conner	Pittsburgh Steelers	12
5.	Saquon Barkley	New York Giants	11
6.	Melvin Gordon	Los Angeles Chargers	10
7.	Phillip Lindsay	Denver Broncos	9
	Chris Carson	Seattle Seahawks	9
	Marlon Mack	Indianapolis Colts	9
	Jordan Howard	Chicago Bears	9

## **DECEMBER TO REMEMBER**

In five games in the month of December 2018, **Derrick Henry's** rushing totals included 97 carries for 625 yards and eight touchdowns. His 625 yards were the most by any NFL player in any calendar month in 2018.

Additionally, Henry authored one of only four calendar months for the franchise since 1970 in which a player rushed for at least 600 yards. **Chris Johnson** (800 rushing yards in November 2009) and **Earl Campbell** (633 in October 1980; 662 in November 1980) were the organization's only other players to accomplish the feat in that timespan.

Henry's December rushing totals included 40 yards against the New York Jets (Dec. 2), a franchise-record 238 yards against the Jacksonville Jaguars (Dec. 6), 170 yards at the New York Giants (Dec. 16), 84 yards against the Washington Redskins (Dec. 22) and 93 yards against the Indianapolis Colts (Dec. 30).

For his efforts, Henry was named AFC Offensive Player of the Month.

Titans/Oilers with 500 rushing yards in any calendar month from 1970-2021 (includes playoffs):

Play	/er	Season	Month	Rushing Yards
1.	Chris Johnson	2009	November	800
2.	Earl Campbell	1980	November	662
3.	Earl Campbell	1980	October	633
4.	Derrick Henry	2018	December	625
5.	Derrick Henry	2020	November	594
6.	Derrick Henry	2021	October	584
7.	Earl Campbell	1979	September	569
8.	Derrick Henry	2019	December	549
9.	Eddie George	2000	October	548
10.	Earl Campbell	1979	November	534
11.	Derrick Henry	2020	December	520
12.	DeMarco Murray	2016	October	511
13.	Earl Campbell	1981	October	510

## **RUSHING YARDS IN A TWO-GAME SPAN**

Following a franchise-record 238 rushing yards against the Jackson-ville Jaguars on Dec. 6, 2018, **Derrick Henry** then totaled 170 rushing yards at the New York Giants on Dec. 16 to give him a franchise record of 408 rushing yards in a two-game span.

The previous record of 405 rushing yards in two games was set by **Earl Campbell** in 1980, when Campbell posted 203 yards against Tampa Bay (Oct. 19) and 202 yards against Cincinnati (Oct. 26).

Most total rushing yards in two consecutive games, franchise history:

Player	Game 1	Yds	Game 2	Yds	Total
<b>Derrick Henry</b>	12/6/18 vs. Jax	238	12/16/18 at NYG	170	408
Earl Campbell	10/19/80 vs. TB	203	10/26/80 vs. Cin	202	405



## **RECORD-SETTING NIGHT**

On Dec. 6, 2018, Derrick Henry had one of the most memorable rushing performances in NFL history on Thursday Night Football. He rushed for a then-team-record 238 yards and four touchdowns (tied franchise record), including a 99-yard touchdown run.

#### WATCH: Highlights from Derrick Henry's performance on 12/6/18

Henry's 238 rushing yards set a new franchise record, breaking Chris Johnson's mark of 228 yards against the Jaguars on Nov. 1, 2009. It was the highest single-game rushing total in the NFL in 2018 and the league's highest total since Doug Martin's 251 rushing yards for the Tampa Bay Buccaneers against the Oakland Raiders on Nov. 4, 2012.

Henry later broke his own record with 250 rushing yard at Houston on Jan. 3, 2021 to take possession of five of the top eight single-game rushing totals in team annals.

#### Most rushing yards in a game, franchise history:

		,		
			R	ushing
Pla	yer	Date	Opponent	Yards
1.	Derrick Henry	1/3/21	at Houston	250
2.	Derrick Henry	12/6/18	Jacksonville	238
3.	Chris Johnson	11/1/09	Jacksonville	228
4.	Eddie George	8/31/97	Oakland	216
	Billy Cannon	12/10/61	at New York	216
6.	Derrick Henry	12/13/20	at Jacksonville	215
7.	Derrick Henry	10/18/20	Houston	212
8.	Derrick Henry	12/29/19	at Houston	211
9.	Earl Campbell	11/16/80	at Chicago	203
	Earl Campbell	10/19/80	Tampa Bay	203

In the second quarter, Henry took a handoff from Marcus Mariota inside his own one-yard line and raced 99 yards for a touchdown. It was the second 99-yard run in NFL history, tying Tony Dorsett's record-setting touchdown run for the Dallas Cowboys against the Minnesota Vikings on Jan. 3, 1983. It was also the team record, topping Johnson's 94-yard touchdown run against the New York Jets on Dec. 17, 2012. The only other runs in franchise history of at least 90 yards were Johnson's 91-yard rush against the Houston Texans on Sept. 20, 2009 and a 91-yarder by Sid Blanks against the Jets on Dec. 13, 1964.

Henry's 99-yard touchdown run tied for the longest scrimmage play in NFL history. It was the 15th such play, including his and Dorsett's runs and 13 passing plays. The last 99-yard scrimmage play before Henry's was New York Giants wide receiver Victor Cruz's 99-yard reception from Eli Manning against the New York Jets on Dec. 24, 2011.

#### Longest runs from scrimmage in NFL history:

					Rushing
Play	yer	Team	Date	Opponent	Yards
1.	Derrick Henry	Tennessee	12/6/18	Jacksonville	99t
	Tony Dorsett	Dallas	1/3/83	Minnesota	99t
3.	Ronald Jones	Tampa Bay	11/15/20	Carolina	98t
	Ahman Green	Green Bay	12/28/03	Denver	98t
5.	Lamar Miller	Houston	11/26/18	Tennessee	97t
	Lamar Miller	Miami	12/28/14	N.Y. Jets	97t
	Andy Uram	Green Bay	10/8/39	Chi. Cardinals	97t
	Bob Gage	Pittsburgh	12/4/49	Chi. Bears	97t

Henry scored on a three-yard run in the first quarter, a 99-yard run in the second quarter, a 16-yard run in the third quarter, and finally a 54yard run in the third quarter. He tied the franchise record and became the third player in franchise history to rush for four touchdowns in a game, joining Earl Campbell (against Miami on Nov. 20, 1978) and Lorenzo White (against Cleveland on Dec. 9, 1990).

The only franchise player with more overall touchdowns in a game than Henry was Oilers running back Billy Cannon, who had five total touchdowns (three rushing, two receiving) at the New York Titans on Dec. 10, 1961. Henry became the first NFL player with four rushing touchdowns in a game since New England Patriots running back Jonas Gray at Indianapolis on Nov. 16, 2014.

Most rushing touchdowns in a game, franchise history:

		_		Rushing	
<u>Pla</u>	yer	Date	Opponent	Touchdowns	
1.	Derrick Henry	12/6/18	Jacksonville	4	
	Lorenzo White	12/9/90	Cleveland	4	
	Earl Campbell	11/20/78	Miami	4	
4.	(several tied)			3	

Additionally, Henry's rushing performance against the Jaguars accomplished the following:

- > He became the ninth NFL player since 1975 with at least one 90-yard run and at least one 60-yard reception in his career. The others were Tony Dorsett, Garrison Hearst, Tiki Barber, Chris Johnson, Jamaal Charles, Herschel Walker, Warrick Dunn and Adrian Peterson.
- ➤ Henry became the seventh NFL player since the 1970 AFL-NFL merger with at least four rushing touchdowns and at least 200 rushing yards in a game, joining Clinton Portis, Barry Sanders, Doug Martin, Jonas Gray, Mike Anderson and Corey Dillon. Henry became the first to accomplish the feat in fewer than 20 carries (17).
- He matched former Titans running back Chris Johnson as the only players in NFL history with a rushing touchdown of at least 90 yards and a rushing touchdown of at least 50 yards in the same game. Johnson accomplished the feat against the Houston Texans on Sept. 20, 2009.
- > His 24 points tied for the fourth-highest single-game total in franchise history, trailing only Billy Cannon (30 on Dec. 10, 1961), Rob Bironas (26 on Oct. 21, 2007) and George Blanda (26 on Sept. 18, 1960). Earl Campbell (Nov. 20, 1978) and Lorenzo White (Dec. 9, 1990) also had 24 points on four touchdowns in a single game.
- ➤ His 238 rushing yards and four rushing touchdowns were each the most in any Thursday Night Football game in history.

## **RUSHING YARDS IN A SINGLE POSTSEASON**

Derrick Henry accumulated 446 rushing yards during the 2019 playoffs. He had 182 yards on 34 carries in the wild card round at New England, followed by 195 yards on 30 attempts in the divisional round at Baltimore. In the AFC championship game, he had 69 yards on 19 rushing attempts.

Henry's average of 148.7 rushing yards per game ranked fourth in NFL history for players with at least two games played. Only a trio of Pro Football Hall of Fame members-Denver Broncos running back Terrell Davis (156.0 in 1998), Los Angeles Raiders running back Marcus Allen (155.3 in 1983) and Washington Redskins running back John Riggins (152.5 in 1982) have averaged more rushing yards in a single postseason

In Titans/Oilers history, Eddie George established the previous record for average rushing yards in a single postseason during the 1999 playoffs. In four games, George carried the ball 108 times for 449 yards, or an average of 112.3 yards per contest.

#### Most rushing yards per game in a single NFL postseason (minimum two games):

					Rusn	Per
Play	/er	Team	Season	Games	Yards	Game
1.	Terrell Davis	Denver	1998	3	468	156.0
2.	Marcus Allen	L.A. Raiders	1983	3	466	155.3
3.	John Riggins	Washington	1982	4	610	152.5
4.	Derrick Henry	Tennessee	2019	3	446	148.7
5.	Eric Dickerson	L.A. Rams	1985	2	294	147.0
6.	Terrell Davis	Denver	1997	4	581	145.3
7.	Arian Foster	Houston	2011	2	285	142.5
8.	Thurman Thomas	Buffalo	1990	3	390	130.0
9.	Brian Westbrook	Philadelphia	2006	2	257	128.5
10.	Fred Taylor	Jacksonville	1998	2	248	124.0

George's 449 yards during the team's run to Super Bowl XXXIV also established the franchise benchmark for most total rushing yards in a single postseason. Henry came within three yards of the mark in one fewer game.

#### Most rushing yards in a single postseason, franchise history:

Pla	yer	Season	Games	Rush Yards	
1.	Eddie George	1999	4	449	
2.	Derrick Henry	2019	3	446	
3.	Earl Campbell	1978	3	264	
4.	Steve McNair	1999	4	209	
5.	Derrick Henry	2017	2	184	

Henry's 2019 playoff rushing yardage total ranked sixth in NFL history. It was the most by any NFL player since George's 1999 postseason.

#### Most total rushing yards in a single NFL postseason:

					Rush	
Play	/er	Team	Season	Games	Yards	
1.	John Riggins	Washington	1982	4	610	
2.	Terrell Davis	Denver	1997	4	581	
3.	Terrell Davis	Denver	1998	3	468	
4.	Marcus Allen	L.A. Raiders	1983	3	466	
5.	Eddie George	Tennessee	1999	4	449	
6.	Derrick Henry	Tennessee	2019	3	446	
7.	Thurman Thomas	Buffalo	1990	3	390	
8.	Natrone Means	Jacksonville	1996	3	358	
9.	Le'Veon Bell	Pittsburgh	2016	3	357	
10.	Freeman McNeil	N.Y. Jets	1982	3	349	

## FRANCHISE PLAYOFF RUSHING LEADERS

In the 2021 postseason, Derrick Henry increased his career playoff totals to 732 rushing yards on 156 attempts. He is second on the franchise's all-time postseason rushing list behind only **Eddie George** (776).

Henry is tied with Earl Campbell for third place on the franchise's alltime postseason leaderboard with four rushing touchdowns, trailing Steve McNair (six) and George (five).

#### Franchise career postseason rushing leaders:

Play	yer	Games	Att	Yards	Avg	TD	
1.	Eddie George	9	206	776	3.8	5	
2.	<b>Derrick Henry</b>	7	156	732	4.7	4	
3.	Earl Campbell	6	135	420	3.1	4	
4.	Steve McNair	9	54	349	6.5	6	
5.	Lorenzo White	7	76	264	3.5	1	

## **RUSHING YARDS IN A TITANS PLAYOFF GAME**

On Jan. 4, 2020, Derrick Henry rushed for 182 yards and one touchdown on 34 attempts in a wild card playoff victory at New England. In doing so, he set a new franchise single-game postseason record for rushing yards in a game, surpassing Eddie George's 162 yards at Indianapolis on Jan. 16, 2000.

One week later, on Jan. 11, 2020, Henry broke his own record, going for 195 rushing yards on 30 carries at Baltimore.

Henry now owns two of the top three rushing games in franchise postseason history.

#### Most single-game rushing yards in franchise postseason history:

Player		Date	Opp	Att	Yds	Avg	TD
1.	Derrick Henry	1/11/20	at Bal	30	195	6.5	0
2.	Derrick Henry	1/4/20	at NE	34	182	5.4	1
3.	Eddie George	1/16/00	at Ind	26	162	6.2	1
4.	Derrick Henry	1/6/18	at KC	23	156	6.8	1
5.	Earl Campbell	12/31/78	at NE	27	118	4.4	1
6.	Eddie George	1/8/00	Buf	29	106	3.7	0
7.	Eddie George	1/30/00	StL (SB)	28	95	3.4	2

## **SCRIMMAGE YARDS IN A TITANS PLAYOFF GAME**

Derrick Henry's 182 rushing yards and 22 receiving yards in the team's wild card playoff victory at New England on Jan. 4, 2020 gave him a franchise-record 204 scrimmage yards.

Henry broke his own record of 191 scrimmage yards in a wild card playoff contest at Kansas City on Jan. 6, 2018 (156 rushing, 35 receiving).

On Jan. 11, 2020, one week after establishing the current record, Henry had 202 scrimmage yards (195 rushing, seven receiving) at Baltimore, giving him the three biggest scrimmage yards totals in franchise postseason history.

Prior to Henry, the organization record stood for 57 years. It was set on Jan. 1, 1961, when Billy Cannon had 178 scrimmage yards against the Los Angeles Chargers.

#### Most single-game scrimmage yards in franchise postseason history:

				Rush	Rec	Scrim
Pla	yer	Date	Орр	Yards	Yards	Yards
1.	Derrick Henry	1/4/20	at NE	182	22	204
2.	Derrick Henry	1/11/20	at Bal	195	7	202
3.	Derrick Henry	1/6/18	at KC	156	35	191
4.	Billy Cannon	1/1/61	LAC	50	128	178
5.	Eddie George	1/16/00	at Ind	162	14	176
6.	Eddie George	1/7/01	Bal	91	52	143
7.	Ernest Givins	12/31/89	at Pit	0	136	136

## #32 • RB TYJAE SPEARS

5-11, 195, Rookie, Tulane Click for complete bio

Running back Tyjae Spears was selected by the Titans in the third round (81st overall) of the 2023 NFL Draft.

Spears spent four years at Tulane (2019-22) prior to entering the NFL. He appeared in 33 games with 20 starts at running back for the Green Wave, totaling 2,910 yards and 31 touchdowns



on 427 carries with an additional 48 receptions for 564 yards and three scores. He ended his career as the school's all-time leader in yards per carry (6.8), tied for second in 100-yard rushing games (15), tied for third in rushing touchdowns (31), fourth in rushing yards per game (85.6) and sixth in rushing yards (2,910) and total touchdowns (34). yards per carry from 2019 to 2022 ranked second in the FBS behind only Alabama-Birmingham running back DeWayne McBride's 7.3-yard average (minimum 400 attempts).

As a junior in 2022, he started all 14 games for the Green Wave, totaling 1,581 yards and 19 touchdowns on 229 rushing attempts and adding 22 receptions for 256 yards and two touchdowns. He tied for the national lead with 21 total touchdowns and tied for third in the country with 19 rushing touchdowns, a total that ranked second in Tulane single-season history. His 1,581 rushing yards led the conference and made up the Green Wave's all-time second-highest single-season total. His nine 100-yard rushing games included eight consecutive such efforts to finish the season. He was named the American Athletic Conference Offensive Player of the Year and also earned first-team All-AAC honors. His efforts helped Tulane earn a 12-2 record and win an American Athletic Conference title.

He is a native of Ponchatoula, La.

#### 2023 Game Notes:

- > At New Orleans (9/10), rushed for 27 yards on three carries and added a one-vard reception in his NFL debut.
- > Against the Los Angeles Chargers (9/17), totaled 49 rushing yards on eight attempts and added six yards on a pair of receptions. His 14-yard run in overtime helped lead to the game-winning field goal.
- > At Cleveland (9/24), recorded a team-high four receptions for three yards and added four rushing attempts for six yards. He also registered his first career kickoff return for 21 yards.
- > Against Cincinnati (10/1), rushed for 40 yards on five attempts (8.0 avg.) and added 18 yards on three receptions. He also had a 16-yard kickoff return. In the second quarter, he rushed for a 22-yard gain, which led to a Titans touchdown two plays later.
- > At Indianapolis (10/8), totaled 34 yards and a touchdown on seven rushing attempts and added four receptions for 35 yards to give him



a total of 69 scrimmage yards. In the third quarter, he scored his first NFL touchdown, rushing for a 19-yard score. In the second guarter, he converted a third-and-eight with a 14-yard reception. He added a 12-yard kickoff return.

- > Against Baltimore (10/15), took a short pass from Malik Willis in the fourth quarter and raced 48 yards to help set up a field goal. He added four rushing attempts for 15 yards.
- > Against Atlanta (10/29), rushed for 27 yards on three carries and added three receptions for nine yards. He rushed for a 23-yard gain on an attempt in the fourth quarter. It was his longest rushing attempt through seven career games.
- > At Pittsburgh (11/2), totaled 18 yards on five rushing attempts, four receptions for four yards, and two kickoff returns for 46 yards. In the fourth quarter, he recorded a 29-yard kickoff return.
- > At Tampa Bay (11/12), totaled 60 scrimmage yards, which ranked second on the team. He rushed for 18 yards on five attempts and added a team-high four receptions for 42 yards. In the third quarter, he converted a third-and-four with a 15-yard reception and converted a third-and-two with
- ➤ At Jacksonville (11/19), totaled 14 rushing yards on four attempts, two receptions for 12 yards, and four kickoff returns for 81 yards (20.3 avg.).
- Against Carolina (11/26), returned two kickoffs for 54 yards, including a 33-yarder. He added six yards on two rushing attempts as well as one yard on a reception.
- > Against Indianapolis (12/3), rushed for 75 yards on 16 attempts and added four receptions for 13 yards. His attempts and yardage totals were the most through the first 12 games of his rookie season. On the first play of overtime, he rushed for a 19-yard gain to help set up a field goal. He added 40 total yards on a pair of kickoff returns.
- > At Miami (12/11), caught six passes for 89 yards and added seven rushing attempts for 29 yards. He finished with 118 scrimmage yards—the first game of his career with at least 100 scrimmage yards. His 89 receiving yards ranked second in franchise history by a rookie running back and were the most since Sid Blanks' 131 at San Diego on Sept. 12, 1964. His 89 receiving yards were the most by an NFL rookie running back in 2023 through 14 weeks. In the third quarter, he caught a 30-yard pass from Will Levis to record his second-longest reception through 13 career games. During a touchdown drive in the fourth quarter, he accounted for three receptions for 41 yards, including a 21-yard catch.
- Against Houston (12/17), recorded a team-high 30 rushing yards on nine carries and added a reception for seven yards.

#### Spears' 2023/Career Regular Season Statistics:

GP GS Yds Avg Lg TD Rec Att Yds Avg Lg TD 82 388 4.7 288 7.2 48 0 2023 23

Spears' Regular Season Single-Game Highs: Rushing Attempts - 16 vs. Indianapolis (12/3/23) Rushing Yards - 75 vs. Indianapolis (12/3/23) Long Rush - 23 vs. Atlanta (10/29/23)

Rushing Touchdowns - 1 at Indianapolis (10/8/23)

Receptions - 6 at Miami (12/11/23) Receiving Yards - 89 at Miami (12/11/23) Long Reception - 48 vs. Baltimore (10/15/23) Receiving Touchdowns - (none)

Spears'	College	<b>Statistics</b>	(Tulane)	):

Year	GP	GS	Att	Yds	Avg	Lg	TD	Rec	Yds	Avg	Lg	TD
2019	4	0	32	192	6.0	52t	1	5	133	26.6	88t	1
2020	3	3	37	274	7.4	42	2	2	30	15.0	16	0
2021	12	3	129	863	6.7	69t	9	19	145	7.6	44	0
2022	14	14	229	1,581	6.9	75t	19	22	256	11.6	30	2
Totals	33	20	427	2.910	6.8	75t	31	48	564	11.8	88t	3

## **MORE TITANS RUNNING BACKS**

#### 36 - RB JULIUS CHESTNUT

#### 5-11, 228, 2nd Year, Sacred Heart

> Julius Chestnut was signed by the Titans as an undrafted free agent on May 13, 2022. He spent the first three games of his rookie season on the 53-man roster before being added to the practice squad on Oct. 4, 2022.



➤ In 2022, he appeared in six games as a rookie. He rushed for 12 yards on nine attempts and added

41 yards on three catches. He also ranked second on the team with 10 kickoff returns for 215 yards (21.5 avg.).

- ➤ In four seasons at Sacred Heart (2018-21), he saw action in 32 games and logged 593 carries for 3,467 yards (5.8 avg.) and 29 touchdowns. He added 28 receptions for 412 yards (14.7 avg.) and five scores, plus 10 kickoff returns for 108 yards and two punt returns for 10 yards.
- As a senior in 2021, played in five games and posted 91 rushes for 542 yards (6.0 avg.) and three touchdowns.
- As a junior in 2020, appeared in four games and rushed 93 times for 717 yards (7.7 avg.) and eight scores.
- > He is a native of Bowie, Md.

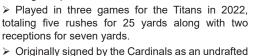
#### 2023 Game Notes:

- > Against the Los Angeles Chargers (9/17), led the team with two special teams tackles.
- > At Cleveland (9/24), left the game with an injury during the first guarter.
- Placed on injured reserve on Sept. 26, 2023.

#### 20 - RB JONATHAN WARD

## 6-0, 202, 4th NFL Season, Central Michigan

- Rejoined the Titans as a free agent on Oct. 24, 2023 after being waived-injured at the end of 2023 training camp.
- > Played in three games for the Titans in 2022, totaling five rushes for 25 yards along with two





- free agent in 2020.
- > Played in 41 games at Central Michigan (2016-2019) and rushed for 2,539 yards and 28 touchdowns on 472 carries.
- Native of Kankakee, III.



## TITANS TIGHT ENDS

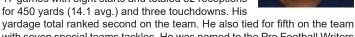
No.	Name	Ht	Wt	Exp	College
85	Okonkwo, Chig	6-3	238	2	Maryland
86	Rader, Kevin	6-4	250	3	Youngstown State
88	Wesco, Trevon	6-3	267	5	West Virginia
81	Whyle, Josh	6-7	248	R	Cincinnati

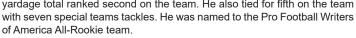
## #85 • TE CHIG OKONKWO

6-3, 238, 2nd Year, Maryland Click for complete bio

Tight end **Chig Okonkwo** (pronounced "CHIGG oh-KAHN-kwoh") is in his second NFL season in 2023. He was selected by the Titans in the fourth round (143rd overall) of the 2022 NFL Draft.

During his rookie season, he appeared in all 17 games with eight starts and totaled 32 receptions for 450 yards (14.1 avg.) and three touchdowns. His





Okonkwo's 450 receiving yards in 2022 established a new record for franchise rookie tight ends, surpassing **Ben Troupe's** 329 yards in 2004. Okonkwo tied **Chris Dressel** (32 receptions in 1983) for the third-best reception total among all Titans/Oilers rookie tight ends, trailing only **Bo Scaife** (37 in 2005) and Troupe (33 in 2004), and he became the second rookie tight end in franchise history with at least three touchdown catches, joining Dressel (four in 1983).

The Powder Springs, Ga., native appeared in 37 games with 20 starts over four seasons (2018-21) at Maryland and caught 77 passes for 717 yards and eight touchdowns. He added three carries for 72 yards and three touchdowns, including a career-long rush of 54 yards.

As a senior in 2021, he started all 13 games and posted career-high marks with 52 catches for 447 yards and a team-leading five touchdowns. His 52 receptions ranked second in Terrapins history for a single season by a tight end, behind only former Titans tight end **Frank Wycheck** (58 in 1990). Okonkwo's 447 receiving yards were the most by a Terps tight end in a season since **Vernon Davis** (871 in 2005).

He sat out the 2020 season with myocarditis due to COVID-19. Prior to then, he saw action in 12 games (four starts) as a freshman and 12 games (three starts) as a sophomore.

#### 2023 Game Notes:

- > Against the Los Angeles Chargers (9/17), tied for the team lead with four receptions for a total of 35 yards. He gained 20 yards on a reception during a third-quarter touchdown drive.
- > At Cleveland (9/24), totaled seven yards on three receptions.
- Against Cincinnati (10/1), caught three passes for 29 yards.
- > At Indianapolis (10/8), caught five passes for 33 yards. His five receptions gave him the second-highest total of his career.
- > Against Baltimore (10/15), totaled 18 yards on a pair of receptions.
- > Against Atlanta (10/29), tied for the team lead with four receptions and totaled 23 receiving yards. He took a handoff and rushed for four yards and a first down on third-and-one in the second quarter.
- > At Pittsburgh (11/2), totaled 28 yards on three receptions.
- > At Tampa Bay (11/12), totaled three receptions for 27 yards.
- > At Jacksonville (11/19), caught one pass for six yards.
- > Against Carolina (11/26), tied for the team lead with four receptions and ranked second on the team with 45 receiving yards. In the first quarter, he caught a 25-yard pass from Will Levis to move the ball to the one-yard line, and the Titans scored a touchdown two plays later.
- > Against Indianapolis (12/3), finished second on the team with 62 receiving yards and ranked third on the squad with three receptions. His yardage total was the second-best number of his career. He helped set up a touchdown on the game's opening drive with a 39-yard reception. It was the fourth-longest reception of his career.

- > At Miami (12/11), tallied five receptions for 46 yards. In the fourth quarter, he helped set up the game-winning score with a 16-yard reception on the last play before the two-minute warning.
- > Against Houston (12/17), totaled 36 yards on three receptions, including a 22-yard catch in the third quarter.

#### Okonkwo's Career Regular Season Statistics:

Year	Team	GP	GS	Rec	Yds	Avg	Lg	TD
2022	Ten	17	8	32	450	14.1	48	3
2023	Ten	14	9	43	395	9.2	39	0
Totals		31	17	75	845	11.3	48	3

#### Okonkwo's Regular Season Single-Game Highs:

Receptions - 6 vs. Jacksonville (12/11/22)

Receiving Yards - 68 at Philadelphia (12/4/22)

Long Reception - 48 at Kansas City (11/6/22)

Receiving Touchdowns - 1 (Three times, last at Jacksonville, 1/7/23)

## NFL TIGHT ENDS IN 2022, WEEK 9-18

In 2022, Titans rookie **Chig Okonkwo** was one of the NFL's most productive tight ends during the second half of his rookie season. From Week 9 through the end of the season, his 398 receiving yards ranked fifth in the NFL behind only four veterans: **Travis Kelce** (785), **T.J. Hockenson** (519), **George Kittle** (446) and **Evan Engram** (436).

Most receiving yards among NFL tight ends in 2022 from Week 9 to Week 18:

Play	/er	Team	Rec	Yards	Avg	Lg	TD
1.	Travis Kelce	Kansas City Chiefs	63	785	12.5	52	5
2.	T.J. Hockenson	Minnesota Vikings	60	519	8.7	21	3
3.	George Kittle	San Francisco 49ers	32	446	13.9	54t	9
4.	Evan Engram	Jacksonville Jaguars	41	436	10.6	36	3
5.	Chig Okonkwo	Tennessee Titans	27	398	14.7	48	2
6.	Cole Kmet	Chicago Bears	36	385	10.7	50t	6
7.	Dalton Schultz	Dallas Cowboys	37	374	10.1	22	5
8.	Pat Freiermuth	Pittsburgh Steelers	31	365	11.8	57	1
9.	Dawson Knox	Buffalo Bills	31	359	11.6	45	4
10.	Mark Andrews	Baltimore Ravens	31	359	11.6	36	0

## **ROOKIE TIGHT ENDS IN 2022**

Chig Okonkwo was selected by the Titans in the fourth round of the 2022 NFL Draft. He was the 143rd overall pick and the 10th tight end selected in the draft. Nevertheless, he led all tight ends in his rookie class with 450 receiving yards. His 32 receptions ranked fourth within the group, while his three touchdown catches tied for the lead (Isaiah Likely and Jelani Woods).

Among rookies at all positions, Okonkwo's 450 receiving yards ranked eighth.

Most receiving yards by rookie tight ends in 2022:

			Draft Round	1			
Play	/er	Team	(Overall)	Rec	Yards	Avg	TD
1.	Chig Okonkwo	Ten	4 (143)	32	450	14.1	3
2.	Greg Dulcich	Den	3 (80)	33	411	12.5	2
3.	Cade Otton	TB	4 (106)	42	391	9.3	2
4.	Isaiah Likely	Bal	4 (139)	36	373	10.4	3
5.	Jelani Woods	Ind	3 (73)	25	312	12.5	3
6.	Daniel Bellinger	NYG	4 (112)	30	268	8.9	2
7.	Trey McBride	Ari	2 (55)	29	265	9.1	1
8.	Jake Ferguson	Dal	4 (129)	19	174	9.2	2
9.	Connor Heyward	Pit	6 (208)	12	151	12.6	1
10.	Teagan Quitoriano	Hou	5 (170)	7	113	16.1	2
	James Mitchell	Det	5 (177)	11	113	10.3	1

## FRANCHISE ROOKIE TIGHT ENDS

In 2022, **Chig Okonkwo** had one of the most productive seasons in franchise history by a rookie tight end. His 450 receiving yards established a new record for Titans/Oilers rookies at his position, while his 32 receptions tied for the third-best total among the organization's rookies at his position. The fourth-round pick from the University of Maryland also became the second Titans/Oilers rookie tight end with three or more touchdown receptions, joining **Chris Dressel**, who had four touchdown catches after entering the NFL in 1983.

Most receiving yards by a rookie tight end in franchise history:

Play	yer	Rookie Year	Receiving Yards	
1.	Chig Okonkwo	2022	450	
2.	Ben Troupe	2004	329	
3.	Chris Dressel	1983	316	
4.	Bo Scaife	2005	273	
5.	Willie Frazier	1964	227	

Most <u>receptions</u> by a rookie tight end in franchise history:

yer	Rookie Year	Receptions	
Bo Scaife	2005	37	
Ben Troupe	2004	33	
Chig Okonkwo	2022	32	
Chris Dressel	1983	32	
Erron Kinney	2000	19	
	Bo Scaife Ben Troupe Chig Okonkwo Chris Dressel	Bo Scaife         2005           Ben Troupe         2004           Chig Okonkwo         2022           Chris Dressel         1983	Bo Scaife       2005       37         Ben Troupe       2004       33         Chig Okonkwo       2022       32         Chris Dressel       1983       32

Most touchdown receptions by a rookie tight end in franchise history:

Pla	yer	Rookie Year	TD Receptions	
1.	Chris Dressel	1983	4	
2.	Chig Okonkwo	2022	3	
3.	Jonnu Smith	2017	2	
	Bo Scaife	2005	2	
	Willie Frazier	1964	2	

## **MORE TITANS TIGHT ENDS**

#### 86 - TE KEVIN RADER

#### 6-4, 250, 2nd Year, Youngstown State

- > Kevin Rader was signed from the practice squad to the 53-man roster on Oct. 4, 2022.
- ➤ Rader initially joined the Titans in 2022, signing to the practice squad on Sept. 1 and then to the 53-man roster on Sept. 22. During the 2022 season, he appeared in 14 games with two starts and ranked fourth on the team with nine special teams tackles.

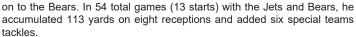


- ➤ Prior to joining the Titans, Rader appeared in seven career NFL games, all with the Pittsburgh Steelers. His totals included two receptions for eight yards and three special teams tackles.
- > In 2021, Rader registered six games played, one start and two receptions for eight yards with the Steelers.
- > After originally entering the NFL as an undrafted free agent with the Green Bay Packers in 2018, Rader spent the majority of 2019 and 2020 on the Steelers practice squad.
- > A native of Pittsburgh, Pa., Rader played 42 games for Youngstown State University, totaling 44 receptions for 601 yards and four touchdowns during his college career.

#### 88 - TE TREVON WESCO

#### 6-3, 267, 5th Year/1st with Titans, West Virginia

- > Trevon Wesco (name pronounced "tray-VON WESK-oh") was signed by the Titans as an unrestricted free agent on March 31, 2023.
- > Joined the Titans after one season with the Chicago Bears.
- > After he was selected by the New York Jets in the fourth round (121st overall) of the 2019 NFL Draft, he spent three seasons with the Jets before moving



- ➤ Prior to the 2022 season, Wesco was acquired by the Bears off waivers from the Jets. He saw action in 14 games with one start for Chicago, catching two passes for 26 yards and adding a special teams stop. He also caught a pass for a two-point conversion.
- ➤ Wesco played three seasons at West Virginia University (2016-18) after transferring from Lackawanna College (2014-15). At West Virginia, he appeared in 35 games, totaling 28 receptions for 373 yards and two touchdowns. He was a first-team All-Big 12 selection as a senior after registering 26 catches for 366 yards and a score.
- He is a native of Martinsburg, W.Va.

#### 2023 Game Notes:

- > At New Orleans (9/10), started in his Titans debut.
- > At Indianapolis (10/8), kept a drive alive with a 21-yard reception to convert a third-and-one during the team's opening possession, leading to a field goal. The catch, which was his first of the season, was his longest reception since a 23-yarder as a member of the Chicago Bears at the New York Giants on Oct. 2, 2022.

## 81 - TE JOSH WHYLE

#### 6-7, 248, Rookie, Cincinnati

- ➤ Josh Whyle (last name pronounced "WHY-lee") was selected by the Titans in the fifth round (147th overall) of the 2023 NFL Draft.
- ➤ In five seasons at Cincinnati (2018-22), Whyle appeared in 52 games with 20 starts and tallied 88 receptions for 1,062 yards with 15 touchdowns with all but two catches coming in his final three seasons. He set the Cincinnati school record for career



- touchdown receptions by a tight end (15), breaking Brent Celek's mark.
- > As a senior in 2022, he appeared in 12 games with 10 starts and collected All-AAC first-team honors. As a team captain, he hauled in 32 passes for 326 yards with three touchdowns.
- ➤ As a junior in 2021, he played in 14 games with eight starts and earned All-AAC honorable mention accolades. He finished second on the squad with six touchdowns to go along with his 332 receiving yards on 26 catches. He scored five touchdowns in four weeks from Oct. 23 to Nov. 12.
- He is a native of Cincinnati. Ohio.

#### 2023 Game Notes:

- > At New Orleans (9/10), made his NFL debut.
- > Against Cincinnati (10/1), totaled two receptions for 26 yards and a touchdown. In the second quarter, he gained 24 yards on his first career reception on a pass from Ryan Tannehill to set up a Titans touchdown on the ensuing snap. With 10 seconds remaining in the first half, he scored his first career touchdown on a two-yard toss from running back Derrick Henry.
- > At Indianapolis (10/8), logged his first career start and caught one pass for seven yards. He added a special teams tackle.
- > Against Atlanta (10/29), he was inactive with a concussion.
- > Against Indianapolis (12/3), he contributed to a touchdown drive in the third quarter with a 16-yard reception.



## **TITANS** WIDE RECEIVERS

No.	Name	Ht	Wt	Exp	College
16	Burks, Treylon	6-2	225	2	Arkansas
14	Dowell, Colton	6-3	212	R	Tennessee-Martin
10	Hopkins, DeAndre	6-1	212	11	Clemson
5	Jackson, Kearis (IR)	5-11	196	R	Georgia
12	Kinsey, Mason	5-11	200	1	Berry College
11	Moore, Chris	6-1	200	8	Cincinnati
18	Philips, Kyle	5-11	189	2	UCLA
15	Westbrook-Ikhine, Nick	6-2	211	4	Indiana

## **#16 • WR TREYLON BURKS**

#### 6-2, 225, 2nd Year, Arkansas Click for complete bio

Wide receiver Treylon Burks is in his second NFL season in 2023. He was selected by the Titans in the first round (18th overall) of the 2022 NFL Draft.

As a rookie, Burks appeared in 11 games with six starts, totaling 33 receptions for 444 yards and one touchdown. His reception total tied for third place on the team, while his yardage total tied for



third on the squad. Among NFL rookies in 2022, Burks' 444 receiving yards ranked ninth.

In three seasons (2019-21) at the University of Arkansas, Burks appeared in 32 career games with 30 starts. He totaled 146 receptions for 2,399 yards and 18 touchdowns to go along with 32 rushing attempts for 222 vards and one score. He returned 13 punts for 134 vards (10.3-vard average) and returned 11 kickoff returns for 226 yards (20.5 avg.).

At the conclusion of his collegiate career, he ranked sixth in Razorbacks history in career receptions and receiving yards, and his touchdown reception total tied for fifth all-time. He set an Arkansas record with 10 career 100-yard receiving games, including a school-record six 100yard receiving performances in his final year.

Burks earned All-SEC honors in each of his three seasons: in 2019, second-team All-SEC as a returner and All-Freshman as a receiver; secondteam All-SEC in 2020; and first-team All-SEC in 2021.

The Warren, Ark., native was drafted with the highest pick of any Arkansas player since **Darren McFadden** was taken fourth overall in 2008. and Burks was the first Arkansas wide receiver to be selected in the first round since Matt Jones was taken 21st overall by Jacksonville in 2006.

As a junior in 2021, Burks was named first-team All-SEC after totaling 66 receptions (seventh in the SEC) for 1,104 yards (fourth) and 11 touchdowns (fourth). His 92.0 receiving yards per game ranked third in the SEC behind only Jameson Williams (104.8) and Wan'Dale Robinson (102.6).

As a sophomore in 2020, he was named second-team All-SEC after contributing 51 receptions for 820 yards and seven touchdowns. His 91.1



receiving yards per game ranked third in the SEC behind only Elijah Moore (149.1) and DeVonta Smith (142.8).

#### 2023 Game Notes:

2023 Regular Season Week 16: Titans vs. Seahawks

- > At New Orleans (9/10), caught two passes for 18 yards and rushed once for nine vards.
- > Against the Los Angeles Chargers (9/17), led the offense with 76 receiving yards on three catches. He registered a career-long 70-yard catch in the second quarter, leading to a touchdown two plays later. It was the team's longest reception since a 75-yard touchdown catch by Corey Davis against Detroit on Dec. 20, 2020.
- At Cleveland (9/24), caught one pass for five yards and forced a 26-yard pass interference penalty in the second quarter.
- > Against Cincinnati (10/1), at Indianapolis (10/8) and against Baltimore (10/15), he was inactive with a knee injury.
- > Against Atlanta (10/29), returned to the lineup but did not record a catch.
- > At Pittsburgh (11/2), posted two receptions for 23 yards before leaving the game late in the fourth quarter with an injury. In the fourth quarter, he caught a 21-yard pass from Will Levis from the Titans' eight-yard line.
- > At Tampa Bay (11/12), at Jacksonville (11/19) and against Carolina (11/26), he was inactive with a concussion.
- Against Indianapolis (12/3), he returned after missing three games.
- At Miami (12/11), started and recorded a one-yard reception and a fiveyard rushing attempt.
- Against Houston (12/17), led the team with 62 receiving yards on three receptions. He hauled in a 37-yard pass in the first quarter during a touchdown drive and added a 20-yard catch later in the first quarter.

#### Burks' Career Regular Season Statistics:

Year	Team	GP	GS	Rec	Yds	Avg	Lg	TD
2022	Ten	11	6	33	444	13.5	51	1
2023	Ten	8	7	12	185	15.4	70	0
Totals		19	13	45	629	14.0	70	1

Burks' Regular Season Single-Game Highs:

Receptions - 7 at Green Bay (11/17/22)

Receiving Yards - 111 at Green Bay (11/17/22)

Long Reception - 70 vs. Los Angeles Chargers (9/17/23)

Receiving Touchdowns - 1 at Philadelphia (12/4/22)

## **#10 • WR DeANDRE HOPKINS**

6-1, 212, 11th Year/1st with Titans, Clemson Click for complete bio

Wide receiver **DeAndre Hopkins** is in his 11th NFL season and his first campaign with the Titans in 2023. He was signed by the team prior to training

Hopkins entered the league as the 27th overall pick in the 2013 NFL Draft out of Clemson and spent his first seven seasons with the Houston Texans before being traded to the Arizona Cardinals in 2020.



In his first 10 seasons, Hopkins established himself as one of the premier receivers in NFL history. During that 10-year period, he ranked first in receptions (853), first in first-down receptions (594), second in receiving yards (11,298), fourth in receiving touchdowns (71), and first in receptions of 25-plus yards (102).

From 2013 through 2022, Hopkins surpassed 100 receptions four times, had six seasons reaching 1,000 receiving yards, recorded three seasons with at least 10 touchdowns, and posted 100 or more receiving yards in a game 40 times.

He has been named to five Pro Bowls (2015, 2017-20) and received AP All-Pro honors four times—first-team All-Pro from 2017 to 2019 and second-team All-Pro in 2020.

Through 2022, he had at least one reception in all 145 career games he played during the regular season. That represents the longest active streak in the NFL at the conclusion of 2022 and the fourth-longest streak in the Super Bowl era to begin a career. Hopkins was the only NFL player to have 100-plus receptions every season between 2018-20.

During the 2022 campaign with the Cardinals, Hopkins finished with a team-high 64 receptions for 717 yards (second on the team) and three touchdowns despite being limited to nine contests. His average of 7.1 receptions per game ranked fourth in the NFL among all players. His three games with 10-plus receptions matched the second most in franchise

annals behind Larry Fitzgerald's four such performances in 2017.

At the conclusion of his tenure with the Texans (2013-19), Hopkins owned several franchise records, including franchise marks for career receiving average (13.6), receptions in a season (115 in 2018; tied Andre Johnson, 2008), receiving touchdowns in a season (13 in 2017) and receiving first downs in a season (83 in 2015). When he left Houston, he ranked second on the franchise's all-time career charts in receptions (632), receiving yards (8,602) and touchdown catches (54), trailing only **Andre Johnson** in each category.

The Central, S.C., native appeared in 39 games with 32 starts over three seasons (2010-12) at Clemson and totaled 206 receptions for 3,020 yards and 27 touchdowns. He left Clemson ranked first in school history in receiving yards, first in receiving touchdowns, first in 100-yard receiving games (12) and second in receptions. As a junior (2012), he led the team with 82 receptions for 1,405 yards and 18 touchdowns.

#### 2023 Game Notes:

- > At New Orleans (9/10), made his Titans debut and led the team with seven receptions for 65 yards, including a 16-yard catch to convert a third-and-10 in the fourth quarter. He was the first Titans player with seven receptions in a contest since Treylon Burks (seven) at Green Bay on Nov. 17, 2022
- > Against the Los Angeles Chargers (9/17), tied for the team lead with four receptions and ranked third on the squad with 40 receiving yards. In the fourth quarter, he helped set up a go-ahead touchdown with a 14-yard catch to convert a third down. In overtime, he helped set up the game-winning field goal with another 14-yard grab.
- > At Cleveland (9/24), totaled a team-best 48 receiving yards on three receptions. All three of his receptions resulted in first downs, including a 26-yarder in the second quarter.
- > Against Cincinnati (10/1), registered a team-high 63 receiving yards on four receptions. In the second quarter, he caught a 38-yard pass from Ryan Tannehill to convert a third down, leading to a Titans touchdown two plays later.
- > At Indianapolis (10/8), appeared in his 150th career game (regular season) and led the Titans with eight receptions and 140 receiving yards, averaging 17.5 yards per catch. In the third quarter, he recorded catches of 16 yards and 36 yards on consecutive plays, leading to a Titans touchdown on the following play. He hauled in a 20-yard pass later in the third quarter during a drive that ended in a field goal, and he caught a 25-yard pass in the fourth quarter. He registered his 40th career 100-yard receiving game, his first as a member of the Titans, and his first since Oct. 30, 2022 at Minnesota as a member of the Arizona Cardinals. It was the Titans' first individual 100yard receiving effort since Treylon Burks had 111 yards at Green Bay on Nov. 17, 2022, and Hopkins' 140 yards were the most by any Titans player in a game since A.J. Brown's 145 yards against the San Francisco 49ers on Dec. 23, 2021. Hopkins' eight receptions were his most in a game since a nine-catch effort against the San Francisco 49ers on Nov. 21, 2022 as a member of the Arizona Cardinals. It was the Titans' highest single-game total since A.J. Brown's 11 receptions against the 49ers on Dec. 23, 2021. Concluding the game with career totals of 879 receptions for 11,654 yards and 71 touchdowns, Hopkins recorded the fifth-highest total of receptions in



- a player's first 150 career games in NFL history. The only players to catch more passes in their first 150 games were Antonio Brown (928 receptions in 146 games), Marvin Harrison (907), Andre Johnson (900) and Julio Jones (890). He became the fourth player in NFL history with at least one catch in each of his first 150 games, joining Marvin Harrison (190 consecutive games), Keyshawn Johnson (167) and Marshall Faulk (158).
- > Against Baltimore (10/15), caught one pass for 20 yards.
- > Against Atlanta (10/29), led the team with 128 receiving yards and three touchdowns on four catches (32.0 avg.). It was his first career game with at least 100 receiving yards and three touchdown receptions. He logged his 13th career game with at least two touchdown receptions and his second career game with three touchdown receptions (Oct. 8, 2017 vs. Kansas City). It was his 41st career 100-yard receiving game and his second as a member of the Titans. In the first quarter, he caught his first touchdown as a member of the Titans on a 47-yard pass from Will Levis. It was Levis' first career touchdown pass, and Hopkins became the third player in NFL history to catch the first career touchdown pass of four different players, joining Marvin Harrison and Joey Galloway. He added a 16-yard touchdown reception in the second quarter and a 61-yard touchdown catch in the third quarter. The latter tied for the fourth-longest reception of his career.
- > At Pittsburgh (11/2), tied for the team lead with four receptions for 60 yards. He added a five-yard rushing attempt. In the first quarter, he converted a first-and-23 with a 29-yard reception. His 546 receiving yards ranked third for the franchise in its "Titans era" (1999 to present) for a player in the team's first eight games of a season, trailing only Derrick Mason's 599 yards in 2004 and Mason's 592 yards in 2003.
- ➤ At Tampa Bay (11/12), totaled three receptions for 27 yards, including a 15-yard reception on the first offensive play of the game.
- > At Jacksonville (11/19), led the team with four receptions and 59 receiving yards, including a touchdown. On the final play of the third quarter, he caught a 43-yard touchdown pass from Will Levis. He became the 40th player in NFL history with 75 or more touchdown catches.
- > Against Carolina (11/26), led the team with 49 receiving yards and tied for third on the team with three receptions, including a pair of 19-yard grabs. He had a 19-yard reception on the first offensive play of the game.
- > Against Indianapolis (12/3), led the team with five receptions and 75 yards, including a touchdown. In the second quarter, he gained 27 yards on his 900th career reception, setting up a touchdown on the ensuing play. He became the 25th player in NFL history to reach 900 career receptions. Later in the second quarter, he caught an 18-yard pass from Will Levis to become the 29th player in NFL history to reach the 12,000-yard career receiving mark. In the fourth quarter, he scored on a three-yard reception to secure his eighth career season with at least five touchdown catches. He became the fifth NFL player to record 900 receptions (903), 12,000 receiving yards (12,072) and 75 receiving touchdowns (76) within his first 11 seasons, joining Marvin Harrison, Jerry Rice, Brandon Marshall and Larry Fitzgerald. He became the 17th all-time player and the only active player to hit all three numbers within a career, regardless of number of seasons accumulated. At 31 years and 180 days old, he became the fourth-youngest player in NFL history to reach 12,000 career receiving yards, trailing only Randy Moss (30 years and 306 days), Julio Jones (30 years and 317 days) and Fitzgerald (31 years and 77 days). In his 157th career game, he tied Marshall (157) as the fifth-fastest player in NFL history to reach 900 career receptions. Only Antonio Brown (143), Harrison (149), Andre Johnson (150) and Jones (153) reached the mark in fewer games.
- > At Miami (12/11), led the team with seven receptions and 124 receiving yards, including a touchdown. He produced his 42nd career 100-yard receiving game and his third 100-yard game as a member of the Titans. It was his 20th career performance with at least seven receptions, 100 receiving yards and one touchdown reception. Late in the second quarter, he caught a 45-yard pass from Will Levis, leading to a field goal as time expired in the half. In the final two minutes of the game, he helped set up the game-winning score with a 36-yard reception. With six touchdown catches over a seven-game span, he tied Tampa Bay's Mike Evans for the second-best total in the NFL behind only Dallas' CeeDee Lamb (seven).
- ➤ Against Houston (12/17), tallied a pair of receptions for 21 total yards, including a 17-yard catch that helped lead to a field goal in the fourth quarter. He extended his active streak to 159 consecutive games with a reception—every game he has played since he entered the NFL. He surpassed Marshall Faulk (158) for the third-longest such streak to begin a career in NFL history behind only Marvin Harrison (190 consecutive games) and Keyshawn Johnson (167).

Hopkins	Hopkins' Career Regular Season Statistics:							
Year	Team	GP	GS	Rec	Yds	Avg	Lg	TD
2013	Hou	16	16	52	802	15.4	66	2
2014	Hou	16	16	76	1,210	15.9	76t	6
2015	Hou	16	16	111	1,521	13.7	61t	11
2016	Hou	16	16	78	954	12.2	51	4
2017	Hou	15	15	96	1,378	14.4	72t	13
2018	Hou	16	16	115	1,572	13.7	49t	11
2019	Hou	15	15	104	1,165	11.2	43t	7
2020	Ari	16	16	115	1,407	12.2	60	6
2021	Ari	10	10	42	572	13.6	55	8
2022	Ari	9	9	64	717	11.2	33t	3
2023	Ten	14	14	59	919	15.6	61t	6
Totals		159	159	912	12,217	13.4	76t	77

## Hopkins' Career Postseason Statistics:

Year	Team	GP	GS	Rec	Yds	Avg	Lg	TD
2015	Hou	1	1	6	69	11.5	17	0
2016	Hou	2	2	11	132	12.0	38	1
2018	Hou	1	1	5	37	7.4	13	0
2019	Hou	2	2	15	208	13.9	41	0
Playoff	Totals	6	6	37	446	12.1	41	1

#### Hopkins' Regular Season Single-Game Highs:

Receptions - 14 at San Francisco (9/13/20) Receiving Yards - 238 vs. Tennessee (11/30/14) Long Reception - 76t vs. Washington (9/7/14) Touchdowns - 3 (Twice, last vs. Atlanta, 10/29/23)

## Hopkins' Playoff Single-Game Highs:

Receptions - 9 at Kansas City (1/12/20)

Receiving Yards - 118 at Kansas City (1/12/20)

Long Reception - 41 vs. Buffalo (1/4/20)

Touchdowns - 1 vs. Oakland (1/7/17)

## **NFL LEADERS SINCE 2013**

Since entering the NFL as a first-round pick in 2013, Titans wide receiver DeAndre Hopkins ranks among the league leaders in several receiving categories.

#### Most receptions since 2013:

Play	/er	Current/Last Team	Receptions	
1.	DeAndre Hopkins	Tennessee Titans	912	
2.	Keenan Allen	Los Angeles Chargers	904	
3.	Travis Kelce	Kansas City Chiefs	899	
4.	Davante Adams	Las Vegas Raiders	853	
5.	Stefon Diggs	Buffalo Bills	794	
6.	Antonio Brown	Tampa Bay Buccaneers	777	
7.	Julio Jones	Philadelphia Eagles	775	
8.	Mike Evans	Tampa Bay Buccaneers	749	
9.	Jarvis Landry	New Orleans Saints	713	
10.	Zach Ertz	Arizona Cardinals	709	

#### Most receiving yards since 2013:

Play	/er	Current/Last Team	Receiving Yards
1.	DeAndre Hopkins	Tennessee Titans	12,217
2.	Mike Evans	Tampa Bay Buccaneers	11,502
3.	Julio Jones	Philadelphia Eagles	11,488
4.	Travis Kelce	Kansas City Chiefs	11,268
5.	Davante Adams	Las Vegas Raiders	10,605
6.	Keenan Allen	Los Angeles Chargers	10,530
7.	Antonio Brown	Tampa Bay Buccaneers	10,229
8.	Tyreek Hill	Miami Dolphins	9,882
9.	Stefon Diggs	Buffalo Bills	9,853
10.	Amari Cooper	Cleveland Browns	9,221

#### Most receiving touchdowns since 2013:

Play	er	Current/Last Team	Receiving TDs
1.	Mike Evans	Tampa Bay Buccaneers	92
	Davante Adams	Las Vegas Raiders	92
3.	DeAndre Hopkins	Tennessee Titans	77
4.	Antonio Brown	Tampa Bay Buccaneers	76
5.	Tyreek Hill	Miami Dolphins	75
6.	Travis Kelce	Kansas City Chiefs	74
7.	Stefon Diggs	Buffalo Bills	67
8.	Jimmy Graham	New Orleans Saints	64
9.	Odell Beckham	Baltimore Ravens	59
	Keenan Allen	Los Angeles Chargers	59
	Adam Thielen	Carolina Panthers	59

#### Most <u>100-yard receiving games</u> since 2013:

			100-Yard	
Play	/er	Current/Last Team	Rec Games	
1.	Julio Jones	Philadelphia Eagles	50	
2.	Antonio Brown	Tampa Bay Buccaneers	43	
3.	<b>DeAndre Hopkins</b>	Tennessee Titans	42	
4.	Davante Adams	Las Vegas Raiders	41	
5.	Keenan Allen	Los Angeles Chargers	38	
6.	Travis Kelce	Kansas City Chiefs	37	
7.	Stefon Diggs	Buffalo Bills	36	
	Mike Evans	Tampa Bay Buccaneers	36	
9.	Amari Cooper	Cleveland Browns	34	
10.	Tyreek Hill	Miami Dolphins	33	

## CONSECUTIVE GAMES WITH RECEPTION

DeAndre Hopkins has at least one reception in every game he has played during his career. He owns the longest active streak in the NFL, and he is tied for the third-longest streak to begin a career in the Super Bowl era

Most consecutive games with at least one reception, active streak:

Play	yer	Current Team	Games	
1.	<b>DeAndre Hopkins</b>	Tennessee Titans	159	
2.	Travis Kelce	Kansas City Chiefs	156	
3.	Stefon Diggs	Buffalo Bills	133	
4.	Davante Adams	Las Vegas Raiders	128	
5.	Zach Ertz	Arizona Cardinals	123	
6.	George Kittle	San Francisco 49ers	96	
7.	Evan Engram	Jacksonville Jaguars	91	
8.	Keenan Allen	Los Angeles Chargers	71	
9.	Mike Evans	Tampa Bay Buccaneers	69	
10.	Tyreek Hill	Miami Dolphins	67	
	Amari Cooper	Cleveland Browns	67	

Consecutive games with a reception to begin a career, Super Bowl era (1966-present):

Play	ver .	Position	Games	
1.	Marvin Harrison	WR	190	
2.	Keyshawn Johnson	WR	167	
3.	DeAndre Hopkins	WR	159 (active)	
4.	Marshall Faulk	RB	158	
5.	Jeremy Shockey	TE	136	
6.	Calvin Johnson	WR	135	
7.	Stefon Diggs	WR	133 (active)	
8.	Michael Crabtree	WR	120	
9.	Allen Robinson	WR	116	
10.	Randy Moss	WR	101	

\* Playoffs

## TennesseeTitans.com/Media

## PLAYERS WITH 900/12,000/75

Wide receiver **DeAndre Hopkins** is one of 17 players in NFL history to reach 900 receptions, 112,000 receiving yards and 75 touchdown catches during a career.

Players in NFL history with 900 receptions, 12,000 receiving yards and 75 touchdown catches:

Player	Games	Receptions	Yards	Rec TDs
Jerry Rice HOF	303	1,549	22,895	197
Larry Fitzgerald	263	1,432	17,492	121
Tony Gonzalez HOF	270	1,325	15,127	111
Marvin Harrison HOF	190	1,102	14,580	128
Cris Carter HOF	234	1,101	13,899	130
Tim Brown HOF	255	1,094	14,934	100
Terrell Owens HOF	219	1,078	15,934	153
Anquan Boldin	202	1,076	13,779	82
Reggie Wayne	211	1,070	14,345	82
Steve Smith Sr.	219	1,031	14,731	81
Isaac Bruce HOF	223	1,024	15,208	91
Hines Ward	217	1,000	12,083	85
Randy Moss HOF	218	982	15,292	156
Brandon Marshall	179	970	12,351	83
Andre Reed HOF	234	951	13,198	87
Antonio Brown	146	928	12,291	83
DeAndre Hopkins	159	912	12,217	77

HOF - Member of the Pro Football Hall of Fame

Among the players to accomplish the feat, Hopkins joined **Marvin Harrison**, **Jerry Rice**, **Brandon Marshall** and **Larry Fitzgerald** as the NFL's only players to reach each of the milestones—900 receptions, 12,000 receiving yards and 75 receiving touchdowns—within his first 11 seasons.

Players in NFL history with 900 receptions, 12,000 receiving yards and 75 receiving touchdowns in their first 11 seasons:

First 11 **Player Seasons** Receptions Yards Rec TDs Marvin Harrison 1996-2006 1,022 13,697 122 Jerry Rice 1985-1995 942 15,123 146 Brandon Marshall 2006-2016 941 12,061 82 DeAndre Hopkins 2013-2023 912 12.217 77 Larry Fitzgerald 2004-2014 909 12,151 89

## **QUICKEST TO 900**

On Dec. 3, 2023 against the Indianapolis Colts, DeAndre Hopkins recorded his 900th career reception in his 157th career game. He tied Brandon Marshall for the fifth-fewest games needed to reach the mark in NEI history.

Fewest games needed to reach 900 career receptions, NFL history:

Pla	yer	Games to Reach 900 Receptions
1.	Antonio Brown	143
2.	Marvin Harrison	149
3.	Andre Johnson	150
4.	Julio Jones	153
5.	DeAndre Hopkin	s 157
	Brandon Marshall	157

# HOPKINS' CAREER 100-YARD RECEIVING GAMES

Page 66

Date	Орр	W/L	Rec.	Yds.	Avg.	Lg	<u>TD</u>
11/30/14	Tennessee	W	9	238	26.4	58t	2
10/29/17	at Seattle	L	8	224	28.0	72t	1
12/15/18	at NY Jets	W	10	170	17.0	45t	2
10/8/15	Indianapolis	L	11	169	15.4	34	0
9/30/18	at Indianapolis	W	10	169	16.9	30	1
12/20/20	Philadelphia	W	9	169	18.8	45	1
10/30/22	at Minnesota	L	12	159	13.3	33	1
10/4/15	at Atlanta	L	9	157	17.4	28	0
10/7/18	Dallas	W	9	151	16.8	49	0
9/13/20	at San Francisc	o W	14	151	10.8	33	0
12/10/17	San Francisco	L	11	149	13.5	29t	2
10/18/15	at Jacksonville	W	10	148	14.8	29	2
12/30/18	Jacksonville	W	12	147	12.3	43	0
10/8/23	at Indianapoli	s L	8	140	17.5	36	0
9/27/20	Detroit	L	10	137	13.7	30	0
12/13/20	at NY Giants	W	9	136	15.1	41	0
10/11/20	at NY Jets	W	6	131	21.8	45	1
10/29/23	Atlanta	W	4	128	32.0	61t	3
11/15/20	Buffalo	w	7	127	18.1	43t	1
11/27/17	at Baltimore	L	7	125	17.9	39	0
12/11/23	at Miami	W	7	124	17.7	45	1
1/1/17	at Tennessee	L	7	123	17.6	51	0
12/8/19	Denver	L	7	120	17.1	43t	
12/15/19	at Tennessee	W	6	119	19.8	35	0
11/22/15	NY Jets	W	5	118	23.6	61t	2
1/12/20 *	at Kansas City	L	9	118	13.1	38	0
9/15/13	Tennessee	w	7	117	16.7	28	
12/27/15	at Tennessee	W	7	117	16.7	44	1
9/21/14	at NY Giants	L	6	116	19.3	49	0
11/2/14	Philadelphia	L	6	115	19.2	45	
9/18/16	Kansas City	W	7	113	16.1	35	1
11/12/17	at LA Rams	L	7	111	15.9	36	0
9/9/19	at New Orleans	L	8	111	13.9	38	2
9/16/18	at Tennessee	L	6	110	18.3	31	1
10/27/19	Oakland	W	11	109	9.9	21	0
10/20/14	at Pittsburgh	L	6	108	18.0	32	0
10/1/17	Tennessee	W	10	107	10.7	21	1
10/20/19	at Indianapolis	L	9	106	11.8	21	1
11/4/18	at Denver	W	10	105	10.5	16t	1
12/23/18	at Philadelphia	L	9	104	11.6	18	0
10/25/20	Seattle	W	10	103	10.3	35t	1
10/20/22	New Orleans	W	10	103	10.3	18	0
9/27/15	Tampa Bay	W	8	101	12.6	29	1



## **YOUNGEST TO 12,000**

On Dec. 3, 2023, **DeAndre Hopkins** had 75 yards against the Indianapolis Colts to surpass 12,000 receiving yards for his career. At 31 years, 180 days old, he became the fourth-youngest player in NFL history to reach the milestone.

Youngest players in NFL history to reach 12,000 career receiving yards:

Pla	yer	Age Reaching 12,000 Yards			
1.	Randy Moss	30 years, 306 days			
2.	Julio Jones	30 years, 317 days			
3.	Larry Fitzgerald	31 years, 77 days			
4.	DeAndre Hopkins	31 years, 180 days			

## **RECEPTIONS PER GAME IN 2022**

**DeAndre Hopkins** totaled 64 receptions for 717 yards and three touchdowns in 2022 despite being limited to nine games. His average of 7.1 receptions per game ranked fourth in the NFL among all players.

#### Most receptions per game in 2022:

					Receptions
Play	/er	Team	Games	Receptions	Per Game
1.	Cooper Kupp	LA Rams	9	75	8.3
2.	Justin Jefferson	Minnesota	17	128	7.5
3.	Ja'Marr Chase	Cincinnati	12	87	7.3
4.	DeAndre Hopkins	Arizona	9	64	7.1
5.	Tyreek Hill	Miami	17	119	7.0
6.	Chris Godwin	Tampa Bay	15	104	6.9
7.	Stefon Diggs	Buffalo	16	108	6.8
8.	Amon-Ra St. Brown	Detroit	16	106	6.6
	Keenan Allen	LA Chargers	s 10	66	6.6
10.	Travis Kelce (TE)	Kansas City	17	110	6.5



## **#15 • WR NICK WESTBROOK-IKHINE**

6-2, 211, 4th Year, Indiana Click for complete bio

Wide receiver **Nick Westbrook-Ikhine** is in his fourth NFL season in 2023. He was originally signed by the Titans as a rookie free agent on May 7, 2020.

From the beginning of 2021, his second year in the NFL, through his third year, Westbrook-Ikhine led the Titans in receiving yards (873) and touchdown catches (seven), and his 63 receptions in that time tied for first place.



In 2022, Westbrook-Ikhine appeared in all 17 games with a careerhigh 13 starts. He posted 25 catches for 397 yards and three touchdowns.

In 2021, he played in 16 games with seven starts. He ranked second on the team and set career highs with 38 receptions, 476 receiving yards and four touchdown catches, and he added three tackles on special teams. Westbrook-Ikhine was named the team's 2021 recipient of the Ed Block Courage Award.

As a rookie in 2020, he appeared in 14 games with one start and totaled three receptions for 33 yards, two special teams tackles and one reception for a two-point conversion. In one playoff game, he registered two catches for 17 yards and a special teams tackle.

A native of Lake Mary, Fla., he appeared in 52 games with 36 starts at Indiana University, where he totaled 144 receptions for 2,226 yards with 16 touchdowns over four seasons. He ranked sixth in school history in catches, seventh in yardage and touchdowns, and tied for seventh in 100-yard receiving games (six). He became the seventh Hoosier to reach 125 receptions and 2,000 yards. As a senior in 2019, he caught 42 passes for 572 yards and five touchdowns.

#### 2023 Game Notes:

- ➤ At New Orleans (9/10), ranked second on the team with four receptions and 58 receiving yards. He recorded catches of 21 and 24 yards in a span of three plays in the fourth quarter to help set up a field goal.
- ➤ Against the Los Angeles Chargers (9/17), caught three passes for 25 yards, including a four-yard touchdown with 2 minutes and 22 seconds remaining in the fourth quarter. It was his first touchdown reception of the season and his eighth career touchdown reception.
- > Against Cincinnati (10/1), led the team with five receptions and finished second on the squad with 51 receiving yards. In the second quarter, he caught a 13-yard touchdown pass from Ryan Tannehill for his ninth career touchdown catch. Later in the second quarter, he added a 22-yard reception that preceded a Titans touchdown on the following play. During the contest he reached the 1,000-yard career receiving plateau.
- > At Indianapolis (10/8), caught one pass for nine yards.
- ➤ Against Baltimore (10/15), led the offense with three receptions for 25 yards.
- Against Atlanta (10/29), hauled in a 33-yard touchdown pass from Will Levis in the fourth quarter. The play ultimately provided the winning margin in the 28-23 victory. It was his third touchdown reception of 2023 and his 10th career touchdown catch.
- > At Pittsburgh (11/2), hauled in a 23-yard pass from Will Levis in the second quarter during a touchdown drive.
- > At Tampa Bay (11/12), caught one pass for nine yards.
- > At Jacksonville (11/19), registered one catch for seven yards.
- > Against Carolina (11/26), tied for the team lead with four receptions and tied for third on the team with 41 receiving yards. He helped set up a field goal at the end of the first half with an 18-yard reception.
- > Against Indianapolis (12/3), turned a pass from Will Levis into a 28-yard gain in the fourth quarter during a touchdown drive.
- ➤ At Miami (12/11), totaled 28 yards on a pair of receptions. He helped set up the first of the team's final two touchdowns in the comeback win with a 23-yard grab. He capped the drive by scoring his second career two-point conversion on a pass from Will Levis.
- > Against Houston (12/17), caught a 33-yard pass in the first quarter to help set up a touchdown two plays later.

#### Westbrook-Ikhine's Career Regular Season Statistics:

TTCStDI	OOK IKIII		ui cci <u>i</u>	<del>tegalal</del>	000001	<u>.</u> Otatist	.00.	
Year	Team	GP	GS	Rec	Yds	Avg	Lg	TD
2020	Ten	14	1	3	33	11.0	19	0
2021	Ten	16	7	38	476	12.5	46	4
2022	Ten	17	13	25	397	15.9	63t	3
2023	Ten	14	9	28	370	13.2	33t	3
Totals		61	30	94	1276	13.6	63t	10





#### Westbrook-Ikhine's Career Postseason Statistics:

TennesseeTitans.com/Media

Year	Team	GP	GS	Rec	Yds	Avg	Lg	TD
2020	Ten	1	0	2	17	8.5	12	0
2021	Ten	1	0	0	0	-	0	0
Totals		2	0	2	17	8.5	12	0

Westbrook-Ikhine's Regular Season Single-Game Highs:

Receptions - 7 vs. Houston (11/21/21) Receiving Yards - 119 vs. Denver (11/13/22) Long Reception - 63t vs. Denver (11/13/22) Receiving Touchdowns - 2 vs. Denver (11/13/22)

#### Westbrook-Ikhine's Playoff Single-Game Highs:

Receptions - 2 vs. Baltimore (1/10/21) Receiving Yards - 17 vs. Baltimore (1/10/21) Long Reception - 12 vs. Baltimore (1/10/21)

## **MORE TITANS WIDE RECEIVERS**

#### 14 - WR COLTON DOWELL 6-3, 312, Rookie, Tennessee-Martin

➤ The Titans selected Colton Dowell with the 228th overall pick in the seventh round of the 2023 NFL Draft.

During six seasons at Tennessee-Martin, Dowell appeared in 47 games with 34 starts and recorded 177 receptions for 2,796 yards and 19 touchdowns. He established a new UT-Martin record for career receiving yardage and also registered 11 career 100-yard receiving performances.



- > He earned first-team All-OVC honors in 2020 and 2022 and secondteam All-OVC honors in 2019 and 2021.
- As a graduate in 2022, he started all 11 games for the Skyhawks at wide receiver and tallied 67 receptions for 1,036 yards and six touchdowns to lead the team to an OVC Championship. He became the fourth player in program history to eclipse 1,000 receiving yards in a season, averaging 15.5 yards per reception and 94.7 all-purpose yards per game. Within the conference, he finished in the top five in receptions (second), receiving yards (second), receiving yards per game (second) and touchdowns (fourth). Among all FCS players, he ranked ninth in receiving yards per game, 13th in receiving yards and 19th in receptions per game.
- > As a senior in 2021, he started six games for the Skyhawks before suffering a season-ending injury. His totals included 22 receptions for 398 yards and two touchdowns.
- He is a native of Lebanon, Tenn.

#### 2023 Game Notes:

- Against Cincinnati (10/1), made his NFL debut.
- ➤ Against Carolina (11/26), led the team with two special teams tackles.

#### 5 - WR KEARIS JACKSON 5-11, 196, Rookie, Georgia

- ➤ Kearis Jackson (first name pronounced "key-AIRiss") was signed by the Titans as a rookie free agent following the 2023 NFL Draft.
- > Jackson appeared in 55 games with 14 starts over five seasons at Georgia (2018-22). His career totals included 78 receptions for 1,107 yards and four touchdowns, and he also returned 35 kickoffs for 805 yards and 42 punts for 338 yards.



- As a graduate in 2022, he played in all 15 games with three starts and finished with 21 receptions for 320 yards. He also returned 18 kickoffs for 391 yards. His efforts helped the Bulldogs to a perfect 15-0 record, an SEC championship and a second consecutive national championship.
- ➤ As a senior in 2021, he played in 15 games with two starts, totaling 16 receptions for 194 yards and one touchdown to go along with 22 punt returns for 189 yards (8.6-yard average) and six kickoff returns for 116 yards. He helped the Bulldogs to an FBS championship.
- He is a native of Fort Valley, Ga.

#### 2023 Game Notes:

- At New Orleans (9/10), returned four punts for 37 yards (9.3 avg.), including a 14-yard return, in his NFL debut.
- > Placed on injured reserve on Sept. 22, 2023.

#### 12 - WR MASON KINSEY 5-10, 198, 1st Year, Berry College

- Mason Kinsey rejoined the Titans during the 2021 offseason after previously signing with the team as a rookie free agent following the 2020 NFL Draft.
- > In 2022, he spent the entire season with the Titans on the practice squad. He appeared in two games, totaling one reception for three yards and two punt returns for no yards.



- ➤ In 2021, he spent the entire season on the Titans
- practice squad. He saw action in one contest (Oct. 24 against Kansas City). ➤ He also spent time in 2020 on the New England Patriots' practice squad.
- A native of Demorest, Ga., he appeared in 43 games with 35 starts over four seasons at Berry College (2016-19). Totaled 203 receptions for 3,343 yards and 50 touchdowns, all of which rank first in program history. His career receiving yardage and touchdowns set Southern Athletic Association
- ➤ As a senior (2019), he started all 11 games and caught 65 passes for 1,221 yards and 16 touchdowns. Returned 13 kicks for 375 yards and one touchdown and returned 17 punts for 181 yards. Earned All-SAA first team recognition.

### 2023 Game Notes:

- ➤ Against Cincinnati (10/1), averaged 12.3 yards on three punt returns, including a career-long 21-yard punt return in the second quarter. It was the team's longest punt return since Robert Woods returned a punt 21 yards against Las Vegas on Sept. 25, 2022.
- Against Houston (12/17), totaled 17 yards on a career-high four punt returns.

#### 11 - WR CHRIS MOORE

## 6-1, 200, 4th Year/1st with Titans, Cincinnati

- > Chris Moore was signed by the Titans as an unrestricted free agent on April 19, 2023 after spending five seasons with the Baltimore Ravens (2016-20) and two seasons with the Houston Texans (2021-22).
- In 2022, he appeared in 16 games with seven starts for the Texans and tallied career highs in receptions (48) and receiving yards (548) to go along with two receiving scores.
- > After being selected by the Ravens in the fourth round (107th overall) of the 2016 NFL Draft, Moore recorded 47 receptions for 511 yards with four touchdowns in five seasons with the team. He also excelled on special teams with the Ravens in returning kicks, as well as in punt coverage where he scored two touchdowns, one on a block return in 2016 and one recovering a loose ball in 2017.
- ➤ Moore played four seasons at the University of Cincinnati (2012-15), where he amassed 119 receptions for 2,301 yards and 26 touchdowns in 50 games played (34 starts). He left the school as the Bearcats' all-time leader in touchdown receptions and ranked sixth in receiving yards in program

history.

> He is a native of Tampa, Fla.

#### 2023 Game Notes:

- > At New Orleans (9/10), made his Titans debut.
- > Against the Los Angeles Chargers (9/17), caught a 49-yard pass from Ryan Tannehill in the fourth quarter to help set up a touchdown six plays later. It was the third-longest reception of his career.
- > At Cleveland (9/24), totaled 41 yards on a pair of receptions, including a 33-yard catch on a pass from Ryan Tannehill late in the second quarter to convert a fourth down.
- > Against Cincinnati (10/1), caught a 44-yard pass from Ryan Tannehill in the second quarter. It was his third consecutive games with a reception of at least 33 yards.
- > At Pittsburgh (11/2), caught a 29-yard pass from Will Levis in the fourth quarter.
- At Jacksonville (11/19), led the Titans with 87 scrimmage yards, including 38 rushing yards and 49 receiving yards. His scrimmage yardage total was the third-best figure of his career. In the first quarter, he rushed for a 38-yard gain on a reverse, logging the longest rushing attempt of his career. In the fourth quarter, his 49-yard reception helped set up a Titans touchdown. It tied for his longest reception of the season and tied for the third-longest catch of his career. It was also his third reception of the season of 40-plus yards.
- > Against Carolina (11/26), appeared in his 100th NFL game (regular season) and totaled three receptions for 41 yards. He added a 21-yard kickoff return—his first kickoff return as a member of the Titans and his first since 2019 as a member of the Baltimore Ravens. In the fourth quarter, he caught a 22-yard pass from Will Levis in the fourth quarter.
- > At Miami (12/11), caught a 22-yard pass from Will Levis in the second quarter. He added a 23-yard kickoff return.
- > Against Houston (12/17), totaled 39 yards on three receptions, including a 23-yard catch to convert a third-and-10 in overtime. He added a 19-yard kickoff return.

#### 18 - WR KYLE PHILIPS 5-11, 189, 2nd Year, UCLA

- > The Titans selected Kyle Philips with the 163rd overall pick in the fifth round of the 2022 NFL Draft.
- ➤ As a rookie in 2022, Philips appeared in four games before ending the campaign on injured reserve. He totaled eight receptions for 78 yards and five punt returns for 62 yards (12.4 avg.).
- > Started 23 of his 34 games during a four-year career at UCLA, where he totaled 163 receptions for
- 1,821 yards and 17 touchdowns. He added 25 punt returns for 496 yards (19.8 avg.) with two touchdowns.
- > He registered at least one reception in 32 of his 34 college games, including a streak of 29 straight games to end his career.
- > At the end of his UCLA career, he ranked fourth on the school's all-time career receptions list. He was the first Bruin to lead the team in receptions in three straight seasons since Craig Bragg from 2001 to 2004.
- > As a junior in 2021, he led the Bruins in receptions (59), receiving yards (739) and receiving touchdowns (10). He also led the team in punt returns (nine) and punt return average (22.6).
- > As a redshirt freshman in 2019, he posted a career-high 60 receptions for 681 yards and five touchdowns.
- He is a native of San Marcos, Calif.

#### 2023 Game Notes:

- > Placed on injured reserve on Aug. 31, 2023.
- > Activated from injured reserve on Oct. 7, 2023.
- > At Indianapolis (10/8), saw his first action of the season after spending the first four games on injured reserve. He gained 12 yards in the first quarter on his only punt return.
- > Against Atlanta (10/29), caught three passes for 24 yards.
- > At Pittsburgh (11/2), tied for the team lead with four receptions and led the team with 68 receiving yards. His yardage total established a new career high. In the final minute of the first half, he recorded catches of 24 and 21 yards on consecutive plays to help set up a field goal.
- > At Tampa Bay (11/12), led the team in receiving yards for the second consecutive week, catching three passes for 61 yards. He hauled in passes from Will Levis of 29 and 23 yards in the fourth quarter.
- > At Jacksonville (11/19), caught one pass for 10 yards.



## TITANS OFFENSIVE LINEMEN

#### ENTERS

No.	Name	Ht	Wt	Exp	College
55	Brewer, Aaron	6-1	295	4	Texas State
62	Levin, Corey	6-4	307	5	Chattanooga

#### **GUARDS**

No.	Name	Ht	Wt	Exp	College
60	Brunskill, Daniel	6-5	300	5	San Diego State
75	Radunz, Dillon	6-6	301	3	North Dakota State
77	Skoronski, Peter	6-4	313	R	Northwestern
72	Throckmorton Calvin	6-5	311	3	Oregon

#### **TACKLES**

17.0	TILLO				
No.	Name	Ht	Wt	Exp	College
71	Dillard, Andre	6-5	315	5	Washington State
79	Duncan, Jaelyn	6-6	306	R	Maryland
66	Hubbard, Chris (IR)	6-4	295	10	Alabama-Birmingham
78	Petit-Frere, Nicholas (IR	) 6-5	316	2	Ohio State

## #55 • OL AARON BREWER

6-1, 295, 4th Year, Texas State Click for complete bio

**Aaron Brewer** is in his fourth NFL season in 2023. He was signed by the Titans as an undrafted free agent on May 7, 2020.

In 2022, Brewer played in every game and started every game for the first time in his career. He started 15 contests at left guard and two games at center, and he helped running back **Derrick Henry** finish second in the NFL with 1,538 rushing yards.



In 2021, he appeared in 12 games with a career-high five starts, including three starts at right guard and two starts at left guard.

As a rookie in 2020, he appeared in 12 games with one start at left guard (Nov. 22 at Baltimore) before landing on reserve/COVID-19 for the postseason.

The Dallas, Texas, native appeared in 48 games with 47 consecutive starts in four seasons at Texas State. During his college career, he started at least five games at every position on the offensive line. He totaled eight starts at left tackle, seven starts at left guard, 15 starts at center, five starts at right guard and 12 starts at right tackle.

As a senior, he started all 12 contests at right tackle and earned All-Sun Belt second-team recognition. He was the highest-graded offensive lineman in the Sun Belt Conference (82.8) by Pro Football Focus, surrendering just three combined sacks and hits in 496 snaps in pass protection.

Brewer's Career Regular Season Games Played/Games Started:

Year	ream	GP	GS	Starts by Position	
2020	Ten	12	1	LG-1	
2021	Ten	12	5	LG-2, RG-3	
2022	Ten	17	17	LG-15, C-2	
2023	Ten	14	14	C-14	
NFL To	tals	55	37	LG-18, RG-3, C-16	

#### Brewer's Career Postseason Games Played/Games Started:

Year	Team	GP	GS	Starts by Position
2020	Ten	0	0	-
2021	Ten	1	0	
Playof	f Totals	1	0	

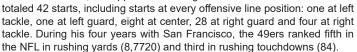
## #60 • OL DANIEL BRUNSKILL

6-5, 300, 5th Year/1st with Titans, San Diego State Click for complete bio

TennesseeTitans.com/Media

**Daniel Brunskill** is in his fifth NFL season and his first campaign with the Titans in 2023. He was signed as an unrestricted free agent on March 20, 2023.

Brunskill joined the Titans after spending four seasons (2019-22) with the San Francisco 49ers. In San Francisco, he appeared in 61 games and



Brunskill also arrived in Tennessee with nine games of postseason experience, including a Super Bowl appearance during the 2019 season.

In 2022, Brunskill played in 14 contests with one start at left guard and one start at right guard. He contributed to an offense that ranked fifth in the league in total yards and sixth in scoring.

In 2021, he recorded a career-high 17 starts, all at right guard.

In 2017, Brunskill entered the NFL as an undrafted college free agent with the Atlanta Falcons. He spent two years on Atlanta's practice squad before signing with San Francisco in 2019.

The Valley Center, Calif., native played four seasons at San Diego State University (2013-16), where he appeared in 54 games with 32 starts. He switched from tight end to offensive line prior to his senior season and finished his college career with 15 receptions for 143 yards and three touchdowns.

Brunskill's Career Regular Season Games Played/Games Started:

Year	Team	GP	GS	Starts by Position
2019	SF	14	7	RT-4, RG-2, LT-1
2020	SF	16	16	RG-8, C-8
2021	SF	17	17	RG-17
2022	SF	14	2	RG-1, LG-1
2023	Ten	13	13	RG-13
NFL To	tals	74	55	RG-41, C-8, RT-4, LG-1, LT-1

 ${\bf Brunskill's~Career~\underline{Postseason}~Games~Played/Games~Started:}$ 

Year	Team	GP	GS	Starts by Position	
2019	SF	3	0	-	
2021	SF	3	3	RG-3	
2022	SF	3	0		
Playoff	Totals	9	3	RG-3	

## **#71 • OL ANDRE DILLARD**

6-5, 315, 5th Year/1st with Titans, Washington State Click for complete bio

**Andre Dillard** is in his fifth NFL season and his first campaign with the Titans in 2023. He was signed as an unrestricted free agent on March 20, 2023.

Dillard joined the Titans after spending four seasons (2019-22) with the Philadelphia Eagles. In Philadelphia, he played in 43 games with nine starts,

including eight starts at left tackle and one start at right tackle.

In 2022, he appeared in 12 games and added three games played during the postseason. He was part of a team that won the NFC and advanced to Super Bowl LVII.

In 2021, the Eagles led the NFL in rushing offense (159.7 yards/game). Dillard recorded 15 games played and five starts.

As a rookie in 2019, Dillard played in every game and notched four starts—three at left tackle and one at right tackle.

The Eagles selected Dillard in the first round (22nd overall) of the 2019 NFL Draft following his career at Washington State, where he earned All-America honors as a senior after allowing one sack in 722 pass-blocking snaps. He played 42 games during his college career, including 39 starts at left tackle to end his college career for the Cougars.

He is a native of Woodinville, Wash.



#### Dillard's Career Regular Season Games Played/Games Started:

<u>Year</u>	Team	GP	GS	Starts by Position	_
2019	Phi	16	4	LT-3, RT-1	
2020	Phi	0	0		
2021	Phi	15	5	LT-5	
2022	Phi	12	0		
2023	Ten	13	8	LT-8	_
NEL TO	tale	56	17	1 T 16 DT 1	

#### Dillard's Career Postseason Games Played/Games Started:

Year	leam	GP	GS	Starts by Position
2019	Phi	1	0	-
2021	Phi	1	0	
2022	Phi	3	0	
Plavoff	Totals	5	0	

## **#78 • OL NICHOLAS PETIT-FRERE**

6-5, 316, 2nd Year, Ohio State Click for complete bio

**Nicholas Petit-Frere** (pronounced "puh-TEET FRAIR") is in his second NFL season in 2023. He was selected by the Titans with the 69th overall pick in the third round of the 2022 NFL Draft.

As a rookie, Petit-Frere started 16 games at right tackle. He joined **Michael Roos** (2005), **Chance Warmack** (2013) and **Jack Conklin** (2016)

as the only offensive linemen in the franchise's "Titans era" (1999–present) to start at least 16 games as a rookie. Petit-Frere helped running back **Derrick Henry** rush for 1,538 yards, which ranked second in the NFL.

In four seasons at Ohio State, Petit-Frere saw action in 35 career games with 20 starts. He was a member of three consecutive Big Ten Conference championship teams (2018-20) and was a part of two Ohio State teams that qualified for the College Football Playoffs (2019-2020).

As a junior in 2021, he was named first team All-Big Ten by both the coaches and media after starting all 12 games at left tackle, helping Ohio State lead the nation in total offense and scoring offense. He added first-team All-American honors by the Football Writers Association of America and CBS Sports.

As a sophomore in 2020, he received second-team All-Big Ten honors after starting seven games at right tackle for the eighth-ranked rushing attack in the country. He was an Academic All-Big Ten selection.

Petit-Frere is a native of Tampa, Fla.

#### 2023 Notes:

> Placed on injured reserve on Nov. 11, 2023.

#### Petit-Frere's Career Regular Season Games Played/Games Started:

Year	Team	GP	GS	Starts by Position	
2022	Ten	16	16	RT-16	
2023	Ten	3	2	RT-1, LT-1	
NFL To	otals	19	18	RT-17, LT-1	

## **#77 • OL PETER SKORONSKI**

6-4, 313, Rookie, Northwestern Click for complete bio

**Peter Skoronski** was selected by the Titans with the 11th overall pick in the first round of the 2023 NFL Draft.

During a three-year career at Northwestern University, Skoronski started all 33 games at left tackle without missing a game. He earned second-

team All-Big Ten honors as a freshman and first-team recognition in each of the next two seasons. He became the first offensive

lineman in program history to earn two All-Big Ten first-team awards. While he was a three-year starter at left tackle, he possesses the versatility to move inside to guard.

As a junior in 2022, he was named the Rimington-Pace Big Ten Offensive Lineman of the Year—the first ever by a Northwestern lineman—after starting all 12 games at left tackle. He was the first player in school history to become a unanimous first-team All-American and was named first-team All-Big Ten by coaches and media. He finished as a finalist for the



2022 Outland Trophy, recognizing nation's best college interior lineman on both offense and defense.

When the Titans drafted Skoronski, he became Northwestern's highest draft selection since guard Chris Hinton went to Denver with the fourth pick in 1983, and he was the 11th player in program history to be picked in the first round.

His grandfather, Bob Skoronski Sr., was a left tackle for the Green Bay Packers, playing nine total seasons with the franchise. He was a permanent offensive captain for the Packers under Vince Lombardi and played on five NFL championship teams. In 1976, he was inducted into the Packers Hall of Fame. Bob Skoronski Jr., Peter's father, was an All-Ivy League football player at Yale.

Peter Skoronski attended Maine South High School in Park Ridge, III.

#### Skoronski's 2023/Career Regular Season Games Played/Games Started:

Year	Team	GP	GS	Starts by Position	
2023	Ten	11	11	LG-11	

#### Skoronski's College Games Played/Games Started:

Year	Team	GP	GS	Starts by Position
2020	Northwestern	9	9	LT-9
2021	Northwestern	12	12	LT-12
2022	Northwestern	12	12	LT-12
Playoff Totals		33	33	I T-33

## MORE TITANS OFFENSIVE LINEMEN

#### 79 - OL JAELYN DUNCAN 6-6, 306, Rookie, Maryland

- > Jaelyn Duncan was selected by the Tennessee Titans in the sixth round (186th overall) of the 2023 NFL Draft.
- In five seasons at Maryland (2018-22), Duncan appeared in 42 games with 39 starts. A four-year starter on the offensive line, he won the starting left tackle position one game into his redshirt freshman campaign and went on to earn All-Big Ten honorable mention three times during his career (2020-22).

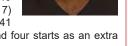


- As a senior in 2022, he played and started in 12 games at left tackle. He blocked for a Maryland passing offense that ranked third in the Big Ten in 2022 by averaging 259.8 yards per game through the air. Following the season, he was named honorable mention All-Big Ten and selected to participate in the Reese's Senior Bowl.
- As a junior in 2021, Duncan appeared in all 13 games with 11 starts at left tackle. He was part of an offense that set a program record for most passing yards in a season with 3,960, protecting quarterback Taulia Tagovailoa, who broke program records in passing yards (3,860), passing touchdowns (26), completions (328), completion percentage (69.2%) and 300-yard passing games (seven). Duncan was named honorable mention All-Big Ten.
- Duncan is a native of New Carrollton, Md.

#### 66 - OL CHRIS HUBBARD

#### 6-4, 295, 10th Year/1st with Titans, Alabama-Birmingham

- > Chris Hubbard was signed by the Titans as a free agent on July 28, 2023.
- > Hubbard entered the NFL as an undrafted rookie free agent with the Steelers in 2013. Over the next nine seasons, he played in 85 total games with 49 starts during his time with the Steelers (2013-17) and Cleveland Browns (2018-22). He recorded 41



starts at right tackle, four starts at right guard and four starts as an extra tight end.

- In 2022, he played in four games with one start for the Browns.
- In 2019, Hubbard started 13 games at right tackle with the Browns.
- ➤ In 2018, he started a career-high 16 games in his first year in Cleveland.
- > During his college career at Alabama-Birmingham, he appeared in 40 games and notched 29 starts.
- > A native of Columbus, Ga., Hubbard's uncle is former NFL player Brentson Buckner, currently the defensive line coach for the Jacksonville
- > He is a native of Columbus, Ga.

#### 2023 Notes:

Placed on injured reserve on Nov. 25, 2023.

#### 62 - C/G COREY LEVIN 6-4, 307, 5th year, Chattanooga

- Corey Levin was claimed by the Titans off waivers from the New York Jets on Sept. 1, 2021, rejoining the team that selected him in the sixth round (217th overall) of the 2017 NFL Draft. After spending the first four games of 2021 on the practice squad, he was signed to the 53-man roster on Oct. 8.
- In 2022, he appeared in all 17 games, including starts at center in the final three games of the season.
- ➤ In 2021, he appeared in 12 games as a reserve.
- He played in 16 games during his previous stint with the Titans (2017-18) before spending time with Denver and Chicago in 2019 and New England in 2020. He signed with the Jets during the 2021 offseason and was there through the 2021 preseason.
- In 2018, he appeared in all 16 games for the Titans with one start (Oct. 21 vs. the Chargers in London).
- > As a rookie in 2017, Levin spent the entire season on the 53-man roster but did not see game action. He was inactive 14 times and did not play in two other contests.
- > A native of Dacula, Ga., he appeared in 52 career games with 51 starts at Chattanooga, 45 of which were consecutive. He developed versatility over his four-year collegiate career, making starts at left guard, and both tackle spots.

#### 75 - OL DILLON RADUNZ 6-6, 301, 3rd Year, North Dakota State

- > The Titans selected Dillon Radunz with the 53rd overall pick in the second round of the 2021 NFL Draft.
- ➤ In 2022, he appeared in 11 games, including four starts. He started two games at left guard and two games at right guard. His season came to an end on Dec. 21 when he was placed on injured reserve.
- > As a rookie in 2021, he appeared in 12 games with one start at left tackle.
- > A native of Becker, Minn., Radunz declared for the NFL Draft after North Dakota State's lone fall game his senior season, choosing to forego the Bisons' spring football schedule.
- > He started 32 collegiate games at NDSU and was a member of four Missouri Valley Football Conference championship teams and three NCAA Division I football national championships.
- In 2020, he made his 32nd consecutive and final start at left tackle for the Bison in the Oct. 3 season opener against Central Arkansas and helped the Bison rush for 276 yards in the 39-28 victory.
- As a junior in 2019, he started all 16 games at left tackle. In 12 regular season games, he played 682 snaps with 63 knockdowns and zero sacks allowed. NDSU rushed for a school-record 4,601 yards.
- He is a native of Becker, Minn.

#### 72 - OL CALVIN THROCKMORTON 6-5, 311, 3rd Year, Oregon

- > Claimed off waivers from the Carolina Panthers on Nov. 15, 2023.
- > Prior to joining the Titans, played in 40 total games for the New Orleans Saints (2021-22) and Carolina Panthers (2023).
- > Started seven games for the Panthers in 2023: four at right guard and three at left guard.
- > Originally signed by Saints as a free agent rookie
- in 2020. He spent his entire rookie season on New Orleans' practice squad before playing in 31 games with 20 starts from 2021-22.
- Played collegiately at Oregon, where he made 52 consecutive starts for the Ducks at every offensive line position except left guard.
- > Native of Bellevue, Wash.









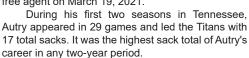
No.	Name	Ht	Wt	Exp	College
96	Autry, Denico	6-5	285	10	Mississippi State
97	Bohanna, Quinton	6-4	360	3	Kentucky
91	Brown, Shakel (IR)	6-3	295	R	Troy
91	Coburn, Keondre	6-2	332	R	Texas
94	Johnson, Jaleel	6-3	316	7	Iowa
69	McLendon Jr., TK	6-4	275	R	Eastern Kentucky
95	Peko, Kyle (IR)	6-1	305	5	Oregon State
98	Simmons, Jeffery	6-4	305	5	Mississippi State

## **#96 • DL DENICO AUTRY**

6-5, 285, 10th Year, Mississippi State Click for complete bio

TennesseeTitans.com/Media

Defensive lineman **Denico Autry** is in his 10th NFL season and his third season with the Titans in 2023. He was signed by the Titans as an unrestricted free agent on March 19, 2021.



Although injuries limited him to 12 games in 2022 (eight starts), he led the defense with eight sacks and a career-high 45 quarterback pressures. He also tallied 27 tackles, eight tackles for loss, four passes defensed, two forced fumbles and a blocked extra point.

Autry has been one of the NFL's best in blocking opponent kicks and punts. From 2014 to 2022, he recorded a league-high total of 10 blocks, including three field goals, six extra points and one punt. He blocked an extra point in 2022

In 2021, Autry appeared in all 17 games with 11 starts and finished second on the team with nine sacks. His sack total tied his career high, matching the nine sacks he had in 2018 as a member of the Indianapolis Colts. He added 32 tackles, 44 quarterback pressures, 10 tackles for loss and six passes defensed.

After entering the NFL as a rookie free agent with the Oakland Raiders in 2014, Autry played four seasons with the Raiders (2014-17) and then three seasons with the Indianapolis Colts (2018-20). During that time he appeared in 96 games with 56 starts and amassed 200 tackles, 30.5 sacks, 53 quarterback hits, 17 passes defensed, three forced fumbles and three fumble recoveries.

In 2020, Autry collected 33 tackles, 7.5 sacks, 10 quarterback pressures and nine tackles for loss in 14 games with the Colts. His 13 starts were the second-highest total of his career (14 in 2019).

In 2018, Autry led the Colts with a career-best nine sacks in his first season in Indianapolis. He also posted career highs with 13 tackles for loss and two forced fumbles.

The Albemarle, N.C., native played in 26 games (23 starts) in two seasons at Mississippi State University, totaling 73 tackles, 16 tackles for loss, six sacks and three forced fumbles. He spent his first two collegiate seasons at East Mississippi Community College where he was an NJCAA All-American and national champion.

#### 2023 Game Notes:

- > At New Orleans (9/10), totaled 1.5 sacks, five total tackles and six quarterback pressures. He registered his 14th career game with at least 1.5 sacks and his third career game with at least 1.5 sacks and five tackles. He split a seven-yard sack of Derek Carr with Arden Key in the second quarter and added a seven-yard solo sack later in the second quarter.
- ➤ Against the Los Angeles Chargers (9/17), notched five tackles, including a sack, and added two quarterback pressures. He ended the Chargers' first drive with a sack on third down, dropping Justin Herbert for a seven-yard loss. It was the 50th sack of Autry's 10-year NFL career, and it gave him 2.5 sacks in 2023. He became the 33rd NFL player to reach 50 sacks since he entered the NFL in 2014 and the 25th active player to do so. ➤ At Cleveland (9/24), totaled two tackles, one sack, three quarterback

- pressures and a forced fumble. In the second quarter, he was credited with a forced fumble and a 16-yard sack of Deshaun Watson. He notched his sixth career forced fumble (second in 2023). It was his third consecutive game with at least one sack, which tied for the second-longest such streak of his career.
- > Against Cincinnati (10/1), contributed four tackles, a half sack and two quarterback pressures.
- > At Indianapolis (10/8), tied for the team lead with three quarterback pressures and added two tackles.
- ➤ Against Baltimore (10/15), blocked an extra point attempt by Justin Tucker in the second quarter to notch his NFL-leading 11th total blocked kick since entering the NFL in 2014, including seven blocks on extra points, three on field goals and one on a punt. His blocked extra point was the team's first blocked kick since Autry blocked an extra point attempt at Green Bay on Nov. 17, 2022. He added four tackles, including a tackle for loss, and two quarterback pressures.
- > Against Atlanta (10/29), totaled four tackles, one sack, three quarterback pressures and a team-high two passes defensed. In the second quarter, he sacked Desmond Ridder for a 10-yard loss to secure his sixth career season and his fourth consecutive season with at least five sacks.
- > At Pittsburgh (11/2), tallied three tackles, one quarterback pressure and one pass defensed.
- > At Tampa Bay (11/12), registered three tackles, including a sack, and led the team with five quarterback pressures. In the second quarter, he dropped Baker Mayfield for a one-yard loss. He secured his sixth career season and his fifth consecutive season with at least six sacks.
- > At Jacksonville (11/19), registered a tackle for loss and tied for the team lead with three quarterback pressures.
- ➤ Against Carolina (11/26), led the team with two sacks and seven quarterback pressures and tied for the team lead with three tackles for loss. He registered his 11th career game with at least two sacks, including four such performances since joining the Titans in 2021. He helped stop Carolina's first drive with an eight-yard tackle for loss on third down against running back Miles Sanders. In the third quarter, he helped end a Carolina drive with a nine-yard sack of Bryce Young on third down. In the fourth quarter, he added an eight-yard sack for his eighth sack of 2023. In doing so, he became the franchise's first player since Jevon Kearse (1999 to 2001) to record eight or more sacks in three consecutive seasons.
- > Against Indianapolis (12/3), totaled four tackles, one sack, five quarterback pressures, one pass defensed and one forced fumble. He recorded his fifth career strip-sack (second of 2023) in the second quarter. With the Colts at Tennessee's five-yard line, he knocked the ball out of the hands of Gardner Minshew II, and Elijah Molden recovered for the Titans. He was credited with his seventh career forced fumble and his second forced fumble in 2023. With his ninth sack of 2023, he tied his career high, first set in 2018 and later matched in 2021.
- ➤ At Miami (12/11), totaled two tackles, four quarterback pressures and a blocked field goal. In the second quarter, he blocked a field goal attempt by Jason Sanders to register his fourth career blocked field goal and his 12th career block on field goals, punts (one) and extra points (seven). His 12 blocks were the most in the NFL since he entered the league in 2014, and the next-closest total was five blocks by Rasheem Green, Henry Anderson, Margus Hunt and Ra'shede Hageman (tied). He became one of two players in 2023 to have two blocked kicks, along with Chicago's Rasheem Green (extra point and field goal).



➤ Against Houston (12/17), registered four tackles, including a team-high two sacks, and tied for the team lead with four quarterback pressures. He produced his 12th career game with two or more sacks, including his fifth-such performance since joining the Titans in 2021. In the fourth quarter, he ended a Houston drive with a nine-yard sack of Case Keenum on third down. In overtime, he ended another drive with a 10-yard sack of Keenum on third down. He recorded his 10th and 11th sacks of the season to set a career high, eclipsing the nine sacks he recorded in 2018 and 2021. In doing so, he joined Jevon Kearse (14.5 sacks in 1999; 11.5 in 2000), Kyle Vanden Bosch (12.5 in 2005; 12 in 2007), Jason Babin (12.5 in 2010) and Harold Landry III (12 in 2021) as the only members of the team in its "Titans era" (since 1999) to record at least 11 sacks in a season. Autry also registered the team's 11th double-digit sack season in its "Titans era" (1999—present) and the first since Harold Landry III in 2021 (12).

#### Autry's Career Regular Season Statistics:

Year	Team	GP	GS	Tackle	Sack	QBP	TFL	Int	PD	FF	FR
2014	Oak	10	0	13	0.0	1	3	0	0	0	0
2015	Oak	14	8	29	3.0	7	6	0	4	0	0
2017	Oak	16	3	35	5.0	9	9	0	7	0	0
2018	Ind	12	11	37	9.0	11	13	0	1	2	1
2019	Ind	14	14	32	3.5	11	4	0	4	1	0
2020	Ind	14	13	33	7.5	10	9	0	0	0	0
2021	Ten	17	11	32	9.0	44	10	0	6	0	0
2022	Ten	12	8	27	8.0	45	8	0	4	2	0
2023	Ten	14	12	44	11.0	50	12	0	4	2	0
<b>Totals</b>		139	87	319	58.5	192	80	0	33	7	3

#### Autry's Career Postseason Statistics:

Year	Team	GP	GS	<u>Tackle</u>	Sack	QBP	TFL	Int	PD	FF	<u>FR</u>
2016	Oak	1	0	3	0.0	0	2	0	1	0	0
2018	Ind	2	2	4	1.0	3	2	0	0	0	0
2020	Ind	1	1	4	1.5	2	1	0	0	1	0
2021	Ten	1	1	3	1.5	2	0	0	1	0	0
Totals		1	1	3	1.5	2	0	0	1	0	0

#### Autry's Regular Season Single-Game Highs:

Tackles - 9 vs. Houston (9/30/18)

Sacks - 3 at Jacksonville (12/2/18)

Forced Fumbles - 2 at Jacksonville (12/2/18)

Fumble Recovery - 1 (Three times, last vs. Miami, 11/25/18) Pass Defensed - 2 (Four times, last vs. Atlanta, 10/29/23)

Tackles for Loss - 4 vs. Houston (9/30/18)

#### Autry's Playoff Single-Game Highs:

Tackles - 4 (Three times, last at Buffalo, 1/9/21)

Sacks - 1.5 (Twice, last vs. Cincinnati, 1/22/22)

Forced Fumbles - 1 at Buffalo (1/9/21)

Passes Defensed - 1 (Twice, last vs. Cincinnati, 1/22/22) Tackles for Loss - 2 (Twice, last at Kansas City, 1/12/19)

#### **MOST TOTAL BLOCKS FROM 2014-2023**

Since entering the NFL in 2014, **Denico Autry** has recorded a total of 12 blocks, getting a hand on seven extra point attempts, four field goals and one punt. Autry leads the NFL in total blocks during that time.

Autry has blocked at least one kick in each of his first three seasons in Tennessee: a blocked field goal against Miami on Jan. 2, 2022; a blocked extra point at Green Bay on Nov. 17, 2022; a blocked extra point against Baltimore on Oct. 15, 2023; and a blocked field goal at Miami on Dec. 11, 2023.

## Most total blocked field goals, extra points and punts, 2014 to 2023:

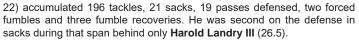
			Block	ed		
Pla	yer	FG	PAT	Punt	Total	
1.	Denico Autry	4	7	1	12	
2.	Rasheem Green	3	2	0	5	
	Henry Anderson	3	1	1	5	
	Margus Hunt	2	3	0	5	
	Ra'Shede Hageman	1	4	0	5	
6.	William Gholston	2	2	0	4	
	Vincent Taylor	3	1	0	4	
	Shelby Harris	4	0	0	4	
	Cory Littleton	0	0	4	4	
	Derek Barnett	2	2	0	4	
	Miles Killebrew	0	0	4	4	

#### **#98 • DT JEFFERY SIMMONS**

6-4, 305, 5th Year, Mississippi State Click for complete bio

Defensive lineman **Jeffery Simmons** is in his fifth NFL season in 2023. He was selected by the Titans in the first round (19th overall) of the 2019 NFL Draft.

During his first four seasons, Simmons appeared in 56 games with 54 starts and earned two Pro Bowl berths. The two-time team captain (2021-



In 2022, Simmons appeared in 15 games and anchored a unit that ranked first in the NFL in rushing defense (76.9 opponent rushing yards per game). En route to his second consecutive Pro Bowl appearance, he totaled 53 tackles, 7.5 sacks, 43 quarterback pressures, nine tackles for loss, one forced fumble and a career-high seven passes defensed, which tied for the fourth-best mark among all NFL defensive linemen. Simmons and Arizona's **J.J. Watt** were the NFL's only players in 2022 with at least seven sacks and seven passes defensed.

Before the start of the 2021 season, Simmons was named a team captain for the first time in his career, and he went on to become one of six players on the roster to start all 17 games. He was named to his first career Pro Bowl and added Associated Press second-team All-Pro honors after setting career highs in several categories, including sacks (8.5), tackles (54), quarterback pressures (58), tackles for loss (12) and passes defensed (six). He led the squad in pressures and placed third in sacks. Among all defensive tackles in the NFL, his 8.5 sacks ranked sixth. In the divisional playoffs, he set a franchise postseason record with three sacks.

In 2020, Simmons appeared and started in 15 games. With three defensive fumble recoveries, he tied **Chase Young** for the most in the NFL in 2020 and was the first Titans defender with three fumble recoveries in a season since 2005, when linebacker **Brad Kassell** accomplished the feat. Simmons ranked second on the team with 19 quarterback pressures and added 49 tackles, three sacks, three tackles for loss, five passes defensed and one forced fumble. In the franchise's "Titans era" (since 1999), he became the first player to post at least three fumble recoveries, three sacks and five passes defensed in the same season. He also had three tackles and a tackle for loss in one playoff contest.

Simmons began his rookie season on the non-football injury list due to a knee injury he suffered during training in February 2019. He missed the first six games of the season before joining the 53-man roster in Week 7.



His rookie totals included 40 tackles, two sacks, two tackles for loss, 14 quarterback pressures and one pass defensed in nine games (seven starts). He added four tackles, three quarterback pressures and a fumble recovery in three playoff contests.

During a three-year career as a defensive tackle at Mississippi State, Simmons appeared in 38 contests with 28 starts. He finished his career ranked sixth in school history with 32.5 tackles for loss. He also tied for sixth in MSU annals with five forced fumbles and tied for fourth with three blocked kicks. His totals also included 163 tackles, seven sacks, seven passes defensed and two defensive touchdowns.

He was a first-team All-SEC selection as a sophomore and junior and was one of two players in the nation to be named a Bednarik Award Semifinalist in both 2017 and 2018.

As a junior in 2018, Simmons was named second-team All-American after totaling 63 tackles, 17 tackles for loss and two sacks. His 17 tackles for loss led the team, ranked fourth in the SEC and were the third-most in single-season school history.

During his sophomore season (2017), he set a career high with five sacks and added 12 tackles for loss. With three total blocked kicks and punts, he became the first SEC player since 2004 to lead the nation in the category

Simmons is a native of Macon, Miss.

TennesseeTitans.com/Media

#### 2023 Game Notes:

- > At New Orleans (9/10), totaled five tackles, one sack, two tackles for loss and three quarterback pressures. He recorded his first sack of the season in the second quarter, dropping Derek Carr for a three-yard loss. It was his third consecutive Week 1 game with at least one sack.
- ➤ Against the Los Angeles Chargers (9/17), credited with five tackles, including a sack, and also tied for the team lead with four quarterback pressures. In the third quarter, he ended a Chargers drive with a nine-yard sack on third down. It marked the first time in his career he posted at least one sack in Week 1 and Week 2.
- > At Cleveland (9/24), led the team with four quarterback pressures and added a pair of tackles.
- > Against Cincinnati (10/1), totaled two tackles, including a half sack, and led the team with five quarterback pressures. In the second quarter, he helped end a Bengals drive by combining with Denico Autry for an eightyard sack of Joe Burrow. He recorded at least a half sack in three of the team's first four games of the season.
- > At Indianapolis (10/8), tied for the team lead with three quarterback pressures and added three tackles.
- > Against Baltimore (10/15), tallied two tackles and two quarterback pressures
- > Against Atlanta (10/29), tied for the team high with two sacks, led the team with six quarterback pressures, and added six total tackles and one forced fumble. In the first quarter, he dropped Desmond Ridder for a 10-yard sack. In the second quarter, he forced a turnover on his second career strip-sack. He stripped the ball from Ridder, and Azeez Al-Shaair recovered for the Titans, leading to a Titans touchdown on the ensuing drive. Simmons became the 11th Titans/Oilers player to reach 25 career sacks since individual sacks became an official NFL statistic in 1982.
- > At Pittsburgh (11/2), posted seven tackles, one quarterback pressure and one tackle for loss. He also entered the game on offense and served as a blocker on Derrick Henry's two-yard touchdown run in the second quarter.
- > At Tampa Bay (11/12), tallied four tackles, two quarterback pressures and one pass defensed.
- ➤ At Jacksonville (11/19), tallied two tackles, a tackle for loss and two quarterback pressures on defense. He also lined up on the offensive side of the ball and scored a touchdown on the first reception of his career—a two-yard touchdown reception on a pass from Will Levis in the fourth quarter. He became the Titans' first primarily-defensive player with a touchdown reception since safety Dane Cruikshank's touchdown catch on a fake punt against the Houston Texans on Sept. 16, 2018. Simmons also became the NFL's first defensive lineman with a touchdown reception since Miami's Christian Wilkins against the New York Jets on Dec. 19, 2021. He also served as a lead back on offense for Derrick Henry's fourth-and-one conversion on a five-yard run in the second quarter. Also in the second quarter, he helped stall a Jaguars drive with a one-yard tackle for loss on Travis Etienne on third-and-one.
- ➤ Against Carolina (11/26), accumulated five tackles, one sack, three tackles for loss and one fumble recovery. It was the first game of his career in which he reached all of those numbers, and he became the first NFL player to do so in 2023. The most recent was the New York Giants' Kayvon Thibodeaux at Washington on Dec. 18, 2022. His three tackles for loss tied his career high, matching his output at the Los Angeles Rams on



Nov. 7, 2021. In the second quarter, he recorded a takeaway, recovering a fumble by Bryce Young to set up a Titans touchdown on the ensuing drive. It was Simmons' fourth career fumble recovery and his first in 2023. In the third quarter, he sacked Bryce Young for a seven-yard loss to secure his third consecutive season with at least five sacks. He also notched five quarterback pressures in the contest.

- > Against Indianapolis (12/3), posted two tackles and one quarterback pressure before exiting in the third quarter with an injury.
- > At Miami (12/11) and against Houston (12/17), he was inactive with a knee injury.

#### Simmons' Career Regular Season Statistics:

Year	GP	GS	Tackle	Sack	QBP	TFL	Int	PD	FF	<u>FR</u>
2019	9	7	40	2.0	14	2	0	1	0	0
2020	15	15	49	3.0	20	3	0	5	1	3
2021	17	17	54	8.5	58	12	0	6	0	0
2022	15	15	53	7.5	43	9	0	7	1	0
2023	12	12	44	5.5	38	11	0	1	1	1
Totals	68	66	240	26.5	173	37	0	20	3	4

#### Simmons' Career Postseason Statistics:

Year	GP	GS	Tackle	Sack	QBP	TFL	Int	PD	FF	FR
2019	3	0	4	0.0	3	0	0	0	0	1
2020	1	1	3	0.0	0	1	0	0	0	0
2021	1	1	8	3.0	3	3	0	0	0	0
Totals	5	2	15	3.0	6	4	0	0	0	1

#### Simmons' Regular Season Single-Game Highs:

Tackles - 7 vs. Cleveland (12/6/20)

Sacks - 3 at Los Angeles Rams (11/7/21)

Forced Fumbles - 1 (Twice, last vs. N.Y. Giants, 9/11/22)

Fumble Recoveries - 1 (Four times, last vs. Carolina, 11/26/23)

#### Simmons' Playoff Single-Game Highs:

Tackles - 8 vs. Cincinnati (1/22/22)

Sacks - 3 vs. Cincinnati (1/22/22)

Forced Fumbles - 1 (Twice, last vs. N.Y. Giants, 9/11/22)

Fumble Recoveries - 1 at Baltimore (1/11/20)

#### 2021-22 TACKLES, SACKS & PASSES DEFENSED

**Jeffery Simmons** earned his first two Pro Bowl berths in 2021 and 2022. Over those two seasons, he was one of only four NFL players with at least 100 total tackles, 15 sacks and 10 passes defensed. The rest of the group included **Maxx Crosby, Cameron Heyward** and **T.J. Watt.** Simmons and Heyward were the only interior defensive linemen in the league to accomplish the feat.

NFL players with a minimum of 100 tackles, 15 sacks and 10 passes defensed from 2021 to 2022:

		Total		Passes	
Player	Team	Tackles	Sacks	Defensed	_
Jeffery Simmons	Tennessee	107	16.0	13	
Maxx Crosby	Las Vegas	144	20.5	11	
Cameron Heyward	Pittsburgh	163	20.5	13	
T.J. Watt	Pittsburgh	103	28.0	12	



#### **MORE TITANS DEFENSIVE LINEMEN**

#### 97 - DL QUINTON BOHANNA 6-4, 360, 3rd Year, Kentucky

- Signed to the Titans active roster from the Lions' practice squad on Dec. 13, 2023.
- Played in three games with two starts with the Lions in 2023, recording six tackles, including two tackles for loss
- Spent his first two seasons with the Cowboys (2021-22), playing 27 games with one start (2021). Tallied 29 tackles and one tackle for loss with Dallas.
- > Originally drafted by the Cowboys in the sixth round (192nd overall) of the 2021 NFL Draft.
- ➤ Played in 45 games with 31 starts at the University of Kentucky (2017-20), where he totaled 57 tackles, nine tackles for loss, two sacks, one forced fumble and one pass defensed. Earned second team All-SEC honors as a
- > Native of Memphis, Tenn.

#### 2023 Game Notes:

Against Houston (12/17), started in his first game with the Titans and totaled two tackles.

## 91 - DL KEONDRE COBURN

#### 6-2, 332, Rookie, Texas

- Signed to the Titans active roster from the Chiefs' practice squad on Dec. 13, 2023.
- Originally drafted by the Chiefs in the sixth round (193rd overall) of the 2023 NFL Draft.
- Saw action as a reserve in one game with the Chiefs and recorded a tackle for loss.
- > Played in 51 career games with 45 starts at the University of Texas and was named second-team

All-Big 12 by the league's coaches and the Associated Press in 2022.

Native of Houston, Texas.

#### 2023 Game Notes:

Against Houston (12/17), registered one tackle and one guarterback pressure in his Titans debut.

#### 94 - DT JALEEL JOHNSON 6-3, 316, 7th Year, Iowa

> Jaleel Johnson was re-signed to the practice squad on Sept. 20, 2023 after initially spending time with the Titans during the 2023 offseason and training camp. He was promoted to the 53-man

roster on Oct. 28, 2023. Prior to 2023, he spent a total of six NFL seasons

with the Minnesota Vikings (2017-20), Houston Texans (2021-22) and Atlanta Falcons (2022). In 74

career games during that time, he logged 21 starts, 125 tackles, 6.5 sacks, 11 tackles for loss, one forced fumble and two fumble recoveries.

- In 2022, he split the season between Atlanta (six games) and Houston (three games, one start). He totaled 15 tackles, one sack and one fumble recovery.
- In 2020, Johnson started all 16 games for the Vikings and totaled 44 tackles, 1.5 sacks and three tackles for loss.
- > The Brooklyn, N.Y., native entered the NFL as a fourth-round selection by the Vikings in the 2017 NFL Draft from the University of Iowa, where he earned first-team All-Big 10 honors as a senior. During his Hawkeye career, he tallied 112 tackles and 13 sacks in 47 games.

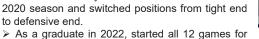
#### 2023 Game Notes:

> At Miami (12/11), forced a turnover in the first quarter to help prevent a Dolphins score, stripping the ball from quarterback Tua Tagovailoa. The ball was recovered by teammate T.K. McLendon at Tennessee's sevenyard line. Johnson was credited with his second career forced fumble (first of 2023) and increased his career total to 7.5 sacks (first of 2023). He totaled two tackles in the contest.



#### 69 - DE TK McLENDON JR. 6-4, 275, Rookie, Eastern Kentucky

- > TK McLendon Jr. was signed by the Titans as a rookie free agent on May 12, 2023.
- In two seasons at Eastern Kentucky (2021-22), he appeared in 21 games with 15 starts. He transferred to Eastern Kentucky from Louisiana State after the 2020 season and switched positions from tight end



Eastern Kentucky and led the team with 11.5 tackles for loss and six sacks. He added 58 tackles, two pass breakups, one forced fumble and one fumble recovery. He was an All-ASUN selection.

- ➤ He appeared in three games over two seasons at Louisiana State (2019-20).
- > Prior to attending Louisiana State, he was a tight end at Copiah-Lincoln Community College (2017-18), where he appeared in 18 games over two years and recorded eight receptions for 106 yards and two touchdowns.
- > He is a native of Soperton, Ga.

#### 2023 Game Notes:

- ➤ At Tampa Bay (11/12), registered two tackles in his NFL debut.
- > Against Carolina (11/26), registered his first career start and recorded
- > At Miami (12/11), recorded his first career takeaway, recovering a fumble by Tua Tagovailoa at Tennessee's seven-yard line in the first quarter.

#### 95 - DT KYLE PEKO

#### 6-1, 305, 5th Year, Oregon State

- > Kyle Peko (last name pronounced "PECK-oh") rejoined the Titans as a free agent on August 14, 2023.
- > Prior to rejoining the Titans in 2023, Peko appeared in 29 career NFL games with three starts, totaling two sacks, 34 tackles and one forced fumble.
- > Most recently, he played in eight games for the Raiders in 2022 after spending time with the Denver

Broncos (2016-18, 2019-20), Buffalo Bills (2018-19), Indianapolis Colts (2019) and Titans (2021).

- In 2022, he notched 11 tackles in eight games for the Raiders.
- In 2021, Peko appeared in eight games for the Titans, making three starts. He finished the year with 10 tackles and two sacks. He also recorded a half sack in the Titans' postseason game.
- > He initially signed with Denver as an undrafted free agent in 2016.
- In one season at Oregon State, Peko started 12 games and was named Pac-12 All-Conference Honorable Mention. In that season, he was the top tackler among defensive lineman (45), recorded 4.5 tackles for loss, and blocked two kicks.
- A native of La Habra, Calif., he is the cousin of NFL players Domata Peko (Bengals, 2006-20) and Siitupe Peko (Colts, 2001-06).

- > At Tampa Bay (11/12), tied a career high with four tackles.
- > At Miami (12/11), registered two tackles and two quarterback pressures prior to leaving the game in the third quarter with a calf injury.
- Placed on injured reserve on Dec. 13, 2023.







No.	Name	Ht	Wt	Exp	College
2	Al-Shaair, Azeez	6-2	228	5	Florida Atlantic
45	Campbell, Chance (IR)	6-2	232	2	Mississippi
50	Gibbens, Jack	6-3	242	1	Minnesota
57	Gifford, Luke	6-3	243	5	Nebraska
52	Jones, Joe (IR)	6-0	240	7	Northwestern
41	Reese IV, Otis	6-3	214	R	Mississippi

#### #2 • LB AZEEZ AL-SHAAIR

6-2, 228, 5th Year/1st with Titans, Florida Atlantic Click for complete bio

TennesseeTitans.com/Media

Linebacker **Azeez Al-Shaair** (name pronounced "uh-ZEEZ al-SHY-er") is in his fifth NFL season and his first campaign with the Titans in 2023. He was signed as an unrestricted free agent on March 20, 2023.



Prior to joining the Titans, Al-Shaair played 56 games with 31 starts in four seasons (2019-22) with

the San Francisco 49ers. He totaled 199 tackles, two sacks, 11 tackles for loss, two interceptions, seven passes defensed, two forced fumbles and three fumble recoveries.

In 2022, he appeared in 12 games with nine starts. San Francisco boasted the league's top-ranked defense, allowing only 300.6 yards and 16.2 points per game, both of which led the NFL.

In 2021, he set career marks with 13 starts, 103 tackles, two fumble recoveries and two sacks. He matched career highs with one interception and one forced fumble.

The Tampa, Fla., native entered the NFL in 2019 as undrafted college free agent from Florida Atlantic. During college, he was a four-year starter and recorded 397 tackles, 32.5 tackles for loss, 7.5 sacks, two forced fumbles and one interception. He earned all-conference honors following his junior season.

#### 2023 Game Notes:

- > At New Orleans (9/10), started and was credited with six tackles in his Titans debut.
- > Against the Los Angeles Chargers (9/17), tied for second place on the defense with eight tackles.
- > At Cleveland (9/24), tied for third on the defense with nine total tackles, including a sack and two tackles for loss. In the first quarter, he recorded his first sack of the season, dropping Deshaun Watson for a two-yard loss. It was his third career sack.
- > Against Cincinnati (10/1), finished second on the defense with nine tackles, including a tackle for loss. He added a team-high two passes defensed and two quarterback pressures.
- ➤ At Indianapolis (10/8), led the defense and tied his career high with 15 tackles. The only previous time he reached the 15-tackle mark was as a member of the San Francisco 49ers at Seattle on Dec. 5, 2021. He became the first Titans defender to record 15 tackles in a game (press box tally) since Jayon Brown registered 15 total stops against the Jacksonville Jaguars on Nov. 24, 2019.
- ➤ Against Baltimore (10/15), led the defense and tied his career high with 15 tackles for the second consecutive week. He became the first Titans defender to record 15 tackles in back-to-back games (press box tackle statistics) since at least the beginning of the 2000 season, and he became the NFL's first player in 2023 to accomplish the feat. He added a quarterback pressure against the Ravens.
- ➤ Against Atlanta (10/29), led the defense with 11 tackles and added a fumble recovery and a quarterback pressure. He recorded a takeaway in the second quarter, pouncing on the ball after a Desmond Ridder fumble. It was his first fumble recovery of 2023 and his fourth career fumble recovery. The turnover led to a Titans touchdown on the ensuing drive.
- > At Pittsburgh (11/2), led the team in tackles for the fourth consecutive week. He totaled 10 tackles and added a pass defensed.
- > At Tampa Bay (11/12), ranked third on the defense with six tackles.

- > At Jacksonville (11/19), totaled five tackles.
- > Against Carolina (11/26), tied for second on the defense with eight tackles to reach the 100-tackle mark on the season (102) for the second time in his career (102 tackles in 2021).
- > Against Indianapolis (12/3), finished second on the team with 12 tackles and tied for the team lead with one sack. He increased his season total to 114 tackles to establish a new career high, eclipsing the 102 tackles he had as a member of the San Francisco 49ers in 2021. He was credited with a sack of Gardner Minshew II when he dropped the quarterback for no gain in the second quarter. He notched his second sack of the season to tie his career high and improve his career total to four sacks.
- > At Miami (12/11), led the team with 10 tackles and added a quarterback pressure. It was his fifth game of the season in which he led the team in tackles, and he logged his sixth double-digit tackle performance of the season.
- > Against Houston (12/17), led the team with 13 tackles, and his two tackles for loss tied for the team lead. He added a quarterback pressure. It was his sixth game of the season in which he led the team in tackles and his seventh double-digit tackle performance of the season.

#### Al-Shaair's Career Regular Season Statistics:

Year	Team	GP	GS	<u>Tackle</u>	Sack	QBP	TFL	Int	PD	FF	FR
2019	SF	15	4	11	0.0	0	0	0	0	0	0
2020	SF	16	5	34	0.0	1	1	1	2	1	0
2021	SF	13	13	102	2.0	5	9	1	5	1	2
2022	SF	12	9	44	0.0	3	1	0	0	0	1
2023	Ten	14	14	137	2.0	10	6	0	4	0	1
Totals		70	45	328	4.0	19	17	2	11	2	4

#### Al-Shaair's Career Postseason Statistics:

Year	Team	GP	GS	Tackle	Sack	QBP	TFL	Int	PD	FF	FR
2021	SF	3	1	13	0.0	2	0	0	0	0	0
2022	SF	3	3	12	0.0	0	0	0	0	0	0
Totals		6	4	25	0.0	2	0	0	0	0	0

#### Al-Shaair's Regular Season Single-Game Highs:

Tackles - 15 (Three times, last vs. Baltimore, 10/15/23)

Sacks - 1 (Four times, last vs. Indianapolis, 12/3/23)

Tackle For Loss - 3 at Cincinnati (12/12/21)

Interceptions - 1 (Twice, last vs. Minnesota, 11/28/21)

Passes Defensed - 2 (Twice, last vs. Cincinnati, 10/1/23)

Forced Fumbles - 1 (Twice, last at Seattle, 12/5/21)

Fumble Recoveries - 1 (Four times, last vs. Atlanta, 10/29/23)

#### Al-Shaair's Playoff Single-Game Highs:

Tackles - 7 vs. Dallas (1/22/23)

#### **2023 NFL TACKLE LEADERS**

Linebacker **Azeez Al-Shaair** currently ranks among the top 10 tacklers in the NFL in his first season with the Titans. His total is also a career high.

#### Most total tackles in 2023:

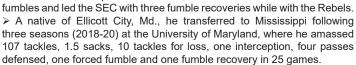
Play	ver	Team	Total	Solo	Asst
1.	Zaire Franklin	Indianapolis Colts	149	88	61
2.	Foyesade Oluokun	Jacksonville Jaguars	148	98	50
3.	Roquan Smith	Baltimore Ravens	142	79	63
4.	Alex Singleton	Denver Broncos	139	83	56
5.	Azeez Al-Shaair	Tennessee Titans	137	71	66
6.	T.J. Edwards	Chicago Bears	135	76	59
7.	Bobby Wagner	Seattle Seahawks	132	72	60
8.	C.J. Mosley	New York Jets	131	72	59
9.	Ernest Jones	Los Angeles Rams	125	63	62
10.	Bobby Okereke	New York Giants	122	77	45

## MORE TITANS INSIDE LINEBACKERS

#### 45 - LB CHANCE CAMPBELL 6-2, 232, 2nd Year, Mississippi

TennesseeTitans.com/Media

- > The Titans selected Chance Campbell in the sixth round (219th overall) of the 2022 NFL Draft.
- In 2022, he spent his entire rookie season on injured reserve.
- In one season at Mississippi (2021), Campbell started all 13 games and led the team with 109 tackles. He added six sacks, 11 quarterback pressures, 12.5 tackles for loss, two passes defensed, three forced



As a junior in 2020, he saw action in five games and made four starts for the Terrapins, leading the squad with 43 tackles. He earned All-Big Ten honorable mention.

#### 2023 Game Notes:

- > At Cleveland (9/24), made his NFL debut. He totaled two tackles on defense and one tackle on special teams.
- Placed on injured reserve on Nov. 15, 2023.

#### 50 - LB JACK GIBBENS

#### 6-3, 242, 2nd Year, Minnesota

- > Jack Gibbens was originally signed by the Titans as an undrafted free agent on May 13, 2022. He rejoined the team on the practice squad on Sept. 12 after being waived in the final roster cutdown.
- ➤ As a rookie in 2022, he appeared in five games with two starts. His totals included 27 tackles, one interception and one special teams tackle.
- > Prior to reaching the NFL, he appeared in 13 games with 13 starts in one season at Minnesota (2021), totaling 92 tackles, 4.5 tackles for loss, three passes defensed and one forced fumble.
- > Transferred to Minnesota after playing four seasons at Abilene Christian (2017-20) where he saw action in 39 games and recorded 257 tackles, 22 tackles for loss, seven sacks, five interceptions, 11 passes defensed, one forced fumble, three fumble recoveries and one blocked kick.
- Gibbens is a native of Bulverde, Texas.

#### 2023 Game Notes:

- > At New Orleans (9/10), started and ranked third on the defense with seven tackles, including a tackle for loss.
- > At Cleveland (9/24), started and posted seven tackles, two quarterback pressures and one special teams tackle.
- Against Cincinnati (10/1), led the team and tied his career high with 10 tackles. He added a pass defensed.
- > At Indianapolis (10/8), finished second on the team and matched his career high with 10 tackles.
- ➤ Against Baltimore (10/15), registered nine tackles and a quarterback pressure.
- > Against Atlanta (10/29), totaled five tackles, including a sack. In the second quarter, he registered his first career sack, dropping Desmond Ridder for a nine-yard loss.
- > At Pittsburgh (11/2), posted six tackles.
- Against Indianapolis (12/3), led the team with a career-high 13 tackles and added a pass defensed and a quarterback pressure.
- Against Houston (12/17), tied for second on the team with eight tackles, including a tackle for loss.



#### 57 - LB LUKE GIFFORD

#### 6-3, 243, 5th Year/1st with Titans, Nebraska

- > Luke Gifford was signed by the Titans as an unrestricted free agent on March 20, 2023.
- > Gifford joined the Titans after playing four years (2019-22) with the Dallas Cowbovs as a standout special teams player. He totaled 40 tackles on defense and 30 special teams stops in 46 games.
- In 2022, he led the Cowboys with 12 special teams tackles and forced a fumble.
- In both 2021 and 2020, he was second on the team in special teams tackles with a combined 12 stops and a blocked punt.
- ➤ He played four seasons at Nebraska (2015-18), appearing in 29 games with 19 starts and totaling 109 tackles, seven sacks, 19 tackles for loss and three interceptions.
- As a senior captain, he tallied 62 tackles, 13 tackles for loss, 5.5 sacks, two interceptions and a forced fumble in 12 games, earning All-Big Ten honorable mention. His 5.5 sacks were the most by a Cornhusker linebacker since 2005
- > He is a native of Lincoln, Neb.

#### 2023 Game Notes:

- > At New Orleans (9/10), saw action on special teams in his Titans debut.
- > At Cleveland (9/24), recorded his first career start, opening the game at outside linebacker. He led the team with two special teams tackles.

#### 52 - LB JOE JONES 6-0, 240, 7th Year, Northwestern

- > Re-signed with the Titans as a free agent on Oct. 24, 2023.
- > Prior to 2023, played in 73 career games and tallied 47 special teams tackles.
- > Jones spent the 2021 and 2022 seasons with the Titans, where he played in 24 games and led the team in special teams tackles in 2022, good for second-highest in the league.
- > Before joining the Titans, Jones spent four seasons (2017-20) with Denver.
- > Jones originally signed with the Cowboys as a rookie free agent in 2017. He has also spent with the Chargers, Seahawks and Buccaneers.
- > Appeared in 27 games at Northwestern (2013-16), where he totaled 70 tackles, three sacks, two passes defensed and one fumble recovery as a Wildcat
- A native of Plano, III., Jones' father, Joseph, was a hurdler at Penn State.

#### 2023 Game Notes:

Placed on injured reserve on Dec. 11, 2023.

#### 41 - LB OTIS REESE IV 6-3, 214, Rookie, Mississippi

- > Otis Reese IV was signed by the Titans as a rookie free agent on May 12, 2023.
- In three seasons at Mississippi (2020-22), he played in 29 games with 27 starts and recorded 198 tackles, 10 tackles for loss, 4.5 sacks, two interceptions, eight passes defensed, one forced fumble and one fumble recovery.
- > As a graduate in 2022, he started all 11 games
- and finished second on the team with 84 total tackles, including eight tackles for loss. He added three sacks, one interception, one fumble recovery and four passes defensed.
- > He transferred to Mississippi from Georgia following the 2019 season. At Georgia, he saw action in 25 games with one start over two seasons (2018-19) and recorded 16 tackles.
- > He is a native of Leesburg, Ga.

#### 2023 Game Notes:

> At New Orleans (9/10), recorded a special teams tackle in his NFL







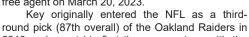
No.	Name	Ht	Wt	Exp	College
51	Gipson, Trevis	6-4	263	4	Tulsa
49	Key, Arden	6-5	240	6	Louisiana State
58	Landry III, Harold	6-2	252	6	Boston College
42	Murphy, Caleb	6-3	254	R	Ferris State
99	Weaver, Rashad	6-4	259	3	Pittsburgh

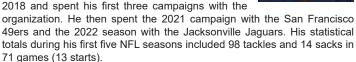
#### #49 • OLB ARDEN KEY

6-5, 240, 6th Year/1st with Titans, Louisiana State Click for complete bio

TennesseeTitans.com/Media

Outside linebacker **Arden Key** is in his sixth NFL season and his first campaign with the Titans in 2023. He was signed by the Titans as an unrestricted free agent on March 20, 2023.





In 2022, Key played 17 games with three starts for the Jaguars and totaled 27 tackles, 4.5 sacks, 38 quarterback pressures, five tackles for loss and a fumble recovery. His 38 pressures ranked second for the Jaguars, and over the last five weeks of the season, he posted 25 pressures, which ranked second in the league behind Nick Bosa over that time frame. He was a key figure in helping the Jaguars win the AFC South and advance to the divisional round of the playoffs.

In 2021, Key notched a career-best 6.5 sacks to go along with 22 tackles and 25 quarterback pressures in his lone season with the 49ers.

During a three-year career at Louisiana State University, Key totaled 21 sacks and 26.5 tackles for loss. As a sophomore, he earned all-conference honors, while setting the school record for sacks in a season (12.0).

He is a native of Atlanta, Ga.

#### 2023 Game Notes:

- > At New Orleans (9/10), made his Titans debut and tied for the team lead with 1.5 sacks. He also led the team with a career-high 11 quarterback pressures, the most by any NFL player in Week 1 through Sunday, Sept. 10. He tied his career high in sacks, equaling his previous high of 1.5 sacks against Dallas as a member of the Jacksonville Jaguars on Dec. 18, 2022. In the second quarter, he tallied his first sack of the season, dropping Derek Carr for a six-yard loss. Later in the second quarter he shared a seven-yard sack with Denico Autry later in the second quarter. His totals also included four total tackles, which tied his career high, and one pass defensed.
- > Against the Los Angeles Chargers (9/17), tied for the team lead with four quarterback pressures.
- $\succ$  At Cleveland (9/24), tallied three tackles and three quarterback pressures.
- Against Cincinnati (10/1), sacked Joe Burrow for a 10-yard loss in the fourth quarter. He also totaled two quarterback pressures.
- > At Indianapolis (10/8), posted two tackles and two quarterback pressures.
- > Against Baltimore (10/15), led the defense with four quarterback pressures.
- ➤ Against Atlanta (10/29), registered two tackles and four quarterback pressures.
- > At Pittsburgh (11/2), registered two tackles and one quarterback pressure.
- > At Jacksonville (11/19), posted three tackles and tied for the team lead with three quarterback pressures.
- > Against Carolina (11/26), totaled two tackles, four quarterback pressures, one sack and one forced fumble. In the second quarter, he recorded a strip-sack of Bryce Young to force a turnover. It was his first career forced fumble and his first career strip-sack. The ball was recovered

by defensive tackle Jeffery Simmons to set up a Titans touchdown on the ensuing drive.

- > Against Indianapolis (12/3), teamed with Harold Landry III for a nineyard sack of Gardner Minshew II in the fourth quarter. The sack was on third down to force a Colts field goal. He also contributed five quarterback pressures.
- ➤ At Miami (12/11), posted two tackles, including a sack, and tied for the team lead with six quarterback pressures. In the second quarter, he recorded a five-yard sack of Tua Tagovailoa. He secured his second career season with at least five sacks (6.5 in 2021).
- > Against Houston (12/17), tied for the team lead with four quarterback pressures.

#### Key's Career Regular Season Statistics:

Year	Team	GP	GS	Tackle	Sack	QBP	TFL	Int	PD	FF	FR
2018	Oak	16	10	30	1.0	13	4	0	0	0	0
2019	Oak	7	0	4	2.0	14	2	0	0	0	0
2020	LV	14	0	15	0.0	28	2	0	2	0	0
2021	SF	17	0	22	6.5	25	5	0	1	0	0
2022	Jax	17	3	27	4.5	38	5	0	2	0	1
2023	Ten	14	6	22	5.0	53	3	0	1	1	0
NFL To	otals	85	19	120	19.0	171	21	0	6	1	1

#### Key's Career Postseason Statistics:

Year	Team	GP	GS	Tackle	Sack	QBP	TFL	Int	PD	FF	FR
2021	SF	3	0	2	0.0	3	0	0	0	0	0
2022	Jax	2	0	2	0.0	2	0	0	1	0	0
Plavo	ff Totals	5	0	4	0.0	5	0	0	1	0	0

#### Key's Regular Season Single-Game Highs:

Tackles - 4 (Four times, last at New Orleans, 9/10/23)

Sacks - 1.5 (Two times, last at New Orleans, 9/10/23)

Quarterback Pressures - 11 at New Orleans (9/10/23)


Forced Fumbles - 1 vs. Carolina (11/26/23)

Fumble Recovery - 1 at Tennessee 12/11/22)

Passes Defensed - 1 (Six times, last at New Orleans, 9/10/23)

#### Key's Playoff Single-Game Highs:

Tackles - 1 (Four times, last at Kansas City, 1/21/23)
Passes Defensed - 1 vs. L.A. Chargers (1/14/23)



#### #58 • OLB HAROLD LANDRY III

6-2, 252, 6th Year, Boston College Click for complete bio

TennesseeTitans.com/Media

Outside linebacker **Harold Landry III** is in his sixth NFL season in 2023. He was selected by the Titans in the second round (41st overall) of the 2018 NFL Draft after the Titans traded up 16 spots in the second round (57 to 41) in order to take the former Boston College standout.



Landry was placed on injured reserve on Sept. 2, 2022, ending his fifth NFL season before Week 1.

From the start of his rookie campaign through 2021, Landry's 31 total sacks led the Titans. Other than **Jevon Kearse** (37), Landry produced the highest sack total by a Titans/Oilers player in his first four NFL seasons since individual sacks became an official NFL statistic in 1982.

From 2018 to 2021, Landry joined Pittsburgh's **Cameron Heyward** as the NFL's only players to be credited with at least 250 tackles (press box statistics), 30 sacks and two interceptions.

In 2021, Landry was named to his first Pro Bowl after starting all 17 games. He registered his third consecutive season to start every contest, extending his streaks to 64 consecutive games played and 52 consecutive starts. At the conclusion of 2021, his starting streak was the sixth-longest active streak in the NFL among all defensive players.

Landry's 12 sacks in 2021 led the Titans, ranked 10th in the NFL and established a career high. He became the first Titans player to record double-digit sacks in a season since **Brian Orakpo** (10.5) in 2016 and the first Titans player with 12 sacks in a season since **Jason Babin** (12.5) in 2010. Landry tied for second on the squad with 75 tackles, ranked second with a career-high 49 quarterback pressures, led the team with 14 tackles for loss, and added a forced fumble. He joined **Micah Parsons**, **Aaron Donald** and Heyward as the only NFL players in 2021 to post at least 75 tackles and 10 sacks.

Then, in the team's 2021 divisional playoff contest, he recorded 1.5 sacks. He improved his postseason career total to 4.5 sacks, becoming the organization's first player with at least four career postseason sacks since individual sacks became an official statistic in 1982.

In 2020, Landry recorded 16 starts for the second consecutive season. He led the team with 5.5 sacks, a then-career-high 32 quarterback pressures and a then-career-high 10 tackles for loss. He totaled 69 tackles and added one interception and a career-high five passes defensed. In one playoff contest, he led the team with 10 tackles and two sacks.

Landry started all 16 games in 2019 and led the Titans with nine sacks. His 28 quarterback pressures ranked second, and he added 81 tackles, four tackles for loss, one pass defensed, one forced fumble and two fumble recoveries. He also started all three postseason games and registered a sack and a team-high eight quarterback pressures.

As a rookie in 2018, he played in 15 games with three starts. His 4.5 sacks tied for third place on the team, and he also tied for second on the defense with 18 quarterback pressures.

In 46 career games playing defensive end for Boston College, Landry totaled 160 tackles, 26 sacks, 47.5 tackles for loss, seven passes defensed, 10 forced fumbles, one fumble recovery and one interception. His 26 career sacks were exceeded in school history by only **Mathias Kiwanuka** (37.5 from 2002-05).

As a senior in 2017, Landry played and started eight games before a season-ending ankle injury ended his year. He finished second on the team with five sacks and totaled 38 tackles, 8.5 tackles for loss and two passes defensed.

In 2016, Landry set the school's single-season record with 16.5 sacks, which led the nation. He added seven forced fumbles, which also led the country, while his 22 tackles for loss ranked fifth nationally and ranked second all-time for the Eagles. His numerous honors included Walter Camp second-team All-America, AP second-team All-America and second-team All-ACC by the Atlantic Coast Sports Media Association and the league's head coaches.

He is a native of Spring Lake, N.C.

#### 2023 Game Notes:

- > At New Orleans (9/10), made his first appearance in the regular season since 2021 and recorded one tackle and four quarterback pressures. He missed the entire 2022 campaign due to injury.
- > Against the Los Angeles Chargers (9/17), posted three tackles, including a sack. In the final minute of the fourth quarter, he dropped Justin

Herbert for an eight-yard sack on third down. It forced the Chargers to attempt a game-tying field goal to extend the game to overtime, when the Titans would win the game. Landry notched his 32nd career sack and his first sack since missing the 2022 campaign due to injury. He added three quarterback pressures against the Chargers.

- > At Cleveland (9/24), registered two tackles.
- > Against Cincinnati (10/1), posted two tackles and one quarterback pressure.
- > At Indianapolis (10/8), credited with four tackles.
- > Against Baltimore (10/15), tallied five tackles, including a sack and two tackles for loss. In the third quarter, he ended a Baltimore drive with a two-yard sack of Lamar Jackson on third down.
- ➤ Against Atlanta (10/29), tied for the team lead with two sacks and added five tackles and five quarterback pressures. In the first quarter, he helped stall a Falcons drive with a three-yard sack of Desmond Ridder on third down. In the fourth quarter, he sacked Taylor Heinicke for an eight-yard loss. He matched his career high and registered his fourth career game with two sacks. The last time he accomplished the feat was against Buffalo on Oct. 18, 2021.
- > At Pittsburgh (11/2), led the defense with two quarterback pressures and added a tackle.
- > At Tampa Bay (11/12), led the defense and set a career high with nine tackles, including a sack, and totaled three quarterback pressures. He helped end a Tampa Bay drive in the fourth quarter with a seven-yard sack of Baker Mayfield on third down. The play gave him four sacks in a fourgame span.
- > At Jacksonville (11/19), tied for second on the team with six total tackles and tied for the team lead with three quarterback pressures.
- > Against Carolina (11/26), tallied three tackles and one quarterback pressure.
- ➤ Against Indianapolis (12/3), led the defense with eight quarterback pressures and ranked third on the squad with eight tackles. In the fourth quarter, he teamed with Arden Key for a nine-yard sack of Gardner Minshew II. The sack was on third down to force a Colts field goal.
- > At Miami (12/11), named AFC Defensive Player of the Week after leading the team and establishing a new career high with three sacks—all coming in the fourth quarter. His previous career high was two sacks, which he accomplished on four prior occasions. He notched the team's first three-sack performance in the regular season since Jeffery Simmons (three) at the Los Angeles Rams on Nov. 7, 2021. In the fourth quarter, he recorded a 10-yard sack of Tua Tagovailoa and added a nine-yard sack on Miami's next possession. Then in the final 30 seconds of the fourth quarter, he was credited with a sack to seal the one-point victory after taking down Tagovailoa for a three-yard loss on fourth-and-two. While increasing his career total to 39.5 sacks, he surpassed Kyle Vanden Bosch (38.5) for 11th



place on the team's all-time sack list. He owns the team's seventh-best total since individual sacks became an official NFL statistic in 1982. three sacks tied Simmons' total from Nov. 7, 2021 for the most sacks by a Titans player in a primetime game during the franchise's "Titans era" (1999 to present). Landry also was the NFL's first player to record three sacks in the fourth guarter of a game since Tampa Bay's Devin White at Atlanta on Dec. 20, 2020. No Titans/Oilers player had previously accomplished the feat since at least 1991. At Miami, he also tied for the team lead with six quarterback pressures.

Against Houston (12/17), tied for the team lead with four quarterback pressures and also totaled six tackles. He forced an intentional grounding penalty with his pass rush in the second quarter.

#### Landry's Career Regular Season Statistics:

TennesseeTitans.com/Media

Year	GP	GS	Tackle	Sack	QBP	TFL	Int	PD	FF	FR
2018	15	3	46	4.5	18	2	0	2	1	0
2019	16	16	81	9.0	28	4	1	1	1	2
2020	16	16	69	5.5	29	10	1	5	0	0
2021	17	17	75	12.0	49	14	0	0	1	0
2022	0	0		I	njured	Reserv	ve			
2023	14	9	60	8.5	41	9	0	0	0	0
Totals	78	61	331	39.5	168	39	2	8	3	2

#### Landry's Career Postseason Statistics:

Year	GP	GS	Tackle	Sack	QBP	TFL	Int	PD	FF	<u>FR</u>
2019	3	3	8	1.0	8	1	0	1	0	0
2020	1	1	10	2.0	4	1	0	0	0	0
2021	1	1	6	1.5	5	1	0	0	0	0
Totals	5	5	24	4.5	17	3	0	1	0	0

Landry's Regular Season Single-Game Highs:

**Tackles -** 9 at Tampa Bay (11/12/23)

**Sacks -** 3 at Miami (12/11/23)

Quarterback Pressures - 9 at N.Y. Giants (12/16/18)

Interceptions - 1 (Twice, last vs. Jacksonville, 9/20/20)

Forced Fumbles - 1 (Three times, last at Indianapolis, 10/31/21)

Fumble Recovery - 1 (Twice, last vs. Tampa Bay, 10/27/19)

#### Landry's Playoff Single-Game Highs:

Tackles - 10 vs. Baltimore (1/10/21)

**Sacks -** 2 vs. Baltimore (1/10/21)

Quarterback Pressures - 5 vs. Cincinnati (1/22/22)

## FRANCHISE SACK LEADERS

In his sixth NFL season, Harold Landry III ranks in the top 12 in franchise history in career sacks. In the franchise's "Titans era" (1999present), his sack total ranks behind only Jevon Kearse (52), Jurrell Casey (51), Derrick Morgan (44.5) and Kyle Vanden Bosch (38.5).

#### Franchise career sack leaders\*:

Play	/er	Seasons	Sacks
1.	Elvin Bethea	1968–1983	105.0
2.	Ray Childress	1985–1995	75.5
3.	Jesse Baker	1979–1987	66.0
4.	William Fuller	1986–1993	59.0
5.	Sean Jones	1988–1993	57.5
6.	Jevon Kearse	1999–2003, 2008–2009	52.0
7.	Jurrell Casey	2011–2019	51.0
8.	Robert Brazile	1975–1984	48.0
9.	Ted Washington	1973–1982	45.0
10.	Derrick Morgan	2010–2018	44.5
11.	Harold Landry III	2018-2023	39.5
12.	Kyle Vanden Bosch	2005-2009	38.5
13.	Curley Culp	1974–1980	31.0

<sup>\*</sup> Individual sacks did not become an official NFL statistic until 1982.



#### **2021 NFL SACK LEADERS**

With a career-high 12 sacks in 2021, Titans outside linebacker Harold Landry III ranked fifth in the AFC and 10th in the NFL.

In the franchise's "Titans era" (1999-present), his 12 sacks tied for the fourth-highest single-season total and were the most since Jason Babin produced 12.5 sacks in 2010.

#### Most sacks in 2021:

Pla	yer	Team	Sacks
1.	T.J. Watt	Pittsburgh Steelers	22.5
2.	Robert Quinn	Chicago Bears	18.5
3.	Myles Garrett	Cleveland Browns	16.0
4.	Nick Bosa	San Francisco 49ers	15.5
5.	Trey Hendrickson	Cincinnati Bengals	14.0
6.	Micah Parsons	Dallas Cowboys	13.0
7.	Cameron Jordan	New Orleans Saints	12.5
	Matt Judon	New England Patriots	12.5
	Aaron Donald	Los Angeles Rams	12.5
10.	Harold Landry III	Tennessee Titans	12.0

#### **CONSECUTIVE GAMES WITH A HALF SACK**

When Harold Landry III registered a sack against the New Orleans Saints on Nov. 14, he joined **Jevon Kearse** as the only Titans/Oilers players since individual sacks became an official NFL statistic in 1982 to produce at least a half sack in eight consecutive games. Kearse had a half sack or more in each of the final 10 games of his 1999 NFL Defensive Rookie of the Year campaign and in the first two games of his second season.

In 2019, Landry recorded five consecutive games with at least a half

Most consecutive games with at least a half sack for the Titans/Oilers (1982-present):

			Consecutive
Pla	yer	Dates	Games
1.	Jevon Kearse	Oct. 31, 1999-Sept. 10, 2000	12
2.	Harold Landry III	Sept. 26, 2021-Nov. 14, 2021	8
3.	Sean Jones	Nov. 4, 1990-Dec. 23, 1990	7
	Kevin Carter	Dec. 16, 2002-Sept. 28, 2003	7
5.	Jevon Kearse	Sept. 28, 2003-Nov. 9, 2003	6
	William Fuller	Sept. 8, 1991-Oct. 20, 1991	6
7.	Harold Landry III	Oct. 27, 2019-Dec. 1, 2019	5
	Brian Orakpo	Sept. 18, 2016-Oct. 16, 2016	5
	Sean Jones	Nov. 1, 1992-Nov. 26, 1992	5
	Lee Williams	Sept. 13, 1992-Oct. 18, 1992	5



#### SACKS IN FIRST FOUR SEASONS

From the start of his rookie season in 2018 through 2021, Harold Landry III's 31 total sacks led the Titans. Other than Jevon Kearse (37.0 sacks from 1999 through 2001), Landry produced the highest sack total by a Titans/Oilers player in his first four NFL seasons since individual sacks became an official NFL statistic in 1982.

Most sacks for the Titans/Oilers in a player's first three NFL seasons, 1982-2020:

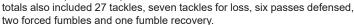
<u>Pla</u>	yer	Seasons	Sacks
1.	Jevon Kearse	1999-2002	37.0
2.	Harold Landry III	2018-2021	31.0
3.	Ray Childress	1985-1988	23.0
4.	Kenny Holmes	1997-2000	22.5
5.	Jurrell Casey	2011-2014	21.0
6.	Travis LaBoy	2004-2007	19.5
7.	Derrick Morgan	2010-2013	16.5
8.	Gary Walker	1995-1998	16.0
9.	(two tied)		15.5

#### #99 • OLB RASHAD WEAVER

6-4, 259, 3rd Year, Pittsburgh Click for complete bio

Outside linebacker Rashad Weaver is in his third NFL season in 2023. He was selected by the Titans in the fourth round (135th overall) of the 2021 NFL Draft.

In 2022, he appeared in 16 games with four starts. His 5.5 sacks ranked fourth on the team, while his 39 quarterback pressures ranked third. His



As a rookie in 2021, Weaver totaled two tackles in two games before being placed on injured reserve on Sept. 28.

In four seasons at the University of Pittsburgh (2017-20), Weaver appeared in 35 games with 28 starts. He tallied 110 tackles, 34.5 tackles for loss, 17.0 sacks, nine passes defensed, 28 quarterback pressures, five forced fumbles and four fumble recoveries.

As a senior in 2020, he started nine games and totaled 35 tackles, 14.5 tackles for loss, 7.5 sacks, 12 quarterback pressures, two passes defensed, three forced fumbles and one fumble recovery. Weaver was also Awarded first team All-ACC honors and was a semifinalist for the Bednarik Award.

He is a native of Fort Lauderdale, Fla.

#### 2023 Game Notes:

- Against Cincinnati (10/1), recorded a tackle for loss.
- > At Jacksonville (11/19), posted two tackles, a tackle for loss and two quarterback pressures.
- > Against Carolina (11/26), tied his career high with four tackles, including a tackle for loss, and added two quarterback pressures.
- > At Miami (12/11), he registered a quarterback pressure and added a special teams tackle.
- > Against Houston (12/17), posted three tackles and one tackle for loss on defense, and he also led the team with a career-high two special teams tackles.

#### Weaver's Career Regular Season Statistics:

Year	GP	GS	Tackle	Sack	QBP	TFL	Int	PD	FF	FR
2021	2	0	2	0.0	0	0	0	0	0	0
2022	16	4	27	5.5	39	7	0	6	2	1
2023	12	0	15	0.0	6	4	0	1	0	0
Totals	30	4	44	5.5	45	11	0	7	2	1

#### Weaver's Regular Season Single-Game Highs:

Tackles - 4 (Twice, last vs. Carolina, 11/26/23)

Sacks - 2 vs. N.Y. Giants (9/11/22)

Tackles for Loss - 2 vs. N.Y. Giants (9/11/22)

Forced Fumbles - 1 (Twice, last vs. Denver 11/13/22) Fumble Recoveries - 1 at Jacksonville (1/7/23)

Passes Defensed - 2 vs. Jacksonville (12/11/22)

#### MORE TITANS OUTSIDE LINEBACKERS

#### 51 - OLB TREVIS GIPSON

#### 6-4, 263, 4th Year/1st with Titans, Tulsa

Trevis Gipson was signed by the Titans as a free agent on Aug. 31, 2023.

- ➤ Prior to joining the Titans, he played in 40 games with 19 starts in three seasons with the Chicago Bears (2020-22), totaling 72 tackles, 11 tackles for loss, five passes defensed and 10 sacks.
- In 2022, he played in 17 games with 10 starts for the Bears. He totaled 31 tackles, four tackles for loss, 11 quarterback hits and three sacks.
- In 2021, he recorded a career-high seven sacks, along with 37 tackles, five forced fumbles, and one fumble recovery.
- > Gipson was selected by Chicago in the fifth round (155th overall) of the 2020 NFL Draft after four collegiate seasons at Tulsa.
- > At Tulsa, Gipson finished with 114 tackles, 25.5 tackles for loss, eight forced fumbles and 13 sacks in 49 games and 24 starts. He was a four-year letterwinner and two-year starter for the Golden Hurricane.
- He is a native of Cedar Hill, Texas.

#### 2023 Game Notes:

- > At New Orleans (9/10), played in his first game as a member of the
- > Against Cincinnati (10/1), notched his fourth career strip-sack, forcing a turnover against Joe Burrow in the third quarter. Kevin Byard recovered the fumble for the Titans. It was Gipson's 11th career sack and his first in a Titans uniform.
- > At Pittsburgh (11/2), totaled four tackles and one quarterback pressure.

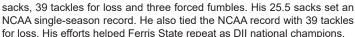
## 42 - OLB CALEB MURPHY

6-3, 254, Rookie, Ferris State



Murphy played in 29 games over three seasons at Ferris State (2020-22), where he totaled 156 tackles, 40 sacks, 60.5 tackles for loss and eight forced fumbles.

> As a senior in 2022, he started in 15 games at Ferris State and accumulated 93 tackles, 25.5



- Murphy became the first DII player ever to win the Ted Hendricks Award, given to the nation's top defensive end. He also was named GLIAC Player of the Year; won the Gene Upshaw Award, given to the best DII lineman; and won the Cliff Harris award as the nation's small college defensive player of the year.
- As a junior in 2021, he recorded 63 tackles, 14.5 sacks, 21.5 tackles for loss, five forced fumbles and one interception en route to being named the GLIAC Defensive Lineman of the Year and helping his team to the DII title.
- In 2019, he transferred to Ferris State from Grand Valley State, where he played in eight games and recorded 13 tackles and one sack.
- He is a native of Dowagiac, Mich.

#### 2023 Game Notes:

> Against Cincinnati (10/1), made his NFL debut.









## TITANS CORNERBACKS

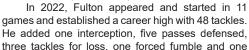
No.	Name	Ht	Wt	Exp	College
23	Avery, Tre	5-11	181	2	Rutgers
3	Farley, Caleb *	6-2	197	3	Virginia Tech
26	Fulton, Kristian (IR)	5-11	197	4	Louisiana State
33	Garror, Eric	5-8	174	R	Louisiana-Lafayette
40	Kendall, Anthony	5-10	177	R	Baldwin Wallace
21	McCreary, Roger	5-11	190	2	Auburn
0	Murphy-Bunting, Sean	6-0	195	5	Central Michigan

<sup>\*</sup> Reserve/PUP

#### **#26 • CB KRISTIAN FULTON**

5-11, 197, 4th Year, Louisiana State *Click for complete bio* 

Cornerback **Kristian Fulton** is in his fourth NFL season in 2023. He was selected by the Titans in the second round (61st overall) of the 2020 NFL Draft.





fumble recovery. His five passes defensed gave him 20 for his career, which ranked second on the team from 2020 to 2022 behind only **Kevin Byard** (26).

In 2021, Fulton became a mainstay in the Titans lineup, starting all 13 games in which he played. He contributed two interceptions and tied for 11th in the NFL with a team-high 14 passes defensed. Among all players in their first two NFL seasons, his 14 passes defensed in 2021 tied for the league's fourth-highest total. He also contributed 40 tackles during the regular season and added six stops in the team's divisional playoff contest.

In 2020, Fulton appeared in six games with two starts as a rookie. He totaled 16 tackles, one interception, one pass defensed, one sack, one quarterback pressure and one tackle for loss. He also played in one postseason contest.

Prior to entering the NFL, the New Orleans, La., native was a twoyear starter at Louisiana State. He appeared in 28 games with 25 starts and finished his career with 65 tackles, 25 passes defensed and two interceptions.

As a senior in 2019, he started all 15 games and posted 38 tackles, one tackle for loss, 15 passes defensed and one interception. He was recognized with second-team All-SEC honors from the Associated Press. In his final collegiate game, Fulton helped LSU secure a National



Championship victory over Clemson with a career-high six tackles and one pass defensed.

#### 2023 Game Notes:

- > At New Orleans (9/10), registered two tackles.
- > Against the Los Angeles Chargers (9/17), he was inactive due to injury.
- > At Cleveland (9/24), established a career high and tied for third on the defense with nine total tackles, including a tackle for loss.
- > Against Cincinnati (10/1), contributed two tackles and one pass defensed.
- At Indianapolis (10/8), tallied seven tackles and one pass defensed.
- > Against Baltimore (10/15), posted four tackles and one pass defensed.
- > Against Atlanta (10/29), finished second on the defense with eight tackles and added a pass defensed.
- ➤ At Pittsburgh (11/2), totaled five tackles, one tackle for loss and one pass defensed. It was his second career game with at least five tackles, one tackle for loss and one pass defensed (Sept. 25, 2022 vs. Las Vegas).
- > At Tampa Bay (11/12), posted one tackle.
- > At Jacksonville (11/19), tallied five tackles.
- > Against Carolina (11/26), recorded one tackle.
- > Against Indianapolis (12/3), recorded one tackle prior to exiting with an injury during overtime.
- > At Miami (12/11), he was inactive with a hamstring injury.
- Placed on injured reserve on Dec. 13, 2023.

#### Fulton's Career Regular Season Statistics:

Year	GP	GS	Tackle	Sack	QBP	TFL	Int	PD	FF	FR
2020	6	2	16	1.0	1	1	1	1	0	0
2021	13	13	40	0.0	0	0	2	14	0	0
2022	11	11	48	0.0	0	3	1	5	1	1
2023	11	11	46	0.0	0	2	0	5	0	0
Totals	41	37	150	1.0	1	6	4	25	1	1

#### Fulton's Career Postseason Statistics:

Year	GP	GS	Tackle	Sack	QBP	TFL	Int	PD	FF	FR
2020	1	0	0	0.0	0	0	0	0	0	0
2021	1	1	6	0.0	0	0	0	0	0	0
Totals	2	1	6	0.0	0	0	0	0	0	0

#### Fulton's Regular Season Single-Game Highs:

Tackles - 9 at Cleveland (9/24/23)

Sacks - 1 at Minnesota (9/27/20)

Interceptions - 1 (Four times, last at Houston, 10/30/22)

Fumble Recoveries - 1 at Indianapolis (10/2/22)

#### Fulton's Playoff Single-Game Highs:

Tackles - 6 vs. Cincinnati (1/22/22)

#### **MOST PASSES DEFENSED IN 2021**

In his second NFL season, cornerback **Kristian Fulton** tied for 11th place in the NFL and led the Titans defense with 14 passes defensed. Among all players in their first two NFL seasons in 2021, he tied for the fourth-highest total behind only **Trevon Diggs** (21), **A.J. Terrell** (16) and **Bryce Hall** (16).

#### Most passes defensed in 2021:

yer	Team	Passes Defensed
J.C. Jackson	New England Patriots	23
Trevon Diggs *	Dallas Cowboys	21
Marshon Lattimore	New Orleans Saints	19
James Bradberry	New York Giants	17
Anthony Brown	Dallas Cowboys	17
Jalen Ramsey	Los Angeles Rams	16
Kendall Fuller	Washington Football Te	am 16
A.J. Terrell *	Atlanta Falcons	16
Bryce Hall *	New York Jets	16
Xavien Howard	Miami Dolphins	16
Kristian Fulton *	Tennessee Titans	14
Chidobe Awuzie	Cincinnati Bengals	14
Pat Surtain II *	Denver Broncos	14
Eric Stokes *	Green Bay Packers	14
	J.C. Jackson Trevon Diggs * Marshon Lattimore James Bradberry Anthony Brown Jalen Ramsey Kendall Fuller A.J. Terrell * Bryce Hall * Xavien Howard Kristian Fulton * Chidobe Awuzie Pat Surtain II *	J.C. Jackson Trevon Diggs * Marshon Lattimore James Bradberry Anthony Brown Jalen Ramsey Kendall Fuller A.J. Terrell * Bryce Hall * Xavien Howard Kristian Fulton * Chidobe Awuzie Pat Surtain II *  New England Patriots Dallas Cowboys New York Giants New York Giants New York Jels New York Jets Miami Dolphins Tennessee Titans Cincinnati Bengals Denver Broncos

<sup>\*</sup> Rookie, first-year or second-year player in 2021

## #21 • CB ROGER McCREARY

5-11, 190, 2nd Year, Auburn Click for complete bio

TennesseeTitans.com/Media

Cornerback **Roger McCreary** is in his second NFL season in 2023. He was selected by the Titans in the second round (35th overall) of the 2022 NFL Draft

As a rookie, McCreary was one of three players on the team to start all 17 games (**Kevin Byard**, **Aaron Brewer**), and he became the first Titans



rookie cornerback since **Adoree' Jackson** in 2017 to start every game. Only two other rookie cornerbacks in the NFL—Seattle's **Tariq Woolen** and the New York Jets' **Sauce Gardner**—started all 17 games in 2022. McCreary finished third on the Titans defense with 85 tackles, ranked second on the defense with eight passes defensed, and added one interception, two tackles for loss and one quarterback pressure.

During four seasons at Auburn (2018-21), McCreary appeared in 43 games with 23 starts and posted 135 tackles, five interceptions, 35 passes defensed, 10 stops for loss, a forced fumble and two fumble recoveries.

As a senior in 2021, McCreary started 12 games at cornerback for the Tigers and collected a career-best 49 tackles, an interception, a sack, two stops for loss and a team-best 16 passes defensed. He was a first-team All-America selection by The Athletic, Associated Press, ESPN and Reese's Senior Bowl.

As a junior in 2020, he established career highs with three interceptions and seven tackles for loss.

McCreary is a native of Mobile, Ala.

#### 2023 Game Notes:

- > Against the Los Angeles Chargers (9/17), posted six tackles, including a tackle for loss.
- > At Cleveland (9/24), finished second on the defense with 10 tackles, including a sack. He notched his first career sack by dropping Deshaun Watson for an eight-yard loss in the third quarter. He also totaled two quarterback pressures.
- > Against Cincinnati (10/1), credited with six tackles, including a tackle for loss
- > At Indianapolis (10/8), totaled eight tackles with a sack and a forced fumble. In the second quarter, he was credited with a 17-yard sack and his first career forced fumble against Anthony Richardson.
- ➤ Against Baltimore (10/15), registered one tackle and one quarterback pressure.
- > Against Atlanta (10/29) and at Pittsburgh (11/2), he was inactive with a hamstring injury.
- > At Tampa Bay (11/12), intercepted a pass by Baker Mayfield and returned the ball 18 yards in the first quarter. It was his second career interception and his first in 2023. He added five tackles.
- > At Jacksonville (11/19), tallied four tackles.
- > Against Carolina (11/26), totaled four tackles, including a tackle for loss, and added one pass defensed.
- Against Indianapolis (12/3), totaled five tackles and added a pass



defensed

- ➤ At Miami (12/11), tied for second on the defense with seven tackles and added a pass defensed. He helped limit the NFL's top-ranked passing offense to 208 net passing yards.
- > Against Houston (12/17), totaled seven tackles, one tackle for loss and one pass defensed.

McCreary's Career Regular Season Statistics:

Year	GP	GS	Tackle	Sack	QBP	TFL	Int	PD	FF	FR
2022	17	17	85	0.0	1	2	1	8	0	0
2023	12	8	63	2.0	4	5	1	5	1	0
Totals	29	25	147	2.0	5	7	2	13	1	0

McCreary's Regular Season Single-Game Highs:

**Tackles -** 11 at Buffalo (9/19/22)

Sacks - 1 (Twice, last at Indianapolis, 10/8/23)

Interceptions - 1 (Twice, last at Tampa Bay, 11/12/23)

Passes Defensed - 2 at L.A. Chargers (12/18/22)

#### **#0 • CB SEAN MURPHY-BUNTING**

6-0, 195, 5th Year/1st with Titans, Central Michigan Click for complete bio

Cornerback **Sean Murphy-Bunting** is in his fifth NFL season and his first campaign with the Titans in 2023. He was signed by the Titans as an unrestricted free agent on March 21, 2023.

Murphy-Bunting joined the Titans after spending his first four NFL seasons (2019-22) with the Tampa Bay Buccaneers, who selected him in the



second round (39th overall) of the 2019 NFL Draft. During his four years in Tampa Bay, he played 53 games, including 36 starts, and totaled 188 tackles, six interceptions, 21 passes defensed, one sack and one fumble recovery.

In 2022, he accounted for 31 tackles, two interceptions and seven passes defensed for a unit that ranked ninth in yards allowed, ninth in pass yards allowed and sixth in third-down defense.

He also appeared in six playoff games with the Buccaneers, including a win in Super Bowl LV. During the Buccaneers' championship run, he tallied three postseason interceptions—one in each of his first three playoff games.

The Macomb, Mich., native played three seasons at Central Michigan University. Over his collegiate career, he tallied 104 tackles, seven interceptions, 15 passes defensed, four forced fumbles and a fumble recovery. During his junior season (2018), he earned all-conference honors and was named the Chippewas' Defensive Player of the Year.

- > At New Orleans (9/10), posted six tackles and a forced fumble in his Titans debut. He was credited with a forced fumble on a carry by Jamaal Williams in the fourth guarter, but Williams recovered the ball.
- > Against the Los Angeles Chargers (9/17), led the team and set a new career high with three passes defensed. He added five tackles.
- ➤ At Cleveland (9/24), totaled six tackles, one forced fumble and one fumble recovery. In the first quarter, he forced wide receiver Elijah Moore to fumble and then recovered the ball to give the Titans possession at Cleveland's 17-yard line. The takeaway resulted in a field goal. He tallied his sixth career forced fumble (second of 2023) and his second career fumble recovery (first of 2023).
- > Against Cincinnati (10/1), credited with five tackles.
- > At Indianapolis (10/8), posted four tackles and added a quarterback pressure.
- ➤ Against Baltimore (10/15), intercepted a Lamar Jackson pass in the third quarter. It was his seventh career interception and his first as a member of the Titans. His interception and 10-yard return gave the Titans possession at Baltimore's 25-yard line, leading to a touchdown. He added three tackles.
- > Against Atlanta (10/29), registered two tackles.
- > At Pittsburgh (11/2), contributed one tackle before exiting the game in the first quarter with a thumb injury.
- > At Tampa Bay (11/12) and at Jacksonville (11/19), he was inactive with a thumb injury.
- > Against Carolina (11/26), returned to the lineup after a two-game absence due to injury. He collected three tackles and one pass defensed.
- ➤ Against Indianapolis (12/3), totaled five tackles and a quarterback pressure.



- > At Miami (12/11), tied for second on the team with seven tackles, including two tackles for loss. He added one pass defensed while helping to limit the NFL's top-ranked passing offense to 208 net passing yards.
- > Against Houston (12/17), posted one tackle before leaving the game in the second half with a hip injury.

#### Murphy-Bunting's Career Regular Season Statistics:

Year	Team	GP	GS	Tackle	Sack	QBP	TFL	Int	PD	FF	FR
2019	TB	16	10	43	1.0	1	1	3	8	1	0
2020	TB	16	13	66	0.0	5	3	1	3	1	1
2021	TB	9	8	42	0.0	0	1	0	3	1	0
2022	TB	12	5	27	0.0	1	1	2	7	1	0
2023	Ten	12	12	48	0.0	3	2	1	6	2	1
NFL	Totals	65	48	226	1.0	10	8	7	27	6	2

#### Murphy-Bunting's Career <u>Postseason</u> Statistics:

Year	Team	GP	GS	Tackle	Sack	QBP	TFL	Int	PD	FF	FR
2020	TB	4	4	19	0.0	0	1	3	5	0	0
2021	TB	1	0	4	0.0	0	0	0	0	0	1
2022	TB	1	1	6	0.0	0	0	0	0	0	0
Playof	ff Totals	6	5	29	0.0	0	1	3	5	0	1

#### Murphy-Bunting's Regular Season Single-Game Highs:

Tackles - 10 vs. L.A. Rams (11/23/20)

Interceptions - 1 (Seven times, last vs. Baltimore, 10/15/23)

Passes Defensed - 3 vs. L.A. Chargers (9/17/23)

Quarterback Pressures - 2 at Las Vegas (10/25/20)

Forced Fumble - 1 (Five times, last at Cleveland, 9/24/23)

Fumble Recovery - 1 (Twice, last at Cleveland, 9/24/23)

#### Murphy-Bunting's Playoff Single-Game Highs:

Tackles - 6 (Three times, last vs. Dallas, 1/16/23)

Interceptions - 1 (Three times, last at Green Bay, 1/24/21)

Passes Defensed - 2 at New Orleans (1/17/21)

#### **MORE TITANS CORNERBACKS**

#### 23 - CB TRE AVERY

#### 5-11, 181, 2nd Year, Rutgers

- > Tre Avery was signed by the Titans as a rookie free agent on May 13, 2022.
- ➤ In 2022, Avery appeared in 14 games with three starts as a rookie. He led the team with nine passes defensed, a total that ranked sixth in the NFL among all rookies. He also contributed 23 tackles, one tackle for loss, six special teams tackles and one fumble recovery on coverage units
- fumble recovery on coverage units.

  In four seasons at Rutgers (2018-21), Avery appeared in 35 games with 22 starts. He totaled 92 career tackles, 4.5 tackles for loss, one sack, four interceptions, 17 passes defensed and one forced fumble. He added eight kick returns for 169 yards.
- > As a senior in 2021, he appeared in 12 games with nine starts and tallied a career-high-tying 37 tackles to go along with 1.5 tackles for loss, one

interception and six passes defensed.

- ➤ As a junior in 2020, he started all nine games and recorded career-bests with 37 tackles, two tackles for loss and a team-high-tying eight passes defensed. He also had an interception and was named third-team All-Big Ten by the league's coaches and media.
- > Transferred to Rutgers in 2017 from Toledo, where he did not appear in a game.
- > He is a native of Baltimore, Md.

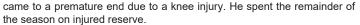
#### 2023 Game Notes:

- > Against the Los Angeles Chargers (9/17), tied for second place on the team with a career-high eight tackles, including a tackle for loss. He added a pass defensed.
- ➤ At Miami (12/11), started and recorded five tackles on defense, helping to limit the NFL's top-ranked passing offense to 208 net yards. He also led the team with two special teams tackles.

#### 3 - CB CALEB FARLEY

#### 6-2, 197, 3rd Year, Virginia Tech

- > Caleb Farley was selected by the Titans in the first round (22nd overall) of the 2021 NFL Draft.
- ➤ In 2022, Farley appeared in nine games with one start before landing on injured reserve to conclude the campaign. He totaled 10 tackles.
- > Farley appeared in three games with one start during his rookie season. He finished with four tackles and one pass defensed before his season



- ➤ Farley played two seasons at Virginia Tech, appearing in 24 games with 23 starts. His career totals included six interceptions, 25 passes defensed, 56 tackles, one sack, two quarterback hits and seven kickoff returns for 152 yards (21.7 avg.).
- ➤ In 2019, he started all 11 games in which he appeared for the Hokies and was named first team All-ACC after leading the conference with 16 passes defensed. His four interceptions tied for second place in the conference. He also totaled 20 tackles and a quarterback hit.
- > Farley redshirted as a wide receiver in 2017 and then began playing cornerback for the first time in his redshirt freshman campaign in 2018. He continued playing for the Hokies in 2019 and then opted out of the 2020 campaign due to COVID-19 concerns.
- ➤ He is a native of Maiden, N.C.

#### 2023 Game Notes:

➤ He was placed on reserve/physically unable to perform on Aug. 29, 2023.

#### 33 - DB ERIC GARROR

#### 5-8, 174, Rookie, Louisiana-Lafayette

- ➤ Eric Garror (last name pronounced "GAIR-er") was signed by the Titans as a rookie free agent on May 15, 2023 after a rookie camp tryout.
- ▶ In four seasons at Louisiana-Lafayette (2018-22), he appeared in 62 games and recorded 129 tackles, three tackles for loss, 35 passes defensed, one sack and nine interceptions. He also returned 93 punts for 778 yards and three touchdowns.



- ➤ As a graduate in 2022, he played in 13 games and recorded 26 tackles, two interceptions and eight passes defense. He returned 26 punts for 392 yards and two touchdowns, ranking third in the nation with an average of 15.1 yards per punt return. He also returned three kickoffs for 51 yards. he was a first-team All-Sun Belt Conference selection.
- ➤ As a senior in 2021, he appeared in 14 games and tallied 23 tackles, two interceptions and nine passes defensed. He also returned 24 punts for 139 yards and three kickoffs for 38 yards. He earned second-team All-Sun Belt Conference honors.
- He is a native of Mobile, Ala.

- > Against the Los Angeles Chargers (9/17), made his NFL debut.
- ➤ Against Atlanta (10/29), registered his first career start in the nickel defensive package and registered four tackles. He also served as the team's punt returner, totaling 32 yards on five returns for a 6.4-yard average. In the first quarter, he gained 15 yards on his first career punt return.
- > Against Atlanta (10/29), registered his first career start in the nickel defensive package and registered four tackles. He also served as the team's punt returner, totaling 32 yards on five returns for a 6.4-yard average. In the

first quarter, he gained 15 yards on his first career punt return.

- > At Tampa Bay (11/12), posted five tackles, including a tackle for loss, and a quarterback pressure. He also totaled 23 yards on three punt returns, including a 15-yarder.
- > Against Indianapolis (12/3), returned four punts for 36 yards (9.0 avg.), including a long return of 15 yards.

#### 40 - CB ANTHONY KENDALL 5-10, 177, Rookie, Baldwin Wallace

- > Anthony Kendall was signed by the Titans as a rookie free agent on May 12, 2023.
- ➤ In five seasons at Baldwin Wallace University (2018-22), he appeared in 31 games and recorded 127 tackles, 20 pass breakups, six interceptions, one forced fumble and one sack.
- > As a graduate in 2022, Kendall started in 10 games and led the Yellow Jackets and the OAC



- > As a senior in 2021, he appeared in seven games and recorded 11 tackles, two tackles for loss and one pass breakup.
- > He is a native of Port Richey, Fla.

#### 2023 Game Notes:

> At New Orleans (9/10), led the team with three total special teams tackles in his NFI debut



## TITANS SAFETIES

No.	Name	Ht	Wt	Exp	College
44	Brown, Mike	6-1	215	1	Miami (Ohio)
38	Edmunds, Terrell	6-1	217	6	Virginia Tech
37	Hooker, Amani	5-11	210	5	lowa
24	Molden, Elijah	5-10	192	3	Washington
35	Wallace, K'Von	5-11	205	4	Clemson

#### #37 • S AMANI HOOKER

5-11, 210, 5th Year, Iowa Click for complete bio

Safety **Amani Hooker** is in his fifth NFL season in 2023. He was selected by the Titans in the fourth round (116th overall) of the 2019 NFL Draft.

In 2022, Hooker was limited to nine games due to injuries. He contributed 46 tackles, one interception, three passes defensed, one forced fumble, one fumble recovery, four quarterback pressures and one tackle for loss.



Hooker appeared in 12 games in 2021 with a career-high 12 starts. He totaled a career-best 62 tackles, one tackle for loss, one interception, four passes defensed and one forced fumble. He added seven tackles and an interception in the team's divisional playoff contest.

In 2020, Hooker played 16 games with three starts. He tied **Malcolm Butler** for the team lead with four interceptions and ranked fourth on the team with seven special teams tackles. Additionally, he totaled one tackle for loss and eight passes defensed.

As a rookie in 2019, Hooker played as a reserve safety in all 16 games and collected 13 tackles while ranking third on the team with eight special teams tackles.

During a three-year career at lowa, Hooker played in 36 games with 19 starts and totaled 125 tackles, six interceptions, a sack, 3.5 tackles for loss and nine passes defensed. He declared for the NFL Draft following his iunior campaign.

Hooker is a native of Minneapolis, Minn.

- ➤ At New Orleans (9/10), recorded two takeaways: a fumble recovery on kickoff coverage and an interception. His game totals also included four tackles, one tackle for loss and a team-high two passes defensed. He forced and recovered a fumble on the opening kickoff of the game, stripping the ball from Rashid Shaheed to set up a field goal on the ensuing possession. It was Hooker's first career special teams forced fumble and special teams fumble recovery. It was the team's first time having a special teams forced fumble and recovery by the same player since Daren Bates did so on kickoff coverage against the Jacksonville Jaguars on Nov. 24, 2019. Hooker notched his seventh career interception when he picked off a pass by Derek Carr to end a Saints drive late in the first half. He returned the ball 10 yards.
- > Against the Los Angeles Chargers (9/17), he was inactive due to injury.
- At Cleveland (9/24), led the team with 11 total tackles.
- > Against Cincinnati (10/1), posted five tackles, one tackle for loss and one pass defensed.
- > At Indianapolis (10/8), registered four tackles.
- > Against Baltimore (10/15), totaled seven tackles, one tackle for loss and one special teams tackle.
- > Against Atlanta (10/29), tied for third on the team with seven tackles and added a pass defensed. He also converted a fake punt for a first down with a two-yard rushing attempt on fourth-and-one in the first quarter.
- > At Pittsburgh (11/2), tied for second on the team with seven tackles.
- At Tampa Bay (11/12), recorded five tackles.
- > At Jacksonville (11/19), posted four tackles.
- > Against Carolina (11/26), led the defense with 10 tackles and added one tackle on special teams. He was credited with the game-sealing tackle



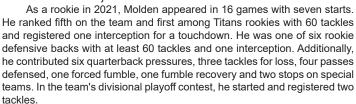
5-10, 192, 3rd Year, Washington Click for complete bio

Defensive back **Elijah Molden** is in his third NFL season in 2023. He was selected by the Titans in the third round (100th overall) of the 2021 NFL

in the third round (100th overall) of the 2021 NFL Draft.

In 2022, Molden was limited by injuries to two

In 2022, Molden was limited by injuries to two games and one start. He totaled five tackles, one quarterback pressure and one tackle for loss before his second stint on injured reserve ended his season.



**#24 • DB ELIJAH MOLDEN** 

Prior to arriving in Tennessee, Molden totaled 153 tackles, five interceptions, 25 passes defensed, four forced fumbles and two fumble recoveries in 44 games at the University of Washington. He earned first team All-Pac-12 honors on defense as a junior and senior and was named second team All-Pac-12 as an all-purpose/special teams player as a sophomore.

In 2020, Washington's football season was limited to four games due to the COVID-19 pandemic. Molden started all four contests and finished third on the squad with 26 tackles to go with one interception and two passes defensed.

In 2019, Molden set career highs with a team-high 79 tackles, four interceptions and three forced fumbles with the Huskies.

He is a native of West Linn, Oregon.

#### 2023 Game Notes:

- > At New Orleans (9/10), tied for the team lead with eight tackles and added a pass defensed in his first regular-season action since Nov. 27, 2022. His eight tackles tied his career high.
- > Against the Los Angeles Chargers (9/17), posted four tackles and added a stop on special teams.
- > At Cleveland (9/24), tallied four tackles, including a tackle for loss.
- > Against Cincinnati (10/1), he was inactive with a hamstring injury.
- > At Indianapolis (10/8), notched three tackles and added a quarterback pressure.
- > Against Baltimore (10/15), he was inactive with a hamstring injury.
- > Against Atlanta (10/29), started at safety and tied for third on the defense with seven tackles.
- > At Pittsburgh (11/2), registered five tackles.
- ➤ At Tampa Bay (11/12), ranked second on the team and tied his career high with eight tackles.
- > At Jacksonville (11/19), posted five tackles and a quarterback pressure.

late in the fourth quarter, dropping DJ Chark for no gain on fourth down.

- > Against Indianapolis (12/3), posted three tackles, a team-high two passes defensed and added a special teams tackle. On a two-point attempt by the Colts in the third quarter, he picked off a pass from Gardner Minshew II and ran the ball to the opposite end zone for a defensive two-point conversion, scoring his first career points. It was the first defensive two-point conversion in franchise history and the NFL's first defensive two-point conversion since Nov. 29, 2021, when Seattle's Rasheem Green accomplished the feat against Washington.
- > At Miami (12/11), posted five tackles and one pass defensed while helping to limit the NFL's top-ranked passing offense to 208 net passing yards.
- > Against Houston (12/17), tied for second on the defense with eight tackles.

#### Hooker's Career Regular Season Statistics:

Year	GP	GS	Tackle	Sack	QBP	TFL	Int	PD	FF	FR
2019	16	0	13	0.0	0	0	0	0	0	0
2020	16	3	44	0.0	0	1	4	8	0	0
2021	12	12	62	0.0	0	1	1	4	1	0
2022	9	9	46	0.0	4	1	1	3	1	1
2023	13	13	80	0.0	2	3	1	7	0	0
Totals	66	37	245	0.0	6	6	7	22	2	1

#### Hooker's Career Postseason Statistics:

Year	GP	GS	Tackle	Sack	QBP	TFL	Int	PD	FF	FR
2019	3	0	3	0.0	0	0	0	0	0	0
2020	1	0	0	0.0	0	0	0	0	0	0
2021	1	1	7	0.0	0	0	1	2	0	0
Totals	5	1	10	0.0	0	0	1	2	0	0

#### Hooker's Regular Season Single-Game Highs:

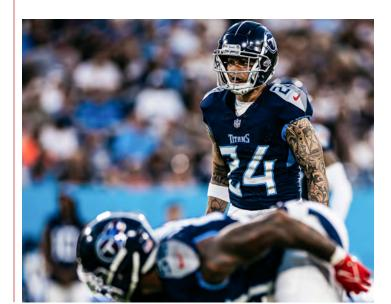
**Tackles -** 12 at L.A. Rams (11/7/21)

Interceptions - 1 (Seven times, last at New Orleans, 9/10/23)

Passes Defensed - 2 (Three times, last vs. Indianapolis, 12/3/23)

#### Hooker's Playoff Single-Game Highs:

Tackles - 7 vs. Cincinnati (1/22/22)
Interceptions - 1 vs. Cincinnati (1/22/22)
Passes Defensed - 2 vs. Cincinnati (1/22/22)



- > Against Carolina (11/26), tallied four tackles.
- ➤ Against Indianapolis (12/3), posted two tackles and a fumble recovery. In the second quarter, he recovered a fumble by quarterback Gardner Minshew II to notch his second career fumble recovery and his first fumble recovery in 2023.
- > Against Houston (12/17), recorded an interception for a touchdown and tied for the team lead with two passes defensed. He added three tackles. In the second quarter, he intercepted a Case Keenum pass and returned the ball 44 yards for a touchdown. It was his second career interception—both of which went for touchdowns. His first was a two-yard return for a score at Indianapolis on Oct. 31, 2021. Against Houston, he recorded the team's first interception return for a touchdown since Andrew Adams' 76-yarder against Indianapolis on Oct. 23, 2022.

#### Molden's Career Regular Season Statistics:

Year	GP	GS	Tackle	Sack	QBP	TFL	Int	PD	FF	FR
2021	16	7	60	0.0	6	3	1	4	1	1
2022	2	1	5	0.0	1	1	0	0	0	0
2023	12	5	53	0.0	4	1	1	3	0	1
Totals	30	13	118	0.0	11	5	2	7	1	2

#### Molden's Career Postseason Statistics:

Year	GP	GS	Tackle	Sack	QBP	TFL	Int	PD	FF	FR	
2021	1	1	2	0.0	0	0	0	0	0	0	
Totals	1	1	2	0.0	0	0	0	0	0	0	

#### Molden's Regular Season Single-Game Highs:

Tackles - 8 (Five times, last at Tampa Bay, 11/12/23)

Interceptions - 1 (Twice, last vs. Houston, 12/17/23)

Passes Defensed - 2 (Twice, last vs. Houston, 12/17/23)

Forced Fumbles - 1 at Jacksonville (10/10/21)

Fumble Recoveries - 1 vs. Miami (1/2/22)

#### Molden's Playoff Single-Game Highs:

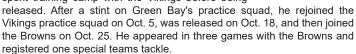
Tackles - 2 vs. Cincinnati (1/22/22)

#### **MORE TITANS SAFETIES**

#### 44 - S MIKE BROWN

#### 6-1, 215, 1st Year, Miami (Ohio)

- ➤ Mike Brown was signed by the Titans off the practice squad of the Cleveland Browns on Jan. 2, 2023.
- > With the Titans in 2022, he was inactive for the only game he was on the 53-man roster.
- > Brown originally signed with the Minnesota Vikings as a rookie free agent on May 1, 2022. He spent training camp with the Vikings before being



- > During his career at the Miami University (Ohio), he played in 54 games, tallying 196 total tackles, 15.5 tackles for loss and four interceptions.
- ➤ As a senior in 2021, he appeared in 13 games and posted a career high in tackles (64), tackles for loss (9.5) and sacks (1.5).
- He is a native of Grand Rapids, Mich.

#### 2023 Game Notes:

- Placed on injured reserve on Sept. 26, 2023.
- > Activated from injured reserve on Nov. 18, 2023.
- > At Jacksonville (11/19), set a career high with two total tackles on defense.

#### 38 - S TERRELL EDMUNDS 6-1, 217, 6th Year, Virginia Tech

- > The Titans acquired Terrell Edmunds in a trade with the Philadelphia Eagles on Oct. 23, 2023.
- ➤ Prior to joining the Titans, Edmunds joined the Eagles as an unrestricted free agent during the 2023 offseason. He appeared in seven games for the Eagles before being dealt to the Titans.
- > Edmunds spent the first five seasons of his NFL career with the Pittsburgh Steelers, amassing
- 405 tackles, five sacks, five interceptions, 15 tackles for loss, 26 passes defensed and a fumble recovery.
- > In 2022, he started 15 games at safety for the Steelers and totaled 70 tackles, two sacks, five passes defensed and three tackles for loss.
- > He was originally selected by the Steelers in the first round (28th overall) of the 2018 NFL Draft.
- ➤ In three collegiate seasons at Virginia Tech (2015-17), he appeared in 37 games with 31 starts. He totaled 196 tackles, 14 passes defensed, 6.5 tackles for loss and six interceptions with the Hokies.
- > A native of Danville, Va., he is one of three brothers to play in the NFL along with running back Trey Edmunds and linebacker Tremaine Edmunds.

#### 2023 Game Notes:

- > Against Atlanta (10/29), recorded one tackle at safety and one stop on special teams in his Titans debut.
- > At Pittsburgh (11/2), notched his first start as a member of the Titans and totaled four tackles.
- ➤ At Jacksonville (11/19), tallied four tackles, including a sack, and added a stop on special teams. In the second quarter, he was credited with a one-yard sack of Trevor Lawrence after he forced the quarterback out of bounds. It was his first sack of the season and the sixth sack of his career.
- > Against Houston (12/17), produced a 10-yard sack of Davis Mills on the final play of regulation to help force overtime. It was his seventh career sack and his second sack with the Titans in 2023.

#### 35 - S K'VON WALLACE

#### 5-11, 205, 4th Year, Clemson

- > Claimed by the Titans off waivers from the Arizona Cardinals on Oct. 25, 2023.
- ➤ Entered the NFL as a fourth-round selection (127th overall) by the Philadelphia Eagles in the 2020 NFL Draft.
- > Prior to joining the Titans, he appeared in 52 games with 12 starts during time with the Eagles (2020-22) and Cardinals (2023). During that span,
- he totaled 95 tackles, one interception, six passes defensed and one fumble recovery.
- > Following training camp in 2023, he was waived by the Eagles and claimed by Arizona, where he played seven games with five starts. His totals with the Cardinals included 43 tackles, one interception and four passes defensed.
- ➤ In three seasons with the Eagles (2020-22), he appeared in 45 games with seven starts.
- ➤ Wallace was a captain and two-time national champion during his career at Clemson. From 2016 to 2019, he totaled 178 tackles, two sacks, five interceptions, 21 passes defensed and two fumble recoveries for the Tigers.

- > Against Atlanta (10/29), recorded one tackle on special teams in his Titans debut.
- > At Jacksonville (11/19), logged his first start in a Titans uniform, opening the contest at safety. He tied for second on the team with six tackles.
- ➤ Against Carolina (11/26), started and tied for second on the defense with eight tackles. He added a stop on special teams.
- > At Miami (12/11), tied for second on the defense with seven tackles while helping to limit the NFL's top-ranked passing offense to 208 net passing yards.
- > Against Houston (12/17), totaled four tackles and tied for the team lead with two passes defensed.







#### #46 • LS MORGAN COX

#### 6-4, 233, 14th Year/3rd with Titans, Tennessee Click for complete bio

TennesseeTitans.com/Media

Long snapper **Morgan Cox** is in his 14th NFL season and his third campaign with the Titans in 2023. He was signed by the Titans as an unrestricted free agent on March 19, 2021.

In 2022, Cox handled all of the team's long snapping duties for the second consecutive season and was named to his fifth career Pro Bowl. He has

more Pro Bowl appearances than any other player at his position since the league began naming long snappers to the Pro Bowl in 2004.

His steady play in 2022 helped rookie punter **Ryan Stonehouse** lead the league and set a new NFL record with a 53.1-yard gross punting average. Stonehouse also finished fourth in the NFL and set a rookie record with a 44.0-yard net average. Meanwhile, kicker **Randy Bullock** made 17 of 20 field goals (85.0 percent) and made all 28 extra point attempts.

In 2021, Cox handled all of the team's long snapping duties in 17 regular season games and one postseason game. He helped Bullock finish ninth in franchise history with 120 points in a single season, including three game-winning field goals (Sept. 19 at Seattle, Oct. 31 at Indianapolis and Dec. 23 against San Francisco). He also snapped for punter **Brett Kern**, who had the league's third-best ratio of punts inside the 20 to touchbacks (18:1).

In his first 11 seasons, Cox appeared in 165 regular season games for the Baltimore Ravens, serving as the team's primary long snapper after entering the NFL as an undrafted free agent in 2010. He was selected to four Pro Bowls and was a part of five playoff teams in Baltimore, totaling 10 postseason games played.

In 2020, he earned his fourth career Pro Bowl selection. He helped kicker Justin Tucker record his fifth consecutive season with at least 130 points, tying the NFL record of consecutive seasons with 130-plus points. Tucker connected on 26 of 29 field goals (89.7 percent) and was 52 of 53 on extra points (98.1 percent). Cox also snapped on all 51 of **Sam Koch's** 51 punts, as Koch was the NFL's only punter to place at least 20 punts (22) inside in the 20-yard line and have no more than one touchback.

A native of Collierville, Tenn., Cox played 38 games in three seasons (2007-09) as the primary long snapper at the University of Tennessee.

#### 2023 Game Notes:

➤ At New Orleans (9/10), appeared in his 200th career regular-season game. He became the 11th active NFL player to do so and the third active long snapper to do so, joining Carolina's J.J. Jansen and Houston's Jon Weeks. He snapped for five field goals on five attempts by Nick Folk in the contest.



rear	ream	GP	GS	Spi lackies
2010	Bal	15	0	1
2011	Bal	16	0	0
2012	Bal	16	0	2
2013	Bal	16	0	2
2014	Bal	7	0	0
2015	Bal	16	0	0
2016	Bal	16	0	2
2017	Bal	16	0	1
2018	Bal	16	0	1
2019	Bal	16	0	0
2020	Bal	15	0	2
2021	Ten	17	0	1
2022	Ten	17	0	1
2023	Ten	14	0	1
NFL T	otals	213	0	14

#### Cox's Career Postseason Statistics:

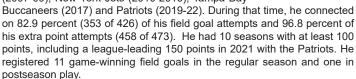
Year	Team	GP	GS	SpT Tackles
2011	Bal	2	0	0
2012	Bal	4	0	0
2018	Bal	1	0	0
2019	Bal	1	0	0
2020	Bal	2	0	0
2021	Ten	1	0	0
Plavof	f Totals	11	0	0

#### #6 • K NICK FOLK

#### 6-1, 225, 16th Year/1st with Titans, Arizona Click for complete bio

Kicker **Nick Folk** is in his 16th NFL season and his first campaign with the Titans in 2023. He was acquired by the Titans in a trade with the New England Patriots on Aug. 29, 2023.

In his first 15 NFL seasons, Folk appeared in 211 games during his time with the Dallas Cowboys (2007-09), New York Jets (2010-2016), Tampa Bay



Folk ended the 2022 campaign with an active streak of 60 straight field goals made under 40 yards—every attempt in the regular season since his last miss on Oct. 5, 2017 against New England as a member of the Buccaneers. Through 2022, the NFL record was 70 by **Justin Tucker** of Baltimore (2016-20).

Over his four years with New England, Folk made 108 of his 121 field goal attempts (89.3 percent) in 57 games. He departed the Patriots in fifth place on the New England all-time field goal list and tied for seventh place on the franchise's all-time scoring list with 440 total points.

In 2022, he played in all 17 games for New England and totaled 128 points on 32-of-37 field goal attempts. He was also 32-of-35 on extra points. Folk became one of six all-time NFL players to have at least five seasons with 30 field goals, joining Justin Tucker (eight), Stephen Gostkowski (five), Robbie Gould (five), John Carney (five) and David Akers (five).

Folk established the NFL record for consecutive field goals made under 50 yards with a streak of 64 such kicks from Oct. 5, 2017 to Oct. 16, 2022. He broke the record (56 consecutive) set by **Ryan Succop** of the Titans from 2014 to 2017.

While with the Patriots, he also set the franchise mark for consecutive field goals made (36) during a streak that spanned from 2020 to 2021 and posted the third-highest field goal percentage for a season by a Patriot in 2020 (92.9).

Folk entered the NFL as a sixth-round selection by the Dallas in the 2007 NFL Draft. As a rookie for the Cowboys, he earned a Pro Bowl selection and all-rookie honors.

A native of Sherman Oaks, Calif., Folk attended the University of Arizona, where he earned All-PAC 10 accolades in his final season.

#### 2023 Game Notes:

- > At New Orleans (9/10), made his Titans debut and tied his career high with five field goals. It was his sixth career game with five field goals and the fifth occasion in which he connected on five field goals without a miss. He made a 50-yard field goal to cap the Titans' opening possession and a 27-varder to end their second drive. In the second quarter, he booted a 31yard field goal, and he added both a 45-yarder and a 29-yarder in the fourth quarter. He became the first Titans kicker with five field goals in a game since Stephen Gostkowski made six at Minnesota on Sept. 27, 2020. It was his 19th career game with four or more field goals.
- > Against the Los Angeles Chargers (9/17), made both field goal attempts, including a 33-yarder as time expired in the first half and a 41yard, game-winning field goal in overtime. The latter was the 13th gamewinning field goal of his career, including 12 in the regular season and one game-winner in the postseason. It was the organization's 54th all-time game winning field goal and the team's first since Randy Bullock's 44-yarder to beat the San Francisco 49ers on Dec. 23, 2021.
- > At Cleveland (9/24), made a 44-yard field goal in the second quarter to improve his streak to 16 consecutive field goals made.
- Against Cincinnati (10/1), made both of his field goal attempts (53 and 35 yards) and all three of his extra point attempts. His 53-yard field goal in the first quarter was the team's longest since a 53-yarder by Stephen Gostkowski at Jacksonville on Dec. 13, 2020. He improved his active streak to 18 consecutive field goals made, giving him his fourth career streak in which he made at least 18 field goals in a row (36 from 2020-21; 23 in 2013; 19 from 2010-11). His 35-yarder was his 65th consecutive field goal on attempts from less than 40 yards.
- > At Indianapolis (10/8), made all three field goals (27, 53 and 34 yards) and his only extra point attempt. His 53-yarder in the second quarter was his seventh consecutive made field goal from 50-plus yards, including his first three such attempts as a member of the Titans in 2023. He improved his streak to 21 consecutive field goals made, marking the third time in his career he made at least 21 field goals in a row (36 from 2020-21; 23 in 2013).
- > Against Baltimore (10/15), made all three of his field goal attempts (26, 27 and 38 yards) and his only extra point attempt, increasing his streak to 24 consecutive successful field goals, including 16 consecutive field goals with the Titans. He established the second-longest streak of his 16-year career (36 from 2020-21). He made his 68th, 69th and 70th consecutive field goals from under 40 yards, tying Justin Tucker's NFL record. His 369 career field goals gave him sole possession of 20th place in NFL history, surpassing Norm Johnson (366).
- Against Atlanta (10/29), made all four extra point attempts.
- > At Pittsburgh (11/2), succeeded on all three field goal attempts and his only extra point attempt. He made a 36-yard field goal in the first quarter, another 36-yard field goal as time expired in the second quarter, and a 48-yarder in the third quarter, notching his 51st career game with three or more field goals. He improved his streak to 27 consecutive field goals made, which is the second-longest streak of his 16-year career (36 from 2020-21). With his 36-yard field goal in the first quarter, he set a new NFL record for the most consecutive field goals made under 40 yards. It was his 71st such field goal without a miss, breaking the mark established by Justin Tucker from 2016 to 2020. His second field goal of the evening increased the streak to 72. Folk's streak of 19 consecutive field goals as a member of the Titans tied for the fifth-longest such streak in franchise history behind the 20 consecutive field goals by Al Del Greco (1998-99), later matched three times by Rob Bironas (2007-08, 2010, 2011-12). His 19 consecutive field goals to start a season extended his franchise record.
- > At Tampa Bay (11/12), made two of his three field goal attempts, including a 38-yarder in the first quarter that extended his streak to 28 consecutive field goals without a miss. The streak was broken in the second quarter on a 51-yard attempt. That also ended a streak of 20 consecutive field goals as a member of the Titans, which tied for the longest streak in franchise history. The record was first established by Al Del Greco (1998-99) and later matched three times by Rob Bironas (2007-08, 2010, 2011-12). In the fourth quarter, he added a 27-yard field goal, increasing his alltime NFL-record streak to 74 consecutive field goals made on attempts from less than 40 yards. With 374 career field goals, he surpassed Jan Stenerud (373) for 19th place in NFL history in career field goals.
- > At Jacksonville (11/19), made both of his extra point attempts.
- > Against Carolina (11/26), made his only field goal attempt and both of his extra point attempts. As time expired in the first half, he made a 53-yard
- > Against Indianapolis (12/3), made both field goal attempts and two of his three extra point attempts. He made a 24-yard field goal in the first quarter and a 46-yarder in overtime. In the fourth quarter, he was used as

the team's punter after Ryan Stonehouse was injured, marking the first time he punted in 16 NFL seasons. He punted two times (40 and 41 yards) for a 40.5-yard gross average and a 39.0-yard net average.

- > At Miami (12/11), made both field goal attempts and both extra point attempts. He was successful on a 28-yard field goal as time expired in the first half and added a 23-vard field goal in the third guarter. His final extra point provided the winning one-point margin. He extended his all-time NFLrecord streak to 77 consecutive field goals made on attempts from less than
- > Against Houston (12/17), was successful on his only field goal attempt, a 45-yarder in the fourth quarter, and made one of his two extra point attempts. He reached the 100-point mark for the 11th time in his career and for the fourth consecutive season.

#### Folk's Career Regular Season Statistics:

Year	Team	GP	FGM	FGA	Pct	Lg	XPM	XPA	Pts
2007	Dal	16	26	31	83.9	53	53	53	131
2008	Dal	16	20	22	90.9	52	42	42	102
2009	Dal	14	18	28	64.3	51	36	36	90
2010	NYJ	16	30	39	76.9	56	37	37	127
2011	NYJ	16	19	25	76.0	51	44	44	101
2012	NYJ	16	21	27	77.8	54	30	30	93
2013	NYJ	16	33	36	91.7	54	27	27	126
2014	NYJ	16	32	39	82.1	55	23	23	119
2015	NYJ	8	13	16	81.3	55	19	19	58
2016	NYJ	16	27	31	87.1	51	24	26	105
2017	TB	4	6	11	54.5	50	7	9	25
2019	NE	7	14	17	82.4	51	12	12	54
2020	NE	16	26	28	92.9	51	30	33	108
2021	NE	17	36	39	92.3	53	42	47	150
2022	NE	17	32	37	86.5	54	32	35	128
2023	Ten	14	27	28	96.4	53	22	24	103
NFL T	otals	225	380	454	83.7	56	480	497	1,620

#### Folk's Career Postseason Statistics:

Year	Team	GP	FGM	FGA	Pct	Lg	XPM	XPA	Pts
2007	Dal	1	1	1	100.0	34	2	2	5
2010	NYJ	3	2	3	66.7	42	8	8	14
2019	NE	1	2	2	100.0	36	1	1	7
2021	NE	1	1	1	100.0	44	2	2	5
Playo	ff Totals	6	6	7	85.7	44	13	13	31

#### Folk's Regular Season Single-Game Highs:

Field Goals Made - 5 (six times, last at New Orleans, 9/10/23)

Field Goal Attempts - 6 vs. Tennessee (11/28/21)

Longest Field Goal - 56 at Denver (10/17/10)

PATs Made - 6 (five times, last vs. Cleveland, 11/14/21)

PATs Attempted - 7 vs. N.Y. Jets (10/24/21)

**Points -** 18 vs. Tennessee (11/28/21)

#### Folk's Playoff Single-Game Highs:

Field Goals Made - 2 vs. Tennessee (1/4/20)

Field Goal Attempts - 2 vs. Tennessee (1/4/20)

Longest Field Goal - 44 at Buffalo (1/15/22)

PATs Made - 4 at New England (1/16/11)

PATs Attempted - 4 at New England (1/16/11)

Points - 6 vs. Tennessee (1/4/20)



## FIELD GOAL LEADERS, ACTIVE PLAYERS

Among all active NFL kickers (currently on an active roster, practice squad or reserve list), **Nick Folk** ranks third in career field goals. Only Arizona's **Matt Prater** and Baltimore's **Justin Tucker** have more.

Through 2022, Folk's 353 career field goals put him in a tie with **Eddie Money** for 23rd in NFL history.

#### Most field goals among active NFL players:

TennesseeTitans.com/Media

Kicker		Current Team	Career FGs
1.	Matt Prater	Arizona Cardinals	396
2.	Justin Tucker	Baltimore Ravens	390
3.	Nick Folk	Tennessee Titans	380
4.	Graham Gano	New York Giants	324
5.	Greg Zuerlein	New York Jets	321
6.	Brandon McManus	Jacksonville Jaguars	247
7.	Chris Boswell	Pittsburgh Steelers	225
8.	Dustin Hopkins	Cleveland Browns	223
9.	Jason Myers	Seattle Seahawks	221
10.	Randy Bullock	New York Giants	216

#### CONSECUTIVE FGs, FRANCHISE HISTORY

After joining the Titans in a trade on Aug. 29, 2023, **Nick Folk** made his first 20 field goals he attempted before his first miss from 51 yards at Tampa Bay on Nov. 12, 2023. His 20 straight field goals tied for the longest streak in franchise history. **Al Del Greco** established the benchmark from 1998 to 1999, and **Rob Bironas** later matched the record on three different occasions.

Folk's 20 consecutive field goals made to start a season are the most in franchise history.

#### Most consecutive field goals made, franchise history:

		Consecutive
yer	Dates	Field Goals
Nick Folk	Sept. 10, 2023-Nov. 12, 2023	20
Rob Bironas	Nov. 27, 2011-Sept. 23, 2012	20
Rob Bironas	Oct. 3, 2010–Jan. 2, 2011	20
Rob Bironas	Dec. 16, 2007-Oct. 27, 2008	20
Al Del Greco	Nov. 15, 1998-Sept. 19, 1999	20
Ryan Succop	Oct. 23, 2016-Sept. 10, 2017	19
Rob Bironas	Oct. 14, 2007-Nov. 25, 2007	19
Al Del Greco	Oct. 29, 1995-Sept. 1, 1996	18
Ryan Succop	Sept. 17, 2017–Oct. 22, 2017	16
Ryan Succop	Dec. 14, 2014-Nov. 8, 2015	15
	Nick Folk Rob Bironas Rob Bironas Rob Bironas Al Del Greco Ryan Succop Rob Bironas Al Del Greco Ryan Succop Rob Bironas Al Del Greco Ryan Succop	Nick Folk         Sept. 10, 2023–Nov. 12, 2023           Rob Bironas         Nov. 27, 2011–Sept. 23, 2012           Rob Bironas         Oct. 3, 2010–Jan. 2, 2011           Rob Bironas         Dec. 16, 2007–Oct. 27, 2008           Al Del Greco         Nov. 15, 1998–Sept. 19, 1999           Rob Bironas         Oct. 23, 2016–Sept. 10, 2017           Rob Bironas         Oct. 29, 1995–Sept. 1, 1996           Al Del Greco         Sept. 17, 2017–Oct. 22, 2017

<sup>\*</sup> Franchise record for consecutive field goals made to start a season

#### **CONSECUTIVE FGs FROM UNDER 40 YARDS**

Titans kicker **Nick Folk** has continued a streak that began six years ago by making his last 75 field goals from under 40 yards. His last miss in that range was a 31-yarder against New England on Oct. 5, 2017, when he played for the Tampa Bay Buccaneers.

On Nov. 2 at Pittsburgh, Folk broke the NFL record for most consecutive field goals made from under 40 yards. Baltimore's **Justin Tucker** previously owned the record with 70 straight under-40-yarders from 2016 to 2020.

#### Most consecutive field goals made from under 40 yards, NFL history:

			riela Goals	
Pla	yer	Seasons	Under 40 Yards	
1.	Nick Folk	2017-2023	77	active streak
	Justin Tucker	2016-2020	70	
3.	Shayne Graham	2009-2015	67	

#### **FIVE SEASONS WITH 30 FIELD GOALS**

As a member of the Patriots in 2022, Titans kicker **Nick Folk** became one of six NFL players to have at least five seasons with 30 field goals.

#### Most NFL seasons with 30 or more field goals:

Play	yer	Seasons	_
1.	Justin Tucker	8	
2.	Nick Folk	5	
	Stephen Gostkowski	5	
	Robbie Gould	5	
	John Carney	5	
	David Akers	5	
7.	Graham Gano	4	
	Adam Vinatieri	4	
	Matt Prater	4	
	Jay Feely	4	
	Matt Stover	4	
	Matt Bryant	4	

#### **CONSECUTIVE FGs, NFL HISTORY**

From 2020 to 2021, Nick Folk made 36 consecutive field goals as a member of the New England Patriots. Through the 2022 campaign, Folk's streak was tied for the sixth-longest such streak in NFL history.

#### Most consecutive field goals in NFL history (through 2022):

Play	/er	Team	Season(s)	Consecutive Field Goals
1.	Adam Vinatieri	Indianapolis	2015–2016	44
2.	Mike Vaderjagt	Indianapolis	2002-2004	42
3.	Gary Anderson	San Francisco/Minnesota	1997-1998	40
4.	Graham Gano	New York Giants	2020-2021	37
	Jason Myers	Seattle	2019-2021	37
6.	Nick Folk	New England	2020-2021	36
	Matt Stover	Baltimore	2005-2006	36
8.	Justin Tucker	Baltimore	2015-2016	35
	Adam Vinatieri	Indianapolis	2013-2014	35
10.	Robbie Gould	San Francisco	2017-2018	33
	Justin Tucker	Baltimore	2013	33

#### **#4 • P RYAN STONEHOUSE**

5-10, 193, 2nd Year, Colorado State

Click for complete bio

Punter **Ryan Stonehouse** is in his second NFL season in 2023. He was signed by the Titans as a rookie free agent on May 13, 2022.

In 2022, Stonehouse finished the season with a gross average of 53.10 yards per punt on 90 total punts (4,779 total yards). In doing so, he broke **Sammy Baugh's** single-season NFL record of 51.40

yards per punt, which was established in 1940 and was never matched among qualifiers (2.5 punts per team game) until Stonehouse's rookie campaign. Stonehouse's mark also surpassed **Brett Kern's** franchise record of 49.7 yards per punt in 2017.

With a net punting average of 44.03 yards per punt in 2022, Stonehouse also established a new NFL record for the highest net average by a rookie punter. He broke the record set by Indianapolis' **Rigoberto Sanchez**, who averaged 42.64 net yards per punt as a rookie in 2017. Stonehouse finished fourth in the NFL in net punting behind veterans **Tommy Townsend** (45.6), **Michael Dickson** (44.5) and **Johnny Hekker** (44.1). In franchise history, his net average ranked second for a single season, trailing only Kern's 44.6 net average in 2017.

Stonehouse's 90 punts in 2022 made up the NFL's second-highest total. Only Denver's **Corliss Waitman** (96) had more. The 90 punts by Stonehouse tied **Craig Hentrich's** 1999 number for the fourth-highest total in team annals behind **Rich Camarillo** (96 punts in 1994) and Cliff Parsley (93 in 1979; 91 in 1978).

Stonehouse appeared in 53 games over five seasons at Colorado State (2017-21) and set an NCAA career record with a 47.8-yard gross punting average. His career totals included 244 punts for 11,656 yards with 91 punts



inside the 20. He totaled 106 punts of 50-plus yards and became the first player in Colorado State history to log 11,000 punting yards in a career.

During his final college season in 2021, Stonehouse appeared in 12 games and averaged 50.9 yards per attempt on 58 punts, including a careerlong 81-yard punt. He placed 27 punts inside the 20-yard line and totaled 32 punts of 50-plus yards en route to being named a second-team All-Mountain West selection and a Ray Guy Award semifinalist.

He is a native of La Verne, Calif.

#### 2023 Game Notes:

- > At New Orleans (9/10), used a 62-yard punt to pin the Saints on their own 13-yard line to end the first quarter.
- > Against Los Angeles Chargers (9/17), established a new franchise single-game record with a gross average of 61.2 yards per punt (minimum four punts to qualify), totaling 306 yards on five punts. It topped Brett Kern's previous franchise record of 60.5 yards, set on Oct. 25, 2020 against Pittsburgh. Since 1960, Stonehouse registered the NFL's second-best gross average in an NFL game (minimum four attempts) behind only Carolina punter Andy Lee's 63.0 yards per punt against Denver on Sept. 8, 2016. Stonehouse recorded punts of 60, 63, 63, 58 and 62 yards and also averaged 44.6 net yards per attempt with one punt placed inside the 20.
- ➤ At Cleveland (9/24), punted seven times for a 53.4-yard gross average and a 46.1-yard net average. He tied his career high (three previous games) with four punts placed inside the 20. In the fourth quarter, he tied his career long (Nov. 13, 2022 vs. Denver) with a 74-yard punt to flip the field.
- > Against Cincinnati (10/1), placed both of his punts inside the 20, averaging 46.5 gross yards and 45.5 net yards per punt.
- > At Indianapolis (10/8), recorded one punt for 43 yards. It was the first time in his career with no more than one punt.
- ➤ Against Baltimore (10/15), averaged 52.6 yards on five punts (34.4 net) with two punts placed inside the 20. In the second quarter, he tallied a special teams tackle by forcing Ravens returner Devin Duvernay out of bounds to help prevent a touchdown.
- ➤ Against Atlanta (10/29), tied his career high with eight punts. It was his fourth career game with eight attempts. He averaged 52.5 yards per punt with a career-high six punts placed inside the 20. His net average was 46.8 yards per punt. He became the first punter for the team to place six punts inside the 20 in a game since Brett Kern's eight-such punts at Denver on Oct. 13, 2019. In the second quarter, he helped pin the Falcons on their seven-yard line with a 64-yard punt. On his next attempt, he hit a 54-yarder to the seven-yard line.
- > At Pittsburgh (11/2), averaged 57.0 gross yards and 52.7 net yards on three punts. He placed all three punts inside the 20. His first attempt was a 59-yarder in the second quarter, followed a 61-yarder in the third quarter and 51-yarder in the fourth quarter to pin the Steelers at their own eight-yard line.
- > At Tampa Bay (11/12), tied the eighth-best single-game gross punting average in franchise history (minimum four punts), averaging 56.8 yards on

four punts with two placed inside the 20. His net average of 48.0 yards per punt ranked second in his career (minimum four punts). He hit a 62-yard punt in the first quarter and then booted three consecutive punts that went 55 yards.

- ➤ At Jacksonville (11/19), averaged 53.5 gross yards and 48.5 net yards on four punts with two punts placed inside the 20. His 48.5-yard net average set a career high and tied for the 10th-best single-game figure in team history (minimum four punts). In the first quarter, he booted a 61-yard punt. He punted 73 yards for a touchback in the third quarter to record the third-longest punt of his career.
- ➤ Against Carolina (11/26), punted seven times for a 53.7-yard gross average and a 46.7-yard net average with five punts placed inside the 20. It was his fifth consecutive game with at least one punt of 60-plus yards for the NFL's longest such active streak. In the second quarter, he pinned the Panthers on their four-yard line with a 71-yard punt—his seventh punt of at least 70 yards in two NFL seasons. Through 12 weeks of the NFL season, his 53.7-yard average was the NFL's second best in any game for a punter with at least seven attempts (58.6 by Corey Bojorquez on Nov. 5). He earned his second career AFC Special Teams Player of the Week Award, becoming the franchise's second punter to win two of the awards (Craig Hentrich).
- Against Indianapolis (12/3), punted four times for a 54.5-yard gross average and a 35.2-yard net average with one punt blocked and one punt placed inside the 20. He exited the game in the fourth quarter with a season-ending left leg injury. In the second quarter, he booted a 63-yard punt to back up the Colts on their 12-yard line. It marked his sixth consecutive game with at least one punt of 60-plus yards—the NFL's longest active streak and the team's longest such streak during its "Titans era" (1999—present).
- Placed on injured reserve on Dec. 11, 2023.

#### Stonehouse's Career Regular Season Statistics:

Year	Team	GP	No	Yds	Avg	TB	In20	Lg	Blk	Net
2022	Ten	17	90	4,779	53.1	9	30	74	0	44.0
2023	Ten	12	53	2,812	53.1	10	28	74	1	43.8
Totals		29	143	7.591	53.1	19	58	74	1	44.0

#### Stonehouse's Regular Season Single-Game Highs:

Punts - 8 (Four times, last vs. Atlanta, 10/29/23)

Gross Avg. - 61.2 vs. L.A. Chargers (9/17/23)

Net Avg. - 48.5 at Jacksonville (11/19/23) Long Punt - 74 (Twice, last at Cleveland, 9/24/23)

**In20 -** 6 vs. Atlanta (10/29/23)

#### GROSS AVERAGE, 2022-2023

Since he entered the NFL in 2022, Tennessee's **Ryan Stonehouse** has a higher gross punting average than every other NFL punter.

#### NFL gross punting average leaders from 2022 to 2023:

Play	yer	<b>Current Team</b>	Gross Punt Avg.
1.	Ryan Stonehouse	Tennessee Titans	53.1
2.	A.J. Cole	Las Vegas Raiders	50.2
3.	Ethan Evans	Los Angeles Rams	49.5
	Jake Camarda	Tampa Bay Buccaneer	rs 49.5
	Bryan Anger	Dallas Cowboys	49.5
6.	Corey Bojorquez	Cleveland Browns	49.1
7.	Tommy Townsend	Kansas City Chiefs	49.0
8.	Michael Dickson	Seattle Seahawks	48.9
9.	Logan Cooke	Jacksonville Jaguars	48.3
10.	Thomas Morstead	New York Jets	48.1



#### **NFL RECORD: SINGLE-SEASON AVERAGE**

In 1940, Washington's Sammy Baugh punted 35 times for 1,799 yards, averaging 51.40 yards per punt. Eighty-two seasons later, the mark still stood as the best qualifying single-season punting average in NFL history, until Titans rookie punter Ryan Stonehouse broke the record in

Stonehouse, an undrafted rookie from Colorado State University, averaged 53.10 yards per attempt on 90 total punts-1.70 yards per punt ahead of Baugh's number.

Prior to Stonehouse's rookie campaign, Baugh's mark was one of the NFL's longest-held records. In the 2022 NFL Record & Fact Book, only three single-season individual records predated Baugh's punting mark, and all three of those were later tied: most safeties in a season (two by Green Bay's **Tom Nash** in 1932 and subsequently tied 18 times), most fumbles returned for a touchdown in a season (two by Boston's Harold McPhail in 1934 and tied 44 times), and most opponent fumbles returned for a touchdown in a season (two by McPhail in 1934 and tied 41 times).

To qualify for the single-season average record, a punter needs a minimum of 2.5 attempts per team game.

Highest single-season punting average (gross average) in NFL history (minimum 2.5 punts per team game):

						Punting
Play	/er	Team	Season	Punts	Yards	Average
1.	Ryan Stonehouse	Tennessee	2022	90	4,779	53.10
2.	Sammy Baugh	Washington	1940	35	1,799	51.40
3.	Shane Lechler	Oakland	2009	96	4,909	51.14
4.	Andy Lee	San Francisco	2011	78	3,970	50.90
5.	Corey Bojorquez	Buffalo	2020	41	2,082	50.78
6.	Shane Lechler	Oakland	2011	78	3,960	50.77
7.	Tommy Townsend	Kansas City	2022	53	2,672	50.42
8.	Brandon Fields	Miami	2012	74	3,715	50.20
9.	Thomas Morstead	New Orleans	2012	74	3,707	50.09
10.	A.J. Cole	Las Vegas	2021	64	3,202	50.03

#### **NFL ROOKIE RECORD: NET AVERAGE**

In addition to the NFL single-season gross punting average record he set in 2022, Titans punter Ryan Stonehouse also established a new record for net punting average in a season by a rookie. His 44.03 net yards per attempt exceeded the previous record of 42.64 yards, set by Indianapolis Colts rookie punter Rigoberto Sanchez in 2017.

Highest net punting average by a rookie, NFL history:

Player		Team	Season	Net Avg
1.	Ryan Stonehouse	Tennessee Titans	2022	44.03
2.	Rigoberto Sanchez	Indianapolis Colts	2017	42.64
3.	Michael Dickson	Seattle Seahawks	2018	42.47
4.	Jamie Gillan	Cleveland Browns	2019	41.59

#### 2022 NFL PUNTING LEADERS

Despite being a rookie, Titans punter Ryan Stonehouse led the NFL in punting average in 2022 and ranked fourth among the leaders in net punting average. He maintained his gross and net averages despite being ranked second in the NFL with 90 total punts. Only Denver's Corliss Waitman (96) had more punts than Stonehouse in 2022.

NFL gross punting average leaders in 2022:

Player		Team	Gross Punt Avg.
1.	Ryan Stonehouse	Tennessee Titans	53.10
2.	Tommy Townsend	Kansas City Chiefs	50.42
3.	Logan Cooke	Jacksonville Jaguars	49.34
4.	AJ Cole	Las Vegas Raiders	48.88
5.	Jake Camarda	Tampa Bay Buccanee	rs 48.85
6.	Jack Fox	Detroit Lions	48.56
7.	Corey Bojorquez	Cleveland Browns	48.51
8.	Michael Dickson	Seattle Seahawks	48.47
9.	Johnny Hekker	Carolina Panthers	48.46
10.	Bryan Anger	Dallas Cowboys	48.40

NFL net punting average leaders in 2022:

Player		Team	Net Punt Avg.
1.	Tommy Townsend	Kansas City Chiefs	45.58
2.	Michael Dickson	Seattle Seahawks	44.42
3.	Johnny Hekker	Carolina Panthers	44.12
4.	Ryan Stonehouse	Tennessee Titans	44.03
5.	AJ Cole	Las Vegas Raiders	43.90
6.	Logan Cooke	Jacksonville Jaguars	43.78
7.	Tress Way	Washington Commande	ers 42.89
8.	Bryan Anger	Dallas Cowboys	42.84
9.	Cameron Johnston	Houston Texans	42.59
10.	Drue Chrisman	Cincinnati Bengals	42.57

Page 92

#### SINGLE-GAME GROSS AVERAGE, TEAM HISTORY

Against the Los Angeles Chargers on Sept. 17, 2023, Ryan Stonehouse established a new franchise single-game record with a gross average of 61.2 yards per punt (minimum four punts to qualify), totaling 306 yards on five punts. It topped **Brett Kern's** previous franchise record of 60.5 yards, set on Oct. 25, 2020 against Pittsburgh.

In only his second season, Stonehouse has recorded six of the franchise's top 12 single-game gross punting averages (minimum four punts).

Highest single-game gross punting average, franchise history (min. 4 punts):

Play	/er	Date	Opponent	Punts	Gross Avg
1.	Ryan Stonehouse	9/17/23	L.A. Chargers	5	61.2
2.	Brett Kern	10/25/20	Pittsburgh	4	60.5
3.	Greg Montgomery	12/27/92	Buffalo	5	59.2
4.	Greg Montgomery	9/19/93	at San Diego	5	57.6
5.	Craig Hentrich	11/4/01	Jacksonville	4	57.5
6.	Ryan Stonehouse	12/4/22	at Philadelphia	7	57.3
7.	Ryan Stonehouse	9/11/22	N.Y. Giants	6	57.0
8.	Ryan Stonehouse	11/12/23	at Tampa Bay	4	56.8
	Brett Kern	9/24/17	Seattle	6	56.8
10.	Brett Kern	11/12/17	Cincinnati	6	56.5
11.	Ryan Stonehouse	12/18/22	at L.A. Chargers	7	56.0
12.	Ryan Stonehouse	9/19/22	at Buffalo	6	55.5

#### FRANCHISE SINGLE-SEASON LEADERS

As a rookie in 2022, Ryan Stonehouse set franchise and NFL records with a 53.10 gross punting average. His 44.03 net average ranked second in franchise history, while his 90 punts tied for the fourth-highest figure for the organization.

Highest gross punting average in a season, franchise history:

Player		Season	Gross Average	
1.	Ryan Stonehouse	2022	53.10	
2.	Brett Kern	2017	49.71	
3.	Brett Kern	2012	47.59	
4.	Brett Kern	2015	47.44	
5.	Craig Hentrich	1998	47.22	
6.	Brett Kern	2019	47.08	
7.	Brett Kern	2018	47.07	
8.	Greg Montgomery	1992	46.92	
9.	Brett Kern	2014	46.80	
10.	Greg Montgomery	1993	45.59	

#### Highest net punting average in a season, franchise history:

Player		Season	Net Average	
1.	Brett Kern	2017	44.56	
2.	Ryan Stonehouse	2022	44.03	
3.	Brett Kern	2019	43.12	
4.	Brett Kern	2018	41.69	
5.	Brett Kern	2014	40.76	
6.	Brett Kern	2021	40.43	
7.	Brett Kern	2012	40.36	
8.	Brett Kern	2015	40.34	
9.	Brett Kern	2013	39.70	
10.	Brett Kern	2011	39.37	

#### Most punts in a season, franchise history:

Pla	yer	Season	Punt	
1.	Rich Camarillo	1994	96	
2.	Cliff Parsley	1979	93	
3.	Cliff Parsley	1978	91	
4.	Ryan Stonehouse	2022	90	
	Craig Hentrich	1999	90	
6.	Craig Hentrich	2006	88	
	John James	1984	88	
	Lee Johnson	1986	88	
	Brett Kern	2015	88	
	Brett Kern	2014	88	

#### **MORE TITANS SPECIALISTS**

#### 13 - P TY ZENTNER

#### 6-2, 199, Rookie, Kansas State

- > Signed to the Titans practice squad on Dec. 6, 2023. He was promoted to the 53-man roster on Dec. 11, 2023.
- ➤ Prior to joining the Titans, he played in four games for the Texans in 2023 to begin his NFL career. Punted 14 times for 590 yards with two touchbacks and two inside the 20 for a gross average of 42.1 yards per punt and net average of 38.6 yards per punt.



- > Originally signed by the Philadelphia Eagles as a rookie free agent following the 2023 NFL Draft.
- ➤ Played in 41 games at Kansas State, serving as the team's kicker and punter during his collegiate career. Finished second in school history in career punting average (43.37). He earned All-Big 12 honors in two of his seasons: second-team in 2022 and honorable mention in 2021.
- > Started his collegiate career at Butler Community College before transferring to Kansas State.
- Native of Topeka, Kan.

#### 2023 Game Notes:

- > At Miami (12/11), made his Titans debut, averaging 48.8 gross yards and 44.8 net yards on five punts with two punts placed inside the 20. His first punt in a Titans uniform netted 47 yards after a fair catch. Later in the first quarter he launched a 53-yard punt.
- > Against Houston (12/17), punted eight times for a 45.3-yard gross average and a 38.6-yard net average with one punt placed inside the 20. He launched a 58-yard punt in the final minute of the fourth quarter, which was his longest career punt through six games. He pinned the Texans on their own three-yard line with a 47-yard punt on the final play of the third quarter.

## TITANS PRACTICE SQUAD CAPSULES



# TITANS PRACTICE SQUAD

No.	Name	Pos	Ht	Wt	Exp	College
90	Blacklock, Ross	DT	6-5	307	4	Texas Christian
28	Carter, Shyheim	DB	5-10	194	1	Alabama
92	Davidson, Marlon	DT	6-3	303	4	Auburn
47	Domann, JoJo	LB	6-1	230	2	Nebraska
30	Gowan, Tay	DB	6-2	185	2	Central Florida
82	Harrison, Tre'Shaun	WR	5-11	188	R	Oregon State
39	Jackson, Matthew	S	6-1	209	R	Eastern Kentucky
89	Odukoya, Thomas	TE	6-6	253	1	Eastern Michigan
61	Ojukwu, John	OL	6-5	309	R	Boise State
76	Rupcich, Andrew	OL	6-6	318	1	Culver-Stockton
48	Rush, Thomas	OLB	6-3	251	R	Minnesota
73	Simmons, Lachavious	OL	6-5	315	3	Tennessee State
80	Smith, Shi	WR	5-10	190	3	South Carolina
29	Thompson, Josh	DB	6-0	194	2	Texas

#### 90 - DT ROSS BLACKLOCK

#### 6-5, 307, 4th Year, Texas Christian

- Signed to practice squad on Nov. 15, 2023.
- ➤ Arrived in Tennessee with 41 games of experience, including three starts. He played games for the Houston Texans (2020-21), Minnesota Vikings (2022) and Jacksonville Jaguars (2023). His career totals prior to joining the Titans included 38 tackles, three sacks and one forced fumble.
- Appeared in one game for the Jaguars in 2023, after appearing in 11 games for the Vikings in 2022 and registering one sack.
- ➤ Initially drafted by the Texans in the second round (40th overall) of the 2020 NFL Draft. Played in 29 games for as a Texans with three starts, totaling 36 tackles, two sacks and three tackles for loss.
- > Played collegiately at Texas Christian University, where he played in 26 total games and finished his college career with 67 total tackles, 15.5 tackles for loss and 5.5 sacks.
- Native of Missouri City, Texas.

#### 2023 Game Notes:

> Against Carolina (11/26), made his Titans debut and posted one tackle.

#### 28 - DB SHYHEIM CARTER

#### 5-10, 194, 2nd Year, Alabama

- ➤ The Titans re-signed Carter to the practice squad on Jan. 3, 2023 after he previously served on the practice squad from Week 5 to Week 9 of 2023. He also spent time on the team's practice squad in 2021.
- ➤ In 2022, he spent a total of six games on the practice squad.
- Carte late in 2000
- He also spent time with Atlanta (2020) and Houston (2021).
- > The Kentwood, La., native tallied 101 tackles, three interceptions, two of which were returned for touchdowns, 18 passes defensed and two forced fumbles in 50 games at the University of Alabama.

#### 2023 Game Notes:

> Against Cincinnati (10/1), made his NFL debut and recorded a special teams tackle.

#### 92 - DT MARLON DAVIDSON

#### 6-3, 303, 4th NFL Season, Auburn

- > Signed as a free agent on October 25, 2023.
- > Prior to joining the Falcons, Davidson played in 19 games with the Falcons and totaled 29 tackles, one sack, one tackle for loss, two passes defensed and one fumble recovery.
- > Also spent time with San Francisco in 2023 during the offseason and during the regular season as a member of the practice squad.
- > Originally drafted by the Falcons in the second-round (47th overall) of the 2020 NFL Draft.
- ➤ Played collegiately at Auburn (2016-2019), where he started 51 games and earned second-team All-America honors in his final campaign. He tallied 175 tackles, 29.5 tackles for loss, 17 sacks, nine passes defensed, four forces fumbles, four fumbles recovered and three blocked kicks as a Tiger.
- > Native of Greenville, Ala.

#### TITANS PRACTICE SQUAD CAPSULES

#### 47 - LB JOJO DOMANN

#### 6-1, 230, 2nd Year, Nebraska

- > Signed to the Titans practice squad on Dec. 6, 2023.
- > Spent his rookie season in 2022 with the Colts, playing exclusively on special teams. Recorded seven tackles on kickoff coverage and one tackle on punt coverage.
- Scored a touchdown after returning a blocked punt against the Minnesota Vikings in Week 15
- > Originally signed with the Colts as a rookie free agent following the 2022 NFL Draft.
- Played in 51 games at Nebraska. He tallied 209 tackles, 25.5 tackles for loss, 5.5 sacks, two interceptions, 18 passes defensed, nine forced fumbles and two fumble recoveries.
- ➤ A native of Colorado Springs, Colo. , he was ranked the No. 1 overall prospect in Colorado by 247 Sports in 2015.

#### 30 - DB TAY GOWAN

#### 6-2, 185, 2nd Year, Central Florida

- > Signed to the practice squad on Oct. 9, 2023.
- > Gowan was originally drafted by the Cardinals in the sixth round (223rd overall) of the 2021 NFL Draft. He was traded to the Eagles during the 2021 season.
- > Prior to joining the Titans, he played in five games, most recently for the Vikings (three games) in 2022.
- > Gowan finished his college career at Central Florida after playing at Miami (Ohio) and Butler Community College. During his last season at Central Florida, he finished with 31 tackles, two interceptions, eight passes defensed, one fumble recovery and one tackle for loss
- He is a native of Covington, Ga.

#### 82 - WR TRE'SHAUN HARRISON

#### 5-11, 188, Rookie, Oregon State

- Tre'Shaun Harrison was signed by the Titans as a rookie free agent on May 12, 2023
- > In three seasons at Oregon State (2020-22), he played in 27 games with 17 starts. His career totals included 90 receptions for 1,147 yards and eight touchdowns. His yardage total tied for 29th in the Oregon State record books.
- > As a senior in 2022, he started all 12 games for the Beavers and led the offense with 52 receptions for 604 yards (11.6-yard average) and scored four touchdowns. He earned All-Pac-12 honorable mention.
- ➤ He transferred to Oregon State after two seasons at Florida State (2018-19), where he saw action in 24 games. He recorded 37 receptions for 355 yards and three touchdowns with the Seminoles and also had nine kickoff returns for 174 yards.
- He is a native of Seattle, Wash.

#### 39 - S MATTHEW JACKSON

#### 6-1, 209, Rookie, Eastern Kentucky

- > Matthew Jackson was signed by the Titans as an undrafted free agent on May 12, 2023.
- ▶ Jackson appeared in 50 games with 27 starts over five seasons at Eastern Kentucky (2018-22). His totals there included 294 tackles, 27.5 tackles for loss, eight sacks, two interceptions, 14 passes defensed, three forced fumbles and five fumble recoveries.
- > As a graduate in 2022, he started in 10 games and led the team with 87 tackles. He added 7.5 tackles for loss, two sacks, four passes defensed, one forced fumble and two fumble recoveries. He was named a third-team Stats Perform All-American, fourth-team Phil Steele/DraftScout All-American, Phil Steele first-team All-ASUN and an ASUN All-Conference selection.
- > As a senior in 2021, started all 11 games and tied for the team high with 102 tackles, while also leading the squad with 11 tackles for loss and tallying a pair of interceptions. He was an ASUN All-Conference selection.
- > A Nashville native, Jackson attended Hillsboro High School, where he was a team captain and the school's leading tackler as a senior in 2016. He was also a member of the track team, winning the city championship in the long jump.

#### 2023 Game Notes:

> At New Orleans (9/10), made his NFL debut on special teams.

#### 89 - TE THOMAS ODUKOYA

#### 6-6, 253, 1st Year, Eastern Michigan

- > Thomas Odukoya joined the Titans on May 13, 2022 as part of the NFL's International Player Pathway program, which allows participating teams a practice squad roster exemption.
- $\succ$  In 2022, Odukoya spent the entire season on the Titans practice squad as an international allocation.
- ➤ A native of Almere, Netherlands, Odukoya played four seasons at Eastern Michigan University (2018-21), where he saw action in 40 games with 30 starts. His career totals included 21 catches for 194 yards and four touchdowns.
- > As a graduate in 2021, he started all 13 games and tallied career-best marks in receptions (13) and receiving yards (130) and tied his career-high mark with two touchdowns.
- > He earned a scholarship to Eastern Michigan after competing at Garden City (Kan.) and West Hills-Coalinga (Calif.) junior colleges.

#### 61 - OL JOHN OJUKWU

#### 6-5, 309, Rookie, Boise State

- > John Ojukwu (last name pronounced "oh-JOO-koo") was signed by the Titans as a rookie free agent on May 12, 2023.
- ➤ In six seasons at Boise State (2017-22), he played in 56 games with 51 starts. He made 18 starts as a right tackle during his first two seasons and then transitioned to left tackle and started in all 33 games he played in his final three seasons. He ended his career with 43 consecutive starts.
- > As a graduate in 2022, he was the only Bronco to start all 14 games on offense. He did not allow a sack and did not commit a false start or a holding penalty. He was a team captain and was named to the All-Mountain West first team.
- > As a senior in 2021, he started all 12 games at left tackle and was named to the All-Mountain West first team.
- > He is a native of Boise, Idaho.

#### 76 - OL ANDREW RUPCICH

#### 6-6, 318, 1st Year, Culver-Stockton

- > Andrew Rupcich (last name pronounced "RUPP-sitch") was signed by the Titans as a rookie free agent on May 13, 2022.
- > In 2022, he spent all 17 games on the Titans practice squad.
- > During his college career, Rupcich appeared in 48 games, registering 48 consecutive starts at left tackle. He became the first three-time All-American at the same position in the NAIA.
- > As a fifth-year senior in 2021, he started all 11 games at left tackle and earned first-team All-American honors from the Associated Press, NAIA, and the American Football Coaches Association.
- > He is a native of Wonder Lake, III.

#### 48 - OLB THOMAS RUSH

#### 6-3, 251, Rookie, Minnesota

- > Thomas Rush was signed by the Titans as a rookie free agent on May 12, 2023.
- ➤ In five seasons at the University of Minnesota (2018-22), Rush played in 58 games with 19 starts and recorded 86 tackles, 13.5 tackles for loss, 8.5 sacks, five passes defensed, one forced fumble and one fumble recovery.
- ➤ As a graduate in 2022, he started all 13 games and tallied 34 tackles, 2.5 tackles for loss, 1.5 sacks, two passes defensed and one forced fumble. He was named All-Big Ten honorable mention.
- ➤ As a senior in 2021, he appeared in 13 games with five starts and notched 31 tackles, 7.5 tackles for loss, 5.5 sacks and one pass defensed.
- > He is a native of Marysville, Ohio.

#### 73 - OL LACHAVIOUS SIMMONS

#### 6-5, 315, 3rd NFL Season, Tennessee State

- Signed to practice squad on November 7, 2023.
- > Simmons joins the Titans with two games of NFL experience and three years of experience on the Bears (2020-22) and Cardinals (2022-23) practice squads.
- > Originally drafted by the Bears in the seventh-round (227th overall) of the 2020 NFL Draft.
- ➤ Played collegiately at Tennessee State (2015-19), where he started 26 of 41 games played and made starts are right guard, right tackle, left guard and left tackle during his college career.
- Native of Selma, Ala.

#### 80 - WR SHI SMITH

#### 5-10, 190, 3rd Year, South Carolina

- Signed to the practice squad on Sept. 26, 2023.
- > Smith was originally drafted by the Panthers in the sixth round (204th overall) of the 2021 NFL Draft and played two seasons in Carolina (2021-22).
- ▶ In 23 career games and six starts prior to joining the Titans, Smith totaled 28 receptions for 400 yards and two touchdowns.
- > In 2022, Smith caught 22 passes for 296 yards and two touchdowns in 17 games played, all career highs.
- ▶ He appeared in 43 games at South Carolina and started 35 games for the Gamecocks. He totaled 174 catches (fourth in school history) for 2,204 yards (eighth in school history) and 13 touchdowns in four seasons (2017–2020).
- ➤ He is a native of Union, S.C.

#### 29 - DB JOSH THOMPSON

#### 6-0, 194, 2nd NFL Season, Texas

- Signed to practice squad on November 7, 2023.
- > Rejoined the Titans after playing six games with the team in 2022. He was waived following 2023 training camp.
- > Initially signed as a rookie free agent by the Jaguars in 2022. Was signed to the Titans active roster on October 17, 2022. Registered four special teams tackles in his rookie campaign.
- > Played collegiately at Texas (2017-21), where he appeared in 45 games with 22 starts and totaled 109 tackles, 5.5 tackles for loss, two interceptions, nine passes defensed and a fumble recovery.
- Native of Nacogdoches, Texas.

#### **CONTACT INFORMATION**

Titans Practice Facility/Training Camp Site: Ascension Saint Thomas Sports Park 460 Great Circle Road Nashville, TN 37228

Nissan Stadium: One Titans Way Nashville, TN 37213

Media Resources: www.TennesseeTitans.com/media

#### Phone:

(615) 565-4000 (main) (615) 565-4100 (media relations) (615) 565-4200 (ticket office)

#### **Titans Football Communications:**

**Robbie Bohren** 

Vice President of Football Communications rbohren@titans.nfl.com

Jim Wyatt

Senior Writer/Editor jwyatt@titans.nfl.com

**Dwight Spradlin** 

Director of Football Communications dspradlin@titans.nfl.com

**Jared Puffer** 

Associate Director of Football Communications jpuffer@titans.nfl.com

**Kaylee Connors** 

Coordinator of Football Communications kconnors@titans.nfl.com

kconnors@iitans.nii.com

**Travis McDaniel** 

Football Communications Seasonal Assistant tmcdaniel@titans.nfl.com



#### **TITANS TV RATINGS**

2023 Titans television ratings in the Nashville market:

			Rating/	НН	
Date/Opp	Day/Time	Network	Share	(000)	Rank
9/10 at NO	Sun. noon	CBS	20.2/55	236	1
9/17 vs. LAC	Sun. noon	CBS	19.8/55	231	1
9/24 at Cle	Sun. noon	CBS	16.5/48	193	1
10/1 vs. Cin	Sun. noon	FOX	19.0/57	222	1
10/8 at Ind	Sun. noon	CBS	18.8/57	220	1
10/15 vs. Bal (London)	Sun. 8:30 a.m.	NFLN/WTVF	16.8/55	197	1
10/29 vs. Atl	Sun. noon	CBS	21.0/60	250	1
11/2 at Pit	Thu. 7:15 p.m.	Prime Video/WTVF#	15.2/36	181	1
11/12 at TB	Sun. noon	CBS	17.1/48	204	1
11/19 at Jax	Sun. noon	CBS	16.9/53	202	1
11/26 vs. Car	Sun. noon	FOX	17.8/49	213	1
12/3 vs. Ind	Sun. noon	CBS	19.3/55	230	2
12/11 at Mia	Mon. 7:15 p.m.	ESPN	19.3/49	230	1
12/17 vs. Hou	Sun. noon	CBS	TBA	TBA	TBA
12/24 vs. Sea	Sun. noon	CBS			
12/31 at Hou	Sun. noon	FOX			
TBD vs. Jax	TBD	TBD			
2023 Regular Se	ason Average		18.3/52	217	

<sup>\*</sup> Numbers for 11/2 at Pittsburgh are for WTVF only and do not include Prime Video streaming audience

Previous yearly Titans television ratings in the Nashville market (regular season only):

Season	Rtg/Shr/(000)	Season	Rtg/Shr/(000)	Season	Rtg/Shr
2022*	21.2/50/245	2013	25.0/41/259	2005	21.8/42
2021	27.1/50/239	2012	23.5/39/239	2004	26.5/48
2020	25.8/47/239	2011	27.7/46/285	2003	33.4/57
2019	24.1/44/238	2010	30.2/50/313	2002	26.8/49
2018	22.7/39/232	2009	30.9/50/315	2001	24.5/42
2017	19.9/35/204	2008	32.4/55/327	2000	29.1/50
2016	22.0/38/221	2007	28.6/49/276	1999	19.8/35
2015	21.3/37/211	2006	23.0/42/217		
2014	20.7/36/209				

<sup>\*</sup> New ratings methodology instituted in January 2022, resulting in less meaningful comparisons to prior years across all programming.

#### **TITANS PODCAST**



The OTP: Official Titans Podcast

Hosted by Mike Keith and Amie Wells, The OTP features contributions from TennesseeTitans.com senior writer/editor Jim Wyatt, Titans Radio analyst Dave McGinnis and various Titans players and guests each week.

## **TITANS TV PROGRAMMING**

TennesseeTitans.com/Media



#### **Titans All Access**

Airs locally throughout the season on Nashville's FOX 17 on Friday nights at 11:05 p.m., on MyTV 30 on Saturdays at 10;30 a.m., and on CW58 on Saturdays at 3 p.m.

Titans All Access also has affiliates in Chattanooga, Knoxville, Memphis, Jackson, Huntsville, Ala., and Paducah, Ky.



#### The Mike Vrabel Show

Airs throughout the season on Tuesday nights at 6:30 p.m. CT on WKRN Channel 2.



## **Titans Gameday**

SPORTSBOOK

Chris Harris, Dave McGinnis and Mike Keith get you the last word before kickoff on Titans Gameday, Sundays at 10:30am on WSMV4.

#### **TITANS RADIO**

Page 96



Titans Radio brings football to fans across the Mid-South in one of the NFL's largest radio networks, including Nashville flagship 104.5 The Zone. Play-by-play announcer **Mike Keith** connection with pro football across the Mid-South dates back to 1996, a year before the Oilers arrived in Tennessee, and he became the "Voice of the Titans" in 1999. Former Titans assistant coach and NFL head coach **Dave McGinnis** began serving as Titans Radio's color analyst in 2017, while Titans Radio gameday host **Rhett Bryan's** involvement with the broadcast dates back to 1997. **Amie Wells** has been reporting on the sidelines since 2018. Former Tennessee Volunteer and NFL offensive lineman **Ramon Foster** joins the Titans Radio crew in 2023.

#### TITANS RADIO WEEKLY PROGRAMMING

#### Monday:

"The Mike Vrabel Show" | 6-7 p.m. | Titans Radio/104.5 The Zone

#### Tuesday:

"Mac Talk" with Dave McGinnis & Rhett Bryan | 6-7 p.m. | 104.5 The Zone

#### Wednesday:

"Titans Tonight" with Keith Bulluck | 6-7 p.m. | Titans Radio/104.5 The Zone

#### Sunday (Noon Kickoff):

"Countdown to Kickoff" | 10-11 a.m. | 104.5 The Zone

"Titans Countdown" | 11 a.m.-12 p.m. | Titans Radio/104.5 The Zone

"Titans Talkback" | 3-5 p.m. | 104.5 The Zone

#### **TITANS RADIO AFFILIATES**

Flagship			
Nashville	WGFX	FM	104.5
Tennessee			
Camden	WRJB	FM	95.9
	WFWL	AM	1220
Chattanooga	WGOW	FM	102.3
Ü		AM	1150
Clarksville	WKFN	AM	540
		FM	104.1
Cleveland	WCLE	FM	104.1
Columbia	WKOM	FM	101.7
Cookeville	WKXD	FM	106.9
Dickson	WDKN	AM	1260
Franklin	WAKM	AM	950
Greeneville	WIKQ	FM	103.1
Jackson	WZDQ	FM	102.3
Knoxville	WOKI	FM	98.7
Lebanon	WANT	FM	98.9
Lebanon	WCOR	AM	1490
Lewisburg	WJJM	FM	94.3
Manchester	WMSR	FM	107.9
		AM	1320
Memphis	WKIM	FM	98.9
Morristown	WCRK	FM	105.7
Nashville	WGFX	FM	104.5
Shelbyville	WZNG	FM	100.9
		AM	1400
Tri-Cities	WXSM	AM	640
Union City	WQAK	FM	105.7

Tennessee			
Waverly	WQMV	FM	93.5
•		AM	1060
Winchester	WCDT	AM	1340
Alabama			
Birmingham	WJOX	FM	94.5
Bridgeport	WJTW	AM	1480
Florence	WQLT	FM	107.3
Huntsville	WUMP	AM	730
		FM	103.9
Huntsville	WVNN	AM	770
		FM	92.5
Scottsboro	WWIC	AM	1050
Kentucky			
Benton	WCBL	AM	1290
Bowling Green	WPTQ	FM	105.3
Cadiz	WKDZ	FM	106.5
Columbia	WAIN	FM	101.9
		AM	1270
Henderson	WSON	AM	860
		FM	96.5
Madisonville	WWKY	FM	97.7
Owensboro	WVJS	FM	92.9
		AM	1420

#### NISSAN STADIUM GAMEDAY MEDIA INFORMATION

#### **MEDIA RELATIONS CONTACTS**

Titans Media Relations (Press Box Seats 1-7): (615) 565-4450

Robbie Bohren, Vice President, Football Communications

Dwight Spradlin, Director of Football Communications

Jared Puffer, Associate Director of Football Communications (Field Contact)

Kaylee Connors, Coordinator of Football Communications

Travis McDaniel, Football Communications Seasonal Assistant (Media Will Call) Visiting Team Media Relations (Press Box Seats 29-32): (615) 565-4452

#### **DIRECTIONS TO NISSAN STADIUM**

FROM AIRPORT TO NISSAN STADIUM (APPROXIMATELY 15 MINUTES): Take I-40 West toward Nashville/Memphis to I-24 West (before downtown). Exit at James Robertson Parkway (Exit 48). Turn left at first light (Interstate Drive). Turn right on Woodland Street. Nissan Stadium will be on the left. Follow signs to parking lot ("M" lot on northwest corner/river side of stadium).

#### NISSAN STADIUM MEDIA WILL CALL/MEDIA ENTRANCE

The media will call window and media entrance are located in the northwest corner of Nissan Stadium near Gate 6. The media will call window opens three hours prior to kickoff.

#### **FIELD MEDIA VESTS**

All members of the media with field access during the game must wear a media vest. Still and video photographers will be issued tan vests, while team-affiliated photographers and videographers (scoreboard, social, coaches' shows, etc.) will be issued gray vests. Additionally, media with in-game field access will be issued an armband. All vests and armbands must be obtained prior to each game at the checkin table. Vest check-in is located on the third-floor landing near the press box. All vests must be returned at the conclusion of the game to Titans personnel or to the vest check-in table.

#### NISSAN STADIUM PRESS BOX INTERNET ACCESS

Wireless internet access is available free of charge in the Nissan Stadium press box. The login information will be available upon arrival in the press box. A limited number of ethernet lines also are available. Accessing the wireless network works the same in the Nissan Stadium press box as it does in most areas with free connectivity. Titans staff may be able to assist in a limited manner, but you should first contact your company's I.T. department with any questions.

#### FROM NISSAN STADIUM PRESS BOX TO INTERVIEW ROOMS

Take the press box elevator (Level 3) to field level (Level 1). The Titans interview room is immediately on the right. Turn left and continue straight along the concourse to reach the visiting team's interview room (white line).

#### POSTGAME POLICIES

Reporters with press box credentials will not be allowed on the field during pre-game activities or during the game itself. Press box credentials do NOT provide access to the field at the two-minute warning in the fourth quarter. Media will be allowed to gather in the Titans interview room to watch the end of the game or remain in the press box to make the short walk down to the field level at the conclusion of the game. Interviews with Titans players are not permitted on the field following the game. The press conference will begin approximately 10 minutes following the conclusion of the game and will be held in the interview room across from the Titans locker room. Key players also will be brought to the interview room. Simultaneously, the locker room will open to credentialed media members with a working function. The press conference audio will be played live over the press box speakers.

#### **POSTGAME QUOTES**

Quotes from each team's head coach and key players will be transcribed and distributed throughout the Nissan Stadium press box following the game. The quotes also will be available at www.TennesseeTitans.com/media.

#### POOL REPORTS

Pool reporters are assigned by the Pro Football Writers of America. Requests for pool reports with game officials must be made in advance through the home team's media relations. Interviews will be conducted virtually. Pool reports will be recorded, transcribed and then distributed in the press box.

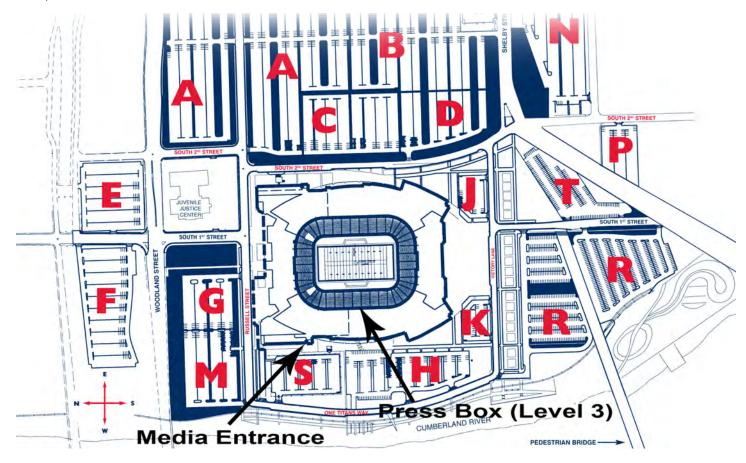
#### **EXITING NISSAN STADIUM**

FROM NISSAN STADIUM PRESS BOX TO STADIUM EXIT: Cross the press box catwalk to the third floor lobby. Take the stairs or elevator one floor down to Level 2. Exit through the doors and walk right to get to the "M" lot.

FROM NISSAN STADIUM TO AIRPORT (APPROXIMATELY 15 MINUTES): Take I-24 East toward Chattanooga to I-40 East toward Knoxville. The airport is at Exit

#### **NISSAN STADIUM PARKING AND MEDIA ENTRANCE**

The media will call window and media entrance are located in the northwest corner of Nissan Stadium near Gate 6. The media will call window opens three hours prior to kickoff.



Page 98



#### 2023 NFL SCHEDULE

Games grouped by start times and listed alphabetically by home team. Times listed are local.

#### WEEK 1

Thursday,	September	7,	2023
-----------	-----------	----	------

Det at KC (Thu) Detroit, 21-20

#### Sunday, September 10, 2023

Car at Atl Atlanta, 24-10 Hou at Bal Baltimore, 25-9 Cin at Cle Cleveland, 24-3 Jax at Ind Jacksonville, 31-21 TB at Min Tampa Bay, 20-17 Ten at NO New Orleans, 16-15 SF at Pit San Francisco, 30-7 Ari at Was Washington, 20-16 GB at Chi Green Bay, 38-20 IV at Den Las Vegas, 17-16 Mia at LAC Miami. 36-34 Philadelphia, 25-20 Phi at NF LAR at Sea LA Rams, 30-13 Dal at NYG Dallas, 40-0

#### Monday, September 11, 2023

Buf at NYJ (Mon) NY Jets, 22-16 (OT)

#### WEEK 2

#### Thursday, September 14, 2023

Min at Phi (Thu) Philadelphia, 34-28

#### Sunday, September 17, 2023

GB at Atl Atlanta, 25-24 LV at Buf Buffalo, 38-10 Bal at Cin Baltimore, 27-24 Sea at Det Seattle, 37-31 (OT) Ind at Hou Indianapolis, 31-20 KC at Jax Kansas City, 17-9 Chi at TB Tampa Bay, 27-17 LAC at Ten Tennessee, 27-24 (OT) NYG at Ari NY Giants, 31-28 SF at LAR San Francisco, 30-23 NYJ at Dal Dallas, 30-10 Was at Den Washington, 35-33 Mia at NE Miami, 24-17

#### Monday, September 18, 2023

NO at Car (Mon) New Orleans, 20-17 Cle at Pit (Mon) Pittsburgh, 26-22

#### WEEK 3

#### Thursday, September 21, 2023

NYG at SF (Thu) San Francisco, 30-12

#### Sunday, September 24, 2023

Ind at Bal Indianapolis, 22-19 (OT) Ten at Cle Cleveland, 27-3 Atl at Det Detroit, 20-6 NO at GB Green Bay, 18-17 Houston, 37-17 Hou at Jax Den at Mia Miami, 70-20 LAC at Min LA Chargers, 28-24 NE at NYJ New England, 15-10 Buf at Was Buffalo, 37-3 Car at Sea Seattle, 37-27 Dal at Ari Arizona, 28-16 Chi at KC Kansas City, 41-10 Pit at LV Pittsburgh, 23-18

#### Monday, September 25, 2023

Phi at TB (Mon) Philadelphia, 25-11

LAR at Cin (Mon) Cincinnati, 19-16

#### WEEK 4

Thursday, September 28, 2023

Det at GB (Thu) Detroit, 34-20

#### Sunday, October 1, 2023

Atl vs Jax (Wembley) Jacksonville, 23-7 Mia at Buf Buffalo, 48-20 Min at Car Minnesota, 21-13 Den at Chi Denver, 31-28 Bal at Cle Baltimore, 28-3 Pit at Hou Houston, 30-6 LAR at Ind LA Rams, 29-23 (OT) TB at NO Tampa Bay, 26-9 Was at Phi Philadelphia, 34-31 (OT) Cin at Ten Tennessee, 27-3 LA Chargers, 24-17 LV at LAC NE at Dal Dallas, 38-3 Ari at SF San Francisco, 35-16 KC at NYJ Kansas City, 23-20

#### Monday, October 2, 2023

Sea at NYG (Mon) Seattle, 24-3

#### WEEK 5

#### Thursday, October 5, 2023

Chi at Was (Thu) Chicago, 40-20

#### Sunday, October 8, 2023

Jax vs Buf (Tottenham) Jacksonville, 25-20 Hou at Atl Atlanta, 21-19 Car at Det Detroit, 42-24 Ten at Ind Indianapolis, 23-16 Miami, 31-16 NYG at Mia NO at NE New Orleans, 34-0 Bal at Pit Pittsburgh, 17-10 Cin at Ari Cincinnati, 34-20 Phi at LAR Philadelphia, 23-14 NYJ at Den NY Jets, 31-21 KC at Min Kansas City, 27-20 Dal at SF San Francisco, 42-10

#### Monday, October 9, 2023

GB at LV (Mon) Las Vegas, 17-13

#### WEEK 6

#### Thursday, October 12, 2023

Den at KC (Thu) Kansas City, 19-8

#### Sunday, October 15, 2023

Bal vs Ten (Tottenham) Baltimore, 24-16 Was at Atl Washington, 24-16 Min at Chi Minnesota, 19-13 Sea at Cin Cincinnati, 17-13 SF at Cle Cleveland, 19-17 NO at Hou Houston, 20-13 Ind at Jax Jacksonville, 37-20 Car at Mia Miami, 42-21 NF at IV Las Vegas, 21-17 LA Rams, 26-9 Ari at LAR Phi at NYJ NY Jets, 20-14 Det at TB Detroit, 20-6 NYG at Buf Buffalo, 14-9

#### Monday, October 16, 2023

Dal at LAC (Mon) Dallas, 20-17

#### WEEK 7

#### Thursday, October 19, 2023

Jax at NO (Thu) Jacksonville, 31-24

#### Sunday, October 22, 2023

Det at Bal Baltimore, 38-6 LV at Chi Chicago, 30-12 Cle at Ind Cleveland, 39-38 Buf at NE New England, 29-25 Was at NYG NY Giants, 14-7 Atl at TB Atlanta, 16-13 Pit at LAR Pittsburgh, 24-17 Ari at Sea Seattle, 20-10 GB at Den Denver, 19-17 LAC at KC Kansas City, 31-17 Mia at Phi Philadelphia, 31-17

#### Monday, October 23, 2023

SF at Min (Mon) Minnesota, 22-17

#### WEEK 8

#### Thursday, October 26, 2023

TB at Buf (Thu) Buffalo, 24-18

#### Sunday, October 29, 2023 Hou at Car Caro

Carolina, 15-13 LAR at Dal Dallas, 43-20 Min at GB Minnesota, 24-10 NO at Ind New Orleans, 38-27 NE at Mia Miami, 31-17 NYJ at NYG NY Jets, 13-10 (OT) Jax at Pit Jacksonville, 20-10 Atl at Ten Tennessee, 28-23 Phi at Was Philadelphia, 38-31 Cle at Sea Seattle, 24-20 Bal at Ari Baltimore, 31-24 KC at Den Denver, 24-9 Cin at SF Cincinnati, 31-17 Chi at LAC LA Chargers, 30-13

#### Monday, October 30, 2023

LV at Det (Mon) Detroit, 26-14

#### WEEK 9

#### Thursday, November 2, 2023

Ten at Pit (Thu) Pittsburgh, 20-16

#### Sunday, November 5, 2023

Mia vs KC (Frankfurt) Kansas City, 21-14 Min at Atl Minnesota, 31-28 Sea at Bal Baltimore, 37-3 Ari at Cle Cleveland, 27-0 LAR at GB Green Bay, 20-3 TB at Hou Houston, 39-37 Was at NE Washington, 20-17 Chi at NO New Orleans, 24-17 Ind at Car Indianapolis, 27-13 NYG at I V Las Vegas, 30-6 Dal at Phi Philadelphia, 28-23 Buf at Cin Cincinnati, 24-18

#### Monday, November 6, 2023

LAC at NYJ (Mon) LA Chargers, 27-6

#### WEEK 10

#### Thursday, November 9, 2023

Car at Chi (Thu) Chicago, 16-13

Sunday, November 12, 2023

Ind vs NE (Frankfurt) Indianapolis, 10-6 Cle at Bal Cleveland, 33-31 **2023 NFL SCHEDULE** 

#### Hou at Cin Houston, 30-27 SF at Jax San Francisco, 34-3 NO at Min Minnesota, 27-19 ( GB at Pit Pittsburgh, 23-19 Ten at TB Tampa Bay, 20-6 Atl at Ari Arizona, 25-23

Detroit, 41-38

Dallas, 49-17

Seattle, 29-26

NYJ at LV Las Vegas, 16-12 Monday, November 13, 2023 Den at Buf (Mon) Denver, 24-22

Thursday, November 16, 2023

Det at LAC

NYG at Dal

Was at Sea

TennesseeTitans.com/Media

#### **WEEK 11**

Baltimore, 34-20 Cin at Bal (Thu) Sunday, November 19, 2023 Dal at Car Dallas, 33-10 Pit at Cle Cleveland, 13-10 Chi at Det Detroit, 31-26 LAC at GB Green Bay, 23-20 Houston, 21-16 Ari at Hou Ten at Jax Jacksonville, 34-14 LV at Mia Miami, 20-13 NY Giants, 31-19 NYG at Was TB at SF San Francisco, 27-14 NYJ at Buf Buffalo, 32-6

Min at Den Denver, 21-20 Monday, November 20, 2023

Sea at LAR

Phi at KC (Mon) Philadelphia, 21-17

#### **WEEK 12**

LA Rams, 17-16

#### Thursday, November 23, 2023

GB at Det Green Bay, 29-22 Was at Dal Dallas, 45-10 SF at Sea San Francisco, 31-13

Friday, November 24, 2023 Mia at NYJ Miami. 34-13

Sunday, November 26, 2023 NO at Atl Atlanta, 24-15 Pit at Cin Pittsburgh, 16-10 Jax at Hou Jacksonville, 24-21 TB at Ind Indianapolis, 27-20 NE at NYG NY Giants, 10-7 Car at Ten Tennessee, 17-10 LAR at Ari LA Rams, 37-14 Cle at Den Denver, 29-12 KC at LV Kansas City, 31-17 Buf at Phi Philadelphia, 37-34 (OT)

Monday, November 27, 2023

Bal at LAC

Chi at Min (Mon) Chicago, 12-10

#### **WEEK 13**

Baltimore, 20-10

Sea at Dal (Thu) Dallas, 41-35

#### Sunday December 3, 2023

Sunday, December	3, 2023
LAC at NE	LA Chargers, 6-0
Det at NO	Detroit, 33-28
Atl at NYJ	Atlanta, 13-8
Ari at Pit	Arizona, 24-10
Den at Hou	Houston, 22-17
Ind at Ten	Indianapolis, 31-28 (OT)

Mia at Was	Miami, 45-15
Car at TB	Tampa Bay, 21-18
Cle at LAR	LA Rams, 36-19
SF at Phi	San Francisco, 42-19
KC at GB	Green Bay, 27-19

Monday, December 4, 2023

Cin at Jax (Mon) Cincinnati, 34-31 (OT)

#### **WEEK 14**

## Thursday, December 7, 2023

NE at Pit (Thu) New England, 21-18 Sunday, December 10, 2023 TB at Atl Tampa Bay, 29-25 LAR at Bal Baltimore, 37-31 (OT) Det at Chi Chicago, 82-13 Ind at Cin Cincinnati, 34-14 Jax at Cle Cleveland, 31-27 Car at NO New Orleans, 28-6 Hou at NYJ NY Jets, 30-6 Min at LV Minnesota, 3-0 Sea at SF San Francisco, 28-16 Buf at KC Buffalo, 20-17 Den at LAC Denver, 24-7 Phi at Dal Dallas, 33-13 Monday, December 11, 2023

#### **WEEK 15**

Tennessee, 28-27

NY Giants, 24-22

#### Thursday, December 14, 2023

Ten at Mia (Mon)

GB at NYG (Mon)

LAC at LV (Thu) Las Vegas, 63-21 Saturday, December 16, 2023

Min at Cin Cincinnati, 27-24 (OT) Pit at Ind Indianapolis, 30-13 Den at Det Detroit, 42-17

Sunday, December 17, 2023

Atl at Car Carolina, 9-7 Chi at Cle Cleveland, 20-17 TB at GB Tampa Bay, 34-20 NYJ at Mia Miami, 30-0 KC at NE Kansas City, 27-17 NYG at NO New Orleans, 24-6 Hou at Ten Houston, 19-16 (OT) SF at Ari San Francisco, 45-29 Was at LAR LA Rams, 28-20 Dal at Buf Buffalo, 31-10 Bal at Jax Baltimore, 23-7

Monday, December 18, 2023

Phi at Sea 5:15p (PT) ESPN/ABC

#### **WFFK 16**

#### Thursday, December 21, 2023

Jax at TB

marsaay, becem	501 21, 2020										
NO at LAR (Thu)	5:15p (PT)	Prime Video									
Saturday, December 23, 2023											
Cin at Pit (Sat)	4:30p (ET)	NBC									
Buf at LAC (Sat)	5:00p (PT)	Peacock									
Sunday, December	er 24, 2023										
Ind at Atl	1:00p (ET)	FOX									
GB at Car	1:00p (ET)	FOX									
Cle at Hou	12:00p (CT)	CBS									
Det at Min	12:00p (CT)	FOX									
Was at NYJ	1:00p (ET)	CBS									
Sea at Ten	12:00p (CT)	CBS									

4:05p (ET)

CBS

Ari at Chi	3:25p (CT)	FOX							
Dal at Mia	4:25p (ET)	FOX							
NE at Den	6:15p (MT)	NFLN							
Monday, December	Monday, December 25, 2023								
LV at KC (Mon)	12:00p (CT)	CBS							
NYG at Phi (Mon)	4:30p (ET)	FOX							
Bal at SF (Mon)	5:15p (PT)	ABC							

#### **WEEK 17**

Thursday, December 28, 2023										
NYJ at Cle (Thu)	8:15p (ET)	Prime Video								
Saturday, December	r 30, 2023									
Det at Dal (Sat) 7:15p (CT) ESPN/ABC										
Sunday, December 31, 2023										
Mia at Bal	1:00p (ET)	CBS								
NE at Buf	1:00p (ET)	CBS								
Atl at Chi	12:00p (CT)	CBS								
Ten at Hou	12:00p (CT)	FOX								
LV at Ind	1:00p (ET)	CBS								
Car at Jax	1:00p (ET)	CBS								
LAR at NYG	1:00p (ET)	FOX								
Ari at Phi	1:00p (ET)	FOX								
NO at TB	1:00p (ET)	FOX								
SF at Was	1:00p (ET)	FOX								
Pit at Sea	1:05p (PT)	FOX								
LAC at Den	2:25p (MT)	CBS								
Cin at KC	3:25p (CT)	CBS								
GB at Min	7:20p (CT)	NBC*								

#### **WEEK 18**

WEEK 10											
Saturday, January 6, 2024											
Game TB	D TE	BD E	SPN/ABC*								
Game TB	D TE	BD E	SPN/ABC*								
Sunday, .	January 7, 202	4									
Games TE	BD TE	3D	CBS*								
Games TE	BD TE	3D	FOX*								
Games TE	BD TE	3D	CBS*								
Games TE	BD TE	3D	FOX*								
Game TB	D TE	3D	NBC*								
Week 18	Game Pool Da	te/Time/Net	work TBD								
Sea at Ari	TE	3D	TBD								
Pit at Bal	TE	3D	TBD								
TB at Car	TE	3D	TBD								
Cle at Cin	TE	3D	TBD								
Min at De	t TE	3D	TBD								
Chi at GB	TE	3D	TBD								
Hou at Ind	d TE	3D	TBD								
KC at LAC	C TE	3D	TBD								
Den at LV	TE	3D	TBD								
Buf at Mia	ı TE	3D	TBD								
NYJ at NE	E TE	3D	TBD								
Atl at NO	TE	3D	TBD								
Phi at NY	G TE	3D	TBD								
LAR at SF	TE	3D	TBD								
Jax at Ter	ı TE	3D	TBD								
Dal at Wa	s TE	3D	TBD								

\* - Select Prime Time games subject to change; Week 18 games TBD

2023 NFL DIVISIONAL STANDINGS																	
AFC East	W	L	Т	Pct	Home	Road	Conf	Div	NFC East	W	L	Т	Pct	Home	Road	Conf	Div
Miami Dolphins	10	4	0	.714	6-1-0	4-3-0	7-3-0	4-1-0	x-Philadelphia Eagles	10	3	0	.769	5-1-0	5-2-0	6-2-0	3-1-0
Buffalo Bills	8	6	0	.571	6-2-0	2-4-0	4-5-0	2-2-0	x-Dallas Cowboys	10	4	0	.714	7-0-0	3-4-0	7-3-0	4-1-0
New York Jets	5	9	0	.357	3-5-0	2-4-0	3-7-0	1-4-0	New York Giants	5	9	0	.357	3-3-0	2-6-0	4-5-0	2-2-0
New England Patriots	3	11	0	.214	1-7-0	2-4-0	3-6-0	2-2-0	Washington Commanders	4	10	0	.286	1-5-0	3-5-0	2-8-0	0-5-0
AFC North	W	L	Т	Pct	Home	Road	Conf	Div	NFC North	W	L	Т	Pct	Home	Road	Conf	Div
x-Baltimore Ravens	11	3	0	.786	5-2-0	6-1-0	7-3-0	3-2-0	Detroit Lions	10	4	0	.714	5-2-0	5-2-0	6-3-0	2-2-0
Cleveland Browns	9	5	0	.643	7-1-0	2-4-0	6-3-0	3-2-0	Minnesota Vikings	7	7	0	.500	2-4-0	5-3-0	6-3-0	2-1-0
Cincinnati Bengals	8	6	0	.571	5-3-0	3-3-0	3-6-0	0-4-0	Green Bay Packers	6	8	0	.429	4-3-0	2-5-0	4-5-0	2-2-0
Pittsburgh Steelers	7	7	0	.500	4-4-0	3-3-0	5-5-0	3-1-0	Chicago Bears	5	9	0	.357	3-3-0	2-6-0	4-5-0	2-3-0
AFC South	w	L	Т	Pct	Home	Road	Conf	Div	NFC South	W	L	Т	Pct	Home	Road	Conf	Div
Jacksonville Jaguars	8	6	0	.571	3-5-0	5-1-0	6-5-0	4-1-0	Tampa Bay Buccaneers	7	7	0	.500	3-3-0	4-4-0	6-4-0	3-1-0
Indianapolis Colts	8	6	0	.571	3-4-0	5-2-0	6-4-0	3-2-0	New Orleans Saints	7	7	0	.500	4-3-0	3-4-0	4-5-0	2-2-0
Houston Texans	8	6	0	.571	5-2-0	3-4-0	5-4-0	2-2-0	Atlanta Falcons	6	8	0	.429	4-3-0	2-5-0	4-6-0	3-2-0
Tennessee Titans	5	9	0	.357	4-3-0	1-6-0	3-7-0	0-4-0	Carolina Panthers	2	12	0	.143	2-4-0	0-8-0	1-9-0	1-4-0
AFC West	W	L	Т	Pct	Home	Road	Conf	Div	NFC West	W	L	Т	Pct	Home	Road	Conf	Div
Kansas City Chiefs	9	5	0	.643	4-3-0	5-2-0	7-2-0	3-1-0	y-San Francisco 49ers	11	3	0	.786	5-1-0	6-2-0	9-1-0	5-0-0
Denver Broncos	7	7	0	.500	4-3-0	3-4-0	4-5-0	2-2-0	Los Angeles Rams	7	7	0	.500	4-3-0	3-4-0	5-4-0	4-1-0
Las Vegas Raiders	6	8	0	.429	5-3-0	1-5-0	4-5-0	2-2-0	Seattle Seahawks	6	7	0	.462	4-2-0	2-5-0	5-5-0	1-4-0
Los Angeles Chargers	5	9	0	.357	2-5-0	3-4-0	3-6-0	1-3-0	Arizona Cardinals	3	11	0	.214	2-5-0	1-6-0	2-7-0	0-5-0

x - Clinched Playoffs; y - Clinched Division; z - Clinched Home Field

Page 100

TITANS OFFENSIVE AND DEFENSIVE RANKINGS BY THE WEEK AND BY THE SEASON															
2023 Season NFL OFFENSE			AF	C OFFEN	ISE	2023 S	eason	NF	L <u>DEFEN</u>	SE	AF	C DEFEN	SE		
Week	Орр.	Tot	Rush	Pass	Tot	Rush	Pass	Week	Орр.	Tot	Rush	Pass	Tot	Rush	Pass
1	at NO	14	12	17	7	5	10	1	at NO	23	5	26	10	3	13
2	LAC	21	11	22	11	5	13	2	LAC	20	3T	28	9	1	14
3	at Cle	30	25T	29	14	12	14	3	at Cle	17	5	27	7	2	14
4	Cin	28	15	28	13	8	14	4	Cin	12	4	23	6	1	11
5	at Ind	24	18	28	11	10	14	5	at Ind	15	9	23	6	4	11
6	Bal	26	17	29	12	10	14	6	Bal	18	13	21	7	5	10
7	Bye	28	19	30	13	11	14	7	Bye	17	14	22	7	6	11
8	Atl	24	13	29	11	6	14	8	Atl	22	16	19	10	7	9
9	at Pit	23	12	26	11	6	13	9	at Pit	20	19	16	10	10	8
10	at TB	27	16	27T	13	8	14	10	at TB	19	16	17	9	8	8
11	at Jax	27 20T	18	27	13	10	14	11	at Jax	22	18	20	11	10	10
12	Car	28T	21T	26	14T	11	13	12	Car	17	15	18	8	8	10
13 14	Ind at Mia	26 25	17 18	27 24	12 12	9 9	14 12	13 14	Ind at Mia	17 17	13 14	22 22	8	6 7	11 11
14 15	at iviia Hou	25 26	18 18	24	12	9 8	12	14	at iviia Hou	17 19	14 17	22	10	9	11
16	Sea	20	10	24	12	0	12	16	Sea	19	17	22	10	9	11
17	at Hou							17	at Hou						
18	Jax							18	Jax						
		ason off	ensive ra	nkinas:						ason de	fensive ra	nkinas:			
Titans i		30	13	30	15	4	16		n 2022	23	1	32	13	1	16
Titans i		17	5	24	9	4	13	Titans i		12	2	25	5	2	12
Titans i		2T	2	23	2T	2	10	Titans i		28	19	29	14	9	16
Titans i		12	3	21	5	2	9	Titans i		21	12	24	11	7	13
Titans i	in 2018	25	7	29	11	3	14	Titans i	n 2018	8	18	6	5	8	4
Titans i	in 2017	23	15	23	9	8	11	Titans i	n 2017	13	4	25	5	1	12
Titans i	in 2016	11	3	25	5	2	11	Titans i	n 2016	20	2	30	11	1	16
Titans i	in 2015	30	25	25T	16	10	14	Titans i	n 2015	12	18	7	8	12	3
Titans i	n 2014	29	26	22	14	14	11	Titans i	n 2014	27	31	15	16	15	9
Titans i	n 2013	22	14	21	11	7	11	Titans i	n 2013	14	20	11	8	8	6
Titans i		26	21	22	12	10	11	Titans i		27	24	26	15	11	14
Titans i		17	31	12	8	16	5	Titans i		18T	24	14	11	11	10
Titans i		27	17	25	15	10	13	Titans i		26	20	29	13	10	14
Titans i		12	2	23	6	2	10	Titans i		28	11T	31	14	5T	16
Titans i		21	7	27	10	3	12	Titans i		7	6	9	3	3	4
Titans i		21	5	27	10	3	14	Titans i		5	5	10	4	3	9
Titans i		27	5	30	12	3	15	Titans i		32	30	27	16	15	15
Titans i		17	23	9	10	12	5	Titans i		19	22	17	10	11	7
Titans i		11	14	10	6	10	5	Titans i		27	18	26	13	11	12
Titans i		8	26	5	4	14	3	Titans i		12	1	30	9	1	15
Titans i		17	11	20	9	7	11	Titans i		10	2	25	5	2	13
Titans i		8	12	8T	5	8	4	Titans i		25	5	31	15	3	16
Titans i		14	7	16	8	6	8	Titans i		1	3	1	1	2	1
Titans i	n 1999	13	13	13T	6	9	5T	Titans i	n 1999	17	10	25	12	6	15

OPP TOUCHDOWNS

Rushina

Passing

Returns

41

9

29 24

3 0

38 55 39

14 18 14

36

1

25 21

0 2

32 36

9 5

27 25

43 51

10 11 17

34

6 3

48

28

40 55

21

15 31 21

4 8 3 2

16

34 32 48 25

10

7

23 31

35

11

21 24 33

3 2

12

12

1

16

46 51

20

12

52 35

18

29

10 7

20 27 27

5 6 2

40 46 20 39

17 7

8

5

10 26

3

# ROSTERS

#### 2023 TENNESSEE TITANS REGULAR SEASON STATISTICS

Won 5, Lost 9													
Date	W-L	Score	ОТ	Opponent	Attendance								
09/10	L	15-16		at New Orleans	70,024								
09/17	W	27-24	OT	L.A. Chargers	67,438								
09/24	L	3-27		at Cleveland	67,919								
10/01	W	27-3		Cincinnati	68,951								
10/08	L	16-23		at Indianapolis	65,287								
10/15	L	16-24		Baltimore	61,011								
10/29	W	28-23		Atlanta	68,008								
11/02	L	16-20		at Pittsburgh	65,969								
11/12	L	6-20		at Tampa Bay	62,725								
11/19	L	14-34		at Jacksonville	67,175								
11/26	W	17-10		Carolina	62,493								
12/03	L	28-31	OT	Indianapolis	65,262								
12/11	W	28-27		at Miami	66,068								
12/17	L	16-19	OT	Houston	66,219								
12/24				Seattle									
12/31				at Houston									
01/07				Jacksonville									
			_										

Statistic	Tenn.	Opp.
Total First Downs	245	273
Rushing	82	88
Passing	131	151
Penalty	32	34
3rd Down: Made/Att	58/177	71/193
3rd Down Pct.	32.8	36.8
4th Down: Made/Att	8/14	12/18
4th Down Pct.	57.1	66.7
Possession Avg.	29:11	30:49
Total Net Yards	4112	4750
Avg. Per Game	293.7	339.3
Total Plays	830	910
Avg. Per Play	5.0	5.2
Net Yards Rushing	1456	1580
Avg. Per Game	104.0	112.9
Total Rushes	366	409
Net Yards Passing	2656	3170
Avg. Per Game	189.7	226.4
Sacked/Yards Lost	50/340	41/291
Gross Yards	2996	3461
Att./Completions	414/250	460/309
Completion Pct.	60.4	67.2
Had Intercepted	10	4
Punts/Average	69/50.7	62/46.8
Net Punting Avg.	69/43.2	62/41.3
Penalties/Yards	92/741	85/683
Fumbles/Ball Lost	16/8	17/8
Touchdowns	25	27
Rushing	13	10
Passing	11	15
Returns	1	2

Score By Per	iods	Q1	Q2	Q3	Q4	OT		<u>PTS</u>
Team		51	91	52	57	6		257
Opponents		56	67	82	87	9	;	301
Scoring	TD	Rush	Rec	Ret	K-PAT	FG	S	PTS
Folk	0	0	0	0	22/24	27/28	0	103
Henry	10	10	0	0			0	60
Hopkins	6	0	6	0			0	36
Westbrook-Ikhir	ne 3	0	3	0			0	20
Levis	1	1	0	0			0	6
Molden	1	0	0	1			0	6
J. Simmons	1	0	1	0			0	6
Spears	1	1	0	0			0	6
Tannehill	1	1	0	0			0	6
Whyle	1	0	1	0			0	6
Hooker	0	0	0	0			0	2
Team	25	13	11	1	22/24	27/28	0	257
Opponents	27	10	15	2	23/24	38/39	0	301
2-Pt Conv: We	stbroo	k-Ikhine, 1	ΓM 1-1,	OPP 1-2	2			

Sacks: Autry 11, Landry 8.5, J. Simmons 5.5, Key 5, Al-Shaair 2, Edmunds LG 2, Edmunds TM 2, McCreary 2, Davidson LG 1, Davidson TM 1, Gibbens 1, Gipson 1, Johnson 1, Tart 1, TM 41, OPP 50

FUM/Lost: Levis 6/3, Tannehill 3/0, Garror 2/2, Moore 1/0, Philips 1/1, Spears 1/0, Stonehouse 1/1, Willis 1/1

GULAR SEAS		/IIAII		,0				
Rushing	No.	Yds	Avg	Long	TD			
Henry	230	884	3.8	63	10			
Spears	82	388	4.7	23	1			
Levis	25	57	2.3	11	1			
Tannehill	12	40	3.3	13	1			
Moore	2	39	19.5	38	0			
Burks	4	21	5.3	9	0			
Willis	5	21	4.2	11	0			
Hopkins	2	9 6	4.5 3.0	5 4	0			
Okonkwo Hooker	1	2	2.0	2	0			
Stonehouse	1	-11	-11.0	-11	0			
Team	366	1456	4.0	63	13			
Opponents	409	1580	3.9	56t	10			
Receiving	No.	Yds	Avg	Long	TD			
Hopkins	59	919	15.6	61t	6			
Okonkwo	43	395	9.2	39	0			
Spears	40	288	7.2	48	0			
Westbrook-Ikhine	28	370	13.2	33t	3			
Henry	27	203	7.5	46	0			
Moore	17	353	20.8	49	0			
Philips	13	166	12.8	29	0			
Burks	12 9	185 94	15.4 10.4	70 24	0 1			
Whyle Wesco	1	21	21.0	21	0			
J. Simmons	1	2	2.0	2t	1			
Team	250	2996	12.0	70	11			
Opponents	309	3461	11.2	55	15			
Interceptions	No.	Yds	Avg	Long	TD			
Molden	1	44	44.0	44t	1			
McCreary	1	18	18.0	18	0			
Hooker	1	10	10.0	10	0			
Murphy-Bunting	1	10	10.0	10	0			
Team	4 10	82	20.5	44t	1			
Opponents	10	72	7.2	28	1			
Punting	No.	Yds	Avg	Net	ТВ	In	Lq	Е
Stonehouse	53	2812	53.1	43.9	10	28	74	1
Zentner	13	606	46.6	41.0	2	3	58	0
Folk	2	81	40.5	39.0	0	0	41	0
Team	69	3499	50.7	43.2	12	31	74	1
Opponents	62	2899	46.8	41.3	2	23	62	0
Punt Returns	Ret	FC	Yds	Avg	Long	TD		
Garror	21	5	159	7.6	15	0		
Kinsey	8	2	67	8.4	21	0		
K. Jackson	6	3	48	8.0	14	0		
Philips	4	0	23	5.8	12	0		
Team	39	10	297	7.6	21	0		
Opponents	25	15	279	11.2	70	0		
Kirl M.B. Corre		V.I.						
Kickoff Returns Spears	<b>No.</b> 13	<u>Yds</u> 270	Avg	Long				
Moore	3	63	20.8 21.0	33 23	0 0			
Philips	1	13	13.0	13	0			
Team	17	346	20.4	33	0			
Opponents	27	621	23.0	36	0			
F 10					-			
Field Goals	1-19	20-29	30-39	40-49	<u>50+</u>			
Folk	0/0	9/9	8/8	6/6	4/5			
Team	0/0	9/9	8/8	6/6	4/5			
Opponents	0/0	18/18	10/10	5/6	5/5			

Folk: (50G,27G,31G,45G,29G)(33G,41G)(44G)(53G, 35G)(27G,53G,34G) (26G,27G,38G)()(36G,36G,48G) (38G,51N,27G)()(53G)(24G,46G)(28G,23G)(45G) OPP: (26G,33G,52G)(27G,30G,33G)(48G,52G)(21G) (43G,35G,28G) (41G,28G,23G,29G,20G,36G)(29G,49G, 39G)(29G,30G)(25G,35G)(30G,25G)(50G) (23G,46G, 23G,28G)(44B,20G,31G)(23G,27G,53G,54G)

Passing	Att	Cmp	Yds	Cmp%	Yds/Att	TD	TD%	Int	Int%	Long	Sack/Lost	Rating
Levis	249	147	1792	59.0	7.20	8	3.2	4	1.6	61t	27/175	85.3
Tannehill	158	98	1128	62.0	7.14	2	1.3	6	3.8	70	19/135	71.9
Willis	5	4	74	80.0	14.80	0	0.0	0	0.0	48	4/30	118.8
Henry	2	1	2	50.0	1.00	1	50.0	0	0.0	2t	0/0	95.8
Team	414	250	2996	60.4	7.24	11	2.7	10	2.4	70	50/340	81.4
Opponents	460	309	3461	67.2	7.52	15	3.3	4	0.9	55	41/291	96.7

n

TITANS SPECIAL TEAMS STATISTICS													
		TACKLES   FUMBLES   BLOCKS				BLOCKS							
PLAYER	Tot	Solo	Asst	FF	FR	PAT	FG	PUNT					
Rice, Monty	9	6	3	0	0	0	0	0					
Kendall, Anthony	8	4	4	0	0	0	0	0					
Gifford, Luke	6	3	3	0	0	0	0	0					
Hooker, Amani	4	3	1	1	1	0	0	0					
Jackson, Matthew	4	2	2	0	0	0	0	0					
Rader, Kevin	4	2	2	0	0	0	0	0					
Weaver, Rashad	4	3	1	0	0	0	0	0					
Dowell, Colton	3	2	1	0	0	0	0	0					
Edmunds, Terrell	3	2	1	0	0	0	0	0					
Gibbens, Jack	3	1	2	0	0	0	0	0					
Avery, Tre	2	1	1	0	0	0	0	0					
Chestnut, Julius	2	1	1	0	0	0	0	0					
Domann, Jojo	2	0	1	0	0	0	0	0					
Jones, Joe	2	0	2	0	0	0	0	0					
Moore, Chris	2	1	1	1	0	0	0	0					
Wallace, K'Von	2	2	0	0	0	0	0	0					
Campbell, Chance	1	0	1	0	0	0	0	0					
Carter, Shyheim	1	0	1	0	0	0	0	0					
Cox, Morgan	1	1	0	0	0	0	0	0					
Molden, Elijah	1	1	0	0	0	0	0	0					
Okonkwo, Chig	1	0	1	0	0	0	0	0					
Reese IV, Otis	1	0	1	0	0	0	0	0					
Stonehouse, Ryan	1	1	0	0	0	0	0	0					
Whyle, Josh	1	1	0	0	0	0	0	0					
Autry, Denico	0	0	0	0	0	1	1	0					
TEAM TOTALS:	68	37	30	2	1	1	1	0					

0.0

0.0

0.0

0.0

40.0

0.0

0.0

0.0

0.0

283.0

🗑 TennesseeTitans.com/Media

Carter, Shyheim

Vildor, Kindle

Jackson, Matthew

Stallworth, Taylor

**TEAM TOTALS:** 

PLAYER	Tot	TACKLI Solo	FUMBLES FF FR		
		3010	Asst	ГГ	<u> FR</u>
Hopkins, DeAndre	3	3	0	0	0
Spears, Tyjae	2	2	0	0	1
Dowell, Colton	1	1	0	0	0
Hooker, Amani	1	1	0	0	0
Moore, Chris	1	1	0	0	0
Henry, Derrick	0	0	0	0	1
Levis, Will	0	0	0	0	2
Okonkwo, Chig	0	0	0	0	1
Tannehill, Ryan	0	0	0	0	1
TEAM TOTALS:	8	8	0	0	6

**MISCELLANEOUS STATISTICS** 

Legend:
Tot Total Tackles
Solo Unassisted Tackles
Asst Assisted Tackles
Sk Quarterback Sacks
Yds Yards Lost on Sack
QBP Quarterback Pressure
TFL Tackle for Loss
Int Interceptions
Yds Interception Return Yards
TD Interceptions Return Touchdowns
PD Passes Defensed
FF Forced Fumble
FR Fumble Recoveries

Yds . . . . Yards on Fumble Returns

## 2023 SEATTLE SEAHAWKS REGULAR SEASON STATISTICS

	WON 6, LOST 7			* RUSHING	No. Yds Avg Long TD
1991/14   37-31   OT   1   Detroit   66,434   Charbonnet   95   412   6.3   23   1   1   1   1   1   1   1   1   1		I.A. Rams	68.683		
1992   1992   1992   1993   1994   1995   1995   1995   1995   1995   1995   1995   1995   1995   1995   1995   1995   1995   1995   1995   1995   1995   1995   1995   1995   1995   1995   1995   1995   1995   1995   1995   1995   1995   1995   1995   1995   1995   1995   1995   1995   1995   1995   1995   1995   1995   1995   1995   1995   1995   1995   1995   1995   1995   1995   1995   1995   1995   1995   1995   1995   1995   1995   1995   1995   1995   1995   1995   1995   1995   1995   1995   1995   1995   1995   1995   1995   1995   1995   1995   1995   1995   1995   1995   1995   1995   1995   1995   1995   1995   1995   1995   1995   1995   1995   1995   1995   1995   1995   1995   1995   1995   1995   1995   1995   1995   1995   1995   1995   1995   1995   1995   1995   1995   1995   1995   1995   1995   1995   1995   1995   1995   1995   1995   1995   1995   1995   1995   1995   1995   1995   1995   1995   1995   1995   1995   1995   1995   1995   1995   1995   1995   1995   1995   1995   1995   1995   1995   1995   1995   1995   1995   1995   1995   1995   1995   1995   1995   1995   1995   1995   1995   1995   1995   1995   1995   1995   1995   1995   1995   1995   1995   1995   1995   1995   1995   1995   1995   1995   1995   1995   1995   1995   1995   1995   1995   1995   1995   1995   1995   1995   1995   1995   1995   1995   1995   1995   1995   1995   1995   1995   1995   1995   1995   1995   1995   1995   1995   1995   1995   1995   1995   1995   1995   1995   1995   1995   1995   1995   1995   1995   1995   1995   1995   1995   1995   1995   1995   1995   1995   1995   1995   1995   1995   1995   1995   1995   1995   1995   1995   1995   1995   1995   1995   1995   1995   1995   1995   1995   1995   1995   1995   1995   1995   1995   1995   1995   1995   1995   1995   1995   1995   1995   1995   1995   1995   1995   1995   1995   1995   1995   1995   1995   1995   1995   1995   1995   1995   1995   1995   1995   1995   1995   1995   1995   1995   1995   1995   1995   1995   1995   1995			-		
100/28   24 - 3			-		
10/22 W 20-10	10/02 W 24- 3	at N.Y. Giants	-		9 34 3.8 8 0
10/29 W 24-20   Claveland   68,807   Bob   20   3   3   0   3t   1   1   3   3   0   3t   1   1   1   1   1   1   1   1   1	10/15 L 13-17	at Cincinnati	66,385	Lock	4 16 4.0 11 0
11/12   12   13   13   13   14   15   16   17   18   18   18   18   18   18   18	10/22 W 20-10	Arizona	68,781	Eskridge	2 5 2.5 10 0
11/12   12   29   2-66   Washington   6   72   72   70   70   70   70   70   70	10/29 W 24-20	Cleveland	68,807	Bobo	1 3 3.0 3t 1
11/19   1.6-17   at L. A. Rame   68,702   Lockett	11/05 L 3-37	at Baltimore	70,753	TEAM	298 1196 4.0 45 9
11/30 L 35-1   at Dallar   93,367   Metcalf   5711   10.9   36   4   11/30 L 15-28   at San Francisco   71,816   Smith-Nijsha   49   493   10.1   35   2   12/18   Philadelphia   70   70   Malker   21   206   94   20   10.1   35   2   10   10.1   35   2   10   10.1   35   3   10   10.1   35   3   10   10.1   35   3   10   10.1   35   3   10   10.1   35   3   10   10.1   35   3   10   10.1   35   3   10   10.1   35   3   10   10.1   35   3   10   10.1   35   3   10   10.1   35   3   10   10.1   35   3   10   10.1   35   3   10   10.1   35   3   10   10.1   35   3   10   10.1   35   3   10   10.1   35   3   10   10.1   35   3   10   10.1   35   3   10   10.1   35   3   10   10.1   35   3   10   10.1   35   3   10   10.1   35   3   10   10.1   35   3   10   3   10   3   10   3   10   3   10   3   10   3   10   3   10   3   10   3   10   3   10   3   10   3   10   3   10   3   10   3   10   3   10   3   10   3   10   3   10   3   10   3   10   3   10   3   10   3   10   3   10   3   10   3   10   3   10   3   10   3   10   3   10   3   10   3   10   3   10   3   10   3   10   3   10   3   10   3   10   3   10   3   10   3   10   3   10   3   10   3   10   3   10   3   10   3   10   3   10   3   10   3   10   3   10   3   10   3   10   3   10   3   10   3   10   3   10   3   10   3   10   3   10   3   10   3   10   3   10   3   10   3   10   3   10   3   10   3   10   3   10   3   10   3   10   3   10   3   10   3   10   3   10   3   10   3   10   3   10   3   10   3   10   3   10   3   10   3   10   3   10   3   10   3   10   3   10   3   10   3   10   3   10   3   10   3   10   3   10   3   10   3   10   3   10   3   10   3   10   3   10   3   10   3   10   3   10   3   10   3   10   3   10   3   10   3   10   3   10   3   10   3   10   3   10   3   10   3   10   3   10   3   10   3   10   3   10   3   10   3   10   3   10   3   10   3   10   3   10   3   10   3   10   3   10   3   10   3   10   3   10   3   10   3   10   3   10   3   10   3   10   3   10   3   10   3   10   3   10   3   10   3   10   3   10   3	11/12 W 29-26	Washington	68,721	OPPONENTS	362 1604 4.4 72 17
11/30 L 35-41	11/19 L 16-17	at L.A. Rams	72,704	* RECEIVING	No. Yds Avg Long TD
12/18	11/23 L 13-31		68,702	Lockett	
12/18	11/30 L 35-41	at Dallas	93,367	Metcalf	
12/21			71,816		
Nation		_			
Parkinson					
Seal		-			
Rushing	01/07		_		
Passing					
Pensing				-	
Penalty	-				
STEAD DOWN: Made/Att   S3/159   S1/177   TEAM   285 325	_				
Att   Down   Path	-				
## INTERCEPTIONS No. Yds Avg Long TD  ## INTERCEPTIONS NO. Yds No.					
The Composition   Pote   The Composition   Pote   Possession   Posse					
POSSESSION AVG   27:22   32:38   Love   2 7 3.5 7 0			• -		
TOTAL NET YARDS					
Avg. Per Game					
NET YARDS RUSHING					
NET YARDS RUSHING   1196   1604   TEAM	•			_	
NET YARDS RUSHING Avg. Per Game 92.0 123.4 OPPONENTS NOT YARDS PASSING NOT YARDS PAS	=				
Avg. Per Game         92.0         123.4         OPPONENTS         12         362         7 EVITIARDS PASSING         362.8         362.8         360.7         Mo. Yda         Avg. Per Game         232.9         243.6         Dickson         50.2472         49.4         43.8         62.0         73.0           Avg. Per Game         232.9         243.6         TEAM         50.2472         49.4         43.8         62.0         73.0           Gross Yards         33253         341.6         FOPPONENTS         48.216.8         8.22 to 10.0         10.6         66.4         FUNT RETURNS         Ret FC         Vg.					
NET YARDS PASSING ANG. Per Game 232.9 243.6 Dickson 50 2472 49.4 43.8 6 20 73 0			123.4	OPPONENTS	12 39 3.3 24 0
NET YARDS PASSING Avg. Per Game 232.9 243.6 Sacked/Yards Lost 32/225 39/249 OPPONENTS 48 2316 48.3 42.4 2 16 66 0 Gross Yards 3253 3416  **PUNT RETURNS Ret FC Yds Avg Long TD Dallas 22 13 243 11.0 32 0 Completion Pot. 64.0 66.4 TEAM 22 13 243 11.0 32 0 OPPONENTS AVE. PUNT RETURNS Ret FC Yds Avg Long TD Dallas 22 13 243 11.0 32 0 OPPONENTS AVE. PUNT RETURNS Ret FC Yds Avg Long TD Dallas 22 13 243 11.0 32 0 OPPONENTS AVE. PUNT RETURNS Ret FC Yds Avg Long TD Dallas 22 13 243 11.0 32 0 OPPONENTS AVE. PUNT RETURNS Ret FC Yds Avg Long TD Dallas 22 13 243 11.0 32 0 OPPONENTS AVE. PUNT RETURNS Ret FC Yds Avg Long TD Dallas 22 13 243 11.0 32 0 OPPONENTS AVE. PUNT RETURNS Ret FC Yds Avg Long TD Dallas 22 13 243 11.0 32 0 OPPONENTS AVE. PUNT RETURNS Ret FC Yds Avg Long TD Dallas 22 13 243 11.0 32 0 OPPONENTS AVG LONG TD Returns PASSING P	•		362		
Sacked/Yards   Lost   32/225   39/249   OPPONENTS   48 2316   48 .3   42 .4   2 16   66   0   0   0   0   0   0   0   0	NET YARDS PASSING	G 3028	3167	Dickson	
Second   S	Avg. Per Game	232.9	243.6	TEAM	50 2472 49.4 43.8 6 20 73 0
Att./Completions	Sacked/Yards L	ost 32/225	39/249	OPPONENTS	48 2316 48.3 42.4 2 16 66 0
Completion Pct.	Gross Yards	3253	3416	* PUNT RETURNS	Ret FC Yds Avg Long TD
Had Intercepted	Att./Completion	ns 445/285	473/314	Dallas	22 13 243 11.0 32 0
PUNTS/AVERAGE	Completion Pct	. 64.0	66.4	TEAM	22 13 243 11.0 32 0
NET PUNTING AVG.   50/43.8   48/42.4   Dallas	Had Intercepted	d 12	9	OPPONENTS	26 7 163 6.3 24 0
PENALTIES/YARD    96/847   81/650   Eskridge   8   224   28.0   66   0   0   0   0   0   0   0   0	PUNTS/AVERAGE	50/49.4	48/48.3	* KICKOFF RETURNS	No. Yds Avg Long TD
TOUCHDOWNS	NET PUNTING AVG.		48/42.4	Dallas	11 284 25.8 34 0
TOUCHDOWNS Rushing Passing Returns Ret	PENALTIES/YARDS	96/847	81/650	Eskridge	
Rushing					
Passing Returns 3 0 0 0 0 0 0 0 0 26 26 26 26 38 0 10 0 0 0 26 25 0 26 38 0 0 0 0 0 0 0 0 0 0 0 0 0 0 0 0 0 0					
Returns	_		= -		
* SCORE BY PERIODS Q1 Q2 Q3 Q4 OT PTS TEAM	_				
TEAM 81 65 66 62 6 280 OPPONENTS 0/0 3/3 9/10 7/7 3/6 OPPONENTS 64 102 53 99 0 318 Myers: (36G,42G,39N)(45N,56N,25G)(43G,35G,33G, * SCORING TD-Ru-Pa-Rt K-PAT FG S PTS 37G,39G)(53N,34G)(55G,23G)(21G,48G)(32G)(33G) Myers 0 0 0 0 26/26 26/33 0 104 (45G,43G,33G,45G,43G)(54G,43G,52G,55N)(51G,53N, Metcalf 7 0 7 0 0 42 30G)(42N)(40G) Walker 7 6 1 0 0 42 OPP: (57B,56N,38G,54G,45G)(38G)(47G,44G,55N) Lockett 4 0 4 0 0 0 26 (55G)(52G)(44G,34N)(25G,27G)(37G,45G,31G)(49G, Bobo 3 1 2 0 0 18 47G)(22G)(32G)(30G,31G,38G,32G)() Smith-Njigba 2 0 2 0 0 12 Brooks 1 0 0 1 0 6 Charbonnet 1 1 0 0 1 0 6 Charbonnet 1 1 0 0 0 0 6 G. Smith 1 1 0 0 0 0 6 G. Smith 1 1 0 0 0 0 6 G. Smith 1 1 0 0 0 0 6 G. Smith 1 1 0 0 0 0 6 G. Smith 1 1 0 0 0 1 0 6 G. Smith 1 1 0 0 1 0 0 6 G. Smith 1 1 1 0 0 0 0 6 G. Smith 1 1 0 0 1 0 0 6 G. Smith 1 1 0 0 1 0 0 6 G. Smith 1 1 0 0 1 0 0 6 G. Smith 1 1 0 0 1 0 0 6 G. Smith 1 1 0 0 1 0 0 6 G. Smith 1 1 0 0 1 0 0 6 G. Smith 1 1 0 0 1 0 0 6 G. Smith 1 1 0 0 1 0 0 6 G. Smith 1 1 0 0 1 0 0 6 G. Smith 1 1 0 0 1 0 0 6 G. Smith 1 1 0 0 1 0 0 6 G. Smith 1 1 0 0 1 0 0 6 G. Smith 1 1 0 0 0 0 6 G. Smith 1 1 0 0 1 0 0 6 G. Smith 1 1 0 0 1 0 0 6 G. Smith 1 1 0 0 1 0 0 6 G. Smith 1 1 0 0 1 0 0 6 G. Smith 1 1 0 0 0 1 0 0 6 G. Smith 1 1 0 0 0 1 0 0 6 G. Smith 1 1 0 0 0 1 0 0 6 G. Smith 1 1 0 0 0 1 0 0 6 G. Smith 1 1 0 0 0 1 0 0 6 G. Smith 1 1 0 0 0 1 0 0 6 G. Smith 1 1 0 0 0 1 0 0 6 G. Smith 1 1 0 0 0 1 0 0 6 G. Smith 1 1 0 0 0 1 0 0 6 G. Smith 1 1 0 0 0 1 0 0 6 G. Smith 1 1 0 0 0 1 0 0 6 G. Smith 1 1 0 0 0 1 0 0 6 G. Smith 1 1 0 0 0 1 0 0 6 G. Smith 1 1 0 0 0 1 0 0 6 G. Smith 1 1 0 0 0 1 0 0 6 G. Smith 1 1 0 0 0 1 0 0 6 G. Smith 1 1 0 0 0 1 0 0 6 G. Smith 1 1 0 0 0 1 0 0 6 G. Smith 1 1 0 0 0 1 0 0 6 G. Smith 1 1 0 0 0 1 0 0 6 G. Smith 1 1 0 0 0 1 0 0 6 G. Smith 1 1 0 0 0 1 0 0 6 G. Smith 1 1 0 0 0 1 0 0 6 G. Smith 1 1 0 0 0 1 0 0 6 G. Smith 1 1 0 0 0 1 0 0 6 G. Smith 1 1 0 0 0 1 0 0 6 G. Smith 1 1 0 0 0 1 0 0 6 G. Smith 1 1 0 0 0 1 0 0 6 G. Smith 1 1 0 0 0 0 0 0 0 6 G. Smith 1 1 0 0 0 0 0 0 0 0 0 0 0 0 0 0 0 0 0				-	
OPPONENTS  64 102 53 99 0 318 Myers: (36G,42G,39N)(45N,56N,25G)(43G,35G,33G,  * SCORING  TD-Ru-Pa-Rt K-PAT  FG 8 PTS  37G,39G)(53N,34G)(55G,23G)(21G,48G)(32G)(33G)  Myers  0 0 0 0 26/26 26/33 0 104 (45G,43G,33G,45G,43G)(54G,43G,52G,55N)(51G,53N,  Metcalf  7 0 7 0 0 42 30G)(42N)(40G)  Walker  7 6 1 0 0 42 OPP: (57B,56N,38G,54G,45G)(38G)(47G,44G,55N)  Lockett  4 0 4 0 0 0 18 47G)(22G)(32G)(30G,31G,38G,32G)(  Smith-Njigba  2 0 2 0 0 0 18 47G)(22G)(32G)(30G,31G,38G,32G)(  Smith-Njigba  1 0 0 1 0 0 6  T. Brown  1 0 0 1 0 0 6  Charbonnet  1 1 0 0 0 1 0 0 6  Parkinson  1 0 1 0 0 0 1 0 0 6  Witherspoon  1 0 0 1 0 0 0 6  Witherspoon  1 0 0 1 0 0 0 6  Witherspoon  1 0 0 1 0 0 0 6  Witherspoon  1 0 0 1 0 0 0 6  TEAM  29 9 17 3 26/26 26/33 0 280  OPPONENTS  36 17 19 0 34/35 22/26 0 318					
* SCORING         TD-Ru-Pa-Rt         K-PAT         FG         S PTS         37G,39G)(53N,34G)(55G,23G)(21G,48G)(32G)(33G)           Myers         0         0         0         26/26         26/33         0         104         (45G,43G,33G,45G,43G)(54G,43G,52G,55N)(51G,53N, Metcalf         7         0         7         0         0         42         30G)(42N)(40G)           Walker         7         6         1         0         0         42         OPP: (57B,56N,38G,54G,45G)(38G)(47G,44G,55N)           Lockett         4         0         4         0         2         0         26         (55G)(52G)(44G,34N)(25G,27G)(37G,45G,31G)(49G, BG)           Bobo         3         1         2         0         0         18         47G)(22G)(32G)(30G,31G,38G,32G)()           Smith-Njigba         2         0         2         0         0         12           Brooks         1         0         0         1         0         6           T. Brown         1         0         0         6         0         6           Parkinson         1         0         1         0         6         6           Witherspoon         1         0         0         6					
Myers 0 0 0 0 26/26 26/33 0 104 (45G,43G,33G,45G,43G)(54G,43G,52G,55N)(51G,53N, Metcalf 7 0 7 0 0 42 30G)(42N)(40G)  Walker 7 6 1 0 0 42 OPP: (57B,56N,38G,54G,45G)(38G)(47G,44G,55N)  Lockett 4 0 4 0 0 26 (55G)(52G)(44G,34N)(25G,27G)(37G,45G,31G)(49G, Bobo 3 1 2 0 0 18 47G)(22G)(32G)(30G,31G,38G,32G)()  Smith-Njigba 2 0 2 0 0 12  Brooks 1 0 0 1 0 6  T. Brown 1 0 0 1 0 6  Charbonnet 1 1 0 0 0 0 6  Parkinson 1 0 1 0 0 6  G. Smith 1 1 0 0 0 6  Witherspoon 1 0 0 1 0 6  TEAM 29 9 17 3 26/26 26/33 0 280  OPPONENTS 36 17 19 0 34/35 22/26 0 318					
Metcalf 7 0 7 0 0 7 0 0 42 30G)(42N)(40G) Walker 7 6 1 0 0 42 OPP: (57B,56N,38G,54G,45G)(38G)(47G,44G,55N) Lockett 4 0 4 0 0 26 (55G)(52G)(44G,34N)(25G,27G)(37G,45G,31G)(49G, Bobo 3 1 2 0 0 18 47G)(22G)(32G)(30G,31G,38G,32G)() Smith-Njigba 2 0 2 0 0 12 Brooks 1 0 0 1 0 6 T. Brown 1 0 0 1 0 6 Charbonnet 1 1 0 0 0 1 0 6 Parkinson 1 0 1 0 0 0 6 G. Smith 1 1 0 0 0 6 Witherspoon 1 0 0 1 0 6 Witherspoon 1 0 0 1 0 6 TEAM 29 9 17 3 26/26 26/33 0 280 OPPONENTS 36 17 19 0 34/35 22/26 0 318					
Walker 7 6 1 0 0 42 OPP: (57B,56N,38G,54G,45G)(38G)(47G,44G,55N) Lockett 4 0 4 0 0 26 (55G)(52G)(44G,34N)(25G,27G)(37G,45G,31G)(49G, Bobo 3 1 2 0 0 18 47G)(22G)(32G)(30G,31G,38G,32G)() Smith-Njigba 2 0 2 0 0 12 Brooks 1 0 0 1 0 6 T. Brown 1 0 0 1 0 6 Charbonnet 1 1 0 0 0 0 6 Parkinson 1 0 1 0 0 0 6 G. Smith 1 1 0 0 0 0 6 Witherspoon 1 0 0 1 0 6 Witherspoon 29 9 17 3 26/26 26/33 0 280 OPPONENTS 36 17 19 0 34/35 22/26 0 318	=				130)(340,430,320,33N)(310,33N,
Lockett 4 0 4 0 0 26 (55G)(52G)(44G,34N)(25G,27G)(37G,45G,31G)(49G, Bobo 3 1 2 0 0 18 47G)(22G)(32G)(30G,31G,38G,32G)()  Smith-Njigba 2 0 2 0 0 1 0 12 Brooks 1 0 0 1 0 6  T. Brown 1 0 0 1 0 6  Charbonnet 1 1 0 0 0 0 0 6  Parkinson 1 0 1 0 0 0 0 6  G. Smith 1 1 0 0 0 0 0 6  Witherspoon 1 0 0 1 0 0 6  TEAM 29 9 17 3 26/26 26/33 0 280  OPPONENTS 36 17 19 0 34/35 22/26 0 318					54G 45G)(38G)(47G 44G 55N)
Bobo 3 1 2 0 0 18 47G)(22G)(32G)(30G,31G,38G,32G)() Smith-Njigba 2 0 2 0 0 12 Brooks 1 0 0 1 0 6 T. Brown 1 0 0 1 0 6 Charbonnet 1 1 0 0 0 6 Parkinson 1 0 1 0 0 6 G. Smith 1 1 0 0 0 6 Witherspoon 1 0 0 1 0 6 TEAM 29 9 17 3 26/26 26/33 0 280 OPPONENTS 36 17 19 0 34/35 22/26 0 318					
Smith-Njigba       2       0       2       0       0       12         Brooks       1       0       0       1       0       6         T. Brown       1       0       0       1       0       6         Charbonnet       1       1       0       0       6         Parkinson       1       0       1       0       0       6         G. Smith       1       1       0       0       0       6         Witherspoon       1       0       0       1       0       6         TEAM       29       9       17       3       26/26       26/33       0       280         OPPONENTS       36       17       19       0       34/35       22/26       0       318					
Brooks 1 0 0 1 0 6  T. Brown 1 0 0 1 0 6  Charbonnet 1 1 0 0 0 6  Parkinson 1 0 1 0 0 6  G. Smith 1 1 0 0 0 6  Witherspoon 1 0 0 1 0 6  TEAM 29 9 17 3 26/26 26/33 0 280  OPPONENTS 36 17 19 0 34/35 22/26 0 318				1,0,(220,(320,(300	,,,,,,,,,,,,,,,,,,,,,,,,,,,,,,,,,,,,,,,
T. Brown 1 0 0 1 0 6 Charbonnet 1 1 0 0 0 0 6 Parkinson 1 0 1 0 0 6 G. Smith 1 1 0 0 0 6 Witherspoon 1 0 0 1 0 6 TEAM 29 9 17 3 26/26 26/33 0 280 OPPONENTS 36 17 19 0 34/35 22/26 0 318					
Charbonnet 1 1 0 0 0 0 6  Parkinson 1 0 1 0 0 6  G. Smith 1 1 0 0 0 6  Witherspoon 1 0 0 1 0 6  TEAM 29 9 17 3 26/26 26/33 0 280  OPPONENTS 36 17 19 0 34/35 22/26 0 318					
Parkinson       1       0       1       0       0       6         G. Smith       1       1       0       0       6         Witherspoon       1       0       0       1       0       6         TEAM       29       9       17       3       26/26       26/33       0       280         OPPONENTS       36       17       19       0       34/35       22/26       0       318					
G. Smith 1 1 0 0 0 6 Witherspoon 1 0 0 1 0 6 TEAM 29 9 17 3 26/26 26/33 0 280 OPPONENTS 36 17 19 0 34/35 22/26 0 318					
Witherspoon 1 0 0 1 0 6 TEAM 29 9 17 3 26/26 26/33 0 280 OPPONENTS 36 17 19 0 34/35 22/26 0 318					
TEAM 29 9 17 3 26/26 26/33 0 280 OPPONENTS 36 17 19 0 34/35 22/26 0 318					
OPPONENTS 36 17 19 0 34/35 22/26 0 318	-				
2-Pt Conv: Lockett, TM 1-2, OPP 1-1					
	2-Pt Conv: Locke	tt, TM 1-2, OPP 1	-1		

SACKS: Mafe 7, Ja. Reed 6, Brooks 4.5, Taylor 4.5, Williams LG 4.5, Williams TM 3, D. Jones 3.5, Witherspoon 3, Wagner 2.5, Nwosu 2, M. Adams 1, T. Brown 1, Edwards 1, TM 39, OPP 32

FUM/LOST: G. Smith 3/2, Dallas 2/2

* PASSING	Att	Cmp	Yds	Cmp%	Yds/Att	TD	TD% Int	Int%	Long	Sack/Lost	Rating
G. Smith	402	259	2918	64.4	7.26	15	3.7 9	2.2	73t	27/ 210	89.1
Lock	43	26	335	60.5	7.79	2	4.7 3	7.0	51	4/ 15	71.4
Dallas	0	0	0			0	0			1/ 0	
TEAM	445	285	3253	64.0	7.31	17	3.8 12	2.7	73t	32/ 225	87.4
OPPONENTS	473	314	3416	66.4	7.22	19	4.0 9	1.9	54t	39/ 249	93.0



Page 104

**TEAM NOTES** 

## REGULAR SEASON: THE LAST TIME THE TENNESSEE TITANS ...

#### **GAMES WON**

TennesseeTitans.com/Media

## WON BY SCORING IN THE LAST TWO MINUTES OF REGULATION

**By Titans**—Derrick Henry 3-yard run and Nick Folk PAT (1:49 remaining) at Miami, 12/11/23 (W)

**By Opponents**—Cameron Dicker 43-yard field goal (0:04 remaining), at Los Angeles Chargers, 12/18/22 (L)

#### **WON OVERTIME GAME**

By Titans—at Tennessee 27, L.A. Chargers 24, 9/17/23 (W)

**By Opponents**—Houston 19, at Tennessee 16, 12/17/23 (L)

#### **WON BY 20 OR MORE POINTS**

By Titans—at Tennessee 27, Cincinnati 3, 10/1/23 (W)

**By Opponents**—Tennessee 14, at Jacksonville 34, 11/19/23 (L)

#### **WON BY SHUTOUT**

By Titans—at Tennessee 20, Jacksonville 0, 12/12/21 (W)

**By Opponents**—at Denver 16, Tennessee 0, 10/13/19 (L)

#### **TEAM SCORING**

#### **SCORED 50 POINTS**

By Titans—Never in Titans era (since 1999)

**By Oilers**—Houston 58, vs. Cleveland 14, 12/9/90 (W)

By Opponents—at Houston 57, Tennessee 14, 10/1/17 (L)

#### SCORED 40 POINTS

By Titans—at Houston 38, Tennessee 41, 1/3/21 (W)

By Opponents—Tennessee 7, at Buffalo 41, 9/19/22 (L)

#### **SCORED 20 POINTS IN A QUARTER**

**By Titans**—21 points in second quarter, vs. Cincinnati, 10/1/23 (W)

**By Opponents**—24 points in third quarter, at Buffalo, 9/19/22 (L)

#### **SCORED 30 POINTS IN A HALF**

**By Titans**—35 points in first half, at Indianapolis, 11/29/20 (W)

**By Opponents**—38 points in first half, vs. Cleveland, 12/6/20 (L)

#### SCORED TOUCHDOWNS ON OFFENSE, DEFENSE AND SPECIAL TEAMS

**By Titans**—One rushing, two interception returns, two punt returns, vs. Jacksonville, 12/30/12 (W)

**By Opponents**—Four passing, one interception return, two punt returns, at Oakland, 9/29/02 (L)

## SCORED A TOUCHDOWN ON FIRST OFFENSIVE POSSESSION

**By Titans**—Will Levis 1-yard run, vs. Houston, 12/17/23 (L)

**By Opponents**—Alec Pierce 36-yard reception, vs. Indianapolis, 12/3/23 (L)

#### TEAM YARDAGE TOTALS

#### 500 TOTAL NET YARDS

By Titans—at Seattle (532 yards), 9/19/21 (W)
By Opponents—vs. Kansas City (530 yards), 11/10/19 (W)

#### **400 TOTAL NET YARDS**

**By Titans**—at Miami (403 yards), 12/11/23 (W)

**By Opponents**—at Indianapolis (429 yards), 10/8/23 (L)

#### **TEAM DEFENSE**

#### **HELD OPPONENT WITHOUT A TOUCHDOWN**

**By Titans**—at Tennessee 27, Cincinnati 3, 10/1/23 (W)

By Opponents—at Tampa Bay 20, Tennessee 6, 11/12/23 (L)

## HELD OPPONENT TO 200 OR FEWER NET YARDS OF OFFENSE

By Titans—at Houston (161 yards), 10/30/22 (W)

By Opponents—at Cleveland (94 net yards), 9/24/23 (L)

## HELD OPPONENT TO 50 OR FEWER YARDS RUSHING

By Titans—at Jacksonville (19 yards), 1/7/23 (L)
By Opponents—at Tampa Bay (42 yards),
11/12/23 (L)

## HELD OPPONENT TO 100 OR FEWER NET YARDS PASSING

**By Titans**—at Miami (78 net yards), 10/8/17 (L) **By Opponents**—at Cleveland (68 net yards), 9/24/23 (L)

#### SEVEN OR MORE SACKS BY TEAM (DEFENSE)

By Titans—at Arizona (8 sacks), 12/10/17 (L)

**By Opponents**—vs. Houston (7 sacks), 12/17/23 (L)

#### SIX OR MORE SACKS BY TEAM (DEFENSE)

By Titans—vs. Atlanta (6 sacks), 10/29/23 (W)

**By Opponents**—vs. Houston (7 sacks), 12/17/23 (L)

#### FIVE OR MORE SACKS BY TEAM (DEFENSE)

**By Titans**—at Miami (5 sacks), 12/11/23 (W)

**By Opponents**—vs. Houston (7 sacks), 12/17/23 (L)

## FORCED FIVE OR MORE OPPONENT TURNOVERS

**By Titans**—vs. N.Y. Jets (4 interceptions, 1 fumble), 12/17/12 (W)

**By Opponents**—vs. Houston (4 interceptions, 1 fumble), 11/21/21 (L)

## FORCED FOUR OR MORE OPPONENT TURNOVERS

By Titans—vs. Jacksonville (4 interceptions, 0 fumbles), 12/12/21 (W)

By Opponents—vs. Jacksonville (1 interception, 3 fumbles), 12/11/22 (L)

#### SPECIAL TEAMS

#### **KICKOFF RETURNED FOR TOUCHDOWN**

**By Titans**—A.J. Brown (42 yards) at Indianapolis, 11/29/20 (W)

By Opponents—Jakeem Grant (102 yards) at Miami, 9/9/18 (L)

#### **OPENING KICKOFF RETURNED FOR TOUCHDOWN**

**By Titans**—Derrick Mason (101 yards) at Cincinnati, 11/18/01 (W)

**By Opponents**—Josh Huff (107 yards) at Philadelphia, 11/23/14 (L)

#### **PUNT RETURNED FOR TOUCHDOWN**

**By Titans**—Darius Reynaud (twice—69 yards and 81 yards) vs. Jacksonville, 12/30/12 (W)

By Opponents—Jakeem Grant (74 yards) at Miami, 10/9/16 (W)

#### FIELD GOAL BLOCKED

**By Titans**—Denico Autry at Miami (Jason Sanders), 12/11/23 (W)

**By Opponents**—Justin Reid, vs. Houston (Stephen Gostkowski), 10/18/20 (W)

#### FIELD GOAL BLOCKED, RETURNED FOR TD

**By Titans**—Tye Smith (63 yards) at Indianapolis (Adam Vinatieri's FG blocked by Dane Cruikshank), 12/1/19 (W)

**By Opponents**—Rob Morris (68 yards) at Indianapolis (Gary Anderson's FG blocked by Montae Reagor), 12/5/04 (L)

#### PUNT BLOCKED

**By Titans**—Tim Shaw vs. Pittsburgh (Drew Butler), 10/11/12 (W)

**By Opponents**—Nick Cross, vs. Indianapolis (Ryan Stonehouse), 12/3/23 (L)

#### PUNT BLOCKED AND RETURNED FOR TD

**By Titans**—Jason McCourty vs. Indianapolis (Pat McAfee's punt blocked by Patrick Bailey and recovered in end zone by McCourty), 10/30/11 (W)

By Opponents—Grant Stuard (18 yards), vs. Indianapolis (Ryan Stonehouse's punt blocked by Nick Cross), 12/3/23 (L)

#### FIVE FIELD GOALS

**By Titans**—Nick Folk (5) at New Orleans, 9/10/23 (L)

**By Opponents**—Justin Tucker (6), vs. Baltimore, 10/15/23 (L)

#### **FOUR FIELD GOALS**

**By Titans**—Nick Folk (5) at New Orleans, 9/10/23 (L)

**By Opponents**—Ka'imi Fairbairn (4), vs. Houston, 12/17/23 (L)

#### THREE FIELD GOALS

By Titans—Nick Folk (3) at Pittsburgh, 11/2/23

**By Opponents**—Ka'imi Fairbairn (4), vs. Houston, 12/17/23 (L)



#### REGULAR SEASON: THE LAST TIME THE TENNESSEE TITANS ...

#### SUCCESSFUL ONSIDE KICK

By Titans-Rob Bironas kicks and Daimion Stafford recovers, vs. Arizona, 12/15/13 (L)

By Opponents—Connar Barth kicks and Adrian Amos recovers, at Chicago, 11/27/16 (W)

#### MISSED PAT

By Titans—Nick Folk vs. Houston, 12/17/23 (L) By Opponents-Justin Tucker (kick blocked),

vs. Baltimore, 10/15/23 (L)

#### TWO-POINT CONVERSIONS

#### **TWO-POINT CONVERSION MADE**

By Titans-Nick Westbrook-Ikhine (pass from Will Levis) at Miami, 12/11/23 (W)

By Opponents—Trey Pipkins (pass from Justin Herbert), vs. L.A. Chargers, 9/17/23 (W)

#### **TWO-POINT CONVERSION FAILED**

By Titans-vs. Cleveland (run failed), 12/6/20 (L)

By Opponents-vs. Houston (pass failed, 12/24/22 (L)

#### **DEFENSIVE TWO-POINT CONVERSION**

By Titans-Amani Hooker vs. Indianapolis, 12/3/23 (L)

#### INDIVIDUAL OFFENSIVE **PERFORMANCES**

#### **INDIVIDUAL WITH 200 SCRIMMAGE YARDS**

By Titans-Derrick Henry (228 yards) at Houston, 10/30/22 (W)

By Opponents-Todd Gurley (276 yards), vs. Los Angeles Rams, 12/24/17 (L)

#### RUSHING TOUCHDOWN AND RECEIVING **TOUCHDOWN**

By Titans—Derrick Henry (1 rushing, 1 receiving) at Carolina, 11/3/19 (L)

By Opponents—Jerome Ford (1 rushing, 1 receiving), at Cleveland, 9/24/23 (L)

#### RUSHING TOUCHDOWN AND PASSING TOUCHDOWN

By Titans—Derrick Henry (1 passing, 1 rushing) vs. Cincinnati, 10/1/23 (W)

By Opponents—Trevor Lawrence (2 passing, 2 rushing), at Jacksonville, 11/19/23 (L)

#### INDIVIDUAL RUSHING

#### 200 YARDS RUSHING

By Titans-Derrick Henry (219 yards) at Houston, 10/30/22 (W)

By Opponents-Le'Veon Bell (204 yards) vs. Pittsburgh, 11/17/14 (L)

#### **150 YARDS RUSHING**

By Titans-Derrick Henry (219 yards) at Houston, 10/30/22 (W)

By Opponents-Zack Moss (165 yards), at Indianapolis, 10/8/23 (L)

#### **100 YARDS RUSHING**

By Titans—Derrick Henry (102 yards) vs. Indianapolis, 12/3/23 (L)

By Opponents—Devin Singletary (121 yards), vs. Houston, 12/17/23 (L)

#### **CONSECUTIVE 100-YARD RUSHING GAMES**

By Titans-Derrick Henry vs. Jacksonville, 12/11/22 (L); at Los Angeles Chargers, 12/18/22 (L); vs. Houston, 12/24/22 (L)

#### **30 OR MORE CARRIES**

By Titans—Derrick Henry (30 carries) at Jacksonville, 1/7/23 (L)

By Opponents-Melvin Gordon (32 carries) at San Diego, 11/6/16 (L)

#### **RUSHING PLAY OF 80 OR MORE YARDS**

By Titans-Derrick Henry (94 yards) vs. Houston, 10/18/20 (W)

By Opponents-Lamar Miller (97 yards), at Houston, 11/26/18 (L)

#### **RUSHING PLAY OF 50 OR MORE YARDS**

By Titans-Derrick Henry (63 yards) vs. Baltimore, 10/15/23 (L)

By Opponents—Zack Moss (56 yards), at Indianapolis, 10/8/23 (L)

#### THREE TOUCHDOWNS RUSHING

By Titans-Derrick Henry (3) vs. Buffalo, 10/18/21 (W)

By Opponents—Corey Dillon (4) at Cincinnati, 12/4/97 (L)

#### TWO TOUCHDOWNS RUSHING

By Titans—Derrick Henry (2) at Miami, 12/11/23 (W)

By Opponents—Raheem Mostert (2), at Miami, 12/11/23 (W)

#### **INDIVIDUAL PASSING**

#### **400 YARDS PASSING**

By Titans-Ryan Fitzpatrick (402 yards) vs. Arizona, 12/15/13 (L)

By Opponents—Patrick Mahomes (446 yards), at Kansas City, 11/6/22 (L)

#### 300 YARDS PASSING

By Titans-Will Levis (327 yards) at Miami, 12/11/23 (W)

By Opponents—Gardner Minshew II (312 yards), vs. Indianapolis, 12/3/23 (L)

#### **CONSECUTIVE 300-YARD PASSING GAMES**

By Titans-Matt Hasselbeck vs. Baltimore (358 yards), 9/18/11 (W), vs. Denver (311 yards), 9/25/11 (W)

#### **FIVE TOUCHDOWN PASSES**

By Titans-Steve McNair vs. Jacksonville, 12/26/99 (W)

By Opponents-Blake Bortles vs. Jacksonville, 12/6/15 (W)

#### **FOUR TOUCHDOWN PASSES**

By Titans—Will Levis vs. Atlanta, 10/29/23 (W)

By Opponents—Josh Allen, at Buffalo, 9/19/22

#### 50 OR MORE PASS ATTEMPTS

By Titans—Ryan Tannehill (52 att) vs. Houston, 11/21/21 (L)

By Opponents-Patrick Mahomes (68), at Kansas City, 11/6/22 (L)

#### 40 OR MORE PASS ATTEMPTS

By Titans—Ryan Tannehill (52 att) vs. Houston,

By Opponents-Gardner Minshew II (42), vs. Indianapolis, 12/3/23 (L)

#### 30 OR MORE COMPLETIONS

By Titans-Ryan Tannehill (35 comp) vs. Houston, 11/21/21 (L)

By Opponents—Trevor Lawrence (30 comp), vs. Jacksonville, 12/11/22 (L)

#### NO SACKS ALLOWED

By Titans—vs. Buffalo, 10/18/21 (W)

By Opponents—at Pittsburgh, 11/2/23 (L)

#### **COMPLETION OF 80 OR MORE YARDS**

By Titans-Ryan Tannehill (91 yards) at Oakland, 12/8/19 (W)

By Opponents—Jared Goff (80 yards), vs. Los Angeles Rams, 12/24/17 (L)

#### **COMPLETION OF 50 OR MORE YARDS**

By Titans-Will Levis (61 yards) vs. Atlanta, 10/29/23 (W)

By Opponents—Gardner Minshew II (55 yards), vs. Indianapolis, 12/3/23 (L)

#### INDIVIDUAL RECEIVING

#### 200 YARDS RECEIVING

By Titans-Kenny Britt (225 yards) vs. Philadelphia, 10/24/10 (W)

By Opponents—DeAndre Hopkins (238 yards) at Houston, 11/30/14 (L)

#### **150 YARDS RECEIVING**

By Titans-A.J. Brown (155 yards) at Indianapolis, 10/31/21 (W)

By Opponents—Evan Engram (162 yards), vs. Jacksonville, 12/11/22 (L)

#### **100 YARDS RECEIVING**

By Titans-DeAndre Hopkins (124 yards) at Miami, 12/11/23 (W)

By Opponents—Michael Pittman Jr. (105 vards) and Alec Pierce (100 yards), vs. Indianapolis,

#### **CONSECUTIVE 100-YARD RECEIVING GAMES**

By Titans-A.J. Brown vs. Kansas City (133 yards), 10/24/21 (W), at Indianapolis (155 yards), 10/31/21 (W)

#### **10 OR MORE RECEPTIONS**

By Titans-A.J. Brown (11 rec.) vs. San Francisco, 12/23/21 (W)

By Opponents-Michael Pittman Jr. (11 rec.), vs. Indianapolis, 12/3/23 (L)

#### REGULAR SEASON: THE LAST TIME THE TENNESSEE TITANS ...

#### **RECEPTION OF 80 OR MORE YARDS**

By Titans—A.J. Brown (91 yards) at Oakland, 12/8/19 (W)

**By Opponents**—Todd Gurley (80 yards), vs. Los Angeles Rams, 12/24/17 (L)

#### **RECEPTION OF 50 OR MORE YARDS**

**By Titans**—DeAndre Hopkins (61 yards) vs. Atlanta, 10/29/23 (W)

**By Opponents**—Alec Pierce (55 yards), vs. Indianapolis, 12/3/23 (L)

#### THREE TOUCHDOWN RECEPTIONS

**By Titans**—DeAndre Hopkins vs. Atlanta, 10/29/23 (W)

**By Opponents**—Stefon Diggs, at Buffalo, 9/19/22 (L)

#### **TWO TOUCHDOWN RECEPTIONS**

By Titans—DeAndre Hopkins (3) vs. Atlanta, 10/29/23 (W)

**By Opponents**—Calvin Ridley (2), at Jacksonville, 11/19/23 (L)

## COMBINED OFFENSIVE PERFORMANCES BY TEAMMATES

## 100-YARD RUSHER AND 100-YARD RECEIVER IN A GAME

**By Titans**—Derrick Henry (101 rush.) and DeAndre Hopkins (128 rec.) DeAndre Hopkins vs. Atlanta, 10/29/23 (W)

**By Opponents**—AJ Dillon (124 rush.) and Davante Adams (142 rec.), at Green Bay, 12/27/20 (L)

By One Player (Opponent)—Todd Gurley (118 rush. and 158 receiving), vs. Los Angeles Rams, 12/24/17 (L)

## 100-YARD RUSHER, 100-YARD RECEIVER AND 300-YARD PASSER IN A GAME

**By Titans**—Derrick Henry (182 rush.), Julio Jones (128 rec.) and Ryan Tannehill (347 pass.) at Seattle, 9/19/21 (W)

**By Opponents**—Todd Gurley (118 rush. and 158 rec.) and Jared Goff (301 pass.), vs. Los Angeles Rams, 12/24/17 (L)

## 300-YARD PASSER AND 100-YARD RECEIVER IN A GAME

By Titans—Will Levis (327 pass.) and DeAndre Hopkins (124 rec.) at Miami, 12/11/23 (W)

By Opponents—Gardner Minshew II (312 pass.), Michael Pittman Jr. (105 rec.) and Alec Pierce (100 rec.), vs. Indianapolis, 12/3/23 (L)

## 100-YARD RUSHER AND 300-YARD PASSER IN A GAME

**By Titans**—Derrick Henry (182 rush.) and Ryan Tannehill (347 pass.) at Seattle, 9/19/21 (W)

By Opponents— Gardner Minshew II (339 pass.) and James Robinson (102 rush.), vs. Jacksonville, 9/20/20 (W)

#### **TWO 100-YARD RUSHERS IN A GAME**

**By Titans**—Dontrell Hilliard (131 yards) and D'Onta Foreman (109), at New England, 11/28/21 (L)

**By Opponents**—Arian Foster (115 yards) and Ben Tate (104 yards) vs. Houston, 10/23/11 (L)

#### TWO 100-YARD RECEIVERS IN A GAME

**By Titans**—Justin Hunter (109 yards) and Kendall Wright (103 yards) at Oakland, 11/24/13 (W)

**By Opponents**—Michael Pittman Jr. (105 rec.) and Alec Pierce (100 rec.), vs. Indianapolis, 12/3/23 (L)

#### **INDIVIDUAL DEFENSE**

#### INTERCEPTION RETURNED FOR TOUCHDOWN

**By Titans**—Elijah Molden (44 yards) vs. Houston, 12/17/23 (L)

**By Opponents**—Zach Sieler (5 yards), at Miami, 12/11/23 (W)

#### **FUMBLE RETURNED FOR TOUCHDOWN**

**By Titans**—Kevin Byard (30 yards) at Jacksonville, 10/10/21 (W)

**By Opponents**—Josh Allen (37 yards) at Jacksonville, 1/7/23 (L)

#### **SAFETY SCORED**

**By Titans**—Browns quarterback Baker Mayfield sacked in end zone by Cameron Wake, at Cleveland, 9/8/19 (W)

**By Opponents**—Ryan Tannehill sacked in end zone by Romeo Okwara vs. Detroit, 12/20/20 (W)

#### **THREE INTERCEPTIONS**

**By Titans**—Kevin Byard (3) at Cleveland, 10/22/17 (W)

By Opponents—Glover Quin (3) at Houston, 11/28/10 (L)

#### **TWO INTERCEPTIONS**

By Titans—Kevin Byard (2) vs. Dallas, 12/29/22 (L)

**By Opponents**—Desmond King (2), vs. Houston, 11/21/21 (L)

#### THREE SACKS

**By Titans**—Harold Landry III (3.0) at Miami, 12/11/23 (W)

**By Opponents**—Myles Garrett (3.5), at Cleveland, 9/24/23 (L)

## POSTSEASON: THE LAST TIME THE TENNESSEE TITANS ...

#### **GAMES WON (PLAYOFFS)**

## WON BY SCORING IN THE LAST TWO MINUTES OF REGULATION

**By Titans**—Gary Anderson 46-yard field goal with 0:29 remaining, at Baltimore, 1/3/04 (W)

**By Opponents**—Evan McPherson 52-yard field goal with 0:00 remaining, vs. Cincinnati, 1/22/22 (L)

#### **WON OVERTIME GAME**

By Titans—Tennessee 34, vs. Pittsburgh 31, 1/11/03 (W)

**By Opponents**—at Buffalo 41, Houston 38, 1/3/93 (L)

#### **WON BY 20 OR MORE POINTS**

By Titans/Oilers—Never Happened

**By Opponents**—at New England 35, Tennessee 14, 1/13/18 (L)

#### **WON BY SHUTOUT**

By Titans/Oilers—Never Happened

By Opponents—Never Happened

#### **TEAM SCORING (PLAYOFFS)**

#### **SCORED 50 POINTS**

By Titans/Oilers—Never Happened

**By Opponents**—at Oakland 56, Houston 7, 12/21/69 (L)

#### **SCORED 40 POINTS**

By Titans/Oilers—Never Happened

By Opponents—at Oakland 41, Tennessee 24, 1/19/03 (L)

#### **SCORED 20 POINTS IN A QUARTER**

By Titans—Never in Titans era (since 1999)

**By Oilers**—21 points in second quarter, at Buffalo, 1/3/93 (L)

**By Opponents**—21 points in second quarter, at New England, 1/13/18 (L)

#### SCORED 30 POINTS IN A HALF

By Titans/Oilers—Never Happened

**By Opponents**—35 points in second half, at Buffalo, 1/3/93 (L)

## SCORED TOUCHDOWNS ON OFFENSE. DEFENSE AND SPECIAL TEAMS

By Titans/Oilers—Never Happened

By Opponents—Never Happened

## SCORED A TOUCHDOWN ON FIRST OFFENSIVE POSSESSION

**By Titans**—Anthony Firkser 12-yard pass from Ryan Tannehill, at New England, 1/4/20 (W)

**By Opponents**—Bethel Johnson 41-yard pass from Tom Brady, at New England, 1/10/04 (L)

## TEAM YARDAGE TOTALS (PLAYOFFS)

#### **500 TOTAL NET YARDS**

By Titans/Oilers—Never Happened

By Opponents—at Baltimore (530 yards), 1/11/20 (W)

#### **400 TOTAL NET YARDS**

**By Titans**—vs. Pittsburgh (430 yards), 1/11/03

**By Opponents**—vs Baltimore (401 yards), 1/10/21 (L)



## POSTSEASON: THE LAST TIME THE TENNESSEE TITANS ...

#### **TEAM DEFENSE (PLAYOFFS)**

#### **HELD OPPONENT WITHOUT A TOUCHDOWN**

By Titans—Never in Titans era (since 1999)

**By Oilers**—Houston 10, at San Diego 3, 12/24/61 (W)

**By Opponents**—at San Diego 17, Tennessee 6, 1/6/08 (L)

## HELD OPPONENT TO 200 OR FEWER NET YARDS OF OFFENSE

**By Titans**—vs. Baltimore (134 net yards), 1/7/01 (L)

**By Opponents**—vs. Buffalo (194 net yards), 1/8/00 (W)

## HELD OPPONENT TO 50 OR FEWER YARDS RUSHING

By Titans—vs. Baltimore (50 yards), 1/10/09 (L) By Opponents—vs. Kansas City (39 yards), 1/16/94 (L)

## HELD OPPONENT TO 100 OR FEWER NET YARDS PASSING

By Titans—vs. Buffalo (97 net yards), 1/8/00 (W)

By Opponents—at Baltimore (83 net yards), 1/11/20 (W)

#### **SEVEN OR MORE SACKS BY TEAM**

**By Titans/Oilers**—vs. Cincinnati (9 sacks), 1/22/22 (L)

**By Opponents**—at New England (8 sacks), 1/13/18 (L)

#### SPECIAL TEAMS (PLAYOFFS)

#### KICKOFF RETURNED FOR TOUCHDOWN

**By Titans**—Derrick Mason (80 yards) at Jacksonville, 1/23/00 (W)

By Opponents—Never Happened

#### RETURNED OPENING KICKOFF FOR TOUCHDOWN

By Titans/Oilers—Never Happened

By Opponents—Never Happened

#### **PUNT RETURNED FOR TOUCHDOWN**

By Titans/Oilers—Never Happened

By Opponents—Never Happened

#### FIELD GOAL BLOCKED

By Titans/Oilers—Never Happened

**By Opponents**—Richard Seymour at New England (Gary Anderson), 1/10/04 (L)

#### FIELD GOAL BLOCKED, RETURNED FOR TD

By Titans/Oilers—Never Happened

**By Opponents**—Anthony Mitchell (90 yards) vs. Baltimore (Al Del Greco's FG blocked by Keith Washington), 1/7/01 (L)

#### **PUNT BLOCKED**

**By Titans**—Chris Coleman vs. Baltimore (Kyle Richardson, twice), 1/7/01 (L)

**By Opponents**—Jerry Olsavsky vs. Pittsburgh (Greg Montgomery), 12/31/89 (L)

#### PUNT BLOCKED AND RETURNED FOR TD

By Titans/Oilers—Never Happened

By Opponents—Never Happened

#### **FIVE FIELD GOALS**

By Titans/Oilers—Never Happened

By Opponents—Never Happened

#### **FOUR FIELD GOALS**

**By Titans**—Al Del Greco at Indianapolis, 1/16/00 (W)

**By Opponents**—Evan McPherson, vs. Cincinnati, 1/22/22 (L)

#### **THREE FIELD GOALS**

**By Titans**—Al Del Greco (4) at Indianapolis, 1/16/00 (W)

**By Opponents**—Evan McPherson (4), vs. Cincinnati, 1/22/22 (L)

#### MISSED PAT (KICK)

By Titans/Oilers—Never Happened

By Opponents—David Treadwell (Wide Left) at Denver, 1/4/92 (L)

# TWO-POINT CONVERSIONS (PLAYOFFS)

#### **TWO-POINT CONVERSION MADE**

By Titans/Oilers—Never Happened

**By Opponents**—Plaxico Burress (pass from Hines Ward) vs. Pittsburgh, 1/11/03 (W)

#### **TWO-POINT CONVERSION FAILED**

By Titans—vs. Cincinnati (run failed), 1/22/22 (L)

**By Opponents**—at Baltimore (pass failed), 1/11/20 (W)

## INDIVIDUAL OFFENSIVE PERFORMANCES (PLAYOFFS)

#### **INDIVIDUAL WITH 200 SCRIMMAGE YARDS**

**By Titans**—Derrick Henry (202 yards) at Baltimore, 1/11/20 (W)

By Opponents—Never Happened

## RUSHING TOUCHDOWN AND RECEIVING TOUCHDOWN

By Titans—Never in Titans era (since 1999)

By Oilers—Allen Pinkett at Cleveland, 12/24/88 (W)

**By Opponents**—James White at New England, 1/13/18 (L)

## RUSHING TOUCHDOWN AND PASSING TOUCHDOWN

By Titans—Ryan Tannehill at Baltimore, 1/11/20 (W)

**By Opponents**—Patrick Mahomes at Kansas City, 1/19/20 (L)

# INDIVIDUAL RUSHING (PLAYOFFS)

Page 108

#### **200 YARDS RUSHING**

By Titans/Oilers—Never Happened

By Opponents—Never Happened

#### **150 YARDS RUSHING**

**By Titans**—Derrick Henry (195 yards) at Baltimore, 1/11/20 (W)

**By Opponents**—Paul Lowe (165 yards) vs. Los Angeles Chargers, 1/1/61 (W)

#### **100 YARDS RUSHING**

**By Titans**—Derrick Henry (195 yards) at Baltimore, 1/11/20 (W)

**By Opponents**—Lamar Jackson (136 yards), vs. Baltimore, 1/10/21 (L)

#### CONSECUTIVE 100-YARD RUSHING GAMES

**By Titans**—Derrick Henry at New England (182 yards), 1/4/20 (W), at Baltimore (195 yards), 1/11/20 (W)

#### 30 OR MORE CARRIES

By Titans—Derrick Henry (30) at Baltimore, 1/11/20 (W)

By Opponents—Never Happened

#### **RUSHING PLAY OF 80 OR MORE YARDS**

By Titans/Oilers—Never Happened

By Opponents—Never Happened

#### **RUSHING PLAY OF 50 OR MORE YARDS**

**By Titans**—Derrick Henry (66 yards) at Baltimore, 1/11/20 (W)

By Opponents—Never Happened

#### THREE TOUCHDOWNS RUSHING

By Titans/Oilers—Never Happened

By Opponents—Never Happened

#### TWO TOUCHDOWNS RUSHING

By Titans—Steve McNair at Oakland, 1/19/03

**By Opponents**—Antowain Smith vs. Buffalo, 1/8/00 (W)

# INDIVIDUAL PASSING (PLAYOFFS)

#### 400 YARDS PASSING

By Titans/Oilers—Never Happened

**By Opponents**—Kurt Warner (414 yards) vs. St. Louis, 1/30/00 (L)

#### 300 YARDS PASSING

**By Titans**—Steve McNair (338 yards) vs. Pittsburgh, 1/11/03 (W)

**By Opponents**—Joe Burrow (348 yards), vs. Cincinnati, 1/22/22 (L)

## CONSECUTIVE 300-YARD PASSING GAMES Playoffs:

By Titans/Oilers—Never Happened



# POSTSEASON: THE LAST TIME THE TENNESSEE TITANS ...

#### **FIVE TOUCHDOWN PASSES**

By Titans/Oilers—Never Happened

**By Opponents**—Daryle Lamonica (6) at Oakland, 12/21/69 (L)

#### **FOUR TOUCHDOWN PASSES**

By Titans—Never in Titans era (since 1999)

By Oilers—Warren Moon at Buffalo, 1/3/93 (L)

**By Opponents**—Frank Reich at Buffalo, 1/3/93 (L)

#### **50 OR MORE PASS ATTEMPTS**

By Titans—Never in Titans era (since 1999)

By Oilers—Warren Moon (50 att) at Buffalo,

**By Opponents**—Lamar Jackson (59 att), at Baltimore, 1/11/20 (W)

#### **40 OR MORE PASS ATTEMPTS**

**By Titans**—Kerry Collins (42 att) vs. Baltimore, 1/10/09 (L)

**By Opponents**—Lamar Jackson (59 att), at Baltimore, 1/11/20 (W)

#### 30 OR MORE COMPLETIONS

By Titans—Never in Titans era (since 1999)

**By Oilers**— Warren Moon (32 comp) vs. Kansas City, 1/16/94 (L)

By Opponents—Lamar Jackson (31 comp), at Baltimore, 1/11/20 (W)

#### NO SACKS ALLOWED

By Titans—at Baltimore, 1/3/04 (W)

By Opponents—at New England, 1/4/20 (W)

#### **COMPLETION OF 80 OR MORE YARDS**

By Titans/Oilers—Never Happened

By Opponents—Never Happened

### **COMPLETION OF 50 OR MORE YARDS**

By Titans—Never in Titans era (since 1999)

By Oilers— Dan Pastorini (71 yards) at New England, 12/31/78 (L)

**By Opponents**—Joe Burrow (57 yards), vs. Cincinnati, 1/22/22 (L)

# INDIVIDUAL RECEIVING (PLAYOFFS)

## 200 YARDS RECEIVING

By Titans/Oilers—Never Happened

By Opponents—Never Happened

#### **150 YARDS RECEIVING**

By Titans/Oilers—Never Happened

**By Opponents**—Isaac Bruce (162 yards) vs. St. Louis, 1/30/00 (L)

### **100 YARDS RECEIVING**

**By Titans**—A.J. Brown (142 yards) vs. Cincinnati, 1/22/22 (L)

**By Opponents**—Ja'Marr Chase (109 yards), vs. Cincinnati, 1/22/22 (L)

#### CONSECUTIVE 100-YARD RECEIVING GAMES

By Titans—Never in Titans era (since 1999)

**By Oilers**—Ernest Givins at Denver (111 yards), 1/4/92 (L), at Buffalo (117 yards), 1/3/93 (L)

#### **10 OR MORE RECEPTIONS**

**By Titans**—Justin Gage (11 rec.) vs. Baltimore, 1/10/09 (L)

**By Opponents**—Danny Amendola (11 rec.) at New England, 1/13/18 (L)

#### RECEPTION OF 80 OR MORE YARDS

By Titans/Oilers—Never Happened

By Opponents—Never Happened

#### **RECEPTION OF 50 OR MORE YARDS**

By Titans—Never in Titans era (since 1999)

By Oilers—Ken Burrough (71 yards) at New England, 12/31/78 (L)

**By Opponents**—Ja'Marr Chase (57 yards), vs. Cincinnati, 1/22/22 (L)

#### THREE TOUCHDOWN RECEPTIONS

By Titans/Oilers—Never Happened

**By Opponents**—Andre Reed at Buffalo, 1/3/93 (L)

#### **TWO TOUCHDOWN RECEPTIONS**

**By Titans/Oilers**—Corey Davis at New England, 1/13/18 (L)

By Opponents—Tyreek Hill, at Kansas City, 1/19/20 (L)

# COMBINED OFFENSIVE PERFORMANCES BY TEAMMATES (PLAYOFFS)

# 100-YARD RUSHER AND 100-YARD RECEIVER IN A GAME

By Titans/Oilers—Never Happened

By Opponents—Lamar Jackson (136 rush.) and Marquise Brown (109 rec.), vs. Baltimore, 1/10/21 (L)

# 100-YARD RUSHER, 100-YARD RECEIVER AND 300-YARD PASSER IN A GAME

By Titans/Oilers—Never Happened

By Opponents—Lamar Jackson (143 rush.), Lamar Jackson (365 pass.) and Marquis Brown (126 rec.), at Baltimore, 1/11/20 (W)

# 300-YARD PASSER AND 100-YARD RECEIVER IN A GAME

**By Titans**—Steve McNair (338 pass.) and Frank Wycheck (123 rec.) vs. Pittsburgh, 1/11/03 (W)

By Opponents—Joe Burrow (348 pass.) and Ja'Marr Chase (109 rec.), vs. Cincinnati, 1/22/22 (L)

# 100-YARD RUSHER AND 300-YARD PASSER IN A GAME

By Titans/Oilers—Never Happened

**By Opponents**—Lamar Jackson (143 rush. and 365 pass.), at Baltimore, 1/11/20 (W)

#### **TWO 100-YARD RUSHERS IN A GAME**

By Titans/Oilers—Never Happened

**By Opponents**—Hewritt Dixon (144 yards) and Pete Banaszak (116 yards) at Oakland, 12/31/67 (L)

#### TWO 100-YARD RECEIVERS IN A GAME

By Titans—Never in Titans era (since 1999)

**By Oilers**—Mike Barber (112 yards) and Ken Burrough (103 yards) at Miami, 12/24/78 (W)

**By Opponents**—Chris Chambers (121 yards) and Vincent Jackson (114 yards) at San Diego, 1/6/08 (L)

# INDIVIDUAL DEFENSE (PLAYOFFS)

#### **INTERCEPTION RETURNED FOR TOUCHDOWN**

**By Titans**—Logan Ryan (9 yards) at New England, 1/4/20 (W)

**By Opponents**—Will Demps (56 yards), at Baltimore, 1/3/04 (W)

#### **FUMBLE RETURNED FOR TOUCHDOWN**

By Titans/Oilers—Never Happened

By Opponents—Never Happened

### SAFETY SCORED

**By Titans**—Josh Evans and Jason Fisk (sacked Mark Brunell), at Jacksonville, 1/23/00 (W)

**By Opponents**—Dan Pastorini ran out of the End Zone, at Miami, 12/24/78 (W)

#### **THREE INTERCEPTIONS**

By Titans—Never in Titans era (since 1999)

By Oilers—Vernon Perry (4\*) at San Diego, 12/29/79 (W)

By Opponents—Never Happened

### **TWO INTERCEPTIONS**

By Titans—Never in Titans era (since 1999)

By Oilers—Bubba McDowell vs. N.Y. Jets, 12/29/91 (W)

**By Opponents**—Johnny Robinson vs. Dallas Texans, 12/23/62 (L)

### THREE SACKS

**By Titans**—Jeffery Simmons vs. Cincinnati, 1/22/22 (L)

**By Opponents**—Willie McGinest at New England, 1/10/04 (L)

# LAST TIME IN A SEASON THE TITANS ...

#### **TEAM OFFENSE**

Ranked 1st in Overall Offense — 1990

TennesseeTitans.com/Media

Ranked 1st in Rushing Offense — 1967 (AFL)

 ${\bf Ranked~1st~in~Passing~Offense} - 1992$ 

#### **TEAM DEFENSE**

Ranked 1st in Overall Defense — 2000

Ranked 1st in Rushing Defense — 2022

Ranked 1st in Passing Defense — 2000

#### **GAMES WON (REGULAR SEASON)**

10 Wins — 2021 (12-5)

**11 Wins** — 2021 (12-5)

**12 Wins** — 2021 (12-5) **13 Wins** — 2008 (13-3)

#### ADVANCED IN PLAYOFFS

Wild Card Round — 2021

Divisional Round — 2021

Conference Championship — 2019

Super Bowl — 1999

#### **RUSHING**

**1,000 Yards** — **Derrick Henry** (1,538), 2022

**1,500 Yards** — Derrick Henry (1,538), 2022 **2,000 Yards** — Derrick Henry (2,027), 2020

**300 Attempts — Derrick Henry** (349), 2022

400 Attempts — Eddie George (403), 2000

10 Touchdowns — Derrick Henry (10), 2023

15 Touchdowns — Derrick Henry (17), 2020

#### **PASSING**

3,000 Yards — Ryan Tannehill (3,734), 2021

**3,500 Yards** — Ryan Tannehill (3,734), 2021

**4,000 Yards** — Warren Moon (4,690), 1991

**400 Attempts — Ryan Tannehill** (531), 2021 **500 Attempts — Ryan Tannehill** (531), 2021

**600 Attempts** — Warren Moon (655), 1991

20 Touchdowns — Ryan Tannehill (21), 2021

30 Touchdowns — Ryan Tannehill (33), 2020

90.0 Passer Rating — Ryan Tannehill (94.6), 2022

100.0 Passer Rating — Ryan Tannehill (106.5), 2020

#### **RECEIVING**

80 Receptions — Delanie Walker (94), 2015

90 Receptions — Delanie Walker (94), 2015

100 Receptions — Haywood Jeffires (100), 1991

**1,000 Yards** — A.J. Brown (1,075), 2020

**1,500 Yards** — Charlie Hennigan (1,546), 1964

**10 Touchdowns** — A.J. Brown (11), 2020

15 Touchdowns — Bill Groman (17), 1961

#### **SCORING**

100 Points — Nick Folk (103), 2023

110 Points — Randy Bullock (120), 2021

120 Points — Randy Bullock (120), 2021

**130 Points** — Ryan Succop (136), 2017

30 Field Goals — Ryan Succop (35), 2017 35 Field Goals — Ryan Succop (35), 2017

10 Touchdowns — Derrick Henry (10), 2023

15 Touchdowns — Derrick Henry (17), 2020

#### **DEFENSE**

7 Interceptions — Kevin Byard (8), 2017

8 Interceptions — Kevin Byard (8), 2017

9 Interceptions — Mike Reinfeldt (12), 1979 10 Interceptions — Mike Reinfeldt (12), 1979

10 Sacks — Denico Autry (11), 2023 12 Sacks — Harold Landry III (12), 2021 14 Sacks — Jevon Kearse (14.5), 1999

150 Tackles — Wesley Woodyard (172), 2017

175 Tackles — Keith Bulluck (180), 2002

200 Tackles — Gregg Bingham (212), 1980

# TITANS RECORDS AT A GLANCE

Team record holders in major statistical categories

#### **SCORING**

Points (Game) — 30 by Billy Cannon (5 TDs) at N.Y. Titans, 12/10/61

Points (Season) — 136 by Al Del Greco, 1998; by Ryan Succop, 2017

**Points (Career)** — 1,060 by Al Del Greco, 1991-00

Touchdowns (Game) — 5 by Billy Cannon at N.Y. Titans, 12/10/61

Touchdowns (Season) — 19 by Earl Campbell, 1979

Touchdowns (Career) — 91 by Derrick Henry, 2016-23

Field Goals (Game) — 8 by Rob Bironas at Hou., 10/21/07

Field Goals (Season) — 36 by Al Del Greco, 1998

Field Goals (Career) — 246 by Al Del Greco, 1991-00

#### **RUSHING**

Rushing Yards (Game) — 250 by Derrick Henry at Hou., 1/3/21

Rushing Yards (Season) — 2,027 by Derrick Henry, 2020

Rushing Yards (Career) — 10,009 by Eddie George, 1996-03

Rushing Touchdowns (Game) — 4 by Earl Campbell vs. Mia., 11/20/78;

Lorenzo White vs. Cle., 12/9/90; Derrick Henry vs. Jax, 12/6/18

Rushing Touchdowns (Season) — 19 by Earl Campbell, 1979 Rushing Touchdowns (Career) — 88 by Derrick Henry, 2016-23

### **PASSING**

Passing Yards (Game) — 527 by Warren Moon at K.C., 12/16/90

Passing Yards (Season) — 4,690 by Warren Moon, 1991

Passing Yards (Career) — 33,685 by Warren Moon, 1984-93

Passing Touchdowns (Game) — 7 by George Blanda vs. N.Y. Titans,

11/19/61

Passing Touchdowns (Season) — 36 by George Blanda, 1961

Passing Touchdowns (Career) — 196 by Warren Moon, 1984-93

Passer Rating (Game) — 158.3 by Chris Chandler at Cin., 9/24/95

Passer Rating (Season) — 117.5 by Ryan Tannehill, 2019 Passer Rating (Career) — 98.0 by Ryan Tannehill, 2019-23

### **RECEIVING**

Receptions (Game) — 13 (three times, last by Drew Bennett at Oak., (12/19/04)

Receptions (Season) — 101 by Charlie Hennigan, 1964

Receptions (Career) — 542 by Ernest Givins, 1986-94

Receiving Yards (Game) — 272 by Charlie Hennigan at Bos., 10/13/61

Receiving Yards (Season) — 1,746 by Charlie Hennigan, 1961

Receiving Yards (Career) — 7,935 by Ernest Givins, 1986-94 Receiving Touchdowns (Game) — 3 (18 times, last by DeAndre

Hopkins vs. Atl., 10/29/23)

Receiving Touchdowns (Season) — 17 by Bill Groman, 1961

Receiving Touchdowns (Career) — 51 by Charlie Hennigan, 1960-66

# **PUNTING**

Punts (Game) — 11 (twice by Rich Camarillo, last at Pit., 12/3/95)

Punts (Season) — 96 by Rich Camarillo, 1994

Punts (Career) — 923 by Brett Kern, 2009-21

### **PUNT RETURNS**

Punt Return Yards (Game) — 160 by Darius Reynaud vs. Jax., 12/30/12

Punt Return Average (Season) — 15.4 by Billy Johnson, 1977

Punt Return Average (Career) — 13.2 by Billy Johnson, 1974-80

# **KICKOFF RETURNS**

Kickoff Return Yards (Game) — 240 by Bobby Jancik at Oak.,

Kickoff Return Average (Season) — 31.7 by Darius Jennings, 2018 Kickoff Return Average (Career) — 26.5 by Bobby Jancik, 1962-67

# **INTERCEPTIONS**

Interceptions (Game) — 3 (nine times, last by Kevin Byard at Cle., 10/22/17)

Interceptions (Season) — 12 by Freddy Glick, 1963; by Mike Reinfeldt, 1979

## Interceptions (Career) — 45 by Jim Norton, 1960-68

#### **SACKS**

Sacks (Game) — 4 (five times, last by William Fuller vs. Pit., 11/28/93)

Sacks (Season) — 17 by Elvin Bethea, 1973 Sacks (Career) - 105 by Elvin Bethea, 1968-83

			1	ΓEΝΙ	NESS	SEE.	TITA	NS 2	2023	3 PA	RTIC	CIPA	OITA	N CI	HAR	T					
	9/10	9/17	9/24	10/1	10/8	10/15	10/29	11/2	11/12	11/19	11/26	12/3	12/11	12/17	12/24	12/31	1/6-7	S	eason	Totals	
Player	@NO	LAC	@Cle	Cin	@Ind	Bal	Atl	@Pit	@TB	@Jax	Car	Ind	@Mia	Hou	Sea	@Hou	Jax	GP	GS	DNP	IA
Al-Shaair, Azeez	LB	LB	LB	LB	LB	LB	LB	LB	LB	LB	LB	ILB	ILB	ILB				14	14	0	0
Autry, Denico	DL	DL	Р	DL	DL	DL	DL	DL	DL	P	DL	DL	DL	DL				14	12	0	0
Avery, Tre Blacklock, Ross	IA X	P X	P X	P X	P X	P X	P X	P X	P X	P PS	P P	P PS	CB PS	P PS				13 1	1 0	0 0	1 0
Bohanna, Quinton	X	x	X	X	X	X	X	X	X	X	X	X	Х	DL					1	0	0
Brewer, Aaron	Ĉ	C	Ĉ	C	C	C	-Ĉ	C	C	C	Ĉ	-Ĉ	C	C				14	14	0	0
Brown, Mike	P	P	P	IR	IR	IR	IR	IR	IR	P	P	P	ΙA	IA				6	0	0	2
Brown, Shakel	IR	IR	IR	IR	IR	IR	IR	IR	IR	IR	IR	IR	IR	IR				0	0	0	0
Brunskill, Daniel	RG	RG	RG	RG	RG	RG	RG	RG	IA	RG	RG	RG	RG	RG				13	13	0	1
Burks, Treylon	WR	WR	WR	IA	IA	IA	WR	WR	IA	IA	IA	Р	WR	WR				8	7	0	6
Byard, Kevin	S	S	S	S	S	S	X	X	X	X	X	X	X	X				5	5	0	0
Campbell, Chance	PS	PS	Р	Р	P	Р	X	PS	DNP	IR	IR	IR	IR	IR PS				4	0	1	0
Carter, Shyheim Chestnut, Julius	PS P	PS P	PS P	P IR	PS IR	P IR	X IR	PS IR	PS IR	PS IR	PS IR	PS IR	PS IR	IR				2	0	0	0
Coburn, Keondre	X	X	X	X	X	X	X	X	X	X	X	X	X	P				1 1	0	0	0
Cox, Morgan	P	P	P	P	P	P	P	P	P	P	P	P	P	P				14	0	0	0
Cruikshank, Dane	Χ	X	Χ	PS	P	P	PS	PS	X	X	Χ	X	X	X				2	0	0	0
Davidson, Marlon	Χ	Х	Χ	X	X	X	PS	PS	PS	PS	PS	PS	Р	Р				2	0	0	0
Dillard, Andre	LT	LT	LT	LT	LT	LT	Р	LT	LT	IA	Р	Р	Р	Р				13	8	0	1
Domann, JoJo	Χ	Х	Χ	X	X	Х	X	Χ	X	X	Χ	Χ	Р	Р				2	0	0	0
Dowell, Colton	IA	IA	IA	P	Р	P	IA	IA	IA	P	Р	P	P	P				8	0	0	6
Duncan, Jaelyn	IA	P	IA	IA	IA	IA	IA	Р	Р	Р	LT	LT	LT	LT				8	4	0	6
Dwumfour, Michael	PS	PS	X	X	X	X	X P	X S	X P	X	X IA	X	X P	X				0	0 1	0 0	0
Edmunds, Terrell Farley, Caleb	X PUP	X PUP	X PUP	X PUP	PUP	X PUP	PUP	PUP	PUP	PUP	PUP	IA PUP	PUP	PUP				6	0	0	2
Folk, Nick	Р	Р	Р	P	Р	Р	Р	Р	P	Р	Р	Р	P	Р				14	0	0	0
Fulton, Kristian	CB	IA	СВ	CB	СВ	IA	IR				11	11	0	2							
Garror, Eric	PS	Р	PS	PS	PS	PS	DB	Р	Р	Р	Р	Р	Р	Р				9	1	0	0
Gibbens, Jack	LB	LB	LB	LB	LB	LB	LB	LB	LB	Р	LB	LB	ILB	ILB				14	13	0	0
Gifford, Luke	Р	Р	OLB	IA	IA	IA	Р	Р	Р	Р	Р	Р	Р	Р				11	1	0	3
Gipson, Trevis	Р	IA	IA	Р	Р	Р	Р	Р	Р	IA	IA	IA	IA	IA				7	0	0	7
Gowan, Tay	X	X	X	X	X	PS	PS	PS				0	0	0	0						
Harrison, Tre'Shaun	PS	PS	PS	PS	PS	PS	PS	PS	PS	PS	PS	PS	PS	PS				0	0	0 0	0
Haskins, Hassan Henry, Derrick	EX RB	EX RB	IR RB	IR RB	IR RB	IR RB	IR RB	IR RB	IR RB	IR RB	IR RB	IR RB	IR RB	IR RB				0 14	0 14	0	0
Hooker, Amani	S	IA	S	S	S	S	S	S	S	S	S	S	S	S				13	13	0	1
Hopkins, DeAndre	WR	WR	WR	WR	WR	WR	WR	WR	WR	WR	WR	WR	WR	WR				14	14	0	Ö
Hubbard, Chris	RT	RT	RT	RT	RT	RT	RT	IA	RT	RT	IR	IR	IR	IR				9	9	0	1
Jackson, Kearis	Р	Р	IR	IR	IR	IR	IR	IR	IR	IR	IR	IR	IR	IR				2	0	0	0
Jackson, Matthew	Р	Р	Р	Р	Р	Р	Р	Р	Р	X	PS	PS	PS	PS				9	0	0	0
Johnson, Jaleel	X	X	Р	PS	Р	Р	P	IA	Р	P	X	P	P	DT				9	1	0	1
Jones, Joe	X	X	X	Х	X P	X	Р	PS	PS	P	P	P	IR	IR				4	0	0	0
Jones, Naquan Kendall, Anthony	P P	P	P P	P P	P	NT P	P P	P P	X P	X	X P	X P	X P	X				8 14	1 0	0 0	0
Key, Arden	Р	P	OLB	P	Р	Р	OLB	OLB	Р	OLB	Р	OLB	OLB	P				14	6	0	0
Kinsey, Mason	PS	PS	P	P	PS	PS	P				3	0	0	0							
Landry III, Harold	OLB	OLB	P	OLB	OLB	OLB	P	Р	OLB	OLB	OLB	Р	P	OLB				14	9	0	0
Levin, Corey	DNP	Р	Р	Р	Р	Р	Р	Р	Р	Р	Р	Р	Р	Р				13	0	1	0
Levis, Will	IA	IA	IA	IA	IA	IA	QB	QB	QB	QB	QB	QB	QB	QB				8	8	0	6
Mack, Alizé	IR	Х	Χ	Х	Х	Х	Х	Х	X	X	Х	Х	Х	Х				0	0	0	0
Marsh, Armani	PS	PS	PS	PS	PS	X	X	X	X	X	X	X	X	X				0	0	0	0
McCreary, Roger	P	CB	P	CB	CB	CB	IA	IA	СВ	CB	Р	CB	СВ	CB				12	9	0	2
McLendon Jr., TK	PS P	PS	PS P	PS	PS P	PS	PS	PS	Р	Р	DE P	P P	P P	DE P				5	1	0	0
Molden, Elijah Moore, Chris	P	S P	P	IA WR	WR	IA WR	S P	DB P	S P	DB P	WR	WR	P	P				12 14	5 5	0 0	2 0
Murphy, Caleb	IA	IA	IA	P	IA	IA	IA				1	0	0	13							
Murphy-Bunting, Sear		CB	СВ	CB	CB	CB	CB	CB	ΙA	IA	СВ	CB	CB	CB				12	12	0	2
Murray, Justin	Р	PS	Р	Р	Р	X	X	X	X	X	X	X	X	X				4	0	0	0
Newman, Xavier	DNP	LG	Р	Р	X	X	X	X	X	X	X	X	X	Χ				3	1	1	0
Odukoya, Thomas	PS	PS	PS	PS	PS	PS	PS	PS	PS	PS	PS	PS	PS	PS				0	0	0	0
Ojukwu, John	PS	PS	PS	PS	PS	PS	PS	PS	PS	PS	PS	PS	PS	PS				0	0	0	0
Okonkwo, Chig	TE	TE	TE	Р	TE	P	TE	TE	TE	Р	Р	TE	Р	TE				14	9	0	0
Patrick, Jacques	X	PS	PS	PS	PS	PS	X	X	X	X	X	X	X	X				0	0	0	0
Peevy, Jayden	IA	Р	PS	PS P	PS	X	Х	X	X	X DT	X P	X P	Х	X				1	0	0	1
Peko, Kyle Petit-Frere, Nicholas	SUS	SUS	DT SUS	SUS	DT EX	DE P	DT LT	DT RT	DT IR	IR	IR	IR	DT IR	IR IR				13 3	10 2	0	0
Philips, Kyle	IR	IR	IR	IR	P	P	Р	Р	P	P	P	IA	P	IA				8	0	0	2
Rader, Kevin	PS	PS	PS	Р	P	P	P	P	P	P	P	Р	P	P				11	0	0	0
Radunz, Dillon	IA	P	LG	LG	P	P	Р	Р	RG	LT	RT	RT	RT	RT				13	8	0	1
Reese IV, Otis	Р	P	Χ	PS	PS	PS	PS	PS	IR	PS	PS	PS	Р	Р				4	0	0	0
Rice, Monty	Р	Р	Р	Р	Р	Р	Р	Р	Р	Р	Р	Р	Х	Х				12	0	0	0
Roos, Jordan	PS	Х	Χ	Χ	Χ	Χ	Χ	Χ	Χ	X	Χ	Χ	Χ	Х				0	0	0	0
Rupcich, Andrew	PS	PS	PS	PS	PS	PS	PS	PS	P	P	PS	PS	PS	PS				2	0	0	0
Rush, Thomas	PS IR	PS X	PS v	PS	PS X	PS	PS X	PS X	PS X	PS X	PS X	PS X	PS X	PS X				0	0	0 0	0
Shelvin, Tyler	шх	^	Х	Х	^	X	^	^	^	_ ^	^	^	^	_ ^				"	U	U	U



#### TENNESSEE TITANS 2023 PARTICIPATION CHART 10/15 10/29 11/2 11/12 |11/19 11/26 12/3 12/11 |12/17 12/24 12/31 1/6-7 9/10 9/17 9/24 10/1 10/8 **Season Totals** @NO LAC @Cle Cin @Ind Bal Atl @Pit @TB @Jax Car Ind @Mia Hou Sea @Hou Jax GP DNP Plaver GS IA DT Simmons, Jeffery DT IA IA 12 12 0 2 PS PS PS PS PS 0 Simmons. Lachavious Х Х Х Χ Х Х PS 0 0 O Skoronski, Peter LG IΑ IΑ IΑ LG 11 11 0 3 PS PS PS PS PS Smith. Shi Х Х Х PS PS PS PS PS PS n n Ω 0 Spears, Tyjae P Ρ 0 Р IR X X X X ĪR ΙR X X X Stallworth, Taylor X Χ Х 0 1 0 0 Р Р Р Р IR Stonehouse, Ryan Р Р Р Р Р Р Р Р IR 12 0 0 0 Tannehill, Ryan QB QB QB QB QB QB IΑ IΑ IΑ DNP DNP Ρ DNP DNP 7 6 3 Ρ NT Р NT NT 11 2 NT NT NT NT 9 0 Tart. Teair IA IA NT NT X PS PS PS PS 0 0 0 Thompson, Josh Х Х Х PS PS 0 Throckmorton, Calvin Χ Χ Χ Χ 0 X X X Х IΑ 4 1 DNP Ρ 2 Р DNP IΑ Х Х Χ Х Vildor, Kindle X Х Х X Х n 2 1 Wallace, K'Von Χ Х Χ Х Ρ Ρ Ρ S S S S S 8 5 0 0 Ward, Jonathan Χ Χ Р PS PS Р 5 0 0 Χ Х Χ Х 0 Х Р Р Р Р P Р Р Р Weaver, Rashad Р P ΙΔ IΔ Р Р 12 Λ Λ 2 Wesco, Trevon ΤE P ΤE ΤE P TE ΤE P TE ΤE ΤE Р ΤE Р 14 9 0 WR WR WR Р Р WR WR Westbrook-Ikhine, Nick P Р WR WR Р WR WR 14 9 0 0 Whyle, Josh Ρ TE Ρ IΑ TE TE IΑ IΑ 11 3 0 3 Willis, Malik DNP DNP Ρ DNP DNP Ρ Ρ DNP DNP IΑ IΑ IΑ lΑ IΑ 3 0 6 5 PS PS PS PS X York, Cade PS PS PS PS X Х X Χ n 0 0 0 Zentner, Ty X Х Ρ 0 0

Starters indicated by position (QB, RB, ILB, etc.); P = played but did not start; DNP = active but did not play; IA = inactive for game; PS = practice squad; PS-I = practice squad injured; P/SUS = practice squad/suspended; X = not on roster; IR = injured reserve; SUS = reserve/suspended; NFI = non-football illness; PUP = physically unable to perform; EX = exempt

# 2023 TENNESSEE TITANS TRANSACTIONS

#### January 2

Placed on injured reserve - DB ANDREW ADAMS

Signed - S MIKE BROWN from the Cleveland Browns practice squad

Signed to the practice squad - DB NATE MEADORS

#### January 3

Signed to the practice squad – DT CURTIS BROOKS, CB SHYHEIM CARTER, OLB SAM OKUAYINONU

#### January 9

Relieved of their duties – offensive line coach **KEITH CARTER**, offensive coordinator **TODD DOWNING**, offensive skills assistant **ERIK FRAZIER** and secondary coach **ANTHONY MIDGET** 

#### January 10

Signed to future contracts – DT CURTIS BROOKS, CB SHYHEIM CARTER, OL ZACK JOHNSON, WR MASON KINSEY, OLB ZACH McCLOUD, TE THOMAS ODUKOYA, OLB SAM OKUAYINONU, DT JAYDEN PEEVY, WR REGGIE ROBERSON JR., OL ANDREW RUPCICH, K CALEB SHUDAK

#### January 12

Signed to a future contract - TE JUSTIN RIGG

#### January 17

Signed to a future contract - OL JOHN LEGLUE

#### January 18

Hired – RAN CARTHON as the franchise's 14th general manager

#### January 23

Signed to a future contract - NT TYLER SHELVIN

### February 7

Elevated to offensive coordinator - TIM KELLY

Elevated to offensive line coach – JASON HOUGHTALING

Hired as passing game coordinator/quarterbacks coach – CHARLES LONDON

Hired as defensive pass game coordinator/cornerbacks coach – CHRIS HARRIS

#### Hired as defensive quality control coach – JUSTIN HAMILTON

Hired as defensive quality control coach - LORI LOCUST

Moved to tight ends coach - TONY DEWS

Moved to pass game analyst - PAT O'HARA

Moved to run game analyst – LUKE STECKEL

#### February 21

Elevated to assistant director of sports performance - BRIAN BELL

Elevated to assistant head coach - defense/defensive line coach - **TERRELL WILLIAMS** 

Elevated to director of football administration - JOHN STREICHER

Hired as run game coordinator/running backs coach - JUSTIN OUTTEN

#### February 22

Terminated vested veterans – K RANDY BULLOCK, WR ROBERT WOODS

Terminated vested veterans failed physical – LB ZACH CUNNINGHAM, T TAYLOR LEWAN

# March 10

Terminated vested veteran failed physical – C BEN JONES

#### March 16

Terminated vested veteran - OLB BUD DUPREE

Signed as exclusive rights free agent – DT NAQUAN JONES

Signed as free agent - WR NICK WESTBROOK-IKHINE

#### March 20

Signed as unrestricted free agents – LB AZEEZ AL-SHAAIR, OL DANIEL BRUNSKILL, T ANDRE DILLARD, LB LUKE GIFFORD, OLB ARDEN KEY

### March 21

Signed as unrestricted free agent - CB SEAN MURPHY-BUNTING

Hired as offensive line assistant – MATT JONES

Hired as special teams assistant - ANTHONY LEVINE

Hired as special teams assistant - TOM QUINN

#### March 31

Signed as unrestricted free agents - C/G COREY LEVIN, TE TREVON WESCO

#### April 4

Signed as restricted free agent –  $\mbox{G/C}$  AARON BREWER

#### <u> April 17</u>

Signed as unrestricted free agent –  ${f LB}$   ${f BEN}$   ${f NIEMANN}$ 

#### <u>April 19</u>

Signed as unrestricted free agent –  $\mbox{WR}$  CHRIS  $\mbox{MOORE}$ 

# April 27

Drafted - OL PETER SKORONSKI (first round, 11th overall)

#### April 28

Traded - a 2023 second-round pick (41st overall), a 2023 third-round pick (72<sup>nd</sup> overall) and a 2024 third-round pick to the Arizona Cardinals for their 2023 second-round pick (33rd overall) and their 2023 third-round pick (81st overall)

Drafted - QB WILL LEVIS (second round, 33rd overall), RB TYJAE SPEARS



# 2023 TENNESSEE TITANS TRANSACTIONS

(third round, 81st overall)

#### April 29

Drafted – TE JOSH WHYLE (fifth round, 147th overall), OL JAELYN DUNCAN (sixth round, 186th overall), WR COLTON DOWELL (seventh round, 228th overall)

#### May 12

Signed - fifth-round choice TE JOSH WHYLE, sixth-round choice OL JAELYN DUNCAN and seventh-round choice WR COLTON DOWELL

Signed undrafted free agents – DT SHAKEL BROWN, WR JACOB COPELAND, WR TRE'SHAUN HARRISON, S MATTHEW HARRISON, CB STEVEN JONES JR., S TYREQUE JONES, CB ANTHONY KENDALL, RB CHUCK McCLELLAND, DE TK McLENDON JR., OLB CALEB MURPHY, T JOHN OJUKWU, LB OTIS REESE IV, OLB THOMAS RUSH and K TREY WOLFF

#### May 15

Signed free agents – DB ALONZO DAVIS, C JAMES EMPEY, DB ERIC GARROR, WR GAVIN HOLMES, WR KEARIS JACKSON and DB ARMANI MARSH

#### May 18

Signed as free agent - TE ALIZÉ MACK

#### May 25

Signed - third-round choice RB TYJAE SPEARS

#### **May 30**

Signed - first-round choice OL PETER SKORONSKI

Signed as free agent - DT JALEEL JOHNSON

#### June 5

Signed as restricted free agent - NT TEAIR TART

#### July 20

Waived - RB CHUCK McCLELLAND

#### July 23

Signed - second-round choice QB WILL LEVIS

Declared physically unable to perform – CB CALEB FARLEY, OL DILLON RADUNZ

Declared non-football illness - DB JOSH THOMPSON

### July 24

Signed as free agent - WR DeANDRE HOPKINS

#### July 26

Waived - DT CURTIS BROOKS

Signed as free agent - S A.J. MOORE JR.

#### July 28

Waived - C JAMES EMPEY

Signed as free agent - OL CHRIS HUBBARD

#### August 2

Waived - WR JACOB COPELAND

Signed as free agent - C/G JIMMY MURRAY

#### August 3

Terminated vested veteran - OL JAMARCO JONES

#### August 5

Signed as free agent - OL JUSTIN MURRAY

#### August 14

Passed physical - DB JOSH THOMPSON

Placed on injured reserve - DT SHAKEL BROWN

Waived - CB CHRIS JACKSON

Signed as free agents – RB JACQUES PATRICK, DT KYLE PEKO

#### August 16

Waived - OLB ZACH McCLOUD

Signed as free agent - DT MICHAEL DWUMFOUR

# August 20

Terminated vested veteran – S A.J. MOORE JR.

# August 21

Signed as free agent - DT TREVON COLEY

#### August 22

 $\label{eq:Waived-KCALEB SHUDAK} Waived-\textbf{K CALEB SHUDAK}, \textbf{K TREY WOLFF}$ 

Signed as free agent – K MICHAEL BADGLEY

### August 27

Terminated vested veteran – K MICHAEL BADGLEY

Waived – DB ALONZO DAVIS, WR GAVIN HOLMES, OL ZACK JOHNSON, C/G JIMMY MURRAY, TE JUSTIN RIGG

#### August 28

Waived injured – TE ALIZÉ MACK, DB JOSH THOMPSON, RB JONATHAN WARD

Passed physical – OL DILLON RADUNZ

Placed on injured reserve - RB HASSAN HASKINS

#### August 29

Terminated vested veterans – DT TREVON COLEY, DT JALEEL JOHNSON, LB BEN NIEMANN, DT KYLE PEKO, TE KEVIN RADER, G JORDAN ROOS

Waived – LB CHANCE CAMPBELL, CB SHYHEIM CARTER, DT MICHAEL DWUMFOUR, DB ERIC GARROR, WR TRE'SHAUN HARRISON, CB STEVEN JONES JR., S TYREQUE JONES, WR MASON KINSEY, OL JOHN LEGLUE, DB ARMANI MARSH, DE TK McLENDON JR., WR RACEY McMATH, TE THOMAS ODUKOYA, T JOHN OJUKWU, OLB SAM OKUAYINONU, RB JACQUES PATRICK, WR REGGIE ROBERSON JR., OL ANDREW RUPCICH, OLB THOMAS RUSH

#### Waived injured - NT TYLER SHELVIN

Placed on reserve/physically unable to perform - CB CALEB FARLEY

Placed on Commissioner exempt list – **RB HASSAN HASKINS** 

Placed on reserve/suspended by Commissioner – OL NICHOLAS PETIT-FRERE

Traded – a 2025 seventh-round pick to the New England Patriots for  ${\bf K}$  NICK FOLK

#### August 30

Claimed - CB KINDLE VILDOR off waivers from the Chicago Bears

Terminated vested veteran - C/G COREY LEVIN

Signed to the practice squad – LB CHANCE CAMPBELL, CB SHYHEIM CARTER, DT MICHAEL DWUMFOUR, DB ERIC GARROR, WR TRE'SHAUN HARRISON, WR MASON KINSEY, DB ARMANI MARSH, DE TK McLENDON JR., TE THOMAS ODUKOYA, T JOHN OJUKWU, OLB SAM OKUAYINONU, DT KYLE PEKO, TE KEVIN RADER, G JORDAN ROOS, OL ANDREW RUPCICH, OLB THOMAS RUSH

Waived with an injury settlement – DB JOSH THOMPSON, RB JONATHAN WARD

#### August 31

Placed on injured reserve - WR KYLE PHILIPS

Terminated vested veteran - OL JUSTIN MURRAY

Signed as free agents – C/G COREY LEVIN, OLB TREVIS GIPSON

Released from the practice squad – OLB SAM OKUAYINONU

Signed to the practice squad - K CADE YORK

#### September 4

Waived with an injury settlement - TE ALIZÉ MACK

#### September 7

Waived with an injury settlement - NT TYLER SHELVIN

### September 9

Activated from the practice squad to the active roster standard elevation –  ${\sf OL}$  JUSTIN MURRAY, DT KYLE PEKO

#### September 14

Released from the practice squad - G JORDAN ROOS

Signed to the practice squad - RB JACQUES PATRICK

#### September 16

Activated from the practice squad to the active roster standard elevation – CB ERIC GARROR, DT KYLE PEKO

#### September 19

Waived - DE JAYDEN PEEVY

Signed to the active roster from the practice squad – **DT KYLE PEKO**Released from the practice squad – **DT MICHAEL DWUMFOUR** 

### September 20

Signed to the practice squad – DT JALEEL JOHNSON

#### September 21

Signed to the practice squad – **DE JAYDEN PEEVY** 

### September 22

Waived - LB OTIS REESE IV

Placed on injured reserve - WR KEARIS JACKSON

Signed to the active roster from the practice squad – LB CHANCE CAMPBELL,

2023 TENNESSEE TITANS TRANSACTIONS

# 🗑 TennesseeTitans.com/Media

### WR MASON KINSEY

#### September 23

Reverted back to injured reserve from Commissioner exempt list - RB HASSAN

Activated from the practice squad to the active roster standard elevation - DT JALEEL JOHNSON, OL JUSTIN MURRAY

#### September 25

Signed to the practice squad - DB DANE CRUIKSHANK

#### September 26

Placed on injured reserve - S MIKE BROWN, RB JULIUS CHESTNUT

Signed to the active roster from the practice squad - OL JUSTIN MURRAY

Signed to the practice squad - LB OTIS REESE IV, WR SHI SMITH

#### September 30

Activated from the practice squad to the active roster standard elevation - DB SHYHEIM CARTER, TE KEVIN RADER

#### October 2

Waived - WR MASON KINSEY, C/G XAVIER NEWMAN

Designated to return to practice - WR KYLE PHILIPS

Signed to the active roster from the practice squad – TE KEVIN RADER

Signed to the practice squad - WR MASON KINSEY

#### October 7

Activated from the practice squad to the active roster standard elevation - DB

### DANE CRUIKSHANK, DT JALEEL JOHNSON

Activated from injured reserve to the active roster - WR KYLE PHILIPS

Reinstated to active roster from Commissioner exempt list - OL NICHOLAS **PETIT-FRERE** 

Released from the practice squad – DB ARMANI MARSH, DE JAYDEN PEEVY Signed to the practice squad - DB TAY GOWAN, DT TAYLOR STALLWORTH

#### Waived - CB KINDLE VILDOR

Terminated vested veteran - OL JUSTIN MURRAY

Signed to the active roster from the practice squad - DB SHYHEIM CARTER, DT TAYLOR STALLWORTH

Activated from the practice squad to the active roster standard elevation - DB DANE CRUIKSHANK. DT JALEEL JOHNSON

Traded - S KEVIN BYARD to the Philadelphia Eagles for S TERRELL

**EDMUNDS**, their 2024 fifth-round pick and their 2024 sixth-round pick

Released from the practice squad - RB JACQUES PATRICK

Signed to the practice squad - LB JOE JONES, RB JONATHAN WARD

Signed to the practice squad - DT MARLON DAVIDSON

Placed on injured reserve - DT TAYLOR STALLWORTH

Claimed - S K'VON WALLACE off waivers from the Arizona Cardinals

### Waived - LB CHANCE CAMPBELL, DB SHYHEIM CARTER

Signed to the active roster from the practice squad - DB ERIC GARROR, DT JALEEL JOHNSON

Activated from the practice squad to the active roster standard elevation - LB JOE JONES. RB JONATHAN WARD

Designated to return to practice - S MIKE BROWN

Signed to the practice squad - LB CHANCE CAMPBELL, DB SHYHEIM CARTER

Activated from the practice squad to the active roster standard elevation - RB JONATHAN WARD

Practice squad K CADE YORK signed to the N.Y. Giants active roster

#### November 7

### Waived - DT NAQUAN JONES

Released from the practice squad - DB DANE CRUIKSHANK

Signed to the practice squad - OL LACHAVIOUS SIMMONS, DB JOSH

#### **THOMPSON**

#### November 11

Placed on injured reserve - OL NICHOLAS PETIT-FRERE

Signed to the active roster from the practice squad - LB CHANCE CAMPBELL,

#### **RB JONATHAN WARD**

Activated from the practice squad to the active roster standard elevation - DE TK McLENDON JR., OL ANDREW RUPCICH

#### November 14

Waived from injured reserve - DT TAYLOR STALLWORTH

Signed to the practice squad - DT ROSS BLACKLOCK

Placed on injured reserve - LB CHANCE CAMPBELL

Claimed – OL CALVIN THROCKMORTON off waivers from the Carolina

#### November 18

#### Waived - DB MATTHEW JACKSON, RB JONATHAN WARD

Activated from injured reserve to the active roster - S MIKE BROWN

Signed to the active roster from the practice squad – **DE TK McLENDON JR**.

Activated from the practice squad to the active roster standard elevation - LB JOE JONES, OL ANDREW RUPCICH

#### November 20

Signed to the practice squad – DB MATTHEW JACKSON, RB JONATHAN WARD

#### November 22

Waived - DT JALEEL JOHNSON

#### November 25

Placed on injured reserve - OL CHRIS HUBBARD

Activated from the practice squad to the active roster standard elevation - DT ROSS BLACKLOCK, LB JOE JONES

#### November 29

Signed as free agent - DT JALEEL JOHNSON

#### December 2

Signed to the active roster from the practice squad – LB JOE JONES

Relieved of his duties – assistant head coach/special teams coordinator CRAIG **AUKERMAN** 

#### December 5

Waived - LB MONTY RICE

Signed to the active roster from the practice squad - LB OTIS REESE IV

Signed to the practice squad – LB JOJO DOMANN, P TY ZENTNER

Placed on injured reserve - LB JOE JONES, P RYAN STONEHOUSE

#### December 11

Signed to the active roster from the practice squad - RB JONATHAN WARD, P TY ZENTNER

Activated from the practice squad to the active roster standard elevation –  $\ensuremath{\text{DT}}$ MARLON DAVIDSON, LB JOJO DOMANN

#### December 13

Placed on injured reserve - CB KRISTIAN FULTON, DT KYLE PEKO

Signed from the Detroit Lions practice squad - DL QUINTON BOHANNA

Signed from the Kansas City Chiefs practice squad - DL KEONDRE COBURN

#### December 16

#### Waived - NT TEAIR TART

Signed to the active roster from the practice squad – WR MASON KINSEY Activated from the practice squad to the active roster standard elevation - DT MARLON DAVIDSON, LB JOJO DOMANN

# TennesseeTitans.com/Media

# TENNESSEE TITANS UNOFFICIAL DEPTH CHART

# **OFFENSE**

WR	16	Treylon Burks	11	Chris Moore	18	Kyle Philips
					12	Mason Kinsey
TE	88	Trevon Wesco	86	Kevin Rader		
LT	<u>79</u>	Jaelyn Duncan	71	Andre Dillard		
LG	77	Peter Skoronski	75	Dillon Radunz		
С	55	Aaron Brewer	62	Corey Levin		
RG	60	Daniel Brunskill	72	Calvin Throckmorton		
RT	75	Dillon Radunz	71	Andre Dillard		
TE	85	Chig Okonkwo	81	Josh Whyle		
WR	10	DeAndre Hopkins	15	Nick Westbrook-Ikhine	14	Colton Dowell
QB	8	Will Levis	17	Ryan Tannehill	7	Malik Willis
RB	22	Derrick Henry	32	Tyjae Spears	20	Jonathan Ward

# **DEFENSE**

DE	96	Denico Autry	69	TK McLendon Jr.		
NT	94	Jaleel Johnson	97	Quinton Bohanna		
DT	98	Jeffery Simmons	91	Keondre Coburn		
OLB	49	Arden Key	99	Rashad Weaver	42	Caleb Murphy
ILB	2	Azeez Al-Shaair	57	Luke Gifford		
ILB	50	Jack Gibbens	41	Otis Reese IV		
OLB	58	Harold Landry III	51	Trevis Gipson		
СВ	0	Sean Murphy-Bunting	33	Eric Garror	40	Anthony Kendall
S	35	K'Von Wallace	24	Elijah Molden	44	Mike Brown
S	37	Amani Hooker	38	Terrell Edmunds		
СВ	21	Roger McCreary	23	Tre Avery		

# **SPECIAL TEAMS**

K	6	Nick Folk	13	Ty Zentner		
KO	6	Nick Folk	13	Ty Zentner		
Р	13	Ty Zentner	6	Nick Folk		
Н	13	Ty Zentner	17	Ryan Tannehill		
PR	12	Mason Kinsey	33	Eric Garror	18	Kyle Philips
KOR	12	Mason Kinsey	32	Tyjae Spears	11	Chris Moore
LS	46	Morgan Cox	50	Jack Gibbens		

Rookies are underlined

As of Dec. 18, 2023

# **TITANS PRONUNCIATION GUIDE**

AZEEZ AL-SHAAIR (uh-ZEEZ al-SHY-er); TREYLON Burks (TRAY-lin); KEONDRE Coburn (kee-AHN-dray); Eric GARROR (GAIR-er); Chig OKONKWO (oh-KAHN-kwoh); Dillon RADUNZ (RAY-dinz); Peter SKORONSKI (skuh-RON-ski); TYJAE Spears (TAH-zhay); Ryan TANNEHILL (TAN-uh-hill); Nick Westbrook-IKHINE (uh-KEEN-ay); Josh WHYLE (WHY-lee); Ty ZENTNER (ZINT-ner)

		TENNESSEE TITA	ANS R	OSTER BY EXPERI	ENCE		
16TH YEAR		6TH YEAR		3RD YEAR		ROOKIE DRAFT PIC	:KS
Nick Folk	K	Terrell Edmunds	S	Quinton Bohanna	DL	Keondre Coburn (Dallas)	DL
		Arden Key	OLB	Caleb Farley (PUP)	CB	Colton Dowell	WR
14TH YEAR		Harold Landry III	OLB	Elijah Molden	CB	Jaelyn Duncan	OL
Morgan Cox	LS			Kevin Rader	TE	Will Levis	QB
		5TH YEAR		Dillon Radunz	OL	Peter Skoronski	OL
12TH YEAR		Azeez Al-Shaair	LB	Calvin Throckmorton	OL	Tyjae Spears	RB
Ryan Tannehill	QB	Daniel Brunskill	OL	Rashad Weaver	OLB	Josh Whyle	TE
		Andre Dillard	T				
11TH YEAR	\4/D	Luke Gifford	LB	2ND YEAR	0.0	UNDRAFTED ROOK	
DeAndre Hopkins	WR	Amani Hooker	S	Tre Avery	CB	Shakel Brown (IR)	DT
407117/540		Corey Levin	C/G	Treylon Burks	WR	Eric Garror	CB
10TH YEAR	OL D	Sean Murphy-Bunting	CB	Chance Campbell (IR)	LB	Kearis Jackson (IR)	WR
Denico Autry	OLB	Kyle Peko (IR)	DT	Julius Chestnut (IR)	RB	Anthony Kendall	CB
Chris Hubbard (IR)	OL	Jeffery Simmons	DT	Hassan Haskins (IR)	RB	TK McLendon Jr.	DE
OTHIVEAD		Trevon Wesco	TE	Roger McCreary	CB	Caleb Murphy	OLB
8TH YEAR	DD	ATHINEAD		Chig Okonkwo	TE	Otis Reese IV	LB P
Derrick Henry	RB	4TH YEAR	0.10	Nicholas Petit-Frere (IR)	OL	Ty Zentner	Р
Chris Moore	WR	Aaron Brewer	G/C	Kyle Philips	WR P	A + D 40 0000	
ZTU VEAD		Kristian Fulton (IR)	CB OLB	Ryan Stonehouse (IR) Malik Willis	QB	As of Dec. 18, 2023	
7TH YEAR Jaleel Johnson	DT	Trevis Gipson K'Von Wallace	S	Malik Willis	QБ		
Jaleel Johnson Joe Jones (IR)	LB	Jonathan Ward	S RB	1ST YEAR			
Joe Jones (IK)	LD	Nick Westbrook-Ikhine	WR	Mike Brown	S		
		NICK Westbrook-ikillile	VVIC	Jack Gibbens	LB		
				Mason Kinsey	WR		
				wason Kinsey	VVIX		
		The state of the s		The state of the s		I control of the cont	

				Jack Gibbens Mason Kinsey		LB WR		
		TENNES	SSEE TITANS RO	STER E	Y DRAFT	ROUND		
ROUND 1			ROUND 4			UNDRAFTED		
Player	Pos.	Year	Player	Pos.	Year	Player	Pos.	Year
Peter Skoronski	OL	2023	Hassan Haskins (IR)	RB	2022	Shakel Brown (IR)	DT	2023
Treylon Burks	WR	2022	Chig Okonkwo	TE	2022	Eric Garror	CB	2023
Caleb Farley (PUP)	CB	2021	Rashad Weaver	OLB	2021	Kearis Jackson (IR)	WR	2023
Andre Dillard	T	2019 (Phi)	K'Von Wallace	S	2020 (Phi)	Matthew Jackson	S	2023
Jeffery Simmons	DT	2019	Amani Hooker	S	2019	Anthony Kendall	СВ	2023
Terrell Edmunds	S	2018 (Pit)	Trevon Wesco	TE	2019 (NYJ)	TK McLendon Jr.	DE	2023
DeAndre Hopkins	WR	2013 (Hou)	Jaleel Johnson	DT	2017 (Min)	Caleb Murphy	OLB	2023
Ryan Tannehill	QB	2012 (Mia)	Chris Moore	WR	2016 (Bal)	Otis Reese IV	LB	2023
						Ty Zentner	Р	2023
ROUND 2	_		ROUND 5	_		Tre Avery	СВ	2022
Player	Pos.	Year	Player	Pos.	Year	Mike Brown	S	2022 (Min)
Will Levis	QB	2023	Josh Whyle	TE	2023	Julius Chestnut (IR)	RB	2022
Roger McCreary	СВ	2022	Kyle Philips	WR	2022	Jack Gibbens	LB	2022
Dillon Radunz	T	2021	Trevis Gipson	OLB	2020 (Chi)	Ryan Stonehouse (IR)	P	2022
Kristian Fulton (IR)	CB	2020	5011115.0			Aaron Brewer	G/C	2020
Sean Murphy-Bunting	CB	2019 (TB)	ROUND 6		V	Mason Kinsey	WR	2020
Harold Landry III	OLB	2018	Player	Pos.	Year	Calvin Throckmorton	OL	2020 (NO)
Derrick Henry	RB	2016	Keondre Coburn	DL	2023 (KC)	Jonathan Ward	RB	2020 (Ari)
DOLIND 0			Jaelyn Duncan	OL	2023	Nick Westbrook-Ikhine	WR	2020
ROUND 3	D	V	Chance Campbell (IR)	LB	2022	Azeez Al-Shaair	LB	2019 (SF)
Player	Pos. RB	<u>Year</u> 2023	Quinton Bohanna	DL	2021 (Dal) 2017	Luke Gifford	LB TE	2019 (Dal)
Tyjae Spears			Corey Levin	C/G		Kevin Rader		2018 (GB)
Nicholas Petit-Frere (IR) Malik Willis	OL	2022	Nick Folk	K	2007 (Dal)	Daniel Brunskill	OL	2017 (Atl)
	QB	2022 2021	ROUND 7			Joe Jones (IR)	LB DT	2017 (Dal)
Elijah Molden	CB			Dec	Vaar	Kyle Peko (IR)	OLB	2016 (Den)
Arden Key	OLB	2018 (Oak)	Player Colton Dowell	Pos. WR	<b>Year</b> 2023	Denico Autry	OLB	2014 (Oak)
			Colloff Dowell	VVK	2023	Chris Hubbard (IR)	LS	2013 (Pit)
						Morgan Cox	LO	2010 (Bal)
						As of Dec. 18, 2023		

		HOV	V THE TE	NNESSEE TITANS WER	E BUIL1	
YEAR	DR	AFTEES (18)	FRI	EE AGENTS (29)	TRA	ADES/WAIVERS (6)
2023	OL QB RB TE OL WR	Peter Skoronski (1) Will Levis (2) Tyjae Spears (3) Josh Whyle (5) Jaelyn Duncan (6) Colton Dowell (7)	LB OL T LB OLB CB TE WR DB CB OLB DE LB DF LB DT P DL DL	Azeez Al-Shaair (UFA-SF) Daniel Brunskill (UFA-SF) Andre Dillard (UFA-PHI) Luke Gifford (UFA-DAL) Arden Key (UFA-JAX) Sean Murphy-Bunting (UFA-TB) Trevon Wesco (UFA-CHI) Chris Moore (UFA-HOU) Eric Garror (FA) Anthony Kendall (FA) Caleb Murphy (FA) TK McLendon Jr. (FA) Otis Reese IV (FA) DeAndre Hopkins (FA)	K S S OL	Nick Folk (T-NE) Terrell Edmunds (T-PHI) K'Von Wallace (W-ARI) Calvin Throckmorton (W-CAR)
2022	WR CB QB TE WR	Treylon Burks (1) Roger McCreary (2) Malik Willis (3b) Chig Okonkwo (4b) Kyle Philips (5)	CB LB TE RB S	Tre Avery (FA) Jack Gibbens (FA) Kevin Rader (FA) Jonathan Ward (FA) Mike Brown (FA)		
2021	OL DB OLB	Dillon Radunz (2) Elijah Molden (3b) Rashad Weaver (4b)	DL LS WR	Denico Autry (UFA-IND) Morgan Cox (UFA-BAL) Mason Kinsey (FA)	C/G	Corey Levin (W-NYJ)
2020			G/C WR	Aaron Brewer (FA) Nick Westbrook-Ikhine (FA)		
2019	DT S	Jeffery Simmons (1) Amani Hooker (4)			QB	Ryan Tannehill (T-MIA)
2018	OLB	Harold Landry III (2)				
2016	RB	Derrick Henry (2c)				

As of Dec. 18, 2023

Page 118



		TEN	INESS	SEE TI	TANS PO	OSITI	ONAL ROSTER -	OFFENSE	
QUAF	RTERBACKS (3)								
8	Levis. Will	QB	6-4	229	6/27/99	R	Kentuckv	Madison. Conn.	D2-'23
17	Tannehill, Ryan	QB	6-4	217	7/27/88	12	Texas A&M	Big Spring, Texas	T (MIA)-'19
7	Willis, Malik	QB	6-1	219	5/25/99	2	Liberty	Atlanta, Ga.	D3b-'22
	,						,	, -	
RUNN	NING BACKS (3)								
22	Henry, Derrick	RB	6-3	247	1/4/94	8	Alabama	Yulee, Fla.	D2c-'16
32	Spears, Tyjae	RB	5-11	195	6/15/01	R	Tulane	Ponchatoula, La.	D3-'23
20	Ward, Jonathan	RB	6-0	202	9/30/97	4	Central Michigan	Kankakee, III.	FA-'22
WIDE	RECEIVERS (7)								
16	Burks, Treylon	WR	6-2	225	3/23/00	2	Arkansas	Warren, Ark.	D1-'22
14	Dowell, Colton	WR	6-3	212	4/19/99	R	Tennessee-Martin	Lebanon, Tenn.	D7-'23
10	Hopkins, DeAndre	WR	6-1	212	6/6/92	11	Clemson	Central, S.C.	FA-'23
12	Kinsey, Mason	WR	5-11	200	8/29/98	1	Berry College	Demorest, Ga.	FA-'21
11	Moore, Chris	WR	6-1	200	6/16/93	8	Cincinnati	Tampa, Fla.	UFA (HOU)-'23
18	Philips, Kyle	WR	5-11	189	6/17/99	2	UCLA	San Marcos, Calif.	D5-'22
15	Westbrook-Ikhine, Nick	WR	6-2	211	3/21/97	4	Indiana	Lake Mary, Fla.	FA-'20
TIGH:	T ENDS (4)								
85	Okonkwo, Chig	TE	6-3	238	9/8/99	2	Maryland	Powder Springs, Ga.	D4b-'22
86	Rader, Kevin	TE	6-4	250	4/26/95	3	Youngstown State	Pittsburgh, Pa.	FA-'22
88	Wesco, Trevon	TE	6-3	267	9/12/95	5	West Virginia	Martinsburg, W.Va.	UFA (CHI)-'23
81	Whyle, Josh	TE	6-7	248	9/8/99	R	Cincinnati	Cincinnati, Ohio	D5-'23
CENT	TERS (2)								
55	Brewer, Aaron	G/C	6-1	295	10/28/97	4	Texas State	Dallas, Texas	FA-'20
62	Levin, Corey	C/G	6-4	307	8/12/94	5	Chattanooga	Dacula, Ga.	FA-'21
02	Leviii, Goley	C/G	0-4	307	0/12/94	5	Chattanooga	Dacuia, Ga.	17-21
<u>GUAF</u>	RDS (3)								
60	Brunskill, Daniel	OL	6-5	300	1/27/94	5	San Diego State	Valley Center, Calif.	UFA (SF)-'23
77	Skoronski, Peter	OL	6-4	313	7/31/01	R	Northwestern	Park Ridge, III.	D1-'23
72	Throckmorton, Calvin	OL	6-5	311	8/16/96	3	Oregon	Bellevue, Wash.	W (CAR)-'23
TACK	(LES (3)								
71	Dillard, Andre	Т	6-5	315	10/3/95	5	Washington State	Woodinville, Wash.	UFA (PHI)-'23
79	Duncan, Jaelyn	OL	6-6	306	7/8/00	R	Maryland	New Carrollton, Md.	D6-'23
75	Radunz, Dillon	OL	6-6	301	3/28/98	3	North Dakota State	Becker, Minn.	D2-'21
LONG	S SNAPPER (1)								
46	Cox, Morgan	LS	6-4	233	4/26/86	14	Tennessee	Collierville, Tenn.	UFA (BAL)-'21
PLAC	EKICKERS (1)								
6	Folk, Nick	K	6-1	225	11/5/84	16	Arizona	Sherman Oaks, Calif.	T (NE)-'23

As of Dec. 18, 2023

		TEN	INESS	SEE TI	TANS PO	OSIT	IONAL ROSTER	- DEFENSE	
DEFE	NSIVE LINEMEN (6)								
96	Autry, Denico	DL	6-5	285	7/15/90	10	Mississippi State	Albemarle, N.C.	UFA (IND)-'21
97	Bohanna, Quinton	DL	6-4	360	3/16/99	3	Kentucky	Memphis, Tenn.	FA-'23
91	Coburn, Keondre	DL	6-2	332	5/23/00	R	Texas	Houston, Texas	FA-'23
94	Johnson, Jaleel	DT	6-3	316	7/12/94	7	lowa	Brooklyn, N.Y.	FA-'23
69	McLendon Jr., TK	DE	6-4	275	2/27/99	R	Eastern Kentucky	Soperton, Ga.	FA-'23
98	Simmons, Jeffery	DL	6-4	305	7/28/97	5	Mississippi State	Macon, Miss.	D1-'19
LINE	BACKERS (9)								
2	Al-Shaair, Azeez	LB	6-2	228	8/4/97	5	Florida Atlantic	Tampa, Fla.	UFA (SF)-'23
50	Gibbens, Jack	LB	6-3	242	11/24/98	1	Minnesota	Bulverde, Texas	FA-'22
57	Gifford, Luke	LB	6-3	243	8/28/95	5	Nebraska	Lincoln, Neb.	UFA (DAL)-'23
51	Gipson, Trevis	OLB	6-4	263	6/13/97	4	Tulsa	Cedar Hill, Texas	FA-'23
49	Key, Arden	OLB	6-5	240	5/3/96	6	Louisiana State	Atlanta, Ga.	UFA (JAX)-'23
58	Landry III, Harold	OLB	6-2	252	6/5/96	6	Boston College	Spring Lake, N.C.	D2-'18
42	Murphy, Caleb	OLB	6-3	254	12/15/99	R	Ferris State	Dowagiac, Mich.	FA-'23
41	Reese IV, Otis	LB	6-3	214	7/2/98	R	Mississippi	Leesburg, Ga.	FA-'23
99	Weaver, Rashad	OLB	6-4	259	11/10/97	3	Pittsburgh	Fort Lauderdale, Fla.	D4b-'21
COR	NERBACKS (5)								
23	Avery, Tre	CB	5-11	181	2/26/97	2	Rutgers	Baltimore, Md.	FA-'22
33	Garror, Eric	DB	5-8	174	3/31/00	R	Louisiana-Lafayette	Mobile, Ala.	FA-'23
40	Kendall, Anthony	CB	5-10	188	12/17/99	R	Baldwin Wallace	Port Richey, Fla.	FA-'23
21	McCreary, Roger	CB	5-11	190	2/10/00	2	Auburn	Mobile, Ala.	D2-'22
0	Murphy-Bunting, Sean	СВ	6-0	195	6/19/97	5	Central Michigan	Macomb, Mich.	UFA (TB)-'23
SAFE	TIES (5)								
44	Brown, Mike	S	6-1	215	4/7/99	1	Miami (Ohio)	Grand Rapids, Mich.	FA-'22
38	Edmunds, Terrell	S	6-1	217	1/20/97	6	Virginia Tech	Danville, Va.	T (PHI)-'23
37	Hooker, Amani	S	5-11	210	6/14/98	5	lowa	Minneapolis, Minn.	D4-'19
24	Molden, Elijah	DB	5-10	192	1/30/99	3	Washington	West Linn, Ore.	D3b-'21
35	Wallace, K'Von	S	5-11	205	7/25/97	4	Clemson	Highland Springs, Va.	W (ARI)-'23
PUN1	TERS (1)								
13	Zentner, Ty	Р	6-2	199	6/7/98	R	Kansas State	Topeka, Kan.	FA-'23

As of Dec. 18, 2023

🕡 TennesseeTitans.com/Media

	TENNESSEE TITANS ALPHABETICAL ROSTER									
NO.	NAME	POS.	HT.	WT.	BIRTHDATE	EXP.	COLLEGE	HOMETOWN	ACQUIRED	
2	Al-Shaair, Azeez	LB	6-2	228	8/4/97	5	Florida Atlantic	Tampa, Fla.	UFA (SF)-'23	
96	Autry, Denico	DL	6-5	285	7/15/90	10	Mississippi State	Albemarle, N.C.	UFA (IND)-'21	
23	Avery, Tre	CB	5-11	181	2/26/97	2	Rutgers	Baltimore, Md.	FA-'22	
97 55	Bohanna, Quinton	DL G/C	6-4	360	3/16/99	3	Kentucky Texas State	Memphis, Tenn.	FA-'23	
55 44	Brewer, Aaron Brown, Mike	S S	6-1 6-1	295 215	10/28/97 4/7/99	1	Miami (Ohio)	Dallas, Texas Grand Rapids, Mich.	FA-'20 FA-'22	
60	Brunskill, Daniel	OL	6-5	300	1/27/94	5	San Diego State	Valley Center, Calif.	UFA (SF)-'23	
16	Burks, Treylon	WR	6-2	225	3/23/00	2	Arkansas	Warren, Ark.	D1-'22	
91	Coburn, Keondre	DL	6-2	332	5/23/00	R	Texas	Houston, Texas	FA-'23	
46	Cox, Morgan	LS	6-4	233	4/26/86	14	Tennessee	Collierville, Tenn.	UFA (BAL)-'21	
71	Dillard, Andre	Т	6-5	315	10/3/95	5	Washington State	Woodinville, Wash.	UFA (PHI)-'23	
14	Dowell, Colton	WR	6-3	212	4/19/99	R	Tennessee-Martin	Lebanon, Tenn.	D7-'23	
79	Duncan, Jaelyn	OL	6-6	306	7/8/00	R	Maryland	New Carrollton, Md.	D6-'23	
38	Edmunds, Terrell	S	6-1	217	1/20/97	6	Virginia Tech	Danville, Va.	T (PHI)-'23	
6 33	Folk, Nick Garror, Eric	K DB	6-1 5-8	225 174	11/5/84 3/31/00	16 R	Arizona Louisiana-Lafayette	Sherman Oaks, Calif. Mobile, Ala.	T (NE)-'23 FA-'23	
50	Gibbens, Jack	LB	6-3	242	11/24/98	1	Minnesota	Bulverde, Texas	FA-23 FA-'22	
57	Gifford, Luke	LB	6-3	243	8/28/95	5	Nebraska	Lincoln, Neb.	UFA (DAL)-'23	
51	Gipson, Trevis	OLB	6-4	263	6/13/97	4	Tulsa	Cedar Hill, Texas	FA-'23	
22	Henry, Derrick	RB	6-3	247	1/4/94	8	Alabama	Yulee, Fla.	D2c-'16	
37	Hooker, Amani	S	5-11	210	6/14/98	5	lowa	Minneapolis, Minn.	D4-'19	
10	Hopkins, DeAndre	WR	6-1	212	6/6/92	11	Clemson	Central, S.C.	FA-'23	
94	Johnson, Jaleel	DT	6-3	316	7/12/94	7	Iowa	Brooklyn, N.Y.	FA-'23	
40	Kendall, Anthony	CB	5-10	188	12/17/99	R	Baldwin Wallace	Port Richey, Fla.	FA-'23	
49 12	Key, Arden	OLB	6-5	240	5/3/96	6	Louisiana State	Atlanta, Ga.	UFA (JAX)-'23	
12 58	Kinsey, Mason Landry III, Harold	WR OLB	5-11 6-2	200 252	8/29/98 6/5/96	1 6	Berry College Boston College	Demorest, Ga. Spring Lake, N.C.	FA-'21 D2-'18	
62	Levin, Corey	C/G	6-4	307	8/12/94	5	Chattanooga	Dacula. Ga.	FA-'21	
8	Levis, Will	QB	6-4	229	6/27/99	Ř	Kentucky	Madison, Conn.	D2-'23	
21	McCreary, Roger	CB	5-11	190	2/10/00	2	Auburn	Mobile, Ala.	D2-'22	
69	McLendon Jr., TK	DE	6-4	275	2/27/99	R	Eastern Kentucky	Soperton, Ga.	FA-'23	
24	Molden, Elijah	DB	5-10	192	1/30/99	3	Washington	West Linn, Ore.	D3b-'21	
11	Moore, Chris	WR	6-1	200	6/16/93	8	Cincinnati	Tampa, Fla.	UFA (HOU)-'23	
42	Murphy, Caleb	OLB	6-3	254	12/15/99	R	Ferris State	Dowagiac, Mich.	FA-'23	
0	Murphy-Bunting, Sean	CB	6-0	195	6/19/97	5	Central Michigan	Macomb, Mich.	UFA (TB)-'23	
85	Okonkwo, Chig	TE	6-3	238	9/8/99	2	Maryland	Powder Springs, Ga.	D4b-'22	
18 86	Philips, Kyle Rader, Kevin	WR TE	5-11 6-4	189 250	6/17/99 4/26/95	2	UCLA Youngstown State	San Marcos, Calif. Pittsburgh, Pa.	D5-'22 FA-'22	
75	Radunz, Dillon	OL	6-6	301	3/28/98	3	North Dakota State	Becker, Minn.	D2-'21	
41	Reese IV, Otis	LB	6-3	214	7/2/98	R	Mississippi	Leesburg, Ga.	FA-'23	
98	Simmons, Jeffery	DT	6-4	305	7/28/97	5	Mississippi State	Macon, Miss.	D1-'19	
77	Skoronski, Peter	OL	6-4	313	7/31/01	R	Northwestern	Park Ridge, III.	D1-'23	
32	Spears, Tyjae	RB	5-11	195	6/15/01	R	Tulane	Ponchatoula, La.	D3-'23	
17	Tannehill, Ryan	QB	6-4	217	7/27/88	12	Texas A&M	Big Spring, Texas	T (MIA)-'19	
72	Throckmorton, Calvin	OL	6-5	311	8/16/96	3	Oregon	Bellevue, Wash.	W (CAR)-'23	
35 20	Wallace, K'Von Ward, Jonathan	S RB	5-11 6-0	205 202	7/25/97 9/30/97	4 4	Clemson Central Michigan	Highland Springs, Va. Kankakee, III.	W (ARI)-'23 FA-'22	
99	Weaver, Rashad	OLB	6-4	259	11/10/97	3	Pittsburgh	Fort Lauderdale, Fla.	D4b-'21	
88	Wesco, Trevon	TE	6-3	267	9/12/95	5	West Virginia	Martinsburg, W.Va.	UFA (CHI)-'23	
15	Westbrook-Ikhine, Nick	WR	6-2	211	3/21/97	4	Indiana	Lake Mary, Fla.	FA-'20	
81	Whyle, Josh	TE	6-7	248	9/8/99	R	Cincinnati	Cincinnati, Ohio	D5-'23	
7	Willis, Malik	QB	6-1	219	5/25/99	2	Liberty	Atlanta, Ga.	D3b-'22	
13	Zentner, Ty	Р	6-2	199	6/7/98	R	Kansas State	Topeka, Kan.	FA-'23	
00	PRACTICE SQUAD (14):	DT	0.5	007	7/0/00		T 01 : "	M: :0: T	E4 100	
90	Blacklock, Ross	DT	6-5	307	7/9/98	4 1	Texas Christian	Missouri City, Texas	FA-'23	
28 92	Carter, Shyheim Davidson, Marlon	DB DT	5-10 6-3	194 303	12/15/97 5/11/98	4	Alabama Auburn	Kentwood, La. Greenville, Ala.	FA-'22 FA-'23	
47	Domann, JoJo	LB	6-1	230	7/28/97	2	Nebraska	Colorado Springs, Colo.	FA-'23	
30	Gowan, Tay	DB	6-2	185	1/7/98	2	Central Florida	Covington, Ga.	FA-'23	
82	Harrison, Tre'Shaun	WR	5-11	188	6/26/00	R	Oregon State	Seattle, Wash.	FA-'23	
39	Jackson, Matthew	S	6-1	209	11/9/98	R	Eastern Kentucky	Nashville, Tenn.	FA-'23	
89	Odukoya, Thomas	TE	6-6	253	5/5/97	1	Eastern Michigan	Almere, Netherlands	FA-'22	
61	Ojukwu, John	OL	6-5	309	1/9/99	R	Boise State	Boise, Idaho	FA-'23	
76 48	Rupcich, Andrew Rush. Thomas	OL OLB	6-6 6-3	318	4/1/99 1/31/00	1	Culver-Stockton Minnesota	Wonder Lake, III.	FA-'22	
73	Simmons, Lachavious	OLB	6-5	251 315	9/26/96	R 3	Tennessee State	Marysville, Ohio Selma, Ala.	FA-'23 FA-'23	
80	Smith, Shi	WR	5-10	190	10/26/98	3	South Carolina	Union, S.C.	FA-23 FA-'23	
29	Thompson, Josh	DB	6-0	194	10/20/98	2	Texas	Nacogdoches, Texas	FA-'22	
	RESERVE/INJURED (11):					_				
91	Brown, Shakel (8/14)	DT	6-3	295	12/4/98	R	Troy	Miami, Fla.	FA-'23	
45	Campbell, Chance * (11/15)	LB	6-2	232	10/8/99	2	Mississippi	Ellicott City, Md.	D6b-'22	
36	Chestnut, Julius * (9/26)	RB	5-11	228	10/26/00	2	Sacred Heart	Bowie, Md.	FA-'22	
26	Fulton, Kristian * (12/13)	CB	5-11	197	9/3/98	4	Louisiana State	New Orleans, La.	D2-'20	
25	Haskins, Hassan (8/28)	RB	6-2	228	11/26/99	2	Michigan	St. Louis, Mo.	D4a-'22	
66 5	Hubbard, Chris * (11/25) Jackson, Kearis * (9/22)	OL WR	6-4 5-11	295 196	4/23/91 12/9/99	10 R	Alabama-Birmingham Georgia	Columbus, Ga. Fort Valley, Ga.	FA-'23 FA-'23	
5 52	Jones, Joe * (12/8)	LB	6-0	240	2/21/94	7	Northwestern	Plano, III.	FA-23 FA-'21	
95	Peko, Kyle * (12/13)	DT	6-1	305	7/23/93	5	Oregon State	La Habra, Calif.	FA-'23	
78	Petit-Frere, Nicholas * (11/11)		6-5	316	9/15/99	2	Ohio State	Tampa, Fla.	D3a-'22	
4	Stonehouse, Ryan * (12/8)	P	5-10	193	5/11/99	2	Colorado State	La Verne, Calif.	FA-'22	
	RESERVE/PHYSICALLY UN									
3	Farley, Caleb	CB	6-2	197	11/2/98	3	Virginia Tech	Maiden, N.C.	D1-'21	
	D 4 0 4 50		40 00							
Activ	e Roster Count: 53	As of De	c. 18, 2023		* - Eligible to R	keturn Fro	m Reserve/Injured; ( ) - date	placed on IR		

Active Roster Count: 53 As of Dec. 18, 2023

## HEAD COACH: MIKE VRABEL

ASSISTANT COACHES: SHANE BOWEN (defensive coordinator), TIM KELLY (offensive coordinator), BRIAN BELL (assistant director of sports performance), SCOTT BOOKER (safeties), KYLAN BUTLER (offensive assistant), RYAN CROW (outside linebackers), TONY DEWS (tight ends), JUSTIN HAMILTON (defensive quality control), CHRIS HARRIS (defensive pass game coordinator/cornerbacks), JASON HOUGHTALING (offensive line), MATT JONES (offensive line assistant), BOBBY KING (inside linebackers), ZAK KUHR (inside linebackers assistant), ANTHONY LEVINE (special teams assistant), LORI LOCUST (defensive quality control), CHARLES LONDON (pass game coordinator/quarterbacks), CLINTON McMILLAN (defensive line assistant), ROB MOORE (wide receivers), PAT O'HARA (passing game analyst), JUSTIN OUTTEN (run game coordinator/running backs), FRANK PIRAINO (director of sports performance), TOM QUINN (special teams), HALEY ROBERTS (sports performance assistant), TYLER ROUSE (sports performance assistant), LORI CHICAGO (Septiment), MICHARLES (Sports performance), TOM CONTROL (PARCE) of football administration), MIKE SULLIVAN (assistant offensive line), TERRELL WILLIAMS (assistant head coach - defense/defensive line)

<sup>-</sup> Eligible to Return From Reserve/Injured; ( ) - date placed on IR

T	TennesseeTitans.com/Media

No.   MARE					ΓΕΝΝΙ	ESSEE	TITA	ANS NUMERICA	AL ROSTER	
Sean Murphy-Eurling	ο.	NAME	POS.	HT.	WT.	AGE	EXP	COLLEGE	HOMETOWN	ACQUIRED
Assex-Al-Shisair   LB   6-2   228   26   5   Florids Alfamic   Tamps, Fin   Nock Folk   K   6-1   225   39   16   Arzona   Alfamic   Can   Alfamic   Can										UFA (TB)-'23
Nick Fork   R										UFA (SF)-'23
Maik Wills   Q8										T (NE)-'23
Will Levies										D3b-'22
DeAndre Hopkins										D2-'23
Chris Moroe*   WR   6-1   200   30   8   Cincinnati   Tampa, Flat   Mason Kinsey   WR   6-1   200   25   R   Kansas Slate   Topeka, Kan   Colten Dwell   WR   6-2   199   25   R   Kansas Slate   Topeka, Kan   Colten Dwell   WR   6-2   290   25   R   Kansas Slate   Topeka, Kan   Colten Dwell   WR   6-2   210   25   R   Kansas Slate   Topeka, Kan   Colten Dwell   WR   6-2   210   25   R   Kansas Slate   Topeka, Kan   Colten Dwell   WR   6-2   210   25   R   Kansas Slate   Topeka, Kan   Colten Dwell   WR   6-2   210   25   R   Kansas Slate   Topeka, Kan   Waren, Ark   WR   6-1   200   25   4   Colten Dwell   Waren, Ark   Warkn   Waren, Ark   Waren, Ark   Waren, Ark   Waren, Ark   Waren,										FA-'23
Mason Kinsey   WR   5-11   200   25   1   Barry College   Demorest, Ga   Toycka, Kan   Collon Dowall   WR   6-3   212   24   R   Farnisses-Matrin   Lebaron, Tenn   Lose Mary, Fish   Lose Mar										UFA (HOU)-'23
Ty Zenther										
Colton Dowell         WR         6-3         212         24         R         Tennessee-Mentin         Lehanon, Tenn.           Nock Westbrook-Ikinine         WR         6-2         225         23         2         Indiana         Lake Mary, File.           Kryon Famelill         QB         6-2         225         23         2         Arkansas         Warren, Ark.           Kryon Famelill         QB         6-2         225         23         2         Arkansas         Warren, Ark.           Kryon Famelill         QB         6-1         190         23         2         Cubrial Michigan           Roper McCreary         CB         5-1         190         23         2         Aubrun           Derrick Henry         RB         6-3         247         29         8         Alabaman         Yulee, Fla.           Tra Avery         CB         5-11         190         23         2         Aubrun           Vijae Spans         RB         5-10         190         24         3         Washington         West Linn, Ore-           Eijah Midden         DB         5-11         205         28         4         Cleman and Jack William           Liyae Spans <th< td=""><td></td><td></td><td></td><td></td><td></td><td></td><td></td><td></td><td></td><td>FA-'21</td></th<>										FA-'21
Nick Westbook-likhine										FA-'23
Treyco Burks										D7-'23
Ryan Tannehille										FA-'20
Kyle Philips										D1-'22
Joinstan Ward   RB   6-0   202   26   4   Central Michigan   Mankakee, III.										T (MIA)-'19
Roger McCreany		Kyle Philips	WR	5-11	189	24	2	UCLA	San Marcos, Calif.	D5-'22
Demirick Henry		Jonathan Ward	RB	6-0	202	26	4	Central Michigan	Kankakee, III.	FA-'22
Trackery		Roger McCreary	CB	5-11	190	23	2	Auburn	Mobile, Ala.	D2-'22
Trackery			RB	6-3	247	29	8	Alabama	Yulee, Fla.	D2c-'16
Elijah Molden										FA-'22
Typing Spears										D3b-'21
Eric Carror		,								D3-'23
KVon Wallace   S   5-11   205   26   4   Clemson   Highland Springs, Va. Manal Hooker   S   5-11   210   25   5   5   lowa   Minagengis, Min. Anthony Kendall   CB   5-10   217   26   6   Virginia Tech   Danville, Va. Anthony Kendall   CB   5-10   188   24   R   Baldwin Wallace   Port Richey, Fla. Caleb Murphy   CB   6-3   214   25   R   Mississippi   Leesburg, Ga. Caleb Murphy   CB   6-3   254   24   R   Faris State   Danugle, Mich.   Mike Brown   S   6-1   215   24   1   Minaru (Ohlo)   Grand Rapids, Mich.   College College, Mich.   College,										FA-'23
Amani Hooker   S   5-11   210   25   5   Iowa										
Terrel Edmunds										W (ARI)-'23
Anthony Kendall										D4-'19
Olis Reese IV										T (PHI)-'23
Caleb Murphy										FA-'23
Mike Brown         S         6-1         215         24         1         Miamil (Ohio)         Grand Rapids, Mich.           Arden Key         OLB         6-5         240         27         6         Louisiana State         Atlanta, Ga.           Jack Gibbens         LB         6-3         242         25         1         Minnesola         Bulverde, Texas           Trevis Gipson         OLB         6-4         263         26         4         Tulus         Cedar Hill, Texas           Aaron Brewer         G/C         6-1         295         26         4         Tusas         Cedar Hill, Texas           Luke Gifford         LB         6-3         243         28         5         Nebraska         Lincoln, Neb.           Harold Landry III         OLB         6-2         252         27         6         Boston College         Spring Lake, N.C.           Daniel Brunskill         OL         6-5         300         29         5         San Diego State         Valley Center, Calif.           Corey Levin         C/G         6-4         275         24         R         Eastern Kentucky         Soperion, Ga.           Andre Dillari         Track         C/G         24         27										FA-'23
Morgan Cox										FA-'23
Arden Key										FA-'22
Arden Key		Morgan Cox	LS	6-4	233	37	14	Tennessee	Collierville, Tenn.	UFA (BAL)-'21
Jack Gibbens			OLB	6-5	240	27	6	Louisiana State	Atlanta, Ga.	UFA (JAX)-'23
Trevis Gigson		Jack Gibbens	LB	6-3	242	25	1	Minnesota	Bulverde, Texas	FA-'22
Aaron Brewer   G/C   6-1   295   26   4   Texas State   Dallas, Texas   Luke Glifford   LB   6-3   243   28   Nebraska   Lincoln, Neb   Harold Landry III   OLB   6-2   252   27   6   Boston College   Spring Lake, N.C.							4			FA-'23
Luke Gifford										FA-'20
Harlold Landry III										UFA (DAL)-'23
Daniel Brunskill										D2-'18
Corey Levin   C/G   6-4   307   29   5   Chattanooga   Dacula, Ga   TK McLendon Jr   DE   6-4   275   24   R   Eastern Kentucky   Soperton, Ga   Andre Dillard   T   6-5   315   28   5   Washington State   Woodinville, Wash.										UFA (SF)-'23
TK McLendon Jr.   DE										
Andre Dillard										FA-'21
Calvin Throckmorton										FA-'23
Dillion Raduriz										UFA (PHI)-'23
Peter Skoronski										W (CAR)-'23
Jaelyn Duncan										D2-'21
Josh Whyle		Peter Skoronski	OL	6-4	313	22	R	Northwestern	Park Ridge, III.	D1-'23
Chig Okónkwo   TE		Jaelyn Duncan	OL	6-6	306	23	R	Maryland	New Carrollton, Md.	D6-'23
Kevin Rader   TE		Josh Whyle	TE	6-7	248	24	R	Cincinnati	Cincinnati, Ohio	D5-'23
Kevin Rader   TE   6-4   250   28   3   Youngstown State   Pittsburgh, Pa   Trevon Wesco   TE   6-3   267   28   5   West Virginia   Martinsburg, W.Va.   Keondre Coburn   DL   6-2   332   23   R   Texas   Houston, Texas   Houston, Texas   Jaleel Johnson   DT   6-3   316   29   7   lowa   Brooklyn, N.Y.	,	Chiq Okonkwo	TE	6-3	238	24	2	Maryland	Powder Springs, Ga.	D4b-'22
Trevon Wesco   TE		Kevin Rader	TE	6-4	250	28	3	Youngstown State	Pittsburgh, Pa.	FA-'22
Reondre Coburn   DL   6-2   332   23   R   Texas   Houston, Texas   Jaleel Johnson   DT   6-3   316   29   7   Jowa   Brooklyn, N.Y.			TF	6-3						UFA (CHI)-'23
Jaleel Johnson   DT   6-3   316   29   7   lowa   Brooklyn, N.Y.										FA-'23
Denico Autry										FA-'23
Quinton Bohanna   DL   6-4   360   24   3   Kentucky   Memphis, Tenn.										
Jeffery Simmons										UFA (IND)-'21 FA-'23
Rashad Weaver								,		
PRACTICE SQUAD (14):   Shyheim Carter										D1-'19
Shyheim Carter			OLB	6-4	259	26	3	Pittsburgh	Fort Lauderdale, Fla.	D4b-'21
Josh Thompson   DB   6-0   194   25   2   Texas   Nacogdoches, Texas   Tay Gowan   DB   6-2   185   25   2   Central Florida   Covington, Ga.   Matthew Jackson   S   6-1   209   25   R   Eastern Kentucky   Nashville, Tenn.										
Tay Gowan         DB         6-2         185         25         2         Central Florida         Covington, Ga.           Matthew Jackson         S         6-1         209         25         R         Eastern Kentucky         Nashville, Tenn.           Joho Domann         LB         6-1         230         26         2         Nebraska         Colorado Springs, Colo.           Thomas Rush         OLB         6-3         251         23         R         Minnesota         Marysville, Ohio           John Ojukwu         OL         6-5         309         24         R         Boise State         Boise, Idaho           Lachavious Simmons         OL         6-5         315         27         3         Tennessee State         Selma, Ala.           Andrew Rupcich         OL         6-6         318         24         1         Culver-Stockton         Wonder Lake, Ill.           Shi Smith         WR         5-10         190         25         3         South Carolina         Union, S.C.           Tre'Shaun Harrison         WR         5-11         188         23         R         Oregon State         Seattle, Wash.           Thomas Odukoya         TE         6-6         253		Shyheim Carter	DB	5-10	194	26	1	Alabama	Kentwood, La.	FA-'22
Tay Gowan         DB         6-2         185         25         2         Central Florida         Covington, Ga.           Matthew Jackson         S         6-1         209         25         R         Eastern Kentucky         Nashville, Fenn.           Joho Domann         LB         6-1         230         26         2         Nebraska         Colorado Springs, Colo.           Thomas Rush         OLB         6-3         251         23         R         Minnesota         Marysville, Ohio           John Ojukwu         OL         6-5         309         24         R         Boise State         Boise, Idaho           Lachavious Simmons         OL         6-5         315         27         3         Tennessee State         Selma, Ala.           Andrew Rupcich         OL         6-6         318         24         1         Culver-Stockton         Wonder Lake, Ill.           Shi Smith         WR         5-10         190         25         3         South Carolina         Union, S.C.           Tre'Shaun Harrison         WR         5-11         188         23         R         Oregon State         Seattle, Wash.           Thomas Odukoya         TE         6-6         253		Josh Thompson	DB	6-0	194	25	2	Texas		FA-'22
Matthew Jackson         S         6-1         209         25         R         Eastern Kentucky         Nashville, Tenn.           JoJo Domann         LB         6-1         230         26         2         Nebraska         Colorado Springs, Colo.           Thomas Rush         OLB         6-3         251         23         R         Minnesota         Marysville, Ohio           John Ojukwu         OL         6-5         309         24         R         Boise State         Boise, Idaho           Lachavious Simmons         OL         6-5         315         27         3         Tennessee State         Selma, Ala.           Andrew Rupcich         OL         6-6         318         24         1         Culver-Stockton         Wonder Lake, Ill.           Shi Smith         WR         5-10         190         25         3         South Carolina         Union, S.C.           Tre'Shaun Harrison         WR         5-11         188         23         R         Oregon State         Seattle, Wash.           Thomas Odukoya         TE         6-6         253         26         1         Eastern Michigan         Almere, Netherlands           Ross Blacklock         DT         6-5         307 <td></td> <td></td> <td>DB</td> <td></td> <td></td> <td>25</td> <td></td> <td></td> <td></td> <td>FA-'23</td>			DB			25				FA-'23
JoJo Domann										FA-'23
Thomas Rush         OLB         6-3         251         23         R         Minnesota         Marysville, Ohio           John Ojukwu         OL         6-5         309         24         R         Boise State         Boise, Idaho           Lachavious Simmons         OL         6-5         315         27         3         Tennessee State         Selma, Ala.           Andrew Rupcich         OL         6-6         318         24         1         Culver-Stockton         Wonder Lake, Ill.           Shi Smith         WR         5-10         190         25         3         South Carolina         Union, S.C.           Tre'Shaun Harrison         WR         5-11         188         23         R         Oregon State         Seattle, Wash.           Thomas Odukoya         TE         6-6         253         26         1         Eastern Michigan         Almere, Netherlands           Ross Blacklock         DT         6-5         307         25         4         Texas Christian         Missouri City, Texas           Marlon Davidson         DT         6-3         303         25         4         Auburn         Greenville, Ala.           RESERVE/INJURED (11):         RYBARTIAN CITY, Texas         RYB										FA-'23
John Ojukwu										FA-'23
Lachavious Simmons         OL         6-5         315         27         3         Tennessee State         Selma, Ala.           Andrew Rupcich         OL         6-6         318         24         1         Culver-Stockton         Wonder Lake, Ill.           Shi Smith         WR         5-10         190         25         3         South Carolina         Union, S.C.           Tre'Shaun Harrison         WR         5-11         188         23         R         Oregon State         Seattle, Wash.           Thomas Odukoya         TE         6-6         253         26         1         Eastern Michigan         Almere, Netherlands           Ross Blacklock         DT         6-5         307         25         4         Texas Christian         Missouri City, Texas           Marlon Davidson         DT         6-3         303         25         4         Auburn         Greenville, Ala.           RESERVE/INJURED (11):         Reserve/InJured (12/8)         P         5-10         193         24         2         Colorado State         La Verne, Calif.           Kearis Jackson * (9/22)         WR         5-11         196         24         R         Georgia         Fort Valley, Ga.           Kr										FA-23 FA-'23
Andrew Rupcich Shi Smith         OL WR         6-6 5-10         318 190         24 25         1 3 3 3 3 3 5 outh Carolina         Wonder Lake, Ill. Union, S.C.           Tre'Shaun Harrison         WR         5-11         188 23         R         Oregon State         Seattle, Wash.           Thomas Odukoya         TE         6-6 253         26 26         1 26         Eastern Michigan         Almere, Netherlands           Ross Blacklock         DT         6-5 307         25 4         4         Auburn         Greenville, Ala.           Marlon Davidson         DT         6-3 303         25         4         Auburn         Greenville, Ala.           RESERVE/INJURED (11):         Ryan Stonehouse * (12/8)         P         5-10         193 24         2         Colorado State         La Verne, Calif.           Kearis Jackson * (9/22)         WR         5-11         196 24         24 2         Regorgia         Fort Valley, Ga.           Hassan Haskins (8/28)         RB         6-2 2228         24 24         2         Michigan         St. Louis, Mo.           Kristian Fullton * (12/13)         CB         5-11         197 25         4         Louisiana State         New Orleans, La.           Julius Chestnut * (9/26)         RB         5-11         <										
Shi Smith         WR         5-10         190         25         3         South Carolina         Union, S.C.           Tre'Shaun Harrison         WR         5-11         188         23         R         Oregon State         Seattle, Wash.           Thomas Odukoya         TE         6-6         253         26         1         Eastern Michigan         Almere, Netherlands           Ross Blacklock         DT         6-5         307         25         4         Texas Christian         Missouri City, Texas           Marlon Davidson         DT         6-3         303         25         4         Auburn         Greenville, Ala.           RESERVE/INJURED (11):         Ryan Stonehouse * (12/8)         P         5-10         193         24         2         Colorado State         La Verne, Calif.           Kearis Jackson * (9/22)         WR         5-11         196         24         R         Georgia         Fort Valley, Ga.           Hassan Haskins (8/28)         RB         6-2         228         24         2         Michigan         St. Louis, Mo.           Kristian Fulton * (12/13)         CB         5-11         197         25         4         Louisiana State         New Orleans, La.										FA-'23
Tre'Shaun Harrison         WR         5-11         188         23         R         Oregon State         Seattle, Wash.           Thomas Odukoya         TE         6-6         253         26         1         Eastern Michigan         Almere, Netherlands           Ross Blacklock         DT         6-5         307         25         4         Texas Christian         Missouri City, Texas           Marlon Davidson         DT         6-3         303         25         4         Auburn         Greenville, Ala.           RESERVE/INJURED (11):           Ryan Stonehouse * (12/8)         P         5-10         193         24         2         Colorado State         La Verne, Calif.           Kearis Jackson * (9/22)         WR         5-11         196         24         R         Georgia         Fort Valley, Ga.           Hassan Haskins (8/28)         RB         6-2         228         24         2         Michigan         St. Louis, Mo.           Kristian Fulton * (12/13)         CB         5-11         197         25         4         Louisiana State         New Orleans, La.           Julius Chestnut * (9/26)         RB         5-11         228         23         2         Sacred Heart         Bowie,										FA-'22
Thomas Odukoya										FA-'23
Ross Blacklock         DT         6-5         307         25         4         Texas Christian         Missouri City, Texas           Marlon Davidson         DT         6-3         303         25         4         Auburn         Greenville, Ala.           RESERVE/INJURED (11):           Ryan Stonehouse * (12/8)         P         5-10         193         24         2         Colorado State         La Verne, Calif.           Kearis Jackson * (9/22)         WR         5-11         196         24         R         Georgia         Fort Valley, Ga.           Hassan Haskins (8/28)         RB         6-2         228         24         2         Michigan         St. Louis, Mo.           Kristian Fulton * (12/13)         CB         5-11         197         25         4         Louisiana State         New Orleans, La.           Julius Chestnut * (9/26)         RB         5-11         228         23         2         Sacred Heart         Bowie, Md.           Chance Campbell * (11/15)         LB         6-2         232         24         2         Mississispip         Ellicott City, Md.           Joe Jones * (12/8)         LB         6-0         240         29         7         Northwestern         Plano										FA-'23
Marlon Davidson RESERVE/INJURED (11):         DT         6-3         303         25         4         Auburn         Greenville, Ala.           RESERVE/INJURED (11):         Ryan Stonehouse * (12/8)         P         5-10         193         24         2         Colorado State         La Verne, Calif.           Kearis Jackson * (9/22)         WR         5-11         196         24         R         Georgia         Fort Valley, Ga.           Hassan Haskins (8/28)         RB         6-2         228         24         2         Michigan         St. Louis, Mo.           Kristian Fulton * (12/13)         CB         5-11         197         25         4         Louisiana State         New Orleans, La.           Julius Chestnut * (9/26)         RB         5-11         228         23         2         Sacred Heart         Bowie, Md.           Chance Campbell * (11/15)         LB         6-2         232         24         2         Mississippi         Ellicott City, Md.           Joe Jones * (12/8)         LB         6-0         240         29         7         Northwestern         Plano, Ill.           Chris Hubbard * (11/25)         OL         6-4         295         32         10         Alabama-Birmingham         Columbus, G										FA-'22
RESERVE/INJURED (11):           Ryan Stonehouse * (12/8)         P         5-10         193         24         2         Colorado State         La Verne, Calif.           Kearis Jackson * (9/22)         WR         5-11         196         24         R         Georgia         Fort Valley, Ga.           Hassan Haskins (8/28)         RB         6-2         228         24         2         Michigan         St. Louis, Mo.           Kristian Fulton * (12/13)         CB         5-11         197         25         4         Louisiana State         New Orleans, La.           Julius Chestnut * (9/26)         RB         5-11         228         23         2         Sacred Heart         Bowie, Md.           Chance Campbell * (11/15)         LB         6-2         232         24         2         Mississippi         Ellicott City, Md.           Joe Jones * (12/8)         LB         6-0         240         29         7         Northwestern         Plano, Ill.           Chris Hubbard * (11/25)         OL         6-4         295         32         10         Alabama-Birmingham         Columbus, Ga.           Nicholas Petit-Frere * (11/11)         OL         6-5         316         24         2         Ohio State <td></td> <td></td> <td></td> <td></td> <td></td> <td></td> <td></td> <td></td> <td></td> <td>FA-'23</td>										FA-'23
RESERVE/INJURED (11):           Ryan Stonehouse * (12/8)         P         5-10         193         24         2         Colorado State         La Verne, Calif.           Kearis Jackson * (9/22)         WR         5-11         196         24         R         Georgia         Fort Valley, Ga.           Hassan Haskins (8/28)         RB         6-2         228         24         2         Michigan         St. Louis, Mo.           Kristian Fulton * (12/13)         CB         5-11         197         25         4         Louisiana State         New Orleans, La.           Julius Chestnut * (9/26)         RB         5-11         228         23         2         Sacred Heart         Bowie, Md.           Chance Campbell* * (11/15)         LB         6-2         232         24         2         Mississippi         Ellicott City, Md.           Joe Jones * (12/8)         LB         6-0         240         29         7         Northwestern         Plano, Ill.           Chris Hubbard * (11/25)         OL         6-4         295         32         10         Alabama-Birmingham         Columbus, Ga.           Nicholas Petit-Frere * (11/11)         OL         6-5         316         24         2         Ohio State <td></td> <td></td> <td>DT</td> <td>6-3</td> <td>303</td> <td>25</td> <td>4</td> <td>Auburn</td> <td>Greenville, Ala.</td> <td>FA-'23</td>			DT	6-3	303	25	4	Auburn	Greenville, Ala.	FA-'23
Ryan Stonehouse * (1/2/8)         P         5-10         193         24         2         Colorado State         La Verne, Calif.           Kearis Jackson * (9/22)         WR         5-11         196         24         R         Georgia         Fort Valley, Ga.           Hassan Haskins (8/28)         RB         6-2         228         24         2         Michigan         St. Louis, Mo.           Kristian Fulton * (12/13)         CB         5-11         197         25         4         Louisiana State         New Orleans, La.           Julius Chestnut * (9/26)         RB         5-11         228         23         2         Sacred Heart         Bowie, Md.           Chance Campbell * (11/15)         LB         6-2         232         24         2         Mississippi         Ellicott City, Md.           Joe Jones * (12/8)         LB         6-0         240         29         7         Northwestern         Plano, III.           Chris Hubbard * (11/25)         OL         6-4         295         32         10         Alabama-Birmingham         Columbus, Ga.           Nicholas Petit-Frere * (11/11)         OL         6-5         316         24         2         Ohio State         Tampa, Fla.           Shakel		RESERVE/INJURED (11):							•	
Kearis Jackson * (9/22)         WR         5-11         196         24         R         Georgia         Fort Valley, Ga.           Hassan Haskins (8/28)         RB         6-2         228         24         2         Michigan         St. Louis, Mo.           Kristian Fulton * (12/13)         CB         5-11         197         25         4         Louisiana State         New Orleans, La.           Julius Chestnut * (9/26)         RB         5-11         228         23         2         Sacred Heart         Bowie, Md.           Chance Campbell * (11/15)         LB         6-2         232         24         2         Mississippi         Ellicott City, Md.           Joe Jones * (12/8)         LB         6-0         240         29         7         Northwestern         Plano, Ill.           Chris Hubbard * (11/25)         OL         6-4         295         32         10         Alabama-Birmingham         Columbus, Ga.           Nicholas Petit-Frere * (11/11)         OL         6-5         316         24         2         Ohio State         Tampa, Fla.           Shakel Brown (8/14)         DT         6-3         295         25         R         Troy         Miami, Fla.           Kyle Peko * (12/13)			Р	5-10	193	24	2	Colorado State	La Verne, Calif.	FA-'22
Hassan Haskins (8/28)   RB   6-2   228   24   2   Michigan   St. Louis, Mo.										FA-'23
Kristian Fulton * (12/13)         CB         5-11         197         25         4         Louisiana State         New Orleans, La.           Julius Chestnut * (9/26)         RB         5-11         228         23         2         Sacred Heart         Bowie, Md.           Chance Campbell * (11/15)         LB         6-2         232         24         2         Mississippi         Ellicott City, Md.           Joe Jones * (12/8)         LB         6-0         240         29         7         Northwestern         Plano, Ill.           Chris Hubbard * (11/25)         OL         6-4         295         32         10         Alabama-Birmingham         Columbus, Ga.           Nicholas Petit-Frere * (11/11)         OL         6-5         316         24         2         Ohio State         Tampa, Fla.           Shakel Brown (8/14)         DT         6-3         295         25         R         Troy         Miami, Fla.           Kyle Peko * (12/13)         DT         6-1         305         30         5         Oregon State         La Habra, Calif.										D4a-'22
Julius Chestnut * (9/26)         RB         5-11         228         23         2         Sacred Heart         Bowie, Md.           Chance Campbell * (11/15)         LB         6-2         232         24         2         Mississippi         Ellicott City, Md.           Joe Jones * (12/8)         LB         6-0         240         29         7         Northwestern         Plano, Ill.           Chris Hubbard * (11/25)         OL         6-4         295         32         10         Alabama-Birmingham         Columbus, Ga.           Nicholas Petit-Frere * (11/11)         OL         6-5         316         24         2         Ohio State         Tampa, Fla.           Shakel Brown (8/14)         DT         6-3         295         25         R         Troy         Miami, Fla.           Kyle Peko * (12/13)         DT         6-1         305         30         5         Oregon State         La Habra, Calif.		( )								
Chance Campbell * (11/15)         LB         6-2         232         24         2         Mississippi         Ellicott City, Md.           Joe Jones * (12/8)         LB         6-0         240         29         7         Northwestern         Plano, Ill.           Chris Hubbard * (11/25)         OL         6-4         295         32         10         Alabama-Birmingham         Columbus, Ga.           Nicholas Petit-Frere * (11/11)         OL         6-5         316         24         2         Ohio State         Tampa, Fla.           Shakel Brown (8/14)         DT         6-3         295         25         R         Troy         Miami, Fla.           Kyle Peko * (12/13)         DT         6-1         305         30         5         Oregon State         La Habra, Calif.										D2-'20
Joe Jones * (12/8)         LB         6-0         240         29         7         Northwestern         Plano, Ill.           Chris Hubbard * (11/25)         OL         6-4         295         32         10         Alabama-Birmingham         Columbus, Ga.           Nicholas Petit-Frere * (11/11)         OL         6-5         316         24         2         Ohio State         Tampa, Fla.           Shakel Brown (8/14)         DT         6-3         295         25         R         Troy         Miami, Fla.           Kyle Peko * (12/13)         DT         6-1         305         30         5         Oregon State         La Habra, Calif.										FA-'22
Chris Hubbard * (11/25)         OL         6-4         295         32         10         Alabama-Birmingham         Columbus, Ga.           Nicholas Petit-Frere * (11/11)         OL         6-5         316         24         2         Ohio State         Tampa, Fla.           Shakel Brown (8/14)         DT         6-3         295         25         R         Troy         Miami, Fla.           Kyle Peko * (12/13)         DT         6-1         305         30         5         Oregon State         La Habra, Calif.										D6b-'22
Nicholas Petit-Frere * (11/11)         OL         6-5         316         24         2         Ohio State         Tampa, Fla.           Shakel Brown (8/14)         DT         6-3         295         25         R         Troy         Miami, Fla.           Kyle Peko * (12/13)         DT         6-1         305         30         5         Oregon State         La Habra, Calif.				6-0						FA-'21
Nicholas Petit-Frere * (11/11)         OL         6-5         316         24         2         Ohio State         Tampa, Fla.           Shakel Brown (8/14)         DT         6-3         295         25         R         Troy         Miami, Fla.           Kyle Peko * (12/13)         DT         6-1         305         30         5         Oregon State         La Habra, Calif.		Chris Hubbard * (11/25)	OL	6-4	295	32	10	Alabama-Birmingham	Columbus, Ga.	FA-'23
Shakel Brown (8/14)         DT         6-3         295         25         R         Troy         Miami, Fla.           Kyle Peko * (12/13)         DT         6-1         305         30         5         Oregon State         La Habra, Calif.										D3a-'22
Kyle Peko * (12/13)         DT         6-1         305         30         5         Oregon State         La Habra, Calif.										FA-'23
										FA-'23
RESERVE/PHYSICALLY UNABLE TO PERFORM (1):						00	J		La Habia, Gail.	==
RESERVETH SIGNALL ONABLE TO FERFORM (1).  Caleb Farley CB 6-2 197 25 3 Virginia Tech Maiden, N.C.						25	3	Virginia Tech	Maiden N.C	D1-'21

Active Roster Count: 53

\* - Eligible to Return From Reserve/Injured; ( ) - date placed on IR

#### **HEAD COACH: MIKE VRABEL**

ASSISTANT COACHES: SHANE BOWEN (defensive coordinator), TIM KELLY (offensive coordinator), BRIAN BELL (assistant director of sports performance), SCOTT BOOKER (safeties), KYLAN BUTLER (offensive assistant), RYAN CROW (outside linebackers), TONY DEWS (tight ends), JUSTIN HAMILTON (defensive quality control), CHRIS HARRIS (defensive pass game coordinator/cornerbacks), JASON HOUGHTALING (offensive line), MATT JONES (offensive line assistant), BOBBY KING (inside linebackers), ZAK KUHR (inside linebackers assistant), ANTHONY LEVINE (special teams assistant), LORI LOCUST (defensive quality control), CHARLES LONDON (pass game coordinator/quarterbacks), CLINTON McMILLAN (defensive line assistant), ROB MOORE (wide receivers), PAT O'HARA (passing game analyst), JUSTIN OUTTEN (run game coordinator/running backs), FRANK PIRAINO (director of sports performance), TOM QUINN (special teams), HALEY ROBERTS (sports performance assistant), TYLER ROUSE (sports performance assistant), LUKE STOCKER (offensive assistant), JOHN STREICHER (director of football administration), MIKE SULLIVAN (assistant offensive line), TERRELL WILLIAMS (assistant head coach - defense/defensive line)

As of Dec. 18, 2023