



# 



**OCTOBER 1, 2023** 

ASCENSION SAINT THOMAS SPORTS PARK | 460 Great Circle Road | Nashville, TN 37228 | 615-565-4100 | TennesseeTitans.com | @Titans

ROBBIE BOHREN Vice President of Football Communications | DWIGHT SPRADLIN Director of Football Communications

JARED PUFFER Associate Director of Football Communications | KAYLEE CONNORS Coordinator of Football Communications

FOR IMMEDIATE RELEASE

**SEPTEMBER 25, 2023** 



## TITANS HOST BENGALS IN WEEK 4; GAME TELEVISED ON FOX

Tennessee Titans (1-2) vs. Cincinnati Bengals (0-2\*)

Sunday, Oct. 1, 2023 • Noon CDT • Nissan Stadium • Nashville, Tenn. • TV: FOX

NASHVILLE — The Tennessee Titans (1-2) open October with a home game this week against the two-time reigning AFC North champion Cincinnati Bengals (0-2\*). Kickoff is scheduled for noon CDT on Sunday, Oct. 1.

With the 79th all-time meeting between the franchises, the Titans and Bengals are set to renew a rivalry that began in 1968. The only opponent the Titans/Oilers have faced on more occasions is the Pittsburgh Steelers (80 games).

The Titans lead the series 40-37-1 but have lost the last three times they played, including the last two games at Nissan Stadium: a Bengals win in the 2021 divisional playoffs and another in Week 12 of the 2022 campaign.

This week also marks the Titans' annual Crucial Catch game. Each NFL team designates one game each season to raise awareness for early cancer detection and risk reduction. Sunday at Nissan Stadium will feature on-field and in-stadium Crucial Catch elements and also present opportunities to honor survivors and those currently battling cancer

#### THE BROADCAST

The contest will be regionally televised on FOX, including Nashville affiliate WZTV FOX 17. The broadcast team includes play-by-play announcer **Adam Amin**, analyst **Mark Schlereth** and reporter **Kristina Pink**.

Fans in Nashville can stream live Titans games on mobile devices with NFL+, which offers access to local games and all primetime games on phones and tablets. Out of market, fans can watch every Sunday afternoon game with Sunday Ticket. More information on ways to watch NFL games can be found here.

The Titans Radio Network and Nashville flagship 104.5 The Zone carry all Titans games across the Mid-South with the "Voice of the Titans" **Mike Keith**, analyst **Dave McGinnis**, sideline reporter **Ramon Foster** and gameday host **Rhett Bryan**.

#### TITANS RETURN HOME FOCUSED ON GETTING TO 2-2

After defeating the Los Angeles Chargers in overtime in Week 2, the Titans looked to keep their momentum going last week at Cleveland. However, the Browns stymied the Titans' hopes with a defense that accumulated five sacks and allowed 94 total yards. The Browns controlled the ball for more than 38 minutes and won by a final score of 27-3.

Running back **Derrick Henry** enters this week in striking distance of moving up on the franchise's all-time rushing list. With 8,498 career rushing yards, he requires only 77 more to eclipse **Earl Campbell's** career total (8,574) for second place for the organization behind only **Eddie George** (10,009).

The Titans defense allowed 78 rushing yards against the Browns to mark the team's ninth consecutive game in which it did not allow an opposing offense to reach 100 rushing yards. It is the longest active streak in the NFL. The defense notched its 19th consecutive game without an opposing player reaching the 100-yard rushing mark.

#### THE BENGALS

For the second consecutive week, the Titans will face an opponent coming off an appearance on Monday Night Football. The Bengals hosted the Los Angeles Rams on Monday night after dropping games at Cleveland and against the Baltimore Ravens in Weeks 1 and 2, respectively.

Bengals quarterback **Joe Burrow**, the first overall pick in the 2020 NFL Draft, is in his fourth season. He already owns Bengals single-season records for pass attempts (606 in 2022), completions (414 in 22), passing yards (4,611 in 2021), touchdown passes (35 in 2022) and passer rating (108.3 in 2021). In 2022, he earned his first career Pro Rowl selection

The Bengals, who are in their fifth season under head coach **Zac Taylor**, are attempting to win their third consecutive division title. They advanced to Super Bowl LVI following the 2021 season and went to a second consecutive AFC title game at the conclusion of the 2022 campaign.

#### **2023 TITANS SCHEDULE**

#### **REGULAR SEASON**

			Result	
Day	Date	Opponent	Kickoff	Score/TV
Sun	9/10	at New Orleans	L	15-16
Sun	9/17	L.A. CHARGERS	W (OT)	27-24
Sun	9/24	at Cleveland	L	3-27
Sun	10/1	CINCINNATI	Noon	FOX
Sun	10/8	at Indianapolis	Noon*	CBS
Sun	10/15	<b>BALTIMORE</b> (London)	8:30 a.m.	NFLN
Sun	10/22	BYE		
Sun	10/29	ATLANTA	Noon*	CBS
Thu	11/2	at Pittsburgh	7:15 p.m.	<b>Prime Video</b>
Sun	11/12	at Tampa Bay	Noon*	CBS
Sun	11/19	at Jacksonville	Noon*	CBS
Sun	11/26	CAROLINA	Noon*	FOX
Sun	12/3	INDIANAPOLIS	Noon*	CBS
Mon	12/11	at Miami	7:15 p.m.*	ESPN
Sun	12/17	HOUSTON	Noon*	CBS
Sun	12/24	SEATTLE	Noon*	CBS
Sun	12/31	at Houston	Noon*	FOX
Sat/Sun	1/6-7	JACKSONVILLE	TBD	TBD

All kickoff times Central

#### **AFC SOUTH STANDINGS**

TEAM	W	L	Т	PCT	CONF	DIV
Indianapolis Colts	2	1	0	.667	2-1-0	1-1-0
<b>Houston Texans</b>	1	2	0	.333	1-2-0	1-1-0
Jacksonville Jaguars	1	2	0	.333	1-2-0	1-1-0
Tennessee Titans	1	2	0	.333	1-1-0	0-0-0

LAST WEEK: IND 22 at BAL 19 (OT), TEN 3 at CLE 27, HOU 37 at JAX 17

THIS WEEK (CT): ATL at JAX (Sun 8:30 in London), PIT at HOU (Sun 12:00), LAR at IND (Sun 12:00), CIN at TEN (Sun 12:00)

NEXT WEEK (CT): JAX vs. BUF (Sun 8:30 in London), HOU at ATL (Sun 12:00), TEN at IND (Sun 12:00)

<sup>\*</sup> Bengals 0-2 prior to their game vs. the L.A. Rams on Monday night, Sept. 25.

<sup>\*</sup> Time, TV subject to change



#### **GAME INFORMATION**

Date of GameSunday, Oct. 1, 2023Kickoff TimeNoon CDT

VenueNissan StadiumLocationNashville, Tenn.

Surface . . . . . . . . . . Matrix Helix Turf

Capacity . . . . . . . . . . . . 69,143

#### Home Team ..... Tennessee Titans (1-2)

Franchise since . . . . . . . . . . . . . . . . . 1960 (1960-96 Houston Oilers; 1997-98

Tennessee Oilers)

Ownership . . . . . . . . . . Amy Adams Strunk (Controlling Owner/

Co-Chairman, Board of Directors); Kenneth S. Adams, IV (Board of Directors Co-Chair); Barclay Adams;

Susan Lewis

President/CEO . . . . . . . . . . Burke Nihill

Head CoachMike Vrabel (since 2018)General ManagerRan Carthon (since 2023)

Asst. HC/Special Teams Coord... Craig Aukerman Defensive Coordinator...... Shane Bowen Offensive Coordinator...... Tim Kelly

**2023 NFL Offensive Rank**..... 30 (Total), 25T (Rush), 29 (Pass) **2023 NFL Defensive Rank**..... 17 (Total), 5 (Rush), 27 (Pass)

#### Visiting Team . . . . . . . . . . . Cincinnati Bengals (0-2\*)

Website......www.bengals.com

Head Coach . . . . . . Zac Taylor (since 2019)

Asst HC/Special Teams Coord. Darrin Simmons Defensive Coordinator. Lou Anarumo Offensive Coordinator. Brian Callahan

**2023 NFL Offensive Rank** . . . . . 32 (Total), 28 (Rush), 31 (Pass) **2023 NFL Defensive Rank** . . . . 27 (Total), 32 (Rush), 9 (Pass)

#### Referee.....Shawn Smith

#### Television.....FOX

In Nashville ..... WZTV FOX 17

Mobile\* . . . . . . . . . . . . . . . . NFL+

\* Live local and primetime games only. Subscription required.

 Play-by-Play
 Adam Amin

 Analyst
 Mark Schlereth

 Reporter
 Kristina Pink

#### Radio ..... Titans Radio Network

Flagship . . . . . . . . . . . . WGFX 104.5 FM-The Zone

Satellite Radio . . . . . . . . . Sirius 132, XM 232, SXM 232 (Internet

830)

Play-by-PlayMike KeithAnalystDave McGinnisGameday HostRhett BryanReporterRamon Foster

#### Gameday Promotions & Entertainment (subject to change)

Charitable Drive..... Baby Supply Drive for Nashville Latina

Moms

Fans Will Receive . . . . . . Titans Clear Bags presented by

Ascension Saint Thomas

Honorary 12th Titan ...... TBA
Legend of the Game ..... Keith Bulluck
Tailgate Stage ..... Mae Estes
National Anthem ..... Natalie Grant

Halftime . . . . . DraftKings Dachshund Dash dog race



Page 2

#### **SERIES AT A GLANCE**

- Overall series (regular & postseason): Titans lead 40-37-1
- Regular season series: Titans lead 40-35-1
- Postseason series: Bengals lead 2-0
- > Total points: Titans 1,777, Bengals 1,824
- Current streak: Three wins by Bengals
- Titans at home vs. Bengals: 23-15-1 (including 0-1 in playoffs)
- Titans on the road vs. Bengals: 17-22 (including 0-1 in playoffs)
- Longest winning streak by Titans: 7 (twice, last 1998– 2001)
- Longest losing streak by Titans: 7 (1981-84)
- Titans vs. Bengals at Nissan Stadium: 4-5
- Last time at Nissan Stadium: BENGALS 20 at Titans 16 (11-27-22)
- > Titans vs. Bengals at Paycor Stadium: 4-3
- > Last time at Paycor Stadium: Titans 20 at BENGALS 31 (11-1-20)
- First time: Bengals 17 at OILERS 27 (11-3-68)
- Mike Vrabel's record vs. Bengals: 0-3 (including 0-1 in playoffs)
- Zac Taylor's record vs. Titans: 3-0 (including 1-0 in playoffs)
- Mike Vrabel's record vs. Zac Taylor: 0-3 (including 0-1 in playoffs)

#### A TITANS VICTORY WOULD ...

- Improve the Titans' all-time record at Nissan Stadium to 114-87, including the regular season and playoffs.
- Improve Mike Vrabel's career record to 52-39 as a head coach, including regular season and playoffs.
- Improve QB Ryan Tannehill's combined starting record in the regular season and playoffs to 82-70, including a 40-24 record with the Titans.
- Improve the Titans' all-time record against the Bengals (regular season and postseason) to 41-37-1.

#### **GAMEDAY CHARITABLE DRIVE**

THIS WEEK'S CHARITABLE DRIVE: Baby Supplies for Nashville Latina Moms

ITEMS NEEDED: Diapers, wipes, formula, bottles, etc. The biggest need is diapers.

This week the Titans are supporting Nashville Latina Moms through a baby supply drive. Baby items such as diapers (their biggest need) can be dropped off at one of the collection sites around Nissan Stadium prior to kickoff.

Nashville Latina Moms focuses on supporting Latina moms in the area through connection, resources and events. <u>Click here for more information</u>.

<sup>\*</sup> Bengals 0-2 prior to their game vs. the L.A. Rams on Monday night, Sept. 25.

#### **QUICK CLICKS**

From Last Week's Game

**Game Center** 

**Gamebook (PDF)** 

**Watch Highlights** 

Postgame Press Conference Video: Mike Vrabel

Jim Wyatt: Six Things That Stood Out

**Game Photos** 

#### **Titans Information**

**New Stadium Information** 

**Titans 2023 Media Guide** 

**Titans Tickets** 

**Titans in the Community** 

**Nissan Stadium Information** 

**Titans Podcasts** 

#### **SERIES HISTORY**

In the 64-year history of the organization, only one other NFL team—the Pittsburgh Steelers—has faced the Titans/Oilers more frequently than the Cincinnati Bengals. There have been 78 all-time meetings with the Bengals, while the Steelers have squared off 80 times against the Titans/Oilers.

The Bengals began play in 1968 as an expansion franchise in the American Football League and that season played the Oilers for the first time, a 27-17 Houston win at Cincinnati's Nippert Stadium.

In 1970, Riverfront Stadium (later named Cinergy Field) opened, where the Bengals would call home until Paycor Stadium opened in 2000. The start of the 1970 season also marked the beginning of the newlyformed AFC Central, giving new life to the Bengals and Oilers rivalry. The two teams met at least twice per season each year from 1970–2001, until realignment split up the division in 2002. The Titans moved to the AFC South, while the Bengals were placed in the AFC North.

During their time as division rivals, the Oilers and Bengals met only once in the playoffs. In 1990, the Wild Card Oilers traveled to face the AFC Central Champion Bengals and were defeated 41-14.

Their second and most recent playoff game was a divisional-round matchup at Nissan Stadium on Jan. 22, 2022. The Bengals defense recorded three interceptions, and **Evan McPherson** booted a 52-yard field goal at the end of regulation to provide the Bengals a 19-16 win.

The Bengals visited Nissan Stadium during the 2022 regular season (Nov. 27) and once again escaped with a narrow victory, winning 20-16. **Joe Burrow's** 27-yard touchdown pass to **Tee Higgins** in the fourth quarter provided the difference in the outcome.

The last time the Bengals hosted the Titans was Nov. 1, 2020. Despite 441 yards of offense by the Titans, including 218 rushing yards, they fell to the Bengals by a final score of 31-20. Bengals rookie quarterback **Joe Burrow** passed for 249 yards and a pair of touchdowns.

Despite the Bengals taking five of the last six meetings, the Titans have won the majority of the games in the rivalry since moving to Tennessee. They are 12-9 in that time period (1997–present), including a seven-game winning streak from 1998-01. The streak included five consecutive road victories for the Titans, three of which occurred at Paycor Stadium.

On Sept. 12, 1999, the Bengals helped the Titans open their new home in the first regular season game at Nissan Stadium. The Titans won dramatically 36-35 on a last-second field goal by **Al Del Greco**.

#### **MOST RECENT MATCHUPS**

#### 2017 Week 10 • Nov. 12, 2017 • Bengals 20 at TITANS 24

Marcus Mariota caps a 73-yard drive with a seven-yard, game-winning touchdown pass to DeMarco Murray with 36 seconds remaining in the fourth quarter ... Murray scores all three of the team's touchdowns (two rushing, one receiving) ... The Titans never trail until Andy Dalton's 70-yard touchdown pass to A.J. Green (115 receiving yards) with 5:03 remaining in the fourth quarter ... The Titans record a time of possession of 40:09 and go seven-of-15 on third down, while the Bengals are one-of-10 on third down.

#### 2020 Week 8 • Nov. 1, 2020 • Titans 20 at BENGALS 31

Bengals rookie quarterback Joe Burrow passes for 249 yards and two touchdowns, and the Bengals never trail in the game ... The Titans produce 441 total yards of offense, including 112 rushing yards by Derrick Henry and 128 receiving yards by Corey Davis ... Titans quarterback Ryan Tannehill throws a pair of touchdowns, but on consecutive drives in the first quarter, he is intercepted in the end zone and Stephen Gostokowski misses a 53-yard field goal ... Cincinnati converts 10 of 15 attempts on third down and wins the time of possession battle 35:57 to 24:03.

#### 2021 Divisional Round • Jan. 22, 2022 • BENGALS 19 at Titans 16

Evan McPherson's 52-yard field goal as time expired lifts the Bengals over the Titans in the divisional playoffs ... The game-winner—McPherson's fourth field goal—is set up by linebacker Logan Wilson's interception at Cincinnati's 47-yard line with 28 seconds remaining, followed by a 19-yard completion from Joe Burrow to Ja'Marr Chase ... Chase accounts for 109 of Burrow's 348 passing yards ... The Titans defense ties the NFL postseason record with nine sacks of Burrow, led by Jeffery Simmons' three sacks ... The Bengals defense intercepts three total passes by Ryan Tannehill ... A.J. Brown sets a Titans franchise record with 142 receiving yards on five catches.


#### 2022 Week 12 • Nov. 27, 2022 • BENGALS 20 at Titans 16

Joe Burrow's 27-yard touchdown pass to Tee Higgins with 13:42 remaining in the fourth quarter provides the game's decisive points ... The Titans cut Cincinnati's lead to 20-16 on a field goal with 6:07 remaining, but the Bengals bleed the remainder of the clock, helped by an unnecessary roughness penalty on a field goal that allowed the Bengals to kneel to end the game ... Burrow passes for 270 yards, including 114 yards on seven completions to Higgins ... Derrick Henry is limited to 38 yards on 17 carries ... Treylon Burks scores the Titans' only touchdown and his first career touchdown on a fumble recovery in the end zone during the second quarter.

#### **ALL-TIME SERIES RESULTS**

#### TITANS vs. BENGALS Titans lead 40-37-1, including playoffs

Than's lead 40-37-1, including playons										
Date	Site	W/L	Score	Date	Site	W/L	Score			
11-3-68	Cin	W	27-17	12-11-88	Hou	W	41-6			
11-9-69	Hou	Т	31-31	11-13-89	Hou	W	26-24			
10-4-70	Cin	W	20-13	12-17-89	Cin	L	7-61			
12-13-70	Hou	L	20-30	10-14-90	Hou	W	48-17			
10-31-71	Hou	W	10-6	12-23-90	Cin	L	20-40			
11-21-71	Cin	L	13-28	1-6-91	Cin	L	14-41 (WC)			
10-29-72	Cin	L	7-30	9-8-91	Cin	W	30-7			
12-17-72	Hou	L	17-61	10-27-91	Hou	W	35-3			
9-23-73	Cin	L	10-24	10-11-92	Cin	W	38-24			
12-16-73	Hou	L	24-27	10-25-92	Hou	W	26-10			
10-27-74	Cin	W	21-34	10-24-93	Hou	W	28-12			
11-17-74	Hou	W	20-3	11-14-93	Cin	W	38-3			
10-5-75	Hou	L	19-21	9-25-94	Hou	W	20-13			
11-30-75	Cin	L	19-23	11-13-94	Cin	L	31-34			
10-24-76	Hou	L	7-27	9-24-95	Cin	W	38-28			
11-14-76	Cin	L	27-31	11-12-95	Hou	L	25-32			
10-30-77	Cin	L	10-13 OT	10-6-96	Cin	W	30-27 OT			
12-18-77	Hou	W	21-16	12-15-96	Hou	L	13-21			
10-29-78	Cin	L	13-28	10-12-97	Ten	W	30-7			
11-26-78	Hou	W	17-10	12-4-97	Cin	L	14-41			
9-23-79	Cin	W	30-27 OT	9-6-98	Cin	W	23-14			
11-18-79	Hou	W	42-21	10-18-98	Ten	W	44-14			
9-28-80	Cin	W	13-10	9-12-99	Ten	W	36-35			
10-26-80	Hou	W	23-3	11-14-99	Cin	W	24-14			
10-4-81	Hou	W	17-10	10-8-00	Cin	W	23-14			
11-1-81	Cin	L	21-34	12-10-00	Ten	W	35-3			
9-12-82	Cin	L	6-27	11-18-01	Cin	W	20-7			
1-2-83	Hou	L	27-35	1-6-02	Ten	L	21-23			
11-6-83	Hou	L	14-55	10-27-02	Cin	W	30-24			
11-20-83	Cin	L	10-38	10-31-04	Ten	W	27-20			
10-7-84	Cin	L	3-13	10-16-05	Tenn	L	23-31			
10-28-84	Hou	L	13-31	11-25-07	Cin	L	6-35			
10-20-85	Hou	W	27-44	9-14-08	Cin	W	24-7			
12-1-85	Cin	L	27-45	11-6-11	Ten	L	17-24			
10-19-86	Cin	L	28-31	9-21-14	Cin	L	7-33			
11-9-86	Hou	W	32-28	11-12-17	Ten	W	24-20			
11-1-87	Cin	W	31-29	11-1-20	Cin	L	20-31			
12-27-87	Hou	W	21-17	1-22-22	Ten	L	16-19 (Div)			
10-23-88	Cin	L	21-44	11-27-22	Ten	L	16-20			



Click to access the 2023 Titans Media Guide

#### WHAT TO LOOK FOR THIS WEEK

#### TITANS DEFENSE

Enters the week with a streak of nine consecutive games without allowing the opposing offense to reach 100 rushing yards. The Titans defense also has gone 19 games without allowing an individual 100-yard rushing performance

#### DL DENICO AUTRY

Can register his fourth consecutive game with at least one sack. It would tie for the longest such streak of his career (2021).

#### **S KEVIN BYARD**

Needs one interception to break a four-way tie and gain sole possession of fourth place on the team's all-time career interceptions list. With 27 career interceptions, he is tied with Tony Banfield, W.K. Hicks and Darryll Lewis on the franchise chart.

#### K NICK FOLK

- Enters the game with a streak of 16 consecutive field goals made.
- Enters the game with a streak of 64 consecutive field goals made on attempts from less than 40 yards. Justin Tucker holds the NFL record with a streak of 70 made field goals from under 40 yards.

#### **RB DERRICK HENRY**

- Can record his 38th total 100-yard rushing game, including regular season (35) and playoffs (three). He would tie Eddie George (38 total) for the second-most such games in franchise history, trailing only Earl Campbell (40). His 35th such regular-season game would tie Chris Johnson's mark for the third-most in franchise history, behind only Campbell (39) and George (36).
- Needs 77 rushing yards (currently at 8,498 for his career) to pass Earl Campbell (8,574) for second place on the team's all-time rushing list. He would trail only Eddie George (10,009).
- Needs one rushing touchdown to reach 80 for his career. He would become the seventh NFL player in the Super Bowl era (1966–present) to reach 8,000 rushing yards and 80 rushing touchdowns within his first eight seasons. The other players on the list are Eric Dickerson, Barry Sanders, Emmitt Smith, Shaun Alexander, LaDainian Tomlinson and Adrian Peterson.
- With six career 200-yard rushing games, he needs one more to surpass Adrian Peterson (six) and O.J. Simpson (six) for the most such games alltime.
- Needs 156 scrimmage yards (currently at 9,813) to eclipse Chris Johnson's career total (9,968) for second place in franchise history behind only Eddie George (12,153).

#### WR DeANDRE HOPKINS

Can extend his active streak to 149 consecutive games with a reception every game he has played since he entered the NFL. It is the longest active streak in the NFL.

#### **QB RYAN TANNEHILL**

- Can record his 26th career 300-yard passing game.
- Needs a passer rating of at least 100.0 (minimum 20 attempts) to register his 27th such performance as a member of the Titans. That would place him in a tie with Steve McNair (27) for the second-highest total in franchise history behind only Warren Moon (29).

#### WR NICK WESTBROOK-IKHINE

Needs 11 receiving yards to reach 1,000 for his career (989 entering the game).

#### **NOTABLE PERFORMANCES VS. THE BENGALS**

#### LB AZEEZ AL-SHAAIR

On 12/12/21 at Cincinnati, Al-Shaair recorded 11 total tackles, which is the second-highest total of his career, and a sack while a member of the San Francisco 49ers.

#### **DL DENICO AUTRY**

On 1/22/22 against Cincinnati in the divisional round, Autry tallied three tackles and a postseason career-high-tying 1.5 sacks.

#### **WR TREYLON BURKS**

On 11/27/22 against Cincinnati, Burks had four receptions for 70 yards, including a then career-long 51-yard reception.

#### **CB KRISTIAN FULTON**

On 11/27/22 against Cincinnati, Fulton recorded six tackles, tying his thencareer high.

#### RB DERRICK HENRY

On 11/1/20 at Cincinnati, Henry carried the ball 18 times for 112 yards and one touchdown.

#### S AMANI HOOKER

On 1/22/22 against Cincinnati in the divisional round, Hooker posted seven tackles and his first career postseason interception with a 15-yard return.

#### WR Deandre Hopkins

On 11/16/15 at Cincinnati, Hopkins recorded five receptions for 57 yards and the game-winning touchdown for the Houston Texans. Hopkins caught a 22yard pass from QB T.J. Yates at the start of the fourth quarter to take a 10-6 lead that held through the rest of the game.

#### **DT NAQUAN JONES**

On 1/22/22 against Cincinnati in the divisional round, Jones posted two tackles and a half sack.

#### LB HAROLD LANDRY III

On 1/22/22 against Cincinnati in the divisional round, Landry post six tackles and a postseason career-high 1.5 sacks.

#### WR CHRIS MOORE

On 12/31/17 against Cincinnati, Moore had a six-yard touchdown reception while on the Baltimore Ravens. It was only the third touchdown reception of his career.

#### **DT KYLE PEKO**

 On 1/22/22 against Cincinnati in the divisional round, Peko posted two tackles and a half sack in his only career playoff game.

#### **DT JEFFERY SIMMONS**

On 1/22/22 against Cincinnati in the divisional round, Simmons posted a team-best and franchise single-game postseason record three sacks. He totaled eight tackles.

#### P RYAN STONEHOUSE

On 11/27/22 against Cincinnati, Stonehouse boomed five punts for 269 yards (53.8 average), including a 71-yarder, which is the second-longest punt of his career. He placed two kicks inside the 20-yard line with a 44-yard punt that was fair caught at the Bengals' seven-yard line.

#### **QB RYAN TANNEHILL**

- On 10/31/13 against Cincinnati, Tannehill rushed for a one-yard touchdown, while completing 20 of 28 passes (71.4 percent) for 208 yards in the win for the Miami Dolphins.
- On 11/1/20 at Cincinnati, Tannehill completed 18 of 30 passes for 233 yards and two scores. He added two carries for 20 yards.

0

11 0

5 0

17 0

10 0 0

0 91.7

0 91.7

0

#### LAST GAME VS. THE BENGALS



#### 2022 Week 12: Titans 16, Bengals 20 Sunday, Nov. 27, 2022 • 12:00 p.m. CT • Nissan Stadium



In Week 12 of the 2022 season, the Titans hosted the Bengals and fell by a score of 20-17. The defense produced its eighth consecutive game in which they did not allow their opponent to score more than 20 points, however the Titans were unable to mount a late-game comeback to earn a victory.

The Titans got on the board first in the second quarter. QB Ryan Tannehill guided the offense on a 10-play scoring drive that was aided by a 25-yard pass to WR Nick Westbrook-Ikhine for a first down at the Cincinnati 26-yard line. However, Tennessee was forced to settle for a field goal as rookie K Caleb Shudak converted a 33-yard attempt, 3-0 Titans.

Cincinnati responded with a field goal of their own as a seven-play scoring possession culminated in a 47-yard field goal by Bengals K Evan McPherson, 3-3. On the ensuing Tennessee possession, the Titans added another score. Tannehill connected with RB Derrick Henry for a 69-yard screen pass, but Henry fumbled the ball at the Cincinnati six-yard line and it was recovered in the end zone by WR Treylon Burks for a go-ahead score, 10-3.

Later in the second stanza, Bengals QB Joe Burrow guided his offense on a game-tying possession. Burrow connected with Bengals RB Samaje Perine for a 32yard gain, and with Bengals HB Trayveon Williams for a 24-yard pass, before Perine ran a seven-yard score into the end zone. The score was knotted 10-10 heading into

Each team added a field goal score in the third quarter. First, Cincinnati produced a 14-play possession that included first-down catches by Bengals WRs Tee Higgins and Tyler Boyd. On fourth-and-14, McPherson's 38-yard field goal put the Bengals ahead, 13-10. On the first play of the following Titans possession, Tannehill found Burks for a 51-yard ball to move into Cincinnati territory. Ultimately, Shudak converted a 24-yarder to tie the score at 13-13.

In the fourth quarter, Cincinnati took the lead. Higgins caught two passes for 51 yards with one touchdown on the drive as the Bengals pulled ahead, 20-13. The Titans were able to inch closer with a 38-yard field goal to make it 20-16, but ultimately Tennessee ran out of time to construct a comeback and fell to the Bengals at home

SCORING						
	1	2	3	4	Final	
Cincinnati	0	10	3	7	20	
Tennessee	0	10	3	3	16	

TEAM	SCORING PLAY	TIME	
Titans	C.Shudak 33 yd. Field Goal	2-14:06	
Bengals	E.McPherson 47 yd. Field Goal	2-11:30	
Titans	T.Burks fumble recovery in end zone (C.Shudak kick)	2-11:15	
Bengals	S.Perine 7 yd. run (E.McPherson kick)	2-1:55	
Bengals	E.McPherson 38 yd. Field Goal	3-2:35	
Titans	C.Shudak 24 yd. Field Goal	3-0:39	
Bengals	T.Higgins 27 yd. pass from J.Burrow (E.McPherson kick)	4-13:42	
Titans	C.Shudak 38 yd. Field Goal	4-6:07	

Missed FGs: C.Shudak 35WR

Attendance: 69 441

Time of Game: 2:58

Weather: 55°, Cloudy, Wind SW 20 mph

Referee: Carl Cheffers

**CLICK TO WATCH HIGHLIGHTS** 



#### **TEAM STATISTICS**

	Bengals	Titans
TOTAL FIRST DOWNS	21	15
THIRD DOWN EFFICIENCY	5-14-35.7% 7	'-16-43.8%
FOURTH DOWN EFFICIENCY	0-0-0.0%	0-0-0.0%
TOTAL NET YARDS	374	344
Plays - Avg.	66-5.7	56-6.1
NET YARDS RUSHING	108	63
Rushes - Avg.	28-3.9	21-3.0
NET YARDS PASSING	266	281
Sacks - Yards Lost	1-4	1-10
PASS ATT-COMP-INT	37-22-0	34-22-0
PUNTS - Avg.	5-51.8	5-53.8
Net Punting Average	43.4	43.8
PUNT RETURNS - Yards	2-10	4-42
KICKOFF RETURNS - Yards	1-14	1-20
INTERCEPTIONS - Yards	0-0	0-0
PENALTIES Number and Yards	9-80	8-57
FUMBLES Number and Lost	0-0	1-0
TOUCHDOWNS	2	1
EXTRA POINTS Made-Attempts	2-2	1-1
RED ZONE EFFICIENCY	1-3-33%	0-3-0%
GOAL TO GO EFFICIENCY	1-2-50%	0-0-0%
SAFETIES	0	0
GIVEAWAYS	0	0
TAKEAWAYS	0	0
TIME OF POSSESSION	31:46	28:14

BENGA	LS STARTERS		TITANS STARTERS							
OFFENS	SE .	DEFE	INSE		OFF	ENS	E	DEFE	NSE	
WR 85	T.Higgins	LDE	94	S.Hubbard	TE	87	G.Swaim	OLB	48	B.Dupree
WR 83	T.Boyd	NT	98	D.Reader	LT	71	D.Daley	NT	93	T.Tart
TE 88	H.Hurst	DT	92	B.Hill	LG	75	D.Radunz	DT	98	J.Simmons
LT 73	J.Williams	DT	95	Z.Carter	С	55	A.Brewer	DE	94	M.Edwards
LG 67	C.Volson	RDE	91	T.Hendrickson	RG	64	N.Davis	ILB	51	D.Long
C 64	T.Karras	LB	55	L.Wilson	RT	78	N.Petit-Frere	ILB	53	D.Cole
RG 65	A.Cappa	LB	57	G.Pratt	TE	86	K.Rader	CB	21	R.McCreary
RT 71	L.Collins	CB	20	E.Apple	WR	2	R.Woods	CB	26	K.Fulton
TE 84	M.Wilcox	CB	29	C.Taylor-Britt	WR	15	N.Westbrook-Ikhine	DB	37	A.Hooker
QB 9	J.Burrow	S	24	V.Bell	QB	17	R.Tannehill	S	31	K.Byard
HB 34	S.Perine	S	30	J.Bates	RB	22	D.Henry	S	47	A.Adams

BENGA	LS INDIV	IDUAL	STAT	ISTICS		TITA	TITANS INDIVIDUAL STATISTICS					
Rushing	Att	Yds	Avg	Lg	TD	Rushing	Att	Yds	Avg		Lg	
S.Perine	17	58	3.4	9	1	D.Henry	17	38	2.2		9	
J.Burrow	9	32	3.6	13	0	D.Hilliard	2	16	8.0		11	
T.Williams	2	18	9.0	16	0	R.Tannehill	2	9	4.5		5	
Total	28	108	3.9	16	1	Total	21	63	3.0		11	
Passing	Att Cm	p Yds	TD	Lg IN	Rt	Passing	Att Cm	p Yds	TD	Lg	IN	
J.Burrow	37 2	2 270	1	32 0	91.0	R.Tannehill	34 2	2 291	0	69	0	
Total	37 2	2 270	1	32 0	91.0	Total	34 2	2 291	0	69	0	
Receiving	No	Yds	Avg	Lg	TD	Receiving	No	Yds	Avg		Lg	
T.Higgins	7	114	16.3	29	1	T.Burks	4	70	17.5		51	
H.Hurst	6	57	9.5	29	0	N.Westbrook	-Ikhine 4	58	14.5		25	
S.Perine	4	35	8.8	32	0	D.Henry	3	79	26.3		69	
T.Boyd	2	16	8.0	9	0	C.Okonkwo	3	35	11.7		17	
T.Williams	1	24	24.0	24	0	A.Hooper	3	30	10.0		12	
T.Irwin	1	16	16.0	16	0	D.Hilliard	3	3	1.0		6	
T.Taylor	1	8	8.0	8	0	R.Woods	2	16	8.0		10	
Total	22	270	12.3	32	1	Total	22	291	13.2		69	

No Yds Avg Lg TD

#### Leading Tacklers (Press Box Totals) L.Wilson 9-5-4; C.Taylor-Britt 8-7-1; M.Hilton 7-6-1

Sacks: S.Hubbard 1 FF: C.Taylor-Britt 1 FR: None

Interceptions

Leading Tacklers (Press Box Totals) A.Hooker 8-6-2; K.Byard 7-5-2; D.Long 6-5-1; K.

No Yds

Fulton 6-5-1; D.Cole 6-3-3

Sacks: D.Walker 1 FF: None FR: None

Interceptions

#### **2023 TALE OF THE TAPE**

TennesseeTitans.com/Media

2023 TAL	<b>=(0)</b> =		APE
OFFENSE	Cin.	Tenn.	NFL/Avg
GAMES (Won-Lost)	0-2	1-2	
FIRST DOWNS	25	44	56.8
Rushing Passing	6 16	15 22	18.9 32.2
Penalty	3	7	5.6
YDS GAINED (tot)	424	720	958.3
Avg per Game RUSHING (net)	212.0 141	240.0 271	333.3 320.2
Avg per Game	70.5	90.3	111.4
Rushes	35	71	77.2
Yards per Rush PASSING (net)	4.0 283	3.8 449	4.1 638.1
Avg per Game	141.5	149.7	221.9
Passes Att.	73	83	100.1
Completed Pct Completed	41 56.2	49 59.0	65.4 65.3
Yards Gained	304	548	685.8
Sacked	3	13	7.3
Yards Lost Had intercepted	21 1	99 3	47.7 2.0
Yards Opp Ret	36	5	20.6
Opp TDs on Int	0	0	0.3
PUNTS	13 40.7	15 52.5	11.8 47.3
Avg Yards PUNT RETURNS	40.7 4	52.5 7	5.0
Avg Return	26.3	8.7	9.8
Returned for TD	1	0	0.1
KICKOFF RETURNS Avg Return	2 22.5	1 21.0	2.3 23.8
Returned for TD	0	0	0.1
PENALTIES	9	21	18.4
Yards Penalized FUMBLES BY	50 O	170 1	153.5 3.4
Fumbles Lost	0	0	3.4 1.6
Opp Fumbles	2	5	3.4
Opp Fum Lost	1	2	1.6
POSS. TIME (avg) TOUCHDOWNS	25:33	29:05 3	30:00 7.0
Rushing	0	2	2.6
Passing	2	1	3.9
Returns EXTRA-PT KICKS	1 3/3	0 3/3	0.5 98%
2-PT CONVERSIONS	0/0	0/0	65%
FIELD GOALS/FGA	2/3	8/8	5/6
POINTS SCORED	27	45	65.2
DEFENSE	Cin.	Tenn.	NFL/Avg
POINTS ALLOWED	51	67	65.2
OPP FIRST DOWNS Rushing	47 23	57 13	56.8 18.9
Passing	21	38	32.2
Penalty	3	6	5.6
OPP YARDS GAINED Avg per Game	765 382.5	1034 344.7	958.3 333.3
OPP RUSHING(net)	384	208	320.2
Avg per Game	192.0	69.3	111.4
Rushes	77 5.0	79 2.6	77.2 4.1
Yards per Rush OPP PASSING(net)	381	2.6 826	638.1
Avg per Game	190.5	275.3	221.9
Passes Att.	62	107	100.1
Completed Pct Completed	40 64.5	77 72.0	65.4 65.3
Sacked	3	10	7.3
Yards Lost	10	73	47.7
INTERCEPTED BY Yards Returned	1 20	1 10	2.0 20.6
Returned for TD	0	0	0.3
OPP PUNT RETURNS	4	8	5.0
Avg return	4.3	10.0	9.8
OPP KICKOFF RET Avg return	0.0	7 22.9	2.3 23.8
OPP TOUCHDOWNS	5	6	7.0
Rushing	2	1	2.6
Passing Returns	3 0	5 0	3.9 0.5
Retains	•	•	· · · ·

#### **2023 SCHEDULE & RESULTS**

# TENNESSEE

Date	Opponent	VV/L	Score
09/10	at New Orleans	L	15-16
09/17	L.A. Chargers	W (OT)	27-24
09/24	at Cleveland	L	3-27
10/01	Cincinnati		
10/08	at Indianapolis		
10/15	Baltimore (Londo	n)	
10/29	Atlanta		
11/02	at Pittsburgh		
11/12	at Tampa Bay		
11/19	at Jacksonville		
11/26	Carolina		
12/03	Indianapolis		
12/11	at Miami		
12/17	Houston		
12/24	Seattle		
12/31	at Houston		
TBD	Jacksonville		

Page 6

Rtg

67.7 3/21 70.6

#### **REGULAR SEASON**

Date	Opponent	W/L	Score
09/10	at Cleveland	L	3-24
09/17	Baltimore	L	24-27
09/25	L.A. Rams		
10/01	at Tennessee		
10/08	at Arizona		
10/15	Seattle		
10/29	at San Francisco		
11/05	Buffalo		
11/12	Houston		
11/16	at Baltimore		
11/26	Pittsburgh		
12/04	at Jacksonville		
12/10	Indianapolis		
12/17	Minnesota		
12/23	at Pittsburgh		
12/31	at Kansas City		
01/07	Cleveland		

#### RS

20	023 REGL	JLAF	R SE	ASO	N IN	DIVI	DU	AL L	EΑ	DERS
Passing		Att	Cmp	Yds	Pct	Y/Att	TD	Int	Lg	Sack/Lost
Titans	R. Tannehill	83	49	548	59.0	6.6	1	3	70	13/99
Bengals	J. Burrow	72	41	304	56.9	4.2	2	1	32	3/21
Rushing	5	No.	Yds		Long	TD				
Titans	D. Henry	51	163	3.2	23	1				
D 1 -	T. Spears	15	82	5.5	17	0				
Bengals	J. Mixon	26	115	4.4	22	0				
Receiving		No.	Yds	Avg	Long	TD				
Titans	D. Hopkins	14	153	10.9	26	0				
	N. Westbrook-lkh	ine 7	83	11.9	24	1				
	C. Okonkwo	7	42	6.0	20	0				
	T. Spears	7	10	1.4	5	0				
	T. Burks	6	99	16.5	70	0				
Bengals	J. Chase	10	70	7.0	13	0				
	T. Higgins	8	89	11.1	20	2				
	T. Boyd	8	62	7.8	13	0				
	J. Mixon	7	53	7.6	32	0				
Interception	ne	No.	Yds	Δνα	Long	TD				
Titans	A. Hooker	1	10	10.0	10	0				
Bengals	D. Hill	1	20	20.0	20	0				
Dongalo	D. 11111			20.0	20	Ü				
Punting		No.	Yds	Avg	Net	ТВ	In	Lg	В	
Titans	R. Stonehouse	15	787	52.5	43.1	3	5	74	0	
Bengals	B. Robbins	13	529	40.7	37.8	1	3	54	0	
Don't Doton		NI-	<b>F</b> 0	V-I-	A		TD			
Punt Retu	r <b>ns</b> K. Jackson	No.	FC_	Yds	Avg	<u>Lg</u> 14	<u>TD</u>			
Titans		6 1	3 1	48 13	8.0	13	0			
Pangala	M. Kinsey	4	1		13.0 26.3		0 1			
Bengals	C. Jones	4	ı	105	20.3	81t	ı			
Kickoff Re	turns	No.	Yds	Avg	Lg	TD				
Titans	T. Spears	1	21	21.0	21	0				
Bengals	C. Evans	2	45	22.5	27	0				
0 1/4		DAT		Dr-						
Scoring/Ki		PAT	FG_	Pts						
Titans	N. Folk	3/3	8/8	27						
Bengals	E. McPherson	3/3	2/3	9						
Sacks					Tot					
Titans	D. Autry				3.5					
Bengals	ndricks	on, B. F	Hill	1.0						
Tackles		Tot	Solo	Asst						
Titans	A. Al-Shaair	23	10	13						
Bengals	G. Pratt	20	14	6						
. 5	N Scott	20	8	12						

8

12

20

N. Scott

#### **2023 INDIVIDUAL NFL RANKINGS**

2023 Regular Season Week 4: Titans vs. Bengals

(qualifiers only, where applicable)

Category	Team	Player	Stat	NFL Rank
Passer Rating	Titans	Ryan Tannehill	67.7	31
	Bengals	Joe Burrow	70.6	29
Passing Yards	Titans	Ryan Tannehill	548	25
	Bengals	Joe Burrow	304	32
Passing TDs	Titans	Ryan Tannehill	1	32t
	Bengals	Joe Burrow	2	21t
Rushing Yards	Titans	Derrick Henry	163	15
	Bengals	Joe Mixon	115	31
<b>Rushing Average</b>	Titans	Derrick Henry	3.20	40
	Bengals	Joe Mixon	4.42	17
Rushing TDs	Titans	D. Henry, R. Tanneh	ill 1	18t
	Bengals	(none)		
Receptions	Titans	DeAndre Hopkins	14	29t
	Bengals	Ja'Marr Chase	10	63t
<b>Receiving Yards</b>	Titans	DeAndre Hopkins	105	37
	Bengals	Tee Higgins	89	87t
Receiving TDs	Titans	Nick Westbrook-Ikh	ine 1	31t
	Bengals	Tee Higgins	2	5t
Sacks	Titans	Denico Autry	3.5	6t
	Bengals	(three tied)	1.0	56t
Interceptions	Titans	Amani Hooker	1	8t
	Bengals	Dax Hill	1	8t

#### **2023 SITUATIONAL RECORDS**

TENNES	SEE TITANS	CINCINNATI BENGALS				
Total	1 - 2		Total	0 - 2		
Home	1 - 0		Home	0 - 1		
Away	0 - 2		Away	0 - 1		
Grass	0 - 1		Grass	0 - 1		
Turf	1 - 1		Turf	0 - 1		
AFC	1 - 1		AFC	0 - 2		
NFC	0 - 1		NFC	0 - 0		
In Division	0 - 0		In Division	0 - 2		
Out Division	1 - 2		Out Division	0 - 0		
Indoor	0 - 1		Indoor	0 - 0		
Outdoor	1 - 1		Outdoor	0 - 2		
September	1 - 2		September	0 - 2		
Sunday	1 - 2		Sunday	0 - 2		

THIS WEEK MARKS THE 79TH ALL-TIME **MEETING BETWEEN THE TITANS AND BENGALS FRANCHISES** 

#### THIS WEEK'S NFL SCHEDULE

**All Times Central** 

Thursday, Sept.	<u>28</u>		
Detroit	at Green Bay	7:15	Prime Video
Sunday, Oct. 1			
Atlanta	vs. Jacksonville (London	) 8:30a	ESPN+
Miami	at Buffalo	12:00	CBS
Minnesota	at Carolina	12:00	FOX
Denver	at Chicago	12:00	CBS
Baltimore	at Cleveland	12:00	CBS
Pittsburgh	at Houston	12:00	CBS
L.A. Rams	at Indianapolis	12:00	FOX
Tampa Bay	at New Orleans	12:00	FOX
Washington	at Philadelphia	12:00	FOX
Cincinnati	at Tennessee	12:00	FOX
Las Vegas	at L.A. Chargers	3:05	CBS
New England	at Dallas	3:25	FOX
Arizona	at San Francisco	3:25	FOX
Kansas City	at New York Jets	7:20	NBC
Monday, Oct. 2			
Seattle	at New York Giants	7:15	ESPN

#### **LAST WEEK'S STARTERS**

Titans vs. Browns | Bengals vs. Ravens (Week 2)

	TI	TANS OFFENSE		BEN	IGALS DEFENSE
WR	16	Treylon Burks	LDE	94	Sam Hubbard
TE	88	Trevon Wesco	NT	98	D.J. Reader
TE	85	Chig Okonkwo	DT	92	B.J. Hill
LT	71	Andre Dillard	RDE	91	Trey Hendrickson
LG	75	Dillon Radunz	LB	55	Logan Wilson
С	55	Aaron Brewer	LB	57	Germaine Pratt
RG	60	Daniel Brunskill	NCB	21	Mike Hilton
RT	66	Chris Hubbard	СВ	29	Cam Taylor-Britt
WR	10	DeAndre Hopkins	СВ	22	Chidobe Awuzie
QB	17	Ryan Tannehill	S	33	Nick Scott
RB	22	Derrick Henry	S	23	Dax Hill
	TI	TANS DEFENSE		BEN	IGALS OFFENSE

RB	22	Derrick Henry	S	23	Dax Hill
	TIT	TANS DEFENSE		BEN	IGALS OFFENSI
OLB	49	Arden Key	WR	1	Ja'Marr Chase
DT	93	Teair Tart	LOT	75	Orlando Brown
DT	98	Jeffery Simmons	LG	67	Cordell Volson
DT	95	Kyle Peko	С	64	Ted Karras
LB	2	Azeez Al-Shaair	RG	65	Alex Cappa
LB	50	Jack Gibbens	ROT	73	Jonah Williams
OLB	57	Luke Gifford	TE	81	Irv Smith
CB	0	Sean Murphy-Bunting	WR	83	Tyler Boyd
S	31	Kevin Byard	WR	5	Tee Higgins
S	37	Amani Hooker	QB	9	Joe Burrow
CB	26	Kristian Fulton	НВ	28	Joe Mixon



#### WHERE THE TEAMS RANK IN 2023

2022 OFFENSIV	E STATISTICS AND I	NFL RANKING	2022 <u>DEFENSIVE</u> STATISTICS AND NFL RANKING					
	TITANS	BENGALS		TITANS	BENGALS			
OFFENSIVE CATEGORY	STAT (RANK)	STAT (RANK)	DEFENSIVE CATEGORY	STAT (RANK)	STAT (RANK)			
Yards / Game	240.0 (30)	212.0 (32)	Yards / Game	344.7 (17)	382.5 (27)			
Yards / Play	4.31 (29)	3.82 (32)	Yards / Play	5.28 (15)	5.39 (20)			
Rushing Yards / Game	90.3 (25t)	70.5 (28)	Rushing Yards / Game	69.3 (5)	192.0 (32)			
Rushing Yards / Play	3.82 (22)	4.03 (18)	Rushing Yards / Play	2.63 (1)	4.99 (27)			
Passing Yards / Game	149.7 (29)	141.5 (31)	Passing Yards / Game	275.3 (27)	190.5 (9)			
Passing Yards / Play	5.41 (26)	3.88 (32)	Passing Yards / Play	7.72 (29)	6.15 (14)			
Interception Rate	3.61% (26)	1.37% (12)	Interception Rate	0.93% (25)	1.61% (18)			
Sacks / Pass Attempt	15.66% (31)	4.11% (8)	Sacks / Pass Attempt	9.35% (10)	4.84% (24)			
First Downs / Game	14.7 (29)	12.5 (31)	First Downs / Game	19.0 (14)	23.5 (28)			
Punt Return Avg	8.7 (19)	26.3 (2)	Punt Return Avg	10.0 (21)	4.3 (4)			
Kickoff Return Avg	21.0 (18t)	22.5 (16)	Kickoff Return Avg	22.9 (20)	0.0 (1t)			
Field Goals Made	100.00% (1t)	66.67% (28t)	3rd Down Pct	34.88% (11)	46.43% (27)			
3rd Down Pct	27.03% (30)	40.00% (14t)	4th Down Pct	100.00% (31t)	0.00% (1t)			
4th Down Pct	50.00% (15t)	50.00% (15t)	Red Zone Pct	45.45% (12)	71.43% (25)			
Red Zone Pct	33.33% (30t)	50.00% (21t)	Goal to Go%	33.33% (3)	100.00% (25t)			
Goal to Go%	100.00% (1t)	100.00% (1t)	Points / Game	22.3 (15t)	25.5 (23)			
Avg Time of Possession	29:05 (19)	25:33 (31)	Point Differential / Game	-7.3 (25)	-12.0 (29)			
Points / Game	15.0 (28t)	13.5 (32)	Yard Differential / Game	-104.7 (26)	-170.5 (32)			
Turnover Ratio	0 (18)	+1 (16t)		. ,				

#### BENGALS HEAD COACH ZAC TAYLOR

#### **ZAC TAYLOR AT A GLANCE**

- Regular season record: 28-38-1
- Postseason record: 5-2
- Overall record: 33-40-1
- vs. Titans: 3-0

#### on the road vs. Titans: 2-0 at home vs. Titans: 1-0 vs. Mike Vrabel: 3-0 Year as Bengals head coach: 5 Year as NFL head coach: 5

#### Zac Taylor's Assistant Coaching Staff:

Lou Anarumo Offensive Coordinator Colt Anderson **Assistant Special Teams** James Bettcher Linebackers Joey Boese Strength and Conditioning Charles Burks Secondary/Cornerbacks Brian Callahan Offensive Coordinator James Casev Tight Ends Louie Cioffi **Defensive Quality Control** Mark Duffner Senior Defensive Assistant Derek Frazier Assistant Offensive Line Justin Hill **Running Backs** Marion Hobby **Defensive Line** Todd Hunt Assistant Strength and Conditioning Fredi Knighten Offensive Assistant Jordan Kovacs Assistant Linebackers

**Brad Kragthorpe Assistant Quarterbacks** Robert Livingston Secondary/Safeties Don Pitcher Quarterbacks

Frank Pollack Offensive Line/Run Game Coordinator **Darrin Simmons** Assistant Head Coach/Special Teams Coordinator

**Garrett Swanson** Assistant Strength and Conditioning

**Troy Walters** Wide Receivers

Zac Taylor was named the 10th head coach in Bengals history on Feb. 4, 2019. In 2022, his fourth season as Cincinnati's head coach, Taylor guided the Bengals to team records in regular-season wins (12) and consecutive wins (eight) on the way to capturing their second straight AFC North Division title and a second straight AFC Championship game appearance. The Bengals defense held opposing quarterbacks to a leaguelow 58.9 completion percentage while also ranking sixth in points allowed (20.1 per game) and seventh in rushing yards allowed (106.6).

Page 8

In 2021, Taylor and the Bengals reached their first division crown since the 2015 season, en route to their first Super Bowl berth since the 1988 season. Led by second year quarterback Joe Burrow, the Bengals boasted a balanced offense with a strong rushing attack. Running back Joe Mixon finished third in the league in rushing yards (1,205) and fourth in rushing touchdowns (13), while rookie wide receiver Ja'Marr Chase recorded the most receiving yards by a rookie in the Super Bowl era (1,455).

Taylor arrived in Cincinnati after two seasons with the Rams, where he served as assistant wide receivers coach in 2017 and quarterbacks coach in 2018, helping Los Angeles advance to Super Bowl LIII. Prior to joining the Rams, Taylor had a one-year stint in the college ranks, serving as offensive coordinator and guarterbacks coach at the University of Cincinnati in 2016.

Taylor's beginning in NFL coaching was in 2012 with the Dolphins as assistant quarterbacks coach before being elevated to quarterbacks coach from 2013-15. During his time in Miami, Taylor was instrumental in the development of quarterback Ryan Tannehill, the team's first-round pick in

Taylor's coaching career began at Texas A&M University, where he served as offensive graduate assistant and tight ends coach from 2008-11. The Aggies played in three bowl games while Taylor was there.

As a player, Taylor began his college career at Wake Forest (2002-03) before transferring to Butler County Community College in Kansas (2004) and finishing his career at Nebraska (2005-06). In 2006, he was named Big 12 Offensive Player of the Year and was inducted into the Nebraska Hall of Fame in 2017.

His father, Sherwood Taylor, played defensive back at Oklahoma from 1976-79 and coached at Oklahoma and Kansas State University. His brother, Press Taylor, played quarterback at Marshall University and is currently the offensive coordinator for the Jaguars. Taylor's father in law, Mike Sherman, is a former head coach of the Packers and Texas A&M.

#### ZAC TAYLOR'S COACHING BACKGROUND

2019-present: Cincinnati Bengals - Head Coach 2018: Los Angeles Rams- Quarterbacks

2017: Los Angeles Rams - Assistant Wide Receivers

2016: University of Cincinnati - Offensive coordinator/Quarterbacks

2012-15: Miami Dolphins - Quarterbacks

Texas A&M - Graduate Assistant/Assistant Coach 2008-11:

#### TITANS-BENGALS CONNECTIONS

2023 Regular Season Week 4: Titans vs. Bengals

#### **TEAM AND LOCAL CONNECTIONS**

#### **FORMER TITANS**

> Bengals defensive quality control coach Louie Cioffi was the Titans defensive backs coach from 2014-15. In 2015, the Titans defense allowed the seventh-fewest passing yards per game (229.9) in the NFL.

#### TITANS WITH CINCINNATI AREA/OHIO CONNECTIONS

- Titans head coach **Mike Vrabel** is a native of Akron, Ohio, and attended Walsh Jesuit High School. He went on to play four years at Ohio State (1993-96), earning back-to-back All-American honors and became the first two-time winner of the Big Ten Conference Defensive Lineman of the Year Award (1995 and 1996). After his playing career, Vrabel returned to Ohio State and began his coaching career as a linebackers coach in 2011. He then coached the defensive line from 2012-2013.
- Titans tight end Josh Whyle is a native of Cincinnati and attended La Salle High School (Cincinnati), where he helped lead the football program to three Ohio High School Athletic Association Division II titles and earned first-team All-GCL South honors as a senior in 2017. Whyle then attended the University of Cincinnati, where he appeared in 52 games with 20 starts for the Bearcats, totaling 88 receptions for 1,062 yards and 15 touchdowns in five seasons.
- Titans wide receiver Chris Moore attended the University of Cincinnati, where he appeared in 50 games with 34 starts and totaled 119 receptions for 2,301 yards and 26 touchdowns over four seasons (2011-15). He left as the Bearcats' all-time leader in touchdown receptions.
- Titans defensive back Anthony Kendall played collegiately at Baldwin Wallace University (Berea, Ohio). He appeared in 31 games for the Yellow Jackets and recorded 127 tackles, 20 pass breakups, six interceptions, one forced fumble and one sack in five seasons (2018-22).
- Titans defensive back Mike Brown (IR) attended the University of Miami (Ohio) from 2017 to 2021. He appeared in 54 games for the Redhawks and registered 197 total tackles, 10 passes defensed, four interceptions, 3.5 sacks, a forced fumble and two fumble recoveries.
- Titans practice squad offensive lineman Justin Murray is a native of Cincinnati and attended Sycamore (Montgomery, Ohio) High School, where he is currently enshrined in the school's hall of fame. He also played collegiately at the University of Cincinnati from 2011 to 2015.
- Titans outside linebackers coach Ryan Crow is a native of Findlay, Ohio, and played at Bowling Green State University. From 2014-2016, he coached at Baldwin Wallace University before spending a year with Ohio State in 2017 as a graduate assistant.
- Titans special teams coordinator Craig Aukerman has 10 years of coaching experience on the collegiate level, the majority of which occurred in the state of Ohio. He spent time coaching at University of Findlay (Ohio) (2000) and Miami (Ohio) (2001-02, 2005-08). Prior to coaching, Aukerman was a two-time NAIA All-American at the University of Findlay, where he played defensive back and wide receiver from 1995-98.
- Titans defensive coordinator **Shane Bowen** is a native of Pickerington, Ohio. He served as a defensive graduate assistant at Ohio State in 2012.
- Titans strength and conditioning coach Frank Piraino is a native of Cleveland, Ohio, and served as an assistant coach at Walsh Jesuit High School in Cuyahoga Falls, Ohio.
- > Titans safeties coach Scott Booker played at Kent State and was a four-year letterwinner for the Golden Flashes (1999-2002). He went on to coach at his alma mater, first as a graduate assistant (2003-04), and then as the defensive backs coach (2005-08).

#### **OHIO HOMETOWNS**

Titans players and coaching staff

CINCINNATI: TE Josh Whyle, OL Justin Murray, John Streicher

**AKRON: Mike Vrabel** 

**CLEVELAND: Frank Piraino** 

FINDLAY: Ryan Crow

**MARYSVILLE: Thomas Rush** McCOMB: Craig Aukerman

**PICKERINGTON: Shane Bowen** 

- > Titans director of football administration John Streicher is a native of Cincinnati and from 2012-13 was a defensive student assistant at Ohio State, where he earned his bachelor's and master's degrees.
- Titans assistant director of sports performance Brian Bell played fullback and tight end at Kent State University from 2002-2006.
- Titans safeties coach Scott Booker played collegiately at Kent State University from 1999-2002. He became a graduate assistant in 2003 before serving as defensive backs coach for the Golden Flashes from 2005 to 2008.

#### **BENGALS WITH TENNESSEE CONNECTIONS**

- ➤ Bengals wide receiver **Tee Higgins** grew up in Oak Ridge, Tenn., and attended Oak Ridge High School. He won Tennessee's Mr. Football award for the AAAAA level as both a junior and senior. Higgins was also a finalist for Tennessee's Mr. Basketball award.
- > Bengals defensive line coach Marion Hobby was an All-SEC defensive end at the University of Tennessee (1986-89). He would return to his alma mater in 1998 as an assistant coach. Hobby would also hold an assistant coach position at the University of Tennessee-Martin (1995).
- > Bengals secondary/safeties coach Robert Livingston served as Vanderbilt's defensive quality control coach in 2011.

#### TANNEHILL, TAYLOR, & TEXAS A&M

- > Titans quarterback Ryan Tannehill and Bengals head coach Zac Taylor first crossed paths at Texas A&M University in 2008. It was Tannehill's freshman year as a player and Taylor's first year as a graduate assistant for the Aggies. Taylor stayed at Texas A&M until 2012 when he earned an assistant job coaching quarterbacks with the Miami Dolphins. That year, the Dolphins selected Tannehill with the eighth overall pick in the 2012 NFL Draft. Tannehill and Taylor worked closely through 2015, a year that saw Taylor assume offensive coordinator duties in an interim role.
- > Along with Taylor, Titans assistant head coach/defensive line coach Terrell Williams (2010-11), Bengals strength and conditioning coach Joey Boese (2008-11) and wide receivers coach Troy Walters (2010-11) were also a part of the Aggies coaching staff while Tannehill played there
- > Also working with Tannehill and Taylor in Miami were Bengals assistant linebackers coach Jordan Kovacs (2013-15), offensive coordinator Lou Anarumo (2012-17), senior defensive assistant Mark Duffner (2014-15) and Titans assistant head coach/defensive line coach Terrell Williams (2015-17).

#### FORMER COLLEGE TEAMMATES



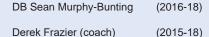
























WR Jamarr Chase



(2015-18)

(2013-16)

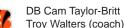
(2016-19)













#### TITANS-BENGALS CONNECTIONS

#### **FORMER COLLEGE TEAMMATES**



QB Ryan Tannehill Terrell Williams (coach)

(2008-11)(2010-11)

Zac Taylor (coach) (2008-11)Joey Boese (coach) (2008-11)Troy Walters (coach) (2010-11)



**RB** Tyjae Spears (2019-22)

DL Cam Sample (2017-20)





DB Elijah Molden

**FORMER NFL TEAMMATES** 

Anthony Levine (player)

LS Morgan Cox

DL Kyle Peko

OL Cody Ford

Mike Sullivan (coach)

Craig Aukerman (coach)

Brian Callahan (coach)

WR DeAndre Hopkins

OL Max Scharping

Louie Cioffi (coach)

Lori Locust (coach)

OL Orlando Brown Jr.

(2017-

(2010-20)

(2012-21)

(2018-19)

(2018)

(2019)

(2001-04, 07-08, 13)

(2013)

(2010)

(2010-15)

(2013-19)

(2019-21)

(2019-21)

(2015-18)QB Jake Browning TE Drew Sample (2014-18)

-20)	٦	П	h
		Ш	<u> </u>
40\	_		

Tom Quinn (coach)

Lou Arnarumo (coach)

**FORMER NFL TEAMMATES** 

Craig Aukerman (coach)

Chris Harris (player)

Mark Duffner (coach)

**OLB Arden Key** 

Terrell Williams (coach)

Brian Callahan (coach)

Frank Pollack (coach)

(2006-21)

(2011-12)

(2006-13)

(2018)

(2018)

(2012-14)

(2012-14)

(2012)

RB B.J. Hill James Bettcher (coach)

(2018)(2018)(2018)



TE Trevon Wesco (2019-21)Rob Moore (player) (1990-94)

Frank Pollack (coach) (2019-20)Louie Cioffi (coach) (1993-94)





QB Ryan Tannehill (2012-18)Terrell Williams (coach) (2015-17)

**DB** Jalen Davis (2018)Zac Taylor (coach) (2012-15)Jordan Kovacs (coach) (2013-15) Lou Anarumo (coach) (2012-17)



OL Andre Dillard (2019-22)

LB Jon Bachie

Mark Duffner (coach)

(2020)

(2014-15)



Ran Carthon (GM)

James Bettcher (coach)

(2021)



**DB Sean Murphy-Bunting** Lori Locust (coach)

(2019-22)(2019-22)

(2017-21)

OL Alex Cappa

(2018-21)

#### CAREER GAME-BY-GAME STATS VS. THE BENGALS: TITANS OFFENSE

Ryan Tann	ehill (Pass	ing)														
Date	Орр	W-L	G/S	Att	Cmp	Pct	Yds	Yd/A	TD	TD%	Int	Int%	Lg	Sk	Lst	Rate
10/7/12	@Cin	W	QB	26	17	65.4	223	8.58	0	0	0	0	30	2	12	92.3
10/31/13	Cin	W	QB	28	20	71.4	208	7.43	0	0	0	0	40	3	20	92.6
9/29/16	@Cin	L	QB	25	15	60	189	7.56	1	4	1	4	74t	5	29	80.3
10/7/18	@Cin	L	QB	35	20	57.1	185	5.29	1	2.9	2	5.7	22t	3	16	57.4
11/1/20	@Cin	L	QB	30	18	60	233	7.77	2	6.7	1	3.3	27	1	10	92.8
11/27/22	Cin	L	QB	34	22	64.7	291	8.56	0	0	0	0	69	1	10	91.7
Totals		2-4	6/6	178	112	62.9	1329	7.47	4	2.2	4	2.2	74t	15	97	83.8
Playoffs																
1/22/22	Cin	L	QB	24	15	62.5	220	9.17	1	4.2	3	12.5	41	1	7	66.7
Playoff Tot	tals	0-1	1/1	24	15	62.5	220	9.17	1	4.2	3	12.5	41	1	7	66.7



STATISTICS

ROSTERS

CAREER GAME-BY-GAME STATS VS. THE BENGALS: TITANS OFFENSE

#### Ryan Tannehill (Rushing) Date Opp W-L G/S Att Yds TD Avg Lg 10/7/12 @Cin W QB 4 -4 -1 -1 0 10/31/13 W Cin QB 1t 1 1 1 1 9/29/16 @Cin L QB 0 0 0 10/7/18 @Cin L QB 3 17 5.7 9 0 11/1/20 @Cin L QB 2 20 10 15 0 2 11/27/22 L QB 9 0 Cin 4.5 5 43 **Totals** 2-4 6/6 12 3.6 15 1 **Playoffs** 1/22/22 Cin L QB 3 12 4.0 8 0 **Playoff Totals** 0-1 1/1 3 12 4.0 8 0 Malik Willis (Passing) TD TD% Date Opp W-L G/S Att Cmp Pct Yds Yd/A Int Int% Lg Sk Lst Rate None **Totals** 0-0 0/0 0 0 0.0 0 0 0 0 0 0.0 0 0 0 0 Will Levis (Passing) W-L G/S Att Cmp Pct Yds Yd/A TD TD% Int% Date Opp Int Rate None **Totals** 0-0 0/0 0 0 0.0 0 0 0 0 0.0 0 0 0 0

#### **RUNNING BACKS**

Julius Che	stnut				R	ushing				R	eceiving		
Date	Орр	W-L	G/S	Att	Yds	Avg	Lg	TD	Rec	Yds	Avg	Lg	TD
None													
Totals		0-0	0/0	0	0	-	-	0	0	0	-	-	0
Derrick He	nry				R	ushing				R	eceiving		
Date	Орр	W-L	G/S	Att	Yds	Avg	Lg	TD	Rec	Yds	Avg	Lg	TD
11/12/17	Cin	W		11	52	4.7	23	0	0	0	-	-	0
11/1/20	@Cin	L	RB	18	112	6.2	21	1	0	0	-	-	0
11/27/22	Cin	L	RB	17	38	2.2	9	0	3	79	26.3	69	0
Totals		1-2	3/2	46	202	4.4	23	1	3	79	26.3	69	0
Playoffs													
1/22/22	Cin	L	RB	20	62	3.1	9	1	0	0	-	-	0
Playoff Tot	als	0-1	1/1	20	62	3.1	9	1	0	0	-	-	0
Tyjae Spea	rs			R	ushing				R	eceiving	I		
Date	Орр	W-L	G/S	Att	Yds	Avg	Lg	TD	Rec	Yds	Avg	Lg	TD
None													
Totals		0-0	0/0	0	0	-	-	0	0	0	-	-	0

#### **WIDE RECEIVERS**

Treylon Burks										
Date	Орр	W-L	G/S	Rec	Yds	Avg	Lg	TD		
11/27/22	Cin	L		4	70	17.5	51	0		
Totals		0-1	1/0	4	70	17.5	51	0		
<b>Colton Dow</b>	ell									
Date	Орр	W-L	G/S	Rec	Yds	Avg	Lg	TD		
None										
Totals		0-0	0/0	0	0	-	-	0		
DeAndre Ho	pkins									
Date	Орр	W-L	G/S	Rec	Yds	Avg	Lg	TD		
<b>Date</b> 11/23/14	<b>Opp</b> Cin	W-L L	G/S WR	Rec 5	<b>Yds</b> 39	<b>Avg</b> 7.8	<b>Lg</b> 13	<b>TD</b> 0		
11/23/14	Cin	L	WR	5	39	7.8	13	0		
11/23/14 11/16/15	Cin @Cin	L W	WR WR	5 5	39 57	7.8 11.4	13 22t	0		
11/23/14 11/16/15 12/24/16	Cin @Cin Cin	L W W	WR WR WR	5 5 3	39 57 43	7.8 11.4 14.3	13 22t 21	0 1 0		
11/23/14 11/16/15 12/24/16 9/14/17	Cin @Cin Cin	L W W	WR WR WR WR	5 5 3 7	39 57 43 73	7.8 11.4 14.3 10.4	13 22t 21 25	0 1 0 0		
11/23/14 11/16/15 12/24/16 9/14/17	Cin @Cin Cin @Cin	L W W	WR WR WR WR	5 5 3 7	39 57 43 73	7.8 11.4 14.3 10.4	13 22t 21 25	0 1 0 0		
11/23/14 11/16/15 12/24/16 9/14/17 <b>Totals</b>	Cin @Cin Cin @Cin	L W W	WR WR WR WR	5 5 3 7	39 57 43 73	7.8 11.4 14.3 10.4	13 22t 21 25	0 1 0 0		
11/23/14 11/16/15 12/24/16 9/14/17 Totals	Cin @Cin Cin @Cin	L W W W 3-1	WR WR WR WR <b>4/4</b>	5 5 3 7 <b>20</b>	39 57 43 73 <b>212</b>	7.8 11.4 14.3 10.4 <b>10.6</b>	13 22t 21 25 25	0 1 0 0 1		

TennesseeTitans.com/Media

Chris Moor	·e							
Date	Орр	W-L	G/S	Rec	Yds	Avg	Lg	TD
11/27/16	Cin	W		0	0	-	-	0
1/1/17	@Cin	L		0	0	-	-	0
9/10/17	@Cin	W		0	0	-	-	0
12/31/17	Cin	L	WR	1	6	6	6t	1
9/13/18	@Cin	L		2	9	4.5	5	0
11/18/18	Cin	W		1	14	14	14	0
10/13/19	Cin	W	WR	2	18	9	13	0
1/3/21	@Cin	W		0	0	-	-	0
Totals		5-3	8/2	6	47	7.8	14	1
Nick Westb	rook-lkhir	ne						

Nick Westl	Nick Westbrook-Ikhine											
Date	Opp	W-L	G/S	Rec	Yds	Avg	Lg	TD				
11/1/20	@Cin	L		0	0	-	-	0				
11/27/22	Cin	L	WR	4	58	14.5	25	0				
Totals		0-2	2/1	4	58	14.5	25	0				
Playoffs												
1/22/22	Cin	L		0	0	-	-	0				
Playoff Tot	tals	0-1	1/0	0	0	-	-	0				



#### CAREER GAME-BY-GAME STATS VS. THE BENGALS: TITANS OFFENSE

#### **TIGHT ENDS**

Chig Okonkwo Date Opp W-L G/S Rec Yds Avg Lg TD													
Орр	W-L	G/S	Rec	Yds	Avg	Lg	TD						
Cin	L		3	35	11.7	17	0						
	0-1	1/0	3	35	11.7	17	0						
sco													
Орр	W-L	G/S	Rec	Yds	Avg	Lg	TD						
@Cin	L		0	0	-	-	0						
	0-1	1/0	0	0	-	-	0						
	Opp Cin sco Opp	Opp         W-L           Cin         L           0-1         O-1           Sco         Opp         W-L           @Cin         L	Opp         W-L         G/S           Cin         L         0-1         1/0           sco         Opp         W-L         G/S           @Cin         L         C         C	Opp         W-L         G/S         Rec           Cin         L         3           0-1         1/0         3           sco         Opp         W-L         G/S         Rec           @Cin         L         0	Opp         W-L         G/S         Rec         Yds           Cin         L         3         35           0-1         1/0         3         35           sco         Opp         W-L         G/S         Rec         Yds           @Cin         L         0         0	Opp         W-L         G/S         Rec         Yds         Avg           Cin         L         3         35         11.7           0-1         1/0         3         35         11.7           sco         Opp         W-L         G/S         Rec         Yds         Avg           @Cin         L         0         0         -	Opp         W-L         G/S         Rec         Yds         Avg         Lg           Cin         L         3         35         11.7         17           0-1         1/0         3         35         11.7         17           sco         Opp         W-L         G/S         Rec         Yds         Avg         Lg           @Cin         L         0         0         -         -						

Josh Whyle								
Date	Орр	W-L	G/S	Rec	Yds	Avg	Lg	TD
None								
Totals		0-0	0/0	0	0	-	-	0

Page 12

#### CAREER GAME-BY-GAME STATS VS. THE BENGALS: TITANS SPECIALISTS

#### **RETURNERS**

Amani Hoo	ker												
Date	Орр	W-L	PR	FC	Yds	Avg	Lg	TD	KR	Yds	Avg	Lg	TD
11/1/20	@Cin	L	0	0	0	-	-	0	0	0	-	-	0
11/27/22	Cin	L	0	0	0	-	-	0	0	0	-	-	0
Totals		0-2	0	0	0	-	-	0	0	0	-	-	0
Playoffs													
1/22/22	Cin	L	0	0	0	-	-	0	0	0	-	-	0
Playoff Tot	als	0-1	0	0	0	-	-	0	0	0	-	-	0
Mason Kin	sey												
Date	Орр	W-L	PR	FC	Yds	Avg	Lg	TD	KR	Yds	Avg	Lg	TD
None													
Totals		0-0	0	0	0	-	-	0	0	0	-	-	0
Tyjae Spea	ırs												
Date	Opp	W-L	PR	FC	Yds	Avg	Lg	TD	KR	Yds	Avg	Lg	TD
None													
Totals		0-0	0	0	0	-	-	0	0	0	-	-	0

#### **KICKERS**

Nick Folk															
Date	Орр	W-L	FGM	FGA	Pct	XPM	XPA	1-19	20-29	30-39	40-49	50+	Lg	KO	TB
10/5/08	Cin	W	1	1	100	4	4	0-0	0-0	1-1	0-0	0-0	30	6	0
11/25/10	Cin	W	1	2	50	3	3	0-0	1-1	0-0	0-1	0-0	27	5	0
10/27/13	@Cin	L	3	3	100	0	0	0-0	0-0	0-0	2-2	1-1	50	4	0
9/11/16	Cin	L	3	4	75	1	2	0-0	2-3	0-0	1-1	0-0	45	6	3
12/15/19	@Cin	W	2	2	100	4	4	0-0	0-0	0-0	2-2	0-0	46	0	0
12/24/22	Cin	L	0	0	-	0	2	0-0	0-0	0-0	0-0	0-0	-	0	0
Totals		3-3	10	12	83.3	12	15	0-0	3-4	1-1	5-6	1-1	50	21	3

#### **PUNTERS**

Ryan	Stonehouse
	_

Date	Opp	W-L	Num	Blk	Yds	Avg	Lg	TB	In20	NetAvg
11/27/22	Cin	L	5	0	269	53.8	71	2	2	43.8
Totals		0-1	5	0	269	53.8	71	2	2	43.8

#### **CAREER GAME-BY-GAME STATS VS. THE BENGALS: TITANS DEFENSE**

Azeez AI-S	haair (LB)							
Date	Орр	W-L	G/S	Tackle	Sack	Int	FF	FR
9/15/19	@Cin	W		1	0.0	0	0	0
12/12/21	@Cin	W	SLB	11	1.0	0	0	0
Totals		2-0	2/1	12	1.0	0	0	0
Denico Aut	try (DL)							
Date	Орр	W-L	G/S	Tackle	Sack	Int	FF	FR
9/13/15	Cin	L		0	0.0	0	0	0
9/9/18	Cin	L	UT	1	0.0	0	0	0
10/18/20	Cin	W	DE	1	0.0	0	0	0
Totals		1-2	3/2	2	0.0	0	0	0
Playoffs								
1/22/22	Cin	L	DT	3	1.5	0	0	0
Playoff Tot	als	0-1	1/1	3	1.5	0	0	0

ire Avery (	(CB)							
Date	Орр	W-L	G/S	Tackle	Sack	Int	FF	FR
11/27/22	Cin	L		2	0.0	0	0	0
Totals		0-1	1/0	2	0.0	0	0	0
Mike Brow	n (S)							
Date	Орр	W-L	G/S	Tackle	Sack	Int	FF	FR
12/11/22	@Cin	L		0	0.0	0	0	0
Totals		0-0	0/0	0	0.0	0	0	0

Kevin Byaı	rd (S)								Harold Lar	ndry III (OLI	3)			
Date	Орр	W-L	G/S	Tackle	Sack	Int	FF	FR	Date	Opp	W-L	G/S	Tackle	Sack
1/12/17	Cin	W	FS	6	0.0	0	0	0	11/1/20	@Cin	L	LB	5	0.0
1/1/20	@Cin	L	FS	7	0.0	0	0	0	Totals		0-1	1/1	5	0.0
1/27/22	Cin	L	S	7	0.0	0	0	0	Playoff					
otals		1-2	3/3	20	0.0	0	0	0	1/22/22	Cin	L	LB	6	1.5
layoffs									Playoff Tot	als	0-1	1/1	6	1.5
/22/22	Cin	L	S	3	0.0	0	0	0						
layoff Tot	als	0-1	1/1	3	0.0	0	0	0	Roger McC	Creary (CB)				
									Date	Орр	W-L	G/S	Tackle	
	mpbell (LE	•							11/27/22	Cin	L	CB	2	0.0
ate	Орр	W-L	G/S	Tackle	Sack	Int	FF	FR	Totals		0-1	1/1	2	0.0
lone			0.10	•			_	•		(OD)				
otals		0-0	0/0	0	0.0	0	0	0	Elijah Molo	, ,		0.10		
·	(OD)								Date	Opp	W-L	G/S	Tackle	Sack
	Ilton (CB)	147.1	0/0	T1-1-	01-	la t		ED	11/27/22	Cin	L	410	2	0.0
ate	Opp	W-L	G/S	Tackle	Sack	Int_	FF	<u>FR</u>	Totals		0-1	1/0	2	0.0
1/27/22	Cin	L	CB	6	0.0	0	0	0	Playoffs	0:		OD	0	0.0
otals		0-1	1/1	6	0.0	0	0	0	1/22/22	Cin	∟ 0-1	CB 1/1	2 <b>2</b>	0.0
layoffs /22/22	Cin	L	СВ	6	0.0	0	0	0	Playoff Tot	.aiS	U-1	1/1	2	0.0
		∟ 0-1	1/1	6 6		<b>0</b>	<b>0</b>	<b>0</b>	Colob M	nhy (OLB)				
layoff Tot	ais	U-1	1/1	Ö	0.0	U	U	U	Caleb Mur		W-L	G/S	Tackle	Sack
ack Gibbe	ne (I D)								None None	Орр	VV-L	G/3	iackie	Sack
	Opp	W-L	G/S	Tackle	Sack	Int	FF	FR	Totals		0-0	0/0	0	0.0
ate one	Орр	VV-L	G/3	Tackie	Sack	int	FF	FK	iotais		0-0	0/0	U	0.0
otals		0-0	0/0	0	0.0	0	0	0	Soan Murn	hy-Bunting	(CB)			
Olais		0-0	0/0	U	0.0	U	U	U	Date	лгу-Билилу Орр	W-L	G/S	Tackle	Sack
uke Giffo	rd (LB)								12/18/22	Cin	L	CB	2	0.0
ate	Opp	W-L	G/S	Tackle	Sack	Int	FF	FR	Totals	CIII	0-1	1/1	2	0.0
/18/22	Cin	W	G/3	0	0.0	0	0	0	Iotais		0-1	1/1	2	0.0
otals	OIII	1-0	1/0	0	0.0	0	0	0	Kyle Peko	(DT)				
otais			.,0	·	0.0	Ū	·	·	Date	Opp	W-L	G/S	Tackle	Sack
evis Gine	son (OLB)								None	Орр	** -	0,0	Taoric	Ouck
ate	Opp	W-L	G/S	Tackle	Sack	Int	FF	FR	Totals		0-0	0/0	0	0.0
one	Орр		0,0	racialo	Cuon				Playoffs		• •	0,0	·	0.0
otals		0-0	0/0	0	0.0	0	0	0	1/22/22	Cin	L		2	0.5
			0,0	•	0.0	•	•	•	Playoff Tot		0-1	1/0	2	0.5
rmani Ho	oker (S)								, ,					
ate	Opp	W-L	G/S	Tackle	Sack	Int	FF	FR	Monty Rice	e (LB)				
1/1/20	@Cin	L		1	0.0	0	0	0	Date	Opp	W-L	G/S	Tackle	Sack
1/27/22	Cin	L	DB	8	0.0	0	0	0	11/27/22	Cin	L		0	0.0
otals		0-2	2/1	9	0.0	0	0	0	Totals		0-1	1/0	0	0.0
layoffs														
22/22	Cin	L	S	7	0.0	1	0	0	Jeffery Sin	nmons (DT	)			
layoff Tot	als	0-1	1/1	7	0.0	1	0	0	Date	Орр	W-L	G/S	Tackle	Sack
									11/1/20	@Cin	L	DT	4	0.0
atthew Ja	ackson (S)								11/27/22	Cin	L	DT	6	0.0
ate	Орр	W-L	G/S	Tackle	Sack	Int	FF	FR	Totals		0-2	2/2	10	0.0
one									Playoffs					
otals		0-0	0/0	0	0.0	0	0	0	1/22/22	Cin	L	DT	8	3.0
									Playoff Tot	als	0-1	1/1	8	3.0
aquan Jo	nes (DT)													
ate	Орр	W-L	G/S	Tackle	Sack	Int	FF	FR	Teair Tart	(DT)				
one									Date	Орр	W-L	G/S	Tackle	Sack
otals		0-0	0/0	0	0.0	0	0	0	11/27/22	Cin	L	NT	1	0.0
layoffs									Totals		0-1	1/1	1	0.0
22/22	Cin	L	DT	1	0.5	0	0	0						
layoff Tot	als	0-1	1/1	1	0.5	0	0	0	Kindle Vild	lor (CB)				
									Date	Орр	W-L	G/S	Tackle	Sack
nthony K	endall (CB	•							9/19/21	Cin	W	CB	4	0.0
ate	Орр	W-L	G/S	Tackle	Sack	Int	FF	FR	Totals		1-0	1/1	4	0.0
one														
otals		0-0	0/0	0	0.0	0	0	0	Rashad We	eaver (OLB	)			
									Date	Орр	W-L	G/S	Tackle	Sack
rden Kev	(OLB)								11/27/22	Cin	L		3	0.0
ucii itey		W-L	G/S	Tackle	Sack	Int	FF	FR	Totals		0-1	1/0	3	0.0
-	Opp								The second secon					
ate 2/16/18	<u>Орр</u> @Cin	L	DE	3	0.0	0	0	0						
ate					0.0 0.5	0	0	0						

Harold Lan	dry III (OLI	3)						
Date	Орр	W-L	G/S	Tackle	Sack	Int	FF	FR
11/1/20	@Cin	L	LB	5	0.0	0	0	0
Totals		0-1	1/1	5	0.0	0	0	0
Playoff								
1/22/22	Cin	L	LB	6	1.5	0	0	0
Playoff Tot	als	0-1	1/1	6	1.5	0	0	0
-								
Roger McC	reary (CB)							
Date	Орр	W-L	G/S	Tackle	Sack	Int	FF	FR
11/27/22	Cin	L	CB	2	0.0	0	0	0
Totals		0-1	1/1	2	0.0	0	0	0
Elijah Mold	len (CB)							
Date	Орр	W-L	G/S	Tackle	Sack	Int	FF	FR
11/27/22	Cin	L		2	0.0	0	0	0
Totals		0-1	1/0	2	0.0	0	0	0
Playoffs								
1/22/22	Cin	L	CB	2	0.0	0	0	0
Playoff Tot	als	0-1	1/1	2	0.0	0	0	0
•								
Caleb Murp	ohy (OLB)							
Date	Opp	W-L	G/S	Tackle	Sack	Int	FF	FR
None					-	-		
Totals		0-0	0/0	0	0.0	0	0	0
			0,0	•	0.0			·
Sean Murp	hv-Bunting	(CB)						
Date	Opp	W-L	G/S	Tackle	Sack	Int	FF	FR
12/18/22	Cin	L	CB	2	0.0	0	0	0
Totals	OIII	0-1	1/1	2	0.0	0	0	0
Totals		٠.	.,.	-	0.0	Ů	Ū	·
Kyle Peko	(DT)							
Date	Opp	W-L	G/S	Tackle	Sack	Int	FF	FR
None	Орр	44-L	G/3	Tackie	Jack	IIIC		111
Totals		0-0	0/0	0	0.0	0	0	0
		0-0	0/0	U	0.0	U	U	U
Dlavoffe								
Playoffs	Cin			2	0.5	0	0	0
1/22/22	Cin	L	1/0	2	0.5	0	0	0
-		L <b>0-1</b>	1/0	2 <b>2</b>	0.5 <b>0.5</b>	0 <b>0</b>	0 <b>0</b>	0 <b>0</b>
1/22/22 Playoff Tot	als		1/0					
1/22/22 Playoff Tot Monty Rice	als (LB)	0-1		2	0.5	0	0	0
1/22/22 Playoff Tot Monty Rice Date	als (LB) Opp	0-1 W-L	1/0 G/S	2 Tackle	0.5 Sack	0 Int	0 FF	0 FR
1/22/22 Playoff Tot Monty Rice Date 11/27/22	als (LB)	0-1 W-L	G/S	2 Tackle	0.5 Sack 0.0	0 Int 0	<b>0 FF</b> 0	<b>FR</b> 0
1/22/22 Playoff Tot Monty Rice Date	als (LB) Opp	0-1 W-L		2 Tackle	0.5 Sack	0 Int	0 FF	0 FR
1/22/22 Playoff Tot  Monty Rice Date 11/27/22 Totals	als (LB) Opp Cin	0-1 W-L L 0-1	G/S	2 Tackle	0.5 Sack 0.0	0 Int 0	<b>0 FF</b> 0	<b>FR</b> 0
1/22/22 Playoff Tot Monty Rice Date 11/27/22 Totals Jeffery Sim	als (LB) Opp Cin	0-1 W-L L 0-1	G/S 1/0	2 Tackle 0 0	0.5 Sack 0.0 0.0	0 Int 0 0	0 FF 0 0	0 FR 0
1/22/22 Playoff Tot Monty Rice Date 11/27/22 Totals  Jeffery Sim Date	als  (LB) Opp Cin  nmons (DT Opp	0-1 W-L L 0-1	G/S 1/0 G/S	Tackle 0 0 Tackle	0.5  Sack 0.0 0.0 Sack	0 Int 0 0	0 FF 0 0	0 FR 0 0
1/22/22 Playoff Tot  Monty Rice Date 11/27/22 Totals  Jeffery Sim Date 11/1/20	e (LB) Opp Cin  mmons (DT Opp @Cin	0-1 W-L L 0-1	G/S 1/0 G/S DT	Tackle 0 0 Tackle 4	0.5  Sack 0.0 0.0  Sack 0.0	0   Int   0   Int   0	0 FF 0 0	<b>FR</b> 0 <b>0 FR</b> 0
1/22/22 Playoff Tot  Monty Rice Date 11/27/22 Totals  Jeffery Sim Date 11/1/20 11/27/22	als  (LB) Opp Cin  nmons (DT Opp	0-1  W-L  L 0-1  W-L  L L	G/S 1/0 G/S DT DT	2 Tackle 0 0 Tackle 4 6	0.5  Sack 0.0 0.0  Sack 0.0 0.0	0   Int   0   0   Int   0   0   0	0 FF 0 0 FF 0	0 FR 0 0
1/22/22 Playoff Tot  Monty Rice Date 11/27/22 Totals  Jeffery Sim Date 11/1/20 11/27/22 Totals	e (LB) Opp Cin  mmons (DT Opp @Cin	0-1 W-L L 0-1	G/S 1/0 G/S DT	Tackle 0 0 Tackle 4	0.5  Sack 0.0 0.0  Sack 0.0	0   Int   0   Int   0	0 FF 0 0	<b>FR</b> 0 <b>0 FR</b> 0
1/22/22 Playoff Tot  Monty Rice Date 11/27/22 Totals  Jeffery Sim Date 11/1/20 11/27/22 Totals Playoffs	e (LB) Opp Cin  mmons (DT Opp @Cin Cin	0-1  W-L  0-1  0-1  0-2	G/S 1/0  G/S  DT  DT  2/2	7 Tackle 0 0 1 1 1 1 1 1 1 1 1 1 1 1 1 1 1 1 1	Sack 0.0 0.0 Sack 0.0 0.0 0.0	Int   0   0	<b>FF</b> 0 0 0 0 0	FR 0 0 0 0 0 0 0 0 0 0 0 0 0 0 0 0 0 0 0
1/22/22 Playoff Tot  Monty Rice Date 11/27/22 Totals  Jeffery Sim Date 11/1/20 11/27/22 Totals Playoffs 1/22/22	e (LB) Opp Cin  nmons (DT Opp @Cin Cin Cin	0-1  W-L  0-1  0-1  U 0-1  L  L  0-2	G/S 1/0  G/S  DT  DT  2/2  DT	7 Tackle 0 0 1 4 6 10 8	Sack 0.0 0.0 Sack 0.0 0.0 3.0	Int   0   0	<b>FF</b> 0 0 0 0 0 0	FR 0 0 0 0 0 0 0
1/22/22 Playoff Tot  Monty Rice Date 11/27/22 Totals  Jeffery Sim Date 11/1/20 11/27/22 Totals Playoffs	e (LB) Opp Cin  nmons (DT Opp @Cin Cin Cin	0-1  W-L  0-1  0-1  0-2	G/S 1/0  G/S  DT  DT  2/2	7 Tackle 0 0 1 1 1 1 1 1 1 1 1 1 1 1 1 1 1 1 1	Sack 0.0 0.0 Sack 0.0 0.0 0.0	Int   0   0	<b>FF</b> 0 0 0 0 0	FR 0 0 0 0 0 0 0 0 0 0 0 0 0 0 0 0 0 0 0
1/22/22 Playoff Tot  Monty Rice Date 11/27/22 Totals  Jeffery Sim Date 11/1/20 11/27/22 Totals Playoffs 1/22/22 Playoff Tot	als  a(LB) Opp Cin  mmons (DT Opp @Cin Cin Cin Cin	0-1  W-L  0-1  0-1  U 0-1  L  L  0-2	G/S 1/0  G/S  DT  DT  2/2  DT	7 Tackle 0 0 1 4 6 10 8	Sack 0.0 0.0 Sack 0.0 0.0 3.0	Int   0   0	<b>FF</b> 0 0 0 0 0 0	FR 0 0 0 0 0 0 0
1/22/22 Playoff Tot  Monty Rice Date 11/27/22 Totals  Jeffery Sim Date 11/1/20 11/27/22 Totals Playoffs 1/22/22 Playoff Tot  Teair Tart	als  a (LB) Opp Cin  mmons (DT Opp @Cin Cin Cin Cin als	0-1  W-L  0-1  0-1  L  0-2  L  0-1	G/S 1/0  G/S  DT  DT  2/2  DT  1/1	Tackle 0 0 Tackle 4 6 10 8 8	Sack 0.0 0.0 Sack 0.0 0.0 3.0 3.0	Int   0   0	FF	FR 0 0 0 0 0 0 0
1/22/22 Playoff Tot  Monty Rice Date 11/27/22 Totals  Jeffery Sim Date 11/1/20 11/27/22 Totals Playoffs 1/22/22 Playoff Tot  Teair Tart ( Date	als  a (LB) Opp Cin  mmons (DT Opp @Cin Cin Cin Cin Als (DT) Opp	0-1  W-L  0-1  0-1  L  0-2  L  0-1	G/S 1/0  G/S  DT  DT  2/2  DT  1/1  G/S	Tackle 0 0 Tackle 4 6 10 8 8 Tackle	Sack 0.0 0.0 Sack 0.0 0.0 3.0 3.0 Sack	Int   0   0	FF	FR 0 0 0 0 0 0 FR
1/22/22 Playoff Tot  Monty Rice Date 11/27/22 Totals  Jeffery Sim Date 11/1/20 11/27/22 Totals Playoffs 1/22/22 Playoff Tot  Teair Tart ( Date 11/27/22	als  a (LB) Opp Cin  mmons (DT Opp @Cin Cin Cin Cin als	0-1  W-L  0-1  0-1  U 0-1  W-L  0-2  L 0-1  W-L	G/S 1/0  G/S  DT  DT  2/2  DT  1/1  G/S  NT	Tackle 0 0 Tackle 4 6 10 8 8 Tackle	Sack 0.0 0.0 Sack 0.0 0.0 3.0 3.0 Sack 0.0	Int   0   0   0   0   0   0     Int   0   0   0     Int   0   0   0   0   0   0   0   0   0	FF	FR 0 0 0 0 0 0 FR 0 0 0 0 0 0 0 0 0 0 0
1/22/22 Playoff Tot  Monty Rice Date 11/27/22 Totals  Jeffery Sim Date 11/1/20 11/27/22 Totals Playoffs 1/22/22 Playoff Tot  Teair Tart ( Date	als  a (LB) Opp Cin  mmons (DT Opp @Cin Cin Cin Cin Als (DT) Opp	0-1  W-L  0-1  0-1  L  0-2  L  0-1	G/S 1/0  G/S  DT  DT  2/2  DT  1/1  G/S	Tackle 0 0 Tackle 4 6 10 8 8 Tackle	Sack 0.0 0.0 Sack 0.0 0.0 3.0 3.0 Sack	Int   0   0	FF	FR 0 0 0 0 0 0 FR
1/22/22 Playoff Tot  Monty Rice Date 11/27/22 Totals  Jeffery Sim Date 11/1/20 11/27/22 Totals Playoffs 1/22/22 Playoff Tot  Teair Tart ( Date 11/27/22 Totals	c (LB) Opp Cin  mmons (DT Opp @Cin Cin Cin  Cin  Cin  Cin  Cin  Cin	0-1  W-L  0-1  0-1  U 0-1  W-L  0-2  L 0-1  W-L	G/S 1/0  G/S  DT  DT  2/2  DT  1/1  G/S  NT	Tackle 0 0 Tackle 4 6 10 8 8 Tackle	Sack 0.0 0.0 Sack 0.0 0.0 3.0 3.0 Sack 0.0	Int   0   0   0   0   0   0     Int   0   0   0     Int   0   0   0   0   0   0   0   0   0	FF	FR 0 0 0 0 0 0 FR 0 0 0 0 0 0 0 0 0 0 0
1/22/22 Playoff Tot  Monty Rice Date 11/27/22 Totals  Jeffery Sim Date 11/1/20 11/27/22 Totals Playoffs 1/22/22 Playoff Tot  Teair Tart ( Date 11/27/22 Totals  Kindle Vild	als  a (LB) Opp Cin  mmons (DT Opp @Cin Cin  Cin  Cin  Cin  als  (DT) Opp Cin  Oor (CB)	0-1  W-L  0-1  1)  W-L  0-2  L  0-1  W-L  0-1	G/S 1/0  G/S DT DT 2/2  DT 1/1  G/S  NT 1/1	Tackle 0 0 Tackle 4 6 10 8 8 Tackle 1 1	Sack 0.0 0.0 Sack 0.0 0.0 3.0 3.0 Sack 0.0 0.0	Int   0   0	FF	FR 0 0 0 0 0 FR 0 0 0 0 0 0 0 0 0 0 0 0
Monty Rice Date 11/27/22 Totals  Jeffery Sim Date 11/1/20 11/27/22 Totals Playoffs 1/22/22 Playoff Tot Teair Tart ( Date 11/27/22 Totals  Kindle Vild Date	als  a (LB) Opp Cin  mmons (DT Opp @Cin Cin  Cin  Cin  Cin  als  (DT) Opp Cin  Opp Opp	W-L    U	G/S 1/0  G/S DT DT 2/2  DT 1/1  G/S  NT 1/1  G/S	Tackle 0 0 Tackle 4 6 10 8 8 Tackle 1 1 Tackle	Sack 0.0 0.0 Sack 0.0 0.0 3.0 3.0 Sack 0.0 0.0 Sack Sack	Int   0   0   0   0     Int   0   0     Int   0   0     Int   0   0     Int   1   Int   Int   1   Int   In	FF	FR 0 0 0 0 0 FR 0 0 0 FR 0 0 0 FR 0 0 0 0
1/22/22 Playoff Tot  Monty Rice Date 11/27/22 Totals  Jeffery Sim Date 11/1/20 11/27/22 Totals Playoffs 1/22/22 Playoff Tot  Teair Tart ( Date 11/27/22 Totals  Kindle Vild Date 9/19/21	als  a (LB) Opp Cin  mmons (DT Opp @Cin Cin  Cin  Cin  Cin  als  (DT) Opp Cin  Oor (CB)	W-L L 0-1  W-L L 0-1  W-L V W-L V W-L	G/S 1/0  G/S DT DT 2/2  DT 1/1  G/S NT 1/1  G/S CB	Tackle 0 0 Tackle 4 6 10 8 8 Tackle 1 1 Tackle	Sack 0.0 0.0 Sack 0.0 0.0 3.0 3.0 Sack 0.0 0.0 Sack 0.0 0.0	Int   0   0   0	FF	FR 0 0 0 0 0 FR 0 0 0 0 FR 0 0 0 0 0 0 0
Monty Rice Date 11/27/22 Totals  Jeffery Sim Date 11/1/20 11/27/22 Totals Playoffs 1/22/22 Playoff Tot Teair Tart ( Date 11/27/22 Totals  Kindle Vild Date	als  a (LB) Opp Cin  mmons (DT Opp @Cin Cin  Cin  Cin  Cin  als  (DT) Opp Cin  Opp Opp	W-L    U	G/S 1/0  G/S DT DT 2/2  DT 1/1  G/S  NT 1/1  G/S	Tackle 0 0 Tackle 4 6 10 8 8 Tackle 1 1 Tackle	Sack 0.0 0.0 Sack 0.0 0.0 3.0 3.0 Sack 0.0 0.0 Sack Sack	Int   0   0   0   0     Int   0   0     Int   0   0     Int   0   0     Int   1   Int   Int   1   Int   In	FF	FR 0 0 0 0 0 FR 0 0 0 0 FR 7 0 0 0 0 0 0 0 0 0 0 0 0 0 0 0 0 0 0
1/22/22 Playoff Tot  Monty Rice Date 11/27/22 Totals  Jeffery Sim Date 11/1/20 11/27/22 Totals Playoffs 1/22/22 Playoff Tot  Teair Tart ( Date 11/27/22 Totals  Kindle Vild Date 9/19/21 Totals	c (LB) Opp Cin  mmons (DT Opp @Cin Cin  Cin als (DT) Opp Cin  Opp Cin  Cin	W-L L 0-1  W-L L 0-1  W-L V 1-0	G/S 1/0  G/S DT DT 2/2  DT 1/1  G/S NT 1/1  G/S CB	Tackle 0 0 Tackle 4 6 10 8 8 Tackle 1 1 Tackle	Sack 0.0 0.0 Sack 0.0 0.0 3.0 3.0 Sack 0.0 0.0 Sack 0.0 0.0	Int   0   0   0	FF	FR 0 0 0 0 0 FR 0 0 0 0 FR 0 0 0 0 0 0 0
1/22/22 Playoff Tot  Monty Rice Date 11/27/22 Totals  Jeffery Sim Date 11/1/20 11/27/22 Totals Playoffs 1/22/22 Playoff Tot  Teair Tart ( Date 11/27/22 Totals  Kindle Vild Date 9/19/21 Totals  Rashad We	als  a (LB) Opp Cin  mmons (DT Opp @Cin Cin  Cin  als  (DT) Opp Cin  or (CB) Opp Cin	W-L L 0-1 W-L L 0-1 W-L V 1-0	G/S 1/0  G/S DT DT 2/2  DT 1/1  G/S NT 1/1  G/S CB 1/1	Tackle 0 0 Tackle 4 6 10 8 8 Tackle 1 1 Tackle 4 4	Sack 0.0 0.0 Sack 0.0 0.0 3.0 3.0 Sack 0.0 0.0 Sack 0.0 0.0	Int   0   0	FF	FR 0 0 0 0 FR 0 0 0 0 0 0 0 0 0 0 0 0 0
1/22/22 Playoff Tot  Monty Rice Date 11/27/22 Totals  Jeffery Sim Date 11/1/20 11/27/22 Totals Playoffs 1/22/22 Playoff Tot  Teair Tart ( Date 11/27/22 Totals  Kindle Vild Date 9/19/21 Totals  Rashad We Date	als  a(LB) Opp Cin  mmons (DT Opp @Cin Cin  Cin  als  (DT) Opp Cin  or (CB) Opp Cin  eaver (OLB Opp	W-L    W-L   C	G/S 1/0  G/S DT DT 2/2  DT 1/1  G/S NT 1/1  G/S CB	Tackle   0   0	Sack 0.0 0.0 Sack 0.0 0.0 3.0 3.0 Sack 0.0 0.0 Sack 0.0 0.0 Sack 0.0 Sack	Int   0   0	FF	FR 0 0 0 0 FR 0 0 0 FR 0 0 0 FR
1/22/22 Playoff Tot  Monty Rice Date 11/27/22 Totals  Jeffery Sim Date 11/1/20 11/27/22 Totals Playoffs 1/22/22 Playoff Tot  Teair Tart ( Date 11/27/22 Totals  Kindle Vild Date 9/19/21 Totals  Rashad We Date 11/27/22	als  a (LB) Opp Cin  mmons (DT Opp @Cin Cin  Cin  als  (DT) Opp Cin  or (CB) Opp Cin	W-L L 0-1 W-L L 0-1 W-L U-1 0-1 W-L U-1 U-1 W-L U-1	G/S 1/0  G/S DT DT 2/2  DT 1/1  G/S  NT 1/1  G/S CB 1/1  G/S	Tackle 0 0 Tackle 4 6 10 8 8 Tackle 1 1 Tackle 4 4 Tackle 3	Sack 0.0 0.0 Sack 0.0 0.0 3.0 3.0 Sack 0.0 0.0 Sack 0.0 Sack 0.0 Sack 0.0 0.0	Int   0   0   0     Int   Int   0     Int   Int   0     Int   Int   0     Int   Int	FF	FR 0 0 0 0
1/22/22 Playoff Tot  Monty Rice Date 11/27/22 Totals  Jeffery Sim Date 11/1/20 11/27/22 Totals Playoffs 1/22/22 Playoff Tot  Teair Tart ( Date 11/27/22 Totals  Kindle Vild Date 9/19/21 Totals  Rashad We Date	als  a(LB) Opp Cin  mmons (DT Opp @Cin Cin  Cin  als  (DT) Opp Cin  or (CB) Opp Cin  eaver (OLB Opp	W-L    W-L   C	G/S 1/0  G/S DT DT 2/2  DT 1/1  G/S NT 1/1  G/S CB 1/1	Tackle   0   0	Sack 0.0 0.0 Sack 0.0 0.0 3.0 3.0 Sack 0.0 0.0 Sack 0.0 0.0 Sack 0.0 Sack	Int   0   0	FF	FR 0 0 0 0 FR 0 0 0 FR 0 0 0 FR



#### **REGULAR TITANS LINEUP**

#### **OFFENSIVE STARTERS**

VR 16-<u>Treylon Burks</u> (6-2, 225, 2nd Year/2nd with Titans, Arkansas) - The 18th overall pick in 2022 tied for third on the team in receiving yards (444) and tied for third in receptions (33) as a rookie. In three years at Arkansas (2019-21), he became the sixth all-time leading receiver in school history (146 receptions for 2,399 yards) and tied for the fifth-most touchdown catches in school annals (18).

	G	GS	Rec	Yds	Avg	Lg	TD
2023	3	3	6	99	16.5	70	0
Career	14	9	39	543	13.9	70	1

TE 88-Trevon Wesco (6-3, 267, 5th year/1st with Titans, West Virginia) - A fourth-round pick in 2019, Wesco began his career with three years at the New York Jets (2019-21) and one season with the Bears (2022) before joining the Titans as an unrestricted free agent in 2023.

	G	GS	Rec	Yds	Avg	Lg	TD
2023	3	2	0	0	-	0	0
Career	57	15	8	113	14.1	32	0

LT 71-Andre Dillard (6-5, 315, 5th Year/1st with Titans, Washington State) -The 22nd overall pick in 2019 spent four years in Philadelphia before signing with the Titans in 2023. He appeared in 43 games with nine starts for the Eagles.

2023 G/GS: 3/3, Career G/GS: 46/12

- LG 77-Peter Skoronski (6-4, 313, Rookie, Northwestern) The 11th overall pick did not miss a game or a start in his three seasons at Northwestern, appearing in 33 contests at left tackle. In his third year, he became the first unanimous first-team All-American in Northwestern history.
  2023 & Career G/GS: 1/1
- C 55-<u>Aaron Brewer</u> (6-1, 295, 4th Year/4th with Titans, Texas State) The former undrafted free agent emerged as a full-time starter in 2022 at left guard before shifting to center for 2023. He started 23 games from 2020-22. 2023 G/GS: 3/3, Career G/GS: 44/26
- RG 60-<u>Daniel Brunskill</u> (6-5, 300, 5th Year/1st with Titans, San Diego St.) After entering the NFL as a rookie free agent in 2017, he spent two years with
  Atlanta before joining the 49ers in 2019. He started 42 total games at four
  different positions before arriving in Tennessee.
  2023 G/GS: 3/3. Career G/GS: 64/45
- RT 66-Chris Hubbard (6-4, 295, 10th Year/1st with Titans, Alabama-Birmingham) Before signing with the Titans at the start of training camp in 2023, he was with the Steelers from 2013-17 and with the Browns from 2018-22. He appeared in 85 career games with 49 starts in that time period. 2023: 3/3, Career G/GS: 88/52
- TE 85-<u>Chig Okonkwo</u> (6-3, 238, 2nd Year/2nd with Titans, Maryland) The 2022 fourth-rounder set the franchise rookie tight end record with 450 receiving yards and tied for the third-best reception total (32) among Titans/Oilers rookie tight ends. At Maryland (2018-21), he had 77 catches for 717 yards and eight touchdowns.

	G	GS	Rec	Yds	Avg	Lg	TD
2023	3	3	7	42	6.0	20	0
Career	20	11	39	492	12.6	48	3

WR 10-<u>DeAndre Hopkins</u> (6-1, 212, 11th Year/1st with Titans, Clemson) - A first-round pick in 2013, the five-time Pro Bowler played in Houston from 2013-19 and in Arizona from 2020-22. During his first 10 seasons, he led the NFL in receptions (853) and was second in receiving yards (11,298).

	G	GS	Rec	Yds	Avg	Lg	TD
2023	3	3	14	153	10.9	26	0
Career	148	148	867 1	11.451	13.2	76t	71

QB 17-Ryan Tannehill (6-4, 217, 12th Year/5th with Titans, Texas A&M) - Acquired via trade from Miami in 2019, he led the Titans to three consecutive playoff appearances and two division titles in his first three seasons. From the time he took over as the Titans' starter in 2019 through 2022, his 100.7 passer rating ranked fourth in the NFL.

	G	GS	Att	Cmp	Pct	Yds	TD	Int	Lg	Sk	Rate
2023	3	3	83	49	59.0	548	1	3	70	13	67.7
Career	148	146	4,617	2,963	64.2	33,813	213	111	91t	396	91.4

RB 22-<u>Derrick Henry</u> (6-3, 247, 8th Year/8th with Titans, Alabama) - The former Heisman winner, 2016 second-round pick and two-time NFL rushing champion (2019-20) finished second in the NFL in rushing in 2022 (1,538 yards). No NFL player had more rushing yards (8,335) or rushing touchdowns (78) from 2016 to 2022.

	G	GS	Att	Yds	Avg	Lg	TD	Rec	Yds	Avg	Lg	TD
2023	3	3	51	163	3.2	23	1	5	71	14.2	46	0
Career	105	74	1,801	8,498	4.7	99t	79	132	1,315	10.0	75t	3

#### **OFFENSIVE RESERVES**

RB 36-Julius Chestnut (5-11, 228, 2nd Year/2nd with Titans, Sacred Heart)
- The undrafted rookie appeared in six games as a rookie in 2022. During a four-year college career, he rushed for 3,467 yards and 29 touchdowns.

	G	GS	Att	Yds	Avg	Lg	TD	Rec	Yds	Avg	Lg	TD
2023	3	0	0	0	-	0	0	0	0	-	0	0
Career	9	0	9	12	1.3	5	0	3	41	13.7	33	0

WR 12-Mason Kinsey (5-11, 200, 1st Year, Berry College) - Kinsey signed with the Titans in 2020 as a rookie free agent and then spent part of 2020 with the Patriots before rejoining the Titans in 2021. Through 2022, he appeared in three career games as a receiver and returner.

	G	GS	Rec	Yds	Avg	Lg	TD
2023	1	0	0	0	-	0	0
Career	4	0	1	3	3.0	3	0

- C/G 62-Corey Levin (6-4, 307, 5th Year/5th with Titans, Chattanooga) A sixth-round pick in 2017, Levin re-joined the Titans in 2021 after being claimed off waivers from the N.Y. Jets. He also spent time with the Broncos, Bears and Patriots. His 17 games played and three starts in 2022 were career highs. 2023 G/GS: 2/0, Career G/GS: 47/4
- WR 11-Chris Moore (6-1, 200, 8th Year/1st with Titans, Cincinnati) A fourth-round pick in 2016, Moore spent five seasons with the Ravens before playing with the Texans from 2021-22. He had a career-best 48 receptions and 548 yards in 2022.

	G	GS	Rec	Yds	Avg	Lg	TD
2023	3	0	3	90	30.0	49	0
Career	92	13	119	1,376	11.6	67t	8

- OL 67-Xavier Newman (6-2, 297, 1st Year/1st with Titans, Baylor) The 2022 undrafted free agent spent the majority of his rookie campaign on the practice squad. In college, he appeared in 47 games with 37 starts over five seasons, recording starts at left guard, right guard and center.

  2023 G/GS: 2/1, Career G/GS: 3/1
- OL 75-<u>Dillon Radunz</u> (6-6, 301, 3rd Year/3rd with Titans, North Dakota State)

   The 2021 second-round draft pick appeared in 23 games with five starts in his first two seasons, including four starts in 2022. He started 32 career games at left tackle in college.

  2023 G/GS: 2/1, Career G/GS: 25/6
- RB 32-Tyjae Spears (5-11, 195, Rookie, Tulane) The third-round pick appeared in 33 games with 20 starts at Tulane, totaling 2,910 yards and 31 touchdowns on 427 carries and adding 48 receptions for 564 yards and three scores. He ended his career as the school's all-time leader in yards per carry (6.8).

 G
 GS
 Att
 Yds
 Avg
 Lg
 TD
 Rec
 Yds
 Avg
 Lg
 TD

 '23/Career
 3
 0
 15
 82
 5.5
 17
 0
 7
 10
 1.4
 5
 0

WR 15-Nick Westbrook-Ikhine (6-2, 211, 4th Year/4th with Titans, Indiana) -The former undrafted free agent emerged as a regular on offense in 2021, and in 2022, he set a career high in games (17) and starts (13).

	G	GS	Rec	Yds	Avg	Lg	TD
2023	3	1	7	83	11.9	24	1
Career	50	22	73	989	13.5	63t	8

TE 81-Josh Whyle (6-7, 248, Rookie, Cincinnati) - The fifth-round pick appeared in 52 games with 20 starts over five seasons at Cincinnati, catching 88 passes for 1,062 yards. His 15 career touchdown grabs set the Bearcats' school record for a tight end.

	G	GS	Rec	Yds	Avg	Lg	TD
2023/Career	3	0	0	0	-	Ō	0

QB 7-Malik Willis (6-1, 219, 2nd Year/2nd with Titans, Liberty) - The 2022 third-rounder appeared in eight games with three starts as a rookie. In college, he spent three years at Liberty after transferring from Auburn, and during two seasons as Liberty's starter (2020-21), he led the FBS with 74 total passing (47) and rushing (27) touchdowns.

( 11 ) and radining (21 ) to admid time.											
	G	GS	Att	Cmp	Pct	Yds	TD	Int	Lg	Sk	Rate
2023	1	0	0	0	-	0	0	0	0	0	-
Career	9	3	61	31	50.8	276	0	3	48	10	42.8

#### **SPECIALISTS**

46-Morgan Cox (6-4, 233, 14th Year/3rd with Titans, Tennessee) - Cox earned his fifth Pro Bowl berth in 2022. He was signed as an unrestricted free agent in 2021 after playing his first 11 seasons in Baltimore, where he was selected to four Pro Bowls.

2023 G/GS: 3/0, Career G/GS: 202/0

#### **REGULAR TITANS LINEUP**

K 6-Nick Folk (6-1, 225, 16th Year/1st with Titans, Arizona) - Folk spent 15 previous seasons with Dallas (2007-09), New York Jets (2010-2016), Tampa Bay (2017) and New England (2019-22) before a 2023 trade sent him from the Patriots to the Titans. He holds the NFL record for consecutive field goals made (64) under 50 yards.

TennesseeTitans.com/Media

	G	FGM	FGA	Pct	Lg	XPM	XPA	Pts Pts	
2023	3	8	8	100.0	50	3	3	27	
Career	214	361	434	83.2	56	461	476	1,544	

4-Ryan Stonehouse (5-10, 193, 2nd Year/2nd with Titans, Colorado State) - The undrafted rookie was named second-team All-Pro in 2022 after setting the NFL record for gross punting average (53.1) as well as the record for rookie net punting average (44.0).

	G	Punt Yds	Avg	TB I	n20	Lg	Blk	NetAvg
2023	3	15 787	52.5	3	5	74	0	43.1
Career	20	105 5,566	53.0	12	35	74	0	43.9

#### **DEFENSIVE STARTERS**

DE 96-<u>Denico Autry</u> (6-5, 285, 10th Year/3rd with Titans, Mississippi State)
- Originally a rookie free agent with the Raiders in 2014, he played for the Raiders (2014-17) and Colts (2018-20) before joining the Titans in 2021. His 17 sacks from 2021-22 led the Titans, as did his eight sacks in 2022.

	GP	GS	Tackle	Sack	QBP	TFL	Int	PD	FF	FR	
2023	3	2	10	3.5	11	3	0	0	1	0	
Career	128	77	285	51.0	153	71	0	29	6	3	

NT 93-Teair Tart (6-2, 304, 4th Year/4th with Titans, Florida International) - Originally an undrafted free agent in 2020, his production increased in each of his first three seasons, including career highs with 16 starts, 34 tackles and 1.5 sacks in 2022.

	GP	GS	Tackle	Sack	QBP	TFL	Int	PD	FF	FR
2023	3	3	10	0.0	3	3	0	0	0	0
Career	37	30	65	1.5	30	11	1	7	0	1

DT 98-Jeffery Simmons (6-4, 305, 5th Year/5th with Titans, Mississippi State) - The 19th overall draft pick in 2019 appeared in 56 games with 54 starts in his first four seasons. From 2020-22, he led the team with 19 sacks, including 7.5 sacks in 2022. He earned Pro Bowl berths in 2021 and 2022.

	GP	GS	Tackle	Sack	QBP	TFL	Int	PD	FF	FR
2023	3	3	12	2.0	11	3	0	0	0	0
Career	59	57	208	23.0	146	29	0	19	2	3

OLB 49-Arden Key (6-5, 240, 6th Year/1st with Titans, Louisiana State) The former third-round pick signed in Tennessee in 2023 following stops in Oakland/Las Vegas (2018-20), San Francisco (2021) and Jacksonville (2022). He totaled 14 sacks in 71 career games before arriving in Tennessee.

	GP	GS	Tackle	Sack	QBP	TFL	Int	PD	FF	FR
2023	3	1	7	1.5	18	1	0	1	0	0
Career	74	14	105	15.5	136	19	0	6	0	1

LB 2-Azeez Al-Shaair (6-2, 228, 5th Year/1st with Titans, Florida Atlantic) -The former undrafted free agent signed with the Titans in 2023 after appearing in 56 games with 31 starts in four seasons with the 49ers (2019-22).

J	GP	GS	Tackle	Sack	QBP	TFL	Int	PD	FÉ	FR	
2023	3	3	23	1.0	2	2	0	0	0	0	
Career	59	34	214	3.0	11	13	2	7	2	3	

LB 50-Jack Gibbens (6-3, 242, 2nd Year/2nd with Titans, Minnesota) - The 2022 undrafted rookie appeared in four games with one start in 2022. In college, he posted 92 tackles in one season at Minnesota (2021) after playing four seasons at Abilene Christian (2017-20).

	GP	GS	Tackle	Sack	QBP	TFL	Int	PD	FF	FR	
2023	3	3	18	0.0	2	1	0	0	0	0	
Carpor	Q	5	15	0.0	2	1	1	1	Λ	Λ	

OLB 58-Harold Landry III (6-2, 252, 6th Year/6th with Titans, Boston College)

- The 41st overall draft pick in 2018 totaled a team-high 31 sacks from 201821. He started every game for the third consecutive season in 2021 and led the defense with a career-high 12 sacks, earning his first Pro Bowl berth. He missed the entire 2022 campaign while on injured reserve.

	GP	GS	Tackle	Sack	QBP	TFL	Int	PD	FF	FR
2023	3	2	6	1.0	7	1	0	0	0	0
Career	67	54	277	32.0	134	31	2	8	3	2

CB 0-Sean Murphy-Bunting (6-0, 195, 5th Year/1st with Titans, Central Michigan) - The 2019 second-rounder spent his first four seasons in Tampa Bay before signing with the Titans in 2023. In 53 career games with the Bucs, he notched 36 starts and six interceptions.

	GP	GS	Tackle	Sack	QBP	TFL	Int	PD	FF	FR
2023	3	3	17	0.0	0	0	0	3	2	1
Career	56	39	195	1.0	7	6	6	24	6	2

21-Roger McCreary (5-11, 190, 2nd Year/2nd with Titans, Auburn) - The 2022 second-rounder started all 17 games as a rookie and ranked third on the team with 85 tackles. He was a two-year starter at Auburn, where he compiled six interceptions and 35 passes defensed in 42 games (23 starts).

	GP	GS	Tackle	Sack	QBP	TFL	Int	PD	FF	FR
2023	3	1	16	1.0	2	2	0	0	0	0
Career	20	18	101	1.0	3	4	1	8	0	0

31-<u>Kevin Byard</u> (5-11, 212, 8th Year/8th with Titans, Middle Tennessee State) - The 2016 third-round pick appeared in all 114 games with 105 starts during his first seven seasons. He ranked second in the NFL from 2017-22 with 27 total interceptions. In 2022, the two-time Pro Bowler led the defense in tackles (106) and interceptions (four) for the second consecutive season.

	GP	GS	Tackle	Sack	QBP	TFL	Int	PD	FF	FR
2023	3	3	22	0.0	0	0	0	0	0	0
Career	117	108	664	4.0	17	13	27	68	3	3

S 37-Amani Hooker (5-11, 210, 5th Year/5th with Titans, Iowa) - The 2019 fourth-round pick played in 53 games with 24 starts in his first four seasons. His six total interceptions from 2020-22 ranked second on the team. Injuries limited him to nine games in 2022.

	GP	GS	Tackle	Sack	QBP	TFL	Int	PD	FF	FR
2023	2	2	15	0.0	1	1	1	2	0	0
Career	55	26	180	0.0	5	4	7	17	2	1

CB 26-Kristian Fulton (5-11, 197, 4th Year/4th with Titans, Louisiana State)
- The 2020 second-rounder appeared in 30 games with 26 starts over his first three seasons, totaling four interceptions and 20 passes defensed. He produced 48 tackles and one interception in 2022.

	GP	GS	Tackle	Sack	QBP	TFL	Int	PD	FF	FR
2023	2	2	11	0.0	0	1	0	0	0	0
Career	32	28	115	1.0	1	5	4	20	1	1

#### **DEFENSIVE RESERVES**

CB 23-Tre Avery (5-11, 181, 2nd Year/2nd with Titans, Rutgers) - The undrafted rookie appeared in 14 games with three starts in 2022 and led the team with nine passes defensed. At Rutgers, he played 35 games with 22 starts and totaled four career interceptions.

	GP	GS	Tackle	Sack	QBP	TFL	Int	PD	FF	FR
2023	2	0	8	0.0	0	1	0	1	0	0
Career	16	3	31	0.0	0	2	0	10	0	0

S 44-Mike Brown (6-1, 215, 1st Year/1st with Titans, Miami (OH)) - The former undrafted free agent joined the Titans in the final week of 2022. He spent time as a rookie with Minnesota, Green Bay and Cleveland.

	GP	GS	Tackle	Sack	QBP	TFL	Int	PD	FF	FR
2023	3	0	0	0.0	0	0	0	1	0	0
Career	6	0	0	0.0	0	0	0	1	0	0

OLB 51-<u>Trevis Gipson</u> (6-4, 263, 4th Year/1st with Titans, Tulsa) - Gipson was signed as a free agent prior to the 2023 season after spending the first three seasons of his career in Chicago, where he totaled 10 sacks in 40 games.

	GP	GS	Tackle	Sack	QBP	TFL	Int	PD	FF	FR
2023	1	0	0	0.0	1	0	0	0	0	0
Career	41	19	72	10.0	54	11	Ω	5	5	1

DL 90-Naquan Jones (6-3, 313, 3rd Year/3rd with Titans, Michigan State) -As an undrafted rookie in 2021, he recorded five starts and 2.5 sacks in 13 games. He followed that with one sack in 11 games (one start) in 2022.

	GP	GS	Tackle	Sack	QBP	TFL	Int	PD	FF	FR
2023	3	0	3	0.0	3	0	0	0	0	0
Career	27	6	48	3.5	10	6	0	2	0	0

DB 24-Elijah Molden (5-10, 192, 3rd Year/3rd with Titans, Washington) - The third-round draft pick (100th overall) appeared in 16 games as a rookie in 2021, including seven starts in sub-packages. He was limited to two games and one start in 2022 due to two separate stints on injured reserve.

	GP	GS	Tackle	Sack	QBP	TFL	Int	PD	FF	FR	
2023	3	1	16	0.0	0	1	0	1	0	0	
Career	21	9	81	0.0	7	5	1	5	1	1	

LB 56-Monty Rice (6-0, 233, 2nd Year/2nd with Titans, Georgia) - The Huntsville, Ala., native was selected in the third round of the 2021 NFL Draft after four seasons at Georgia (2017-20). In 2022, he appeared in 13 games with six starts, and his 63 tackles ranked fourth on the team.

	GP	GS	Tackle	Sack	QBP	TFL	Int	PD	FF	FR	
2023	3	0	0	0.0	0	0	0	0	0	0	
Career	26	10	93	0.0	3	4	0	2	0	0	

OLB 99-Rashad Weaver (6-4, 259, 3rd Year/3rd with Titans, Pittsburgh) - The fourth-round pick recovered from a season-ending injury in 2021 to appear in 16 games in 2022, when his 5.5 sacks ranked fourth on the team.

Ü	GP	GS	Tackle	Sack	QBP	TFL	Int	PD	FF	FR
2023	3	0	3	0.0	1	0	0	0	0	0
Career	21	4	32	5.5	40	7	0	6	2	1



#### LAST WEEK VS. THE BROWNS

#### Week 3: Titans 3, Browns 27 Sunday, Sept. 24, 2023 • 1:00 p.m. ET • Cleveland Browns Stadium



In Week 3 of the 2023 season, the Titans traveled to Cleveland to face the Browns and fell by a score of 27-3.

Cleveland got on the board first on their opening drive with a 48-yard field goal by K **Dustin Hopkins.** 

After both teams traded punts, CB Sean Murphy-Bunting stripped WR Elijah Moore and recovered the fumble at the Cleveland 17-yard line. But the offense was forced to settle for a 44-yard field goal by K Nick Folk to tie the game at 3-3 to open the

The Browns reclaimed the lead on the following drive. QB DeShaun Watson found RB Jerome Ford for the 19-yard touchdown. The Titans were called for pass interference twice on the drive which put the Browns at the Tennessee 30-yard line.

Cleveland extended its lead on their next drive with a 52-yard field goal from Hopkins to make it 13-3 with one minute remaining in the first half. QB Ryan Tannehill drove the team down to the Cleveland 11-yard line with the help of two big receptions, a 26-yard completion to WR DeAndre Hopkins and a 33-yard completion to WR Chris Moore. But the scoring drive was thwarted as Tannehill was sacked on third-and-10 as time ran

The Browns then moved ahead 20-3 midway through the third quarter with a 11-play, 85-yard drive that culminated in a three-yard rushing touchdown by Ford.

Tennessee was unable to get anything going on offense as they punted on backto-back possessions. The Browns scored a final time with 6:51 left in the game when Watson found WR Amari Cooper for a 43-yard touchdown.

The deficit proved too large for the Titans to overcome as Tennessee fell on the road

SCORING						
	1	2	3	4	Final	
Tennessee	0	3	0	0	3	
Cleveland	3	10	7	7	27	

IEAM	SCORING PLAY	IIIVIE	
Browns	D.Hopkins 48 yd. Field Goal	1-7:49	
Titans	N.Folk 44-yd. Field Goal	2-14:14	
Browns	J.Ford 19 yd. pass from D.Watson (D.Hopkins kick)	2-9:39	
Browns	D.Hopkins 52 yd. Field Goal	2-1:00	
Browns	J.Ford 3-yd. run (D.Hopkins kick)	3-5:49	
Browns	A.Cooper 43 yd. pass from D.Watson (D.Hopkins kick)	4-6:51	

Missed FGs: None Attendance: 67,919 Time of Game: 2:48

Weather: 68°, Sun/Clouds, Wind NE 5 mph

Referee: Craig Wrolstad

**CLICK TO WATCH HIGHLIGHTS** 



#### **TEAM STATISTICS**

	Titans	Browns
TOTAL FIRST DOWNS	6	23
THIRD DOWN EFFICIENCY	2-12-16.7% 6	6-13-46.2%
FOURTH DOWN EFFICIENCY	1-1-100.0%	I-1-100.0%
TOTAL NET YARDS	94	341
Plays - Avg.	45-2.1	67-5.1
NET YARDS RUSHING	26	78
Rushes - Avg.	15-1.7	31-2.5
NET YARDS PASSING	68	263
Sacks - Yards Lost	5-36	3-26
PASS ATT-COMP-INT	25-13-0	33-27-0
PUNTS - Avg.	7-53.4	3-46.3
Net Punting Average	46.1	42.0
PUNT RETURNS - Yards	1-13	2-11
KICKOFF RETURNS - Yards	1-21	1-26
INTERCEPTIONS - Yards	0-0	0-0
PENALTIES Number and Yards	8-80	5-46
FUMBLES Number and Lost	1-0	3-1
TOUCHDOWNS	0	3
EXTRA POINTS Made-Attempts	0-0	3-3
RED ZONE EFFICIENCY	0-2-0%	2-2-100%
GOAL TO GO EFFICIENCY	0-0-0%	1-1-100%
SAFETIES	0	0
GIVEAWAYS	0	1
TAKEAWAYS	1	0
TIME OF POSSESSION	21:31	38:29

	TITA	NS:	STARTERS				BRC	NWC	S STARTERS			
ı	OFF	ENS	Ε	DEFE	INSE		OFF	ENS	E	DEFE	NSE	
ı	WR	10	D.Hopkins	OLB	49	A.Key	WR	2	A.Cooper	DE	95	M.Garrett
1	WR	16	T. Burks	DT	98	J.Simmons	LT	71	J.Wills	DT	96	J.Elliott
1	LT	71	A.Dillard	DT	93	T.Tart	LG	75	J.Bitonio	DT	94	D.Tomlinson
ı	LG	75	D.Radunz	DT	95	K.Peko	С	55	E.Pocic	DE	99	Z.Smith
1	С	55	A.Brewer	LB	57	L.Gifford	RG	77	W.Teller	LB	6	J.OwusuKoramoah
1	RG	60	D.Brunskill	LB	2	A.Al-Shaair	RT	79	D.Jones	LB	5	A.Walker
ı	RT	66	C.Hubbard	LB	50	J.Gibbens	TE	85	D.Njoku	LB	44	S.Takitaki
1	TE	85	C.Okonkwo	S	37	A.Hooker	TE	88	H.Bryant	CB	21	D.Ward
1	TE	88	T.Wesco	CB	26	K.Fulton	WR	11	D.Peoples-Jones	S	22	G.Delpit
ı	QB	17	R.Tannehill	CB	0	S.Murphy-Bunting	QB	4	D.Watson	S	1	J.Thornhill
1	RB	22	D.Henry	S	31	K.Byard	RB	34	J.Ford	CB	23	M.Emerson

RB 22 D.Her		S 3		viurpny Byard	-Bunti	ng					
TITANS	INDIVI	DUAL S	TATIST	rics							
Rushing	Att	Yds	Avg	Lg	TD						
D.Henry	11	20	1.8	9	0						
T.Spears	4	6	1.5	5	0						
Total	15	26	1.7	9	0						
Passing	Att Cm	p Yds	TD I	Lg IN	Rt						
R.Tannehill		3 104		33 0	62.8						
Total		3 104	-	33 0	62.8						
D i du	Ma	V-I-	A		TD						
Receiving	No_	Yds	Avg	Lg	_TD						
T.Spears	4	3	8.0	5	0						
D.Hopkins	3	48	16.0	26	0						
C.Okonkwo	3	7	2.3	6	0						
C.Moore	2	41	20.5	33	0						
T.Burks	1	5	5.0	5	0						
Total	13	104	8.0	33	0						
Interceptions	No	Yds	Avg	Lg	TD						
None											
Total	0	0	0.0	0	0						
Leading Tacklers (Press Box Totals)  A.Hooker 11-9-2; R.McCreary 10-5-5											
Sacks: A.Al-Shaair 1; D.Autry 1; R.McCreary 1; FF: .Autry 1; S.Murphy-Bunting 1 FR: S.Murphy-Bunting 1											

#### **BROWNS INDIVIDUAL STATISTICS**

Rushing	Att	Yds	Avg	Lg	TD
P.Strong	6	27	4.5	9	0
J.Ford	10	18	1.8	9	1
D.Watson	4	16	4.0	10	0
K.Hunt	5	13	2.6	5	0
H.Bryant	2	4	2.0	2	0
M.Goodwin	1	1	1.0	1	0
E.Moore	3	-1	-0.3	2	0
Total	31	78	2.5	10	1
Passing	Att Cr	np Yd	s TD	Lg IN	Rt
D.Watson	33	27 28	9 2	43 0	123.4
Total	33	27 28	9 2	43 0	123.4
Receiving	No	Yds	Avg	Lg	TD
E.Moore	9	49	5.4	14	0
A.Cooper	7	116	16.6	43	1
D.Njoku	4	20	5.0	7	0
D.Peoples-Jone	es 3	49	16.3	29	0
J.Ford	2	33	16.5	19	1
K.Hunt	2	22	11.0	13	0
Total	27	289	10.7	43	2
Interceptions	No	Yds	Avg	Lg	TD
None					
Total	0	0	0.0	0	0

#### Leading Tacklers (Press Box Totals)

M.Garrett 5-4-1; J.Owusu-Koramoah 5-3-2

Sacks: M.Garrett 3.5; A.Wright 1; O.Okoronkwo

FF: M.Garrett 1 FR: None

#### **NOTES FROM LAST WEEK'S GAME**

#### **TEAM NOTES**

- The Titans did not turn the ball over for the second consecutive game. They recorded one takeaway (fumble recovery by Sean Murphy-Bunting) to finish the game with a plus-one turnover ratio and improve their season turnover ratio to even.
- The Titans defense allowed 78 rushing yards on 31 attempts (2.5 avg.) against the Browns to mark the ninth consecutive game in which the Titans defense did not allow an opposing offense to reach 100 rushing yards. It is the longest active streak in the NFL. The Browns entered the contest with the NFL's top-ranked rushing offense, averaging 202.0 rushing yards per game.
- The defense notched its 19th consecutive game without yielding 100 or more rushing yards to an individual player on the opposing team.

#### ILB AZEEZ AL-SHAAIR

- Tied for third on the defense with nine total tackles, including a sack and two tackles for loss.
- Recorded his first sack of the season early in the first quarter, dropping Deshaun Watson for a two-yard loss. It was his third career sack.

#### **DL DENICO AUTRY**

- Totaled two tackles, one sack and a forced fumble.
- Credited with a forced fumble and a 16-yard sack of **Deshaun Watson** in the second guarter to increase his season total to a team-high 3.5 sacks and his career total to 51 sacks. He notched his sixth career forced fumble (second in 2023).
- Registered his third consecutive game with at least one sack, which tied for the second-longest such streak of his career.

#### **WR TREYLON BURKS**

- Caught one pass for five yards.
- Forced a 26-yard pass interference penalty in the second quarter.

#### LB CHANCE CAMPBELL

- Made his NFL debut.
- Totaled two tackles on defense and one tackle on special teams.

#### K NICK FOLK

- Made a 44-yard field goal in the second quarter to give him eight field goals in eight attempts in 2023.
- Improved his streak to 16 consecutive field goals made.

#### LB LUKE GIFFORD

- Recorded his first career start, opening the game at outside linebacker.
- Led the team with two special teams tackles.

#### **CB KRISTIAN FULTON**

Established a career high and tied for third on the defense with nine total tackles, including a tackle for loss.

#### **RB DERRICK HENRY**

- Rushed for 20 yards on 11 attempts.
- Needs 77 rushing yards (currently at 8,498 for his career) to pass Earl Campbell (8,574) for second place on the team's all-time rushing list. He trails only Campbell and Eddie George (10,009).
- Needs 156 scrimmage yards (currently at 9,813) to eclipse Chris Johnson's career total (9,968) for second place in franchise history behind only Eddie George (12,153).

#### **S AMANI HOOKER**

Led the team with 11 total tackles.



#### WR Deandre Hopkins

- Totaled a team-best 48 receiving yards on three receptions.
- Extended his streak to 148 consecutive games with a reception every game he has played since he entered the NFL. It is the longest active streak in the NFL.
- Caught a 26-yard pass from Ryan Tannehill in the second quarter to convert a third down.
- All three of his receptions resulted in first downs. Since he entered the NFL in 2013, he leads the league with 603 receptions for first downs.

#### **CB ROGER McCREARY**

- Finished second on the defense with 10 tackles, including a sack.
- Notched his first career sack by dropping Deshaun Watson for an eight-yard loss in the third quarter.

#### **WR CHRIS MOORE**

- Totaled 41 yards on a pair of receptions.
- Caught a 33-yard pass from Ryan Tannehill late in the second quarter to convert a fourth down.

#### **CB SEAN MURPHY-BUNTING**

- Totaled six tackles, one forced fumble and one fumble recovery.
- Forced wide receiver Elijah Moore to fumble and then recovered the ball to give the Titans possession at Cleveland's 17-yard line in the first quarter. The takeaway resulted in a field goal. Murphy-Bunting tallied his sixth career forced fumble (second of 2023) and his second career fumble recovery (first of 2023).

#### **RB TYJAE SPEARS**

- Recorded a team-high four receptions for three yards and added four rushing attempts for six yards.
- Registered his first career kickoff return for 21 yards.

#### P RYAN STONEHOUSE

- Punted seven times for a 53.4-yard gross average and a 46.1-yard net average. He tied his career high (three previous games) with four punts placed inside the 20.
- Tied his career long (Nov. 13, 2022 vs. Denver) with a 74-yard punt to flip the field in the fourth quarter.

#### **QB RYAN TANNEHILL**

- Completed 13 of 25 passes for 104 yards.
- During a two-minute drive near the end of the first half, he completed a 26-yard pass to DeAndre Hopkins to convert a third down and a 33-yard pass to Chris Moore to convert a fourth down.



#### **SELECT TITANS POSTGAME QUOTES**

SUNDAY, SEPT. 24, 2023

#### **HEAD COACH MIKE VRABEL**

#### How much is there credit to the Browns versus the play today?

That's a good football team. I give them credit. They were much much better than we were today. Coaching, playing, the whole bit. We contributed to that. There were some things obviously that we did that affected that, but they beat us today in every area.

#### What most went wrong, offensively?

We just weren't able to get into the drive. They pressured us and a lot of guys were on the line of scrimmage. It felt like we wanted to try to get into the line of scrimmage and get down hill. We wanted to try to protect and throw some shots and be able to hold up. We just weren't able to get into any kind of rhythm. Especially on the road in a road environment - a fantastic environment much like we talked about in New Orleans. Too many third-and-long opportunities. When we did have a drive and got down there, we didn't take advantage of it. We got the turnover and we weren't able to take advantage of the turnover. Then, to end the half, when we could have done something and got the ball in the second half. It's frustrating all the way around.

#### Did you consider doubling Browns DE Myles Garrett on the last play of the half?

Yeah, we considered doubling him a lot. When you're trying to score from the 12-yard line, it's hard if you don't get guys out down there at the red zone because of the space. That's a product of trying to score. I don't think the protection hangs up. You got guys in and then you're running the bodies out there in cover. I liked the call, we just need to execute better, which I'm sure we will.

#### How was what they were able to do upfront limiting to you in terms of play calling?

I think those things change. We just have to get some bodies on them. With the pressure, there is block pressure. I don't think we were able to make adjustments and understand this is how they're going to play us. It wasn't a shock coming in. We'll get back to work and figure out what we need to do and how we need to do it.

#### You tend to rely on the pass rush ...

Again, in every phase - you can start with me and go all the way down. Whether it's coaching, whether it's our pass rush, their pass rush, their O-line, their ability to hit some plays down the field, penalties, every category. It's going to be the same thing for each one. It's important for us to stick together. If you play like that in this league, if you coach like that in this league, you'll get your ass beat. Plain and simple. We'll be back. We'll get back to work. I know that it's disappointing, but that's what happens when you perform and coach like that.

#### You tend to hit that theme after losses. Does it resonate with the team?

You'd have to ask them that when you walk in there. Go ask there. What resonates is that we're going to compete just like we have for a lot of years. This isn't some kind of motivational speech, this is what happens in this league. We're going to have to come back. We're going to have a great week in practice, figure out who we have available, get back to work and figure out a way to win a game at home. Point out the things that we need to work on, get them fixed right away, and keep going. It's a long season, but we're focused on this week.

#### When the offense struggles like this, do you worry about it affecting the defense?

I think the defense needs to focus on the defense. We need to feed off each other. Certainly we have to play better on offense. We have to coach better. Our job on defense is to go out and play defense wherever they have the ball. A lot of opportunities to get off the field on third down and we weren't able to. You can make that narrative, but I don't think that of (Titans DT) Jeffrey Simmons or (Titans S) Kevin Byard or (Titans DE) Denico Autry or (Titans S) Amani Hooker. I think they're just going to play defense whenever

they have to go out there. That's their job.

### When it came to trying to get Titans RB Derrick Henry and Titans RB Tyjae Spears going, you talked about the pressure they were generating. Is that what you expected?

Sure. Absolutely. It was the whole thing. We're trying to get to the line of scrimmage, the snap count, the combination blocks. That was the goal. Whether we blocked them or it was miscommunication or a lot of different reasons. So that wasn't able to get going. Just too many long yard situations forces you into some difficult down and distances.

#### **QB RYAN TANNEHILL**

#### How tough was it being under fire today?

It's hard. It's hard to get anything going. They did a good job getting pressure in the pocket pretty much all day.

#### Was there anything that they showed you that was unexpected or was it the way you guys handled it or did not handle the game today?

We had a game plan coming in and we tried to help where we could. At the end of the day they did a good job executing their game plan.

#### How is the culture now from the momentum of last week to the current loss this week?

It's frustrating, obviously. Haven't been a part of a whole lot of games here that ended like that. Not the way we wanted to go out and play on any side of the ball. We gotta be better.

#### What was the thinking behind the play that ended the first half?

We were in a situation where the ball had to be in the end zone or out of bounds. It wasn't the play that we had called, but he got there pretty fast and he made the play.

#### Are the protection issues that you all have correctable?

We are going to do our best to keep working, keep improving and find a way to make it work. I think that is all you can do at this point. Keep working and keep finding ways that we can protect and get the ball.

#### How difficult is it when you're not taking advantage of plays on first and second down?

Yeah, it's brutal. You put yourself in third-and-long situations, especially with a front like that, it makes it tough. We knew that going into the game we wanted to be in third-and-shorter situations. You can say that every week, but especially with a team with a front like that, they are able to tee off up front and then sync a bunch of guys into coverage on third-and-long situations. You're in a tough situation.



#### **SELECT TITANS POSTGAME QUOTES**



#### **S KEVIN BYARD**

How would you evaluate the defense through the first three games? We say we want to be a good defense, but unless we stop hurting ourselves in these big plays or penalties that eventually turn into a big play, we cannot be a good defense until that happens. We have to continue to watch the tape, keep fighting, and keep battling.

When you guys were walking into the locker room after the game, Mike Vrabel said, 'it is a long season.' Is that the only way you can look at things after a loss like this?

Yeah, I mean, you just have to go back to the drawing board. It is very easy to get buried. Obviously, we know—I do not want to say the media and that, but they are going to say we suck. That is what we have to take on the chin. That is what it is in professional football. We have to continue to chop wood and find ways to get better. That is what we are going to do as leaders. Do not let anyone get too down on themselves. We are 1-2. We have not played any divisional games yet, so we have to keep fighting throughout the year.

After a loss like this, we will ask Vrabel what went wrong and he will say, 'We have to coach better, we have to play better.' How does that message resonate with you guys?

I mean it is true, in a way. As a player, I always look at myself in a way I have to try to find ways to make more plays. We always talk about winning these types of games. Our best players have to play well. Each week in the NFL is going to be different. I do not think anything that happened today should affect us next week against the Bengals.

#### RB DERRICK HENRY

#### How tough of a day was this from the start for you guys?

You never want to lose like that. All credit goes to them. They played their tails off and that is why they won. They executed in all three phases. They were the better team today. This is a big loss and we need to play better.

You guys knew what type of defense they had, but how much harder did it make it for you to be able to get into drives when you were constantly battling behind the sticks?

You cannot get anything going, you have edge rushers, guys who are coming fast off the ball to get the quarterback real quick. At the end of the day you have to be able to get into drives, put some plays together. Today, we were not able to do that and they were the better team.

Mike Vrabel talked about the need to coach better and play better, which is often his theme after a bad game. Does that still resonate with you guys?

That is always going to be the focus. That is all you can do. Tough loss, learn from it. You cannot go in the corner and cry about it. You have to be a man. We all have to hold each other accountable, be a team, play like a team and then let it translate on Sundays. It is all about improving and getting better.

#### S AMANI HOOKER

How much credit do you give to QB Deshaun Watson and how do you guys do a better job of keeping some of those big plays from happening?

Credit to Watson. He made plays. Early in the game, we weren't even letting things go over our heads. It was a little bit of play extension. He was able to break tackles in the backfield and then dump it off to the tight end or the flat player.

This is just one loss, but how do you keep this from being more than it is?

Just have to get back to the basics. Don't separate as a team. We're all a team. It's not that defense is one team and the offense is another team. We're all one and we're going to stick together. We got leaders on this team that have been here the last couple of years and we've been through the ups and downs. We'll regroup and we'll be better next week.

#### WR Deandre Hopkins

How tough are the third and longs when you're facing a defense like that in such a hostile environment?

Against a defense like that, third and long is not the predicament you want to be in.

How frustrating is it when you can't find that consistency on offense? We're competitors, so it's always frustrating to lose, especially when you feel like you can help your team win. So, frustration is always something that is at an all-time high when you lose. As it should be for anyone who has ever played a sport.

How important is it to stick together as a team and move on to next week?

Very important. We have a good Cincinnati team coming out here. No matter what their record says, they're still a tough team to beat and we have to put this behind us and go out.

You see 94 yards on offense, how does that make you guys feel?

We have to go back to the drawing boards and see how we can correct that. It's the NFL. You never know what can happen any week.

Do you feel there are any positives you guys can take away and build upon?

Oh, yeah. There's always positives you can build upon. Like I said, it's early in the season. Three games in and we're not where we want to be, but I feel like a lot of things that happened today can be corrected. Just have to build off of that.



#### TITANS ROSTER BREAKDOWN

#### The following is a breakdown of the 53-man roster as of Sept. 24, 2023:

ears in NFL (in	cluding 2022):
16th	1
14th	1
12th	1
11th	1
10th	2
8th	3
6th	2
5th	10
4th	6
3rd	5
2nd	8
1st	4
Rookie	9

#### By Age (roster as of Sept. 3; age as of season opener on Sept. 10):

or scusori openier	on ocpt.
20-24	23
25-28	19
29-32	7
33+	4

#### By Position:

OL	9
CB	6
WR	6
S	5
DL	5
ILB	5
OLB	5
TE	3
RB	3
Specialists	3
QB	3

#### By

/ Draft Round:	
First Round	6
Second Round	7
Third Round	6
Fourth Round	5
Fifth Round	3
Sixth Round	4
Seventh Round	1
Undrafted	21

#### First-Round Draft Picks:

OL Peter Skoronski (2023) WR Treylon Burks (2022) CB Caleb Farley (2021) \* T Andre Dillard (2019) DT Jeffery Simmons (2019) WR DeAndre Hopkins (2013) QB Ryan Tannehill (2012)

S Kevin Byard (2017, 2021)

#### **Pro Bowl Seasons:**

LS Morgan Cox (2015-16, 2019-20, 2022) K Nick Folk (2007) RB Derrick Henry (2019-20, 2022) DeAndre Hopkins (2015, 2017-DT Jeffery Simmons (2021-22) QB Ryan Tannehill (2019)

Drafted by the Titans: 22

New players in 2023: 23

Oldest player:

K Nick Folk (11/5/84)

Youngest player:

OL Peter Skoronski (7/31/01)

Tallest player:

TE Josh Whyle (6-7)

#### Shortest player:

DB Elijah Molden, P Ryan Stonehouse, CB Anthony Kendall (5-10)

\* Injured Reserve

\*\* PUP

#### States that produced the most current Titans (high school location):

Georgia - 8 (Kevin Byard, Chris Hubbard, Arden Key, Mason Kinsey, Corey Levin, Chig Okonkwo, Kindle Vildor, Malik Willis)

Florida - 6 (Azeez Al-Shaair, Derrick Henry, Anthony Kendall, Chris Moore, Rashad Weaver, Nick Westbrook-Ikhine)

Texas - 5 (Aaron Brewer, Jack Gibbens, Trevis Gipson, Xavier Newman, Ryan Tannehill)

#### Universities that produced the most current Titans:

Cincinnati - 2 (Chris Moore, Josh Whyle) Louisiana State - 2 (Kristian Fulton, Arden Key) Maryland - 2 (Jaelyn Duncan, Chig Okonkwo) Mississippi State - 2 (Denico Autry, Jeffery Simmons)

#### **NEW FACES IN 2023**

The following lists include executives, coaches and players who joined the Titans after the 2022 season ended. Players listed include only players on the 53-man roster.

#### General Manager and Assistant General Managers

Ran Carthon	General Manager
Chad Brinker	Assistant General Manager, Strategy
Anthony Robinson	Assistant General Manager, Personnel

#### Coaching Staff

Justin Hamilton	Defensive Quality Control Assistant Coach
Chris Harris	Defensive Passing Game Coordinator
Matt Jones	Offensive Line Assistant Coach
Anthony Levine	Special Teams Assistant Coach
Lo Locust	Defensive Quality Control Assistant Coach
Charles London	Offensive Passing Game Coordinator
Justin Outten	Run Game Coordinator
- 0 :	

Tom Quinn Special Teams Assistant Coach Haley Roberts Sports Performance Assistant

Luke Stocker Offensive Assistant

#### Veteran Players with Two or More Years of Experience

Azeez Al-Shaair	LB
Daniel Brunskill	OL
Andre Dillard	Τ
Nick Folk	K
Luke Gifford	LB
Trevis Gipson	OLE
DeAndre Hopkins	WR
Chris Hubbard	OL
Arden Key	OLE
Chris Moore	WR
Sean Murphy-Bunting	CB
Kyle Peko	DT
Kindle Vildor	CB
Trevon Wesco	TE

#### **Draft Picks (Round)**

Peter Skoronski (1)	OL
Will Levis (2)	QE
Tyjae Spears (3)	RB
Josh Whyle (5)	TE
Jaelyn Duncan (6)	OL
Colton Dowell (7)	WF

#### <u>Undrafted Rookies (R) and First-Year Free Agents (1)</u>

Matthew Jackson (R) Anthony Kendall (R) CB Caleb Murphy (R) OLB

As of Sept. 24, 2023



The 2023 Titans draft class: (top row, left to right) OL Peter Skoronski, TE Josh Whyle, OL Jaelyn Duncan, (bottom row, left to right) WR Colton Dowell, QB Will Levis, RB Tyjae Spears

#### **2023 SCHEDULE NOTES**

#### **SEASON NOTES**

- PLAYOFF OPPONENTS: The Titans have eight total games against seven playoff teams from last season. They play three division champions from 2022, including home games against Cincinnati (Oct. 1) and Jacksonville (Jan. 6 or 7) and visits to Tampa Bay (Nov. 12) and Jacksonville (Nov. 19). The four contests against 2022 wild card qualifiers include home dates with the Los Angeles Chargers (Sept. 17) and Seattle Seahawks (Dec. 24), a road game against Miami (Dec. 11), and a game in London against Baltimore (Oct. 15). The eight games against reigning playoff clubs are one more than the number the Titans had in 2022.
- NATIONAL TV APPEARANCES: The Titans are currently scheduled for three nationally-televised games. Their game in London against Baltimore (Oct. 15) will air on NFL Network. In primetime, they play at Pittsburgh on Thursday Night Football (Nov. 2 on Prime Video) and at Miami on Monday Night Football (Dec. 11 on ESPN).
- TV BREAKDOWN: Excluding their Week 18 matchup with the Jaguars, which has not yet been assigned a television broadcasting network, the Titans are currently scheduled for 10 contests on CBS, three games on FOX, and one game each on NFL Network, ESPN and Prime Video. Due to the NFL's flex scheduling, some contests could be moved to a different network from the one appearing on the initial schedule.
- ➤ TIME (ZONE) TRAVEL: Outside of their trip to London, the Titans stay in either the central time zone (13 games) or eastern time zone (six) for the duration of 2023, including the preseason. The farthest west they travel is Houston
- ➢ HIGH NOON: During the regular season, 13 of the Titans' games are currently scheduled for Sundays at noon CT, with 11 total contests subject to flex scheduling.
- THREE GAMES BASED UPON 2022 FINISH: Every NFL team has two intraconference games and one interconference matchup based on the previous year's standings. As a result of the Titans' second-place finish in 2022, they host the AFC West's second-place Chargers (Sept. 17) and the NFC West's second-place Seattle Seahawks (Dec. 24). They visit the AFC East's runner-up Dolphins (Dec. 11). Overall, the Titans' strength of schedule is .448 (127-157-4) based upon their opponents' combined 2022 record, which is the 28th most difficult in the NFL.
- FACING TOP OFFENSES AND DEFENSES: The Titans face four of the NFL's top 10 offenses from last season: Cincinnati (Oct. 1, eighth-overall offense), Jacksonville (Nov. 19 and Jan. 6-7, 10th), the Los Angeles Chargers (Sept. 17, ninth) and Miami (Dec. 11, sixth). They also contend with three of the top 10 defenses from 2022: Baltimore (Oct. 15, tied-ninth overall defense), New Orleans (Sept. 10, fifth) and Tampa Bay (Nov. 12, tied-ninth).
- VRABEL LOOKS FOR FIFTH WINNING SEASON: With a winning record in 2023, Mike Vrabel would join Bum Phillips and Jeff Fisher as the only head coaches in franchise history with at least five winning campaigns. Under Vrabel, the Titans finished with winning records each season from 2018 to 2021. Fisher holds the franchise record for head coaches with six winning seasons (1999-00, 2002-03, 2007-08), which broke the previous record of five seasons, established by Phillips (1975, 1977-80).
- VRABEL COULD PASS PHILLIPS: Entering 2023 with a record of 50-37 as head coach, including playoffs, Mike Vrabel needs 10 wins to pass Bum Phillips (59-38) for second place on the franchise's all-time wins list among head coaches. Jeff Fisher (147-126) holds the franchise record for wins.
- ➤ HEAD COACHING EXPERIENCE: The Titans will face three of the five NFL head coaches who were hired by their respective clubs in 2023: Indianapolis' Shane Steichen (Oct. 8 and Dec. 3), Carolina's Frank Reich (Nov. 26) and Houston's DeMeco Ryans (Dec. 17 and 31). Titans head coach Mike Vrabel, who joined the Titans in 2018, has the ninth-longest tenure among current head coaches.

#### **WEEK-BY-WEEK NOTES**

- WEEK 4 vs. CINCINNATI: The Titans look to snap a three-game skid against the Bengals, who are led by fourth-year quarterback Joe Burrow. The Bengals took the AFC North title in each of the past two seasons and defeated the Titans at Nissan Stadium in the 2021 divisional playoffs. The Titans lead the all-time series 40-37-1, including the postseason.
- WEEKS 5 & 13 vs. INDIANAPOLIS: The Titans enter 2023 with a five-game winning streak over the Colts, who are led by first-year head coach Shane Steichen. Steichen served as the offensive coordinator of the Philadelphia Eagles the last two seasons, and in 2022 he helped the team reach Super Bowl LVII. First-year Titans general manager Ran Carthon spent the majority of his three NFL seasons as a player (2004-06) with the Colts.
- > WEEK 6 vs. BALTIMORE (LONDON): The Titans and Ravens square off at London's Tottenham Hotspur Stadium, marking the Titans' second all-

- time international game in the regular season. Their first such trip occurred in 2018, Mike Vrabel's first year as head coach, when the Titans faced the Chargers at Wembley Stadium. The Titans and Ravens have developed a heated rivalry over the course of 26 all-time meetings since the series originated in 1996, highlighted by five postseason contests—most recently a 20-13 Ravens wild-card victory on Jan. 10, 2021. No team has faced the Titans/Oilers more than the Ravens in postseason history, despite the first such matchup not occurring until January 2001. Including all regular season and postseason games, the series is tied 13-13.
- WEEK 7 (BYE): The Titans follow their trip to London with a bye. Since Mike Vrabel became the team's head coach in 2018, the Titans are 5-0 in games immediately following their bye week.
- WEEK 8 vs. ATLANTA: Falcons head coach Arthur Smith faces the Titans for the first time since leaving the organization in 2021 to claim his current post. Smith was with the Titans from 2011 to 2020, including time as offensive coordinator in his final two campaigns with the club. The trip to Nissan Stadium by the Falcons will be their fourth in the regular season.
- WEEK 9 at PITTSBURGH (THURSDAY NIGHT): The Titans renew the series in the 81st meeting (including playoffs) with their former AFC Central rivals, who are in their 17th season with Mike Tomlin as head coach. In franchise history, the Titans/Oilers have played the Steelers more than any other opponent, including a 2-2 split in four previous Thursday night encounters. Titans head coach Mike Vrabel spent four seasons as a player in Pittsburgh after being selected by the Steelers in the third round of the 1997 NFL Draft.
- WEEK 10 at TAMPA BAY: The Titans carry a three-game winning streak over the Buccaneers into the meeting. With Todd Bowles in his second season as Tampa Bay's head coach, the team moves forward at quarterback in 2023 with veterans Baker Mayfield and Kyle Trask following the offseason retirement of Tom Brady.
- ▶ WEEKS 11 & 18 vs. JACKSONVILLE: The Titans look to regain the momentum in the series after they were swept by the Jaguars in 2022 for the first time since 2005. That ended the Titans' five-game winning streak in the rivalry. In Week 18 of last season, the Jaguars defeated the Titans in Jacksonville in a matchup that decided the AFC South champion. The Jaguars are in their second campaign with Doug Pederson as head coach and their third season since selecting quarterback Trevor Lawrence with the first pick in the 2021 NFL Draft.
- ▶ WEEK 12 vs. CAROLINA: The Titans will host the Panthers at Nissan Stadium for only the third time in the regular season (2007 and 2015). The Panthers are launching a new era in 2023 with head coach Frank Reich, who previously served as the head coach at the Indianapolis Colts from 2018 to 2022. Former Alabama quarterback and Heisman Trophy winner Bryce Young was selected by the Panthers with the first pick in the 2023 NFL Draft.
- ➤ WEEK 14 at MIAMI (MONDAY NIGHT): Titans quarterback Ryan Tannehill is scheduled to make his first appearance at Hard Rock Stadium since being traded from the Dolphins to the Titans in 2019. Over his seven seasons in Miami (2012-18), he started 88 games and threw for 20,434 yards and 123 touchdowns. The Titans defense faces a Dolphins offense directed by second-year head coach Mike McDaniel that ranked sixth overall and fourth in passing in 2022. The last time the Titans traveled to Miami was the 2018 season opener, Mike Vrabel's first game as a head coach. With a duration of 7 hours and 8 minutes due to two separate weather interruptions, the 27-20 Dolphins win became the longest game in NFL history. The Titans franchise is 25-19 all-time on Monday Night Football, including a 2-0 mark against the Dolphins. In 1978, the Oilers and the Dolphins were featured in a memorable Monday night clash, a 35-30 Oilers win that included 199 yards and four rushing touchdowns by Earl Campbell.
- ▶ WEEKS 15 & 17 vs. HOUSTON: The Titans and Texans play twice in a three-week span. They have split the season series in six of the last seven years. This year the Titans face new Texans head coach DeMeco Ryans, who was hired in 2023 after serving two seasons as defensive coordinator for the San Francisco 49ers. Titans running back Derrick Henry enters the season with five consecutive games against the Texans with at least 126 rushing yards and one touchdown. The Texans drafted former Ohio State quarterback C.J. Stroud with the second overall pick in the 2023 NFL Draft. Prior to training camp, the Titans added veteran wide receiver DeAndre Hopkins, a first-round pick in 2013 who spent his first seven NFL seasons with the Texans.
- WEEK 16 vs. SEATTLE: The Titans have won two consecutive games against the Seahawks and three of the last four meetings. Most recently, Derrick Henry rushed for 182 yards and three touchdowns in a 33-30 overtime victory at Seattle on Sept. 19, 2021. Pete Carroll's 14 seasons as head coach with the Seahawks gives him the fourth-longest tenure in the NFL behind only New England's Bill Belichick, Pittsburgh's Mike Tomlin and Baltimore's John Harbaugh.

GAME PREVIEW

### TennesseeTitans.com/Media

#### WHAT TO LOOK FOR IN 2023

2023 Regular Season Week 4: Titans vs. Bengals

#### WHAT TO LOOK FOR - TEAM

- ➤ The franchise is in its 25th season since becoming the Titans in 1999.
- > The Titans can earn their fifth playoff berth in a seven-year span.
- The Titans can earn their third division title in a four-year span. The only other stretch in franchise annals with three division titles in a four-year span was when the Oilers won the AFL East in 1960, 1961 and 1962.
- After entering 2023 with a record of 110-83 in regular season games at Nissan Stadium, the Titans need four wins at home in 2022 to exceed the 113 wins the franchise had in regular season contests at the Astrodome (113-103-2). With a record of 112-87 in the regular season and postseason combined at Nissan Stadium, the Titans are five total wins from exceeding the 116 total wins the Oilers had at the Astrodome (116-105-2). That would give the franchise more victories at Nissan Stadium than any other single venue.
- > The Titans played their 200th combined regular season and postseason game at Nissan Stadium when they faced the L.A. Chargers there on Sept. 17. Their 200th regular season game at Nissan Stadium is slated for Dec. 24 against the Seattle Seahawks.

#### **HEAD COACH MIKE VRABEL**

- Mike Vrabel entered 2023 with a record of 50-37 as head coach of the Titans, including the regular season and playoffs. With 10 more wins in 2023, he will pass **Bum Phillips** (59) for second place on the franchise's all-time list for wins by a head coach. He would trail only Jeff Fisher
- Can join Jeff Fisher (six) and Jack Pardee (four) as the only head coaches to lead the franchise to at least four playoff appearances.

#### **S KEVIN BYARD**

- Needs one interception in 2023 (27 interceptions entering the season) to move into sole possession of fourth place on the all-time franchise interception list. He is tied with Tony Banfield, W.K. Hicks and Darryll Lewis.
- ➤ Needs three interceptions to tie **Fred Glick** (30) for third place all-time for the franchise.
- Needs four interceptions to tie **Cris Dishman** (31) and five interceptions to pass Dishman for second place all-time for the franchise. He would trail only Jim Norton (45).
- Can set a franchise record by leading the team in interceptions for a sixth time (2017-19, 2021-22). His five such seasons tied Darryll Lewis' franchise record (1994-98).
- > Can become the first player to lead the team in tackles for four consecutive seasons since Keith Bulluck (2002-06).
- With a streak of 114 consecutive games played (regular season) entering 2023, Byard can pass Eddie George (128) for the 10th-longest consecutive games streak in franchise history by playing in the first 15 games of 2023.
- With a streak of 114 consecutive games played (regular season) to begin his career, Byard can pass Eddie George (128) for the sixthlongest such streak in franchise history by playing in the first 15 games of 2023. He would trail only Robert Brazile (147), Rob Bironas (144), Beau Brinkley (135), Elvin Bethea (135) and Gregg Bingham (134).

#### RB DERRICK HENRY

- After entering 2023 with 8,335 career rushing yards, he needs 240 rushing yards in 2023 to eclipse Earl Campbell (8,574) for second place on the franchise's all-time career rushing list.
- Needs 1,675 rushing yards in 2023 to surpass Eddie George (10,009) as the franchise's all-time rushing leader.
- Needs 1,665 rushing yards in 2023 to reach 10,000 for his career. Thirtyone previous NFL players have reached the plateau.
- Needs 2,000 rushing yards to become the first player in NFL history to reach the mark in two different seasons.
- Needs 10 rushing touchdowns in 2023 to become the third player in NFL history to reach the mark in six consecutive seasons, joining LaDainian Tomlinson (nine) and Adrian Peterson (seven).

- With six career 200-yard rushing games, he needs one more to surpass Adrian Peterson (six) and O.J. Simpson (six) for the most such games all-time.
- Needs 1,500 rushing yards to become the fifth player in NFL history to reach the mark in four career seasons, joining Barry Sanders (five), Eric Dickerson (four), Edgerrin James (four) and Walter Payton
- Needs 1,500 rushing yards and 15 rushing touchdowns to become the first player in NFL history to reach both marks in three different seasons.

#### WR Deandre Hopkins

- Entered 2023 with 853 career receptions for 11,298 yards. He needs 47 receptions in 2023 to reach 900 for his career (853 entering 2023). He would join 24 previous NFL players to accomplish the feat.
- With 47 catches and 702 receiving yards in 2023, he can become the seventh player to reach 900 receptions and 12,000 receiving yards within his first 11 NFL seasons, joining Marvin Harrison, Jerry Rice, Brandon Marshall, Andre Johnson, Torry Holt and Larry Fitzgerald.
- > Entered the 2023 season with a streak of 145 consecutive games with a reception—every game since he has played since he entered the NFL. It is the longest active streak in the NFL. With at least one catch in his first 14 appearances of 2023, he will surpass Marshall Faulk (158) to own the third-longest such streak to begin a career in the Super Bowl era (1966-present). He would trail only Marvin Harrison (190) and Keyshawn Johnson (167).

#### **OLB HAROLD LANDRY III**

Needs eight sacks (31.0 career sacks entering 2023) to surpass Kyle Vanden Bosch (38.5) for 11th place on the franchise's all-time career sack list. He also needs nine sacks to become the franchise's 11th player to reach 40 career sacks.

#### DT JEFFERY SIMMONS

> Can become the team's only player since 2000 to record at least three sacks and five passes defensed in four consecutive seasons.

#### **DT JEFFERY SIMMONS & DL DENICO AUTRY**

Can join Jevon Kearse (1999-01) and Brian Orakpo (2015-17) as the franchise's only players since 1999 to produce three consecutive seasons with at least seven sacks.

#### P RYAN STONEHOUSE

Can become the first player in history to lead the NFL in punting average in each of his first two NFL seasons.

#### **QB RYAN TANNEHILL**

- Can produce his seventh career season with at least 3,000 passing yards and his third career season with at least 4,000 passing yards.
- Can join Warren Moon (six) and Steve McNair (four) as the only starting quarterbacks in franchise history to lead the club to the playoffs at least four times.
- Needs 3,500 passing yards to tie Warren Moon (1989–1991) for the most seasons in franchise history with at least 3,500 passing yards. Tannehill reached the mark in 2020 and 2021.
- > Entered 2023 with 33,265 NFL passing yards and 212 touchdown passes. With 2,735 passing yards and 18 touchdown passes, he will join 27 previous players to reach 36,000 passing yards and 230 touchdown passes in an NFL career.
- ➤ He eclipsed Marcus Mariota (13,207) for fifth place on the franchise's all-time passing yards list. He needs 4,016 yards in 2023 to surpass Dan Pastorini (16,846) for fourth place.
- With 89 touchdown passes with the Titans entering the season, he needs eight touchdown passes in 2023 to surpass Dan Pastorini's total (96) for fourth place all-time for the franchise. With 11 touchdown passes, he will become the fourth passer in team annals to reach 100 with the team, joining Warren Moon (196), George Blanda (165) and Steve McNair (156).

#### **GENERAL MANAGER RAN CARTHON**

Ran Carthon, Assistant GMs Brinker and Robinson open 2023 Training Camp

The OTP: Exlusive Interview with Ran Carthon

Video: Ran Carthon 1-on-1 with Mike Keith

Video: Ran Carthon Introduced as Titans GM



Ran Carthon was named the 14th general manager in franchise history on Jan. 18, 2023. He joined the Titans after spending six seasons with the San Francisco 49ers, including the last two as the team's director of player personnel.

"We are excited to add Ran to our organization as our new general manager," Titans controlling owner **Amy Adams Strunk** said upon announcing the hire. "He brings a variety of valuable experiences to our team – as a former player and a successful personnel executive for multiple teams. I was impressed with his natural leadership qualities and his ability to connect with people. With talent evaluation being critical to this role, the roster they have built in San Francisco stands out. He played an important role there constructing one of our league's best teams."

Carthon arrived bringing a range of experience from multiple teams to Tennessee. While in San Francisco, he was the 49ers director of pro personnel for four seasons (2017-20) and then promoted to director of player personnel in 2021, serving in that capacity until joining the Titans. In his role as director of player personnel, Carthon was responsible for evaluating the top college prospects and assisting in the construction of the pro free agent board and evaluations. He joined the 49ers when head coach **Kyle Shanahan** and general manager **John Lynch** took over in 2017 and played a part in the team's three playoff appearances, two division titles and an NFC championship in 2019. Additionally, the 49ers had nine players account for 13 total Pro Bowl selections from 2021 (seven selections) to 2022 (six selections)—evidence of the talented roster the personnel staff amassed.

In his first offseason with the Titans, Carthon re-worked the roster adding wide receiver **DeAndre Hopkins**, tackle **Andre Dillard**, outside linebacker **Arden Key**, linebacker **Azeez Al-Shaair**, cornerback **Sean Murphy-Bunting**, tight end **Trevon Wesco** and linebacker **Luke Gifford** in free agency. In his first draft, offensive lineman **Peter Skoronski** and quarterback **Will Levis** were selected in the first two rounds.

Before joining San Francisco, Carthon spent five seasons (2012-16) with the St. Louis/Los Angeles Rams as their director of pro personnel. He entered the NFL scouting world as a pro scout with the Atlanta Falcons for four years (2008-11).

As a player, Carthon spent three seasons in the NFL (2004-06) primarily with the Indianapolis Colts, after entering the league as an undrafted college free agent. At the University of Florida, he tallied 1,353 career rushing yards over four seasons and was part of the Gators 2000 SEC Championship team.

Carthon was raised in an NFL family with his dad, Maurice, having a distinguished playing and coaching career. His father played for the New York Giants and Indianapolis Colts, and he coached for New England, New York Jets, Detroit, Dallas, Cleveland, Arizona and Kansas City.

Following his playing career, Carthon received his bachelor's degree in sociology from the University of Florida in 2008. As a member of the Rams (2013) and 49ers (2018) he was selected to participate in the NFL Career Development Symposium at the Wharton School of Business. And in 2022, he took part in the inaugural NFL coach and front office accelerator program.

Born Arandic Kornell Carthon in February of 1981, in Osceola, Ark., he attended Key West High School in Key West, Florida.

#### **RAN CARTHON'S BACKGROUND:**

2023: Tennessee Titans - General Manager

2021-22: San Francisco 49ers - Director of Player Personnel
2017-20: San Francisco 49ers - Director of Pro Personnel
2012-16: St. Louis/Los Angeles Rams - Director of Pro Personnel

2008-11: Atlanta Falcons - Pro Scout 2004-06: Indianapolis Colts\* - Running Back 1999-03: University of Florida - Running Back

#### **TITANS PLAYER PERSONNEL STAFF**

Ran Carthon ..... General Manager

Chad Brinker ..... Assistant General Manager, Football

Strategy

Anthony Robinson.. Assistant General Manager, Personnel

Vin Marino ...... Vice President, Football Administration

Sarah Bailey..... Director, Football Research &

Development

Brian Gardner ..... Director, Pro Scouting

Jon Salge ..... Director, College Scouting

Kevin Turks ...... Assistant Director, Pro Scouting

Bryce Wasserman . Manager, Football Strategy

Mike Boni ...... National Scout

Dale Thompson.... National Scout Brandon Taylor.... Pro Scout

Casey Callahan . . . Area Scout
Patrick Callaway . . Area Scout

TJ Earley..... Area Scout

Matt Miller ..... College Scout

Tom Roth..... Area Scout

Wes Slay ..... Area Scout

Max Curtis ...... Coordinator, Player Personnel Rob Riederer ..... Coordinator, Pro Scouting

Patrick Woo ...... Coordinator, College Scouting

Corey Cooper..... Assistant, Scouting Mical Johnson.... Assistant, Scouting

Aaron Sanders.... Assistant, Scouting

Adam Bondi ...... Lead Developer, Football Technology

Matt lammarino ... Assistant Developer, Analytical Football

Research

#### FRANCHISE GENERAL MANAGER HISTORY

Ran Carthon became the 14th general manager in franchise history when he was hired in 2023. In the "Titans era," which began in 1999, he is the team's fifth general manager.

#### Franchise general managers (records include postseason):

General Manager	Seasons	W	L	Т	Pct	
Ran Carthon	2023	1	2	0	.333	
Jon Robinson	2016-2022	69	47	0	.595	
Ruston Webster	2012-2015	18	46	0	.281	
Mike Reinfeldt	2007-2011	46	36	0	.561	
Floyd Reese	1994-2006	111	106	0	.512	
Mike Holovak	1989-1993	52	34	0	.605	
Ladd Herzeg	1981–1988	44	80	0	.355	
O.A. "Bum" Phillips	1975-1980	59	38	0	.608	
Sid Gillman	1973-1974	8	20	0	.286	
John Breen	1971-1972	5	22	1	.196	
Don Klosterman	1966-1969	25	30	3	.457	
Carroll Martin	1964-1965	8	20	0	.286	
Pop Ivy	1963	6	8	0	.429	
Don Suman	1961–1962	22	7	1	.750	

Note: No general manager title was held in 1960 or 1970.

<sup>\*</sup> Also spent time with the Green Bay Packers, Seattle Seahawks and Detroit Lions

**CB Chris Jones** 

T Kendall Lamm

CB Greg Mabin

WR Kalija Lipscomb

#### RECENT TITANS FREE AGENCY

LB Justin March-Lillard

CB Kevin Peterson

WR Josh Reynolds

	2023
Free Agents Signed	Former Team
LB Azeez Al-Shaair	San Francisco
OL Daniel Brunskill	San Francisco
OL Andre Dillard	Philadelphia
LB Luke Gifford	Dallas
WR DeAndre Hopkins	Arizona
DT Jaleel Johnson	Atlanta
OLB Arden Key	Jacksonville
WR Chris Moore	Houston
CB Sean Murphy-Bunting	Tampa Bay
LB Ben Niemann	Arizona
TE Trevon Wesco	Chicago

Free Agents Lost **New Team OLB Tarell Basham** Cincinnati T Le'Raven Clark Pittsburgh LB Dylan Cole Chicago WR Chris Conley San Francisco T Dennis Daley Arizona G Nate Davis Chicago QB Joshua Dobbs Cleveland DE Mario Edwards Jr. Seattle TE Austin Hooper Las Vegas DB Lonnie Johnson Jr. **New Orleans** LB David Long Jr. Miami DT Kevin Strong Arizona DE DeMarcus Walker Chicago

#### 2022

2021

Minnesota

Cleveland

Green Bay

Jacksonville

Free Agents Signed	Former Team
RB Trenton Cannon	San Francisco
TE Austin Hooper	Cleveland
OL Jamarco Jones	Seattle
LB Justin Lawler	L.A. Rams
WR Josh Malone	Green Bay
DB A.J. Moore	Houston
DL DeMarcus Walker	Houston

Free Agents Lost **New Team** WR Cameron Batson Atlanta FB Khari Blasingame Chicago LB Jayon Brown Las Vegas S Dane Cruikshank Chicago LB Rashaan Evans Atlanta TE Anthony Firkser Atlanta RB D'Onta Foreman Carolina WR Marcus Johnson San Francisco **RB Jeremy McNichols** Atlanta DT Kyle Peko Las Vegas OL David Quessenberry Buffalo

Free Agents Signed Former Team OLB Ola Adeniyi Pittsburgh DL Denico Autry Indianapolis LB B.J. Bello L.A. Chargers WR Fred Brown Denver **DT Trevon Coley** N.Y. Jets LS Morgan Cox **Baltimore** T Christian DiLauro Pittsburgh **OLB Bud Dupree** Pittsburgh S Matthias Farley N.Y. Jets DT Woodrow Hamilton IV Carolina DT Bruce Hector Carolina **RB** Brian Hill Atlanta CB Jackrabbit Jenkins **New Orleans** CB Kevin Johnson Cleveland DT Abry Jones Jacksonville

New Team
Cleveland
N.Y. Jets
Las Vegas
Buffalo
Carolina
N.Y. Giants
Houston
N.Y. Giants
San Francisco
Detroit
New England
Minnesota

Dallas

Arizona

L.A. Rams

	2020
Free Agents Signed	Former Team
OLB Vic Beasley Jr.	Atlanta

OLB Vic Beasley Jr. Atlanta

DB Ibraheim Campbell Green Bay

DL Jack Crawford Atlanta

LB Nick Dzubnar L.A. Chargers

CB Johnathan Joseph

RB Senorise Perry Buffalo

T Ty Sambrailo Atlanta

Free Agents Lost **New Team** T Jack Conklin Cleveland WR Darius Jennings L.A. Chargers DL Austin Johnson N.Y. Giants **QB Marcus Mariota** Las Vegas CB Logan Ryan **New York Giants** WR Tajaé Sharpe Minnesota **CB LeShaun Sims** Cincinnati

#### 2019

Free Agents Signed	Former Team
DL Frank Herron	New England
TE Ryan Hewitt	Indianapolis
WR Cody Hollister	New England
WR Adam Humphries	Tampa Bay
G Rodger Saffold	L.A. Rams
DL Brent Urban	Baltimore
OLB Cameron Wake	Miami

Free Agents LostNew TeamTE Luke StockerAtlantaG Quinton SpainBuffalo

#### 2018

Houston

N.Y. Jets

New England

New England

	2010
Free Agents Signed	Former Team
CB Malcolm Butler	New England
WR Michael Campanaro	Baltimore
LB Will Compton	Washington
QB Blaine Gabbert	Arizona
RB Dion Lewis	New England
S Kendrick Lewis	Baltimore
DL Bennie Logan	Kansas City
G Kevin Pamphile	Tampa Bay
OL Xavier Su'a-Filo	Houston
S Kenny Vaccaro	New Orleans
WR Nick Williams	Atlanta
Free Agents Lost	New Team
DB Curtis Riley	N.Y. Giants

QB Brandon Weeden

LB Avery Williamson

G/C Brian Schwenke

WR Eric Decker

#### **TITANS DRAFTS SINCE 2018**

2023							
Rd.	Pick	Player	Pos.	College			
1	11	Peter Skoronski	OL	Northwestern			
2a	33	Will Levis	QB	Kentucky			
2b	41	(Traded to Arizona)					
3a	72	(Traded to Arizona)					
3b	81	Tyjae Spears RB Tulane					
4	110	(Traded to Atlanta)					
5	147	Josh Whyle	TE	Cincinnati			
6a	186	Jaelyn Duncan OL Maryland					
6b	189	(Traded to L.A. Rams)					
7	228	Colton Dowell	WR	Tennessee-Martin			

#### **Draft Notes**

General Manager: Ran Carthon

TennesseeTitans.com/Media

- 2a, 3b Picks acquired from Arizona for 2b, 3a and a third-round pick in 2024
- 4 Pick traded to Atlanta in 2021 (see 2022, 2b)
- 6a Pick acquired from Atlanta in 2021 (see 2022, 2b)
- 6b Pick traded to L.A. Rams in 2022 for WR Robert Woods

#### 2022

		2022		
Rd.	Pick	Player	Pos.	College
1a	18	Treylon Burks	WR	Arkansas
1b	26	(Traded to N.Y. Jets)		
2a	35	Roger McCreary	CB	Auburn
2b	58	(Traded to Atlanta)		
3a	69	Nicholas Petit-Frere	OL	Ohio State
3b	86	Malik Willis	QB	Liberty
3c	90	(Traded to Las Vegas)		
3d	101	(Traded to N.Y. Jets)		
4a	131	Hassan Haskins	RB	Michigan
4b	143	Chig Okonkwo	TE	Maryland
5a	163	Kyle Philips	WR	UCLA
5b	169	(Traded to Las Vegas)		
6a	204	Theo Jackson	S	Tennessee
6b	219	Chance Campbell	LB	Mississippi
7	247	(Traded to Miami)		

#### Draft Notes

General Manager: Jon Robinson

- 4b, 6b Awarded as a compensatory selections
- 1a, 3d Picks acquired from Philadelphia for WR A.J. Brown
- 2b Pick traded with a fourth-round pick in 2023 to Atlanta for WR Julio Jones and a sixth-round pick in 2023
- 2a, 3a, 5a Picks acquired from N.Y. Jets for 1b, 3d
- 3b Pick acquired from Las Vegas for 3c and 5b
- 7 Pick traded with T Isaiah Wilson to Miami in 2021 (see 2021 7a)

#### 2021

Rd.	Pick	Player	Pos.	College
1	22	Caleb Farley	CB	Virginia Tech
2	53	Dillon Radunz	OL	North Dakota State
3a	85	(Traded to Green Bay)		
3b	92	Monty Rice	LB	Georgia
3с	100	Elijah Molden	CB	Washington
4a	109	Dez Fitzpatrick	WR	Louisville
4b	126	(Traded to Carolina)		
4c	135	Rashad Weaver	OLB	Pittsburgh
5	166	(Traded to Carolina)		
6a	185	(Traded to L.A. Chargers)		
6b	205	Racey McMath	WR	Louisiana State
6c	215	Brady Breeze	S	Oregon
7a	232	(Traded to Carolina)		
7b	249	(Traded to L.A. Rams)		

#### **Draft Notes**

General Manager: Jon Robinson

- 3b, 4c Picks acquired from Green Bay for 3a
- 3c Awarded as a compensatory selection
- 4a Pick acquired from Carolina for 4b, 5 and 7a
- 6a Pick acquired from Jacksonville in 2020 for OLB Kamalei Correa and 7b; traded to L.A. Chargers in 2020 for CB Desmond King II

- 6c Pick acquired from Kansas City in 2020 (see 2020, 7b)
- 7a Pick originally from Atlanta acquired from Miami for T Isaiah Wilson and a seventh-round choice in 2022; traded to Carolina with 4b and 5 for 4a
- 7b Pick and OLB Kamalei Correa traded to Jacksonville in 2020 for 6a

#### 2020

Rd.	Pick	Player	Pos.	College
1	29	Isaiah Wilson	Т	Georgia
2	61	Kristian Fulton	CB	Louisiana State
3	93	Darrynton Evans	RB	Appalachian State
4	135	(Traded to Miami)		
5	174	Larrell Murchison	DL	North Carolina State
6	208	(Traded to Green Bay)		
7a	224	Cole McDonald	QB	Hawaii
7b	237	(Traded to Kansas City)		
7c	243	Chris Jackson	DB	Marshall

#### **Draft Notes**

General Manager: Jon Robinson

- 4 Pick traded to Miami in 2019 (see 2019, 6a)
- 6 Pick traded to Green Bay in 2019 for OLB Reggie Gilbert
- 7a Pick acquired in a 2019 trade with Cleveland for WR Taywan Taylor
- 7b Pick acquired in a trade with Denver for DT Jurrell Casey and then traded to Kansas City for a sixth-round choice in 2021

#### 2019

Rd.	Pick	Player	Pos.	College
1	19	Jeffery Simmons	DT	Mississippi State
2	51	A.J. Brown	WR	Mississippi
3	82	Nate Davis	OL	Charlotte
4a	116	Amani Hooker	DB	lowa
4b	121	(Traded to N.Y. Jets)		
5a	157	(Traded to N.Y. Jets)		
5b	168	D'Andre Walker	OLB	Georgia
6a	188	David Long	LB	West Virginia
6b	191	(Traded to Baltimore)		
7	233	(Traded to Miami)		
Duest	Mataa			

#### **Draft Notes**

General Manager: Jon Robinson

- 4a, 5b Picks acquired in a trade with N.Y. Jets for 4b and 5a
- 6a Pick and QB Ryan Tannehill acquired in a trade with Miami for a seventh-round pick (233 overall) and a fourth-round pick in 2020
- 6b Pick acquired in a trade with Baltimore for LB Kamalei Correa

#### 2018

Rd.	Pick	Player	Pos.	College
1a	22	Rashaan Evans	LB	Alabama
1b	25	(traded to Baltimore)		
2a	41	Harold Landry III	OLB	Boston College
2b	57	(traded to Oakland)		
3	89	(traded to Oakland)		
4	125	(traded to Baltimore)		
5a	152	Dane Cruikshank	DB	Arizona
5b	162	(traded to Baltimore)		
6a	199	Luke Falk	QB	Washington State
6b	215	(acquired from Baltimore	and trac	ded back to Baltimore)
7	243	(traded to Kansas City)		

#### **Draft Notes**

General Manager: Jon Robinson

- 1a, 6b Picks acquired in a trade with Baltimore for 1b and 4 (6b later traded back to Baltimore)
- 2a Pick acquired in a trade with Oakland for 2b and 3
- 5a Pick acquired in a trade with Baltimore for 5b and 6b (6b originally traded from Baltimore to Tennessee before being traded back to Baltimore)
- 7 Pick traded to Kansas City in 2017 for defensive lineman David King

Draft Choice:

Draft Choice:

Round 5, 2021

Round 7, 2021

#166

#232

# TERS STATISTICS

		RECENT 1	ITAN	S TRADE HISTOR	RY	
			2023 TRADES			
Trade Date/Teams 1. April 28, 2023 (Draft D	Compensation		Overal	Player Selected	Note	
Tennessee Receives:	Draft Choice:	Round 2, 2023	#33	QB Will Levis	Pick originally from Houston	
	Draft Choice:	Round 3, 2023	#81	RB Tyjae Spears	Pick originally from Detroit	
Arizona Receives:	Draft Choice:	Round 2, 2023	#41	OLB B.J. Ojulari	• ,	
	Draft Choice:	Round 3, 2023	#72	DB Garrett Williams		
	Draft Choice:	Round 3, 2024				
2. Aug. 29, 2023						
Tennessee Receives:	Player:	K Nick Folk				
New England Receives:	Draft Choice:	Round 7, 2025				
			2022	TRADES		
Trade Date/Teams	Compensation			Player Selected	Note	
1. March 23, 2022	Compondation		O VOI UII	- layer delected	11010	
Tennessee Receives:	Player:	WR Robert Wood	ds			
L.A. Rams Receive:	Draft Choice:	Round 6, 2023	#189	OLB Ochaun Mathis		
		,				
2. April 28, 2022 (Draft D	Day Trade)					
Tennessee Receives:	Draft Choice:	Round 1, 2022	#18	WR Treylon Burks	Pick originally from New Orleans	
	Draft Choice:	Round 3, 2022	#101	(TE Jeremy Ruckert)	Pick originally a New Orleans compensatory	
					selection; traded to NY Jets	
Philadelphia Receives:	Player:	WR A.J. Brown				
3. April 28, 2022 (Draft D	Day Trade)					
Tennessee Receives:	Draft Choice:	Round 2, 2022	#35	CB Roger McCreary		
	Draft Choice:	Round 3, 2022	#69	OL Nicholas Petit-Frere		
	Draft Choice:	Round 5, 2022	#163	WR Kyle Philips	Pick originally from Pittsburgh	
N.Y. Jets Receive:	Draft Choice:	Round 1, 2022	#26	OLB Jermaine Johnson		
	Draft Choice:	Round 3, 2022	#101	TE Jeremy Ruckert	Pick originally a New Orleans compensatory	
					selection	
4. April 29, 2022 (Draft D	Day Trade)					
Tennessee Receives:	Draft Choice:	Round 3, 2022	#86	QB Malik Willis		
Las Vegas Receives:	Draft Choice:	Round 3, 2022	#90	G Dylan Parham		
	Draft Choice:	Round 5, 2022	#169	(RB Ty Chandler)	Pick traded to Minnesota	
5. Aug. 17, 2022						
Tennessee Receives:	Player:	S Tyree Gillespie				
Las Vegas Receives:	Draft Choice:	Round 7, 2024			Conditional draft choice	
6. Aug. 24, 2022						
Tennessee Receives:	Player:	DB Ugo Amadi				
	Draft Choice:	Round 7, 2024				
Philadelphia Receives:	Draft Choice:	Round 6, 2024				
7. Aug. 29, 2022						
Tennessee Receives:	Player:	OL Dennis Daley				
	Draft Choice:	Round 7, 2024				
Carolina Receives:	Draft Choice:	Round 5, 2024				
			2021	TRADES		
	_					
Trade Date/Teams	Compensation		Overal	Player Selected	Note	
1. March 17, 2021	D (10)	D 1	116.5.5	(DT DI III I I I		
Tennessee Receives:	Draft Choice:	Round 7, 2021	#232	(DT Phil Hoskins)	Pick originally from Atlanta; traded to Carolina	
Miami Receives:	Player: Draft Choice:	T Isaiah Wilson Round 7, 2022	#247	QB Skylar Thompson		
0 Amell 00 0004 (5 . 5 . 5	Nov. Tro-I-V					
2. April 30, 2021 (Draft D		D 10 . 222.	1100	II D Marris D'		
Tennessee Receives:	Draft Choice:	Round 3, 2021	#92	ILB Monty Rice		
O	Draft Choice:	Round 4, 2021	#135	OLB Rashad Weaver		
Green Bay Receives:	Draft Choice:	Round 3, 2021	#85	WR Amari Rodgers		
2 May 4 2004 (Duelt De	v Trada\					
3. May 1, 2021 (Draft Day	•	Doug 4 0004	#400	M/P Doz Citzpotzial	Diek originally from Hauston	
Tennessee Receives:	Draft Choice:	Round 4, 2021	#109 #126	WR Dez Fitzpatrick	Pick originally from Houston	
Carolina Receives:	Draft Choice:	Round 4, 2021	#126 #166	RB Chuba Hubbard DB Keith Taylor		
	Draft Choice:	Round 5, 2021	# 100	DD VAIIII ISMOL		

DB Keith Taylor

DT Phil Hoskins

Pick originally from Atlanta through Miami

Tennessee Receives:

Cleveland Receives:

Player:

#### TennesseeTitans.com/Media 2023 Regular Season Week 4: Titans vs. Bengals Page 27 RECENT TITANS TRADE HISTORY 4. June 6, 2021 WR Julio Jones Tennessee Receives: Player: Draft Choice: Round 6, 2023 #186 Atlanta Receives: Draft Choice: Round 2, 2022 #58 LB Troy Andersen Draft Choice: Round 4, 2023 #110 Conditional draft choice **2020 TRADES Trade Date/Teams Overall Player Selected** Compensation Note 1. March 19, 2020 Round 7, 2020 Tennessee Receives: Draft Choice: #237 (CB Thakarius Keyes) Pick originally from New England; traded to Kansas City Denver Receives: DT Jurrell Casey Player: 2. April 25, 2020 (Draft Day Trade) Tennessee Receives: Draft Choice: Round 6, 2021 #215 S Brady Breeze Draft Choice: Round 7, 2020 #237 Pick originally from New England through Denver Kansas City Receives: **CB** Thakarius Keyes 3. Oct. 14, 2020 Draft Choice: #185 Tennessee Receives: Round 6, 2021 (LB Nick Niemann) Pick traded to L.A. Chargers Jacksonville Receives: Draft Choice: Round 7, 2021 #249 (WR Ben Skowronek) Pick traded to L.A. Rams Player: OLB Kamalei Correa 4. Nov. 2, 2020 Tennessee Receives: Player: CB Desmond King II L.A. Chargers Receive: Draft Choice: Round 6, 2021 #185 LB Nick Niemann Pick originally from Jacksonville **2019 TRADES Trade Date/Teams** Compensation **Overall Player Selected** Note 1. March 15, 2019 Tennessee Receives: Player: QB Ryan Tannehill Draft Choice: Round 6, 2019 #188 LB David Long Jr. Miami Receives: Draft Choice: Round 7, 2019 #233 **RB Chandler Cox** Draft Choice: #135 Pick traded to Pittsburgh Round 4, 2020 (G Kevin Dotson) 2. April 27, 2019 (Draft Day Trade) **Draft Choice:** Round 4, 2019 DB Amani Hooker Pick originally from Miami through New Orleans Tennessee Receives: #116 Draft Choice: Round 5, 2019 #168 OLB D'Andre Walker Pick originally from New Orleans N.Y. Jets Receive: Round 4, 2019 Draft Choice: #121 TE Trevon Wesco Draft Choice: Round 5, 2019 #157 LB Blake Cashman 3. August 29, 2019 Tennessee Receives: Player: **OLB Reggie Gilbert** Green Bay Receives: **Draft Choice:** Round 6, 2020 #208 C Jake Hanson 4. August 31, 2019 Draft Choice: Round 7, 2020

#### **2018 TRADES**

QB Cole McDonald

#224

WR Taywan Taylor

Trade Date/Teams	Compensation		Overal	I Player Selected	Note			
1. April 26, 2018 (Draft Day Trade)								
Tennessee Receives:	Draft Choice: Draft Choice:	Round 1, 2018 Round 6, 2018	#22 #215	LB Rashaan Evans (C Bradley Bozeman)	Pick originally from Kansas City through Buffalo Pick traded back to Baltimore			
Baltimore Receives:	Draft Choice: Draft Choice:	Round 1, 2018 Round 4, 2018	#25 #125	TE Hayden Hurst (DB Avonte Maddox)	Pick traded to Philadelphia			
2. April 27, 2018 (Draft D	ay Trade)							
Tennessee Receives:	Draft Choice:	Round 2, 2018	#41	OLB Harold Landry III				
Oakland Receives:	Draft Choice:	Round 2, 2018	#57	DT P.J. Hall				
	Draft Choice:	Round 3, 2018	#89	(T Joseph Noteboom)	Pick traded to L.A. Rams			
3. April 28, 2018 (Draft D	ay Trade)							
Tennessee Receives:	Draft Choice:	Round 5, 2018	#152	DB Dane Cruikshank				
Baltimore Receives:	Draft Choice:	Round 5, 2018	#162	WR Jordan Lasley				
	Draft Choice:	Round 6, 2018	#215	C Bradley Bozeman	Pick originally from Baltimore			
4. August 28, 2018								
Tennessee Receives:	Player:			LB Kamalei Correa				
Baltimore Receives:	Draft Choice:	Round 6, 2019	#191	(DB Marcus Epps)	Pick traded to Minnesota			

#### **HEAD COACH MIKE VRABEL**

Click For Complete Online Bio

The OTP: Exclusive Interview with Mike Vrabel

Video: Watch "The Mike Vrabel Show"

Video: Watch Mike Vrabel's latest press conference

Video: Introducing Mike Vrabel's Second and Seven Foundation

Mike Vrabel Named AP 2021 NFL Coach of the Year

Video: Igniting the Fire - Who is Mike Vrabel?

Mike Vrabel was named head coach of the Titans on Jan. 20, 2018, becoming the 19th head coach in franchise history.

Vrabel, who enters 2023 as the NFL's ninth-longest tenured head coach with his current team, is the organization's fourth head coach to serve for at least five complete seasons, joining Wally Lemm (1966–1970), Bum Phillips (1975-1980) and Jeff Fisher (1994-2010). Measured against each member of the group in years one through five of their respective terms, Vrabel's 50 wins from 2018 to 2022 set a new benchmark, and his .575 winning percentage (50-37) ranked second behind only Phillips, who was 48-32 (.600) in his initial five years with the Oilers.

Vrabel finished the 2022 campaign ranked third in Titans/Oilers history in total career wins among head coaches. His 50 wins trailed only franchise Ring of Honor members Fisher (147) and Phillips (59).

With three playoff appearances in his first five years (2019, 2020 and 2021), Vrabel is the sixth head coach in Oilers/Titans history to coach at least three playoff teams. The others are Fisher (six), Jack Pardee (four), Phillips (three), Jerry Glanville (three) and Lemm (three). The Titans won back-to-back AFC South titles in 2020 and 2021, marking the first time the organization accomplished the feat since the Oilers won the first three AFL Eastern division titles from 1960 to 1962.

In each of Vrabel's first five seasons, the Titans had a minimum of a win-and-in scenario to reach the postseason entering the final week of the regular season. The two non-playoff seasons under his leadership came down to such circumstances in 2018 and 2022.

Situationally, Vrabel's teams have fared among the NFL leaders in several categories. From 2018 to 2022, the Titans had a .640 winning percentage in three-point games (16-9), which ranked second in the league

#### MIKE VRABEL AT A GLANCE

- Year as Titans head coach: 6
- Year as NFL head coach: 6
- Regular season record: 49-36
- Postseason record: 2-3
- Overall record: 51-39
- Regular season home record: 26-16
- Regular season road record: 23-20
- vs. Bengals: 0-3 (including 0-1 in playoffs)
- At home vs. Bengals: 0-2 (including 0-1 in playoffs)
- On the road vs. Bengals: 0-1
- vs. Zac Taylor: 0-3

Mike Vrabel's Career Coaching Ledger:

Years	Team	Position
2018-23	Tennessee Titans	Head Coach
2017	Houston Texans	<b>Defensive Coordinator</b>
2014-16	Houston Texans	Linebackers Coach
2012-13	Ohio State University	<b>Defensive Line Coach</b>
2011	Ohio State University	Linebackers Coach

#### Mike Vrabel's Career Playing Ledger:

Years	Team	Position
2009-10	Kansas City Chiefs	Linebacker
2001-08	New England Patriots	Linebacker
1997-00	Pittsburgh Steelers	Linebacker

behind only the Green Bay Packers (.658). In the same period, their .855 winning percentage (47-8) in regular season games in which they had a fourth-quarter lead tied for sixth in the NFL. Vrabel's team was 5-2 in overtime games from 2018 through 2022, tying the Kansas City Chiefs (5-0) for the second-most overtime wins behind the Las Vegas Raiders (7-3). On the road, the Titans were 28-18 (.561), tying for the league's sixth-best road record.

From 2018 to 2022, the Titans had the NFL's second-best rushing offense, averaging 139.9 yards per game on the ground. Only the Baltimore Ravens were better (170.8). The offense ranked first in the NFL in the red zone, scoring touchdowns on 66.8 percent of drives inside the opponent's 20-yard line (173 of 259), and the Titans also had the NFL's ninth-best team passer rating at 95.8.

On the other side of the ball, the Titans ranked fourth in rushing defense from 2018 to 2022, allowing 100.2 rushing yards per contest. Also Also in that five-year stretch, the Titans were seventh in scoring defense (21.8 opponent points per game).

During the 2022 season, the Titans led the NFL in total number players used for the second consecutive season. A total of 86 players took the field for at least one game, partly as a result of 31 players being placed on injured reserve from the time the roster was cut to 53 players through the end of the campaign. The Titans relied heavily upon their youth, as rookies combined for 145 games played (tied for third in the NFL) and 56 starts (sixth).

The 2022 Titans led the NFL in rushing defense for the first time as a team since 2003. They allowed only 1,307 total rushing yards for a leaguebest average of 76.9 yards per contest—the second-best finish in franchise history (73.4 in 1960). The Titans also ranked third in third-down defense in 2022, allowing a conversion rate of 34.2 percent (77 of 225).

#### Vrabel Honored as NFL's Top Coach in 2021

Vrabel was named the Associated Press NFL Coach of the Year in 2021 after directing the Titans to a 12-5 record during the regular season. The Titans won the AFC South, and they claimed the top seed in the AFC playoff field for the first time since 2008. They did so despite needing to use 91 total players during the season—the most in NFL history in a non-strike year. After the final preseason roster cuts through the end of the season, the team placed 26 different players on injured reserve and 21 different players on the reserve/COVID-19 list, plus additional practice squad players that received those designations.

The 2021 Titans ranked second in rushing defense (84.6 yards allowed per game), 12th in total defense (329.8), sixth on third down (36.7 percent), sixth in scoring defense (20.8 points per game) and ninth in sacks (43). Offensively, the Titans finished fifth in rushing (141.4 yards per game) despite missing Derrick Henry for nine games due to injury. The offense also ranked eighth on third down (43.6 percent), fifth in the red zone (63.9 percent) and first in goal-to-go efficiency (87.5 percent).

In 2021, Vrabel joined Pardee and Glanville as the only head coaches in team annals to preside over at least three playoff squads in their initial four seasons as head coach, and he tied Pardee (43-26) for the most total wins by a head coach in his first four seasons with the organization.

#### Titans Take the AFC South in Year 3 Under Vrabel

The Titans won the 2020 AFC South title with an 11-5 record in the regular season, claiming their best record and first division title since going 13-3 in 2008. They finished with a 5-1 record within the division and a 6-2 mark in road games, all while navigating the challenges of the COVID-19 pandemic.

The Titans led the NFL in 2020 with a plus-11 turnover differential. Their 23 takeaways ranked seventh in the NFL, while their 12 turnovers were the second-fewest in the league in 2020 and tied for the ninth-lowest number since the NFL went to a 16-game schedule in 1978.

In 2020, the Titans tied for second place in total offense (396.4 yards per game) and ranked fourth in scoring offense (30.7 points per game). They became the first team in NFL history to generate at least 2,500 rushing yards (2,690) and 3,500 net passing yards (3,653) while surrendering 25 or fewer sacks (25). Their 6,343 total yards and 381 first downs established franchise records, while their 491 points amounted to the organization's second-best total.

The 2020 Titans joined the 1997 Detroit Lions as the only teams in NFL history to feature a 2,000-yard rusher, a 3,000-yard passer and a 1,000-yard receiver. Henry led the NFL in rushing for the second consecutive season, and his 2,027 rushing yards gave him the fifth-best total in league history. Meanwhile, Ryan Tannehill passed for 3,819 yards, and his 106.5 passer rating was the fifth-best number in the NFL. A.J. Brown was named to the

#### TITANS 2023 COACHING STAFF

Mike Vrabel	Hood Cooch
	. Assistant Head Coach/Special Teams Coordinator
Brian Bell	. Assistant Director of Sports Performance
Scott Booker	. Safeties
Shane Bowen	. Defensive Coordinator
Kylan Butler	. Offensive Assistant
Ryan Crow	. Outside Linebackers
Tony Dews	. Tight Ends
Justin Hamilton	. Defensive Quality Control
Chris Harris	. Defensive Pass Game Coordinator/
	Cornerbacks
Jason Houghtaling	. Offensive Line
Matt Jones	. Offensive Line Assistant
Tim Kelly	. Offensive Coordinator
Bobby King	. Inside Linebackers
Zak Kuhr	. Inside Linebackers Assistant
Anthony Levine	. Special Teams Assistant
Lori Locust	. Defensive Quality Control
Charles London	. Pass Game Coordinator/Quarterbacks
Clinton McMillan	. Defensive Line Assistant
Rob Moore	. Wide Receivers
Pat O'Hara	. Passing Game Analyst
Justin Outten	. Run Game Coordinator/Running Backs
Frank Piraino	. Director of Sports Performance
Tom Quinn	. Special Teams Assistant
Haley Roberts	. Sports Performance Assistant
Tyler Rouse	. Sports Performance Assistant
Luke Stocker	. Offensive Assistant
John Streicher	. Director of Football Administration
Mike Sullivan	. Assistant Offensive Line
Terrell Williams	. Assistant Head Coach-Defense/
	Defensive Line

Pro Bowl after recording his second consecutive 1,000-yard season (1,075) and tying for fifth place in the NFL with 11 touchdown catches.

#### Titans to AFC Championship Game in Vrabel's Second Season

In 2019, Vrabel became the first head coach in the organization's history to win multiple playoff games within his first two seasons. The Titans won a pair of road games—at New England in the wild card round and at Baltimore in the divisional round—to advance to the 2019 AFC championship game, falling at Kansas City to the eventual Super Bowl champion Chiefs.

The Titans began the 2019 campaign with two wins in their first six games but rallied to win seven of their final 10 games in the regular season. From the time the NFL went to its current playoff format in 1990 through 2019, 345 teams went 2-4 or worse in their first six games of a season. From that group, the Titans became only the third team to advance to a conference championship game, joining the 2002 Titans (2-4) and the 1996 Jacksonville Jaguars (2-4).

The 2019 Titans ranked in the NFL's top 10 in scoring margin (eighth, +71), turnover margin (sixth, +6), offensive yards per play (fourth, 6.12), rushing offense (third, 138.9 yards per game), red zone efficiency (first, 75.6 percent), total touchdowns (tied for third, 54) and third-down defense (eighth, 36.3 percent).

In his first season as head coach, Vrabel directed the Titans to a 9-7 record. His nine wins tied for the fourth-highest total in franchise history by a first-year head coach.

With only 82 penalties enforced against the Titans in 2018, Vrabel's team led the NFL and set a franchise record (16-game season) for fewest penalties in a season. The 2018 Titans also placed third in points allowed (18.9 per game), eighth in total defense (333.4 yards per game), sixth in passing defense (216.9), second in red zone defense (44.7 percent touchdown rate) and seventh in rushing offense (126.4) in the league rankings.

#### Background as a Player and Coach

Vrabel arrived in Tennessee with 18 years of NFL experience, including four seasons as a coach and 14 seasons as a player. His distinguished playing career included three Super Bowl wins (2001, 2003 and 2004), one Pro Bowl selection (2007) and an All-Pro honor (2007). Vrabel played in 206 NFL games and totaled 57 sacks, 496 tackles, 11 interceptions, 20 forced fumbles, nine fumble recoveries and 10 touchdown receptions. Additionally, his teams advanced to the playoffs eight times (20 postseason games), with Vrabel recording eight postseason sacks and two postseason touchdown receptions.

Vrabel joined the Titans after four seasons with the Houston Texans, spending the first three seasons (2014-16) coaching linebackers and one year (2017) as the team's defensive coordinator. During his time in Houston, the Texans built one of the best defenses in the NFL and experienced tremendous success as a team – earning two division titles (2015, 2016).

Between 2014-16, the Texans defense ranked third in the NFL in yards allowed per game (319.9) and net passing yards (218.4). Houston also ranked first in third-down defense (33.6), fourth in opponent completion percentage (59.5) and sixth in points allowed per game (19.8). The 2016 defense ranked number one in the NFL, for the first time in franchise history, in yards allowed (301.3).

In 2017, his first year as a defensive coordinator, the Texans finished the campaign with 19 players on injured reserve. Despite the injuries, Vrabel led the defense to the fifth-best third-down percentage in the NFL and a franchise-record 3.97 yards per carry by opponents. Houston also had 18 different players record at least half a sack last year and 26 players tally at least one tackle for loss.

Vrabel spent his career playing and coaching with accomplished leaders, including Bill Belichick, Bill Cowher, Romeo Crennel, Urban Meyer, Bill O'Brien and Todd Haley.

As the Texans linebackers coach from 2014-16, Vrabel developed several players into top-notch performers, including **Jadeveon Clowney** (Pro Bowl, 2016), **Whitney Mercilus**, **Benardrick McKinney** (second-team All-Pro, 2016) and **Brian Cushing**. The 2015 Texans defense had the top third-down defense in the NFL (28.5 percent), which was the lowest percentage in franchise history and the lowest by any NFL team since the 2003 Titans (27.7 percent). The 2015 defense also set a franchise mark for sacks in a season with 45 - 22.5 coming from Vrabel's linebacking corps.

Prior to joining the NFL coaching ranks, Vrabel transitioned immediately from an NFL player to college coach. He started as the linebacker coach at Ohio State in 2011 and coached the defensive line from 2012–2013. The 2012 Buckeyes finished the season undefeated at 12-0. He also was named Big Ten Recruiter of the Year by ESPN.com in 2012.

Vrabel was selected by the Pittsburgh Steelers in the third round (91st overall) of the 1997 NFL Draft, after his playing career at Ohio State, where he earned All-America honors and Big Ten Conference Defensive Lineman of the Year in both 1995 and 1996.

A native of Akron, Ohio, Vrabel attended Walsh Jesuit High School. He and his wife, Jennifer, have two sons: Tyler and Carter.

#### **MOST WINS IN FRANCHISE HISTORY**

In 2022, **Mike Vrabel** passed **Jack Pardee** for the third-highest win total in franchise history among head coaches. He trails only **Jeff Fisher** (147) and **Bum Phillips** (59).

Vrabel is also the sixth head coach in Oilers/Titans history to coach at least three playoff teams. The others are Fisher (six), Pardee (four), Phillips (three), **Jerry Glanville** (three) and **Wally Lemm** (three).

Franchise leaders in career wins among head coaches (including playoffs):

							Playoff
Head Coach		Years	Won	Lost	Tied	Pct.	Seasons
1.	Jeff Fisher	1994-2010	147	126	0	.538	6
2.	O.A. "Bum" Phillips	1975-80	59	38	0	.608	3
3.	Mike Vrabel	2018-23	51	39	0	.567	3
4.	Jack Pardee	1990-94	44	35	0	.556	4
5.	Wally Lemm	1961, 1966-70	38	40	4	.487	3
6.	Jerry Glanville	1985-89	35	35	0	.500	3
7.	Mike Munchak	2011-13	22	26	0	.458	0
8.	Mike Mularkey	2015-17	21	22	0	.488	1
9.	Frank "Pop" Ivy	1962-63	17	12	0	.586	1
10.	Lou Rymkus	1960-61	12	7	1	.625	1

Records include postseason

#### **HEAD COACH CLASS OF 2018**

When **Mike Vrabel** was hired in 2018, he joined six other head coaches who joined (or rejoined) their respective clubs in the same offseason: **Jon Gruden** (Oakland/Las Vegas Raiders), **Matt Nagy** (Chicago Bears), **Matt Patricia** (Detroit Lions), **Frank Reich** (Indianapolis Colts), **Pat Shurmur** (New York Giants) and **Steve Wilks** (Arizona Cardinals). Of those seven coaches, Vrabel was the only one still with his team at the conclusion of 2022 and had the most wins of the group. Vrabel's three playoff appearances also was the highest number among the coaches.

Most total wins from 2018 to 2022 by head coaches hired during the 2018 offseason (through 2022):

							Playoπ
Coa	nch	Team	Wins	Losses	Ties	Pct.	<b>Appearances</b>
1.	Mike Vrabel	Tennessee	50	37	0	.575	3
2.	Frank Reich	Indianapolis	38	30	0	.559	2
3.	Matt Nagy	Chicago	34	33	0	.507	2
4.	Jon Gruden	Las Vegas	22	31	0	.415	0
5.	Matt Patricia	Detroit	13	29	1	.314	0
6.	Pat Shurmur	N.Y. Giants	9	23	0	.281	0
7.	Steve Wilks	Arizona	3	13	0	.188	0

#### MOST WINS IN FIRST FIVE SEASONS

**Mike Vrabel** won 50 games in his first five seasons after joining the Titans as head coach in 2018. In doing so, he surpassed **Bum Phillips** for the most total wins by a head coach in his first five seasons with the organization. In Phillips' first five seasons as head coach from 1975 through 1979, the Oilers were 48-32, including playoffs.

Most total wins in Titans/Oilers history in a head coach's <u>first five seasons</u>, including playoffs\*:

		F					
Coach		Seasons	Season 1-5	W	L	T	Pct
1.	Mike Vrabel	2018-2022	3	50	37	0	.575
2.	O.A. "Bum" Phillips	1975-1979	2	48	32	0	.600
3.	Jeff Fisher	1995-1999*	1	47	37	0	.560
4.	Jack Pardee	1990-1994*	4	44	35	0	.557
5.	Jerry Glanville	1986-1989*	3	35	33	0	.515
6.	Wally Lemm	1966-1970*	2	28	40	4	.417
7.	Mike Munchak	2011-2013	0	22	26	0	.458
8.	Mike Mularkey	2016-2017*	1	19	15	0	.559
9.	Frank "Pop" Ivy	1962-1963	1	17	12	0	.586
10.	Lou Rymkus	1960-1961	1	12	7	1	.625

<sup>\*</sup> Does not include interim seasons

Note: Glanville, Munchak, Mularkey, Ivy and Rymkus coached fewer than five seasons

TITANS/OILERS HEAD COACH HIS	TODV

			20		
Head Coach	Years	Won	Lost	Tied	Pct.
Mike Vrabel	2018-23	51	39	0	.567
Mike Mularkey	2015-17	21	22	0	.488
Ken Whisenhunt	2014-15	3	20	0	.130
Mike Munchak	2011-13	22	26	0	.458
Jeff Fisher	1994-2010	147	126	0	.538
Jack Pardee	1990-94	44	35	0	.556
Jerry Glanville	1985-89	35	35	0	.500
Hugh Campbell	1984-85	8	22	0	.266
Chuck Studley	1983	2	8	0	.200
Ed Biles	1981-83	8	23	0	.258
O.A. "Bum" Phillips	1975-80	59	38	0	.608
Sid Gillman	1973-74	8	15	0	.347
Bill Peterson	1972-73	1	18	0	.052
Ed Hughes	1971	4	9	1	.321
Wally Lemm	1961, 1966-70	38	40	4	.487
Hugh "Bones" Taylor	1965	4	10	0	.285
Sammy Baugh	1964	4	10	0	.285
Frank "Pop" Ivy	1962-63	17	12	0	.586
Lou Rymkus	1960-61	12	7	1	.625

#### Records include postseason

#### **VRABEL'S RECORD VS. THE NFL**

Mike Vrabel's record by opponent since becoming Titans head coach in 2018:

	Regu	lar Se	ason	Play	offs	
Opponent	W	L	T	W	L	
Arizona	0	1	0			
Atlanta	1	0	0			
Baltimore	1	1	0	1	1	
Buffalo	2	3	0			
Carolina	0	1	0			
Chicago	1	0	0			
Cincinnati	0	2	0	0	1	
Cleveland	1	2	0			
Dallas	1	1	0			
Denver	2	1	0			
Detroit	1	0	0			
Green Bay	1	1	0			
Houston	6	4	0			
Indianapolis	6	4	0			
Jacksonville	7	3	0			
Kansas City	2	1	0	0	1	
L.A. Chargers	2	2	0			
L.A. Rams	1	0	0			
Las Vegas	2	0	0			
Miami	1	1	0			
Minnesota	1	0	0			
N.Y. Giants	1	1	0			
N.Y. Jets	1	1	0			
New England	11	11	0	1	0	
New Orleans	1	2	0			
Philadelphia	1	1	0			
Pittsburgh	0	2	0			
San Francisco	1	0	0			
Seattle	1	0	0			
Tampa Bay	1	0	0			
Washington	2	0	0			



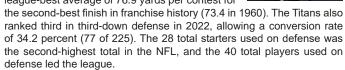
#### **TITANS 2023 ASSISTANT COACHES**

2023 Regular Season Week 4: Titans vs. Bengals

#### **SHANE BOWEN DEFENSIVE COORDINATOR**

Click For Complete Online Bio

- Bowen was promoted to defensive coordinator in 2021 after spending his first three seasons with the Titans as outside linebackers coach.
- In 2022, the Titans led the NFL in rushing defense for the first time since 2003, surrendering a league-best average of 76.9 yards per contest for



- In 2021, the Titans ranked second in rushing defense (84.6), 12th in total defense (329.8 per game), sixth on third down (36.7 percent) and sixth in scoring defense (20.8 points per game). They tied for ninth in sacks (43), while outside linebacker Harold Landry III (12 sacks) and defensive linemen Denico Autry (nine sacks) and Jeffery Simmons (8.5) made the Titans the only NFL team in 2021 to have three players with at least eight sacks. Landry, Simmons and safety Kevin Byard were all named to the Pro Bowl, with Byard adding first-team All-Pro honors.
- ➤ In 2020, he added defensive play-caller to his responsibilities as outside linebackers coach. The Titans defense ranked seventh in the NFL with 23 takeaways, which tied for the most by a Titans defense since 2013 (25). The Titans also tallied 15 interceptions, which ranked seventh in the NFL and the most by the Titans since 2012 (19).
- ➤ Bowen joined the Titans in 2018 after spending two seasons (2016-17) as a defensive assistant for the Houston Texans. He arrived with nine years of coaching experience.
- In 2016, Bowen was part of a Texans staff that produced the NFL's number one defense (yards allowed) for the first time in franchise history. In 2017, the defense ranked fifth in third-down defense and set a franchise record for yards per carry by opponents (3.97).
- ➤ He also served at Kennesaw State as linebackers coach (2013-15). at Ohio State as a defensive graduate assistant (2012). He began his coaching career as an assistant at Georgia Tech (2009-11).
- A native of Pickerington, Ohio, Bowen was a three-year letter winner at Georgia Tech as an outside linebacker.

#### **TIM KELLY OFFENSIVE COORDINATOR**

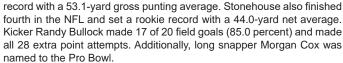
Click For Complete Online Bio

- > Kelly was promoted to offensive coordinator in 2023 after initially joining the Titans in 2022 as passing game coordinator. Prior to joining the Titans, he spent three seasons as the offensive coordinator for the Houston Texans.
- > Kelly arrived in Tennessee with eight years of NFL experience, all with the Texans. He initially joined the Texans as an offensive quality control coach in 2014 and then was named offensive quality control/assistant offensive line coach in 2016. He was promoted to tight ends coach in 2017 and then elevated to offensive coordinator in 2019.
- In 2021, he guided quarterback Davis Mills to the second-best passer rating (88.8) among all rookie quarterbacks.
- ➤ In 2020, he directed an offense that ranked fourth in passing yards and 13th overall. Quarterback Deshaun Watson led the NFL with a careerbest 4,823 passing yards, while also setting career marks in passing touchdowns (33), passer rating (112.7) and lowest interception total
- In 2019, his first season as offensive coordinator, Kelly's offense featured a 3,500-yard passer (Watson), a 1,000-yard receiver (DeAndre Hopkins) and a 1,000-yard rusher (Carlos Hyde).
- ➤ Kelly also has six years of college coaching experience with stops at Penn State (2012-13), Ball State (2011), Minnesota State-Moorhead (2010) and Illinois Wesleyan (2008-09).
- > As a college player, Kelly played 48 games at defensive tackle and served as a team captain for Eastern Illinois.

#### **CRAIG AUKERMAN** ASSISTANT HEAD COACH/SPECIAL TEAMS COORDINATOR

Click For Complete Online Bio

- Aukerman was promoted to special teams coach in 2018. He joined the Titans in January 2017 as the assistant special teams coach.
- In 2022, Aukerman helped rookie punter Ryan Stonehouse lead the league and set a new NFL



- In 2021, kicker Bullock finished ninth in franchise history with 120 points in a single season, while Brett Kern had the league's third-best ratio of punts inside the 20 to touchbacks (18:1). Chester Rogers ranked fifth in the NFL with a 9.8-yard punt return average, the best by a Titans player since 2012 (13.2 by Darius Reynaud). The kickoff coverage unit ranked eighth in the league (20.3-yard average).
- In 2020, Kern's 59.5 percent (22 of 37) of punts placed inside the 20 was the best of any player with at least 30 punts in a season since 1991.
- In 2019, the Titans finished fourth in the NFL in net punting and tied for the NFL lead with four total blocked kicks. Kern was named to his third consecutive Pro Bowl.
- > The 2018 Titans set the NFL kickoff return average record (32.0).
- > Prior to his arrival in Tennessee, he gained 17 years of coaching experience, including 10 seasons on the college level and seven years in the NFL.
- > He spent four seasons (2013-16) with the San Diego Chargers working with their special teams, first as an assistant special teams coach (2013-15) and then as the special teams coordinator (2016).
- > He also spent time in the NFL on the coaching staffs with the Jacksonville Jaguars (2011-12) and Denver Broncos (2010).
- In the college ranks, he coached at Findlay (2000), Miami (Ohio) (2001-02, 2005-08), Western Kentucky (2003-04), and Kent State (2009).
- > Aukerman was a two-time NAIA All-American at the University of Findlay (Ohio), where he played defensive back and wide receiver from 1995-98.

#### **BRIAN BELL ASSISTANT DIRECTOR OF SPORTS PERFORMANCE**

Click For Complete Online Bio

- > Bell joined the Titans in 2018 after spending three seasons with the Houston Texans as assistant strength and conditioning coach. He was a member of back-to-back AFC South Division Championships in his first two campaigns in
- > Bell was an assistant strength and conditioning coach at Penn State from 2012-13 and the head football strength and conditioning coach at his high school alma mater, DeMatha Catholic, in Hyattsville, Md., from
- > Bell was a tight end and fullback at Kent State from 2002-06. In 2007, Bell signed with the Washington Commanders as an undrafted free agent and served on the team's practice squad.

#### SCOTT BOOKER **SAFETIES**

Click For Complete Online Bio

- Booker joined the Titans in 2018 after spending 15 seasons in the college coaching ranks. After two seasons as a defensive assistant, he was promoted to safeties coach in 2020.
- In 2022, Booker helped Kevin Byard lead the Titans with four interceptions and 106 tackles. It

was Byard's second consecutive season in which he led the squad in interceptions, and it was his third straight campaign (2020-22) leading the defense in tackles—all under Booker's tutelage. Safety Andrew Adams, who did not join the team until Week 3, recorded 11 starts, registered a career-high 60 tackles, and added an interception for a touchdown.







#### **TITANS 2023 ASSISTANT COACHES**

2023 Regular Season Week 4: Titans vs. Bengals

- In 2021, Booker helped Byard earn first-team All-Pro and Pro Bowl honors. Byard became the franchise's first player to lead the team in tackles (88) and interceptions (five) in the same season since the team began tracking individual tackle statistics in 1974. Byard's 13 passes defensed led all NFL safeties. Meanwhile, Amani Hooker was a full-time starter for the first time in his career and totaled a career-best 62 tackles.
- In 2020, the Titans defense ranked seventh in the NFL with 15 interceptions, which was most by the Titans since 2012. Byard led the defense and set a career high with 111 tackles.
- ➤ He spent the 2017 season as the safeties coach/special teams coordinator at Nebraska.
- Previously, Booker spent seven years (2010-16) at Notre Dame, as a tight ends/special teams coordinator (2012-16) and offensive intern (2010-11). He coached the secondary at Western Kentucky for one
- > Booker began his coaching career at his alma mater Kent State as a graduate assistant (2003-04) and secondary coach (2005-08).
- The Pittsburgh, Pa., native played collegiately at Kent State.

#### **KYLAN BUTLER** OFFENSIVE ASSISTANT

Click For Complete Online Bio

- > Butler joined the Titans for 2021 as part of the The NFL Bill Walsh Diversity Coaching Fellowship after seven years coaching at the collegiate level.
- > Before arriving in Tennessee, he spent two seasons coaching wide receivers at Morehead State University. He also served as co-special



- ➤ He spent two years at Glenville (W.Va.) State College, first as running backs coach in 2017 and then as offensive coordinator/wide receivers coach in 2018.
- > Butler began his coaching career in 2014 at his alma mater, the University of Arizona, and spent three total seasons as an offensive graduate assistant.
- A native of Antioch, Calif., he appeared in 35 career games as a running back and on special teams for the Arizona Wildcats.

#### **RYAN CROW OUTSIDE LINEBACKERS**

Click For Complete Online Bio

- Crow was promoted to outside linebackers coach in 2021 after initially joining the Titans in 2018. He arrived with seven previous seasons of coaching experience in the college ranks.
- In 2022, Crow worked with versatile defender Denico Autry, who led the defense with eight sacks and a career-high 45 quarterback pressures despite being limited to 12 games. Autry, Rashad Weaver (5.5) and Bud Dupree (four) combined for
- 17.5 of the defense's 39 sacks. In 2021, Titans outside linebackers accounted for 19 total sacks, including 12 sacks by Harold Landry III, who led the team, set a career high and
- ranked 10th in the NFL. Landry was named to his first career Pro Bowl. After serving as a defensive assistant for his first two seasons with the Titans, his title was changed to assistant special teams coach in 2020.
- Crow served as a graduate assistant at Ohio State (2017) and worked primarily with linebackers.
- > Crow spent three seasons at Baldwin Wallace University as offensive coordinator/offensive line coach (2015-16) and offensive line coach (2014). He also spent three seasons at Purdue as a graduate assistant working with the offensive line (2012-13) and one season as assistant strength coach (2011).
- > A native of Findlay, Ohio, Crow played linebacker at Bowling Green and earned a scholarship after initially walking on.

#### **TONY DEWS TIGHT ENDS**

Click For Complete Online Bio

- > Dews joined the Titans in 2018 with 20 previous years of coaching in the college ranks. He spent his first five years with the club as running backs coach before moving to tight ends coach in 2023.
- With Dews as his position coach from 2018 to 2022, Derrick Henry led the NFL with 7,101 rushing yards and 55 rushing touchdowns. During that time, Henry led the NFL in rushing two times (2019 and 2020) and was selected to three
- ➤ In 2022, Henry was named to the Pro Bowl after finishing the season with 1,538 yards and 13 touchdowns. He finished second in the NFL in rushing yards behind Las Vegas Raiders tailback Josh Jacobs (1,653). With a career-high 398 receiving yards, Henry's 1,936 scrimmage yards ranked fifth in franchise history and was the second-best number of his career (2,141 in 2020).
- In 2021, the Titans were fifth in rushing offense, averaging 141.4 rushing yards per game. Henry ranked ninth in the NFL with 937 rushing yards despite missing nine games. With Henry out, D'Onta Foreman (566 rushing yards) and Dontrell Hilliard (350) each set career highs in rushing yards.
- In 2020, the Titans had the NFL's second-ranked rushing offense (168.1 yards per game). Henry led the NFL in rushing for the second consecutive season and produced the eighth 2,000-yard rushing season in league history. Henry's 2,027 rushing yards ranked fifth in NFL history.
- In 2019, the Titans finished third in the NFL in rushing offense with Henry leading the league with 1,540 rushing yards.
- In 2018, the Titans finished with the NFL's seventh-ranked rushing offense, as Henry ranked second in the AFC with 1,059 rushing yards.
- > Prior to his arrival in Tennessee, Dews coached running backs at West Virginia in 2017.
- > Dews had stints coaching wide receivers at Arizona (2012-16), tight ends at Pittsburgh (2011), wide receivers at Michigan (2008-10), wide receivers at West Virginia (2007), linebackers at UNLV (2006), special teams (2005) and tackles/tight ends (2004) at Central Michigan, defensive line at Holy Cross (2002), offensive line at California (Pa.) and defensive line at Millersville (1998). He was a graduate assistant at West Virginia from 1999-2001.
- A native of Clifton, Va., Dews played tight end at Liberty University, where he was the team's leading receiver in both of his final two seasons.

#### **JUSTIN HAMILTON DEFENSIVE QUALITY CONTROL**

- Hamilton joined the Titans in 2023 after 11 seasons coaching in the college ranks.
- He was the defensive coordinator at Virginia Tech from 2020 to 2021. He initially joined the Hokies in 2018 as director of player development-defense and was then promoted to safeties coach in 2019.
- > Prior to his time in Blacksburg, he coached four seasons at VMI, first as outside linebackers/co-special teams coach (2014-16) and one season (2017) as inside linebackers/co-special teams coach. He started his coaching career at Virginia-Wise for three seasons (2011-13).
- > Hamilton played 12 games in the NFL with Cleveland (10 games in 2006) and Washington (two games in 2008), after being a seventh-round selection by the Browns in the 2006 NFL Draft.
- As a college player at Virginia Tech (2002-05), Hamilton played in 52 career games as a defensive back, running back and wide receiver.



**GAME PREVIEW** 

#### **TITANS 2023 ASSISTANT COACHES**

2023 Regular Season Week 4: Titans vs. Bengals

#### **CHRIS HARRIS DEFENSIVE PASS GAME COORDINATOR/ CORNERBACKS**

#### Click For Complete Online Bio

- > Harris was hired in 2023 as defensive pass game coordinator/cornerbacks coach.
- ➤ He arrived in Tennessee with nine previous seasons in the NFL as a coach in addition to eight NFL seasons as a player.



- > From 2020 to 2022, he was the defensive backs coach for the Washington Commanders.
- From 2020-22, the Commanders defense ranked eighth in the NFL in passing yards allowed (213.1 yards per game) and fourth in total yards allowed (323.4 yards per game).
- > The Commanders ended the 2022 season in the top 10 in a number of categories, including total defense (third), passing yards allowed (fourth), points allowed (seventh), third-down defense (first) and redzone defense (eighth).
- > Prior to his time in Washington, Harris spent four seasons (2016-19) with the Los Angeles Chargers as assistant defensive backs coach.
- > He began his coaching career as a defensive quality control coach for the Chicago Bears from 2013 to 2014.
- ➤ Harris played eight seasons at safety with Chicago (2005-06, 2010-11), Carolina (2007-08), Detroit (2011) and Jacksonville (2012). He earned Associated Press second-team All-Pro honors in 2010 with the Bears. His career totals included 16 interceptions in 101 games (88 starts).
- > Harris was selected by the Bears in the sixth round of the 2005 NFL Draft following his collegiate playing career at Louisiana-Monroe.

#### **JASON HOUGHTALING OFFENSIVE LINE**

#### Click For Complete Online Bio

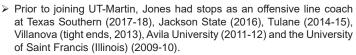
- > Houghtaling (pronounced "HO-tail-ing") was promoted to offensive line coach in 2023. He initially joined the Titans in 2021 as offensive line assistant.
- In 2022, the Titans used six different starting offensive line combinations. Three members of
  - the line recorded career highs in starts: Aaron Brewer (17), Dennis Daley (15) and rookie Nicholas Petit-Frere (16). Petit-Frere became the fourth offensive lineman in the franchise's "Titans era" (1999-present) to start at least 16 games as a rookie, and center Ben Jones was named to his first Pro Bowl. The line helped Derrick Henry finish second in the NFL with 1,538 rushing yards.
- ➤ In 2021, injuries forced the Titans to use seven different starting offensive line combinations, including five different starters at left tackle. However, the offense managed to finish fifth in rushing, averaging 141.4 rushing yards per game. Left guard Rodger Saffold III was named to his first career Pro Bowl.
- ➤ Prior to arriving in Tennessee, he spent 2020 as the offensive line coach at Colgate.
- ➤ Houghtaling spent 12 total seasons over three stints at Wagner College (2006-09, 2011-12, 2014-19), including serving as head coach for the Seahawks from 2015 to 2019.
- > He also served as head coach at Hudson Valley Community College in 2010 and as the offensive coordinator at Cornell in 2013.
- A native of Windsor, N.Y., he attended Lafayette College and played defensive line before injuries ended his career. He graduated from the University of Binghamton.



#### **MATT JONES** OFFENSIVE LINE ASSISTANT

#### Click For Complete Online Bio

- > Jones joined the Titans in 2023 after spending four seasons (2019-22) at the University of Tennessee-Martin, as the team's run game coordinator and tight end/offensive tackle coach.
- > He helped the UT-Martin Skyhawks to back-toback Ohio Valley Conference titles in 2021 and 2022.

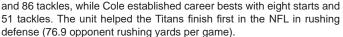


A native of Chicago, III., Jones attended Eastern Illinois University.

#### **BOBBY KING INSIDE LINEBACKERS**

#### Click For Complete Online Bio

- > King joined the Titans in 2022 after spending the previous five seasons with the Houston Texans.
- In 2022, five different players started multiple games at inside linebacker: Zach Cunningham, David Long Jr., Dylan Cole, Monty Rice and Jack Gibbens. Long set career highs with 12 starts



- > King arrived in Tennessee with 12 years of NFL coaching experience, including eight total seasons with the Houston Texans (2017-21, 2011-13). He coached the defensive line in 2021 after leading the inside linebackers from 2017 to 2020.
- In 2020, linebacker Zach Cunningham led the NFL with a career-high 163 tackles on the season.
- In 2018, linebacker Benardrick McKinney earned Pro Bowl honors after posting 105 stops, seven passes defensed, five tackles for loss, 1.5 sacks, a forced fumble and an interception. The Texans 2018 defense led the league in opponent average rushing yards per carry (3.44) and ranked third in rushing yards allowed (1,323).
- Before returning to the Texans in 2017, King spent three seasons (2014-16) with the San Diego Chargers as assistant linebackers coach. His first stint in Houston was as assistant linebackers coach (2012-13) and defensive assistant (2011). He entered the NFL as defensive quality control/assistant linebackers coach for Dallas in 2010.
- > King spent seven seasons in the college game with stops at West Texas A&M (2008-09, 2005), Baylor (2006-07) and his alma mater, Texas-El Paso (2002-03), where he previously was a two-year starter on the defensive line.

#### **ZAK KUHR INSIDE LINEBACKERS ASSISTANT**

- > Kuhr joined the Titans in 2020 after a season as offensive analyst at the University of Texas in 2019.
- > In 2022, five different players started multiple games at inside linebacker. Zach Cunningham, David Long Jr., Dylan Cole, Monty Rice and Jack
- Gibbens. Long set career highs with 12 starts and 86 tackles, while Cole established career bests with eight starts and 51 tackles. The unit helped the Titans finish first in the NFL in rushing defense (76.9 opponent rushing yards per game).
- ➤ In 2021, the rotation at inside linebacker included Rashaan Evans, Jayon Brown, David Long Jr. and Zach Cunningham. The quartet accounted for 212 total tackles and five interceptions, including Long's career highs of 75 tackles and two interceptions.
- > He spent two seasons at Texas State. In addition to coaching running backs for the Bobcats from 2017-18, he was the co-offensive coordinator in 2017 and the offensive coordinator/assistant head coach in 2018.
- > He coached running backs at Rutgers in 2016.



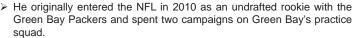
#### **TITANS 2023 ASSISTANT COACHES**

- > Following the 2013 season as a graduate assistant at Old Dominion, he spent two years at James Madison, where he coached running backs in 2014 and added co-offensive coordinator to his title in 2015.
- ➤ He interned under Urban Meyer at Ohio State from 2011 to 2012 after a two-year stint as a special teams coordinator at Edward Waters College.
- A native of Jacksonville, Fla., he attended the University of Florida.

#### **ANTHONY LEVINE SPECIAL TEAMS ASSISTANT**

#### Click For Complete Online Bio

- > Levine joined the Titans in 2023 after spending the 2022 campaign working in coaching and scouting for the Baltimore Ravens.
- He spent 10 years playing for the Ravens (2012-21), gaining notoriety as one of the league's top performers on special teams.



- During his playing career, he appeared in 146 games and recorded 62 special teams stops, one forced fumble and one fumble recovery. As a defensive back/linebacker, he additionally tallied five starts, 149 tackles and two interceptions.
- ➤ In Baltimore, he earned the nickname "Co-Cap" for his status as special teams captain.
- A native of Abbeville, La., Levine was a defensive back for four seasons at Tennessee State University (2006-09).



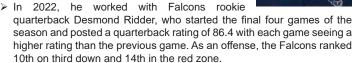
#### Click For Complete Online Bio

- Locust joined the Titans in 2023 after four seasons (2019-22) as the assistant defensive line coach for the Tampa Bay Buccaneers.
- During her four-year tenure in Tampa Bay, the Buccaneers led the NFL in rushing defense, allowing only 92.3 yards per game. Additionally,
  - the team ranked fifth in sacks (187), third in tackles for loss (348), first in quarterback hits (452) and fifth in takeaways (102). Nose tackle Vita Vea earned his first Pro Bowl selection (2021), while totaling 15 sacks between 2019 and 2022, a total that led all nose tackles. Locust joined fellow Buccaneers assistant Maral Javadifar in becoming the first women on an NFL coaching staff to win a Super Bowl (LV).
- Prior to joining Tampa Bay, Locust served as the assistant defensive line coach for the Birmingham Iron of the Alliance of American Football and served as a coaching intern with the Baltimore Ravens during their 2018 training camp.
- Locust also spent time coaching with the Lehigh Valley Steelhawks (National Arena League), Central Penn Capitals (NAL), the York Capitals (American Indoor Football), the Central Penn Piranha (semiprofessional) and her high school alma mater, Susquehanna Township (Harrisburg, Pa.) High School.
- ➤ She attended Temple University and also played football (2004-08) for the Central Penn Vipers in the Independent Women's Football League.

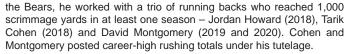
#### **CHARLES LONDON** PASS GAME COORDINATOR/ **QUARTERBACKS**

#### Click For Complete Online Bio

London re-joined the Titans in 2023 after spending the 2021 and 2022 seasons with the Atlanta Falcons as quarterbacks coach. He previously served on the Titans staff in 2011.



➤ Prior to joining the Falcons, London spent three seasons (2018-20) with the Chicago Bears as running backs coach. During his time with



- ▶ London spent four seasons with the Houston Texans (2014-17) as running backs coach after two seasons at Penn State (2012-13) as running backs coach/recruiting coordinator.
- ➤ He entered the coaching profession as a graduate assistant (2004-05) and then running backs coach (2006) at his alma mater, Duke, followed by a stint as offensive quality control coach in Chicago (2007-09), a season as a pro scout in Philadelphia (2010) and one season with the Titans as offensive assistant/quality control coach (2011).

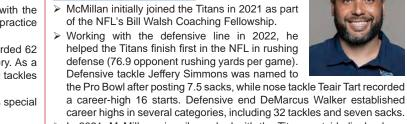
#### **CLINTON McMILLAN DEFENSIVE LINE ASSISTANT**

Click For Complete Online Bio

- In 2021, McMillan primarily worked with the Titans outside linebackers. The group accounted for 19 total sacks, including 12 sacks by Harold Landry III, who led the team, set a career high and ranked 10th in the NFL. Landry was named to his first career Pro Bowl.
- McMillan was a senior analyst at Florida State from 2020 until joining the Titans in 2021.
- McMillan was defensive line coach at the University of Tennessee at Martin from 2017-19 and also held the titles of defensive run game coordinator and co-special teams coordinator in his time with the Skyhawks. He coached four all-conference performers during his tenure and in 2019 helped UTM lead the conference with 25 sacks.
- > He began his coaching career at Sanford Seminole High School and Winter Park High School before stints at Weber State (2012-14), Marshall (2014-16) and Ohio Dominican (2017).
- > McMillan played four years at defensive tackle for the University of Florida, appearing in 48 games and helping the Gators win the 2006 national championship.

#### **ROB MOORE WIDE RECEIVERS**

- Moore joined the Titans in 2018 with 16 years of NFL experience as a player and coach.
- > In 2022, rookie wide receiver Trevlon Burks ranked ninth among NFL rookies with 444 receiving yards on 33 catches. Nick Westbrook-Ikhine recorded a career-high 13 starts, while
  - Robert Woods came back from a knee injury to lead the team with 53 catches and 527 yards in his first season in Tennessee.
- In 2021, A.J. Brown posted a team-best 63 receptions, 869 receiving yards and five touchdown catches, becoming the first player in franchise annals to begin his career with at least 50 receptions and five touchdown receptions in three consecutive seasons. Nick Westbrook-Ikhine set career highs with 38 receptions, 476 receiving yards and four touchdown catches, helping to make up for significant time lost in 2021 by the receiving corps due to injuries. Brown, Julio Jones, Marcus Johnson, Cameron Batson and Racey McMath all had at least one stint on injured
- In 2020, Brown was selected to the Pro Bowl in his second year after posting 70 receptions for 1,075 yards and 11 touchdowns. Corey Davis set career highs with 984 receiving yards and five touchdowns and tied his career high with 65 catches.
- In 2019, Brown led the 2019 NFL rookie class in receiving yards (1,051), tied for the rookie lead in touchdown receptions (eight), ranked fifth among rookies in receptions (52) and ranked second among all NFL players in receiving average (20.2).





#### **TITANS 2023 ASSISTANT COACHES**

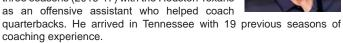
- In 2018, Davis, led the offense in his second season with 65 receptions, 891 receiving yards and four touchdowns, seeing dramatic increases from his rookie campaign.
- Moore spent three seasons (2015-17) as the wide receivers coach for the Oakland Raiders and one year (2014) with the Buffalo Bills.
- During his three years in Oakland, he worked with Amari Cooper and Michael Crabtree, who totaled 435 receptions, 5,556 receiving yards and 43 touchdowns in that time.
- During his one year in Buffalo, he worked with Sammy Watkins, who set franchise records for a rookie with 65 receptions for 982 yards.
- Moore also spent time coaching at Syracuse (2010-13), Phoenix (Ariz.) Junior College (2009) and Montclair (N.J.) High School (2002-03).
- A native of Hempstead, N.Y., Moore had a 12-year NFL career playing for the New York Jets (1990-94) and Arizona Cardinals (1995-2001).

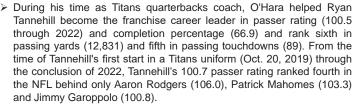
#### PAT O'HARA **PASSING GAME ANALYST**

Click For Complete Online Bio

coaching experience.

- O'Hara became the passing game analyst in 2023 after serving as quarterbacks coach from 2018 through 2022.
- ➤ He arrived in Tennessee in 2018 after spending three seasons (2015-17) with the Houston Texans as an offensive assistant who helped coach





- In 2021, Tannehill placed third on the franchise's single-season passing charts in attempts (531), completions (357) and completion percentage (67.2), and he ranked fourth with 3,734 passing yards.
- In 2020, Tannehill ranked fifth in the NFL with a 106.5 passer rating, which was second in franchise history behind Tannehill's own 2019 record of 117.5. Tannehill produced top-five numbers on several other franchise single-season lists in 2020, including 40 total touchdowns (first), 3,819 passing yards (third), 33 touchdown passes (tied for second), 65.5 completion percentage (fourth) and 7.9 yards per attempt (tied for fifth).
- ▶ In 2019, Tannehill led the NFL in passer rating (117.5—fourth in NFL history) and passing average (9.6). Tannehill set franchise records in both categories in addition to the team's completion percentage benchmark (70.3).
- ➤ In 2018, quarterback Marcus Mariota set a then-franchise record with a 68.9 completion percentage. He also finished with a career-best average of 7.64 yards per attempt and a career-low eight interceptions.
- O'Hara spent 10 years coaching in the Arena Football League, including stints as a head coach for the Los Angeles Avengers (2009), Tri-Cities Fever (AF2, 2009), Orlando Predators (2010-11) and New Orleans Voo-Doo (2012-14).
- He was an offensive coordinator for the AFL's Tampa Bay Storm for three seasons (2005, 2007-08).
- A native of Santa Monica, Calif., O'Hara was a 10th round selection for the Tampa Bay Buccaneers in the 1991 NFL Draft.

#### **JUSTIN OUTTEN RUN GAME COORDINATOR/ RUNNING BACKS**

Click For Complete Online Bio

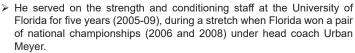
- > Outten (pronounced "OW-ten") joined the Titans coaching staff in 2023 after one season as the offensive coordinator for the Denver Broncos.
- Outten arrived in Tennessee with 17 years of coaching experience, including seven seasons in
- In 2022, the Broncos tied for fifth place in the NFL in completions of 25plus yards, trailing only Kansas City (49), Philadelphia (38), Miami (37)

- and New England (36). Outten, who called plays for the Broncos in the last two games of the season, helped the offense post 471 total yards of offense in Week 18, which was the most by the team in a single game since Jan. 3, 2016.
- Outten coached tight ends with the Green Bay Packers from 2019 through 2021, during which time the unit collectively tallied 60-plus catches and 700-plus receiving yards in each of his three seasons. During his tenure in Green Bay, six different tight ends registered at least one touchdown reception, which tied for the second-most in the NFL during that span.
- In 2020, Outten coached tight end Robert Tonyan, who recorded 52 receptions for 586 yards (11.3 avg.). Tonyan totaled 11 touchdown receptions to set the single-season franchise mark for the position and tie All-Pro Travis Kelce for the league lead among tight ends.
- > Outten joined the Atlanta Falcons in 2016 as an offensive intern and then as an offensive assistant in 2017 and 2018, helping to coach the offensive line
- In addition to his time in the NFL, Outten spent eight seasons (2008-15) coaching at Westfield High School in Houston after beginning his coaching career at his alma mater, Syracuse University (2007).
- > The Doylestown, Pa., native was a three-year letterwinner at Syracuse, and over his final two seasons as a player (2005-06), he appeared in all 23 games (22 starts) at center and was named team captain as a senior.

#### **FRANK PIRAINO DIRECTOR OF SPORTS PERFORMANCE**

Click For Complete Online Bio

- > Piraino joined the Titans in 2019 after serving as head strength and conditioning coach for football at Boston College, where he spent six total seasons (2013-18).
- > Piraino joined head coach Steve Addazio at Boston College after spending two seasons (2011-12) as his head strength and conditioning coach at Temple and one year as the head strength and conditioning coach for football at Marshall (2010).



- > He also spent time at Notre Dame (2004), Michigan State (2003-04) and Walsh Jesuit (Cuyahoga Falls, Ohio) High School (2000-03), as well as an internship with the Cleveland Indians (2000-01).
- Piraino graduated from the University of Akron and later earned a master's degree from Michigan State.

#### **TOM QUINN** SPECIAL TEAMS ASSISTANT

- Quinn joined the Titans in 2023 after one season on the staff at Army.
- He totaled 16 seasons (2006-21) on the staff at the New York Giants working with special teams. He first arrived in New York in 2006 as assistant special teams coach, and the following year he
- was elevated to special teams coordinator, a position he held for 11 years (2007-17) before spending his final four seasons with the Giants (2018-21) as assistant special teams coach.
- > During his Giants tenure, he worked under four different head coaches, starting with Tom Coughlin and ending with Joe Judge, and he helped the team capture two Super Bowl titles.
- > Before joining the NFL coaching ranks, he served 15 seasons in college coaching, including four seasons (2002-05) at Stanford coaching special teams. He also had stints at Davidson, James Madison, Boston University, Holy Cross and San Jose State.
- A native of Pasadena, Calif., he played linebacker at Arizona from 1986 to 1990.





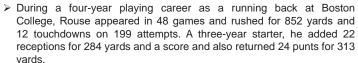
# **TITANS 2023 ASSISTANT COACHES**

# **TYLER ROUSE** SPORTS PERFORMANCE ASSISTANT

Click For Complete Online Bio

🕡 TennesseeTitans.com/Media

- > Rouse joined the Titans in 2022 as sports performance assistant after five seasons coaching in the collegiate ranks.
- In 2021, Rouse was on the staff at Colorado State University as assistant strength and conditioning coach. He spent the previous four seasons (2017-20) with the same title at his alma mater, Boston College.

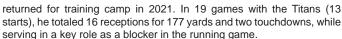


The Baldwinsville, N.Y., native received his bachelor's degree from Boston College in 2017 and added a master's in sport administration

# **LUKE STOCKER OFFENSIVE ASSISTANT**

Click For Complete Online Bio

- Stocker joined the coaching staff in 2023 following 11 years in the NFL as a player.
- > As a player, Stocker was signed by the Titans as a free agent during the 2017 campaign and stayed with the club through 2018, head coach Mike Vrabel's first season in Tennessee. He also



- A fourth-round pick by the Tampa Bay Buccaneers in the 2011 NFL Draft, Stocker spent six-plus seasons with the Buccaneers until joining the Titans. He later appeared in games for the Atlanta Falcons (2019-20) and Minnesota Vikings (2021). In 142 career games, he registered 91 starts and 85 receptions for 705 yards and five touchdowns. He also participated in two playoff games with the Titans in 2017.
- ➤ The Berea, Ky., native attended the University of Tennessee (2007-10), where he tied a then-school record with 52 career games played, totaling 85 receptions for 956 yards and eight touchdowns.

# **JOHN STREICHER DIRECTOR OF FOOTBALL ADMINISTRATION**

Click For Complete Online Bio

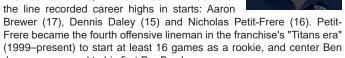
Streicher was promoted to director of football administration in 2023. He served as the coordinator of football development from 2020 to 2022 after beginning his tenure with the team as assistant to head coach Mike Vrabel from 2018 to 2019.



- ➤ Working closely with Vrabel, Streicher helped the Titans finish with four winning records and three postseason appearances in his first five seasons with the organization (2018-22). Vrabel finished the 2022 campaign ranked third in Titans/Oilers history among head coaches with 50 career wins, including postseason.
- > Streicher joined the Titans in 2018 following two years (2016-17) as Texas State's director of football operations. There he managed the dayto-day operations of the program and oversaw recruiting under Bobcats head coach Everett Withers.
- From 2014-15, Streicher served on James Madison's football staff. He was promoted to the director of football operations and player personnel in 2015 after originally joining JMU as special assistant to the head
- A native of Cincinnati, Ohio, Streicher went to James Madison after spending six seasons on the football staff at Ohio State.

# **MIKE SULLIVAN** ASSISTANT OFFENSIVE LINE

Click For Complete Online Bio

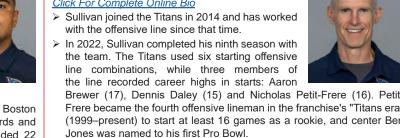


- In 2021, injuries forced the team to use seven starting offensive line combinations, including five different starters at left tackle. The offense still managed to finish fifth in rushing (141.4 rushing yards per game). Left guard Rodger Saffold III was named to his first career Pro Bowl.
- In 2020, the Titans ranked second in rushing (168.1 yards per game) and sixth in sacks allowed (25). Henry recorded the fifth-highest singleseason rushing total in NFL history with an NFL-high 2,027 rushing yards.
- In 2019, the Titans finished third in the NFL in rushing offense with Henry leading the league in rushing yards (1,540). Rookie Nate Davis started 15 consecutive games (including playoffs) at right guard.
- > He joined the Titans in 2014 after one season as offensive line coach for the Cleveland Browns (2013). He had two other stints with the Browns (2001-04 and 2007-08) and also spent four seasons (2009-12) as offensive line coach for the San Diego Chargers.
- > He has three seasons of college experience, as offensive line coach for Western Michigan (2005-06) and as a graduate assistant for his alma mater, the University of Miami (Fla.) (2000). He began his coaching career in 1997, spending five seasons coaching in Europe.
- A native of Chicago, III., Sullivan played in 48 games for the Tampa Bay Buccaneers from 1992-95.

# **TERRELL WILLIAMS** ASSISTANT HEAD COACH-DEFENSE/ **DEFENSIVE LINE**

Click For Complete Online Bio

- > Williams was promoted to assistant head coachdefense/defensive line in 2023 after spending five seasons as defensive line coach.
- > He initially joined the Titans in 2018 with 20 previous years of coaching experience, including six seasons in the NFL.
- In 2022, he helped the Titans lead the NFL in rushing defense, as the unit allowed only 76.9 opponent rushing yards per game—the second-lowest number in franchise history. Defensive tackle Jeffery Simmons was named to his second Pro Bowl after posting 7.5 sacks, while nose tackle Teair Tart recorded a career-high 16 starts. Defensive end DeMarcus Walker established career highs in several categories, including 32 tackles and seven sacks.
- In 2021, the Titans defensive line accounted for 22 total sacks, including nine sacks by Denico Autry, who tied his career high. Simmons was named to his first career Pro Bowl after setting career highs in several categories, including sacks (8.5).
- ➤ In 2020, Simmons became the first player in the franchise's "Titans era" (since 1999) to post at least three fumble recoveries, three sacks and five passes defensed in the same season.
- In 2018 and 2019, Williams helped Jurrell Casey earn his fourth and fifth Pro Bowl berths.
- > Williams spent three seasons coaching the defensive line with the Miami Dolphins (2015-17). During that time, Cameron Wake tallied 29 sacks, the eighth-highest total by a player, and Ndamukong Suh posted 15.5 sacks, the eighth-highest number of sacks among defensive tackles.
- > Williams also spent three seasons coaching the defensive line with the Oakland Raiders (2012-14).
- Williams also spent time at Texas A&M (2010-11), Purdue (2006-09), Akron (2004-05), Youngstown State (2002-03), North Carolina A&T (1999-2001) and Fort Scott Community College (1998).
- A native of Los Angeles, Calif., Williams played collegiately at East Carolina as a nose tackle.





# **NISSAN STADIUM**

In 2015, the Titans and Nissan North America announced the formation of a 20-year, exclusive namingrights partnership that

# SSAN STADIUM

2023 Regular Season Week 4: Titans vs. Bengals

rebranded Nashville's downtown stadium as Nissan Stadium.

Nissan Stadium hosts all Titans home football games, Tennessee State University football games, the Music City Bowl, the CMA Music Festival, major concerts and numerous other events.

The procurement of naming rights to Nissan Stadium fit the automotive company's 'Fewer, Bigger, Better' marketing strategy, which has included ongoing sponsorships of NBC's 'The Voice,' the Heisman House college football program and a major advertising presence in this year's Super Bowl. Nissan is also now the official automotive partner of the Tennessee Titans.

Nissan's ever-growing footprint in Tennessee includes vehicle and powertrain manufacturing facilities in Smyrna and Decherd respectively, along with its North American headquarters in Franklin.

The Nissan Smyrna Plant began operations in 1983 and employs more than 8,400 people. In 2014, the Smyrna plant assembled more than 648,000 vehicles, making it the highest volume automotive assembly plant in North America. Nissan also has a major manufacturing presence in Canton, Miss., along with research and development groups in California, Arizona and Michigan. In total, the company employs more than 22,000 employees in the U.S.

One component of the Titans-Nissan partnership is assisting charitable organizations throughout Middle Tennessee in an array of community outreach programs. A centerpiece of this is the annual "Taste of Titans" charitable event, for which Nissan serves as presenting sponsor. During the course of a 20-year relationship, a total of more than \$1 million resulting from these annual events is anticipated to be distributed to local non-profit organizations.

Nissan Stadium is a city-owned venue that has housed the Titans since 1999. The naming rights agreement includes the opportunity for Nissan branding on the exterior of the stadium, as well as stadium signage and other unique displays inside the stadium. LP Building Products held the naming rights to the stadium from 2006 until the Nissan partnership was established in 2015.

### Titans/Oilers all-time regular-season record by home venue:

Stadium	Seasons	W-L-T	Pct.
Jeppesen Stadium	1960-1964	25-11-0	.694
Rice Stadium	1965-1967	11-10-0	.524
Astrodome	1968-1996	113-103-2	.523
Liberty Bowl	1997	6-2-0	.750
Dudley Field (Vanderbilt Stadium)	1998	3-5-0	.375
Nissan Stadium	1999-2023	111-83-0	.572



# **TICKET INFORMATION**

Tickets for the 2023 season at Nissan Stadium are now on sale. To find out about ticket options, fans can visit TennesseeTitans.com/tickets, email ticketsales@titans.nfl.com or call (615) 565-4200. Information on season ticket memberships, single-game tickets, flex plans, group tickets, suite sales and "Fireball Fast Passes" is available.

Titans season ticket members receive the best seat locations at the best price, flexible interest-free payment plans and playoff ticket priority. Additional benefits include access to exclusive VIP events year-round, special discounts on concession items, pre-sales to Nissan Stadium events and concerts, and a unique season ticket member gift each season.

# **NISSAN STADIUM RECORD WHEN...**

The Titans at Nissan Stadium (1999-present):

	Games	Record	Pct.	
Regular Season	194	111-83	.572	
Postseason	6	2-4	.333	
Combined	200	113-87	.565	

Record When	Reg. Season	Playoffs	
September	23-17	<del>-</del>	
October	26-21		
November	25-19		
December	34-25		
January	3-1	2-4	
Thursday	5-4		
Friday	0-1		
Saturday	2-2	2-2	
Sunday	96-73	0-2	
Monday	7-3		
Tuesday	1-0		
Against own division	44-34	0-1	
Against AFC	81-64	2-4	
Against NFC	30-19		_
Overtime games	8-6	1-0	
In primetime	14-12		
Temperature 80+	7-6		
Temperature <40	10-11	1-2	_
Titans score 20 points	92-34	2-0	
Titans score 30 points	39-6	1-0	
Titans allow <20 points	71-14	1-2	
Titans allow <10 points	16-0		_
Titans net 300 yards	82-50	1-3	
Opponents net <300 yard	ds 52-12	1-2	
Titans commit 0 turnover	s 38-12		
Titans force 2 turnovers	71-25		

# WINNING AT HOME

Since the 2016 season, the Titans have been one of the NFL's most successful teams at home. From 2016 through 2023, their 37-21 record (.638) at Nissan Stadium is tied for the league's 10th-best mark.

Highest winning percentage in home games (regular season) since 2016:

Tea	m	Wins	Losses	Ties	Win Pct
1.	Kansas City Chiefs	45	14	0	.763
2.	Green Bay Packers	43	14	1	.750
3.	Dallas Cowboys	40	18	0	.690
4.	Pittsburgh Steelers	40	18	1	.686
5.	Baltimore Ravens	40	19	0	.678
6.	Buffalo Bills	39	19	0	.672
7.	New England Patriots	39	20	0	.661
	Minnesota Vikings	39	20	0	.661
9.	Philadelphia Eagles	37	20	1	.647
10.	Tennessee Titans	37	21	0	.638
	New Orleans Saints	37	21	0	.638
	Miami Dolphins	37	21	0	.638

# TITANS/OILERS ALL-TIME RECORD

TennesseeTitans.com/Media

### W Regular Season: 492 471 6 269 213 2 202 279 4

### Home Road As Titans (1999-present) 204 185 0 As Oilers (1960-1998) 267 307 6 Postseason: 23 0 17 Home 0 6 Road 11 15 0 Super Bowl (XXXIV) 0 1 0 As Titans (1999-present) 10 0 As Oilers (1960-1998) 13

All-time playoff appearances by the Oilers/Titans: 1960, 1961, 1962, 1967, 1969, 1978, 1979, 1980, 1987, 1988, 1989, 1990, 1991, 1992, 1993, 1999, 2000, 2002, 2003, 2007, 2008, 2017, 2019, 2020, 2021

All-time division titles by the Oilers/Titans: 1960, 1961, 1962, 1967, 1991, 1993, 2000, 2002, 2008, 2020, 2021

# WINNING IN THE AFC SOUTH

From 2017 through 2022, the Titans built the best division record in the AFC South. They had twice as many wins as losses in the division during that stretch, going 24-12 (.667) against the Colts, Texans and Jaguars.

Best division winning percentage in the AFC South from 2017–2022:

Tea	ım	Wins	Losses	Ties	Win %
1.	Tennessee Titans	24	12	0	.667
2.	Indianapolis Colts	17	18	1	.486
3.	Houston Texans	17	18	1	.486
4.	Jacksonville Jaguars	13	23	0	.361

# SEVEN-POINT COMEBACKS UNDER VRABEL

Mike Vrabel's Titans have won seven times after trailing by at least seven points in the fourth quarter, most recently accomplishing the feat twice in 2021. Since Vrabel's tenure began in 2018, only the Green Bay Packers have had more fourth-quarter comebacks of seven or more points than the Titans.

Most victories since 2018 after trailing by seven or more points in the fourth quarter:

Tea	m	Wins	
1.	Green Bay Packers	9	
2.	Tennessee Titans	7	
	Minnesota Vikings	7	
4.	Kansas City Chiefs	6	
	Tampa Bay Buccaneers	6	
	Pittsburgh Steelers	6	
	New York Jets	6	
8.	New Orleans Saints	5	
	Washington Commanders	5	
	Las Vegas Raiders	5	
	New York Giants	5	
	Los Angeles Chargers	5	

Titans wins from 2018 to 2023 after trailing by seven or more points in the fourth quarter:

		Largest 4th	
Date	Opponent	Quarter Deficit	Final Score
Sept. 30, 2018	Philadelphia	10-17	26-23 (OT)
Dec. 2, 2018	N.Y. Jets	13-22	26-22
Nov. 10, 2019	Kansas City	20-29	35-32
Oct. 18, 2020	Houston	29-36	42-36 (OT)
Nov. 22, 2020	at Baltimore	13-21	30-24 (OT)
Sept. 19, 2021	at Seattle	16-30	33-30 (OT)
Oct. 18, 2021	Buffalo	24-31	34-31



# **WINNING CLOSE GAMES**

Since the beginning of the 2018 season, when Mike Vrabel began his tenure as Titans head coach, no NFL team has more wins than the Titans in games decided by three points or less. They won 16 games by three points or less from 2018 to 2022 and had a .640 winning percentage in such contests (16-9).

Most wins in games decided by three points or less, 2018-2023:

m	W	L	Т	Win%	
Tennessee Titans	17	10	0	.630	
New Orleans Saints	15	10	0	.600	
Los Angeles Chargers	15	16	0	.484	
Baltimore Ravens	14	12	0	.538	
Kansas City Chiefs	13	9	0	.591	
Green Bay Packers	13	7	1	.643	
Pittsburgh Steelers	13	8	2	.609	
Seattle Seahawks	13	9	0	.591	
Las Vegas Raiders	13	11	0	.542	
Indianapolis Colts	11	11	1	.500	
Cleveland Browns	11	10	1	.523	
Houston Texans	11	9	1	.548	
Minnesota Vikings	11	10	1	.523	
	New Orleans Saints Los Angeles Chargers Baltimore Ravens Kansas City Chiefs Green Bay Packers Pittsburgh Steelers Seattle Seahawks Las Vegas Raiders Indianapolis Colts Cleveland Browns Houston Texans	Tennessee Titans New Orleans Saints Los Angeles Chargers Baltimore Ravens Kansas City Chiefs Green Bay Packers Pittsburgh Steelers Seattle Seahawks Las Vegas Raiders Indianapolis Colts Cleveland Browns Houston Texans	Tennessee Titans         17         10           New Orleans Saints         15         10           Los Angeles Chargers         15         16           Baltimore Ravens         14         12           Kansas City Chiefs         13         9           Green Bay Packers         13         7           Pittsburgh Steelers         13         8           Seattle Seahawks         13         9           Las Vegas Raiders         13         11           Indianapolis Colts         11         11           Cleveland Browns         11         10           Houston Texans         11         9	Tennessee Titans         17         10         0           New Orleans Saints         15         10         0           Los Angeles Chargers         15         16         0           Baltimore Ravens         14         12         0           Kansas City Chiefs         13         9         0           Green Bay Packers         13         7         1           Pittsburgh Steelers         13         8         2           Seattle Seahawks         13         9         0           Las Vegas Raiders         13         11         0           Indianapolis Colts         11         11         1           Cleveland Browns         11         10         1           Houston Texans         11         9         1	Tennessee Titans         17         10         0         .630           New Orleans Saints         15         10         0         .600           Los Angeles Chargers         15         16         0         .484           Baltimore Ravens         14         12         0         .538           Kansas City Chiefs         13         9         0         .591           Green Bay Packers         13         7         1         .643           Pittsburgh Steelers         13         8         2         .609           Seattle Seahawks         13         9         0         .591           Las Vegas Raiders         13         11         0         .542           Indianapolis Colts         11         11         1         .500           Cleveland Browns         11         10         1         .523           Houston Texans         11         9         1         .548

# TITANS ON LONG REST

Since Mike Vrabel became the head coach of the Titans in 2018, the Titans are 5-0 following their bye. That includes a Week 7 win over the Indianapolis Colts following the Titans' bye in 2022.

Additionally, the Titans are 4-1 since 2018 on Sundays following a Thursday game the previous week.

Best winning percentage from 2018 to 2023 with nine or more rest days between games (regular season):

Tea	m	Games	Wins	Losses	Ties	Win Pct
1.	Tennessee Titans	10	9	1	0	.900
	Pittsburgh Steelers	10	9	1	0	.900
3.	Buffalo Bills	10	8	2	0	.800
	Baltimore Ravens	10	8	2	0	.800
5.	New Orleans Saints	9	7	2	0	.778
6.	Kansas City Chiefs	11	8	3	0	.727
	Atlanta Falcons	11	8	3	0	.727
8.	Indianapolis Colts	10	7	3	0	.700
	New England Patriots	10	7	3	0	.700
10.	Dallas Cowboys	12	8	4	0	.667

Note: Does not include season openers; nine-day rest period does not include game days



# **MOST PLAYERS FROM 2021-22**

In each of the 2021 and 2022 seasons, the Titans led the NFL in the total number of players who played in at least one game. Over that time, the Titans had 137 different players take the field. The next-closest team was the Chicago Bears with 133 total players used.

In 2022, the Titans led the NFL with 86 players who participated in a game, including a league-high 40 players who played on defense and a league-high 74 players who played on special teams. Their 36 different offensive players ranked sixth.

During the 2021 regular season, a total of 91 players appeared in at least one game for the Titans. It was the most in NFL history outside of the 1987 strike season that included replacement players.

### Most total players used in 2022:

Tea	m	Players	
1.	Tennessee Titans	86	
2.	Arizona Cardinals	84	
3.	Denver Broncos	81	
4.	Los Angeles Rams	80	
5.	Chicago Bears	78	
	New York Giants	78	
7.	Baltimore Ravens	76	
	Detroit Lions	76	
9.	New Orleans Saints	75	
10.	Houston Texans	74	

### Most total players used from 2021 to 2022:

Tea	ım	Players	
1.	Tennessee Titans	137	
2.	Chicago Bears	133	
3.	Las Vegas Raiders	122	
4.	Houston Texans	120	
	New York Giants	120	
6.	New York Jets	118	
7.	Detroit Lions	116	
	New Orleans Saints	116	
9.	Arizona Cardinals	115	
	Cleveland Browns	115	

# Most players used in a single NFL season (does not include 1987 strike season):

Tea	m	Season	Players
1.	Tennessee Titans	2021	91
2.	New York Jets	2021	87
3.	Tennessee Titans	2022	86
4.	Houston Texans	2021	85
	Detroit Lions	2021	85
	New Orleans Saints	2021	85
7.	Arizona Cardinals	2022	84
	San Francisco 49ers	2020	84
	Miami Dolphins	2019	84
10.	Washington Commanders	2021	82



# **LEAST PENALIZED TEAMS FROM 2018-2023**

Under head coach Mike Vrabel, who was named to his current post in 2018, the Titans have been one of the NFL's least penalized teams.

In 2018, the Titans were called for only 82 penalties, leading the NFL and setting a team record for the lowest number in a 16-game season (since 1978, excluding strike-shortened 1982 and 1987 seasons). They received no more than four penalties in nine of their 16 games. The previous franchise record for fewest penalties in a 16-game season was 84 by the 1983 Oilers.

### Fewest total penalties from 2018-2023:

Tea	m	Penalties
1.	Los Angeles Rams	450
2.	Cincinnati Bengals	452
3.	New England Patriots	466
4.	Indianapolis Colts	476
5.	Green Bay Packers	477
6.	Atlanta Falcons	479
7.	Minnesota Vikings	483
8.	Chicago Bears	492
9.	Washington Commanders	500
	New York Giants	500
11.	Tennessee Titans	502

# **RED ZONE SUCCESS SINCE 2019**

During the last five seasons, the Titans have fielded one of the NFL's most efficient offenses in the red zone. From 2019 to 2022, they had 148 touchdowns in 212 possessions inside their opponent's 20-yard line.

During the 2019 campaign alone, they scored touchdowns on 75.6 percent (34 of 45) of their drives inside the opponent's 20-yard line to lead the league. That was the third-best figure in the NFL since 1991 and the highest since the 2013 Denver Broncos (76.1 percent).

In 2022, the Titans ranked sixth in the NFL with a red-zone efficiency of 64.3 percent. They scored 27 touchdowns on 42 drives inside the 20.

### Top red zone offenses (touchdown percentage) from 2019-2023:

Team		RZ Drives	Touchdowns	TD Pct.
1.	Tennessee Titans	221	151	68.3%
2.	Philadelphia Eagles	226	146	64.6%
3.	Green Bay Packers	243	156	64.2%
4.	Minnesota Vikings	242	154	63.6%
5.	Tampa Bay Buccaneer	rs 239	150	62.8%
6.	Kansas City Chiefs	261	163	62.5%
7.	Cleveland Browns	217	135	62.2%
8.	Seattle Seahawks	232	144	62.1%
9.	Buffalo Bills	260	158	60.8%
10.	New Orleans Saints	239	145	60.7%

# Top red zone offenses (touchdown percentage) in 2022:

Tea	m	RZ Drives	Touchdowns	TD Pct.
1.	Dallas Cowboys	56	40	71.4%
2.	Kansas City Chiefs	72	50	69.4%
3.	Philadelphia Eagles	59	40	67.8%
4.	Detroit Lions	68	45	66.2%
5.	Cincinnati Bengals	57	37	64.9%
6.	Tennessee Titans	42	27	64.3%
7.	New York Giants	49	31	63.3%
8.	Minnesota Vikings	64	40	62.5%
9.	Buffalo Bills	58	35	60.3%
10.	Miami Dolphins	50	30	60.0%

2023 Regular Season Week 4: Titans vs. Bengals



# **GOAL-TO-GO SINCE 2019**

From 2019 through 2022, the Titans were the most efficient NFL team in scoring in goal-to-go situations. Over that time period, they reached the end zone 97 times in 107 total goal-to-go possessions (90.7 percent).

In 2022, they led the NFL in the category for the fourth consecutive season, crossing the goal line 15 times in 16 opportunities for a rate of 93.8 percent.

Since 2000, the Titans own the best two single-season goal-to-go percentages in the NFL. The 2020 squad established the best mark in that period with a 94.1 percentage (32 of 34), followed by their 2022 effort.

### Best goal-to-go touchdown efficiency from 2019-2023:

Team		Poss	TD	Pct	
1.	Tennessee Titans	109	99	90.8%	
2.	Seattle Seahawks	106	85	80.2%	
3.	New York Giants	89	70	78.7%	
4.	Philadelphia Eagles	140	109	77.9%	
5.	Kansas City Chiefs	158	121	76.6%	
6.	Tampa Bay Buccaneers	153	117	76.5%	
7.	Detroit Lions	122	93	76.2%	
8.	Green Bay Packers	134	102	76.1%	
9.	Los Angeles Rams	133	101	75.9%	
10.	Cleveland Browns	120	91	75.8%	

# **TOP RUSHING OFFENSES SINCE 2020**

From 2020 through 2022, the Titans were one of the NFL's most productive rushing offenses. Their 144.5 rushing yards per game ranked fourth in the NFL behind only the Baltimore Ravens (165.4), Cleveland Browns (146.7) and Philadelphia Eagles (145.0).

In 2021, the Titans finished with the fifth-ranked rushing offense (141.4 yards per game). That followed a 2020 campaign in which they ranked second in rushing (168.1).

# NFL's top-ranked <u>rushing offenses</u> from 2020 to 2023 (yards per game):

Tea	m	Rush Yards Per Game
1.	Baltimore Ravens	165.0
2.	Cleveland Browns	147.5
3.	Philadelphia Eagles	146.3
4.	Tennessee Titans	141.4
5.	Chicago Bears	131.8
6.	San Francisco 49ers	130.2
7.	Buffalo Bills	127.2
8.	Indianapolis Colts	127.0
9.	Arizona Cardinals	125.6
10.	Dallas Cowboys	125.4

# **TOUCHDOWNS SINCE 2019**

Since the beginning of the 2019 season, the Titans rank near the top of the NFL in total touchdowns scored. That includes a 2020 campaign in which the team finished with 62 total touchdowns, which ranked second in the NFL and second all-time for the franchise (66 in 1961).

# Most total touchdowns from 2019 to 2023:

Tea	m	Total Touchdowns
1.	Kansas City Chiefs	234
2.	Dallas Cowboys	218
3.	Green Bay Packers	216
4.	Buffalo Bills	215
5.	Tampa Bay Buccaneers	213
	San Francisco 49ers	213
7.	Minnesota Vikings	209
8.	Seattle Seahawks	206
9.	Philadelphia Eagles	203
10.	Tennessee Titans	202
	Baltimore Ravens	202

# **RUSHING DEFENSE SINCE 2021**

Since the beginning of the 2021 season, the Titans have had one of the NFL's stingiest defenses against the run.

In 2022, the Titans led the NFL in rushing defense for the first time since 2003. They allowed only 1,307 total rushing yards in 17 games for a league-best average of 76.9 yards per contest.

In 2021, the Titans placed second in the NFL in rushing defense. Their opponents rushed for an average of 84.6 yards per contest. Only the Baltimore Ravens (84.5) defense allowed fewer yards on the ground.

From 2021 through 2022, the Titans allowed a total of two individual 100-yard rushers—one each season. In 2021, they did not allow a 100-yard individual rushing performance after Jacksonville's **James Robinson** had 149 rushing yards in Week 5 (Oct. 10). In 2022, the New York Giants' **Saquon Barkley** opened the campaign with 164 rushing yards against the Titans, marking the first and only 100-yard game of the season by a Titans opponent.

### Top rushing defenses from 2021 to 2023 (yards per game):

Team		Opp Rush Yards	Per Game
1.	Tennessee Titans	2,953	79.8
2.	San Francisco 49ers	3,240	87.6
3.	Baltimore Ravens	3,279	88.6
4.	Tampa Bay Buccaneers	3,733	103.7
5.	Buffalo Bills	3,871	107.5
6.	Miami Dolphins	4,008	108.3
7.	Cincinnati Bengals	3,832	109.5
8.	Los Angeles Rams	3,954	109.8
9.	Washington Commanders	s 4,087	110.5
10.	New Orleans Saints	4,106	111.0

### Top rushing defenses in 2022 (yards per game):

Team		Opp Rush Yards	Per Game
1.	Tennessee Titans	1,307	76.9
2.	San Francisco 49ers	1,321	77.7
3.	Baltimore Ravens	1,566	92.1
4.	Miami Dolphins	1,751	103.0
5.	Buffalo Bills	1,673	104.6
6.	New England Patriots	1,793	105.5
7.	Cincinnati Bengals	1,706	106.6
8.	Kansas City Chiefs	1,823	107.2
9.	Pittsburgh Steelers	1,838	108.1
10.	Denver Broncos	1,866	109.8

# **BEST RUSHING DEFENSES IN TEAM HISTORY**

Over the past two seasons, the Titans fielded two of the top rushing defenses in team history. In 2022, their average of only 76.9 opponent rushing yards per game not only led the league but also ranked second in Titans/Oilers annals. Only the 1960 inaugural Oilers squad allowed fewer rushing yards per game (73.4).

The 2021 Titans defense allowed 84.6 rushing yards per game, which now stands as the fifth-best number in Titans/Oilers history.

# Top rushing defenses in franchise history (opponent rushing yards per game):

							Rushing Yards
Sea	son	Games	Att	Yards	Avg	TD	Allowed/Game
1.	1960	14	438	1,027	2.34	6	73.4
2.	2022	17	390	1,307	3.35	9	76.9
3.	1993	16	369	1,273	3.45	9	79.6
4.	2003	16	342	1,295	3.79	10	80.9
5.	2021	17	368	1,438	3.91	14	84.6
6.	1996	16	397	1,385	3.49	5	86.6
7.	2000	16	387	1,390	3.59	7	86.9
8.	2016	16	356	1,413	3.97	10	88.3
9.	2017	16	398	1,420	3.57	5	88.8
10.	2002	16	372	1,424	3.83	7	89.0

The Titans kept 14 opponents under 100 rushing yards as a team in each of the 2021 and 2022 seasons—tying for the most in franchise history. Prior to 2021, when the schedule was changed to a 17-game format, the franchise high for games in a season in which the Titans/Oilers held opponents under the 100-yard rushing mark was 12 games in 1996, 2002 and 2003.

Most Titans/Oilers games in a season without allowing 100 opponent rushing yards:

Season		Games	
1.	2022	14	
	2021	14	
3.	1996	12	
	2002	12	
	2003	12	
6.	(five tied)	11	

# **THIRD-DOWN DEFENSE SINCE 2021**

The Titans have fielded one of the NFL's best third-down defenses since the start of the 2021 season.

The Titans placed third in third-down defense in 2022. Opponents converted 77 of 225 attempts for a rate of 34.2 percent. Only the Washington Commanders (31.9) and Denver Broncos (34.1) were better.

They concluded 2021 ranked sixth on third down, allowing opponents to convert on 77 of their 210 chances for a rate of 36.7 percent. Over the final month of the 2021 campaign (Weeks 15-18), the Titans ranked third in the NFL by allowing opponents to convert only 28.6 percent on third down (12 of 42).

### Top third-down defenses from 2021 to 2023:

	Opponents Third-Down					
Team		Att	Conv	Pct		
1.	Buffalo Bills	451	153	33.9%		
2.	Tennessee Titans	478	169	35.4%		
3.	Dallas Cowboys	490	174	35.5%		
4.	Baltimore Ravens	465	168	36.1%		
5.	Minnesota Vikings	471	177	37.6%		
	New England Patriots	489	184	37.6%		
7.	Cleveland Browns	475	179	37.7%		
8.	Pittsburgh Steelers	490	186	38.0%		
	Tampa Bay Buccaneers	489	186	38.0%		

### Top third-down defenses in 2022:

Kansas City Chiefs

### Opponents Third-Down...

38.5%

Team		Att	Conv	Pct		
1.	Washington Commanders	210	67	31.9%		
2.	Denver Broncos	220	75	34.1%		
3.	Tennessee Titans	225	77	34.2%		
4.	Baltimore Ravens	209	73	34.9%		
5.	New York Giants	205	72	35.1%		
6.	Tampa Bay Buccaneers	236	87	36.9%		
7.	Buffalo Bills	208	78	37.5%		
8.	Green Bay Packers	194	73	37.6%		
9.	Dallas Cowboys	231	87	37.7%		
10.	Indianapolis Colts	224	85	37.9%		

# **KEY NUMBERS**

# 9

Consecutive games in which the Titans defense has not allowed its opponent to reach 100 total rushing yards, which is the longest active streak in the NFL.

## 20.5

Team-leading sacks by **Denico Autry** from 2021 to 2023. His eight sacks in 2022 also led the squad.

# 23.0

Career sacks by defensive tackle **Jeffery Simmons**, including 7.5 sacks in 2022.

# 23

New players on the Titans' 53-man roster since the conclusion of the 2022 campaign (roster as of Sept. 24).

# 25

Seasons the franchise has played as the Tennessee Titans, including 2023, since changing the team name and opening Nissan Stadium in 1999.

## 27

Interceptions from 2017 to 2023 by Titans safety **Kevin Byard**, who ranks first among safeties and second in the NFL in that time period behind **Xavien Howard** (29).

# 51

Total wins, including playoffs, by Titans head coach **Mike Vrabel**, who is in his sixth season with the franchise. He passed **Jack Pardee** (44-35) for the third-highest win total in franchise history.

# 53.0

Gross punting average by **Ryan Stonehouse** since the beginning of his 2022 rookie campaign. He leads the NFL in gross punting average during that time.

# 64

Consecutive field goals made by **Nick Folk** on attempts from less than 40 yards. **Justin Tucker** holds the NFL record with a streak of 70 made field goals from under 40 yards.

### 82

Total career touchdowns by **Derrick Henry**, who broke **Eddie George's** previous franchise record (74) in Week 8 of 2022.

### **77**

Rushing yards required by **Derrick Henry** (8,498 career) to surpass **Earl Campbell** (8,574) for second place on the franchise's all-time rushing list behind only **Eddie George** (10,009).

### 99.1

Passer rating by **Ryan Tannehill** since he stepped into the Titans' starting lineup in Week 7 of the 2019 season. Among active quarterbacks, he is tied for the sixth-best passer rating in the NFL in that time period (minimum 1,000 attempts).

### 861

NFL-leading number of receptions by **DeAndre Hopkins** since 2013. Since then he also leads the league in receptions for first downs (603), ranks second in receiving yards (11,451) and is tied for fourth in receiving touchdowns (71).



# TITANS QUARTERBACKS


No.	Name	Ht	Wt	Exp	College
8	Levis, Will	6-4	229	R	Kentucky
17	Tannehill, Ryan	6-4	217	12	Texas A&M
7	Willis, Malik	6-1	219	2	Liberty

# #17 • QB RYAN TANNEHILL

6-4, 207, 12th Year (5th with Titans), Texas A&M Click for complete bio

Quarterback **Ryan Tannehill** is in his 12th NFL season and his fifth campaign with the Titans in 2023

During his first four seasons in Tennessee, Tannehill built a 36-19 record as a starting quarterback and led the team to the postseason three times (2019 to 2021), becoming the franchise's



first starting quarterback since **Warren Moon** (1987 to 1993) to direct his team to the playoffs in at least three consecutive seasons. After appearing in the AFC championship game as a wild card team in 2019, the Titans won consecutive division titles in 2020 and 2021, a first for the franchise since the Oilers took the first three AFL Eastern Division titles from 1960 to 1962.

Tannehill's 36 wins as a starting quarterback at the end of the 2022 season ranked fifth in franchise history and were more than any other player in team annals in his first four years with the club. His win total trailed only that of **Steve McNair** (76), Moon (70), **Dan Pastorini** (53) and **George Blanda** (44).

At the conclusion of 2022, Tannehill ranked among the franchise career leaders in several categories: first in passer rating (100.5), first in completion percentage (66.9), sixth in passing yards (12,831), fifth in passing touchdowns (89), sixth in passing attempts (1,623) and sixth in completions (1,085).

Since the week of Tannehill's first start in a Titans uniform (Oct. 20, 2019) through the conclusion of 2022, Tannehill's 100.7 passer rating ranked fourth in the NFL behind only **Aaron Rodgers** (106.0), **Patrick Mahomes** (103.3) and **Jimmy Garoppolo** (100.8).

Tannehill started every game from Week 7 of the 2019 campaign through the sixth game of 2022. His 49 consecutive starts in the regular season broke McNair's record (2001-03) for the most in franchise history by a starting quarterback.

In 2021, he placed third on the franchise's single-season passing charts in attempts (531), completions (357) and completion percentage (67.2), and he ranked fourth with 3,734 passing yards. He became the only quarterback other than Moon (1989–1991) to record multiple seasons with at least 3,500 passing yards with the franchise. Additionally, he rushed for 270 yards, and his seven rushing touchdowns ranked second among NFL signal callers behind **Jalen Hurts'** 10. Tannehill was the first quarterback in franchise annals with at least seven rushing touchdowns in back-to-back seasons.

After receiving a multi-year contract extension during the 2020 offseason, Tannehill responded with 16 starts for the first time since 2015 and produced one of the best seasons of any quarterback in franchise history. A Titans team captain for the first time, his statistics finished in the top five of several of the organization's single-season record lists, including 40 total touchdowns (first), a 106.5 passer rating (second), 3,819 passing yards (third), 33 touchdown passes (tied for second), 65.5 completion percentage (fourth) and 7.9 yards per attempt (tied for fifth). Tannehill became the fourth player in NFL history with a passer rating of at least 106.0 in consecutive seasons, joining **Drew Brees** (2018-20), **Russell Wilson** (2018-19) and Rodgers (2011-12).

Also in 2020, Tannehill and Buffalo's **Josh Allen** became the fourth and fifth quarterbacks in NFL history with at least 3,800 passing yards, 33 passing touchdowns and seven rushing touchdowns in the same season. Only **Cam Newton** (2015), **Daunte Culpepper** (2000) and **Steve Young** (1994) had done so previously.

In 2019, Tannehill set single-season franchise records and led the NFL with a 117.5 passer rating and a passing average of 9.6 yards per

attempt. His passer rating was the fourth-highest figure in NFL history among qualifiers. Additionally, he set a club record and placed third in the NFL with a 70.3 completion percentage.

Tannehill was named AFC Offensive Player of the Month for December 2019 and was named to his first career Pro Bowl. He also won the Associated Press Comeback Player of the Year Award.

Originally a first-round selection (eighth overall) by the Miami Dolphins in the 2012 NFL Draft, Tannehill was acquired by the Titans in a trade with the Dolphins on March 15, 2019. The Titans sent a 2019 seventh-round pick and a 2020 fourth-round selection to Miami in exchange for Tannehill and a 2019 sixth-rounder.

Over his seven seasons in Miami, he started 88 games, threw for 20,434 yards and 123 touchdowns, and rushed for 1,210 yards and six scores. When he left Miami, he ranked second in franchise history behind **Chad Pennington** in both career completion percentage (62.8) and career passer rating (87.0). He authored 13 game-winning drives for the Dolphins.

From 2012 through 2015, Tannehill's passing yardage total—15,460 yards—was the third highest mark in NFL history for a player's first four seasons, behind only **Peyton Manning** and **Dan Marino**. Tannehill's two 4,000-yard passing seasons (2015 and 2014) were the only ones recorded by a Dolphins quarterback other than Marino (six times). The Dolphins reached the playoffs in 2016, breaking an eight-year postseason drought.

A native of Big Spring, Texas, Tannehill attended Texas A&M, where he earned honorable mention All-America honors as a senior. He played both quarterback and wide receiver, passing for 5,450 yards and 42 touchdowns and adding 112 receptions for 1,596 yards and 10 scores.

### 2023 Game Notes:

- > At New Orleans (9/10), completed 16 of 34 passes for 198 yards with three interceptions and added three rushing attempts for five yards. In the second quarter, he completed a screen pass to Derrick Henry for a 46-yard gain.
- > Against the Los Angeles Chargers (9/17), completed 20 of 24 passes for 246 yards and one touchdown. He set a new career high and ranked fourth in franchise history in single-game completion percentage (minimum 20 attempts) with a rate of 83.3 percent. In leading an overtime win, he was credited with his 27th career game-winning drive (14th with the Titans), including the regular season and postseason. His 123.3 passer rating against the Chargers gave him 23 career games with a passer rating of 120.0 or better (minimum 20 attempts). He registered the 16th game of his career in which he completed at least one touchdown pass and rushed for at least one touchdown. In the second quarter, he completed a 70yard pass to Treylon Burks for the ninth-longest pass of his career and the team's longest completion since Tannehill and Corey Davis connected for a 75-yard touchdown against Detroit on Dec. 20, 2020. In the third quarter, he rushed for a 12-yard touchdown, his first of the season and the 27th rushing touchdown of his career. He completed a 49-yard pass to Chris Moore in the fourth quarter to help set up his four-yard touchdown pass to Nick Westbrook-Ikhine. During the contest, he surpassed Marcus Mariota (1,110 completions) for fourth place on the franchise's all-time completions list and also eclipsed Mariota (13,207 passing yards) for fifth place on the franchise's all-time passing yards list.
- > At Cleveland (9/24), completed 13 of 25 passes for 104 yards. During a two-minute drive near the end of the first half, he completed a 26-yard pass to DeAndre Hopkins to convert a third down and a 33-yard pass to Chris Moore to convert a fourth down.



						assing			,								R	ushing		
Year	G	S	Att	Cmp	Pct	Yds	Yd/Att	TD	TD%	Int	Int%	Lg	Sack	Lost	Rate	Att	Yds	Avg	Lg	TD
2012	16	16	484	282	58.3	3,294	6.8	12	2.5	13	2.7	80	35	234	76.1	49	211	4.3	31	2
2013	16	16	588	355	60.4	3,913	6.7	24	4.1	17	2.9	67	58	399	81.7	40	238	6.0	48	1
2014	16	16	590	392	66.4	4,045	6.9	27	4.6	12	2.0	50	46	337	92.8	56	311	5.6	40	1
2015	16	16	586	363	61.9	4,208	7.2	24	4.1	12	2.0	54	45	420	88.7	32	141	4.4	28	1
2016	13	13	389	261	67.1	2,995	7.7	19	4.9	12	3.1	74	29	216	93.5	39	164	4.2	18	1
2017	0	0						lı	njured F	Reserv	/e									
2018	11	11	274	176	64.2	1,979	7.2	17	6.2	9	3.3	75	35	279	92.7	32	145	4.5	20	0
2019	12	10	286	201	70.3	2,742	9.6	22	7.7	6	2.1	91	31	212	117.5	43	185	4.3	25	4
2020	16	16	481	315	65.5	3,819	7.9	33	6.9	7	1.5	75	24	173	106.5	43	266	6.2	45	7
2021	17	17	531	357	67.2	3,734	7.0	21	4.0	14	2.6	57t	47	327	89.6	55	270	4.9	28	7
2022	12	12	325	212	65.2	2,536	7.8	13	4.0	6	1.8	69	33	238	94.6	34	98	2.9	17	2
2023	3	3	83	49	59.0	548	6.6	1	1.2	3	3.6	70	13	99	67.7	4	17	4.3	12t	1
Totals	148	146	4,617	2,963	64.2	33,813	7.3	213	4.6	111	2.4	91t	396	2,934	91.4	427	2,046	4.8	48	27

### Tannehill's Career Postseason Statistics:

🕡 TennesseeTitans.com/Media

					P	assing										1	R	ushing		
Year	G	S	Att	Cmp	Pct	Yds	Yd/Att	TD	TD%	Int	Int%	Lg	Sack	Lost	Rate	Att	Yds	Avg	Lg	TD
2016	0	0	0	0	-	0	-	0	-	0	-	-	0	0	-	0	0	-	-	0
2019	3	3	60	36	60.0	369	6.2	5	8.3	1	1.7	45	5	40	98.5	13	35	2.7	9	1
2020	1	1	26	18	69.2	165	6.3	1	3.8	1	3.8	35	1	7	83.0	2	6	3.0	4	0
2021	1	1	24	15	62.5	220	9.2	1	4.2	3	12.5	41	1	7	66.7	3	12	4.0	8	0
Totals	5	5	110	69	62.7	754	6.9	7	6.4	5	4.5	45t	7	54	85.2	18	53	2.9	9	1

### Tannehill's Regular Season Single-Game Highs:

Attempts - 58 at N.Y. Jets (11/29/15)

Completions - 35 (Twice, last vs. Houston, 11/21/21)

Passing Yards - 431 at Arizona (9/30/12)

Touchdown Passes - 4 (Five times, last at Houston, 1/9/22)

Long Completion - 91t at Oakland (12/8/19)

Completion Percentage - 83.3 vs. L.A. Chargers (9/17/23)

**Passer Rating -** 155.3 vs. Oakland (9/23/18)

Rushing Attempts - 8 (Twice, last at N.Y. Jets, 9/16/18)

Rushing Yards - 56 (Twice, last vs. Indianapolis, 9/26/21)

Long Rush - 48 at Pittsburgh (12/8/13)

Rushing Touchdowns - 2 (Three times, last at Houston, 1/3/21)

### Tannehill's Playoff Single-Game Highs:

Attempts - 31 at Kansas City (1/19/20)

Completions - 21 at Kansas City (1/19/20)

Passing Yards - 220 vs. Cincinnati (1/22/22)

Touchdown Passes - 2 (Twice, last at Kansas City, 1/19/20)

Long Completion - 45t at Baltimore (1/11/20)

Completion Percentage - 69.2 vs. Baltimore (1/10/21)

Passer Rating - 108.1 at Kansas City (1/19/20)

Rushing Attempts - 6 at Baltimore (1/11/20)

Rushing Yards - 13 at Baltimore (1/11/20) Long Rush - 9 at Baltimore (1/11/20)

Rushing Touchdowns - 1 at Baltimore (1/11/20)

# ALL-TIME FRANCHISE PASSING LEADERS

Ryan Tannehill now ranks among the Titans/Oilers career passing leaders in several categories. He owns the franchise's top passer rating and top completion percentage among all qualifiers (minimum 1,500 attempts).

### Franchise career passer rating leaders (min. 1,500 attempts):

Play	/er	Years	Passer Rating	
1.	Ryan Tannehill	2019-2023	98.9	
2.	Marcus Mariota	2015-2019	89.6	
3.	Steve McNair	1995-2005	83.3	
4.	Warren Moon	1984-1993	80.4	
5.	George Blanda	1960-1966	62.5	
6.	Dan Pastorini	1971–1979	61.0	

### Franchise career completion percentage leaders (min. 1,500 attempts):

Pla	yer	Years	Completion %	
1.	Ryan Tannehill	2019-2023	66.5	
2.	Marcus Mariota	2015-2019	62.9	
3.	Steve McNair	1995–2005	59.5	
4.	Warren Moon	1984-1993	57.9	
5.	Dan Pastorini	1971–1979	51.5	
6.	George Blanda	1960–1966	48.4	

### Franchise career passing yardage leaders:

Play	/er	Years	Passing Yards	
1.	Warren Moon	1984-1993	33,685	
2.	Steve McNair	1995-2005	27,141	
3.	George Blanda	1960-1966	19,149	
4.	Dan Pastorini	1971-1979	16,846	
5.	Ryan Tannehill	2019-2023	13,379	
6.	Marcus Mariota	2015–2019	13,207	

### Franchise career passing touchdown leaders:

Pla	yer	Years	Passing TDs	
1.	Warren Moon	1984-1993	196	
2.	George Blanda	1960-1966	165	
3.	Steve McNair	1995-2005	156	
4.	Dan Pastorini	1971-1979	96	
5.	Ryan Tannehill	2019-2023	90	
6.	Marcus Mariota	2015–2019	76	

### Franchise career completion leaders:

Play	yer	Years	Completions	
1.	Warren Moon	1984-1993	2,632	
2.	Steve McNair	1995-2005	2,305	
3.	Dan Pastorini	1971-1979	1,426	
4.	Ryan Tannehill	2019-2023	1,134	
5.	Marcus Mariota	2015-2019	1,110	
6.	Vince Young	2006-2010	689	

# A NEW START

Since Ryan Tannehill's first start with the Titans, which took place Oct. 20, 2019 against the Los Angeles Chargers, he has been one of the NFL's passing leaders in several categories. From that week through the 2022 season, his 100.7 passer rating ranked fourth in the NFL behind only Aaron Rodgers (106.0), Patrick Mahomes (103.3) and Jimmy Garoppolo (100.8).

Highest passer rating among active players since Ryan Tannehill became the Titans starter in Week 7 of 2019 (minimum 1,000 attempts):

yer	Att	Cmp	Pct	Yds	TD	Int	Rating
Aaron Rodgers	1,950	1,304	66.9%	14,521	129	23	106.0
Patrick Mahomes	2,261	1,507	66.7%	17,559	135	37	103.1
Kirk Cousins	2,147	1,440	67.1%	16,337	123	39	101.2
Deshaun Watson	1,110	739	66.6%	8,811	58	23	99.4
Jimmy Garoppolo	1,313	893	68.0%	10,867	68	35	99.4
Ryan Tannehill	1,690	1,121	66.3%	13,235	90	35	99.1
Joe Burrow	1,602	1,085	67.7%	12,078	84	32	99.1
Dak Prescott	1,699	1,132	66.6%	12,830	91	35	98.3
Lamar Jackson	1,376	892	64.8%	10,109	86	31	98.2
Matthew Stafford	1,643	1,088	66.2%	12,810	88	40	97.5
	Aaron Rodgers Patrick Mahomes Kirk Cousins Deshaun Watson Jimmy Garoppolo Ryan Tannehill Joe Burrow Dak Prescott Lamar Jackson	Aaron Rodgers       1,950         Patrick Mahomes       2,261         Kirk Cousins       2,147         Deshaun Watson       1,110         Jimmy Garoppolo       1,313         Ryan Tannehill       1,690         Joe Burrow       1,602         Dak Prescott       1,699         Lamar Jackson       1,376	Aaron Rodgers       1,950       1,304         Patrick Mahomes       2,261       1,507         Kirk Cousins       2,147       1,440         Deshaun Watson       1,110       739         Jimmy Garoppolo       1,313       893         Ryan Tannehill       1,690       1,121         Joe Burrow       1,602       1,085         Dak Prescott       1,699       1,132         Lamar Jackson       1,376       892	Aaron Rodgers       1,950       1,304       66.9%         Patrick Mahomes       2,261       1,507       66.7%         Kirk Cousins       2,147       1,440       67.1%         Deshaun Watson       1,110       739       66.6%         Jimmy Garoppolo       1,313       893       68.0%         Ryan Tannehill       1,690       1,121       66.3%         Joe Burrow       1,602       1,085       67.7%         Dak Prescott       1,699       1,132       66.6%         Lamar Jackson       1,376       892       64.8%	Aaron Rodgers       1,950       1,304       66.9%       14,521         Patrick Mahomes       2,261       1,507       66.7%       17,559         Kirk Cousins       2,147       1,440       67.1%       16,337         Deshaun Watson       1,110       739       66.6%       8,811         Jimmy Garoppolo       1,313       893       68.0%       10,867         Ryan Tannehill       1,690       1,121       66.3%       13,235         Joe Burrow       1,602       1,085       67.7%       12,078         Dak Prescott       1,699       1,132       66.6%       12,830         Lamar Jackson       1,376       892       64.8%       10,109	Aaron Rodgers         1,950         1,304         66.9%         14,521         129           Patrick Mahomes         2,261         1,507         66.7%         17,559         135           Kirk Cousins         2,147         1,440         67.1%         16,337         123           Deshaun Watson         1,110         739         66.6%         8,811         58           Jimmy Garoppolo         1,313         893         68.0%         10,867         68           Ryan Tannehill         1,690         1,121         66.3%         13,235         90           Joe Burrow         1,602         1,085         67.7%         12,078         84           Dak Prescott         1,699         1,132         66.6%         12,830         91           Lamar Jackson         1,376         892         64.8%         10,109         86	Aaron Rodgers     1,950     1,304     66.9%     14,521     129     23       Patrick Mahomes     2,261     1,507     66.7%     17,559     135     37       Kirk Cousins     2,147     1,440     67.1%     16,337     123     39       Deshaun Watson     1,110     739     66.6%     8,811     58     23       Jimmy Garoppolo     1,313     893     68.0%     10,867     68     35       Ryan Tannehill     1,690     1,121     66.3%     13,235     90     35       Joe Burrow     1,602     1,085     67.7%     12,078     84     32       Dak Prescott     1,699     1,132     66.6%     12,830     91     35       Lamar Jackson     1,376     892     64.8%     10,109     86     31

# **QB WINNING PERCENTAGE SINCE 2019**

Since the time he took over as the starting quarterback for the Titans in Week 7 of the 2019 season, Ryan Tannehill built one of the NFL's best records. From 2019 through 2022, his .655 winning percentage ranked eighth in the NFL among all signal callers with at least 25 starts during that

Highest winning percentage by starting quarterbacks from 2019 to 2023 (minimum 25 starts):

Qua	arterback	Starts	W	L	Т	Win Pct.
1.	Patrick Mahomes	66	53	13	0	.803
2.	Aaron Rodgers	66	48	18	0	.727
3.	Josh Allen	68	49	19	0	.721
4.	Lamar Jackson	57	41	16	0	.719
5.	Jalen Hurts	36	25	11	0	.694
6.	Tom Brady	66	44	22	0	.667
7.	Jimmy Garoppolo	50	33	17	0	.660
8.	Tua Tagovailoa	37	24	13	0	.649
9.	Ryan Tannehill	58	37	21	0	.638
10.	Ben Roethlisberger	33	21	12	0	.636

# **QB WINS, FIRST FOUR SEASONS**

In 2022, Titans quarterback Ryan Tannehill improved to 36-19 as a starter since he was traded from the Dolphins to the Titans in 2019.

Tannehill is off to arguably the best beginning to any quarterback's tenure in franchise history. He has more regular season wins-36-than any other starting signal caller in franchise history over the player's first four years with the club, surpassing George Blanda, who won 34 regular season starts for the Oilers from 1960 to 1963.

Tannehill moved past Vince Young (30 wins) for fifth place on the team's all-time wins list for starting quarterbacks. He trails only Steve McNair (76), Warren Moon (70), Dan Pastorini (53) and Blanda (44).

Most wins by a starting quarterback in his first four regular seasons with the Titans/Oilers franchise: Wine in

				V	viiis iii .	••	
Qua	arterback	Years 1-4	Year 1	Year 2	Year 3	Year 4	Total
1.	Ryan Tannehill	2019-2022	7	11	12	6	36
2.	George Blanda	1960-1963	8	9	11	6	34
3.	Marcus Mariota	2015-2018	3	8	9	7	27
4.	Vince Young	2006-2009	8	9	1	8	26
5.	Steve McNair	1995-1998	2	2	8	8	20
	Warren Moon	1984-1987	3	4	5	7	19

# **RYAN TANNEHILL'S** STARTING RECORD WHEN ...

	R	Playoff		
Record When Tannehill	2023	2019-23	Career	Career
Starts at quarterback	1-2	37-21	79-67	2-3
Starts vs. division opponents	0-0	15-4	28-23	0-0
Passes for 300 or more yards	0-0	6-3	12-13	0-0
Completes 1 or more TD passes	1-0	32-15	69-46	2-3
Completes 2 or more TD passes	0-0	22-7	49-19	1-1
Completes 3 or more TD passes	0-0	9-2	20-5	0-0
Starts and passes for no INTs		25-8	50-23	1-1
Completes 70.0% of his passes	1-0	20-1	39-6	0-0
Has a passer rating of 80.0+	1-0	34-12	71-32	1-1
Has a passer rating of 90.0+	1-0	32-9	64-17	1-1
Has a passer rating of 100.0+	1-0	25-4	43-8	1-1
Sacked 0 times	0-0	4-0	7-3	0-0
Rushes for 1 or more TDs		12-6	14-10	1-0
Rushes for 2 or more TDs	0-0	3-0	3-0	0-0
Rushes and Passes for 1 TD	1-0	10-4	11-5	1-0

# RUSHING EFFICIENCY AMONG QBs

Titans quarterback Ryan Tannehill's ability to rush efficiently has reaped benefits since he arrived in Tennessee. From 2019 through 2022. he had 81 first downs on 128 total non-kneel-down rushing attempts, and in that time period, his 63.3 percent conversion rate was the best in the league among signal callers with 50 such attempts.

Tannehill also ranked fourth among NFL quarterbacks from 2019 through 2022 with 20 rushing touchdowns. Only Josh Allen (30), Jalen Hurts (26) and Kyler Murray (23) had more.

Highest percentage of rushing attempts for first downs by quarterbacks from 2019 to 2023 (kneel-downs excluded; minimum 50 non-kneel-down attempts):

Qua	rterback	Rush Att	Yards	TD	First Down	First Down Pct.
1.	Ryan Tannehill	132	882	21	82	62.1%
2.	Tom Brady	54	166	9	33	61.1%
3.	Jacoby Brissett	120	578	10	66	55.0%
4.	Mac Jones	76	334	1	41	53.9%
5.	Jimmy Garoppolo	89	232	6	45	50.6%
6.	Justin Herbert	139	751	9	70	50.4%
7.	Josh Allen	405	2614	31	197	48.6%
8.	Kirk Cousins	91	496	5	44	48.4%
9.	Patrick Mahomes	195	1427	10	94	48.2%
10.	Jameis Winston	74	457	2	35	47.3%

Most rushing touchdowns by quarterbacks from 2019 to 2023:

Qua	rterback	Rush TD	
1.	Josh Allen	31	
2.	Jalen Hurts	28	
3.	Kyler Murray	23	
4.	Ryan Tannehill	21	
	Taysom Hill	21	
	Lamar Jackson	21	
7.	Cam Newton	17	
8.	Daniel Jones	13	
9.	Deshaun Watson	12	
10.	Sam Darnold	11	
	Justin Fields	11	

# **2020 NFL PASSING LEADERS**

Ryan Tannehill finished among the 2020 NFL passing leaders in several categories.

### Highest passer rating in 2020 (qualifiers only):

Play	/er	Team	Passer Rating
1.	Aaron Rodgers	Green Bay Packers	121.5
2.	Deshaun Watson	Houston Texans	112.4
3.	Patrick Mahomes	Kansas City Chiefs	108.2
4.	Josh Allen	Buffalo Bills	107.2
5.	Ryan Tannehill	Tennessee Titans	106.5
6.	Drew Brees	New Orleans Saints	106.4
7.	Russell Wilson	Seattle Seahawks	105.1
8.	Kirk Cousins	Minnesota Vikings	105.0
9.	Tom Brady	Tampa Bay Buccanee	ers 102.2
10.	Derek Carr	Las Vegas Raiders	101.4

### Most touchdown passes in 2020:

Play	ver er	Team	TD Passes
1.	Aaron Rodgers	Green Bay Packers	48
2.	Russell Wilson	Seattle Seahawks	40
	Tom Brady	Tampa Bay Buccaneer	s 40
4.	Patrick Mahomes	Kansas City Chiefs	38
5.	Josh Allen	Buffalo Bills	37
6.	Kirk Cousins	Minnesota Vikings	35
7.	Ryan Tannehill	Tennessee Titans	33
	Deshaun Watson	Houston Texans	33
	Ben Roethlisberger	Pittsburgh Steelers	33
10.	Justin Herbert	Los Angeles Chargers	31

### Highest passing average in 2020 (yards per attempt):

Play	yer	Team	Yards/Att
1.	Deshaun Watson	Houston Texans	8.9
2.	Kirk Cousins	Minnesota Vikings	8.3
3.	Aaron Rodgers	Green Bay Packers	8.2
4.	Patrick Mahomes	Kansas City Chiefs	8.1
5.	Josh Allen	Buffalo Bills	7.9
	Ryan Tannehill	Tennessee Titans	7.9
	Derek Carr	Las Vegas Raiders	7.9
8.	Ryan Fitzpatrick	Miami Dolphins	7.8
9.	Matthew Stafford	Detroit Lions	7.7
	Philip Rivers	Indianapolis Colts	7.7

### Highest touchdown-to-interception ratio in 2020:

Play	/er	Team	TDs per INT
1.	Aaron Rodgers	Green Bay Packers	9.60
2.	Patrick Mahomes	Kansas City Chiefs	6.33
3.	Ryan Tannehill	Tennessee Titans	4.71
	Deshaun Watson	Houston Texans	4.71
5.	Drew Brees	New Orleans Saints	4.00
6.	Josh Allen	Buffalo Bills	3.70
7.	Tom Brady	Tampa Bay Buccanee	rs 3.33
8.	Ben Roethlisberger	Pittsburgh Steelers	3.30
9.	Baker Mayfield	Cleveland Browns	3.25
10.	Gardner Minshew	Jacksonville Jaguars	3.20



# SINGLE-SEASON FRANCHISE RECORDS

**Ryan Tannehill** has enjoyed one of the finest three-year statistical runs of any quarterback in Titans/Oilers franchise history. His performances have ranked among the franchise greats in several passing categories, including his 3,734 passing yards in 2021 (fourth in franchise history) and 67.2 completion percentage (third).

In 2019, Tannehill's passer rating of 117.5 ranked first in the NFL and was one of three major single-season passing records he set for the franchise. He also established new benchmarks for completion percentage (70.3) and passing average (9.6).

### Single-season <u>passing yardage</u> leaders, franchise history:

Pla	yer	Season	Pass Yards	
1.	Warren Moon	1991	4,690	
2.	Warren Moon	1990	4,689	
3.	Ryan Tannehill	2020	3,819	
4.	Ryan Tannehill	2021	3,734	
5.	Warren Moon	1989	3,631	

### Single-season touchdown pass leaders, franchise history:

Pla	yer	Season	TD Passes	
1.	George Blanda	1961	36	
2.	Ryan Tannehill	2020	33	
	Warren Moon	1990	33	
4.	George Blanda	1962	27	
5.	Marcus Mariota	2016	26	

### Single-season passer rating leaders, franchise history:

Play	er	Season	Rating	
1.	Ryan Tannehill	2019	117.5	
2.	Ryan Tannehill	2020	106.5	
3.	Steve McNair	2003	100.4	
4.	Warren Moon	1990	96.8	
5.	Marcus Mariota	2016	95.6	

### Single-season completion percentage leaders, franchise history:

Pla	yer	Season	Comp Pct	
1.	Ryan Tannehill	2019	70.3	
2.	Marcus Mariota	2018	68.9	
3.	Ryan Tannehill	2021	67.2	
4.	Cody Carlson	1992	65.6	
5.	Ryan Tannehill	2020	65.5	

# Single-season <u>passing average</u> leaders (yards per attempt), franchise history:

Player		Season	Yards/Att	
1.	Ryan Tannehill	2019	9.6	
2.	George Blanda	1961	9.2	
3.	Steve McNair	2003	8.0	
	Warren Moon	1990	8.0	
5.	Ryan Tannehill	2020	7.9	
	Warren Moon	1988	7.9	

# Single-season <u>combined passing and rushing touchdown</u> leaders, franchise history:

Play	ver er	Season	Pass + Rush TD	
1.	Ryan Tannehill	2020	40	
2.	George Blanda	1961	36	
3.	Warren Moon	1990	35	
4.	Ryan Tannehill	2021	28	
	Steve McNair	2003	28	
	Marcus Mariota	2016	28	
	George Blanda	1960	28	

# **TANNEHILL'S CAREER 300-YARD PASSING GAMES**

Date	Орр	W/L	Att	Cmp	Pct	Yds	TD	Int	Rtg
9/30/12	at Arizona	L	41	26	63.4	431	1	2	86.5
12/21/14	Minnesota	W	47	35	74.5	396	4	1	118.7
12/8/19	at Oakland	W	27	21	77.8	391	3	1	140.4
12/6/20	Cleveland	L	45	29	64.4	389	3		104.8
9/18/16	at New England	L	45	32	71.1	387	2	2	93.5
10/18/20	Houston	W	41	30	73.2	366	4	1	122.6
9/20/15	at Jacksonville	L	44	30	68.2	359	2	0	108.0
11/29/15	at N.Y. Jets	L	58	33	56.9	351	3		84.8
1/3/16	New England	W	38	25	65.8	350	2	0	112.8
9/19/21	at Seattle	W	40	27	67.5	347	0	0	94.5
12/14/14	at New England	L	47	29	61.7	346	1	2	73.5
11/17/22	at Green Bay	W	27	22	81.5	333	2	1	127.3
11/3/19	at Carolina	L	39	27	69.2	331	1	2	82.3
12/1/13	at N.Y. Jets	W	43	28	65.1	331	2	1	94.2
12/27/15	Indianapolis	L	38	26	68.4	329	0	1	84.2
11/21/21	Houston	L	52	35	67.3	323		4	58.4
9/27/20	at Minnesota	W	37	23	62.2	321	0		78.8
9/25/16	Cleveland	W	39	25	64.1	319	3	2	93.9
9/15/13	at Indianapolis	W	34	23	67.6	319		0	107.4
10/20/19	L.A. Chargers	W	29	23	79.3	312	2		120.1
12/15/13	New England	W	37	25	67.6	312	3	0	120.6
11/24/13	Carolina	L	42	28	66.7	310	1	1	86.4
11/8/15	at Buffalo	L	35	26	74.3	307	0	0	100.5
10/6/13	Baltimore	L	40	21	52.5	307	1	0	86.1
10/29/15	at New England	L	44	28	63.6	300	0	2	64.6

# **TEAM SINGLE-GAME PASSER RATING**

On Dec. 20, 2020, Ryan Tannehill recorded a 145.8 passer rating against the Detroit Lions. It qualified as the seventh best single-game passer rating in franchise history (minimum 20 attempts) and was Tannehill's second-highest passer rating in a qualifying game (155.3 vs. Oakland on Sept. 23, 2018).

On Sept. 20, 2020, Tannehill posted a 145.7 passer rating against the Jacksonville Jaguars that at the time ranked seventh in team history.

Highest single-game passer ratings in franchise history (min. 20 attempts):

Play	/er	Орр	Date	Att	Cmp	Yds	TD	Int	Rtg
1.	Chris Chandler	at Cin	9/24/95	26	23	352	4	0	158.3
2.	Marcus Mariota	GB	11/13/16	26	19	295	4	0	149.8
3.	Marcus Mariota	Jax	10/27/16	22	18	270	2	0	148.1
4.	Marcus Mariota	at Hou	11/26/18	23	22	303	2	0	147.7
5.	Steve McNair	Hou	10/12/03	27	18	421	3	0	146.8
6.	Warren Moon	at Cle	11/18/90	32	24	322	5	0	146.1
7.	Ryan Tannehill	Det	12/20/20	27	21	273	3	0	145.8
8.	Ryan Tannehill	Jax	9/20/20	24	18	239	4	0	145.7
9.	Warren Moon	Buf	11/26/90	22	16	300	2	0	145.1
10.	Chris Chandler	Den	11/26/95	26	18	280	3	0	143.1



# **LEADING VETERAN QBS ON NEW TEAMS**

2023 Regular Season Week 4: Titans vs. Bengals

In 2019, Ryan Tannehill set a new standard for veteran guarterbacks in their first year with a new team. Tannehill, who was acquired in a trade after seven years with the Miami Dolphins, had a passer rating of 117.5. No quarterback has ever finished with a passer rating that high in his first season with a new team after playing at least one year with another team.

Brett Favre held the distinction until 2019. In 2009, Favre's 107.2 passer rating with the Minnesota Vikings became the best figure in league annals by a veteran in his first campaign with a new club.

Highest passer rating in a veteran's first season with a new team (through 2019):

Play	/er	Season	New Team	Former Team	Rating
1.	Ryan Tannehill	2019	Tennessee	Miami	117.5
2.	Brett Favre	2009	Minnesota	N.Y. Jets	107.2
3.	Peyton Manning	2012	Denver	Indianapolis	105.8
4.	Vinny Testaverde	1998	N.Y. Jets	Baltimore	101.6
5.	Kirk Cousins	2018	Minnesota	Washington	99.7
6.	Tyrod Taylor	2015	Buffalo	Baltimore	99.4
7.	Sam Bradford	2016	Minnesota	Philadelphia	99.3
8.	Len Dawson	1962	Dallas Texans	Cleveland	98.3
	Case Keenum	2017	Minnesota	L.A. Rams	98.3
10.	Brian Griese	2004	Tampa Bay	Miami	97.5

# SINGLE-SEASON NFL LEADERS

Ryan Tannehill established the fourth-highest single-season passer rating in NFL history in 2019. His 117.5 passer rating is surpassed in league annals by only Aaron Rodgers' 122.5 passer rating in 2011, Peyton Manning's 121.1 in 2004 and Nick Foles' 119.2 in 2013.

Meanwhile, his 9.6-yard passing average tied for eighth in NFL annals.

NFL all-time single-season passer rating leaders (through 2019):

Play	yer	Team	Season	Rating
1.	Aaron Rodgers	Green Bay Packers	2011	122.5
2.	Peyton Manning	Indianapolis Colts	2004	121.1
3.	Nick Foles	Philadelphia Eagles	2013	119.2
4.	Ryan Tannehill	Tennessee Titans	2019	117.5
5.	Tom Brady	New England Patriots	2007	117.2
6.	Matt Ryan	Atlanta Falcons	2016	117.1
7.	Drew Brees	New Orleans Saints	2019	116.3
8.	Drew Brees	New Orleans Saints	2018	115.7
9.	Peyton Manning	Denver Broncos	2013	115.1
10.	Patrick Mahomes	Kansas City Chiefs	2018	113.8

### NFL all-time single-season passing average leaders (through 2019):

Play	yer	Team	Season	Yds/Att
1.	Sid Luckman	Chicago Bears	1943	10.9
2.	Otto Graham	Cleveland Browns	1953	10.6
3.	Otto Graham	Cleveland Browns	1947	10.2
4.	Norm Van Brocklin	Los Angeles Rams	1954	10.1
5.	Ed Brown	Chicago Bears	1956	9.9
	Kurt Warner	St. Louis Rams	2000	9.9
7.	Otto Graham	Cleveland Browns	1949	9.8
8.	Chris Chandler	Atlanta Falcons	1998	9.6
	Ryan Fitzpatrick	Tampa Bay Buccaneers	2018	9.6
	Ryan Tannehill	Tennessee Titans	2019	9.6

# **2019 NFL PASSING LEADERS**

**Ryan Tannehill** led the NFL in 2019 with a 117.5 passer rating and a 9.6-yard passing average. He also placed third in completion percentage (70.3) and second in touchdown percentage (7.7).

Tannehill became the organization's only quarterback other than **Steve McNair** in 2003 to lead the NFL in passer rating. New Orleans' **Drew Brees** finished in second place behind Tannehill with a 116.3 passer rating.

### Highest passer rating in 2019 (qualifiers only):

Play	/er	Team	Passer Rating
1.	Ryan Tannehill	Tennessee Titans	117.5
2.	Drew Brees	New Orleans Saints	116.3
3.	Lamar Jackson	Baltimore Ravens	113.3
4.	Kirk Cousins	Minnesota Vikings	107.4
5.	Russell Wilson	Seattle Seahawks	106.3
6.	Matthew Stafford	Detroit Lions	106.0
7.	Patrick Mahomes	Kansas City Chiefs	105.3
8.	Jimmy Garoppolo	San Francisco 49ers	102.0
9.	Derek Carr	Oakland Raiders	100.8
10.	Dak Prescott	Dallas Cowboys	99.7

### Highest completion percentage in 2019 (qualifiers only):

Player		Team	Comp. Pct.
1.	Drew Brees	New Orleans Saints	74.3
2.	Derek Carr	Oakland Raiders	70.4
3.	Ryan Tannehill	Tennessee Titans	70.3
4.	Kirk Cousins	Minnesota Vikings	69.1
	Jimmy Garoppolo	San Francisco 49ers	69.1
6.	Deshaun Watson	Houston Texans	67.3
7.	Matt Ryan	Atlanta Falcons	66.2
8.	Russell Wilson	Seattle Seahawks	66.1
	Lamar Jackson	Baltimore Ravens	66.1
10.	Philip Rivers	Los Angeles Chargers	66.0

### Highest passing average in 2019 (yards per attempt; qualifiers only):

Player		Team	Yards/Att.	
1.	Ryan Tannehill	Tennessee Titans	9.6	
2.	Matthew Stafford	Detroit Lions	8.6	
3.	Jimmy Garoppolo	San Francisco 49ers	8.4	
4.	Patrick Mahomes	Kansas City Chiefs	8.3	
5.	Dak Prescott	Dallas Cowboys	8.2	
	Jameis Winston	Tampa Bay Buccaneers	8.2	
7.	Kirk Cousins	Minnesota Vikings	8.1	
8.	Russell Wilson	Seattle Seahawks	8.0	
9.	Derek Carr	Oakland Raiders	7.9	
	Drew Brees	New Orleans Saints	7.9	

### Highest touchdown percentage in 2019 (qualifiers only):

Pla	yer	Team	TD Pct.	
1.	Lamar Jackson	Baltimore Ravens	9.0	
2.	Ryan Tannehill	Tennessee Titans	7.7	
3.	Drew Brees	New Orleans Saints	7.1	
4.	Matthew Stafford	Detroit Lions	6.5	
5.	Russell Wilson	Seattle Seahawks	6.0	
6.	Kirk Cousins	Minnesota Vikings	5.9	
7.	Jimmy Garoppolo	San Francisco 49ers	5.7	
8.	Patrick Mahomes	Kansas City Chiefs	5.4	
9.	Jameis Winston	Tampa Bay Buccaneers	5.3	
	Deshaun Watson	Houston Texans	5.3	

# **GAMES WITH A 130 PASSER RATING**

During the 2019 campaign, **Ryan Tannehill** produced a streak of four consecutive games with a passer rating greater than 130. The run included a 133.9 passer rating against the Kansas City Chiefs (Nov. 10), a 155.8 against the Jacksonville Jaguars (Nov. 24), a 131.2 at the Indianapolis Colts (Dec. 1) and a 140.4 at the Oakland Raiders (Dec. 8).

In franchise history, no quarterback prior to Tannehill had ever produced four consecutive starts with a passer rating of 130 or better (minimum 10 attempts per game). **Marcus Mariota** (2016) was the most recent of six Titans/Oilers signal callers to do so for three games before Tannehill.

Most consecutive games in a single season with a 130 passer rating, franchise history (minimum 10 attempts each game):

Player		Dates	Games	
1.	Ryan Tannehill	Nov. 10-Dec. 8, 2019	4	
2.	Marcus Mariota	Nov. 13-Nov. 27, 2016	3	
	Ryan Fitzpatrick	Nov. 10-Nov. 24, 2013	3	
	Steve McNair	Dec. 2-Dec. 16, 2001	3	
	Warren Moon	Oct. 22-Nov. 5, 1989	3	
	Dan Pastorini	Nov. 11-Nov. 22, 1979	3	
	George Blanda	Dec. 3-Dec. 17, 1961	3	

Tannehill joined **Russell Wilson** (2015) and **John Hadl** (1973) as the only players in NFL history to register four consecutive games with a minimum of 10 pass attempts and a passer rating of at least 130.

Most consecutive games in a single season with a 130 passer rating, NFL history (through 2019; minimum 10 attempts each game):

Player		Team Dates		Games	
1.	Ryan Tannehill	Tennessee	Nov. 10-Dec. 8, 2019	4	
	Russell Wilson	Seattle	Nov. 22-Dec. 13, 2015	4	
	John Hadl	L.A. Rams	Sept. 16-Oct. 7, 1973	4	
4.	(several tied)		•	3	

Tannehill registered a total of six single-game passer ratings of 130 or greater in only 10 starts during the 2019 regular season. He tied Wilson with the most such performances in 2019 and also tied for the most by any NFL starting quarterback in any season since 1960. Green Bay's **Aaron Rodgers** (2011) and Dallas' **Tony Romo** (2014) are the only other quarterbacks to accomplish the feat.

In franchise history, former Oilers quarterback **Chris Chandler** previously had the most season games with a 130-plus passer rating, with four in 1995.

Most starts by a quarterback with a passer rating of 130.0 or greater, 1960–2019:


Pla	yer	Season	Team	Games
1.	Ryan Tannehill	2019	Tennessee Titans	6
	Russell Wilson	2019	Seattle Seahawks	6
	Tony Romo	2014	Dallas Cowboys	6
	Aaron Rodgers	2011	Green Bay Packers	6
5.	(seven tied)			5

# **MOST TD PASSES IN A POSTSEASON**

During the 2019 playoffs, **Ryan Tannehill** completed at least one touchdown pass in all three of the team's games and totaled five touchdown passes. Tannehill tied **Warren Moon's** 1991 franchise record for the most touchdown passes in a single postseason.

Most touchdown passes in a single postseason, franchise history:

Pla	yer	Season	TD Passes	
1.	Ryan Tannehill	2019	5	
	Warren Moon	1991	5	
3.	Marcus Mariota	2017	4	
	Warren Moon	1992	4	
	Dan Pastorini	1978	4	
6.	Steve McNair	2002	3	
	George Blanda	1960	3	



# RYAN TANNEHILL'S GAME-WINNING DRIVES

In his NFL career, quarterback **Ryan Tannehill** has led 27 game-winning drives in the fourth quarter or overtime, including the regular season and postseason. That includes 14 total games with the Titans from 2019 to 2023.

Per the Elias Sports Bureau, a game-winning drive is defined as when a quarterback's team scores on an offensive possession to put the team ahead (whether tied or from behind) for good in the fourth quarter or overtime.

### Ryan Tannehill's game-winning drives:

Date/Opp.	Largest 4th Qtr Deficit/Tie	Score, Sta	rt Drive Start	Tannehill's Drive Stats (Att-Cmp-Yds, TD, Rushing)	Drive Totals	Drive End	Game-Winning Scoring Play	Final Score
Dolphins Car							<u> </u>	
11/25/12 at Se	a 14-21	21-21	1:32	4-3-51, 0 TD, 1 rush for 15 yds	7-65-1:32	0:00	D. Carpenter 43-yard FG	24-21
9/22/13 vs. Atl	20-23	20-23	4:46	12-9-69, 1 TD, 0 rushes	13-75-4:08	0:38	Tannehill 1-yard pass to D. Sims	27-23
12/8/13 at Pit	24-28	24-28	4:31	3-3-25, 1 TD, 0 rushes	4-80-1:38	2:53	Tannehill 12-yard pass to C. Clay	34-28
12/15/13 vs. N	IE 17-20	17-20	4:07	8-6-66, 1 TD, 0 rushes	9-60-2:52	1:15	Tannehill 14-yard pass to M. Thigpen	24-20
12/1/14 at NY	J 6-13	13-13	5:42	5-4-43, 0 TD, 0 rushes	9-57-3:45	1:57	C. Sturgis 26-yard FG	16-13
11/15/15 at Ph	ii 13-16	13-16	3:09 (3rd Q)	3-3-62, 1 TD, 0 rushes	7-87-3:14	14:55	Tannehill 4-yard pass to J. Landry	20-19
1/3/16 vs. NE	10-10	10-10	9:50	4-4-77, 1 TD, 0 rushes	6-82-2:52	6:58	Tannehill 2-yard pass to J. Cameron	20-10
9/25/16 vs. Cl	e 24-24	24-24	9:39 (OT)	1-1-32, 0 TD, 0 rushes	3-44-1:13	8:26	J. Ajayi 11-yard run	30-24
10/23/16 vs. B	uf 14-17	14-17	7:45	1-1-18, 0 TD, 0 rushes	6-64-3:49	3:56	D. Williams 12-yard run	28-25
11/20/16 at LA	R 0-10	7-10	2:11	5-5-53, 1 TD, 0 rushes	7-75-1:35	0:36	Tannehill 9-yard pass to D. Parker	14-10
9/23/18 vs. Oa	ak 14-17	14-17	8:06	0-0-0, 0 TD, 1 rush for 18 yds	2-70-0:48	7:18	A. Wilson end around 52-yard pass to J. Grant	28-20
12/2/18 vs. Bu	f 14-17	14-17	12:00	3-3-25, 1 TD, 0 rushes	6-75-3:18	8:42	Tannehill 13-yard pass to K. Stllls	21-17
12/9/18 vs. NE	28-33	28-33	0:07	1-1-69, 1 TD, 0 rushes	1-69-0:07	0:00	K. Drake 69-yard pass play by R. Tannehill	34-33
Titans Career	:							
10/20/19 vs. L	AC 10-10	10-10	5:20 (3rd Q)	8-6-76, 1 TD, 1 rush for 2 yds	14-85-7:09	13:11	Tannehill 5-yard pass to T. Sharpe	23-20
10/27/19 vs. T	B 20-23	20-23	13:49	11-9-85, 1 TD, 0 rushes	12-90-6:54	6:55	Tannehill 8-yard pass to A. Brown	27-23
11/10/19 vs. K	C 20-29	27-32	1:21	3-2-43, 1 TD, 1 rush for 18 yds	4-61-0:58	14:37	Tannehill 23-yard pass to A. Humphries	35-32
9/14/20 at Der	n 13-14	13-14	3:05	7-5-40, 0 TD, 0 rushes	12-83-2:48	0:17	Gostkowski 25-yard FG	16-14
9/20/20 vs. Ja	x 30-30	30-30	3:29	4-2-10, 0 TD, 0 rushes	8-29-1:53	1:36	Gostkowski 49-yard FG	33-30
9/27/20 at Min	25-30	28-30	3:42	5-4-34, 0 TD, 0 rushes	9-44-1:58	1:44	Gostkowski 55-yard FG	31-30
10/18/20 vs. H	lou 29-36	36-36	10:00 (OT)	2-2-55, 0 TD, 0 rushes	6-82-3:30	6:30	Henry 5-yard run	42-36
11/22/20 at Ba	ıl 13-21	24-24	7:58 (OT)	3-3-36, 0 TD, 0 rushes	6-73-2:37	5:21	Henry 29-yard run	30-24
1/3/21 at Hou	31-35	38-38	0:18	1-1-52, 0 TD, 0 rushes	3-56-0:18	0:00	Sloman 37-yard FG	41-38
9/19/21 at Sea	a 16-30	30-30	7:19 (OT)	0-0-0, 0 TD, 0 rushes	5-21-2:34	4:45	Bullock 36-yard FG	33-30
10/18/21 vs. B	uf 24-31	27-31	8:01	5-5-58, 0 TD, 0 rushes	8-70-4:56	3:05	Henry 13-yard run	34-31
10/31/21 at Inc	d 21-24	31-31	5:48 (OT)	1-2-13, 0 TD, 0 rushes	4-5-1:45	4:03	Bullock 44-yard FG	34-31
12/23/21 vs. S	F 17-17	17-17	2:16	2-2-10, 0 TD, 2 rushes for 22 yds	8-49-2:16	0:04	Bullock 44-yard FG	20-17
9/17/23 vs. LA	C 27-24	24-24	9:32 (OT)	2-2-20, 0 TD, 0 rushes	8-38-4:30	5:02	Folk 41-yard FG	27-24

# **GAME-WINNING DRIVES FROM 2019-2023**

Since the time **Ryan Tannehill** joined the Titans in 2019, he has directed 14 total game-winning drives. Only Raiders quarterback **Derek Carr** (14) and Vikings quarterback **Kirk Cousins** have more in that time period.

In 2023, Tannehill has been credited with one game-winning drive: against the Los Angeles Chargers (Sept. 17).

Per the Elias Sports Bureau, a game-winning drive is defined as when a quarterback's team scores on an offensive possession to put the team ahead (whether tied or from behind) for good in the fourth quarter or overtime.

Quarterbacks with the most game-winning drives from 2019 to 2023 (regular season):

Pla	yer	GW Drives				
1.	Derek Carr	17				
2.	Kirk Cousins	16				
3.	Ryan Tannehill	14				
	Tom Brady	14				
5.	Justin Herbert	13				
6.	Russell Wilson	12				
	Josh Allen	12				
8.	Aaron Rodgers	11				
	Patrick Mahomes	11				
	Ben Roethlisberger	11				

# **BAUGH, MONTANA & TANNEHILL**

Page 48

During the 2019 season, Titans quarterback **Ryan Tannehill** accomplished a statistical feat only reached previously by a pair of Pro Football Hall of Fame quarterbacks.

Tannehill's season statistics included a 70.3 completion percentage and an average of 9.6 yards per passing attempt.

In the history of the NFL, only two previous qualifying passers have enjoyed a season in which they completed at least 70.0 percent of their passes and averaged at least 9.0 yards per attempt: **Sammy Baugh** and **Joe Montana**.

Montana led the San Francisco 49ers to a Super Bowl XXIV title and won the NFL MVP award following a 1989 season in which he completed 70.2 percent of his passes (271 of 386) and averaged 9.1 yards per attempt (3,521 yards).

Baugh directed the Washington Redskins to the NFL Championship game in 1945, while completing 70.3 percent of his passes (128 of 182) and averaging 9.2 yards per attempt (1,669 yards).

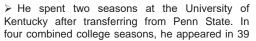
Players in NFL history (through 2019) with a completion rate of at least 70.0 percent and a passing average of at least 9.0 yards per attempt (qualifiers only):

Player	Team	Year	Comp %	Yards/Att	
Ryan Tannehill	Tennessee	2019	70.3	9.6	
Joe Montana	San Francisco	1989	70.2	9.1	
Sammy Baugh	Washington	1945	70.3	9.2	

# **MORE TITANS QUARTERBACKS**

### 8 - QB WILL LEVIS 6-4, 229, Rookie, Kentucky

Will Levis was selected by the Titans in the second round (33rd overall) of the 2023 NFL Draft. He was the fourth quarterback chosen in the draft after the Titans traded up in the second round to select him.





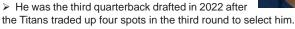
2023 Regular Season Week 4: Titans vs. Bengals

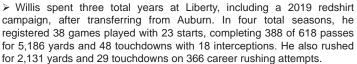
games with 26 starts. He completed 479 of his 738 passes (64.9 percent) for 5,876 yards with 46 touchdowns and 25 interceptions. He also rushed for 742 yards and 17 touchdowns.

- > At Kentucky, Levis went 17-7 as a starter, tying Terry Wilson for the second-most quarterback wins since 1993. The two-time team captain completed 418 of 636 passes for 5,233 yards with 43 passing touchdowns and 11 rushing scores for the Wildcats. His six 300-yard passing games were the fourth-most in school history.
- > As a senior in 2022, he started 11 games at quarterback and connected on 185 of 283 passes for 2,406 yards with 19 passing scores, while ranking fourth in the SEC in pass efficiency (151.9). He finished fifth in the SEC with 19 passing scores.
- As a junior in 2021, he transferred from Penn State to Kentucky and started in all 13 games, helping to lead UK to 10 wins for the fourth time in school history. He totaled 3,203 yards total offense, becoming the seventh player in school history to reach 3,000 yards of total offense in a season. He was 233-of-353 passing for 2,826 yards and 24 touchdowns, and he also registered 107 rushes for 376 yards and a team-high tying nine rushing touchdowns.
- He is a native of Madison, Conn.

# 7 - QB MALIK WILLIS 6-1, 219, 2nd Year, Liberty

- Malik Willis was selected by the Titans in the third round (86th overall) of the 2022 NFL Draft.
- In 2022, he appeared in eight games with three starts as a rookie. He completed 31 of 61 passes for 276 yards with three interceptions and also rushed for 123 yards and a touchdown.





- > During his two seasons as Liberty's starting signal caller, he directed the Flames to a 17-6 record in 23 starts, including two bowl victories. During those two seasons he led the FBS with 74 total passing (47) and rushing (27) touchdowns.
- In his final season at Liberty in 2021, Willis led the Flames to an 8-5 record and a bowl win. He completed 207 of 339 passes for 2,857 yards and 27 touchdowns to go along with 197 rushing attempts for 878 yards and 13 touchdowns.
- > Willis was named the 2021 Bobby Bowden Trophy winner. The award is presented annually to "a college football player who epitomizes a student-athlete of faith and conducts himself as an exemplary model in the classroom, on the field, on the campus and in the community.
- As a junior in 2020, he started all 10 games in which he played in his first season as Liberty's quarterback after sitting out 2019 due to transfer rules. He won each of his first seven career starts and completed 170 of 265 passes for 2,260 yards, 20 touchdowns and six interceptions during the season. He added 141 rushing attempts for 944 yards and 14 touchdowns, leading all FBS quarterbacks in rushing yards and touchdowns.
- He is a native of Atlanta, Ga.



# **TITANS RUNNING BACKS**

No.	Name	Ht	Wt	Exp	College
36	Chestnut, Julius	5-11	228	2	Sacred Heart
25	Haskins, Hassan (IR)	6-2	228	2	Michigan
22	Henry, Derrick	6-3	247	8	Alabama
32	Spears, Tyjae	5-11	195	R	Tulane

# #22 • RB DERRICK HENRY

6-3, 247, 8th Year, Alabama Click for complete bio

Running back Derrick Henry is in his eighth NFL season in 2023. He was selected by the Titans with the 45th overall pick in the second round of the 2016 NFL Draft.

From the time he entered the NFL in 2016 through 2022, Henry rushed for 8,335 yards and 78 yards on 1,750 attempts. No NFL player rushed for more yards or touchdowns than he did during that timespan.



Henry's 78 career rushing touchdowns and 81 total touchdowns (three receiving) at the conclusion of the 2022 campaign were the most in franchise history. He also finished the season third in career rushing yards behind only Eddie George (10,009) and Earl Campbell (8,574).

Henry tallied 34 100-yard rushing games from 2016 to 2022 (regular season), which ranks fourth in team annals behind Campbell (39), George (36) and Chris Johnson (35). Additionally, Henry has authored three career postseason performances with 100-plus rushing yards. Henry's six career 200-yard rushing games are tied with O.J. Simpson and Adrian Peterson for the most in NFL history, and his six career games with at least 200 rushing yards and at least two rushing touchdowns are the most.

Henry was named to his third Pro Bowl in 2022 after finishing the season with 1,538 yards and 13 touchdowns on 349 rushing attempts (4.4 avg.). He finished second in the NFL in rushing yards behind Las Vegas Raiders tailback Josh Jacobs (1,653). His yardage total was the third-best of his career and ranked sixth in franchise history. With a career-high 398 receiving yards, his 1,936 scrimmage yards ranked fifth in franchise history and was the second-best number of his career (2,141 in 2020). His nine 100-yard rushing games ranked fifth in franchise history.

In 2021, Henry's season was affected by a foot injury that caused him to be placed on injured reserve for the final nine games of the regular season. Prior to the injury, he was leading the NFL with 937 rushing yards and 10 rushing touchdowns, numbers that still ranked ninth and tied for sixth, respectively, at the conclusion of the regular season. He returned to start in the team's divisional playoff contest and rushed for 62 yards and one score.

Henry was honored in 2021 with his first career nomination for the NFL's Walter Payton Man of the Year Award.

In 2020, Henry was named the Associated Press NFL Offensive Player of the Year after an historic campaign in which he totaled 378 rushing attempts for 2,027 yards and 17 touchdowns. His rushing yardage total established a new franchise record and led the NFL. As the eighth player in NFL annals to hit the 2,000-yard mark, his 2,027 yards finished fifth on the all-time single-season rushing charts. He was recognized with his second consecutive Pro Bowl, named first-team Associated Press All-Pro, and won the FedEx Ground Player of the Year Award for the second consecutive

Henry was a first-time team captain in 2020. He started all 16 regular season games for the first time and became the first player since Tomlinson (2006-07) to lead the NFL in rushing yards in consecutive years. He was the first player in more than 50 years to lead the league in rushing yards, attempts and rushing touchdowns in consecutive seasons and the fifth player ever to do so. The most recent prior to him was Cleveland's Leroy Kelly from 1967 to 1968.

Henry's 17 rushing touchdowns in 2020 set a career high and finished

as the second-best total in franchise history behind Campbell's 19 rushing touchdowns in 1979.

In 2019, Henry was named to his first Pro Bowl and added second-team Associated Press All-Pro honors after leading the NFL in rushing. In 15 games, he totaled 1,540 yards on 303 carries (5.1 avg.), joining **Billy Cannon** (AFL, 1961), Campbell (1978-80) and Johnson (2009) as the only running backs in franchise history to lead their respective leagues in rushing. At the time, Henry's single-season total ranked fourth in franchise annals behind Johnson's 2009 total (2,006) and Campbell's 1979 (1,697) and 1980 (1,934) performances.

With 16 rushing touchdowns in 2019, Henry tied for the NFL lead (**Aaron Jones**). Adding his two receiving touchdowns, his 18 total touchdowns were third in the NFL and tied for second in franchise annals (19 by Campbell in 1979; 18 by **Bill Groman** in 1961).

Henry's performance late in the 2019 season was instrumental in the team's run to the AFC championship game. Over the final six games of the regular season plus three playoff appearances, Henry registered seven 100-yard games. During a three-game stretch (Dec. 29 at Houston, Jan. 4 at New England and Jan. 11 at Baltimore), he became the first player in NFL history to rush for at least 180 yards in three consecutive regular season and/or postseason games.

Henry authored his first career 1,000-yard season in 2018 and the 28th 1,000-yard rushing season in franchise history, totaling 1,059 yards and 12 touchdowns on 215 carries—all then-career highs.

His 2018 rushing yardage ranked second in the AFC to **Joe Mixon's** 1,168 yards, and he finished seventh in the NFL. Henry's 12 rushing touchdowns tied **James Connor** for third place in the NFL behind **Todd Gurley** (17) and **Alvin Kamara** (14).

Henry was named AFC Offensive Player of the Month for December 2018. His 625 rushing yards in the month were the most by any NFL player in any month during the season.

Against the Jacksonville Jaguars on Dec. 6, 2018, Henry recorded one of the greatest single games in franchise history in front of a national primetime television audience. He broke Johnson's single-game franchise record (228) with 238 rushing yards, including a 99-yard touchdown run—one of his four touchdowns in the contest. He joined **Tony Dorsett** as the only two players in NFL history to rush for a 99-yard score.

In 2017, Henry shared time in the Titans backfield with **DeMarco Murray**. Henry led the team with 744 rushing yards on 176 carries, and he added 11 receptions for 136 yards and a touchdown. His five rushing touchdowns tied for second on the club.

As a rookie in 2016, Henry played in 15 games with one start, splitting reps in the backfield with Murray. He carried the ball 110 times for 490 yards and five touchdowns and added 137 yards on 13 receptions. Henry became the third rookie for the franchise in the "Titans era" to score at least five touchdowns in a season, joining **Vince Young** (seven rushing touchdowns in 2006) and Johnson (nine rushing and one receiving in 2008).

The Heisman Trophy winner played three seasons (2013–2015) at the University of Alabama, where he set numerous school and SEC records while helping his team win a National Championship in 2015. He played in 39 games and totaled 602 carries for 3,591 yards and 42 rushing touchdowns and added 285 yards on 17 career receptions with three receiving scores. During Alabama's victory over Clemson in the 2016 College Football Playoff National Championship, he broke **Shaun Alexander's** record for most career rushing yards in Alabama history.

In his final collegiate season, Henry rushed for an Alabama and Southeastern Conference record 2,219 yards, which led the nation and ranked fifth in FBS history. He recorded 100-yard rushing games 10 times and had four 200-yard games during the season. His 28 rushing touchdowns were a national best and an SEC record, snapping **Tim Tebow** and **Tre Mason's** old mark of 23. In addition to the Heisman, he also won the Doak Walker Award, Walter Camp Award and Maxwell Award, among a multitude of other honors.

Henry is a native of Yulee, Fla.

### 2023 Game Notes:

> At New Orleans (9/10), led the team with 119 scrimmage yards, including 63 rushing yards on 15 carries and 56 receiving yards on a pair of catches. He registered his 43rd career game with at least 100 scrimmage yards. His 18-yard run in the first quarter helped set up a Titans field goal. In the second quarter, he took a screen pass 46 yards to record the fifthlongest reception of his career.

> Against the Los Angeles Chargers (9/17), led the team with 95 scrimmage yards, including a team-high 80 rushing yards on 25 attempts and three receptions for 15 yards. It was the 36th regular-season game of his career with a minimum of 80 rushing yards and a rushing touchdown. He scored his first touchdown of the season and the 79th rushing touchdown of his career on a one-yard plunge in the second quarter.

> At Cleveland (9/24), rushed for 20 yards on 11 attempts.

### Henry's Career Regular Season Statistics:

Year	GP	GS	Att	Yds	Avg	Lg	TD	Rec	Yds	Avg	Lg	TD
2016	15	2	110	490	4.5	22	5	13	137	10.5	29	0
2017	16	2	176	744	4.2	75t	5	11	136	12.4	66t	1
2018	16	12	215	1,059	4.9	99t	12	15	99	6.6	21	0
2019	15	15	303	1,540	5.1	74t	16	18	206	11.4	75t	2
2020	16	16	378	2,027	5.4	94t	17	19	114	6.0	53	0
2021	8	8	219	937	4.3	76t	10	18	154	8.6	16	0
2022	16	16	349	1,538	4.4	56	13	33	398	12.1	69	0
2023	3	3	51	163	3.2	23	1	5	71	14.2	46	0
Totals	105	74	1.801	8.498	4.7	99t	79	132	1.315	10.0	75t	3

### Henry's Career Postseason Statistics:

Year	GP	GS	Att	Yds	Avg	Lg	TD	Rec	Yds	Avg	Lg	TD
2017	2	2	35	184	5.3	35t	1	5	56	11.2	29	0
2019	3	3	83	446	5.4	66	2	5	21	4.2	22	0
2020	1	1	18	40	2.2	8	0	3	11	3.7	7	0
2021	1	1	20	62	3.1	9	1	0	0	-	-	0
Totals	7	7	156	732	4.7	66	4	13	88	6.8	29	0

# Henry's Regular Season Single-Game Highs:

Rushing Attempts - 35 at Seattle (9/19/21)

Rushing Yards - 250 at Houston (1/3/21)

Long Rush - 99t vs. Jacksonville (12/6/18)

Rushing Touchdowns - 4 vs. Jacksonville (12/6/18)

Receptions - 6 at Seattle (9/19/21)

Receiving Yards - 79 vs. Cincinnati (11/27/22)

Long Reception - 75t at Cleveland (9/8/19)

Receiving Touchdowns - 1 (Three times, last at Carolina, 11/3/19)

### Henry's Playoff Single-Game Highs:

Rushing Attempts - 34 at New England (1/4/20)

Rushing Yards - 195 at Baltimore (1/11/20)

Long Rush - 66 at Baltimore (1/11/20)

Rushing Touchdowns - 1 (Four times, last vs. Cincinnati, 1/22/22)

Receptions - 3 (Twice, last vs. Baltimore, 1/10/21)

Receiving Yards - 35 at Kansas City (1/6/18)

Long Reception - 29 at Kansas City (1/6/18)

Receiving Touchdowns - (none)

# **2022 RUSHING LEADERS**

Titans running back **Derrick Henry** ranked second in the NFL in rushing in 2022 with 1,538 yards. He trailed only Raiders running back **Josh Jacobs** (1,653).

### NFL rushing yardage leaders in 2022:

Player		Team	Rushing Yards
1.	Josh Jacobs	Las Vegas Raiders	1,653
2.	Derrick Henry	Tennessee Titans	1,538
3.	Nick Chubb	Cleveland Browns	1,525
4.	Saquon Barkley	New York Giants	1,312
5.	Miles Sanders	Philadelphia Eagles	1,269
6.	Dalvin Cook	Minnesota Vikings	1,173
7.	Justin Fields	Chicago Bears	1,143
8.	Christian McCaffrey	San Francisco 49ers	1,139
9.	Travis Etienne	Jacksonville Jaguars	1,125
10.	Aaron Jones	Green Bay Packers	1,121

# FRANCHISE ALL-TIME LEADERS

On Dec. 11, 2022, Titans running back **Derrick Henry** passed **Chris Johnson** (7,965 career rushing yards) for third place on the franchise's all-time rushing list. Henry trails only **Eddie George** (10,009) and **Earl Campbell** (8,574) on the list.

### Franchise all-time rushing leaders:

Play	/er	Seasons	Rushing Yards		
1.	Eddie George	1996-2003	10,009		
2.	Earl Campbell	1978-1984	8,574		
3.	Derrick Henry	2016-2023	8,498		
4.	Chris Johnson	2008-2013	7,965		
5.	Lorenzo White	1988-1994	4,079		
6.	Hoyle Granger	1966-1970,1972	3,514		
7.	Steve McNair (QB)	1995-2005	3,439		
8.	Mike Rozier	1985-1990	3,426		
9.	Charles Tolar	1960-1966	3,277		
10.	Ronnie Coleman	1974–1981	2,769		

On Nov. 6, 2022, Henry moved into first place in franchise history for career rushing touchdowns. With his 74th rushing touchdown, he passed Campbell (73 career rushing touchdowns) for the franchise lead.

### Most career rushing touchdowns in franchise history:

Play	yer	Seasons	Rushing TDs
1.	Derrick Henry	2016-2023	79
2.	Earl Campbell	1978-1984	73
3.	Eddie George	1996-2003	64
4.	Chris Johnson	2008-2013	50
5.	Steve McNair	1995-2005	36
6.	Lorenzo White	1988-1994	29
7.	Mike Rozier	1985-1990	27
8.	LenDale White	2006-2009	24
9.	(three tied)		21

On Oct. 30, 2022, Henry scored two touchdowns at Houston to establish the franchise's all-time career touchdown record. His 75th career touchdown broke George's mark of 74 (64 rushing, 10 receiving), followed Campbell (73 rushing) with 73.

## Most total touchdowns in franchise history:

		_	Rush	Rec	Ret	Total
Play	yer	Seasons	TDs	TDs	TDs	TDs
1.	Derrick Henry	2016-2023	79	3	0	82
2.	Eddie George	1996-2003	64	10	0	74
3.	Earl Campbell	1978-1984	73	0	0	73
4.	Chris Johnson	2008-2013	50	8	0	58
5.	Charlie Hennigan	1960-1966	0	51	0	51
6.	Ken Burrough	1971-1981	1	47	0	48
	Ernest Givins	1986-1994	1	46	1	48
8.	Drew Hill	1985-1991	0	47	0	47
	Haywood Jeffires	1987-1995	0	47	0	47
10.	Derrick Mason	1997-2004	0	37	3	40

On Dec. 18, 2022, Henry surpassed Campbell (9,292 scrimmage yards) for third place on the franchise's all-time scrimmage yards list. Only George (12,153) and Johnson (9,968) have more than Henry.

### Most career scrimmage yards in franchise history:

		Rushing	Receiving	Scrimmage	
er	Seasons	Yards	Yards	Yards	
Eddie George	1996-2003	10,009	2,144	12,153	
Chris Johnson	2008-2013	7,965	2,003	9,968	
Derrick Henry	2016-2023	8,498	1,315	9,813	
Earl Campbell	1978-1984	8,574	718	9,292	
Ernest Givins	1986-1994	345	7,935	8,280	
Drew Hill	1985-1991	1	7,477	7,478	
Ken Burrough	1971-1981	59	6,906	6,965	
Charlie Hennigan	1960-1966	0	6,823	6,823	
Haywood Jeffires	1987-1995	0	6,119	6,119	
Derrick Mason	1997–2004	2	6,114	6,116	
	Eddie George Chris Johnson <b>Derrick Henry</b> Earl Campbell Ernest Givins Drew Hill Ken Burrough Charlie Hennigan Haywood Jeffires	Eddie George       1996–2003         Chris Johnson       2008–2013         Derrick Henry       2016–2023         Earl Campbell       1978–1984         Ernest Givins       1986–1994         Drew Hill       1985–1991         Ken Burrough       1971–1981         Charlie Hennigan       1960–1966         Haywood Jeffires       1987–1995	er         Seasons         Yards           Eddie George         1996–2003         10,009           Chris Johnson         2008–2013         7,965           Derrick Henry         2016–2023         8,498           Earl Campbell         1978–1984         8,574           Ernest Givins         1986–1994         345           Drew Hill         1985–1991         1           Ken Burrough         1971–1981         59           Charlie Hennigan         1960–1966         0           Haywood Jeffires         1987–1995         0	er         Seasons         Yards         Yards           Eddie George         1996–2003         10,009         2,144           Chris Johnson         2008–2013         7,965         2,003           Derrick Henry         2016–2023         8,498         1,315           Earl Campbell         1978–1984         8,574         718           Ernest Givins         1986–1994         345         7,935           Drew Hill         1985–1991         1         7,477           Ken Burrough         1971–1981         59         6,906           Charlie Hennigan         1960–1966         0         6,823           Haywood Jeffires         1987–1995         0         6,119	er         Seasons         Yards         Yards         Yards           Eddie George         1996–2003         10,009         2,144         12,153           Chris Johnson         2008–2013         7,965         2,003         9,968           Derrick Henry         2016–2023         8,498         1,315         9,813           Earl Campbell         1978–1984         8,574         718         9,292           Ernest Givins         1986–1994         345         7,935         8,280           Drew Hill         1985–1991         1         7,477         7,478           Ken Burrough         1971–1981         59         6,906         6,965           Charlie Hennigan         1960–1966         0         6,823         6,823           Haywood Jeffires         1987–1995         0         6,119         6,119

# **NFL LEADERS SINCE HENRY'S ROOKIE YEAR**

Since he entered the NFL as a second-round draft pick in 2016, **Derrick Henry** leads the NFL in rushing yards. Henry has accomplished the feat despite not being the Titans' regular starter until 2018.

## NFL rushing yards leaders since 2016:

Pla	yer	Rushing Yards	
1.	Derrick Henry	8,498	
2.	Ezekiel Elliott	8,384	
3.	Nick Chubb	6,511	
4.	Dalvin Cook	6,051	
5.	Melvin Gordon	5,853	
6.	Joe Mixon	5,493	
7.	Aaron Jones	5,325	
8.	Alvin Kamara	5,135	
9.	Christian McCaffrey	5,079	
10.	Todd Gurley	4,976	

Henry leads the NFL in rushing touchdowns since entering the league. From 2016 to 2022, his 78 rushing touchdowns were 10 more than the next-closest rusher on the list, **Ezekiel Elliott** (68).

### NFL rushing touchdown leaders since 2016:

Play	/er	Rushing TDs	
1.	Derrick Henry	79	
2.	Ezekiel Elliott	68	
3.	Todd Gurley	57	
4.	Melvin Gordon	55	
5.	Latavius Murray	49	
	Alvin Kamara	49	
7.	Nick Chubb	48	
8.	Dalvin Cook	47	
9.	James Conner	46	
10.	Aaron Jones	44	

# 1,000 SCRIMMAGE YARDS/10 RUSHING TDs

In 2022, Titans running back **Derrick Henry** became the organization's third player to reach the 1,000-yard scrimmage mark in five consecutive seasons, joining **Eddie George** (eight consecutive seasons) and **Chris Johnson** (six). Henry's 2022 statistics included 1,538 rushing yards and 398 receiving yards for a total of 1,936 scrimmage yards.

With 13 rushing touchdowns in 2022, Henry recorded his fifth consecutive campaign with at least 10 rushing touchdowns. In NFL history, only Henry, LaDainian Tomlinson (nine consecutive seasons), Adrian Peterson (seven), Shaun Alexander (five) and Michael Turner (five) have done so

Furthermore, Henry joined Tomlinson (eight), Peterson (seven) and Alexander (five) as the NFL's only players to reach both the 1,000-yard scrimmage mark and 10 rushing touchdowns in five consecutive seasons.

Players who have accumulated at least 1,000 scrimmage yards and 10 rushing touchdowns for five consecutive seasons:

Player		Team	Seasons	Total
1.	LaDainian Tomlinson	San Diego Chargers	2001-2008	8
2.	Adrian Peterson	Minnesota Vikings	2007-2013	7
3.	Derrick Henry	Tennessee Titans	2018-2022	5
	Shaun Alexander	Seattle Seahawks	2001-2005	5

# TennesseeTitans.com/Media

# 1,000 RUSH YARDS/12 TOUCHDOWNS

From 2018 to 2022, **Derrick Henry** reached the 1,000-yard and 12-touchdown rushing marks in four out of five seasons, including rushing for 1,538 yards and 13 scores in 2022. He became the eighth player in NFL history to tally four or more seasons in which he rushed for at least 1,000 rushing yards and 12 touchdowns. He joined **Emmitt Smith** (six), **LaDainian Tomlinson** (six), **Shaun Alexander** (five), **Adrian Peterson** (four), **Eric Dickerson** (four), **Earl Campbell** (four) and **Jim Brown** (four).

Most seasons in NFL history with 1,000 rushing yards and 12 rushing touchdowns:

Pla	yer	Seasons	
1.	LaDainian Tomlinson	6	
	Emmitt Smith	6	
3.	Shaun Alexander	5	
4.	Derrick Henry	4	
	Adrian Peterson	4	
	Eric Dickerson	4	
	Earl Campbell	4	
	Jim Brown	4	

From 2018 to 2020, Henry accomplished the feat in three consecutive seasons. He became the first NFL player since Tomlinson (2002-07) and the ninth player in NFL history to record at least three consecutive seasons in which he rushed for at least 1,000 yards and 12 touchdowns. His streak was broken in 2021 with 937 yards and 10 rushing touchdowns when he was placed on injured reserve after eight games.

Players in NFL history with 1,000 rushing yards and 12 rushing touchdowns in three consecutive seasons:

Player	Team	Seasons	Total	
Derrick Henry	Tennessee	2018-2020	3	
LaDainian Tomlinson	San Diego	2002-2007	6	
Rudi Johnson	Cincinnati	2004-2006	3	
Shaun Alexander	Seattle	2001-2005	5	
Terrell Davis	Denver	1996-1998	3	
Emmitt Smith	Dallas	1994-1996	3	
Barry Sanders	Detroit	1989-1991	3	
Eric Dickerson	L.A. Rams	1983-1985	3	
Earl Campbell	Houston	1978–1980	3	

# **RUSHING TDs IN FIRST 7 SEASONS**

Derrick Henry's 13 rushing touchdowns in 2022 gave him 78 total rushing touchdowns in the first seven seasons of his career. In NFL history, only six players reached the end zone more times in their first seven seasons than Henry: LaDainian Tomlinson (115), Emmitt Smith (108), Shaun Alexander (96), Adrian Peterson (86), Jim Brown (82) and Eric Dickerson (82).

Most rushing touchdowns in a player's first seven NFL seasons:

			Rushing
Play	yer	Team(s)	ouchdowns
1.	LaDainian Tomlinson	San Diego Chargers	115
2.	Emmitt Smith	Dallas Cowboys	108
3.	Shaun Alexander	Seattle Seahawks	96
4.	Adrian Peterson	Minnesota Vikings	86
5.	Jim Brown	Cleveland Browns	82
	Eric Dickerson	Indianapolis Colts/L.A. Rams	82
7.	Derrick Henry	Tennessee Titans	78
8.	Earl Campbell	Houston Oilers/New Orleans Sair	nts 73
	Barry Sanders	Detroit Lions	73
	Jim Taylor	Green Bay Packers	73

# HENRY'S CAREER 100-YARD RUSHING GAMES

Page 52

Date	Орр	W/L	No.	Yds.	Avg.	Lg	<u>TD</u>
1/3/21	at Houston	W	34	250	7.4	52t	2
12/6/18	Jacksonville	W	17	238	14.0	99t	4
10/30/22	at Houston	W	32	219	6.8	41	2
12/13/20	at Jacksonville	W	26	215	8.3	47	2
10/18/20	Houston	W	22	212	9.6	94t	2
12/29/19	at Houston	W	32	211	6.6	53t	3
1/11/20	at Baltimore*	W	30	195	6.5	66	0
11/10/19	Kansas City	W	23	188	8.2	68t	2
9/19/21	at Seattle	W	35	182	5.2	60t	3
1/4/20	at New England	* W	34	182	5.4	29	1
11/29/20	at Indianapolis	W	27	178	6.6	31	3
12/16/18	at N.Y. Giants	W	33	170	5.2	22	2
11/24/19	Jacksonville	W	19	159	8.4	74t	2
10/3/21	at N.Y. Jets	L	33	157	4.8	22	1
1/6/18	at Kansas City*	W	23	156	6.8	35t	1
12/1/19	at Indianapolis	W	26	149	5.7	34	1
12/20/20	Detroit	W	24	147	6.1	33	1
10/18/21	Buffalo	W	20	143	7.2	76t	3
11/22/20	at Baltimore	W	28	133	4.8	29t	1
10/16/17	Indianapolis	W	19	131	6.9	72t	1
10/10/21	at Jacksonville	W	29	130	4.5	15	3
10/23/22	Indianapolis	W	30	128	4.3	23	0
12/24/22	Houston	L	23	126	5.5	48t	1
12/11/22	Jacksonville	L	17	121	7.1	50	1
9/27/20	at Minnesota	W	26	119	4.6	16	2
9/14/20	at Denver	W	31	116	3.7	13	0
11/6/22	at Kansas City	L	17	115	6.8	56	2
10/2/22	at Indianapolis	W	22	114	5.2	19t	1
9/26/21	Indianapolis	W	28	113	4.0	19	0
11/1/20	at Cincinnati	L	18	112	6.2	21	1
1/7/23	at Jacksonville	L	30	109	3.6	14	0
12/3/17	Houston	W	11	109	9.9	75t	1
12/18/22	at L.A. Chargers	L	21	104	5.0	13	1
11/12/20	Indianapolis	L	19	103	5.4	20	0
12/8/19	at Oakland	W	18	103	5.7	24	2
10/9/22	at Washington	W	28	102	3.6	15	2
9/29/19	at Atlanta	W	27	100	3.7	16	0

\* Playoffs





# 65+ YARD SCRIMMAGE TOUCHDOWNS

Since the beginning of the 2017 campaign, Derrick Henry has scored nine total touchdowns—seven rushing and two receiving—that went for 65 yards or more. He is tied for the NFL lead in that time period.

Most scrimmage touchdowns of 65-plus yards, 2017-23:

65+	Yard	Scrimmage
-----	------	-----------

Play	ver er	Touchdowns	
1.	Derrick Henry	9	
	Tyreek Hill	9	
3.	Robbie Chosen	6	
4.	A.J. Brown	5	
	JuJu Smith-Schuster	5	
6.	Jamal Agnew	4	
	Saquon Barkley	4	
	Ja'Marr Chase	4	
	Kenyan Drake	4	
	Jakeem Grant	4	
	Cooper Kupp	4	
	Jonathan Taylor	4	
	Marquez Valdes-Scantling	4	

### Derrick Henry's career scrimmage touchdowns of 65-plus yards:

Date	Opponent	Rush/Rec	Yards
Dec. 6, 2018	Jacksonville	Rushing	99
Oct. 18, 2020	Houston	Rushing	94
Oct. 18, 2021	Buffalo	Rushing	76
Sept. 9, 2019	at Cleveland	Receiving	75
Dec. 3, 2017	Houston	Rushing	75
Nov. 24, 2019	Jacksonville	Rushing	74
Oct. 16, 2017	Indianapolis	Rushing	72
Nov. 10, 2019	Kansas City	Rushing	68
Dec. 31, 2017	Jacksonville	Receiving	66

# **RUSHING TDS OF 50+ YARDS**

Since he entered the NFL as a second-round draft pick in 2016, Derrick Henry has had a league-high 11 touchdown runs of at least 50

Chris Johnson (11) and DeMarco Murray (two) are the only other Tennessee players in the "Titans era" (1999-present) with more than one total rushing touchdown of at least 50 yards.

### Most rushing touchdowns of 50 yards or more from 2016-2023:

Play	/er	Rushing TDs	
1.	Derrick Henry	11	
2.	Saquon Barkley	6	
3.	Nick Chubb	5	
4.	Kenyan Drake	4	
	Christian McCaffrey	4	
	Jonathan Taylor	4	
	Dalvin Cook	4	
8.	Isaiah Crowell	3	
	Justin Fields	3	
	Aaron Jones	3	
	Tony Pollard	3	
	Miles Sanders	3	

# **RUSHING YARDS SINCE WEEK 14 OF 2018**

Since Dec. 6, 2018, when Derrick Henry set a then-franchise record with 238 rushing yards in a game against Jacksonville, he has been the NFL's rushing leader. He has nearly 1,000 more yards than any other player since that time.

NFL rushing yards leaders since Week 14 of 2018:

Play	er	Rushing Yards	
1.	Derrick Henry	6,790	
2.	Nick Chubb	5,817	
3.	Dalvin Cook	5,385	
4.	Josh Jacobs	4,848	
5.	Ezekiel Elliott	4,621	
6.	Aaron Jones	4,235	
7.	Lamar Jackson	4,226	
8.	Joe Mixon	4,112	
9.	Miles Sanders	3,847	
10.	Jonathan Taylor	3,841	

# RUSHING IN THE FOURTH QUARTER

Since 2017, running back Derrick Henry has accumulated more rushing yards in the fourth quarter than any other NFL running back, including a league-high 523 fourth-quarter rushing yards in 2020.

Most fourth-quarter rushing yards from 2017-2023:

Play	ver .	Att	Yards	Avg	TD	
1.	Derrick Henry	432	2,127	4.9	16	
2.	Nick Chubb	303	1,847	6.1	17	
3.	Ezekiel Elliott	339	1,408	4.2	14	
4.	Kareem Hunt	306	1,377	4.5	13	
5.	Dalvin Cook	280	1,234	4.4	11	
6.	Melvin Gordon	266	1,192	4.5	9	
7.	Joe Mixon	305	1,185	3.9	12	
8.	Alvin Kamara	289	1,159	4.0	12	
	Kenyan Drake	243	1,159	4.8	11	
10.	Aaron Jones	216	1,084	5.0	7	

# **ACTIVE RUSHING AVERAGE LEADERS BY RBs**

Among active NFL running backs, Derrick Henry ranks among the career leaders in rushing average (min. 750 career rushing attempts).

Best career rushing average among all active NFL running backs (minimum 750 career attempts):

Player		Rushing Average	
1.	Nick Chubb	5.3	
2.	Aaron Jones	5.1	
	Jonathan Taylor	5.1	
4.	Miles Sanders	4.9	
5.	Derrick Henry	4.7	
	Christian McCaffrey	4.7	
7.	Austin Ekeler	4.6	
	Dalvin Cook	4.6	
9.	Alvin Kamara	4.5	
	Kareem Hunt	4.5	
	Kenyan Drake	4.5	



# FRANCHISE SINGLE-SEASON RUSHING

Derrick Henry recorded the top rushing season in franchise history with 2,027 rushing yards in 2020. He now owns three of the top six rushing seasons in franchise annals.

In 2019, Henry led the NFL with 1,540 yards, which is the fifth-best total for a single Titans/Oilers season. His 2022 total of 1,538 yards ranks sixth.

Most rushing yards in a season, franchise history:

Play	/er	Season	Att	Yds	Avg	Long	TD
1.	Derrick Henry	2020	378	2,027	5.4	94t	17
2.	Chris Johnson	2009	358	2,006	5.6	91	14
3.	Earl Campbell	1980	373	1,934	5.2	55	13
4.	Earl Campbell	1979	368	1,697	4.6	61	19
5.	<b>Derrick Henry</b>	2019	303	1,540	5.1	74	16
6.	<b>Derrick Henry</b>	2022	349	1,538	4.4	56	13
7.	Eddie George	2000	403	1,509	3.7	35	14
8.	Earl Campbell	1978	302	1,450	4.8	81	13
9.	Eddie George	1997	357	1,399	3.9	30	6
10.	Earl Campbell	1981	361	1,376	3.8	43	10

# FRANCHISE SINGLE-SEASON RUSHING TDs

Derrick Henry's 17 rushing touchdowns in 2020 gave him the secondhighest single-season total in team history. Only Earl Campbell—with 19 rushing touchdowns in 1979—had more.

Most rushing touchdowns in a season, franchise history:

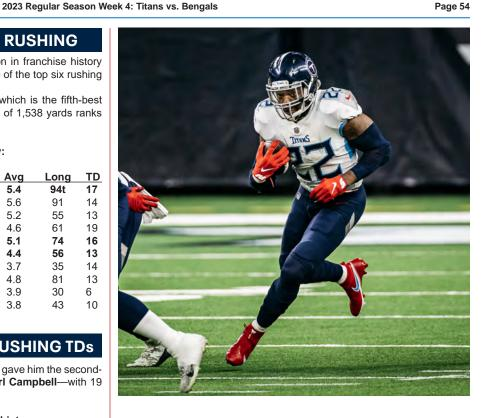
Play	yer	Season	Rushing TDs
1.	Earl Campbell	1979	19
2.	Derrick Henry	2020	17
3.	Derrick Henry	2019	16
4.	LenDale White	2008	15
5.	Eddie George	2000	14
	Chris Johnson	2009	14
7.	Derrick Henry	2022	13
	Earl Campbell	1978	13
	Earl Campbell	1980	13
10.	Derrick Henry	2018	12
	Earl Campbell	1983	12
	Eddie George	2002	12

# SINGLE-SEASON SCRIMMAGE YARDS

Derrick Henry owns three of the top 10 seasons in franchise history in scrimmage yards production. His 2020 campaign in which he totaled 2,141 scrimmage yards ranks second for the franchise behind only Chris Johnson's NFL record-setting 2,509 yards in 2009. Henry's 1,936 scrimmage yards in 2022, including 1,538 rushing and 398 receiving yards, ranks fifth for the organization.

Most scrimmage yards in a season, franchise history:

			Rushing	Receiving	Scrimmage
Pla	yer	Season	Yards	Yards	Yards
1.	Chris Johnson	2009	2,006	503	2,509
2.	Derrick Henry	2020	2,027	114	2,141
3.	Earl Campbell	1980	1,934	47	1,981
4.	Eddie George	2000	1,509	453	1,962
5.	Derrick Henry	2022	1,538	398	1,936
6.	Lorenzo White	1992	1,226	641	1,867
7.	Earl Campbell	1979	1,697	94	1,791
8.	Eddie George	1999	1,304	458	1,762
9.	Derrick Henry	2019	1,540	206	1,746
	Charley Hennigan	1961	0	1,746	1,746



# SINGLE-GAME FRANCHISE RUSHING

On Jan. 3, 2021, Derrick Henry rushed for 250 yards to break his own franchise single-game record. He now owns six of the top nine single-game rushing totals in team annals.

Most rushing yards in a game, franchise history:

				Rushing	
Pla	yer	Date	Opponent	Yards	
1.	Derrick Henry	1/3/21	at Houston	250	
2.	Derrick Henry	12/6/18	Jacksonville	238	
3.	Chris Johnson	11/1/09	Jacksonville	228	
4.	Derrick Henry	10/30/22	at Houston	219	
5.	Eddie George	8/31/97	Oakland	216	
	Billy Cannon	12/10/61	at New York	216	
7.	Derrick Henry	12/13/20	at Jacksonville	215	
8.	Derrick Henry	10/18/20	Houston	212	
9.	Derrick Henry	12/29/19	at Houston	211	
10.	Earl Campbell	11/16/80	at Chicago	203	
	Earl Campbell	10/19/80	Tampa Bay	203	

# **2021 NFL RUSHING LEADERS**

Despite having not played from Week 9 to Week 18 due to injury, Titans running back Derrick Henry ranked ninth in the NFL in rushing in 2021 after taking the league's rushing crown for the 2019 and 2020 seasons.

Henry also tied for sixth place in the NFL in 2021 with 10 rushing touchdowns.

### NFL rushing leaders in 2021:

				Rushing
Play	/er	Team	Games	Yards
1.	Jonathan Taylor	Indianapolis Colts	17	1,811
2.	Nick Chubb	Cleveland Browns	14	1,259
3.	Joe Mixon	Cincinnati Bengals	16	1,205
4.	Najee Harris	Pittsburgh Steelers	17	1,200
5.	Dalvin Cook	Minnesota Vikings	13	1,159
6.	Antonio Gibson	Washington Football Team	16	1,037
7.	Ezekiel Elliott	Dallas Cowboys	17	1,002
8.	Elijah Mitchell	San Francisco 49ers	11	963
9.	Derrick Henry	Tennessee Titans	8	937
10.	Damien Harris	New England Patriots	15	929



# **2020 NFL RUSHING LEADERS**

Titans running back **Derrick Henry** won the NFL's 2020 rushing title with 2,027 yards in 2020, outdistancing the next-closest competitor by 470 yards (1,557 by **Dalvin Cook**).

Henry became the first player to lead the NFL in rushing in consecutive seasons since **LaDainian Tomlinson** in 2006 and 2007. Since the 1970 AFL-NFL merger, Henry is the eighth different player to lead the league in rushing in back-to-back seasons. The list includes Tomlinson, **O.J. Simpson** (1972-73, 1975-76), **Earl Campbell** (1978-80), **Eric Dickerson** (1983-84), **Emmitt Smith** (1991-93), **Barry Sanders** (1996-97) and **Edgerrin James** (1999–2000).

### NFL rushing <u>yardage</u> leaders in 2020:

Player		Team	Rushing Yards
1.	Derrick Henry	Tennessee Titans	2,027
2.	Dalvin Cook	Minnesota Vikings	1,557
3.	Jonathan Taylor	Indianapolis Colts	1,169
4.	Aaron Jones	Green Bay Packers	1,104
5.	James Robinson	Jacksonville Jaguars	1,070
	David Montgomery	Chicago Bears	1,070
7.	Nick Chubb	Cleveland Browns	1,067
8.	Josh Jacobs	Las Vegas Raiders	1,065
9.	Lamar Jackson	Baltimore Ravens	1,005
10.	Melvin Gordon	Denver Broncos	986

Henry also led the NFL with 17 rushing touchdowns in 2020. The total was tied for the second most in the NFL in a 10-year span (2011-20). In that time, only **LeGarrette Blount** (18 in 2016) had more than Henry, **Todd Gurley** (17 in 2018) and **LeSean McCoy** (17 in 2011).

### NFL rushing touchdown leaders in 2020:

Player		Team F	Rushing TDs
1.	Derrick Henry	Tennessee Titans	17
2.	Alvin Kamara	New Orleans Saints	16
	Dalvin Cook	Minnesota Vikings	16
4.	Josh Jacobs	Las Vegas Raiders	12
	Cam Newton	New England Patriots	12
	Nick Chubb	Cleveland Browns	12
7.	Jonathan Taylor	Indianapolis Colts	11
	Antonio Gibson	Washington Football Te	eam 11
	Kyler Murray	Arizona Cardinals	11
10.	Kenyan Drake	Arizona Cardinals	10

# THE 2,000-YARD CLUB

**Derrick Henry** was the eighth player in NFL history to reach the 2,000-yard rushing mark in a season. His 2,027 yards rank fifth all-time.

### All-time NFL single-season rushing leaders:

Play	vor	Team	Season	Rushing Yards
гіа	yeı	Italii	Season	iaius
1.	Eric Dickerson	Los Angeles Rams	1984	2,105
2.	Adrian Peterson	Minnesota Vikings	2012	2,097
3.	Jamal Lewis	Baltimore Ravens	2003	2,066
4.	Barry Sanders	Detroit Lions	1997	2,053
5.	Derrick Henry	Tennessee Titans	2020	2,027
6.	Terrell Davis	Denver Broncos	1998	2,008
7.	Chris Johnson	Tennessee Titans	2009	2,006
8.	O.J. Simpson	Buffalo Bills	1973	2,003



# **DERRICK HENRY IN 2020**

- Led the NFL and set a franchise record with 2,027 rushing yards in 2020, becoming the eighth player in league annals to rush for at least 2,000 yards in a season. His 2,027 rushing yards gave him the fifth-highest total in NFL history behind Eric Dickerson's 2,105 (1984), Adrian Peterson's 2,097 (2012), Jamal Lewis' 2,066 (2003) and Barry Sanders' 2,053 (1997). Henry broke Chris Johnson's franchise mark of 2,006 rushing yards in 2009.
- Named the <u>Associated Press NFL Offensive Player of the Year</u> and was named to his second consecutive Pro Bowl. He won his second consecutive FedEx Ground Player of the Year Award and added first-team AP All-Pro honors. Additionally, he earned first-team All-Pro honors from Pro Football Focus, Pro Football Writers of America and Sporting News and was the 101 Awards AFC Offensive Player of the Year.
- Became the first player since LaDainian Tomlinson (2006-07) to lead the NFL in rushing yards in consecutive seasons. Henry previously led the league in 2019 with 1,540 rushing yards.
- Became the <u>fifth all-time NFL player to lead the NFL in rushing yards</u>, <u>attempts and rushing touchdowns in consecutive seasons</u>. It is a feat that had not been attained since Cleveland's **Leroy Kelly** did it from 1967 to 1968. The only other players to achieve it are **Jim Brown** (1958-59), **Steve Van Buren** (1947-49) and **Bill Paschal** (1943-44).
- Established a <u>single-game franchise record with 250 rushing yards</u> on Jan. 3 at Houston. He broke his own club record of 238 rushing yards, established against the Jacksonville Jaguars on Dec. 6, 2018. Henry's 250 rushing yards tied for the 13th-best single-game total in the NFL since 1948.
- Became the first player in NFL history with <u>five career games with at least 200 rushing yards and two rushing touchdowns.</u>
- Became the fourth player in NFL history with at least <u>five career 200-yard rushing games</u>, joining O.J. Simpson (six), Adrian Peterson (six) and Tiki Barber (five).
- Set a career high with <u>17 rushing touchdowns in 2020</u>, finishing with the second-best total in franchise history behind **Earl Campbell's** 19 rushing touchdowns in 1979.
- Finished the 2020 season with 1,221 rushing yards in road games, the most by any NFL running back since 1948. The previous high was held by Eric Dickerson, who had 1,087 rushing yards in road games for the Los Angeles Rams in 1984.
- Dating back to 2019, he had a streak of <u>nine consecutive road games</u> with at least 100 rushing yards, passing **Chris Johnson** (eight games from 2009-10) for the second-longest such streak in NFL history behind only Barry Sanders' 10-game road streak from 1996-97).
- Became the fifth player in NFL history with three 200-yard rushing games in a season, joining Earl Campbell (four in 1980), O.J. Simpson (1973), Tiki Barber (2005) and Jay Ajayi (2016).
- Became the first NFL player since LaDainian Tomlinson (2002-07) and the ninth player in NFL history to record at least three consecutive seasons in which he rushed for at least 1,000 yards and 12 touchdowns.
- Finished the season with 2,141 scrimmage yards (2,027 rushing and 114 receiving), which ranks second in franchise history behind **Chris Johnson's** 2,509 scrimmage yards in 2009.
- Registered 10 games in 2020 with at least 100 rushing yards to tie Earl Campbell (1980) for the third-most in franchise history. Only Campbell in 1979 (11) and Chris Johnson in 2009 (12) had more 100-yard rushing games in a Titans/Oilers season than Henry. Henry's 10 100-yard games in 2020 were the most in the NFL since Dallas running back DeMarco Murray had 12 in 2014.
- Became the NFL's <u>first player to rush for at least 175 and two touchdowns four times in a season</u>.
- ➤ Joined Terrell Davis (1997-98), Shaun Alexander (2004-05) and Larry Johnson (2005-06) as the only players in NFL history to rush for 1,500 yards and 15 touchdowns in two consecutive seasons.
- Established a streak of <a href="20">20</a> consecutive games in the regular season and playoffs with at least 18 rushing attempts, the second-longest streak of its kind in the NFL since 1948. The only player with more consecutive 18-carry games in the regular season and postseason



2023 Regular Season Week 4: Titans vs. Bengals

Titans running back Derrick Henry recorded 149 rushing yards at Indianapolis on Dec. 1, 2019. Over the course of the next year, he registered at least 100 rushing yards in eight more consecutive regular season road games, increasing his streak to nine games before it ended with a 98-yard effort at Green Bay on Dec. 27, 2020.

**CONSECUTIVE 100-YARD ROAD GAMES** 

In NFL history, Henry's streak is the second-longest continuous stretch of its kind. Detroit's Barry Sanders had 10 road games in a row with 100plus yards from 1996 to 1997.

Most consecutive road games with at least 100 rushing yards in NFL

Player		Team	Dates	Games
1.	Barry Sanders	Detroit	11/24/1996-12/14/1997	10
2.	Derrick Henry	Tennessee	12/1/2019-12/13/2020	9
3.	Chris Johnson	Tennessee	10/18/2009-10/18/2010	8
4.	Marcus Allen	L.A. Raiders	11/3/1985–9/14/1986	7
5.	Arian Foster	Houston	12/22/2011-11/22/2012	6
	Gerald Riggs	Atlanta	10/13/1985-12/22/1985	6
	DeMarco Murray	Dallas	9/14/2014—12/4/2014	6

## was Emmitt Smith, whose streak was 23 games with the Dallas Cowboys from 1995 to 1996.

- Became the first player in NFL history to produce more than one overtime touchdown run in a season. He joined LaDainian Tomlinson as the NFL's only players with multiple career touchdown runs in overtime. Tomlinson had three during his career.
- Joined Bo Jackson, Ahman Green, Chris Johnson and Lamar Miller as the only NFL players to record two career rushing touchdowns of at least 90 yards. Henry joined Miller (two 97-yard touchdown runs) as the only players to ever record multiple touchdown runs of at least 94

# 300 CARRIES/15 TOUCHDOWNS/5.0 AVG

Derrick Henry won the NFL's rushing title with 303 carries for 1,540 yards and 16 touchdowns in 2019. He followed in 2020 with 378 carries for 2,027 yards and 17 touchdowns.

He became the first player in NFL history to produce multiple seasons with a minimum of 300 rushing attempts, a rushing average of at least 5.0 yards per carry and a minimum of 15 rushing touchdowns

The only other players to do so once in their careers are **O.J. Simpson** (1975), Terrell Davis (1998), Priest Holmes (2002), Ahman Green (2003), Larry Johnson (2005), Shaun Alexander (2005), LaDainian Tomlinson (2016), Ezekiel Elliott (2016) and Dalvin Cook (2020).

Individual seasons in NFL history with a minimum of 300 rushing attempts, 15 rushing touchdowns and a 5.0 rushing average in a single season:

Player	ream	Season	Αtt	raras	Avg	עו
Derrick Henry	Tennessee	2020	378	2,027	5.4	17
Dalvin Cook	Minnesota	2020	312	1,557	5.0	16
Derrick Henry	Tennessee	2019	303	1,540	5.1	16
Ezekiel Elliott	Dallas	2016	322	1,631	5.1	15
LaDainian Tomlinson	San Diego	2006	348	1,815	5.2	28
Shaun Alexander	Seattle	2005	370	1,880	5.1	27
Larry Johnson	Kansas City	2005	336	1,750	5.2	20
Ahman Green	Green Bay	2003	355	1,883	5.3	15
Priest Holmes	Kansas City	2002	313	1,615	5.2	21
Terrell Davis	Denver	1998	392	2,008	5.1	21
O.J. Simpson	Buffalo	1975	329	1,817	5.5	16

# FIVE CONSEC. TEAM GAMES WITH RUSHING TD

Derrick Henry recorded a streak in 2020 of at least one rushing touchdown in five consecutive team games. It was his second such streak in as many seasons and tied for the longest such streak in franchise history. DeMarco Murray (2016) and Earl Campbell (twice—1979 and 1983) are the only other franchise players with five consecutive team games with a rushing touchdown.

Most consecutive team games with a rushing touchdown, franchise history:

Consec. Team Games

Player		Season	with a Rushing TD
1.	Derrick Henry	2020	5
	Derrick Henry	2019	5
	DeMarco Murray	2016	5
	Earl Campbell	1983	5
	Earl Campbell	1979	5
6.	(eight tied)		4

# **2019 NFL RUSHING LEADERS**

Titans running back Derrick Henry claimed the NFL's 2019 rushing title with 1,540 yards on 303 carries (5.1 avg.). The next-closest finisher was Cleveland's Nick Chubb, who had 1,494 rushing yards.

Henry joined Billy Cannon (AFL, 1961), Earl Campbell (1978-80) and Chris Johnson (2009) as the only running backs in franchise history to lead their respective leagues in rushing.

### NFL rushing leaders in 2019:

Player		Team	Rushing Yards
1.	Derrick Henry	Tennessee Titans	1,540
2.	Nick Chubb	Cleveland Browns	1,494
3.	Christian McCaffrey	Carolina Panthers	1,387
4.	Ezekiel Elliott	Dallas Cowboys	1,357
5.	Chris Carson	Seattle Seahawks	1,230
6.	Lamar Jackson	Baltimore Ravens	1,206
7.	Leonard Fournette	Jacksonville Jaguars	1,152
8.	Josh Jacobs	Oakland Raiders	1,150
9.	Joe Mixon	Cincinnati Bengals	1,137
10.	Dalvin Cook	Minnesota Vikings	1,135

**GAME PREVIEW** 

# 2019 TOUCHDOWN LEADERS

Titans running back Derrick Henry tied Green Bay's Aaron Jones for the NFL lead with 16 rushing touchdowns in 2019.

Additionally, Henry ranked third in the NFL with 18 total touchdowns behind Carolina's Christian McCaffrey and Jones, who each scored 19 total touchdowns.

### NFL leaders in rushing touchdowns in 2019:

Player		Team	Rushing TDs
1.	Derrick Henry	Tennessee Titans	16
	Aaron Jones	Green Bay Packers	16
3.	Christian McCaffrey	Carolina Panthers	15
4.	Dalvin Cook	Minnesota Vikings	13
5.	Todd Gurley	Los Angeles Rams	12
	Ezekiel Elliott	Dallas Cowboys	12

### NFL leaders in total touchdowns in 2019:

Player		Team	Total TDs
1.	Christian McCaffrey	Carolina Panthers	19
	Aaron Jones	Green Bay Packers	19
3.	Derrick Henry	Tennessee Titans	18
4.	Mark Ingram	Baltimore Ravens	15
5.	Ezekiel Elliott	Dallas Cowboys	14
	Todd Gurley	Los Angeles Rams	14

# 3 CONSEC. GAMES W/ 200 SCRIMMAGE YDS

From the final week of the 2019 regular season (Dec. 29 at Houston) through the Titans' first two playoff games (Jan. 4 at New England and Jan. 11 at Baltimore), Derrick Henry became the first player in NFL history to rush for at least 180 yards in three consecutive regular season or postseason games.

He also became only the third player since the 1970 NFL-AFL merger to have 200 scrimmage yards in three consecutive games. The other two players to accomplish the feat were Chicago Bears running back Walter Payton (1977) and Pittsburgh Steelers running back Le'Veon Bell (2014).

During the 2019 regular season and playoffs, Henry and Carolina Panthers running back Christian McCaffrey (two) were the only two players with multiple 200-yard scrimmage games. Together they accounted for five of the 14 such individual performances.

Most consecutive games with at least 200 scrimmage yards in the regular season and/or postseason, 1970-2022:

Player		Team	Dates	Games
1.	Derrick Henry	Tennessee	Dec. 29, 2019-Jan. 11, 2020	3
	Le'Veon Bell	Pittsburgh	Nov. 17-Dec. 7, 2014	3
	Walter Payton	Chicago	Nov. 13-Nov. 24, 1977	3
4.	(several tied)			2

# **2018 NFL RUSHING LEADERS**

Derrick Henry recorded 215 carries in 2018 for 1,059 yards. He ranked second in the AFC in rushing yardage behind Cincinnati's Joe Mixon (1,168) and ranked seventh overall in the NFL.

### NFL rushing leaders in 2018 (rushing yards):

Play	er	Team	Rushing Yards
1.	Ezekiel Elliott	Dallas Cowboys	1,434
2.	Saquon Barkley	New York Giants	1,307
3.	Todd Gurley	Los Angeles Rams	1,251
4.	Joe Mixon	Cincinnati Bengals	1,168
5.	Chris Carson	Seattle Seahawks	1,151
6.	Christian McCaffrey	Carolina Panthers	1,098
7.	Derrick Henry	Tennessee Titans	1,059
8.	Adrian Peterson	Washington Redskins	1,042
9.	Phillip Lindsay	Denver Broncos	1,037
10.	Nick Chubb	Cleveland Browns	996

# 2018 RUSHING TOUCHDOWN LEADERS

Derrick Henry's scored a career-high 12 rushing touchdowns in 2018. He tied for the third-highest rushing touchdown total in the NFL.

Henry became the first Titans player with 12 rushing touchdowns in a season since Chris Johnson had 14 rushing touchdowns in 2009.

# Most rushing touchdowns in 2018:

2023 Regular Season Week 4: Titans vs. Bengals

Player		Team	Rushing TDs
1.	Todd Gurley	Los Angeles Rams	17
2.	Alvin Kamara	New Orleans Saints	14
3.	Derrick Henry	Tennessee Titans	12
	James Conner	Pittsburgh Steelers	12
5.	Saquon Barkley	New York Giants	11
6.	Melvin Gordon	Los Angeles Chargers	10
7.	Phillip Lindsay	Denver Broncos	9
	Chris Carson	Seattle Seahawks	9
	Marlon Mack	Indianapolis Colts	9
	Jordan Howard	Chicago Bears	9

# **DECEMBER TO REMEMBER**

In five games in the month of December 2018, Derrick Henry's rushing totals included 97 carries for 625 yards and eight touchdowns. His 625 yards were the most by any NFL player in any calendar month in 2018.

Additionally, Henry authored one of only four calendar months for the franchise since 1970 in which a player rushed for at least 600 yards. Chris Johnson (800 rushing yards in November 2009) and Earl Campbell (633 in October 1980; 662 in November 1980) were the organization's only other players to accomplish the feat in that timespan.

Henry's December rushing totals included 40 yards against the New York Jets (Dec. 2), a franchise-record 238 yards against the Jacksonville Jaguars (Dec. 6), 170 yards at the New York Giants (Dec. 16), 84 yards against the Washington Redskins (Dec. 22) and 93 yards against the Indianapolis Colts (Dec. 30).

For his efforts, Henry was named AFC Offensive Player of the Month.

Titans/Oilers with 500 rushing yards in any calendar month from 1970-2021 (includes playoffs):

Player		Season	Month	Rushing Yards
1.	Chris Johnson	2009	November	800
2.	Earl Campbell	1980	November	662
3.	Earl Campbell	1980	October	633
4.	Derrick Henry	2018	December	625
5.	Derrick Henry	2020	November	594
6.	Derrick Henry	2021	October	584
7.	Earl Campbell	1979	September	569
8.	Derrick Henry	2019	December	549
9.	Eddie George	2000	October	548
10.	Earl Campbell	1979	November	534
11.	Derrick Henry	2020	December	520
12.	DeMarco Murray	2016	October	511
13.	Earl Campbell	1981	October	510

# **RUSHING YARDS IN A TWO-GAME SPAN**

Following a franchise-record 238 rushing yards against the Jacksonville Jaguars on Dec. 6, 2018, Derrick Henry then totaled 170 rushing yards at the New York Giants on Dec. 16 to give him a franchise record of 408 rushing yards in a two-game span.

The previous record of 405 rushing yards in two games was set by Earl Campbell in 1980, when Campbell posted 203 yards against Tampa Bay (Oct. 19) and 202 yards against Cincinnati (Oct. 26).

Most total rushing yards in two consecutive games, franchise history:

Player	Game 1	Yds	Game 2	Yds	Total
<b>Derrick Henry</b>	12/6/18 vs. Jax	238	12/16/18 at NYG	170	408
Earl Campbell	10/19/80 vs. TB	203	10/26/80 vs. Cin	202	405

# **RECORD-SETTING NIGHT**

On Dec. 6, 2018, **Derrick Henry** had one of the most memorable rushing performances in NFL history on Thursday Night Football. He rushed for a then-team-record 238 yards and four touchdowns (tied franchise record), including a 99-yard touchdown run.

### WATCH: Highlights from Derrick Henry's performance on 12/6/18

Henry's 238 rushing yards set a new franchise record, breaking **Chris Johnson's** mark of 228 yards against the Jaguars on Nov. 1, 2009. It was the highest single-game rushing total in the NFL in 2018 and the league's highest total since **Doug Martin's** 251 rushing yards for the Tampa Bay Buccaneers against the Oakland Raiders on Nov. 4, 2012.

Henry later broke his own record with 250 rushing yard at Houston on Jan. 3, 2021 to take possession of five of the top eight single-game rushing totals in team annals.

# Most rushing yards in a game, franchise history:

TennesseeTitans.com/Media

			I.	usning
Player		Date	Opponent	Yards
1. Derrick Henry		1/3/21	at Houston	250
2.	Derrick Henry	12/6/18	Jacksonville	238
3.	Chris Johnson	11/1/09	Jacksonville	228
4.	Eddie George	8/31/97	Oakland	216
	Billy Cannon	12/10/61	at New York	216
6.	Derrick Henry	12/13/20	at Jacksonville	215
7.	Derrick Henry	10/18/20	Houston	212
8.	Derrick Henry	12/29/19	at Houston	211
9.	Earl Campbell	11/16/80	at Chicago	203
	Earl Campbell	10/19/80	Tampa Bay	203

In the second quarter, Henry took a handoff from **Marcus Mariota** inside his own one-yard line and raced 99 yards for a touchdown. It was the second 99-yard run in NFL history, tying **Tony Dorsett's** record-setting touchdown run for the Dallas Cowboys against the Minnesota Vikings on Jan. 3, 1983. It was also the team record, topping Johnson's 94-yard touchdown run against the New York Jets on Dec. 17, 2012. The only other runs in franchise history of at least 90 yards were Johnson's 91-yard rush against the Houston Texans on Sept. 20, 2009 and a 91-yarder by Sid Blanks against the Jets on Dec. 13, 1964.

Henry's 99-yard touchdown run tied for the longest scrimmage play in NFL history. It was the 15th such play, including his and Dorsett's runs and 13 passing plays. The last 99-yard scrimmage play before Henry's was New York Giants wide receiver **Victor Cruz's** 99-yard reception from **Eli Manning** against the New York Jets on Dec. 24, 2011.

# Longest runs from scrimmage in NFL history:

					Rushing
Pla	yer	Team	Date	Opponent	Yards
1.	Derrick Henry	Tennessee	12/6/18	Jacksonville	99t
	Tony Dorsett	Dallas	1/3/83	Minnesota	99t
3.	Ronald Jones	Tampa Bay	11/15/20	Carolina	98t
	Ahman Green	Green Bay	12/28/03	Denver	98t
5.	Lamar Miller	Houston	11/26/18	Tennessee	97t
	Lamar Miller	Miami	12/28/14	N.Y. Jets	97t
	Andy Uram	Green Bay	10/8/39	Chi. Cardinals	97t
	Bob Gage	Pittsburgh	12/4/49	Chi. Bears	97t

Henry scored on a three-yard run in the first quarter, a 99-yard run in the second quarter, a 16-yard run in the third quarter, and finally a 54-yard run in the third quarter. He tied the franchise record and became the third player in franchise history to rush for four touchdowns in a game, joining Earl Campbell (against Miami on Nov. 20, 1978) and Lorenzo White (against Cleveland on Dec. 9, 1990).

The only franchise player with more overall touchdowns in a game than Henry was Oilers running back **Billy Cannon**, who had five total touchdowns (three rushing, two receiving) at the New York Titans on Dec. 10, 1961. Henry became the first NFL player with four rushing touchdowns in a game since New England Patriots running back **Jonas Gray** at Indianapolis on Nov. 16, 2014.

### Most rushing touchdowns in a game, franchise history:

Player		ver	•		Touchdowns	
	1.	Derrick Henry	12/6/18	Jacksonville	4	
		Lorenzo White	12/9/90	Cleveland	4	
		Earl Campbell	11/20/78	Miami	4	
	4.	(several tied)			3	

Additionally, Henry's rushing performance against the Jaguars accomplished the following:

- He became the ninth NFL player since 1975 with at least one 90-yard run and at least one 60-yard reception in his career. The others were Tony Dorsett, Garrison Hearst, Tiki Barber, Chris Johnson, Jamaal Charles, Herschel Walker, Warrick Dunn and Adrian Peterson.
- Henry became the seventh NFL player since the 1970 AFL-NFL merger with at least four rushing touchdowns and at least 200 rushing yards in a game, joining Clinton Portis, Barry Sanders, Doug Martin, Jonas Gray, Mike Anderson and Corey Dillon. Henry became the first to accomplish the feat in fewer than 20 carries (17).
- He matched former Titans running back Chris Johnson as the only players in NFL history with a rushing touchdown of at least 90 yards and a rushing touchdown of at least 50 yards in the same game. Johnson accomplished the feat against the Houston Texans on Sept. 20, 2009.
- His 24 points tied for the fourth-highest single-game total in franchise history, trailing only Billy Cannon (30 on Dec. 10, 1961), Rob Bironas (26 on Oct. 21, 2007) and George Blanda (26 on Sept. 18, 1960). Earl Campbell (Nov. 20, 1978) and Lorenzo White (Dec. 9, 1990) also had 24 points on four touchdowns in a single game.
- His 238 rushing yards and four rushing touchdowns were each the most in any Thursday Night Football game in history.

# **RUSHING YARDS IN A SINGLE POSTSEASON**

**Derrick Henry** accumulated 446 rushing yards during the 2019 playoffs. He had 182 yards on 34 carries in the wild card round at New England, followed by 195 yards on 30 attempts in the divisional round at Baltimore. In the AFC championship game, he had 69 yards on 19 rushing attempts.

Henry's average of 148.7 rushing yards per game ranked fourth in NFL history for players with at least two games played. Only a trio of Pro Football Hall of Fame members—Denver Broncos running back **Terrell Davis** (156.0 in 1998), Los Angeles Raiders running back **Marcus Allen** (155.3 in 1983) and Washington Redskins running back **John Riggins** (152.5 in 1982) have averaged more rushing yards in a single postseason than Henry

In Titans/Oilers history, **Eddie George** established the previous record for average rushing yards in a single postseason during the 1999 playoffs. In four games, George carried the ball 108 times for 449 yards, or an average of 112.3 yards per contest.

# Most rushing yards per game in a single NFL postseason (minimum two games):

					Rusn	Per
Play	yer	Team	Season	Games	Yards	Game
1.	Terrell Davis	Denver	1998	3	468	156.0
2.	Marcus Allen	L.A. Raiders	1983	3	466	155.3
3.	John Riggins	Washington	1982	4	610	152.5
4.	Derrick Henry	Tennessee	2019	3	446	148.7
5.	Eric Dickerson	L.A. Rams	1985	2	294	147.0
6.	Terrell Davis	Denver	1997	4	581	145.3
7.	Arian Foster	Houston	2011	2	285	142.5
8.	Thurman Thomas	Buffalo	1990	3	390	130.0
9.	Brian Westbrook	Philadelphia	2006	2	257	128.5
10.	Fred Taylor	Jacksonville	1998	2	248	124.0

George's 449 yards during the team's run to Super Bowl XXXIV also established the franchise benchmark for most total rushing yards in a single postseason. Henry came within three yards of the mark in one fewer game.

### Most rushing yards in a single postseason, franchise history:

Player		Season	Games	Rush Yards	
1.	Eddie George	1999	4	449	
2.	<b>Derrick Henry</b>	2019	3	446	
3.	Earl Campbell	1978	3	264	
4.	Steve McNair	1999	4	209	
5.	Derrick Henry	2017	2	184	

Henry's 2019 playoff rushing yardage total ranked sixth in NFL history. It was the most by any NFL player since George's 1999 postseason.

### Most total rushing yards in a single NFL postseason:

					Rusn	
Play	/er	Team	Season	Games	Yards	
1.	John Riggins	Washington	1982	4	610	
2.	Terrell Davis	Denver	1997	4	581	
3.	Terrell Davis	Denver	1998	3	468	
4.	Marcus Allen	L.A. Raiders	1983	3	466	
5.	Eddie George	Tennessee	1999	4	449	
6.	Derrick Henry	Tennessee	2019	3	446	
7.	Thurman Thomas	Buffalo	1990	3	390	
8.	Natrone Means	Jacksonville	1996	3	358	
9.	Le'Veon Bell	Pittsburgh	2016	3	357	
10.	Freeman McNeil	N.Y. Jets	1982	3	349	

# FRANCHISE PLAYOFF RUSHING LEADERS

In the 2021 postseason, Derrick Henry increased his career playoff totals to 732 rushing yards on 156 attempts. He is second on the franchise's all-time postseason rushing list behind only Eddie George (776).

Henry is tied with Earl Campbell for third place on the franchise's alltime postseason leaderboard with four rushing touchdowns, trailing Steve McNair (six) and George (five).

### Franchise career postseason rushing leaders:

Player		Games	Att	Yards	Avg	TD	
1.	Eddie George	9	206	776	3.8	5	
2.	<b>Derrick Henry</b>	7	156	732	4.7	4	
3.	Earl Campbell	6	135	420	3.1	4	
4.	Steve McNair	9	54	349	6.5	6	
5.	Lorenzo White	7	76	264	3.5	1	

## RUSHING YARDS IN A TITANS PLAYOFF GAME

On Jan. 4, 2020, Derrick Henry rushed for 182 yards and one touchdown on 34 attempts in a wild card playoff victory at New England. In doing so, he set a new franchise single-game postseason record for rushing yards in a game, surpassing Eddie George's 162 yards at Indianapolis on Jan. 16, 2000.

One week later, on Jan. 11, 2020, Henry broke his own record, going for 195 rushing yards on 30 carries at Baltimore.

Henry now owns two of the top three rushing games in franchise postseason history.

### Most single-game rushing yards in franchise postseason history:

Player		Date	Орр	Att	Yds	Avg	TD
1.	Derrick Henry	1/11/20	at Bal	30	195	6.5	0
2.	Derrick Henry	1/4/20	at NE	34	182	5.4	1
3.	Eddie George	1/16/00	at Ind	26	162	6.2	1
4.	<b>Derrick Henry</b>	1/6/18	at KC	23	156	6.8	1
5.	Earl Campbell	12/31/78	at NE	27	118	4.4	1
6.	Eddie George	1/8/00	Buf	29	106	3.7	0
7.	Eddie George	1/30/00	StL (SB)	28	95	3.4	2

# **SCRIMMAGE YARDS IN A TITANS PLAYOFF GAME**

Derrick Henry's 182 rushing yards and 22 receiving yards in the team's wild card playoff victory at New England on Jan. 4, 2020 gave him a franchise-record 204 scrimmage yards.

Henry broke his own record of 191 scrimmage yards in a wild card playoff contest at Kansas City on Jan. 6, 2018 (156 rushing, 35 receiving).

On Jan. 11, 2020, one week after establishing the current record, Henry had 202 scrimmage yards (195 rushing, seven receiving) at Baltimore, giving him the three biggest scrimmage yards totals in franchise postseason history.

Prior to Henry, the organization record stood for 57 years. It was set on Jan. 1, 1961, when Billy Cannon had 178 scrimmage yards against the Los Angeles Chargers.

### Most single-game scrimmage yards in franchise postseason history:

Play	er	Date	Орр	Rush Yards	Rec Yards	Scrim Yards
1.	Derrick Henry	1/4/20	at NE	182	22	204
2.	<b>Derrick Henry</b>	1/11/20	at Bal	195	7	202
3.	Derrick Henry	1/6/18	at KC	156	35	191
4.	Billy Cannon	1/1/61	LAC	50	128	178
5.	Eddie George	1/16/00	at Ind	162	14	176
6.	Eddie George	1/7/01	Bal	91	52	143
7.	Ernest Givins	12/31/89	at Pit	0	136	136

# #32 • RB TYJAE SPEARS

5-11, 195, Rookie, Tulane Click for complete bio

2023 Regular Season Week 4: Titans vs. Bengals

Running back Tyjae Spears was selected by the Titans in the third round (81st overall) of the 2023 NFL Draft.

Spears spent four years at Tulane (2019-22) prior to entering the NFL. He appeared in 33 games with 20 starts at running back for the Green Wave, totaling 2,910 yards and 31 touchdowns



on 427 carries with an additional 48 receptions for 564 yards and three scores. He ended his career as the school's all-time leader in yards per carry (6.8), tied for second in 100-yard rushing games (15), tied for third in rushing touchdowns (31), fourth in rushing yards per game (85.6) and sixth in rushing yards (2,910) and total touchdowns (34). yards per carry from 2019 to 2022 ranked second in the FBS behind only Alabama-Birmingham running back DeWayne McBride's 7.3-yard average (minimum 400 attempts).

As a junior in 2022, he started all 14 games for the Green Wave, totaling 1,581 yards and 19 touchdowns on 229 rushing attempts and adding 22 receptions for 256 yards and two touchdowns. He tied for the national lead with 21 total touchdowns and tied for third in the country with 19 rushing touchdowns, a total that ranked second in Tulane single-season history. His 1,581 rushing yards led the conference and made up the Green Wave's all-time second-highest single-season total. His nine 100-yard rushing games included eight consecutive such efforts to finish the season. He was named the American Athletic Conference Offensive Player of the Year and also earned first-team All-AAC honors. His efforts helped Tulane earn a 12-2 record and win an American Athletic Conference title.

He is a native of Ponchatoula, La.

## 2023 Game Notes:

- > At New Orleans (9/10), rushed for 27 yards on three carries and added a one-vard reception in his NFL debut.
- > Against the Los Angeles Chargers (9/17), totaled 49 rushing yards on eight attempts and added six yards on a pair of receptions. His 14-yard run in overtime helped lead to the game-winning field goal.
- > At Cleveland (9/24), recorded a team-high four receptions for three yards and added four rushing attempts for six yards. He also registered his first career kickoff return for 21 yards.

# Spears' 2023/Career Regular Season Statistics:

Year	GP	GS	Att	Yds	Avg	Lg	TD	Rec	Yds	Avg	Lg	TD	
2023	3	0	15	82	5.5	17	0	7	10	14	5	0	



Spears' Regular Season Single-Game Highs: Rushing Attempts - 8 vs. L.A. Chargers (9/17/23) Rushing Yards - 49 vs. L.A. Chargers (9/17/23) Long Rush - 17 at New Orleans (9/10/23) Rushing Touchdowns - (none) Receptions - 4 at Cleveland (9/24/23) Receiving Yards - 6 vs. L.A. Chargers (9/17/23) Long Reception - 4 vs. L.A. Chargers (9/17/23)

### Spears' College Statistics (Tulane):

Receiving Touchdowns - (none)

				(	,	•						
Year	GP	GS	Att	Yds	Avg	Lg	TD	Rec	Yds	Avg	Lg	TD
2019	4	0	32	192	6.0	52t	1	5	133	26.6	88t	1
2020	3	3	37	274	7.4	42	2	2	30	15.0	16	0
2021	12	3	129	863	6.7	69t	9	19	145	7.6	44	0
2022	14	14	229	1,581	6.9	75t	19	22	256	11.6	30	2
<b>Totals</b>	33	20	427	2,910	6.8	75t	31	48	564	11.8	88t	3

# **MORE TITANS RUNNING BACKS**

# 36 - RB JULIUS CHESTNUT

# 5-11, 228, 2nd Year, Sacred Heart

> Julius Chestnut was signed by the Titans as an undrafted free agent on May 13, 2022. He spent the first three games of his rookie season on the 53-man roster before being added to the practice squad on Oct. 4, 2022.



In 2022, he appeared in six games as a rookie. He rushed for 12 yards on nine attempts and added

41 yards on three catches. He also ranked second on the team with 10 kickoff returns for 215 yards (21.5 avg.).

- ➤ In four seasons at Sacred Heart (2018-21), he saw action in 32 games and logged 593 carries for 3,467 yards (5.8 avg.) and 29 touchdowns. He added 28 receptions for 412 yards (14.7 avg.) and five scores, plus 10 kickoff returns for 108 yards and two punt returns for 10 yards.
- As a senior in 2021, played in five games and posted 91 rushes for 542 yards (6.0 avg.) and three touchdowns.
- As a junior in 2020, appeared in four games and rushed 93 times for 717 yards (7.7 avg.) and eight scores.
- He is a native of Bowie, Md.

# 2023 Game Notes:

- > Against the Los Angeles Chargers (9/17), led the team with two special teams tackles.
- > At Cleveland (9/24), left the game with an injury during the first quarter.



# **TITANS TIGHT ENDS**

No.	Name	Ht	Wt	Exp	College
85	Okonkwo, Chig	6-3	238	2	Maryland
88	Wesco, Trevon	6-3	267	5	West Virginia
81	Whyle, Josh	6-7	248	R	Cincinnati

# #85 • TE CHIG OKONKWO

6-3, 238, 2nd Year, Maryland Click for complete bio

Tight end Chig Okonkwo (pronounced "CHIGG oh-KAHN-kwoh") is in his second NFL season in 2023. He was selected by the Titans in the fourth round (143rd overall) of the 2022 NFL Draft.

During his rookie season, he appeared in all 17 games with eight starts and totaled 32 receptions for 450 yards (14.1 avg.) and three touchdowns. His



yardage total ranked second on the team. He also tied for fifth on the team with seven special teams tackles. He was named to the Pro Football Writers of America All-Rookie team.

Okonkwo's 450 receiving yards in 2022 established a new record for franchise rookie tight ends, surpassing Ben Troupe's 329 yards in 2004. Okonkwo tied Chris Dressel (32 receptions in 1983) for the third-best reception total among all Titans/Oilers rookie tight ends, trailing only Bo Scaife (37 in 2005) and Troupe (33 in 2004), and he became the second rookie tight end in franchise history with at least three touchdown catches, joining Dressel (four in 1983).

The Powder Springs, Ga., native appeared in 37 games with 20 starts over four seasons (2018-21) at Maryland and caught 77 passes for 717 yards and eight touchdowns. He added three carries for 72 yards and three touchdowns, including a career-long rush of 54 yards.

As a senior in 2021, he started all 13 games and posted career-high marks with 52 catches for 447 yards and a team-leading five touchdowns. His 52 receptions ranked second in Terrapins history for a single season by a tight end, behind only former Titans tight end Frank Wycheck (58 in 1990). Okonkwo's 447 receiving yards were the most by a Terps tight end



in a season since Vernon Davis (871 in 2005).

He sat out the 2020 season with myocarditis due to COVID-19. Prior to then, he saw action in 12 games (four starts) as a freshman and 12 games (three starts) as a sophomore.

### 2023 Game Notes:

- > Against the Los Angeles Chargers (9/17), tied for the team lead with four receptions for a total of 35 yards. He gained 20 yards on a reception during a third-quarter touchdown drive.
- At Cleveland (9/24), totaled seven yards on three receptions.

### Okonkwo's Career Regular Season Statistics:

Year	Team	GP	GS	Rec	Yds	Avg	Lg	TD
2022	Ten	17	8	32	450	14.1	48	3
2023	Ten	3	3	7	42	6.0	20	0
Totals		20	11	39	492	12.6	48	3

### Okonkwo's Regular Season Single-Game Highs:

Receptions - 6 vs. Jacksonville (12/11/22)

Receiving Yards - 68 at Philadelphia (12/4/22)

**Long Reception -** 48 at Kansas City (11/6/22)

Receiving Touchdowns - 1 (Three times, last at Jacksonville, 1/7/23)

# NFL TIGHT ENDS IN 2022, WEEK 9-18

In 2022, Titans rookie Chig Okonkwo was one of the NFL's most productive tight ends during the second half of his rookie season. From Week 9 through the end of the season, his 398 receiving yards ranked fifth in the NFL behind only four veterans: Travis Kelce (785), T.J. Hockenson (519), George Kittle (446) and Evan Engram (436).

### Most receiving yards among NFL tight ends in 2022 from Week 9 to Week 18:

Play	/er	Team	Rec	Yards	Avg	Lg	TD
1.	Travis Kelce	Kansas City Chiefs	63	785	12.5	52	5
2.	T.J. Hockenson	Minnesota Vikings	60	519	8.7	21	3
3.	George Kittle	San Francisco 49ers	32	446	13.9	54t	9
4.	Evan Engram	Jacksonville Jaguars	41	436	10.6	36	3
5.	Chig Okonkwo	Tennessee Titans	27	398	14.7	48	2
6.	Cole Kmet	Chicago Bears	36	385	10.7	50t	6
7.	Dalton Schultz	Dallas Cowboys	37	374	10.1	22	5
8.	Pat Freiermuth	Pittsburgh Steelers	31	365	11.8	57	1
9.	Dawson Knox	Buffalo Bills	31	359	11.6	45	4
10.	Mark Andrews	Baltimore Ravens	31	359	11.6	36	0

# **ROOKIE TIGHT ENDS IN 2022**

Chig Okonkwo was selected by the Titans in the fourth round of the 2022 NFL Draft. He was the 143rd overall pick and the 10th tight end selected in the draft. Nevertheless, he led all tight ends in his rookie class with 450 receiving yards. His 32 receptions ranked fourth within the group, while his three touchdown catches tied for the lead (Isaiah Likely and Jelani Woods).

Among rookies at all positions, Okonkwo's 450 receiving yards ranked eighth.

### Most receiving yards by rookie tight ends in 2022:

			Draft Round	1			
Play	/er	Team	(Overall)	Rec	Yards	Avg	TD
1.	Chig Okonkwo	Ten	4 (143)	32	450	14.1	3
2.	Greg Dulcich	Den	3 (80)	33	411	12.5	2
3.	Cade Otton	TB	4 (106)	42	391	9.3	2
4.	Isaiah Likely	Bal	4 (139)	36	373	10.4	3
5.	Jelani Woods	Ind	3 (73)	25	312	12.5	3
6.	Daniel Bellinger	NYG	4 (112)	30	268	8.9	2
7.	Trey McBride	Ari	2 (55)	29	265	9.1	1
8.	Jake Ferguson	Dal	4 (129)	19	174	9.2	2
9.	Connor Heyward	Pit	6 (208)	12	151	12.6	1
10.	Teagan Quitoriano	Hou	5 (170)	7	113	16.1	2
	James Mitchell	Det	5 (177)	11	113	10.3	1

# FRANCHISE ROOKIE TIGHT ENDS

In 2022, Chig Okonkwo had one of the most productive seasons in franchise history by a rookie tight end. His 450 receiving yards established a new record for Titans/Oilers rookies at his position, while his 32 receptions tied for the third-best total among the organization's rookies at his position. The fourth-round pick from the University of Maryland also became the second Titans/Oilers rookie tight end with three or more touchdown receptions, joining Chris Dressel, who had four touchdown catches after entering the NFL in 1983.

### Most receiving yards by a rookie tight end in franchise history:

Pla	yer	Rookie Year	Receiving Yards	
1.	Chig Okonkwo	2022	450	
2.	Ben Troupe	2004	329	
3.	Chris Dressel	1983	316	
4.	Bo Scaife	2005	273	
5.	Willie Frazier	1964	227	

### Most receptions by a rookie tight end in franchise history:

Player		Rookie Year	Receptions	
1.	Bo Scaife	2005	37	
2.	Ben Troupe	2004	33	
3.	Chig Okonkwo	2022	32	
	Chris Dressel	1983	32	
5.	Erron Kinney	2000	19	

### Most touchdown receptions by a rookie tight end in franchise history:

Pla	yer	Rookie Year	TD Receptions	
1.	Chris Dressel	1983	4	
2.	Chig Okonkwo	2022	3	
3.	Jonnu Smith	2017	2	
	Bo Scaife	2005	2	
	Willie Frazier	1964	2	

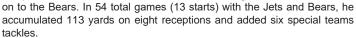


# **MORE TITANS TIGHT ENDS**

### 88 - TE TREVON WESCO

### 6-3, 267, 5th Year/1st with Titans, West Virginia

- > Trevon Wesco (name pronounced "tray-VON WESK-oh") was signed by the Titans as an unrestricted free agent on March 31, 2023.
- > Joined the Titans after one season with the Chicago Bears.
- > After he was selected by the New York Jets in the fourth round (121st overall) of the 2019 NFL Draft, he spent three seasons with the Jets before moving



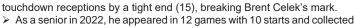
- ➤ Prior to the 2022 season, Wesco was acquired by the Bears off waivers from the Jets. He saw action in 14 games with one start for Chicago, catching two passes for 26 yards and adding a special teams stop. He also caught a pass for a two-point conversion.
- ➤ Wesco played three seasons at West Virginia University (2016-18) after transferring from Lackawanna College (2014-15). At West Virginia, he appeared in 35 games, totaling 28 receptions for 373 yards and two touchdowns. He was a first-team All-Big 12 selection as a senior after registering 26 catches for 366 yards and a score.
- He is a native of Martinsburg, W.Va.

### 2023 Game Notes:

> At New Orleans (9/10), started in his Titans debut.

### 81 - TE JOSH WHYLE 6-7, 248, Rookie, Cincinnati

- > Josh Whyle (last name pronounced "WHY-lee") was selected by the Titans in the fifth round (147th overall) of the 2023 NFL Draft.
- ➤ In five seasons at Cincinnati (2018-22), Whyle appeared in 52 games with 20 starts and tallied 88 receptions for 1,062 yards with 15 touchdowns with all but two catches coming in his final three seasons. He set the Cincinnati school record for career



- As a senior in 2022, he appeared in 12 games with 10 starts and collected All-AAC first-team honors. As a team captain, he hauled in 32 passes for 326 yards with three touchdowns.
- ➤ As a junior in 2021, he played in 14 games with eight starts and earned All-AAC honorable mention accolades. He finished second on the squad with six touchdowns to go along with his 332 receiving yards on 26 catches. He scored five touchdowns in four weeks from Oct. 23 to Nov. 12.
- > He is a native of Cincinnati, Ohio.

### 2023 Game Notes:

> At New Orleans (9/10), made his NFL debut.





# TITANS WIDE RECEIVERS

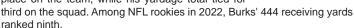
No.	Name	Ht	Wt	Exp	College
16	Burks, Treylon	6-2	225	2	Arkansas
14	Dowell, Colton	6-3	212	R	Tennessee-Martin
10	Hopkins, DeAndre	6-1	212	11	Clemson
5	Jackson, Kearis (IR)	5-11	196	R	Georgia
12	Kinsey, Mason	5-11	200	1	Berry College
11	Moore, Chris	6-1	200	8	Cincinnati
18	Philips, Kyle (IR)	5-11	189	2	UCLA
15	Westbrook-Ikhine, Nick	6-2	211	4	Indiana

# **#16 • WR TREYLON BURKS**

6-2, 225, 2nd Year, Arkansas Click for complete bio

Wide receiver **Treylon Burks** is in his second NFL season in 2023. He was selected by the Titans in the first round (18th overall) of the 2022 NFL Draft.

As a rookie, Burks appeared in 11 games with six starts, totaling 33 receptions for 444 yards and one touchdown. His reception total tied for third place on the team, while his yardage total tied for



In three seasons (2019-21) at the University of Arkansas, Burks appeared in 32 career games with 30 starts. He totaled 146 receptions for 2,399 yards and 18 touchdowns to go along with 32 rushing attempts for 222 yards and one score. He returned 13 punts for 134 yards (10.3-yard average) and returned 11 kickoff returns for 226 yards (20.5 avg.).

At the conclusion of his collegiate career, he ranked sixth in Razorbacks history in career receptions and receiving yards, and his touchdown reception total tied for fifth all-time. He set an Arkansas record with 10 career 100-yard receiving games, including a school-record six 100-yard receiving performances in his final year.

Burks earned All-SEC honors in each of his three seasons: in 2019, second-team All-SEC as a returner and All-Freshman as a receiver; second-team All-SEC in 2020; and first-team All-SEC in 2021.

The Warren, Ark., native was drafted with the highest pick of any Arkansas player since **Darren McFadden** was taken fourth overall in 2008, and Burks was the first Arkansas wide receiver to be selected in the first round since **Matt Jones** was taken 21st overall by Jacksonville in 2006.

As a junior in 2021, Burks was named first-team All-SEC after totaling 66 receptions (seventh in the SEC) for 1,104 yards (fourth) and







11 touchdowns (fourth). His 92.0 receiving yards per game ranked third in the SEC behind only **Jameson Williams** (104.8) and **Wan'Dale Robinson** (102.6).

As a sophomore in 2020, he was named second-team All-SEC after contributing 51 receptions for 820 yards and seven touchdowns. His 91.1 receiving yards per game ranked third in the SEC behind only **Elijah Moore** (149.1) and **DeVonta Smith** (142.8).

### 2023 Game Notes:

- > At New Orleans (9/10), caught two passes for 18 yards and rushed once for nine yards.
- ➤ Against the Los Angeles Chargers (9/17), led the offense with 76 receiving yards on three catches. He registered a career-long 70-yard catch in the second quarter, leading to a touchdown two plays later. It was the team's longest reception since a 75-yard touchdown catch by Corey Davis against Detroit on Dec. 20, 2020.
- > At Cleveland (9/24), caught one pass for five yards and forced a 26-yard pass interference penalty in the second quarter.

### Burks' Career Regular Season Statistics:

Year	Team	GP	GS	Rec	Yds	Avg	Lg	<u>TD</u>
2022	Ten	11	6	33	444	13.5	51	1
2023	Ten	3	3	6	99	16.5	70	0
Totals		14	9	39	543	13.9	70	1

Burks' Regular Season Single-Game Highs:

Receptions - 7 at Green Bay (11/17/22)

Receiving Yards - 111 at Green Bay (11/17/22)

Long Reception - 70 vs. Los Angeles Chargers (9/17/23)

Receiving Touchdowns - 1 at Philadelphia (12/4/22)

# **50-YARD RECEPTIONS, 2022-2023**

Titans wide receiver **Treylon Burks** has posted three receptions of 50-plus yards since entering the NFL as a first-round pick in 2022, including catches of 51 yards (at Green Bay on Nov. 17, 2022), 51 yards (against Cincinnati on Nov. 27, 2022) and 70 yards (against Los Angeles Chargers on Sept. 17, 2023). In that time period, he is among the NFL leaders in catches of 50-plus yards.

Most receptions of 50-plus yards, 2022-2023:

Recep	tions	of
-------	-------	----

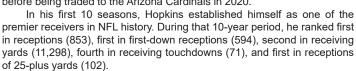
Player		50+ Yards	
1.	Tyreek Hill	5	
2.	Mike Evans	4	
	Garrett Wilson	4	
4.	Treylon Burks	3	
	Jaylen Waddle	3	
	Jerry Jeudy	3	
	A.J. Brown	3	
	Rashid Shaheed	3	
9.	(several tied)	2	

# **#10 • WR DeANDRE HOPKINS**

6-1, 212, 11th Year/1st with Titans, Clemson Click for complete bio

Wide receiver **DeAndre Hopkins** is in his 11th NFL season and his first campaign with the Titans in 2023. He was signed by the team prior to training camp.

Hopkins entered the league as the 27th overall pick in the 2013 NFL Draft out of Clemson and spent his first seven seasons with the Houston Texans before being traded to the Arizona Cardinals in 2020.



From 2013 through 2022, Hopkins surpassed 100 receptions four times, had six seasons reaching 1,000 receiving yards, recorded three seasons with at least 10 touchdowns, and posted 100 or more receiving yards in a game 40 times.

He has been named to five Pro Bowls (2015, 2017-20) and received AP All-Pro honors four times—first-team All-Pro from 2017 to 2019 and second-team All-Pro in 2020.

Through 2022, he had at least one reception in all 145 career games he played during the regular season. That represents the longest active streak in the NFL at the conclusion of 2022 and the fourth-longest streak in the Super Bowl era to begin a career. Hopkins was the only NFL player to have 100-plus receptions every season between 2018-20.

During the 2022 campaign with the Cardinals, Hopkins finished with a team-high 64 receptions for 717 yards (second on the team) and three touchdowns despite being limited to nine contests. His average of 7.1 receptions per game ranked fourth in the NFL among all players. His three games with 10-plus receptions matched the second most in franchise annals behind **Larry Fitzgerald's** four such performances in 2017.

At the conclusion of his tenure with the Texans (2013-19), Hopkins owned several franchise records, including franchise marks for career receiving average (13.6), receptions in a season (115 in 2018; tied Andre Johnson, 2008), receiving touchdowns in a season (13 in 2017) and receiving first downs in a season (83 in 2015). When he left Houston, he ranked second on the franchise's all-time career charts in receptions (632), receiving yards (8,602) and touchdown catches (54), trailing only **Andre Johnson** in each category.

The Central, S.C., native appeared in 39 games with 32 starts over three seasons (2010-12) at Clemson and totaled 206 receptions for 3,020 yards and 27 touchdowns. He left Clemson ranked first in school history in receiving yards, first in receiving touchdowns, first in 100-yard receiving games (12) and second in receptions. As a junior (2012), he led the team with 82 receptions for 1,405 yards and 18 touchdowns.

### 2023 Game Notes:

- > At New Orleans (9/10), made his Titans debut and led the team with seven receptions for 65 yards, including a 16-yard catch to convert a third-and-10 in the fourth quarter. He was the first Titans player with seven receptions in a contest since Treylon Burks (seven) at Green Bay on Nov.
- ➤ Against the Los Angeles Chargers (9/17), tied for the team lead with four receptions and ranked third on the squad with 40 receiving yards. In the fourth quarter, he helped set up a go-ahead touchdown with a 14-yard catch to convert a third down. In overtime, he helped set up the game-winning field goal with another 14-yard grab.
- > At Cleveland (9/24), totaled a team-best 48 receiving yards on three receptions. All three of his receptions resulted in first downs, including a 26-yarder in the second quarter. Hopkins extended his active streak to 148 consecutive games with a reception—every game he has played since he entered the NFL. It is the longest active streak in the NFL.



Hopkins	Hopkins' Career Regular Season Statistics:							
Year	Team	GP	GS	Rec	Yds	Avg	Lg	TD
2013	Hou	16	16	52	802	15.4	66	2
2014	Hou	16	16	76	1,210	15.9	76t	6
2015	Hou	16	16	111	1,521	13.7	61t	11
2016	Hou	16	16	78	954	12.2	51	4
2017	Hou	15	15	96	1,378	14.4	72t	13
2018	Hou	16	16	115	1,572	13.7	49t	11
2019	Hou	15	15	104	1,165	11.2	43t	7
2020	Ari	16	16	115	1,407	12.2	60	6
2021	Ari	10	10	42	572	13.6	55	8
2022	Ari	9	9	64	717	11.2	33t	3
2023	Ten	3	3	14	153	10.9	26	0
Totals		148	148	867	11,451	13.2	76t	71

### Hopkins' Career Postseason Statistics:

Year	Team	GP	GS	Rec	Yds	Avg	Lg	TD
2015	Hou	1	1	6	69	11.5	17	0
2016	Hou	2	2	11	132	12.0	38	1
2018	Hou	1	1	5	37	7.4	13	0
2019	Hou	2	2	15	208	13.9	41	0
Playoff	Totals	6	6	37	446	12.1	41	1

## Hopkins' Regular Season Single-Game Highs:

Receptions - 14 at San Francisco (9/13/20) Receiving Yards - 238 vs. Tennessee (11/30/14) Long Reception - 76t vs. Washington (9/7/14) Touchdowns - 3 vs. Kansas City (10/8/17)

Rushes - 1 (Four times, last vs. Philadelphia, 12/20/20)

Rushing Yards - 12 vs. Denver (12/8/19) Longest Rush - 12 vs. Denver (12/8/19)

# Hopkins' Playoff Single-Game Highs:

Receptions - 9 at Kansas City (1/12/20) Receiving Yards - 118 at Kansas City (1/12/20) Long Reception - 41 vs. Buffalo (1/4/20) Touchdowns - 1 vs. Oakland (1/7/17)

# **NFL LEADERS SINCE 2013**

Since entering the NFL as a first-round pick in 2013, Titans wide receiver **DeAndre Hopkins** ranks among the league leaders in several receiving categories.

### Most receptions since 2013:

Play	/er	Current/Last Team	Receptions
1.	DeAndre Hopkins	Tennessee Titans	867
2.	Keenan Allen	Los Angeles Chargers	828
3.	Travis Kelce	Kansas City Chiefs	825
4.	Davante Adams	Las Vegas Raiders	794
5.	Antonio Brown	Tampa Bay Buccaneers	777
6.	Julio Jones	Tampa Bay Buccaneers	770
7.	Stefon Diggs	Buffalo Bills	728
8.	Jarvis Landry	New Orleans Saints	713
9.	Zach Ertz	Arizona Cardinals	696
10.	Mike Evans	Tampa Bay Buccaneers	695

# Most receiving yards since 2013:

Play	/er	Current/Last Team	Receiving Yards
1.	Julio Jones	Tampa Bay Buccaneers	11,472
2.	DeAndre Hopkins	Tennessee Titans	11,451
3.	Mike Evans	Tampa Bay Buccaneers	10,662
4.	Travis Kelce	Kansas City Chiefs	10,439
5.	Antonio Brown	Tampa Bay Buccaneers	10,229
6.	Davante Adams	Las Vegas Raiders	9,959
7.	Keenan Allen	Los Angeles Chargers	9,689
8.	Stefon Diggs	Buffalo Bills	9,091
9.	T.Y. Hilton	Dallas Cowboys	8,951
10.	Tyreek Hill	Miami Dolphins	8,752

### Most receiving touchdowns since 2013:

2023 Regular Season Week 4: Titans vs. Bengals

<u>P</u>	lay	/er	Current/Last Team	Receiving TDs
1		Davante Adams	Las Vegas Raiders	90
2		Mike Evans	Tampa Bay Buccaneers	83
3		Antonio Brown	Tampa Bay Buccaneers	76
4		<b>DeAndre Hopkins</b>	Tennessee Titans	71
		Travis Kelce	Kansas City Chiefs	71
6		Tyreek Hill	Miami Dolphins	67
7		Jimmy Graham	New Orleans Saints	61
8		Stefon Diggs	Buffalo Bills	60
9		Marvin Jones	Detroit Lions	57
		Adam Thielen	Carolina Panthers	57

### Most 100-yard receiving games since 2013:

			100-Yard	
Play	yer	Current/Last Team	Rec Games	
1.	Julio Jones	Tampa Bay Buccaneers	50	
2.	Antonio Brown	Tampa Bay Buccaneers	43	
3.	Davante Adams	Las Vegas Raiders	40	
4.	<b>DeAndre Hopkins</b>	Tennessee Titans	39	
5.	Travis Kelce	Kansas City Chiefs	35	
	Keenan Allen	Los Angeles Chargers	35	
7.	Mike Evans	Tampa Bay Buccaneers	34	
8.	Stefon Diggs	Buffalo Bills	33	
9.	Amari Cooper	Cleveland Browns	31	
10.	T.Y. Hilton	Dallas Cowboys	29	

# **CONSECUTIVE GAMES WITH RECEPTION**

**DeAndre Hopkins** has at least one reception in every game he has played during his career. He owns the longest active streak in the NFL and the fourth-longest streak to begin a career in the Super Bowl era (since 1966).

Most consecutive games with at least one reception, active streak:

Play	/er	Current Team	Games
1.	DeAndre Hopkins	Tennessee Titans	148
2.	Travis Kelce	Kansas City Chiefs	145
3.	Stefon Diggs	Buffalo Bills	122
4.	Zach Ertz	Arizona Cardinals	119
5.	Davante Adams	Las Vegas Raiders	117
6.	Allen Robinson	Pittsburgh Steelers	113
7.	Cole Beasley	New York Giants	101
8.	George Kittle	San Francisco 49ers	85
9.	Evan Engram	New York Giants	80
10.	Michael Thomas	New Orleans Saints	76

Consecutive games with a reception to begin a career, Super Bowl era (1966–present):

Play	yer	Position	Games	
1.	Marvin Harrison	WR	190	
2.	Keyshawn Johnson	WR	167	
3.	Marshall Faulk	RB	158	
4.	DeAndre Hopkins	WR	148 (active)	
5.	Jeremy Shockey	TE	136	
6.	Calvin Johnson	WR	135	
7.	Stefon Diggs	WR	122 (active)	
8.	Michael Crabtree	WR	120	
9.	Allen Robinson	WR	113 (active)	
10.	Randy Moss	WR	101	

Recentions

# **RECEPTIONS PER GAME IN 2022**

DeAndre Hopkins totaled 64 receptions for 717 yards and three touchdowns in 2022 despite being limited to nine games. His average of 7.1 receptions per game ranked fourth in the NFL among all players.

Most receptions per game in 2022:

					receptions
Play	/er	Team	Games	Receptions	Per Game
1.	Cooper Kupp	LA Rams	9	75	8.3
2.	Justin Jefferson	Minnesota	17	128	7.5
3.	Ja'Marr Chase	Cincinnati	12	87	7.3
4.	DeAndre Hopkins	Arizona	9	64	7.1
5.	Tyreek Hill	Miami	17	119	7.0
6.	Chris Godwin	Tampa Bay	15	104	6.9
7.	Stefon Diggs	Buffalo	16	108	6.8
8.	Amon-Ra St. Brown	Detroit	16	106	6.6
	Keenan Allen	LA Chargers	s 10	66	6.6
10.	Travis Kelce (TE)	Kansas City	17	110	6.5

# PLAYERS WITH 800/11,000/70

Wide receiver **DeAndre Hopkins** is one of 23 players in NFL history to reach 800 receptions, 11,000 receiving yards and 70 touchdown catches

Players in NFL history with 800 receptions, 11,000 receiving yards and 70 touchdown catches:

Player	Receptions	Yards	Rec TDs	
Jerry Rice HOF	1,549	22,895	197	
Larry Fitzgerald	1,432	17,492	121	
Tony Gonzalez HOF	1,325	15,127	111	
Jason Witten	1,228	13,046	74	
Marvin Harrison HOF	1,102	14,580	128	
Cris Carter HOF	1,101	13,899	130	
Tim Brown HOF	1,094	14,934	100	
Terrell Owens HOF	1,078	15,934	153	
Anquan Boldin	1,076	13,779	82	
Reggie Wayne	1,070	14,345	82	
Andre Johnson	1,062	14,185	70	
Steve Smith	1,031	14,731	81	
Isaac Bruce HOF	1,024	15,208	91	
Hines Ward	1,000	12,083	85	
Randy Moss HOF	982	15,292	156	
Brandon Marshall	970	12,351	83	
Antonio Gates	955	11,841	116	
Andre Reed HOF	951	13,198	87	
Antonio Brown	928	12,291	83	
Torry Holt	920	13,382	74	
DeAndre Hopkins	867	11,451	71	
Irving Fryar	851	12,785	84	
Steve Largent HOF	819	13,089	100	

HOF - Member of the Pro Football Hall of Fame

# **YOUNGEST TO 800 AND 11,000**

As a member of the Arizona Cardinals on Oct. 30, 2022, Hopkins' first catch of the game at Minnesota was the 800th reception of his career. Only two players in NFL history reached 800 receptions at a younger age than Hopkins (30 years, 146 days)—Larry Fitzgerald and Antonio Brown.

Youngest players in NFL history to reach 800 career receptions:

Player		Age Reaching 800 Receptions				
1.	Larry Fitzgerald	30 years, 57 days				
2.	Antonio Brown	30 years, 138 days				
3.	DeAndre Hopkins	30 years, 146 days				
4.	Jason Witten (TE)	30 years, 238 days				
5.	Andre Johnson	31 years, 165 days				

On Nov. 21, 2022, DeAndre Hopkins had 91 yards against the 49ers to surpass 11,000 receiving yards for his career. At 30 years, 168 days old, he became the fourth-youngest player in NFL history to reach the milestone.

Youngest players in NFL history to reach 11,000 career receiving vards:

Player		Age Reaching 11,000 Yards				
1.	Calvin Johnson	30 years, 33 days				
2.	Larry Fitzgerald	30 years, 85 days				
3.	Antonio Brown	30 years, 159 days				
4.	DeAndre Hopkins	30 years, 168 days				
5.	Randy Moss	30 years, 222 days				

# **HOPKINS' CAREER 100-YARD RECEIVING GAMES**

Date	Opp	W/L	Rec.	Yds.	Avg.	Lg	TD
11/30/14	Tennessee	W	9	238	26.4	58t	2
10/29/17	at Seattle	L	8	224	28.0	72t	1
12/15/18	at NY Jets	W	10	170	17.0	45t	2
10/8/15	Indianapolis	L	11	169	15.4	34	0
9/30/18	at Indianapolis	W	10	169	16.9	30	1
12/20/20	Philadelphia	W	9	169	18.8	45	1
10/30/22	at Minnesota	L	12	159	13.3	33	1
10/4/15	at Atlanta	L	9	157	17.4	28	0
10/7/18	Dallas	W	9	151	16.8	49	0
9/13/20	at San Francisco	o W	14	151	10.8	33	0
12/10/17	San Francisco	L	11	149	13.5	29t	2
10/18/15	at Jacksonville	W	10	148	14.8	29	2
12/30/18	Jacksonville	W	12	147	12.3	43	0
9/27/20	Detroit	L	10	137	13.7	30	0
12/13/20	at NY Giants	w	9	136	15.1	41	0
10/11/20	at NY Jets	w	6	131	21.8	45	1
11/15/20	Buffalo	w	7	127	18.1	43t	1
11/27/17	at Baltimore	L	7	125	17.9	39	0
1/1/17	at Tennessee	L	7	123	17.6	51	0
12/8/19	Denver	L	7	120	17.1	43t	
12/15/19	at Tennessee	w	6	119	19.8	35	0
11/22/15	NY Jets	w	5	118	23.6	61t	2
1/12/20 *	at Kansas City	L	9	118	13.1	38	0
9/15/13	Tennessee	w	7	117	16.7	28	1
12/27/15	at Tennessee	w	7	117	16.7	44	1
9/21/14	at NY Giants		6	116	19.3	49	0
11/2/14	Philadelphia	Ē	6	115	19.2	45	1
9/18/16	Kansas City	w	7	113	16.1	35	1
11/12/17	at LA Rams	L	7	111	15.9	36	0
9/9/19	at New Orleans	Ē	8	111	13.9	38	2
9/16/18	at Tennessee	Ē	6	110	18.3	31	1
10/27/19	Oakland	w	11	109	9.9	21	0
10/21/13	at Pittsburgh		6	103	18.0	32	0
10/20/14	Tennessee	w	10	107	10.7	21	1
10/1/17	at Indianapolis	L	9	107	11.8	21	1
11/4/18	at Denver	w	10	105	10.5	16t	1
12/23/18	at Philadelphia	L	9	103	11.6	18	0
10/25/20	Seattle	w	10	104	10.3	35t	1
	New Orleans	W.	10			ან 18	1 0
10/20/22				103	10.3		
9/27/15	Tampa Bay	W	8	101	12.6	29	1

\* Playoffs

# **#15 • WR NICK WESTBROOK-IKHINE**

6-2, 211, 4th Year, Indiana Click for complete bio

🗑 TennesseeTitans.com/Media

Wide receiver **Nick Westbrook-Ikhine** is in his fourth NFL season in 2023. He was originally signed by the Titans as a rookie free agent on May 7, 2020.

From the beginning of 2021, his second year in the NFL, through his third year, Westbrook-Ikhine led the Titans in receiving yards (873) and touchdown catches (seven), and his 63 receptions in that time tied for first place.



In 2022, Westbrook-Ikhine appeared in all 17 games with a careerhigh 13 starts. He posted 25 catches for 397 yards and three touchdowns.

In 2021, he played in 16 games with seven starts. He ranked second on the team and set career highs with 38 receptions, 476 receiving yards and four touchdown catches, and he added three tackles on special teams. Westbrook-Ikhine was named the team's 2021 recipient of the Ed Block Courage Award.

As a rookie in 2020, he appeared in 14 games with one start and totaled three receptions for 33 yards, two special teams tackles and one reception for a two-point conversion. In one playoff game, he registered two catches for 17 yards and a special teams tackle.

A native of Lake Mary, Fla., he appeared in 52 games with 36 starts at Indiana University, where he totaled 144 receptions for 2,226 yards with 16 touchdowns over four seasons. He ranked sixth in school history in catches, seventh in yardage and touchdowns, and tied for seventh in 100-yard receiving games (six). He became the seventh Hoosier to reach 125 receptions and 2,000 yards. As a senior in 2019, he caught 42 passes for 572 yards and five touchdowns.

### 2023 Game Notes:

- > At New Orleans (9/10), ranked second on the team with four receptions and 58 receiving yards. He recorded catches of 21 and 24 yards in a span of three plays in the fourth quarter to help set up a field goal.
- > Against the Los Angeles Chargers (9/17), caught three passes for 25 yards, including a four-yard touchdown with 2 minutes and 22 seconds remaining in the fourth quarter. It was his first touchdown reception of the season and his eighth career touchdown reception.

### Westbrook-Ikhine's Career Regular Season Statistics:

Year	Team	GP	GS	Rec	Yds	Avg	Lg	TD
2020	Ten	14	1	3	33	11.0	19	0
2021	Ten	16	7	38	476	12.5	46	4
2022	Ten	17	13	25	397	15.9	63t	3
2023	Ten	3	1	7	83	11.9	24	1
<b>Totals</b>		50	22	73	989	13.5	63t	8

### Westbrook-Ikhine's Career Postseason Statistics:

Year	Team	GP	GS	Rec	Yds	Avg	Lg	TD
2020	Ten	1	0	2	17	8.5	12	0
2021	Ten	1	0	0	0	-	0	0
Totals		2	0	2	17	8.5	12	0

Westbrook-Ikhine's Regular Season Single-Game Highs:

Receptions - 7 vs. Houston (11/21/21)

Receiving Yards - 119 vs. Denver (11/13/22) Long Reception - 63t vs. Denver (11/13/22) Receiving Touchdowns - 2 vs. Denver (11/13/22)

Westbrook-Ikhine's Playoff Single-Game Highs:

Receptions - 2 vs. Baltimore (1/10/21)

Receiving Yards - 17 vs. Baltimore (1/10/21) Long Reception - 12 vs. Baltimore (1/10/21)

# **MORE TITANS WIDE RECEIVERS**

### 14 - WR COLTON DOWELL 6-3, 312, Rookie, Tennessee-Martin

- ➤ The Titans selected Colton Dowell with the 228th overall pick in the seventh round of the 2023 NFL Draft.
- ➤ During six seasons at Tennessee-Martin, Dowell appeared in 47 games with 34 starts and recorded 177 receptions for 2,796 yards and 19 touchdowns. He established a new UT-Martin record for career receiving yardage and also registered 11 career 100-yard receiving performances.



- > He earned first-team All-OVC honors in 2020 and 2022 and second-team All-OVC honors in 2019 and 2021.
- ➤ As a graduate in 2022, he started all 11 games for the Skyhawks at wide receiver and tallied 67 receptions for 1,036 yards and six touchdowns to lead the team to an OVC Championship. He became the fourth player in program history to eclipse 1,000 receiving yards in a season, averaging 15.5 yards per reception and 94.7 all-purpose yards per game. Within the conference, he finished in the top five in receptions (second), receiving yards (second), receiving yards per game (second) and touchdowns (fourth). Among all FCS players, he ranked ninth in receiving yards per game, 13th in receiving yards and 19th in receptions per game.
- ➤ As a senior in 2021, he started six games for the Skyhawks before suffering a season-ending injury. His totals included 22 receptions for 398 yards and two touchdowns.
- He is a native of Lebanon, Tenn.

### <u>5 - WR KEARIS JACKSON</u> 5-11, 196, Rookie, Georgia

- ➤ Kearis Jackson (first name pronounced "key-AIR-iss") was signed by the Titans as a rookie free agent following the 2023 NFL Draft.
- ➤ Jackson appeared in 55 games with 14 starts over five seasons at Georgia (2018-22). His career totals included 78 receptions for 1,107 yards and four touchdowns, and he also returned 35 kickoffs for 805 yards and 42 punts for 338 yards.



- > As a graduate in 2022, he played in all 15 games with three starts and finished with 21 receptions for 320 yards. He also returned 18 kickoffs for 391 yards. His efforts helped the Bulldogs to a perfect 15-0 record, an SEC championship and a second consecutive national championship.
- > As a senior in 2021, he played in 15 games with two starts, totaling 16 receptions for 194 yards and one touchdown to go along with 22 punt returns for 189 yards (8.6-yard average) and six kickoff returns for 116 yards. He helped the Bulldogs to an FBS championship.
- > He is a native of Fort Valley, Ga.

### 2023 Game Notes:

- > At New Orleans (9/10), returned four punts for 37 yards (9.3 avg.), including a 14-yard return, in his NFL debut.
- ➤ Placed on injured reserve on Sept. 22, 2023.

### 12 - WR MASON KINSEY 5-10, 198, 1st Year, Berry College

- ➤ Mason Kinsey rejoined the Titans during the 2021 offseason after previously signing with the team as a rookie free agent following the 2020 NFL Draft.
- > In 2022, he spent the entire season with the Titans on the practice squad. He appeared in two games, totaling one reception for three yards and two punt returns for no yards.



- > In 2021, he spent the entire season on the Titans practice squad. He saw action in one contest (Oct. 24 against Kansas City).
- ➤ He also spent time in 2020 on the New England Patriots' practice squad. ➤ A native of Demorest, Ga., he appeared in 43 games with 35 starts over four seasons at Berry College (2016-19). Totaled 203 receptions for 3,343 yards and 50 touchdowns, all of which rank first in program history. His career receiving yardage and touchdowns set Southern Athletic Association records.
- > As a senior (2019), he started all 11 games and caught 65 passes for 1,221 yards and 16 touchdowns. Returned 13 kicks for 375 yards and one touchdown and returned 17 punts for 181 yards. Earned All-SAA first team recognition.

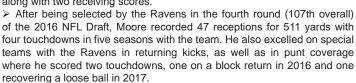


### 11 - WR CHRIS MOORE

### 6-1, 200, 4th Year/1st with Titans, Cincinnati

TennesseeTitans.com/Media

- ➤ Chris Moore was signed by the Titans as an unrestricted free agent on April 19, 2023 after spending five seasons with the Baltimore Ravens (2016-20) and two seasons with the Houston Texans (2021-22).
- > In 2022, he appeared in 16 games with seven starts for the Texans and tallied career highs in receptions (48) and receiving yards (548) to go along with two receiving scores.



- ➤ Moore played four seasons at the University of Cincinnati (2012-15), where he amassed 119 receptions for 2,301 yards and 26 touchdowns in 50 games played (34 starts). He left the school as the Bearcats' all-time leader in touchdown receptions and ranked sixth in receiving yards in program history.
- He is a native of Tampa, Fla.

# 2023 Game Notes:

- > At New Orleans (9/10), made his Titans debut.
- > Against the Los Angeles Chargers (9/17), caught a 49-yard pass from Ryan Tannehill in the fourth quarter to help set up a touchdown six plays later. It was the third-longest reception of his career.
- ➤ At Cleveland (9/24), totaled 41 yards on a pair of receptions, including a 33-yard catch on a pass from Ryan Tannehill late in the second quarter to convert a fourth down.

### 18 - WR KYLE PHILIPS 5-11, 189, 2nd Year, UCLA

- > The Titans selected Kyle Philips with the 163rd overall pick in the fifth round of the 2022 NFL Draft.
- ➤ As a rookie in 2022, Philips appeared in four games before ending the campaign on injured reserve. He totaled eight receptions for 78 yards and five punt returns for 62 yards (12.4 avg.).
- > Started 23 of his 34 games during a four-year career at UCLA, where he totaled 163 receptions for 1,821 yards and 17 touchdowns. He added 25 punt returns for 496 yards (19.8 avg.) with two touchdowns.
- > He registered at least one reception in 32 of his 34 college games, including a streak of 29 straight games to end his career.
- > At the end of his UCLA career, he ranked fourth on the school's all-time career receptions list. He was the first Bruin to lead the team in receptions in three straight seasons since Craig Bragg from 2001 to 2004.
- As a junior in 2021, he led the Bruins in receptions (59), receiving yards (739) and receiving touchdowns (10). He also led the team in punt returns (nine) and punt return average (22.6).
- > As a redshirt freshman in 2019, he posted a career-high 60 receptions for 681 yards and five touchdowns.
- ➤ He is a native of San Marcos, Calif.

## 2023 Game Notes:

➤ Placed on injured reserve on Aug. 31, 2023.



2023 Regular Season Week 4: Titans vs. Bengals

# TITANS OFFENSIVE LINEMEN

### ENTERS

Name	Ht	Wt	Exp	College
Brewer, Aaron	6-1	295	4	Texas State
Levin, Corey	6-4	307	5	Chattanooga
Newman, Xavier	6-2	297	1	Baylor
	Name Brewer, Aaron Levin, Corey Newman, Xavier	Brewer, Aaron 6-1 Levin, Corey 6-4	Brewer, Aaron 6-1 295 Levin, Corey 6-4 307	Brewer, Aaron 6-1 295 4 Levin, Corey 6-4 307 5

### **GUARDS**

No.	Name	Ht	Wt	Exp	College
60	Brunskill, Daniel	6-5	300	5	San Diego State
75	Radunz, Dillon	6-6	301	3	North Dakota State
77	Skoronski, Peter	6-4	313	R	Northwestern

### **TACKLES**

No.	Name	Ht	Wt	Exp	College
71	Dillard, Andre	6-5	315	5	Washington State
79	Duncan, Jaelyn	6-6	306	R	Maryland
66	Hubbard, Chris	6-4	295	10	Alabama-Birmingham
78	Petit-Frere, Nicholas*	6-5	316	2	Ohio State

<sup>\*</sup> Reserve/Suspended

# #55 • OL AARON BREWER

6-1, 295, 4th Year, Texas State Click for complete bio

**Aaron Brewer** is in his fourth NFL season in 2023. He was signed by the Titans as an undrafted free agent on May 7, 2020.

In 2022, Brewer played in every game and started every game for the first time in his career. He started 15 contests at left guard and two games at center, and he helped running back **Derrick Henry** finish second in the NFL with 1.538 rushing yards.

finish second in the NFL with 1,538 rushing yards.

In 2021, he appeared in 12 games with a career-high five starts, including three starts at right guard and two starts at left guard.

As a rookie in 2020, he appeared in 12 games with one start at left guard (Nov. 22 at Baltimore) before landing on reserve/COVID-19 for the postseason.

The Dallas, Texas, native appeared in 48 games with 47 consecutive starts in four seasons at Texas State. During his college career, he started at least five games at every position on the offensive line. He totaled eight starts at left tackle, seven starts at left guard, 15 starts at center, five starts at right guard and 12 starts at right tackle.

As a senior, he started all 12 contests at right tackle and earned All-Sun Belt second-team recognition. He was the highest-graded offensive lineman in the Sun Belt Conference (82.8) by Pro Football Focus, surrendering just three combined sacks and hits in 496 snaps in pass protection.

Brewer's Career Regular Season Games Played/Games Started:

rear	ream	GP	GS	Starts by Position	
2020	Ten	12	1	LG-1	
2021	Ten	12	5	LG-2, RG-3	
2022	Ten	17	17	LG-15, C-2	
2023	Ten	3	3	C-3	
NFL To	tals	44	26	LG-18, RG-3, C-5	

### Brewer's Career Postseason Games Played/Games Started:

			<del>0000::</del>	Carriot i layou, Carriot Clartou.
Year	Team	GP	GS	Starts by Position
2020	Ten	0	0	-
2021	Ten	1	0	
Playof	f Totals	1	0	



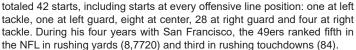
# #60 • OL DANIEL BRUNSKILL

6-5, 300, 5th Year/1st with Titans, San Diego State Click for complete bio

TennesseeTitans.com/Media

**Daniel Brunskill** is in his fifth NFL season and his first campaign with the Titans in 2023. He was signed as an unrestricted free agent on March 20, 2023.

Brunskill joined the Titans after spending four seasons (2019-22) with the San Francisco 49ers. In San Francisco, he appeared in 61 games and



Brunskill also arrived in Tennessee with nine games of postseason experience, including a Super Bowl appearance during the 2019 season.

In 2022, Brunskill played in 14 contests with one start at left guard and one start at right guard. He contributed to an offense that ranked fifth in the league in total yards and sixth in scoring.

In 2021, he recorded a career-high 17 starts, all at right guard.

In 2017, Brunskill entered the NFL as an undrafted college free agent with the Atlanta Falcons. He spent two years on Atlanta's practice squad before signing with San Francisco in 2019.

The Valley Center, Calif., native played four seasons at San Diego State University (2013-16), where he appeared in 54 games with 32 starts. He switched from tight end to offensive line prior to his senior season and finished his college career with 15 receptions for 143 yards and three touchdowns.

Brunskill's Career Regular Season Games Played/Games Started:

Year Team		GP	GS	Starts by Position
2019	SF	14	7	RT-4, RG-2, LT-1
2020	SF	16	16	RG-8, C-8
2021	SF	17	17	RG-17
2022	SF	14	2	RG-1, LG-1
2023	Ten	3	3	RG-3
NFL Totals		64	45	RG-31, C-8, RT-4, LG-1, LT-1

 ${\bf Brunskill's~Career~\underline{Postseason}~Games~Played/Games~Started:}$ 

Year	Team	GP	GS	Starts by Position	
2019	SF	3	0		
2021	SF	3	3	RG-3	
2022	SF	3	0		
Playoff	Totals	9	3	RG-3	

# **#71 • OL ANDRE DILLARD**

6-5, 315, 5th Year/1st with Titans, Washington State Click for complete bio

Andre Dillard is in his fifth NFL season and his first campaign with the Titans in 2023. He was signed as an unrestricted free agent on March 20, 2023.

Dillard joined the Titans after spending four seasons (2019-22) with the Philadelphia Eagles. In Philadelphia, he played in 43 games with nine starts,

including eight starts at left tackle and one start at right tackle.

In 2022, he appeared in 12 games and added three games played during the postseason. He was part of a team that won the NFC and advanced to Super Bowl LVII.

In 2021, the Eagles led the NFL in rushing offense (159.7 yards/game). Dillard recorded 15 games played and five starts.

As a rookie in 2019, Dillard played in every game and notched four starts—three at left tackle and one at right tackle.

The Eagles selected Dillard in the first round (22nd overall) of the 2019 NFL Draft following his career at Washington State, where he earned All-America honors as a senior after allowing one sack in 722 pass-blocking snaps. He played 42 games during his college career, including 39 starts at left tackle to end his college career for the Cougars.

He is a native of Woodinville, Wash.





Dillard's Career Regular Season Games Played/Games Started:

Year	Team	GP	GS	Starts by Position	
2019	Phi	16	4	LT-3, RT-1	
2020	Phi	0	0		
2021	Phi	15	5	LT-5	
2022	Phi	12	0		
2023	Ten	3	3	LT-3	
<b>NFL</b> To	tals	46	12	LT-11, RT-1	

### Dillard's Career Postseason Games Played/Games Started:

Year	Team	GP	GS	Starts by Position
2019	Phi	1	0	•
2021	Phi	1	0	
2022	Phi	3	0	
Playoff	Totals	5	0	

# **#78 • OL NICHOLAS PETIT-FRERE**

6-5, 316, 2nd Year, Ohio State Click for complete bio

**Nicholas Petit-Frere** (pronounced "puh-TEET FRAIR") is in his second NFL season in 2023. He was selected by the Titans with the 69th overall pick in the third round of the 2022 NFL Draft.

As a rookie, Petit-Frere started 16 games at right tackle. He joined **Michael Roos** (2005), **Chance Warmack** (2013) and **Jack Conklin** (2016)

as the only offensive linemen in the franchise's "Titans era" (1999–present) to start at least 16 games as a rookie. Petit-Frere helped running back **Derrick Henry** rush for 1,538 yards, which ranked second in the NFL.

In four seasons at Ohio State, Petit-Frere saw action in 35 career games with 20 starts. He was a member of three consecutive Big Ten Conference championship teams (2018-20) and was a part of two Ohio State teams that qualified for the College Football Playoffs (2019-2020).

As a junior in 2021, he was named first team All-Big Ten by both the coaches and media after starting all 12 games at left tackle, helping Ohio State lead the nation in total offense and scoring offense. He added first-team All-American honors by the Football Writers Association of America and CBS Sports.

As a sophomore in 2020, he received second-team All-Big Ten honors after starting seven games at right tackle for the eighth-ranked rushing attack in the country. He was an Academic All-Big Ten selection.

Petit-Frere is a native of Tampa, Fla.

Petit-Frere's Career Regular Season Games Played/Games Started:

Year	Team	GP	GS	Starts by Position	
2022	Ten	16	16	RT-16	
2023*	Ten	0	0		
NFL To	tals	16	16	RT-16	

<sup>\*</sup> On the reserve/suspended list to begin the 2023 season

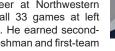
# **#77 • OL PETER SKORONSKI**

## 6-4, 313, Rookie, Northwestern Click for complete bio

TennesseeTitans.com/Media

Peter Skoronski was selected by the Titans with the 11th overall pick in the first round of the 2023 NFL Draft.

During a three-year career at Northwestern University, Skoronski started all 33 games at left tackle without missing a game. He earned secondteam All-Big Ten honors as a freshman and first-team



recognition in each of the next two seasons. He became the first offensive lineman in program history to earn two All-Big Ten first-team awards.

While he was a three-year starter at left tackle, he possesses the versatility to move inside to guard.

As a junior in 2022, he was named the Rimington-Pace Big Ten Offensive Lineman of the Year—the first ever by a Northwestern lineman after starting all 12 games at left tackle. He was the first player in school history to become a unanimous first-team All-American and was named first-team All-Big Ten by coaches and media. He finished as a finalist for the 2022 Outland Trophy, recognizing nation's best college interior lineman on both offense and defense.

When the Titans drafted Skoronski, he became Northwestern's highest draft selection since guard **Chris Hinton** went to Denver with the fourth pick in 1983, and he was the 11th player in program history to be picked in the first round.

His grandfather, Bob Skoronski Sr., was a left tackle for the Green Bay Packers, playing nine total seasons with the franchise. He was a permanent offensive captain for the Packers under Vince Lombardi and played on five NFL championship teams. In 1976, he was inducted into the Packers Hall of Fame. Bob Skoronski Jr., Peter's father, was an All-Ivy League football player at Yale.

Peter Skoronski attended Maine South High School in Park Ridge, III.

### Skoronski's 2023/Career Regular Season Games Played/Games Started:

Year	Team	GP	GS	Starts by Position	_
2023	Ten	1	1	LG-1	

### Skoronski's College Games Played/Games Started:

Year	Team	GP	ĞS	Starts by Position
2020	Northwestern	9	9	LT-9
2021	Northwestern	12	12	LT-12
2022	Northwestern	12	12	LT-12
Playoff	Totals	33	33	I T-33



# MORE TITANS OFFENSIVE LINEMEN

## 79 - OL JAELYN DUNCAN 6-6, 306, Rookie, Maryland

> Jaelyn Duncan was selected by the Tennessee Titans in the sixth round (186th overall) of the 2023 NFL Draft.

In five seasons at Maryland (2018-22), Duncan appeared in 42 games with 39 starts. A four-year starter on the offensive line, he won the starting left tackle position one game into his redshirt freshman campaign and went on to earn All-Big Ten honorable mention three times during his career (2020-22).



- As a senior in 2022, he played and started in 12 games at left tackle. He blocked for a Maryland passing offense that ranked third in the Big Ten in 2022 by averaging 259.8 yards per game through the air. Following the season, he was named honorable mention All-Big Ten and selected to participate in the Reese's Senior Bowl.
- As a junior in 2021, Duncan appeared in all 13 games with 11 starts at left tackle. He was part of an offense that set a program record for most passing yards in a season with 3,960, protecting quarterback Taulia Tagovailoa, who broke program records in passing yards (3,860), passing touchdowns (26), completions (328), completion percentage (69.2%) and 300-yard passing games (seven). Duncan was named honorable mention All-Big Ten.
- Duncan is a native of New Carrollton, Md.

### 66 - OL CHRIS HUBBARD

### 6-4, 295, 10th Year/1st with Titans, Alabama-Birmingham

- Chris Hubbard was signed by the Titans as a free agent on July 28, 2023.
- > Hubbard entered the NFL as an undrafted rookie free agent with the Steelers in 2013. Over the next nine seasons, he played in 85 total games with 49 starts during his time with the Steelers (2013-17) and Cleveland Browns (2018-22). He recorded 41
- starts at right tackle, four starts at right guard and four starts as an extra tight end.
- In 2022, he played in four games with one start for the Browns.
- ➤ In 2019, Hubbard started 13 games at right tackle with the Browns.
- In 2018, he started a career-high 16 games in his first year in Cleveland.
- > During his college career at Alabama-Birmingham, he appeared in 40 games and notched 29 starts.
- A native of Columbus, Ga., Hubbard's uncle is former NFL player Brentson Buckner, currently the defensive line coach for the Jacksonville Jaguars.
- > He is a native of Columbus, Ga.

# 62 - C/G COREY LEVIN

### 6-4, 307, 5th year, Chattanooga

- Corey Levin was claimed by the Titans off waivers from the New York Jets on Sept. 1, 2021, rejoining the team that selected him in the sixth round (217th overall) of the 2017 NFL Draft. After spending the first four games of 2021 on the practice squad, he was signed to the 53-man roster on Oct. 8.
- In 2022, he appeared in all 17 games, including starts at center in the final three games of the season.
- ➤ In 2021, he appeared in 12 games as a reserve.
- He played in 16 games during his previous stint with the Titans (2017-18) before spending time with Denver and Chicago in 2019 and New England in 2020. He signed with the Jets during the 2021 offseason and was there through the 2021 preseason.
- In 2018, he appeared in all 16 games for the Titans with one start (Oct. 21 vs. the Chargers in London).
- ➤ As a rookie in 2017, Levin spent the entire season on the 53-man roster but did not see game action. He was inactive 14 times and did not play in two other contests.
- A native of Dacula, Ga., he appeared in 52 career games with 51 starts at Chattanooga, 45 of which were consecutive. He developed versatility over his four-year collegiate career, making starts at left guard, and both tackle spots.

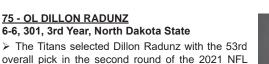


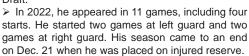


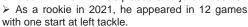
# TennesseeTitans.com/Media

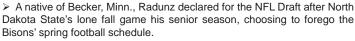
### 67 - C/G XAVIER NEWMAN 6-2, 297, 1st Year, Baylor

- > Xavier Newman was signed by the Titans as a rookie free agent on May 13, 2022.
- In 2022, he appeared in one contest as a rookie (Dec. 29 against Dallas). He spent the first 14 games of the season on the practice squad.
- In five seasons at Baylor (2017-21), Newman appeared in 47 games with 37 starts. His starts included 28 games at left guard, eight games at right guard and one contest at center.
- As a graduate in 2021, he started all 14 games at left guard and helped pave the way for Baylor to average 219.3 rushing yards per game, ranking 10th nationally. He earned All-Big 12 honorable mention.
- Newman is a native of Desoto, Texas.









- > He started 32 collegiate games at NDSU and was a member of four Missouri Valley Football Conference championship teams and three NCAA Division I football national championships.
- In 2020, he made his 32nd consecutive and final start at left tackle for the Bison in the Oct. 3 season opener against Central Arkansas and helped the Bison rush for 276 yards in the 39-28 victory.
- ➤ As a junior in 2019, he started all 16 games at left tackle. In 12 regular season games, he played 682 snaps with 63 knockdowns and zero sacks allowed. NDSU rushed for a school-record 4,601 yards.
- He is a native of Becker, Minn.



2023 Regular Season Week 4: Titans vs. Bengals



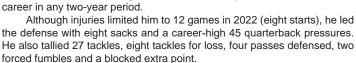
No.	Name	Ht	Wt	Exp	College
96	Autry, Denico	6-5	285	10	Mississippi State
91	Brown, Shakel (IR)	6-3	295	R	Troy
90	Jones, Naquan	6-3	313	3	Michigan State
95	Peko, Kyle	6-1	305	5	Oregon State
98	Simmons, Jeffery	6-4	305	5	Mississippi State
93	Tart, Teair	6-2	304	4	Florida International

# **#96 • DL DENICO AUTRY**

6-5, 285, 10th Year, Mississippi State Click for complete bio

Defensive lineman Denico Autry is in his 10th NFL season and his third season with the Titans in 2023. He was signed by the Titans as an unrestricted free agent on March 19, 2021.

During his first two seasons in Tennessee, Autry appeared in 29 games and led the Titans with 17 total sacks. It was the highest sack total of Autry's



Autry has been one of the NFL's best in blocking opponent kicks and punts. From 2014 to 2022, he recorded a league-high total of 10 blocks, including three field goals, six extra points and one punt. He blocked an extra point in 2022.

In 2021, Autry appeared in all 17 games with 11 starts and finished second on the team with nine sacks. His sack total tied his career high, matching the nine sacks he had in 2018 as a member of the Indianapolis Colts. He added 32 tackles, 44 quarterback pressures, 10 tackles for loss and six passes defensed.

After entering the NFL as a rookie free agent with the Oakland Raiders in 2014, Autry played four seasons with the Raiders (2014-17) and then three seasons with the Indianapolis Colts (2018-20). During that time he appeared in 96 games with 56 starts and amassed 200 tackles, 30.5 sacks, 53 quarterback hits, 17 passes defensed, three forced fumbles and three fumble recoveries.

In 2020, Autry collected 33 tackles, 7.5 sacks, 10 quarterback pressures and nine tackles for loss in 14 games with the Colts. His 13 starts were the second-highest total of his career (14 in 2019).

In 2018, Autry led the Colts with a career-best nine sacks in his first season in Indianapolis. He also posted career highs with 13 tackles for loss and two forced fumbles.

The Albemarle, N.C., native played in 26 games (23 starts) in two seasons at Mississippi State University, totaling 73 tackles, 16 tackles for loss, six sacks and three forced fumbles. He spent his first two collegiate seasons at East Mississippi Community College where he was an NJCAA All-American and national champion.





- > At New Orleans (9/10), totaled 1.5 sacks, five total tackles and six quarterback pressures. He registered his 14th career game with at least 1.5 sacks and his third career game with at least 1.5 sacks and five tackles. He split a seven-yard sack of Derek Carr with Arden Key in the second quarter and added a seven-yard solo sack later in the second quarter.
- > Against the Los Angeles Chargers (9/17), notched five tackles, including a sack, and added two quarterback pressures. He ended the Chargers' first drive with a sack on third down, dropping Justin Herbert for a seven-yard loss. It was the 50th sack of Autry's 10-year NFL career, and it gave him 2.5 sacks in 2023. He became the 33rd NFL player to reach 50 sacks since he entered the NFL in 2014 and the 25th active player to do so.
- > At Cleveland (9/24), totaled two tackles, one sack, three quarterback pressures and a forced fumble. In the second quarter, he was credited with a forced fumble and a 16-yard sack of Deshaun Watson. He notched his sixth career forced fumble (second in 2023). It was his third consecutive game with at least one sack, which tied for the second-longest such streak of his career.

### Autry's Career Regular Season Statistics:

Year	Team	GP	<u>GS</u>	<u>Tackle</u>	Sack	QBP	TFL	Int	PD	<u>FF</u>	<u>FR</u>
2014	Oak	10	0	13	0.0	1	3	0	0	0	0
2015	Oak	14	8	29	3.0	7	6	0	4	0	0
2017	Oak	16	3	35	5.0	9	9	0	7	0	0
2018	Ind	12	11	37	9.0	11	13	0	1	2	1
2019	Ind	14	14	32	3.5	11	4	0	4	1	0
2020	Ind	14	13	33	7.5	10	9	0	0	0	0
2021	Ten	17	11	32	9.0	44	10	0	6	0	0
2022	Ten	12	8	27	8.0	45	8	0	4	2	0
2023	Ten	3	2	10	3.5	11	3	0	0	1	0
Totals		128	77	285	51.0	153	71	0	29	6	3

### Autry's Career Postseason Statistics:

Year	Team	GP	GS	lackie	Sack	QBP	IFL	Int	עץ	FF	FK
2016	Oak	1	0	3	0.0	0	2	0	1	0	0
2018	Ind	2	2	4	1.0	3	2	0	0	0	0
2020	Ind	1	1	4	1.5	2	1	0	0	1	0
2021	Ten	1	1	3	1.5	2	0	0	1	0	0
<b>Totals</b>		1	1	3	1.5	2	0	0	1	0	0

# Autry's Regular Season Single-Game Highs:

**Tackles -** 9 vs. Houston (9/30/18)

Sacks - 3 at Jacksonville (12/2/18)

Forced Fumbles - 2 at Jacksonville (12/2/18)

Fumble Recovery - 1 (Three times, last vs. Miami, 11/25/18)

Pass Defensed - 2 (Three times, last at L.A. Rams, 11/7/21)

Tackles for Loss - 4 vs. Houston (9/30/18)

# Autry's Playoff Single-Game Highs:

Tackles - 4 (Three times, last at Buffalo, 1/9/21)

Sacks - 1.5 (Twice, last vs. Cincinnati, 1/22/22)

Forced Fumbles - 1 at Buffalo (1/9/21)

Passes Defensed - 1 (Twice, last vs. Cincinnati, 1/22/22)

Tackles for Loss - 2 (Twice, last at Kansas City, 1/12/19)

# **MOST TOTAL BLOCKS FROM 2014-2022**

Since entering the NFL in 2014, **Denico Autry** has recorded a total of 10 blocks, getting a hand on six extra point attempts, three field goals and one punt. Autry leads the NFL in total blocks during that time.

In 2021, Autry's first season in Tennessee, he was credited with a field goal block against the Miami Dolphins on Jan. 2.

In 2022, he blocked an extra point at Green Bay on Nov. 17.

Most total blocked field goals, extra points and punts from 2014 to 2022:

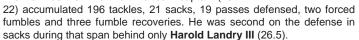
		Віоскеа					
Player		FG	PAT	Punt	Total		
1.	Denico Autry	3	6	1	10		
2.	Henry Anderson	3	1	1	5		
	Margus Hunt	2	3	0	5		
	Ra'Shede Hageman	1	4	0	5		
5.	William Gholston	2	2	0	4		
	Vincent Taylor	3	1	0	4		
	Shelby Harris	4	0	0	4		
	Cory Littleton	0	0	4	4		
	Derek Barnett	2	2	0	4		
10.	(several tied)				3		

# **#98 • DT JEFFERY SIMMONS**

6-4, 305, 5th Year, Mississippi State Click for complete bio

Defensive lineman **Jeffery Simmons** is in his fifth NFL season in 2023. He was selected by the Titans in the first round (19th overall) of the 2019 NFL Draft.

During his first four seasons, Simmons appeared in 56 games with 54 starts and earned two Pro Bowl berths. The two-time team captain (2021-



In 2022, Simmons appeared in 15 games and anchored a unit that ranked first in the NFL in rushing defense (76.9 opponent rushing yards per game). En route to his second consecutive Pro Bowl appearance, he totaled 53 tackles, 7.5 sacks, 43 quarterback pressures, nine tackles for loss, one forced fumble and a career-high seven passes defensed, which tied for the fourth-best mark among all NFL defensive linemen. Simmons and Arizona's J.J. Watt were the NFL's only players in 2022 with at least seven sacks and seven passes defensed.

Before the start of the 2021 season, Simmons was named a team captain for the first time in his career, and he went on to become one of six players on the roster to start all 17 games. He was named to his first career Pro Bowl and added Associated Press second-team All-Pro honors after setting career highs in several categories, including sacks (8.5), tackles (54), quarterback pressures (58), tackles for loss (12) and passes defensed (six). He led the squad in pressures and placed third in sacks. Among all defensive tackles in the NFL, his 8.5 sacks ranked sixth. In the divisional playoffs, he set a franchise postseason record with three sacks.

In 2020, Simmons appeared and started in 15 games. With three defensive fumble recoveries, he tied **Chase Young** for the most in the NFL in 2020 and was the first Titans defender with three fumble recoveries in a season since 2005, when linebacker **Brad Kassell** accomplished the feat. Simmons ranked second on the team with 19 quarterback pressures and added 49 tackles, three sacks, three tackles for loss, five passes defensed and one forced fumble. In the franchise's "Titans era" (since 1999), he became the first player to post at least three fumble recoveries, three sacks and five passes defensed in the same season. He also had three tackles and a tackle for loss in one playoff contest.

Simmons began his rookie season on the non-football injury list due to a knee injury he suffered during training in February 2019. He missed the first six games of the season before joining the 53-man roster in Week 7.

His rookie totals included 40 tackles, two sacks, two tackles for loss, 14 quarterback pressures and one pass defensed in nine games (seven starts). He added four tackles, three quarterback pressures and a fumble recovery in three playoff contests.

During a three-year career as a defensive tackle at Mississippi State, Simmons appeared in 38 contests with 28 starts. He finished his career ranked sixth in school history with 32.5 tackles for loss. He also tied for





sixth in MSU annals with five forced fumbles and tied for fourth with three blocked kicks. His totals also included 163 tackles, seven sacks, seven passes defensed and two defensive touchdowns.

He was a first-team All-SEC selection as a sophomore and junior and was one of two players in the nation to be named a Bednarik Award Semifinalist in both 2017 and 2018.

As a junior in 2018, Simmons was named second-team All-American after totaling 63 tackles, 17 tackles for loss and two sacks. His 17 tackles for loss led the team, ranked fourth in the SEC and were the third-most in single-season school history.

During his sophomore season (2017), he set a career high with five sacks and added 12 tackles for loss. With three total blocked kicks and punts, he became the first SEC player since 2004 to lead the nation in the

Simmons is a native of Macon, Miss.

#### 2023 Game Notes:

- > At New Orleans (9/10), totaled five tackles, one sack, two tackles for loss and three quarterback pressures. He recorded his first sack of the season in the second quarter, dropping Derek Carr for a three-yard loss. It was his third consecutive Week 1 game with at least one sack.
- > Against the Los Angeles Chargers (9/17), credited with five tackles, including a sack, and also tied for the team lead with four quarterback pressures. In the third quarter, he ended a Chargers drive with a nine-yard sack on third down. It marked the first time in his career he posted at least one sack in Week 1 and Week 2.
- > At Cleveland (9/24), led the team with four quarterback pressures and added a pair of tackles.

#### Simmons' Career Regular Season Statistics:

Year	GP	GS	Tackle	Sack	QBP	TFL	Int	PD	FF	FR
2019	9	7	40	2.0	14	2	0	1	0	0
2020	15	15	49	3.0	20	3	0	5	1	3
2021	17	17	54	8.5	58	12	0	6	0	0
2022	15	15	53	7.5	43	9	0	7	1	0
2023	3	3	12	2.0	11	3	0	0	0	0
Totals	59	57	208	23.0	146	29	0	19	2	3

### Simmons' Career Postseason Statistics:

Year	GP	GS	Tackle	Sack	QBP	TFL	Int	PD	FF	<u>FR</u>
2019	3	0	4	0.0	3	0	0	0	0	1
2020	1	1	3	0.0	0	1	0	0	0	0
2021	1	1	8	3.0	3	3	0	0	0	0
Totals	5	2	15	3.0	6	4	0	0	0	1

#### Simmons' Regular Season Single-Game Highs:

Tackles - 7 vs. Cleveland (12/6/20)

Sacks - 3 at Los Angeles Rams (11/7/21)

Forced Fumbles - 1 (Twice, last vs. N.Y. Giants, 9/11/22) Fumble Recoveries - 1 (Three times, last vs. Detroit, 12/20/20)

#### Simmons' Playoff Single-Game Highs:

Tackles - 8 vs. Cincinnati (1/22/22)

Sacks - 3 vs. Cincinnati (1/22/22)

Forced Fumbles - 1 (Twice, last vs. N.Y. Giants, 9/11/22)

Fumble Recoveries - 1 at Baltimore (1/11/20)

## 2021-22 TACKLES, SACKS & PASSES DEFENSED

Jeffery Simmons earned his first two Pro Bowl berths in 2021 and 2022. Over those two seasons, he was one of only four NFL players with at least 100 total tackles, 15 sacks and 10 passes defensed. The rest of the group included Maxx Crosby, Cameron Heyward and T.J. Watt. Simmons and Heyward were the only interior defensive linemen in the league to

#### NFL players with a minimum of 100 tackles, 15 sacks and 10 passes defensed from 2021 to 2022:

		Total		Passes	
Player	Team	Tackles	Sacks	Defensed	
Jeffery Simmons	Tennessee	107	16.0	13	
Maxx Crosby	Las Vegas	144	20.5	11	
Cameron Heyward	Pittsburgh	163	20.5	13	
T.J. Watt	Pittsburgh	103	28.0	12	

## **#93 • NT TEAIR TART**

6-2, 304, 4th Year, Florida International Click for complete bio

2023 Regular Season Week 4: Titans vs. Bengals

Nose tackle Teair Tart (first name pronounced "tee-AIR") is in his fourth NFL season in 2023. He joined the Titans as a rookie free agent following the 2020 NFL Draft.

Tart ascended in his first three seasons from an undrafted rookie with one start in 2020 to 16 starts in 2022. His statistics during his first three campaigns

included 55 tackles, 1.5 sacks, one interception and six passes defensed.

In 2022, Tart's 16 starts at nose tackle established a career high. He also established career-best totals with 34 tackles, 1.5 sacks, 22 quarterback pressures, five tackles for loss, one interception, six passes defensed and one fumble recovery. He helped the Titans finish with the NFL's top rushing defense (76.9 opponent rushing yards per game).

In 2021, he appeared in 11 games with 10 starts. His totals included 16 tackles, three quarterback pressures and two tackles for loss, giving him career highs in each category.

In 2020, he appeared in seven games as a rookie and totaled five tackles, two quarterback pressures, one tackle for loss, one pass defensed.

The Philadelphia, Pa., native appeared in 23 games with 10 starts over two seasons at Florida International, totaling 51 tackles, 19.0 tackles for loss, six sacks, one pass defensed, five quarterback pressures and two forced fumbles.

Tart also played at Ellsworth (Iowa) Community College in 2017 and ASA (N.Y.) College in 2016.

#### 2023 Game Notes:

- ➤ At New Orleans (9/10), totaled five tackles, including a tackle for loss.
- > Against the Los Angeles Chargers (9/17), tallied two tackles, one tackle for loss and one quarterback pressure.
- > At Cleveland (9/24), tallied three tackles, two quarterback pressures and one tackle for loss.

#### Tart's Career Regular Season Statistics:

Year	GP	GS	Tackle	Sack	QBP	TFL	Int	PD	FF	FR
2020	7	1	5	0.0	2	1	0	1	0	0
2021	11	10	16	0.0	3	2	0	0	0	0
2022	16	16	34	1.5	22	5	1	6	0	1
2023	3	3	10	0.0	3	3	0	0	0	0
Totals	37	30	65	1.5	30	11	1	7	0	1

#### Tart's Career Postseason Statistics:

Year	GP	GS	Tackle	Sack	QBP	TFL	Int	PD	FF	FR
2020	0	0	0	0.0	0	0	0	0	0	0
2021	0	0	0	0.0	0	0	0	0	0	0
Totals	0	0	0	0.0	0	0	0	0	0	0



Tart's Regular Season Single-Game Highs:

Tackles - 6 vs. Dallas (12/29/22) Sacks - 1 at Jacksonville (1/7/23)

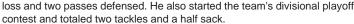
Interceptions - 1 at Indianapolis (10/2/22) Fumble Recoveries - 1 vs. Dallas (12/29/22)

### **MORE TITANS DEFENSIVE LINEMEN**

### 90 - DL NAQUAN JONES

#### 6-3, 313, 3rd Year, Michigan State

- > Naquan Jones was signed by the Titans as an undrafted free agent on May 14, 2021.
- In 2022, he appeared in 11 games with one start and totaled 16 tackles, a sack, three quarterback pressures and two stops for loss.
- In 2021, he appeared in 13 games as a rookie and registered five starts. He totaled 29 tackles, 2.5 sacks, four quarterback pressures, four tackles for



- A native of Evanston, III., he appeared in 46 games with five starts on the defensive line over four seasons at Michigan State (2017-20) and totaled 78 tackles, 12.5 tackles for loss, three sacks, three passes defensed, one forced fumble and one fumble recovery over his career
- ➤ As a senior (2020), Jones saw action in all seven games and made four starts. He recorded 24 tackles, a career-high five stops for loss, one pass defensed and one fumble recovery.



#### 6-1, 305, 5th Year, Oregon State

- Kyle Peko (last name pronounced "PECK-oh") rejoined the Titans as a free agent on August 14, 2023.
- > Prior to rejoining the Titans in 2023, Peko appeared in 29 career NFL games with three starts, totaling two sacks, 34 tackles and one forced fumble.
- Most recently, he played in eight games for the Raiders in 2022 after spending time with the Denver

Broncos (2016-18, 2019-20), Buffalo Bills (2018-19), Indianapolis Colts (2019) and Titans (2021).

- In 2022, he notched 11 tackles in eight games for the Raiders.
- In 2021, Peko appeared in eight games for the Titans, making three starts. He finished the year with 10 tackles and two sacks. He also recorded a half sack in the Titans' postseason game.
- He initially signed with Denver as an undrafted free agent in 2016.
- ➤ In one season at Oregon State, Peko started 12 games and was named Pac-12 All-Conference Honorable Mention. In that season, he was the top tackler among defensive lineman (45), recorded 4.5 tackles for loss, and blocked two kicks.
- A native of La Habra, Calif., he is the cousin of NFL players Domata Peko (Bengals, 2006-20) and Siitupe Peko (Colts, 2001-06).



2023 Regular Season Week 4: Titans vs. Bengals



No.	Name	Ht	Wt	Exp	College
2	Al-Shaair, Azeez	6-2	228	5	Florida Atlantic
45	Campbell, Chance	6-2	232	2	Mississippi
50	Gibbens, Jack	6-3	242	1	Minnesota
57	Gifford, Luke	6-3	243	5	Nebraska
56	Rice, Monty	6-0	233	3	Georgia
	-				_

## #2 • LB AZEEZ AL-SHAAIR

#### 6-2, 228, 5th Year/1st with Titans, Florida Atlantic Click for complete bio

Linebacker Azeez Al-Shaair pronounced "uh-ZEEZ al-SHY-er") is in his fifth NFL season and his first campaign with the Titans in 2023. He was signed as an unrestricted free agent on March 20, 2023.

Prior to joining the Titans, Al-Shaair played 56 games with 31 starts in four seasons (2019-22) with

the San Francisco 49ers. He totaled 199 tackles, two sacks, 11 tackles for loss, two interceptions, seven passes defensed, two forced fumbles and three fumble recoveries.

In 2022, he appeared in 12 games with nine starts. San Francisco boasted the league's top-ranked defense, allowing only 300.6 yards and 16.2 points per game, both of which led the NFL.

In 2021, he set career marks with 13 starts, 103 tackles, two fumble recoveries and two sacks. He matched career highs with one interception and one forced fumble.

The Tampa, Fla., native entered the NFL in 2019 as undrafted college free agent from Florida Atlantic. During college, he was a four-year starter and recorded 397 tackles, 32.5 tackles for loss, 7.5 sacks, two forced fumbles and one interception. He earned all-conference honors following his junior season.

#### 2023 Game Notes:

- > At New Orleans (9/10), started and was credited with six tackles in his
- > Against the Los Angeles Chargers (9/17), tied for second place on the defense with eight tackles.
- > At Cleveland (9/24), tied for third on the defense with nine total tackles, including a sack and two tackles for loss. In the first quarter, he recorded his first sack of the season, dropping Deshaun Watson for a two-yard loss. It was his third career sack.



## TennesseeTitans.com/Media

Al-Sha	aair's Ca	reer	<u>Regu</u>	<u>lar Seas</u>	on Sta	tistics
Year	Team	GP	GS	Tackle	Sack	QBP

Year	Team	GP	GS	<u>Tackle</u>	Sack	QBP	TFL	Int	PD	FF	<u>FR</u>
2019	SF	15	4	11	0.0	0	0	0	0	0	0
2020	SF	16	5	34	0.0	1	1	1	2	1	0
2021	SF	13	13	102	2.0	5	9	1	5	1	2
2022	SF	12	9	44	0.0	3	1	0	0	0	1
2023	Ten	3	3	23	1.0	2	2	0	0	0	0
<b>Totals</b>		59	34	214	3.0	11	13	2	7	2	3

#### Al-Shaair's Career Postseason Statistics:

Year	Team	GP	GS	Tackle	Sack	QBP	TFL	Int	PD	FF	FR
2021	SF	3	1	13	0.0	2	0	0	0	0	0
2022	SF	3	3	12	0.0	0	0	0	0	0	0
Totals		6	4	25	0.0	2	0	0	0	0	0

#### Al-Shaair's Regular Season Single-Game Highs:

**Tackles -** 15 at Seattle (12/5/21)

Sacks - 1 (three times, last at Cleveland, 9/24/23)

Tackle For Loss - 3 at Cincinnati (12/12/21)

Interceptions - 1 (Twice, last vs. Minnesota, 11/28/21)

Passes Defensed - 2 at Detroit (9/12/21)

Forced Fumbles - 1 (Twice, last at Seattle, 12/5/21)

Fumble Recoveries - 1 (Three times, last vs. Tampa Bay, 12/11/22)

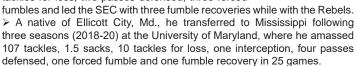
#### Al-Shaair's Playoff Single-Game Highs:

Tackles - 7 vs. Dallas (1/22/23)

## MORE TITANS INSIDE LINEBACKERS

#### 45 - LB CHANCE CAMPBELL 6-2, 232, 2nd Year, Mississippi

- > The Titans selected Chance Campbell in the sixth round (219th overall) of the 2022 NFL Draft.
- In 2022, he spent his entire rookie season on injured reserve.
- In one season at Mississippi (2021), Campbell started all 13 games and led the team with 109 tackles. He added six sacks, 11 quarterback pressures, 12.5 tackles for loss, two passes defensed, three forced



As a junior in 2020, he saw action in five games and made four starts for the Terrapins, leading the squad with 43 tackles. He earned All-Big Ten honorable mention.

#### 2023 Game Notes:

> At Cleveland (9/24), made his NFL debut. He totaled two tackles on defense and one tackle on special teams.

#### 50 - LB JACK GIBBENS 6-3, 242, Rookie, Minnesota

- > Jack Gibbens was originally signed by the Titans as an undrafted free agent on May 13, 2022. He rejoined the team on the practice squad on Sept. 12 after being waived in the final roster cutdown.
- As a rookie in 2022, he appeared in five games with two starts. His totals included 27 tackles, one interception and one special teams tackle.
- > Prior to reaching the NFL, he appeared in 13
- games with 13 starts in one season at Minnesota (2021), totaling 92 tackles, 4.5 tackles for loss, three passes defensed and one forced fumble.
- Transferred to Minnesota after playing four seasons at Abilene Christian (2017-20) where he saw action in 39 games and recorded 257 tackles, 22 tackles for loss, seven sacks, five interceptions, 11 passes defensed, one forced fumble, three fumble recoveries and one blocked kick.
- Gibbens is a native of Bulverde, Texas.

#### 2023 Game Notes:

- > At New Orleans (9/10), started and ranked third on the defense with seven tackles, including a tackle for loss.
- > At Cleveland (9/24), started and posted seven tackles, two quarterback pressures and one special teams tackle.

#### 57 - LB LUKE GIFFORD

2023 Regular Season Week 4: Titans vs. Bengals

#### 6-3, 243, 5th Year/1st with Titans, Nebraska

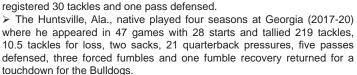
- > Luke Gifford was signed by the Titans as an unrestricted free agent on March 20, 2023.
- > Gifford joined the Titans after playing four years (2019-22) with the Dallas Cowbovs as a standout special teams player. He totaled 40 tackles on defense and 30 special teams stops in 46 games.
- In 2022, he led the Cowboys with 12 special teams tackles and forced a fumble.
- In both 2021 and 2020, he was second on the team in special teams tackles with a combined 12 stops and a blocked punt.
- ➤ He played four seasons at Nebraska (2015-18), appearing in 29 games with 19 starts and totaling 109 tackles, seven sacks, 19 tackles for loss and three interceptions.
- As a senior captain, he tallied 62 tackles, 13 tackles for loss, 5.5 sacks, two interceptions and a forced fumble in 12 games, earning All-Big Ten honorable mention. His 5.5 sacks were the most by a Cornhusker linebacker since 2005
- > He is a native of Lincoln, Neb.

#### 2023 Game Notes:

- > At New Orleans (9/10), saw action on special teams in his Titans debut.
- > At Cleveland (9/24), recorded his first career start, opening the game at outside linebacker. He led the team with two special teams tackles.

#### 56 - LB MONTY RICE 6-0, 233, 2nd Year, Georgia

- > The Titans selected Monty Rice in the third round (92nd overall) of the 2021 NFL Draft.
- ➤ In 2022, Rice played in 13 games with six starts and ranked fourth on the team with 63 tackles. He added three quarterback pressures, four stops for loss, a pass defensed and three special teams stops.
- ➤ In 2021, he appeared in 10 games with four starts before finishing the season on injured reserve. He



- In 2020, Rice was named a finalist for the Butkus Award, which recognizes the nation's best linebacker, after amassing 49 tackles, four tackles for loss, one sack, one pass defensed, two forced fumbles and one fumble recovery returned for a score.
- As a junior in 2019, Rice was Georgia's leading tackler with 89 total stops.
- In 2018, he played in nine games and made five starts. Finished as Georgia's third-leading tackler with 59 stops. Also posted 1.5 tackles for loss, one sack, two quarterback pressures, one pass defensed and one forced fumble.

#### 2023 Game Notes:

At New Orleans (9/10), recorded two stops on special teams.





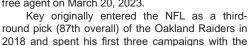


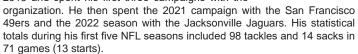
No.	Name	Ht	Wt	Exp	College
51	Gipson, Trevis	6-4	263	4	Tulsa
49	Key, Arden	6-5	240	6	Louisiana State
58	Landry III, Harold	6-2	252	6	Boston College
42	Murphy, Caleb	6-3	254	R	Ferris State
99	Weaver, Rashad	6-4	259	3	Pittsburgh

### #49 • OLB ARDEN KEY

6-5, 240, 6th Year/1st with Titans, Louisiana State Click for complete bio

Outside linebacker Arden Key is in his sixth NFL season and his first campaign with the Titans in 2023. He was signed by the Titans as an unrestricted free agent on March 20, 2023.





In 2022, Key played 17 games with three starts for the Jaguars and totaled 27 tackles, 4.5 sacks, 38 quarterback pressures, five tackles for loss and a fumble recovery. His 38 pressures ranked second for the Jaguars, and over the last five weeks of the season, he posted 25 pressures, which ranked second in the league behind Nick Bosa over that time frame. He was a key figure in helping the Jaguars win the AFC South and advance to the divisional round of the playoffs.

In 2021, Key notched a career-best 6.5 sacks to go along with 22 tackles and 25 quarterback pressures in his lone season with the 49ers.

During a three-year career at Louisiana State University, Key totaled 21 sacks and 26.5 tackles for loss. As a sophomore, he earned all-conference honors, while setting the school record for sacks in a season (12.0).

He is a native of Atlanta, Ga.

#### 2023 Game Notes:

- > At New Orleans (9/10), made his Titans debut and tied for the team lead with 1.5 sacks. He also led the team with a career-high 11 quarterback pressures, the most by any NFL player in Week 1 through Sunday, Sept. 10. He tied his career high in sacks, equaling his previous high of 1.5 sacks against Dallas as a member of the Jacksonville Jaguars on Dec. 18, 2022. In the second quarter, he tallied his first sack of the season, dropping Derek Carr for a six-yard loss. Later in the second quarter he shared a seven-yard sack with Denico Autry later in the second quarter. His totals also included four total tackles, which tied his career high, and one pass defensed.
- Against the Los Angeles Chargers (9/17), tied for the team lead with four quarterback pressures.
- > At Cleveland (9/24), tallied three tackles and three quarterback pressures.

#### Key's Career Regular Season Statistics:

Year	Team	GP	GS	Tackle	Sack	QBP	TFL	Int	PD	FF	<u>FR</u>
2018	Oak	16	10	30	1.0	13	4	0	0	0	0
2019	Oak	7	0	4	2.0	14	2	0	0	0	0
2020	LV	14	0	15	0.0	28	2	0	2	0	0
2021	SF	17	0	22	6.5	25	5	0	1	0	0
2022	Jax	17	3	27	4.5	38	5	0	2	0	1
2023	Ten	3	1	7	1.5	18	1	0	1	0	0
NFL T	otals	74		105	15.5	136	19	0	6	0	1

#### Key's Career Postseason Statistics:

Year	Team	GP	GS	Tackle	Sack	QBP	TFL	Int	PD	FF	<u>FR</u>
2021	SF	3	0	2	0.0	3	0	0	0	0	0
2022	Jax	2	0	2	0.0	2	0	0	1	0	0
Playof	ff Totals	5	0	4	0.0	5	0	0	1	0	0

#### Key's Regular Season Single-Game Highs:

Tackles - 4 (Four times, last at New Orleans, 9/10/23)

Sacks - 1.5 (Two times, last at New Orleans, 9/10/23) Quarterback Pressures - 11 at New Orleans (9/10/23)

Fumble Recovery - 1 at Tennessee 12/11/22)

Passes Defensed - 1 (Six times, last at New Orleans, 9/10/23)

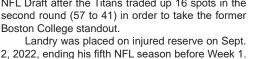
#### Key's Playoff Single-Game Highs:

Tackles - 1 (Four times, last at Kansas City, 1/21/23) Passes Defensed - 1 vs. L.A. Chargers (1/14/23)

### **#58 • OLB HAROLD LANDRY III**

6-2, 252, 6th Year, Boston College Click for complete bio

Outside linebacker Harold Landry III is in his sixth NFL season in 2023. He was selected by the Titans in the second round (41st overall) of the 2018 NFL Draft after the Titans traded up 16 spots in the second round (57 to 41) in order to take the former Boston College standout.



From the start of his rookie campaign through 2021, Landry's 31 total sacks led the Titans. Other than Jevon Kearse (37), Landry produced the highest sack total by a Titans/Oilers player in his first four NFL seasons since individual sacks became an official NFL statistic in 1982.

From 2018 to 2021, Landry joined Pittsburgh's Cameron Heyward as the NFL's only players to be credited with at least 250 tackles (press box statistics), 30 sacks and two interceptions.

In 2021, Landry was named to his first Pro Bowl after starting all 17 games. He registered his third consecutive season to start every contest, extending his streaks to 64 consecutive games played and 52 consecutive starts. At the conclusion of 2021, his starting streak was the sixth-longest active streak in the NFL among all defensive players.

Landry's 12 sacks in 2021 led the Titans, ranked 10th in the NFL and established a career high. He became the first Titans player to record double-digit sacks in a season since Brian Orakpo (10.5) in 2016 and the first Titans player with 12 sacks in a season since Jason Babin (12.5) in 2010. Landry tied for second on the squad with 75 tackles, ranked second with a career-high 49 quarterback pressures, led the team with 14 tackles for loss, and added a forced fumble. He joined Micah Parsons, Aaron Donald and Heyward as the only NFL players in 2021 to post at least 75 tackles and 10 sacks.

Then, in the team's 2021 divisional playoff contest, he recorded 1.5 sacks. He improved his postseason career total to 4.5 sacks, becoming the organization's first player with at least four career postseason sacks since individual sacks became an official statistic in 1982.

In 2020, Landry recorded 16 starts for the second consecutive season. He led the team with 5.5 sacks, a then-career-high 32 quarterback pressures and a then-career-high 10 tackles for loss. He totaled 69 tackles and added one interception and a career-high five passes defensed. In one playoff contest, he led the team with 10 tackles and two sacks.

Landry started all 16 games in 2019 and led the Titans with nine sacks. His 28 quarterback pressures ranked second, and he added 81 tackles, four tackles for loss, one pass defensed, one forced fumble and two fumble recoveries. He also started all three postseason games and registered a sack and a team-high eight quarterback pressures.

As a rookie in 2018, he played in 15 games with three starts. His 4.5 sacks tied for third place on the team, and he also tied for second on the defense with 18 quarterback pressures.

In 46 career games playing defensive end for Boston College, Landry totaled 160 tackles, 26 sacks, 47.5 tackles for loss, seven passes defensed, 10 forced fumbles, one fumble recovery and one interception. His 26 career sacks were exceeded in school history by only Mathias Kiwanuka (37.5 from 2002-05).

As a senior in 2017, Landry played and started eight games before a season-ending ankle injury ended his year. He finished second on the team



with five sacks and totaled 38 tackles, 8.5 tackles for loss and two passes defensed.

In 2016, Landry set the school's single-season record with 16.5 sacks, which led the nation. He added seven forced fumbles, which also led the country, while his 22 tackles for loss ranked fifth nationally and ranked second all-time for the Eagles. His numerous honors included Walter Camp second-team All-America, AP second-team All-America and second-team All-ACC by the Atlantic Coast Sports Media Association and the league's

He is a native of Spring Lake, N.C.

#### 2023 Game Notes:

- > At New Orleans (9/10), made his first appearance in the regular season since 2021 and recorded one tackle and four quarterback pressures. He missed the entire 2022 campaign due to injury.
- > Against the Los Angeles Chargers (9/17), posted three tackles, including a sack. In the final minute of the fourth quarter, he dropped Justin Herbert for an eight-yard sack on third down. It forced the Chargers to attempt a game-tying field goal to extend the game to overtime, when the Titans would win the game. Landry notched his 32nd career sack and his first sack since missing the 2022 campaign due to injury. He added three quarterback pressures against the Chargers.
- > At Cleveland (9/24), registered two tackles.

#### Landry's Career Regular Season Statistics:

Year	GP	GS	Tackle	Sack	QBP	TFL	Int	PD	FF	FR
2018	15	3	46	4.5	18	2	0	2	1	0
2019	16	16	81	9.0	28	4	1	1	1	2
2020	16	16	69	5.5	29	10	1	5	0	0
2021	17	17	75	12.0	49	14	0	0	1	0
2022	0	0		I	njured	Reserv	/e			
2023	3	2	6	1.0	7	1	0	0	0	0
Totals	67	54	277	32.0	134	31	2	8	3	2

#### Landry's Career Postseason Statistics:

Year	GP	GS	Tackle	Sack	QBP	TFL	Int	PD	FF	FR
2019	3	3	8	1.0	8	1	0	1	0	0
2020	1	1	10	2.0	4	1	0	0	0	0
2021	1	1	6	1.5	5	1	0	0	0	0
Totals	5	5	24	4.5	17	3	0	1	0	0

#### Landry's Regular Season Single-Game Highs:

Tackles - 8 (Three times, last vs. Buffalo, 10/18/21)

Sacks - 2 (Three times, last vs. Buffalo, 10/18/21)

Quarterback Pressures - 9 at N.Y. Giants (12/16/18)

Interceptions - 1 (Twice, last vs. Jacksonville, 9/20/20)

Forced Fumbles - 1 (Three times, last at Indianapolis, 10/31/21)

Fumble Recovery - 1 (Twice, last vs. Tampa Bay, 10/27/19)

### Landry's Playoff Single-Game Highs:

Tackles - 10 vs. Baltimore (1/10/21) **Sacks -** 2 vs. Baltimore (1/10/21)

Quarterback Pressures - 5 vs. Cincinnati (1/22/22)

## 2021 NFL SACK LEADERS

With a career-high 12 sacks in 2021, Titans outside linebacker Harold Landry III ranked fifth in the AFC and 10th in the NFL.

In the franchise's "Titans era" (1999-present), his 12 sacks tied for the fourth-highest single-season total and were the most since Jason Babin produced 12.5 sacks in 2010.

#### Most sacks in 2021:

Play	yer	Team	Sacks
1.	T.J. Watt	Pittsburgh Steelers	22.5
2.	Robert Quinn	Chicago Bears	18.5
3.	Myles Garrett	Cleveland Browns	16.0
4.	Nick Bosa	San Francisco 49ers	15.5
5.	Trey Hendrickson	Cincinnati Bengals	14.0
6.	Micah Parsons	Dallas Cowboys	13.0
7.	Cameron Jordan	New Orleans Saints	12.5
	Matt Judon	New England Patriots	12.5
	Aaron Donald	Los Angeles Rams	12.5
10.	Harold Landry III	Tennessee Titans	12.0



## FRANCHISE SACK LEADERS

In his sixth NFL season, Harold Landry III ranks in the top 12 in franchise history in career sacks. In the franchise's "Titans era" (1999present), his sack total ranks behind only Jevon Kearse (52), Jurrell Casey (51), Derrick Morgan (44.5) and Kyle Vanden Bosch (38.5).

#### Franchise career sack leaders\*:

Pla	yer	Seasons	Sacks
1.	Elvin Bethea	1968–1983	105.0
2.	Ray Childress	1985–1995	75.5
3.	Jesse Baker	1979–1987	66.0
4.	William Fuller	1986–1993	59.0
5.	Sean Jones	1988–1993	57.5
6.	Jevon Kearse	1999–2003, 2008–2009	52.0
7.	Jurrell Casey	2011–2019	51.0
8.	Robert Brazile	1975–1984	48.0
9.	Ted Washington	1973–1982	45.0
10.	Derrick Morgan	2010-2018	44.5
11.	Kyle Vanden Bosch	2005–2009	38.5
12.	Harold Landry III	2018-2023	32.0
13.	Curley Culp	1974–1980	31.0

<sup>\*</sup> Individual sacks did not become an official NFL statistic until 1982.

### SACKS IN FIRST FOUR SEASONS

From the start of his rookie season in 2018 through 2021, Harold Landry III's 31 total sacks led the Titans. Other than Jevon Kearse (37.0 sacks from 1999 through 2001), Landry produced the highest sack total by a Titans/Oilers player in his first four NFL seasons since individual sacks became an official NFL statistic in 1982.

Most sacks for the Titans/Oilers in a player's first three NFL seasons, 1982-2020:

Pla	yer	Seasons	Sacks
1.	Jevon Kearse	1999-2002	37.0
2.	Harold Landry III	2018-2021	31.0
3.	Ray Childress	1985-1988	23.0
4.	Kenny Holmes	1997-2000	22.5
5.	Jurrell Casey	2011-2014	21.0
6.	Travis LaBoy	2004-2007	19.5
7.	Derrick Morgan	2010-2013	16.5
8.	Gary Walker	1995-1998	16.0
9.	(two tied)		15.5

## CONSECUTIVE GAMES WITH A HALF SACK

When Harold Landry III registered a sack against the New Orleans Saints on Nov. 14, he joined **Jevon Kearse** as the only Titans/Oilers players since individual sacks became an official NFL statistic in 1982 to produce at least a half sack in eight consecutive games. Kearse had a half sack or more in each of the final 10 games of his 1999 NFL Defensive Rookie of the Year campaign and in the first two games of his second season.

In 2019, Landry recorded five consecutive games with at least a half sack.

Most consecutive games with at least a half sack for the Titans/Oilers (1982-present):

			Consecutive
Pla	yer	Dates	Games
1.	Jevon Kearse	Oct. 31, 1999-Sept. 10, 2000	12
2.	Harold Landry III	Sept. 26, 2021-Nov. 14, 2021	8
3.	Sean Jones	Nov. 4, 1990-Dec. 23, 1990	7
	Kevin Carter	Dec. 16, 2002-Sept. 28, 2003	7
5.	Jevon Kearse	Sept. 28, 2003-Nov. 9, 2003	6
	William Fuller	Sept. 8, 1991-Oct. 20, 1991	6
7.	Harold Landry III	Oct. 27, 2019-Dec. 1, 2019	5
	Brian Orakpo	Sept. 18, 2016-Oct. 16, 2016	5
	Sean Jones	Nov. 1, 1992–Nov. 26, 1992	5
	Lee Williams	Sept. 13, 1992-Oct. 18, 1992	5

## #99 • OLB RASHAD WEAVER

6-4, 259, 3rd Year, Pittsburgh Click for complete bio

Outside linebacker Rashad Weaver is in his third NFL season in 2023. He was selected by the Titans in the fourth round (135th overall) of the 2021 NFL Draft.

In 2022, he appeared in 16 games with four starts. His 5.5 sacks ranked fourth on the team, while his 39 quarterback pressures ranked third. His

totals also included 27 tackles, seven tackles for loss, six passes defensed, two forced fumbles and one fumble recovery.

As a rookie in 2021, Weaver totaled two tackles in two games before being placed on injured reserve on Sept. 28.

In four seasons at the University of Pittsburgh (2017-20), Weaver appeared in 35 games with 28 starts. He tallied 110 tackles, 34.5 tackles for loss, 17.0 sacks, nine passes defensed, 28 quarterback pressures, five forced fumbles and four fumble recoveries.

As a senior in 2020, he started nine games and totaled 35 tackles, 14.5 tackles for loss, 7.5 sacks, 12 quarterback pressures, two passes defensed, three forced fumbles and one fumble recovery. Weaver was also Awarded first team All-ACC honors and was a semifinalist for the Bednarik Award.

He is a native of Fort Lauderdale, Fla.

## Weaver's Career Regular Season Statistics:

Year	GP	GS	Tackle	Sack	QBP	TFL	Int	PD	FF	<u>FR</u>
2021	2	0	2	0.0	0	0	0	0	0	0
2022	16	4	27	5.5	39	7	0	6	2	1
2023	3	0	3	0.0	1	0	0	0	0	0
Totals	21	4	32	5.5	40	7	0	6	2	1

#### Weaver's Regular Season Single-Game Highs:

Tackles - 4 vs. N.Y. Giants (9/11/22) Sacks - 2 vs. N.Y. Giants (9/11/22)

Tackles for Loss - 2 vs. N.Y. Giants (9/11/22)

Forced Fumbles - 1 (Twice, last vs. Denver 11/13/22)

Fumble Recoveries - 1 at Jacksonville (1/7/23) Passes Defensed - 2 vs. Jacksonville (12/11/22)

## MORE TITANS OUTSIDE LINEBACKERS

#### 51 - OLB TREVIS GIPSON

#### 6-4, 263, 4th Year/1st with Titans, Tulsa

Trevis Gipson was signed by the Titans as a free agent on Aug. 31, 2023.

- > Prior to joining the Titans, he played in 40 games with 19 starts in three seasons with the Chicago Bears (2020-22), totaling 72 tackles, 11 tackles for loss, five passes defensed and 10 sacks.
- In 2022, he played in 17 games with 10 starts for the Bears. He totaled 31 tackles, four tackles for loss, 11 quarterback hits and three sacks.
- In 2021, he recorded a career-high seven sacks, along with 37 tackles, five forced fumbles, and one fumble recovery.
- > Gipson was selected by Chicago in the fifth round (155th overall) of the 2020 NFL Draft after four collegiate seasons at Tulsa.
- At Tulsa, Gipson finished with 114 tackles, 25.5 tackles for loss, eight forced fumbles and 13 sacks in 49 games and 24 starts. He was a four-year letterwinner and two-year starter for the Golden Hurricane.
- He is a native of Cedar Hill, Texas.

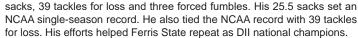
#### 2023 Game Notes:

> At New Orleans (9/10), played in his first game as a member of the Titans.

#### **42 - OLB CALEB MURPHY**

#### 6-3, 254, Rookie, Ferris State

- Caleb Murphy was signed by the Titans as a rookie free agent on May 12, 2023.
- > Murphy played in 29 games over three seasons at Ferris State (2020-22), where he totaled 156 tackles, 40 sacks, 60.5 tackles for loss and eight forced fumbles.
- > As a senior in 2022, he started in 15 games at Ferris State and accumulated 93 tackles, 25.5



- Murphy became the first DII player ever to win the Ted Hendricks Award, given to the nation's top defensive end. He also was named GLIAC Player of the Year; won the Gene Upshaw Award, given to the best DII lineman; and won the Cliff Harris award as the nation's small college defensive player of the year.
- As a junior in 2021, he recorded 63 tackles, 14.5 sacks, 21.5 tackles for loss, five forced fumbles and one interception en route to being named the GLIAC Defensive Lineman of the Year and helping his team win the DII
- In 2019, he transferred to Ferris State from Grand Valley State, where he played in eight games and recorded 13 tackles and one sack.
- He is a native of Dowagiac, Mich.









## **TITANS CORNERBACKS**

Name	Ht	Wt	Exp	College
Avery, Tre	5-11	181	2	Rutgers
Farley, Caleb *	6-2	197	3	Virginia Tech
Fulton, Kristian	5-11	197	4	Louisiana State
Kendall, Anthony	5-10	177	R	Baldwin Wallace
McCreary, Roger	5-11	190	2	Auburn
Murphy-Bunting, Sean	6-0	195	5	Central Michigan
Vildor, Kindle	5-11	189	4	Georgia Southern
	Avery, Tre Farley, Caleb * Fulton, Kristian Kendall, Anthony McCreary, Roger Murphy-Bunting, Sean	Avery, Tre       5-11         Farley, Caleb *       6-2         Fulton, Kristian       5-11         Kendall, Anthony       5-10         McCreary, Roger       5-11         Murphy-Bunting, Sean       6-0	Avery, Tre       5-11       181         Farley, Caleb *       6-2       197         Fulton, Kristian       5-11       197         Kendall, Anthony       5-10       177         McCreary, Roger       5-11       190         Murphy-Bunting, Sean       6-0       195	Avery, Tre       5-11       181       2         Farley, Caleb *       6-2       197       3         Fulton, Kristian       5-11       197       4         Kendall, Anthony       5-10       177       R         McCreary, Roger       5-11       190       2         Murphy-Bunting, Sean       6-0       195       5

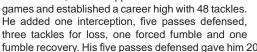
Reserve/PUP

## **#26 • CB KRISTIAN FULTON**

5-11, 197, 4th Year, Louisiana State Click for complete bio

Cornerback Kristian Fulton is in his fourth NFL season in 2023. He was selected by the Titans in the second round (61st overall) of the 2020 NFL Draft.

In 2022, Fulton appeared and started in 11



fumble recovery. His five passes defensed gave him 20 for his career, which ranked second on the team from 2020 to 2022 behind only Kevin Byard

In 2021, Fulton became a mainstay in the Titans lineup, starting all 13 games in which he played. He contributed two interceptions and tied for 11th in the NFL with a team-high 14 passes defensed. Among all players in their first two NFL seasons, his 14 passes defensed in 2021 tied for the league's fourth-highest total. He also contributed 40 tackles during the regular season and added six stops in the team's divisional playoff contest.

In 2020, Fulton appeared in six games with two starts as a rookie. He totaled 16 tackles, one interception, one pass defensed, one sack, one quarterback pressure and one tackle for loss. He also played in one postseason contest.

Prior to entering the NFL, the New Orleans, La., native was a twoyear starter at Louisiana State. He appeared in 28 games with 25 starts and finished his career with 65 tackles, 25 passes defensed and two interceptions.

As a senior in 2019, he started all 15 games and posted 38 tackles, one tackle for loss, 15 passes defensed and one interception. He was recognized with second-team All-SEC honors from the Associated Press. In his final collegiate game, Fulton helped LSU secure a National Championship victory over Clemson with a career-high six tackles and one pass defensed.

#### 2023 Game Notes:

- > At New Orleans (9/10), registered two tackles.
- > Against the Los Angeles Chargers (9/17), he was inactive due to
- > At Cleveland (9/24), established a career high and tied for third on the defense with nine total tackles, including a tackle for loss.

#### Fulton's Career Regular Season Statistics:

Year	GP	GS	Tackle	Sack	QBP	TFL	Int	PD	FF	FR
2020	6	2	16	1.0	1	1	1	1	0	0
2021	13	13	40	0.0	0	0	2	14	0	0
2022	11	11	48	0.0	0	3	1	5	1	1
2023	2	2	11	0.0	0	1	0	0	0	0
Totals	32	28	115	1.0	1	5	4	20	1	1

#### Fulton's Career Postseason Statistics:

Year	GP	GS	Tackle	Sack	QBP	TFL	Int	PD	FF	FR
2020	1	0	0	0.0	0	0	0	0	0	0
2021	1	1	6	0.0	0	0	0	0	0	0
Totals	2	1	6	0.0	0	0	0	0	0	0

Page 78

#### Fulton's Regular Season Single-Game Highs:

Tackles - 9 at Cleveland (9/24/23)

**Sacks -** 1 at Minnesota (9/27/20)

Interceptions - 1 (Four times, last at Houston, 10/30/22)

Fumble Recoveries - 1 at Indianapolis (10/2/22)

#### Fulton's Playoff Single-Game Highs:

Tackles - 6 vs. Cincinnati (1/22/22)

### **MOST PASSES DEFENSED IN 2021**

In his second NFL season, cornerback Kristian Fulton tied for 11th place in the NFL and led the Titans defense with 14 passes defensed. Among all players in their first two NFL seasons in 2021, he tied for the fourth-highest total behind only Trevon Diggs (21), A.J. Terrell (16) and Bryce Hall (16).

#### Most passes defensed in 2021:

Play	/er	Team F	Passes Defensed
1.	J.C. Jackson	New England Patriots	23
2.	Trevon Diggs *	Dallas Cowboys	21
3.	Marshon Lattimore	New Orleans Saints	19
4.	James Bradberry	New York Giants	17
	Anthony Brown	Dallas Cowboys	17
6.	Jalen Ramsey	Los Angeles Rams	16
	Kendall Fuller	Washington Football Tea	am 16
	A.J. Terrell *	Atlanta Falcons	16
	Bryce Hall *	New York Jets	16
	Xavien Howard	Miami Dolphins	16
11.	Kristian Fulton *	Tennessee Titans	14
	Chidobe Awuzie	Cincinnati Bengals	14
	Pat Surtain II *	Denver Broncos	14
	Eric Stokes *	Green Bay Packers	14

<sup>\*</sup> Rookie, first-year or second-year player in 2021

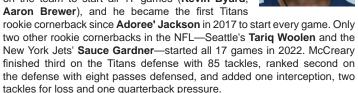


## **#21 • CB ROGER McCREARY**

5-11, 190, 2nd Year, Auburn Click for complete bio

Cornerback Roger McCreary is in his second NFL season in 2023. He was selected by the Titans in the second round (35th overall) of the 2022 NFL

As a rookie, McCreary was one of three players on the team to start all 17 games (Kevin Byard,



During four seasons at Auburn (2018-21), McCreary appeared in 43 games with 23 starts and posted 135 tackles, five interceptions, 35 passes defensed, 10 stops for loss, a forced fumble and two fumble recoveries.

As a senior in 2021, McCreary started 12 games at cornerback for the Tigers and collected a career-best 49 tackles, an interception, a sack, two stops for loss and a team-best 16 passes defensed. He was a first-team All-America selection by The Athletic, Associated Press, ESPN and Reese's Senior Bowl.

As a junior in 2020, he established career highs with three interceptions and seven tackles for loss.

McCreary is a native of Mobile, Ala.

#### 2023 Game Notes:

- > Against the Los Angeles Chargers (9/17), posted six tackles, including a tackle for loss.
- > At Cleveland (9/24), finished second on the defense with 10 tackles, including a sack. He notched his first career sack by dropping Deshaun Watson for an eight-yard loss in the third quarter. He also totaled two quarterback pressures.

McCreary's Career Regular Season Statistics:

Year	GP	GS	Tackle	Sack	QBP	TFL	Int	PD	FF	<u>FR</u>
2022	17	17	85	0.0	1	2	1	8	0	0
2023	3	1	16	1.0	2	2	0	0	0	0
Totals	20	18	101	1.0	3	4	1	8	0	0

### McCreary's Regular Season Single-Game Highs:

**Tackles - 11 at Buffalo (9/19/22)** 

Interceptions - 1 at Kansas City (11/6/22)

Tackles for Loss - 1 at Indianapolis (10/2/22)

Passes Defensed - 2 at L.A. Chargers (12/18/22)

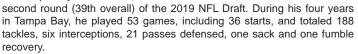


## **#0 • CB SEAN MURPHY-BUNTING**

6-0, 195, 5th Year/1st with Titans, Central Michigan Click for complete bio

Cornerback Sean Murphy-Bunting is in his fifth NFL season and his first campaign with the Titans in 2023. He was signed by the Titans as an unrestricted free agent on March 21, 2023.

Murphy-Bunting joined the Titans spending his first four NFL seasons (2019-22) with the Tampa Bay Buccaneers, who selected him in the



In 2022, he accounted for 31 tackles, two interceptions and seven passes defensed for a unit that ranked ninth in yards allowed, ninth in pass yards allowed and sixth in third-down defense.

He also appeared in six playoff games with the Buccaneers, including a win in Super Bowl LV. During the Buccaneers' championship run, he tallied three postseason interceptions—one in each of his first three playoff

The Macomb, Mich., native played three seasons at Central Michigan University. Over his collegiate career, he tallied 104 tackles, seven interceptions, 15 passes defensed, four forced fumbles and a fumble recovery. During his junior season (2018), he earned all-conference honors and was named the Chippewas' Defensive Player of the Year.

#### 2023 Game Notes:

- > At New Orleans (9/10), posted six tackles and a forced fumble in his Titans debut. He was credited with a forced fumble on a carry by Jamaal Williams in the fourth quarter, but Williams recovered the ball.
- Against the Los Angeles Chargers (9/17), led the team and set a new career high with three passes defensed. He added five tackles.
- > At Cleveland (9/24), totaled six tackles, one forced fumble and one fumble recovery. In the first quarter, he forced wide receiver Elijah Moore to fumble and then recovered the ball to give the Titans possession at Cleveland's 17-yard line. The takeaway resulted in a field goal. He tallied his sixth career forced fumble (second of 2023) and his second career fumble recovery (first of 2023).

Murphy-Bunting's Career Regular Season Statistics:

Year	Team	GP	GS	Tackle	Sack	QBP	TFL	Int	PD	FF	FR
2019	TB	16	10	43	1.0	1	1	3	8	1	0
2020	TB	16	13	66	0.0	5	3	1	3	1	1
2021	TB	9	8	42	0.0	0	1	0	3	1	0
2022	TB	12	5	27	0.0	1	1	2	7	1	0
2023	Ten	3	3	17	0.0	0	0	0	3	2	1
NFI T	ntals	56	39	195	1.0	7	6	6	24	6	2

Murphy-Bunting's Career Postseason Statistics:

Year	Team	GP	GS	Tackle	Sack	QBP	TFL	Int	PD	FF	FR
2020	TB	4	4	19	0.0	0	1	3	5	0	0
2021	TB	1	0	4	0.0	0	0	0	0	0	1
2022	TB	1	1	6	0.0	0	0	0	0	0	0
Playof	f Totals	6	5	29	0.0	0	1	3	5	0	1

#### Murphy-Bunting's Regular Season Single-Game Highs:

Tackles - 10 vs. L.A. Rams (11/23/20)

Interceptions - 1 (Six times, last vs. Carolina, 1/1/23)

Passes Defensed - 3 vs. L.A. Chargers (9/17/23)

Quarterback Pressures - 2 at Las Vegas (10/25/20)

Forced Fumble - 1 (Five times, last at Cleveland, 9/24/23) Fumble Recovery - 1 (Twice, last at Cleveland, 9/24/23)

## Murphy-Bunting's Playoff Single-Game Highs:

Tackles - 6 (Three times, last vs. Dallas, 1/16/23)

Interceptions - 1 (Three times, last at Green Bay, 1/24/21)

Passes Defensed - 2 at New Orleans (1/17/21)



# 23 - CB TRE AVERY

5-11, 181, 2nd Year, Rutgers

- > Tre Avery was signed by the Titans as a rookie free agent on May 13, 2022.
- In 2022, Avery appeared in 14 games with three starts as a rookie. He led the team with nine passes defensed, a total that ranked sixth in the NFL among all rookies. He also contributed 23 tackles, one tackle for loss, six special teams tackles and one fumble recovery on coverage units.



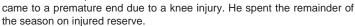
- ▶ In four seasons at Rutgers (2018-21), Avery appeared in 35 games with 22 starts. He totaled 92 career tackles, 4.5 tackles for loss, one sack, four interceptions, 17 passes defensed and one forced fumble. He added eight kick returns for 169 yards.
- ➤ As a senior in 2021, he appeared in 12 games with nine starts and tallied a career-high-tying 37 tackles to go along with 1.5 tackles for loss, one interception and six passes defensed.
- ➤ As a junior in 2020, he started all nine games and recorded career-bests with 37 tackles, two tackles for loss and a team-high-tying eight passes defensed. He also had an interception and was named third-team All-Big Ten by the league's coaches and media.
- > Transferred to Rutgers in 2017 from Toledo, where he did not appear
- He is a native of Baltimore, Md.

#### 2023 Game Notes:

> Against the Los Angeles Chargers (9/17), tied for second place on the team with a career-high eight tackles, including a tackle for loss. He added a pass defensed.

#### 3 - CB CALEB FARLEY 6-2, 197, 3rd Year, Virginia Tech

- > Caleb Farley was selected by the Titans in the first round (22nd overall) of the 2021 NFL Draft.
- ➤ In 2022, Farley appeared in nine games with one start before landing on injured reserve to conclude the campaign. He totaled 10 tackles.
- > Farley appeared in three games with one start during his rookie season. He finished with four tackles and one pass defensed before his season



- Farley played two seasons at Virginia Tech, appearing in 24 games with 23 starts. His career totals included six interceptions, 25 passes defensed, 56 tackles, one sack, two quarterback hits and seven kickoff returns for 152 yards (21.7 avg.).
- In 2019, he started all 11 games in which he appeared for the Hokies and was named first team All-ACC after leading the conference with 16 passes defensed. His four interceptions tied for second place in the conference. He also totaled 20 tackles and a quarterback hit.
- > Farley redshirted as a wide receiver in 2017 and then began playing cornerback for the first time in his redshirt freshman campaign in 2018. He continued playing for the Hokies in 2019 and then opted out of the 2020 campaign due to COVID-19 concerns.
- He is a native of Maiden, N.C.

#### 2023 Game Notes:

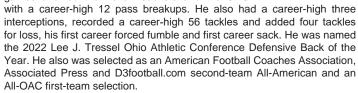
He was placed on reserve/physically unable to perform on Aug. 29, 2023.

## MORE TITANS CORNERBACKS

2023 Regular Season Week 4: Titans vs. Bengals

#### **40 - CB ANTHONY KENDALL** 5-10, 177, Rookie, Baldwin Wallace

- > Anthony Kendall was signed by the Titans as a rookie free agent on May 12, 2023.
- > In five seasons at Baldwin Wallace University (2018-22), he appeared in 31 games and recorded 127 tackles, 20 pass breakups, six interceptions, one forced fumble and one sack.
- As a graduate in 2022, Kendall started in 10 games and led the Yellow Jackets and the OAC



- > As a senior in 2021, he appeared in seven games and recorded 11 tackles, two tackles for loss and one pass breakup.
- > He is a native of Port Richey, Fla.

#### 2023 Game Notes:

> At New Orleans (9/10), led the team with three total special teams tackles in his NFL debut.

#### 20 - CB KINDLE VILDOR 5-11, 189, 4th Year/1st with Titans, Georgia Southern

- > Kindle Vildor was claimed by the Titans off waivers from the Chicago Bears on Aug. 31, 2023.
- > Prior to joining the Titans, Vildor played in 44 games with 22 starts for the Chicago Bears, who selected him in the fifth round (163rd overall) of the 2020 NFL Draft. His totals with Chicago included 67 tackles, 10 passes defensed and one sack.
- In 2022, he played in 11 games with nine starts for the Bears, totaling 34 tackles and one interception.
- In 2021, he recorded career highs with 17 games played, 12 starts, 45 tackles and one sack.
- > He recorded seven tackles in Chicago's wild-card playoff game against the Saints during the 2019 postseason.
- The College Park, Ga., native attended Georgia Southern, where he appeared in 39 games and totaled nine interceptions, nine tackles for loss and 25 passes defensed. He was named first-team All Sun Belt Conference in 2018 and 2019.

#### 2023 Game Notes:

> At New Orleans (9/10), registered one tackle in his Titans debut.



## **TITANS SAFETIES**

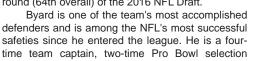
No.	Name	Ht	Wt	Exp	College
44	Brown, Mike	6-1	215	1	Miami (Ohio)
31	Byard, Kevin	5-11	212	8	Middle Tennessee State
37	Hooker, Amani	5-11	210	5	Iowa
39	Jackson, Matthew	6-1	209	R	Eastern Kentucky
24	Molden, Elijah	5-10	192	3	Washington

## #31 • S KEVIN BYARD

5-11, 212, 8th Year, Middle Tennessee State Click for complete bio

Safety Kevin Byard is in his eighth NFL season in 2023. He was selected by the Titans in the third round (64th overall) of the 2016 NFL Draft.

Byard is one of the team's most accomplished defenders and is among the NFL's most successful safeties since he entered the league. He is a four-



and a two-time Associated Press first-team All-Pro. During his seven-year career, he has been a part of six winning seasons and four playoff berths.

With 27 career interceptions at the end of the 2022 season, Byard tied for the fourth-highest total in franchise history and the most for the franchise in its "Titans era," which began in 1999. Only former Oilers Jim Norton (45), Cris Dishman (31) and Fred Glick (30) have totaled more interceptions than Byard, who tied Tony Banfield, W.K. Hicks and Darryll Lewis with 27.

Over a six-year period from 2017 through 2022, Byard's 27 interceptions led all NFL safeties. The only player with more interceptions in that time was Miami Dolphins cornerback Xavien Howard, who had 28.

Byard did not miss a game from 2016 through 2022, totaling 114 games in the regular season and seven postseason games. At the conclusion of 2022, his 105 consecutive starts in the regular season was the leading current streak among all Titans players and trailed only New England's Devin McCourty (115) among all NFL defenders.

In 2022, Byard led the Titans with four interceptions and 106 tackles. It was his fifth total season (2017-19, 2021-22) and second consecutive season in which he led the squad in interceptions, and it was his third straight campaign (2020-22) leading the defense in tackles. Prior to 2021, no previous Titans/Oilers player had led the team in both interceptions and tackles in a single season, and Byard accomplished the feat in consecutive seasons from 2021 to 2022.

In 2021, Byard was announced as a starter to his second career Pro Bowl and earned first-team Associated Press All-Pro honors for the second time in his career. He joined Bruce Matthews (1999–2000) and Albert Haynesworth (2007-2008) as the franchise's only players in its Titans era to earn multiple first-team AP All-Pro honors.

Byard led the Titans in 2021 with five interceptions and 88 tackles, becoming the franchise's first player to lead the team in tackles and interceptions in the same season since the team began tracking individual tackle statistics in 1974. It was his second consecutive season to lead the club in tackles and the fourth time in his career he was the interceptions leader. Additionally, his 13 passes defensed ranked second on the team and made up the highest total among NFL safeties. He also was credited with one sack, two quarterback pressures, one tackle for loss, two forced fumbles, one fumble recovery and his first two career touchdowns—one on a fumble return and one on an interception return. He was the first Titans player with two defensive touchdowns in the same season since linebacker Zach Brown in 2012.

In 2020, Byard was a defensive team captain for the second consecutive season and the team's Walter Payton NFL Man of the Year nominee. His 111 tackles led the team and established a career high. Additionally, he registered one interception, seven passes defensed, two quarterback pressures, one tackle for loss and one forced fumble. In one playoff game

he produced five tackles, one pass defensed and a quarterback pressure. Byard's 2019 totals included a team-leading five interceptions, 10

passes defensed, 91 tackles, one quarterback pressure and two tackles for loss. In three postseason games, he added 20 tackles and one interception.

In 2018, Byard finished with a team-leading four interceptions, 10 passes defensed, 96 tackles and two sacks. He also completed a touchdown pass on a memorable fake punt to help defeat the Houston Texans (Sept.

Byard experienced a breakthrough second-year season in 2017. He was named to the Pro Bowl and earned first-team Associated Press All-Pro honors after tying Detroit's Darius Slay for the NFL lead with eight interceptions. He added a pair of fumble recoveries to pace the league with 10 total takeaways.

As a rookie in 2016, Byard played in every game, starting the final seven contests at free safety. His 63 tackles were the most by a Titans rookie safety since Tank Williams' 69 tackles in 2002. He also ranked second on the squad with 10 special teams tackles.

During a four-year career at Middle Tennessee State University, he appeared in 49 games and notched 46 starts at safety while becoming one of the most prolific defenders in school history. He set school records with 19 career interceptions, 377 interception return yards and four interception returns for touchdowns, and he finished sixth in MTSU history with 312 career tackles. In total, he had a hand in 25 turnovers (19 interceptions, five forced fumbles and one fumble recovery) during his career and added 17 career passes defensed and five tackles for loss. He was twice named first-team All-Conference USA.

As a senior in 2015, Byard appeared in 12 games with nine starts as a permanent team captain and was named first-team All-Conference USA for the second consecutive year. He ranked fourth on the team with 66 tackles and led the squad with four interceptions and six additional pass breakups.

The Lithonia, Ga., native set a career high in college with six interceptions as a junior and forced to fumbles the same season.

#### 2023 Game Notes:

- > At New Orleans (9/10), tied for the team lead with eight total tackles.
- > Against the Los Angeles Chargers (9/17), led the team with 12 total tackles. It marked the second consecutive week that he led the team or tied for the team lead in tackles.
- > At Cleveland (9/24), posted two tackles.

#### Byard's Career Regular Season Statistics:

Year	GP	GS	Tackle	Sack	QBP	TFL	Int	PD	FF	<u>FR</u>
2016	16	7	63	1.0	3	5	0	4	0	0
2017	16	16	87	0.0	3	4	8	18	0	2
2018	16	16	96	2.0	4	0	4	10	0	0
2019	16	16	91	0.0	1	2	5	10	0	0
2020	16	16	111	0.0	2	1	1	7	1	0
2021	17	17	88	1.0	2	1	5	13	2	1
2022	17	17	106	0.0	2	0	4	6	0	0
2023	3	3	22	0.0	0	0	0	0	0	0
Totals	117	108	664	4.0	17	13	27	68	3	3

#### Byard's Career Postseason Statistics:

Year	GP	GS	Tackle	Sack	QBP	TFL	Int	PD	FF	FR
2017	2	2	16	0.0	0	0	0	0	0	0
2019	3	3	20	0.0	0	0	1	1	0	0
2020	1	1	5	0.0	1	0	0	1	0	0
2021	1	1	3	0.0	0	0	0	0	0	0
Totals	7	7	44	0.0	1	0	1	2	0	0

#### **Byard's Regular Season Single-Game Highs:**

Tackles - 16 vs. Washington (12/22/18)

Sacks - 1 (Four times, last at New England, 11/28/21)

Tackles For Loss - 2 (Twice, last at Miami, 10/8/17)

Interceptions - 3 at Cleveland (10/22/17)

Passes Defensed - 3 (Twice, last vs. Baltimore, 11/5/17)

Forced Fumbles - 1 (Twice, last vs. Kansas City, 10/24/21) Fumble Recoveries - 1 (Three times, last at Jacksonville, 10/10/21)

Byard's Playoff Single-Game Highs: Tackles - 11 at Baltimore (1/11/20)

Interceptions - 1 at Baltimore (1/11/20)

## FRANCHISE INTERCEPTION LEADERS

Titans safety Kevin Byard is tied with Tony Banfield, W.K. Hicks and **Darryll Lewis** and for fourth place on the franchise's all-time interceptions list. He is in third place among all franchise safeties and has more interceptions than any other player in the organization's "Titans era" (1999 to present).

Most career interceptions in franchise history:

TennesseeTitans.com/Media

Play	er (Position)	Years	Int	Yds	Avg	Lg	TD
1.	Jim Norton (S)	1960-68	45	592	13.2	56	1
2.	Cris Dishman (CB)	1988-96	31	348	11.2	43	1
3.	Fred Glick (S)	1961-66	30	390	13.0	45	1
4.	Kevin Byard (S)	2016-23	27	333	12.3	33	1
	Tony Banfield (CB)	1960-65	27	224	8.3	58	0
	W.K. Hicks (CB)	1964-69	27	457	16.9	62	0
	Darryll Lewis (CB)	1991-98	27	540	20.0	98t	5
8.	Mike Reinfeldt (S)	1976-83	26	375	14.4	39	0
9.	Michael Griffin (S)	2007-15	25	328	13.1	83t	1
	Ken Houston (S)	1967-72	25	650	26.0	78	9
11.	Zeke Moore (CB)	1967-77	24	444	18.5	74	2
12.	Willie Alexander (CB)	1971-79	23	379	16.5	95t	1
	Samari Rolle (CB)	1998-04	23	349	15.2	81t	1
14.	Marcus Robertson (S)	1991-00	22	428	19.5	69	0
15.	Gregg Bingham (LB)	1973-84	21	279	13.3	54	0

## **MOST INTERCEPTIONS FROM 2017-2023**

Since the beginning of the 2017 campaign, Titans safety Kevin Byard leads all safeties and ranks second in the NFL with 27 interceptions.

Most interceptions from 2017-2023:

Play	/er	Interceptions	
1.	Xavien Howard	29	
2.	Kevin Byard	27	
3.	J.C. Jackson	26	
4.	Justin Simmons	25	
5.	Quandre Diggs	23	
6.	Jordan Poyer	22	
	Harrison Smith	22	
8.	Darius Slay	21	
9.	Tyrann Mathieu	20	
10.	Marcus Williams	19	
	Minkah Fitzpatrick	19	

## **CONSECUTIVE STARTS**

Titans safety Kevin Byard has never missed a game in his NFL career and has started every game since the 10th game of his rookie season in 2016

Among all current defensive players in the NFL, Byard's active consecutive starting streak ranks first.

Longest current starting streak among active NFL defensive players:

Active	Cor	secutiv	Æ
Start	ting	Streak	

			AU	live Collect
Pla	yer	Pos	Current Team	Starting Stream
1.	Kevin Byard	DB	Tennessee Titans	108
2.	Leonard Floyd	DL	Buffalo Bills	85
3.	DaQuan Jones	DL	Buffalo Bills	84
4.	Grady Jarrett	DL	Atlanta Falcons	79
5.	Jordan Hicks	LB	Minnesota Vikings	71
6.	Grover Stewart	DL	Indianapolis Colts	66
7.	Maxx Crosby	DL	Las Vegas Raiders	62
8.	Patrick Queen	LB	Baltimore Ravens	53
	Roquan Smith	LB	Baltimore Ravens	53
	Daron Payne	DL	Washington Commande	rs 53
	Quandre Diggs	DB	Seattle Seahawks	53

## MOST SEASONS LEADING FRANCHISE IN INTs

Page 82

With Kevin Byard totaling four interceptions in 2022, he led the Titans in interceptions for the fifth time in his career. He previously led the squad in 2017, 2018, 2019 and 2021. Byard tied former cornerback Darryll Lewis (1994-98) as the only players in franchise history to lead the team in interceptions five times.

Most seasons leading the team (or tying for the team lead) in interceptions, franchise history:

Play	/er	Seasons*	Total
1.	Kevin Byard	2017-2019, 2021-2022	5
	Darryll Lewis	1994–1998	5
3.	Michael Griffin	2008, 2010–2012	4
	Samari Rolle	1999-2001, 2003	4
5.	Jason McCourty	2011–2012, 2014	3
	Jim Norton	1961–1962, 1966	3

## 2022 TITANS TACKLE LEADERS

In addition to leading the Titans with four interceptions in 2022, safety Kevin Byard also led the defense with 106 tackles. It was the third consecutive season in which Byard led the Titans in tackles after totaling 111 stops in 2020 and 88 tackles in 2021.

Titans tackle leaders in 2022:

Pla	yer	Position	Total	Solo	Assist
1.	Kevin Byard	S	106	68	38
2.	David Long	ILB	86	52	34
3.	Roger McCreary	CB	84	70	14
4.	Monty Rice	ILB	63	36	27
5.	Andrew Adams	S	60	42	18
6.	Jeffery Simmons	DT	54	25	29
7.	Dylan Cole	ILB	50	34	16
8.	Kristian Fulton	CB	48	35	13
9.	Amani Hooker	S	46	39	7
10.	Terrance Mitchell	CB	39	31	8

## **TACKLES & INTERCEPTIONS, 2021-22**

With 194 total tackles and nine interceptions since the beginning of the 2021 season, Titans safety Kevin Byard is one of only two NFL players with at least 175 tackles and seven interceptions in that span. The other is Pittsburgh Steelers safety Minkah Fitzpatrick, who has 220 stops and eight interceptions.

Players with 175 tackles and eight interceptions from 2021 to 2022:

Player	Team	Tackles	Interceptions
Kevin Byard	Tennessee Titans	194	9
Minkah Fitzpatrick	Pittsburgh Steelers	220	8



GAME PREVIEW

TEAM NOTES

PLAYER NOTES

## **INTERCEPTIONS IN FIRST SEVEN SEASONS**

Titans safety **Kevin Byard** totaled 27 interceptions from the time he entered the NFL in 2016 as a third-round draft pick through 2022. Since the franchise's inaugural 1960 season, his total tied second among all franchise players in their first seven NFL seasons. Only Oilers safety **Jim Norton** (37) had more. Byard's 27 interceptions tied the seven-year totals of **Tony Banfield, Cris Dishman** and **W.K. Hicks**.

Most interceptions in a player's first seven seasons, franchise history:

Pla	yer	First 7 Seasons*	Interceptions		
1.	Jim Norton	1960-1966	37		
2.	Kevin Byard	2016-2022	27		
	Tony Banfield	1960-1965	27		
	Cris Dishman	1988-1994	27		
	W.K. Hicks	1964-1969	27		
6.	Fred Glick	1961–1965	26		
7.	Ken Houston	1967-1972	25		
	Mike Reinfeldt	1976–1982	25		
9.	Darryll Lewis	1991–1997	23		
	Samari Rolle	1998–2004	23		

<sup>\*</sup> Seven seasons or less if the player was with the team for fewer than seven seasons

## **SEASON INTERCEPTIONS, TEAM HISTORY**

**Kevin Byard** recorded a team-high eight interceptions in 2017. His total tied for seventh in franchise history and was the highest by any franchise player since Oilers cornerback **Rishard Johnson** picked off eight passes in 1990.

Most interceptions in a season, franchise history:

Pla	yer	Season	Position	Interceptions
1.	Mike Reinfeldt	1979	S	12
	Fred Glick	1963	S	12
3.	Miller Farr	1967	CB	10
4.	Ken Houston	1971	S	9
	W.K. Hicks	1965	CB	9
	Jim Norton	1961	S	9
7.	Kevin Byard	2017	S	8
	Richard Johnson	1990	CB	8
	Pete Jaquess	1964	CB	8
	Jim Norton	1962	S	8
	Tony Banfield	1961	CB	8

### **2017 NFL LEADERS**

Titans safety **Kevin Byard** tied for the NFL lead with eight interceptions in 2017, his second NFL season. He shared the top of the leaderboard with Detroit Lions cornerback **Darius Slay**.

#### Most interceptions in 2017:

Pla	yer	Team	Position	Interceptions		
1.	Kevin Byard	Tennessee	S	8		
	Darius Slay	Detroit	CB	8		
3.	Eric Weddle	Baltimore	S	6		
	A.J. Bouye	Jacksonville	CB	6		
5.	(five tied)			5		

Additionally, Byard recorded two fumble recoveries on defense. His 10 total defensive takeaways were the most in the NFL.

Slay ranked second with nine takeaways, while Kansas City cornerback **Marcus Peters** tied Baltimore safety **Eric Weddle** for third place with seven takeaways.

#### Most total defensive takeaways in 2017:

				DCI. I dilibio	iotai
Play	yer	Team	Interceptions	Recoveries	Takeaways
1.	Kevin Byard	Ten	8	2	10
2.	Darius Slay	Det	8	1	9
3.	Marcus Peters	KC	5	2	7
	Eric Weddle	Bal	6	1	7
5.	(four tied)				6

Dof Fumble



## INTERCEPTIONS IN A GAME, TEAM HISTORY

With three interceptions at Cleveland on Oct. 22, 2017, safety **Kevin Byard** tied a franchise record and became the ninth player in franchise history to record three interceptions in a regular season game.

Byard became the first NFL player in 2017 to record three interceptions in a game and the first NFL player to do so since Philadelphia Eagles safety **Kurt Coleman** at Washington on Oct. 16, 2011. He was the first Titans player to record three interceptions in a game since linebacker **Keith Bulluck** accomplished the feat at New Orleans on Monday night, Sept. 24, 2007.

Most interceptions in a game, franchise history:

Play	/er (Pos)	Date	Opp	Int	Yds	Avg	TD
1.	Kevin Byard (S)	10/22/17	Cle	3	60	20.0	0
	Keith Bulluck (LB)	9/24/07	NO	3	51	17.0	0
	Samari Rolle (CB)	12/26/99	Jac	3	66	22.0	0
	Marcus Robertson (S)	) 11/21/93	Cle	3	69	23.0	0
	Willie Alexander (CB)	11/14/71	Oak	3	40	13.3	0
	Ken Houston (S)	10/24/71	Pit	3	28	9.3	0
	Miller Farr (CB)	10/15/67	NYJ	3	128	42.7	1
	W.K. Hicks (CB)	10/31/65	Buf	3	50	16.7	0
	Jim Norton (S)	12/2/62	Den	3	22	7.3	0

## PLAYERS WITH INTERCEPTION & TD PASS

In a victory over the Houston Texans on Sept. 16, 2018, **Kevin Byard** completed a 66-yard touchdown pass to defensive back **Dane Cruikshank**.

Byard became the first defensive player in franchise history to record a touchdown pass. Additionally, Byard's touchdown pass was the longest by a defensive player in the Super Bowl era. The previous long was held by Los Angeles Rams defensive back **Ed Meador**, who had an 18-yard touchdown pass at Atlanta on Nov. 19, 1967.

Byard, who tied for the NFL lead in 2017 with eight interceptions, also became only the fifth player in the Super Bowl era to throw at least one touchdown pass and record at least one career interception.

NFL players in the Super Bowl era with at least one career interception and one career touchdown pass (1966 through 2018):

Player	NFL Seasons	Career Pass TDs	Career Interceptions
Kevin Byard	2016-2018	1	12
Randy Moss	1998-2012	2	1
Tom Myers	1972-1981	1	36
Eddie Meador	1966*-1970	1	26
Paul Krause	1966*-1979	1	63

<sup>\*</sup> Meador played from 1959–1970; Krause played from 1964–1979



## #37 • S AMANI HOOKER

5-11, 210, 5th Year, Iowa Click for complete bio

Safety **Amani Hooker** is in his fifth NFL season in 2023. He was selected by the Titans in the fourth round (116th overall) of the 2019 NFL Draft.

In 2022, Hooker was limited to nine games due to injuries. He contributed 46 tackles, one interception, three passes defensed, one forced fumble, one fumble recovery, four quarterback pressures and one tackle for loss.



Hooker appeared in 12 games in 2021 with a career-high 12 starts. He totaled a career-best 62 tackles, one tackle for loss, one interception, four passes defensed and one forced fumble. He added seven tackles and an interception in the team's divisional playoff contest.

In 2020, Hooker played 16 games with three starts. He tied **Malcolm Butler** for the team lead with four interceptions and ranked fourth on the team with seven special teams tackles. Additionally, he totaled one tackle for loss and eight passes defensed.

As a rookie in 2019, Hooker played as a reserve safety in all 16 games and collected 13 tackles while ranking third on the team with eight special teams tackles.

During a three-year career at lowa, Hooker played in 36 games with 19 starts and totaled 125 tackles, six interceptions, a sack, 3.5 tackles for loss and nine passes defensed. He declared for the NFL Draft following his junior campaign.

Hooker is a native of Minneapolis, Minn.

#### 2023 Game Notes:

- > At New Orleans (9/10), recorded two takeaways: a fumble recovery on kickoff coverage and an interception. His game totals also included four tackles, one tackle for loss and a team-high two passes defensed. He forced and recovered a fumble on the opening kickoff of the game, stripping the ball from Rashid Shaheed to set up a field goal on the ensuing possession. It was Hooker's first career special teams forced fumble and special teams fumble recovery. It was the team's first time having a special teams forced fumble and recovery by the same player since Daren Bates did so on kickoff coverage against the Jacksonville Jaguars on Nov. 24, 2019. Hooker notched his seventh career interception when he picked off a pass by Derek Carr to end a Saints drive late in the first half. He returned the ball 10 yards.
- > Against the Los Angeles Chargers (9/17), he was inactive due to iniury.
- > At Cleveland (9/24), led the team with 11 total tackles.

#### Hooker's Career Regular Season Statistics:

Year	GP	GS	Tackle	Sack	QBP	TFL	Int	PD	FF	FR
2019	16	0	13	0.0	0	0	0	0	0	0
2020	16	3	44	0.0	0	1	4	8	0	0
2021	12	12	62	0.0	0	1	1	4	1	0
2022	9	9	46	0.0	4	1	1	3	1	1
2023	2	2	15	0.0	1	1	1	2	0	0
Totals	55	26	180	0.0	5	4	7	17	2	1

#### Hooker's Career Postseason Statistics:

Year	GP	GS	Tackle	Sack	QBP	TFL	Int	PD	FF	FR
2019	3	0	3	0.0	0	0	0	0	0	0
2020	1	0	0	0.0	0	0	0	0	0	0
2021	1	1	7	0.0	0	0	1	2	0	0
Totals	5	1	10	0.0	0	0	1	2	0	0

Hooker's Regular Season Single-Game Highs:

**Tackles -** 12 at L.A. Rams (11/7/21)

Interceptions - 1 (Seven times, last at New Orleans, 9/10/23)
Passes Defensed - 2 (Twice, last at Baltimore, 11/22/20)

#### Hooker's Playoff Single-Game Highs:

Tackles - 7 vs. Cincinnati (1/22/22) Interceptions - 1 vs. Cincinnati (1/22/22)

Passes Defensed - 2 vs. Cincinnati (1/22/22)

## #24 • DB ELIJAH MOLDEN

5-10, 192, 3rd Year, Washington Click for complete bio

Defensive back **Elijah Molden** is in his third NFL season in 2023. He was selected by the Titans in the third round (100th overall) of the 2021 NFL Draft.

In 2022, Molden was limited by injuries to two games and one start. He totaled five tackles, one quarterback pressure and one tackle for loss before his second stint on injured reserve ended his season.



As a rookie in 2021, Molden appeared in 16 games with seven starts. He ranked fifth on the team and first among Titans rookies with 60 tackles and registered one interception for a touchdown. He was one of six rookie defensive backs with at least 60 tackles and one interception. Additionally, he contributed six quarterback pressures, three tackles for loss, four passes defensed, one forced fumble, one fumble recovery and two stops on special teams. In the team's divisional playoff contest, he started and registered two

Prior to arriving in Tennessee, Molden totaled 153 tackles, five interceptions, 25 passes defensed, four forced fumbles and two fumble recoveries in 44 games at the University of Washington. He earned first team All-Pac-12 honors on defense as a junior and senior and was named second team All-Pac-12 as an all-purpose/special teams player as a sophomore.

In 2020, Washington's football season was limited to four games due to the COVID-19 pandemic. Molden started all four contests and finished third on the squad with 26 tackles to go with one interception and two passes defensed.

In 2019, Molden set career highs with a team-high 79 tackles, four interceptions and three forced fumbles with the Huskies.

He is a native of West Linn, Oregon.

#### 2023 Game Notes:

- > At New Orleans (9/10), tied for the team lead with eight tackles and added a pass defensed in his first regular-season action since Nov. 27, 2022. His eight tackles tied his career high.
- > Against the Los Angeles Chargers (9/17), posted four tackles and added a stop on special teams.
- > At Cleveland (9/24), tallied four tackles, including a tackle for loss.

#### Molden's Career Regular Season Statistics:

Year	GP	GS	Tackle	Sack	QBP	TFL	Int	PD	FF	<u>FR</u>
2021	16	7	60	0.0	6	3	1	4	1	1
2022	2	1	5	0.0	1	1	0	0	0	0
2023	3	1_	16	0.0	0	1	0	1	0	0
Totals	21	9	81	0.0	7	5	1	5	1	1

#### Molden's Career Postseason Statistics:

Year	GP	GS	Tackle	Sack	QBP	TFL	Int	PD	FF	FR
2021	1	1	2	0.0	0	0	0	0	0	0
Totals	1	1	2	0.0	0	0	0	0	0	0

Molden's Regular Season Single-Game Highs: Tackles - 8 (Four times, last at New Orleans, 9/10/23)

Interceptions - 1 at Indianapolis (10/31/21)

Passes Defensed - 2 at Indianapolis (10/31/21)

Forced Fumbles - 1 at Jacksonville (10/10/21)

Fumble Recoveries - 1 vs. Miami (1/2/22)

#### Molden's Playoff Single-Game Highs:

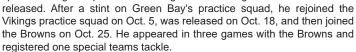
Tackles - 2 vs. Cincinnati (1/22/22)

## **MORE TITANS SAFETIES**

#### 44 - S MIKE BROWN

#### 6-1, 215, 1st Year, Miami (Ohio)

- > Mike Brown was signed by the Titans off the practice squad of the Cleveland Browns on Jan. 2,
- > With the Titans in 2022, he was inactive for the only game he was on the 53-man roster.
- > Brown originally signed with the Minnesota Vikings as a rookie free agent on May 1, 2022. He spent training camp with the Vikings before being



- During his career at the Miami University (Ohio), he played in 54 games, tallying 196 total tackles, 15.5 tackles for loss and four interceptions.
- As a senior in 2021, he appeared in 13 games and posted a career high in tackles (64), tackles for loss (9.5) and sacks (1.5).
- He is a native of Grand Rapids, Mich.

#### 39 - S MATTHEW JACKSON 6-1, 209, Rookie, Eastern Kentucky

- Matthew Jackson was signed by the Titans as an undrafted free agent on May 12, 2023.
- > Jackson appeared in 50 games with 27 starts over five seasons at Eastern Kentucky (2018-22). His totals there included 294 tackles, 27.5 tackles for loss, eight sacks, two interceptions, 14 passes defensed, three forced fumbles and five fumble recoveries



- As a graduate in 2022, he started in 10 games and led the team with 87 tackles. He added 7.5 tackles for loss, two sacks, four passes defensed, one forced fumble and two fumble recoveries. He was named a third-team Stats Perform All-American, fourth-team Phil Steele/DraftScout All-American, Phil Steele first-team All-ASUN and an ASUN All-Conference selection.
- > As a senior in 2021, started all 11 games and tied for the team high with 102 tackles, while also leading the squad with 11 tackles for loss and tallying a pair of interceptions. He was an ASUN All-Conference selection.
- > A Nashville native, Jackson attended Hillsboro High School, where he was a team captain and the school's leading tackler as a senior in 2016. He was also a member of the track team, winning the city championship in the long jump.

#### 2023 Game Notes:

> At New Orleans (9/10), made his NFL debut on special teams.



## **TITANS SPECIALISTS**

No.	Name	Ht	Wt	Exp	College				
4	Stonehouse, Ryan	5-10	193	2	Colorado State				
KICKERS									
No.	Name	Ht	Wt	Exp	College				
6	Folk, Nick	6-1	225	16	Arizona				
LOI	NG SNAPPERS								
No.	Name	Ht	Wt	Exp	College				
46	Cox, Morgan	6-4	233	14	Tennessee				

## #46 • LS MORGAN COX

#### 6-4, 233, 14th Year/3rd with Titans, Tennessee Click for complete bio

Long snapper Morgan Cox is in his 14th NFL season and his third campaign with the Titans in 2023. He was signed by the Titans as an unrestricted free agent on March 19, 2021.

In 2022, Cox handled all of the team's long snapping duties for the second consecutive season and was named to his fifth career Pro Bowl. He has



more Pro Bowl appearances than any other player at his position since the league began naming long snappers to the Pro Bowl in 2004.

His steady play in 2022 helped rookie punter Ryan Stonehouse lead the league and set a new NFL record with a 53.1-yard gross punting average. Stonehouse also finished fourth in the NFL and set a rookie record with a 44.0-yard net average. Meanwhile, kicker Randy Bullock made 17 of 20 field goals (85.0 percent) and made all 28 extra point attempts.

In 2021, Cox handled all of the team's long snapping duties in 17 regular season games and one postseason game. He helped Bullock finish ninth in franchise history with 120 points in a single season, including three game-winning field goals (Sept. 19 at Seattle, Oct. 31 at Indianapolis and Dec. 23 against San Francisco). He also snapped for punter Brett Kern, who had the league's third-best ratio of punts inside the 20 to touchbacks (18:1).

In his first 11 seasons, Cox appeared in 165 regular season games for the Baltimore Ravens, serving as the team's primary long snapper after entering the NFL as an undrafted free agent in 2010. He was selected to four Pro Bowls and was a part of five playoff teams in Baltimore, totaling 10 postseason games played.

In 2020, he earned his fourth career Pro Bowl selection. He helped kicker Justin Tucker record his fifth consecutive season with at least 130 points, tying the NFL record of consecutive seasons with 130-plus points. Tucker connected on 26 of 29 field goals (89.7 percent) and was 52 of 53 on extra points (98.1 percent). Cox also snapped on all 51 of Sam Koch's 51 punts, as Koch was the NFL's only punter to place at least 20 punts (22) inside in the 20-yard line and have no more than one touchback.

A native of Collierville, Tenn., Cox played 38 games in three seasons (2007-09) as the primary long snapper at the University of Tennessee.

#### 2023 Game Notes:

> At New Orleans (9/10), appeared in his 200th career regular-season game. He became the 11th active NFL player to do so and the third active long snapper to do so, joining Carolina's J.J. Jansen and Houston's Jon Weeks. He snapped for five field goals on five attempts by Nick Folk in the contest.

### Cox's Career Regular Season Statistics:

TennesseeTitans.com/Media

CUXS	cox s career <u>itegular beason</u> blatistics.								
Year	Team	GP	GS	SpT Tackles					
2010	Bal	15	0	1					
2011	Bal	16	0	0					
2012	Bal	16	0	2					
2013	Bal	16	0	2					
2014	Bal	7	0	0					
2015	Bal	16	0	0					
2016	Bal	16	0	2					
2017	Bal	16	0	1					
2018	Bal	16	0	1					
2019	Bal	16	0	0					
2020	Bal	15	0	2					
2021	Ten	17	0	1					
2022	Ten	17	0	1					
2023	Ten	3	0	0					
NFL Totals		202	0	13					

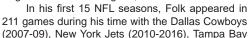
#### Cox's Career Postseason Statistics:

Year	Team	GP	GS	SpT Tackles
2011	Bal	2	0	0
2012	Bal	4	0	0
2018	Bal	1	0	0
2019	Bal	1	0	0
2020	Bal	2	0	0
2021	Ten	1	0	0
Playoff	Totals	11	0	0

## #6 • K NICK FOLK

## 6-1, 225, 16th Year/1st with Titans, Arizona Click for complete bio

Kicker **Nick Folk** is in his 16th NFL season and his first campaign with the Titans in 2023. He was acquired by the Titans in a trade with the New England Patriots on Aug. 29, 2023.



Buccaneers (2017) and Patriots (2019-22). During that time, he connected on 82.9 percent (353 of 426) of his field goal attempts and 96.8 percent of his extra point attempts (458 of 473). He had 10 seasons with at least 100 points, including a league-leading 150 points in 2021 with the Patriots. He registered 11 game-winning field goals in the regular season and one in postseason play.

Folk ended the 2022 campaign with an active streak of 60 straight field goals made under 40 yards—every attempt in the regular season since his last miss on Oct. 5, 2017 against New England as a member of the Buccaneers. Through 2022, the NFL record was 70 by **Justin Tucker** of Baltimore (2016-20).

Over his four years with New England, Folk made 108 of his 121 field goal attempts (89.3 percent) in 57 games. He departed the Patriots in fifth place on the New England all-time field goal list and tied for seventh place on the franchise's all-time scoring list with 440 total points.

In 2022, he played in all 17 games for New England and totaled 128 points on 32-of-37 field goal attempts. He was also 32-of-35 on extra points. Folk became one of six all-time NFL players to have at least five seasons with 30 field goals, joining Justin Tucker (eight), Stephen Gostkowski (five), Robbie Gould (five), John Carney (five) and David Akers (five).

Folk established the NFL record for consecutive field goals made under 50 yards with a streak of 64 such kicks from Oct. 5, 2017 to Oct. 16, 2022. He broke the record (56 consecutive) set by **Ryan Succop** of the Titans from 2014 to 2017.

While with the Patriots, he also set the franchise mark for consecutive field goals made (36) during a streak that spanned from 2020 to 2021 and posted the third-highest field goal percentage for a season by a Patriot in 2020 (92.9).

Folk entered the NFL as a sixth-round selection by the Dallas in the 2007 NFL Draft. As a rookie for the Cowboys, he earned a Pro Bowl selection and all-rookie honors.

A native of Sherman Oaks, Calif., Folk attended the University of Arizona, where he earned All-PAC 10 accolades in his final season.

#### 2023 Game Notes:

➤ At New Orleans (9/10), made his Titans debut and tied his career high with five field goals. It was his sixth career game with five field goals and the fifth occasion in which he connected on five field goals without a miss. He made a 50-yard field goal to cap the Titans' opening possession and a 27-yarder to end their second drive. In the second quarter, he booted a 31-yard field goal, and he added both a 45-yarder and a 29-yarder in the fourth quarter. He became the first Titans kicker with five field goals in a game since Stephen Gostkowski made six at Minnesota on Sept. 27, 2020. It was his 19th career game with four or more field goals.

Page 86

➤ Against the Los Angeles Chargers (9/17), made both field goal attempts, including a 33-yarder as time expired in the first half and a 41-yard, game-winning field goal in overtime. The latter was the 13th game-winning field goal of his career, including 12 in the regular season and one game-winner in the postseason. It was the organization's 54th all-time game winning field goal and the team's first since Randy Bullock's 44-yarder to beat the San Francisco 49ers on Dec. 23, 2021.

> At Cleveland (9/24), made a 44-yard field goal in the second quarter to improve his streak to 16 consecutive field goals made.

#### Folk's Career Regular Season Statistics:

Year	Team	GP	FGM	FGA	Pct	Lg	XPM	XPA	Pts
2007	Dal	16	26	31	83.9	53	53	53	131
2008	Dal	16	20	22	90.9	52	42	42	102
2009	Dal	14	18	28	64.3	51	36	36	90
2010	NYJ	16	30	39	76.9	56	37	37	127
2011	NYJ	16	19	25	76.0	51	44	44	101
2012	NYJ	16	21	27	77.8	54	30	30	93
2013	NYJ	16	33	36	91.7	54	27	27	126
2014	NYJ	16	32	39	82.1	55	23	23	119
2015	NYJ	8	13	16	81.3	55	19	19	58
2016	NYJ	16	27	31	87.1	51	24	26	105
2017	TB	4	6	11	54.5	50	7	9	25
2019	NE	7	14	17	82.4	51	12	12	54
2020	NE	16	26	28	92.9	51	30	33	108
2021	NE	17	36	39	92.3	53	42	47	150
2022	NE	17	32	37	86.5	54	32	35	128
2023	Ten	3	8	8	100.0	50	3	3	27
NFL T	otals	214	361	434	83.2	56	461	476	1,544

#### Folk's Career Postseason Statistics:

		001000	<u> </u>	u	<b>-</b> .				
Year	Team	GP	FGM	FGA	Pct	Lg	XPM	XPA	Pts
2007	Dal	1	1	1	100.0	34	2	2	5
2010	NYJ	3	2	3	66.7	42	8	8	14
2019	NE	1	2	2	100.0	36	1	1	7
2021	NE	1	1	1	100.0	44	2	2	5
Playo	ff Totals	6	6	7	85.7	44	13	13	31

#### Folk's Regular Season Single-Game Highs:

Field Goals Made - 5 (six times, last at New Orleans, 9/10/23)

Field Goal Attempts - 6 vs. Tennessee (11/28/21)

Longest Field Goal - 56 at Denver (10/17/10)

PATs Made - 6 (five times, last vs. Cleveland, 11/14/21)

**PATs Attempted -** 7 vs. N.Y. Jets (10/24/21)

Points - 18 vs. Tennessee (11/28/21)



Folk's Playoff Single-Game Highs: Field Goals Made - 2 vs. Tennessee (1/4/20)

Field Goal Attempts - 2 vs. Tennessee (1/4/20) Longest Field Goal - 44 at Buffalo (1/15/22)

PATs Made - 4 at New England (1/16/11)

PATs Attempted - 4 at New England (1/16/11)

Points - 6 vs. Tennessee (1/4/20)

## **CONSECUTIVE FGs, NFL HISTORY**

From 2020 to 2021, Nick Folk made 36 consecutive field goals as a member of the New England Patriots. Through the 2022 campaign, Folk's streak was tied for the sixth-longest such streak in NFL history.

#### Most consecutive field goals in NFL history (through 2022):

				Consecutive
Play	/er	Team	Season(s)	Field Goals
1.	Adam Vinatieri	Indianapolis	2015–2016	44
2.	Mike Vaderjagt	Indianapolis	2002-2004	42
3.	Gary Anderson	San Francisco/Minnesota	1997-1998	40
4.	Graham Gano	New York Giants	2020-2021	37
	Jason Myers	Seattle	2019-2021	37
6.	Nick Folk	New England	2020-2021	36
	Matt Stover	Baltimore	2005-2006	36
8.	Justin Tucker	Baltimore	2015-2016	35
	Adam Vinatieri	Indianapolis	2013-2014	35
10.	Robbie Gould	San Francisco	2017-2018	33
	Justin Tucker	Baltimore	2013	33

## **FIVE SEASONS WITH 30 FIELD GOALS**

As a member of the Patriots in 2022. Titans kicker Nick Folk became one of six NFL players to have at least five seasons with 30 field goals.

#### Most NFL seasons with 30 or more field goals:

Play	/er	Seasons	_
1.	Justin Tucker	8	
2.	Nick Folk	5	
	Stephen Gostkowski	5	
	Robbie Gould	5	
	John Carney	5	
	David Akers	5	
7.	Graham Gano	4	
	Adam Vinatieri	4	
	Matt Prater	4	
	Jay Feely	4	
	Matt Stover	4	
	Matt Bryant	4	

## FIELD GOAL LEADERS, ACTIVE PLAYERS

Among all active NFL kickers (currently on an active roster, practice squad or reserve list), Nick Folk ranks third in career field goals. Only Arizona's Matt Prater and Baltimore's Justin Tucker have more.

Through 2022, Folk's 353 career field goals put him in a tie with Eddie Money for 23rd in NFL history.

#### Most field goals among active NFL players:

Kicl	ker	Current Team	Career FGs	
1.	Matt Prater	Arizona Cardinals	381	
2.	Justin Tucker	Baltimore Ravens	367	
3.	Nick Folk	Tennessee Titans	361	
4.	Graham Gano	New York Giants	316	
5.	Greg Zuerlein	New York Jets	298	
6.	Brandon McManus	Jacksonville Jaguars	228	
7.	Chris Boswell	Pittsburgh Steelers	207	
8.	Jason Myers	Seattle Seahawks	203	
9.	Dustin Hopkins	Cleveland Browns	197	
10.	Cairo Santos	Chicago Bears	189	

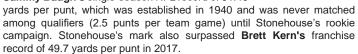
## **#4 • P RYAN STONEHOUSE**

5-10, 193, 2nd Year, Colorado State

Click for complete bio

Punter Ryan Stonehouse is in his second NFL season in 2023. He was signed by the Titans as a rookie free agent on May 13, 2022.

In 2022, Stonehouse finished the season with a gross average of 53.10 yards per punt on 90 total punts (4,779 total yards). In doing so, he broke Sammy Baugh's single-season NFL record of 51.40



With a net punting average of 44.03 yards per punt in 2022, Stonehouse also established a new NFL record for the highest net average by a rookie punter. He broke the record set by Indianapolis' Rigoberto Sanchez, who averaged 42.64 net yards per punt as a rookie in 2017. Stonehouse finished fourth in the NFL in net punting behind veterans Tommy Townsend (45.6), Michael Dickson (44.5) and Johnny Hekker (44.1). In franchise history, his net average ranked second for a single season, trailing only Kern's 44.6 net average in 2017.

Stonehouse's 90 punts in 2022 made up the NFL's second-highest total. Only Denver's Corliss Waitman (96) had more. The 90 punts by Stonehouse tied Craig Hentrich's 1999 number for the fourth-highest total in team annals behind Rich Camarillo (96 punts in 1994) and Cliff Parsley (93 in 1979; 91 in 1978).

Stonehouse appeared in 53 games over five seasons at Colorado State (2017-21) and set an NCAA career record with a 47.8-yard gross punting average. His career totals included 244 punts for 11,656 yards with 91 punts inside the 20. He totaled 106 punts of 50-plus yards and became the first player in Colorado State history to log 11,000 punting yards in a career.

During his final college season in 2021, Stonehouse appeared in 12 games and averaged 50.9 yards per attempt on 58 punts, including a careerlong 81-yard punt. He placed 27 punts inside the 20-yard line and totaled 32 punts of 50-plus yards en route to being named a second-team All-Mountain West selection and a Ray Guy Award semifinalist.

He is a native of La Verne, Calif.

#### 2023 Game Notes:

- > At New Orleans (9/10), used a 62-yard punt to pin the Saints on their own 13-yard line to end the first quarter.
- > Against Los Angeles Chargers (9/17), established a new franchise single-game record with a gross average of 61.2 yards per punt (minimum four punts to qualify), totaling 306 yards on five punts. It topped Brett Kern's previous franchise record of 60.5 yards, set on Oct. 25, 2020 against Pittsburgh. Since 1960, Stonehouse registered the NFL's secondbest gross average in an NFL game (minimum four attempts) behind only Carolina punter Andy Lee's 63.0 yards per punt against Denver on Sept. 8, 2016. Stonehouse recorded punts of 60, 63, 63, 58 and 62 yards and also averaged 44.6 net yards per attempt with one punt placed inside the 20.
- > At Cleveland (9/24), punted seven times for a 53.4-yard gross average and a 46.1-yard net average. He tied his career high (three previous games) with four punts placed inside the 20. In the fourth quarter, he tied his career long (Nov. 13, 2022 vs. Denver) with a 74-yard punt to flip the field.





Stone	house'	's Career	Reg	<u>ular Sea</u>	<u>son</u> St	atisti	cs:
Year	Team	GP	No	Yds	Ava	TB	In

Year	Team	GP	No	Yds	Avg	TB	In20	Lg	Blk	Net
2022	Ten	17	90	4,779	53.1	9	30	74	0	44.0
2023	Ten	3	15	787	52.5	3	5	74	0	43.1
Totals		20	105	5,566	53.0	12	35	74	0	43.9

Stonehouse's Regular Season Single-Game Highs:

Punts - 8 (Three times, last vs. Denver 11/13/22)

Gross Avg. - 61.2 vs. L.A. Chargers (9/17/23)

**Net Avg. -** 48.4 at Washington (10/9/22)

Long Punt - 74 (Twice, last at Cleveland, 9/24/23)

In20 - 4 (Four times, last at Cleveland, 9/24/23)

## **NFL RECORD: SINGLE-SEASON AVERAGE**

In 1940, Washington's **Sammy Baugh** punted 35 times for 1,799 yards, averaging 51.40 yards per punt. Eighty-two seasons later, the mark still stood as the best qualifying single-season punting average in NFL history, until Titans rookie punter **Ryan Stonehouse** broke the record in 2022.

Stonehouse, an undrafted rookie from Colorado State University, averaged 53.10 yards per attempt on 90 total punts—1.70 yards per punt ahead of Baugh's number.

Prior to Stonehouse's rookie campaign, Baugh's mark was one of the NFL's longest-held records. In the 2022 NFL Record & Fact Book, only three single-season individual records predated Baugh's punting mark, and all three of those were later tied: most safeties in a season (two by Green Bay's **Tom Nash** in 1932 and subsequently tied 18 times), most fumbles returned for a touchdown in a season (two by Boston's **Harold McPhail** in 1934 and tied 44 times), and most opponent fumbles returned for a touchdown in a season (two by McPhail in 1934 and tied 41 times).

To qualify for the single-season average record, a punter needs a minimum of 2.5 attempts per team game.

Highest single-season punting average (gross average) in NFL history (minimum 2.5 punts per team game):

						Punting
Play	ver	Team	Season	Punts	Yards	Average
1.	Ryan Stonehouse	Tennessee	2022	90	4,779	53.10
2.	Sammy Baugh	Washington	1940	35	1,799	51.40
3.	Shane Lechler	Oakland	2009	96	4,909	51.14
4.	Andy Lee	San Francisco	2011	78	3,970	50.90
5.	Corey Bojorquez	Buffalo	2020	41	2,082	50.78
6.	Shane Lechler	Oakland	2011	78	3,960	50.77
7.	Tommy Townsend	Kansas City	2022	53	2,672	50.42
8.	Brandon Fields	Miami	2012	74	3,715	50.20
9.	Thomas Morstead	New Orleans	2012	74	3,707	50.09
10.	A.J. Cole	Las Vegas	2021	64	3,202	50.03

## **NFL ROOKIE RECORD: NET AVERAGE**

In addition to the NFL single-season gross punting average record he set in 2022, Titans punter **Ryan Stonehouse** also established a new record for net punting average in a season by a rookie. His 44.03 net yards per attempt exceeded the previous record of 42.64 yards, set by Indianapolis Colts rookie punter **Rigoberto Sanchez** in 2017.

Highest net punting average by a rookie, NFL history:

Player		Team	Season	Net Avg	
1.	Ryan Stonehouse	Tennessee Titans	2022	44.03	
2.	Rigoberto Sanchez	Indianapolis Colts	2017	42.64	
3.	Michael Dickson	Seattle Seahawks	2018	42.47	
4	Jamie Gillan	Cleveland Browns	2019	41 59	

## **2022 NFL PUNTING LEADERS**

Despite being a rookie, Titans punter **Ryan Stonehouse** led the NFL in punting average in 2022 and ranked fourth among the leaders in net punting average. He maintained his gross and net averages despite being ranked second in the NFL with 90 total punts. Only Denver's **Corliss Waitman** (96) had more punts than Stonehouse in 2022.

#### NFL gross punting average leaders in 2022:

Play	/er	Team	Gross Punt Avg.
1.	Ryan Stonehouse	Tennessee Titans	53.10
2.	Tommy Townsend	Kansas City Chiefs	50.42
3.	Logan Cooke	Jacksonville Jaguars	49.34
4.	AJ Cole	Las Vegas Raiders	48.88
5.	Jake Camarda	Tampa Bay Buccanee	rs 48.85
6.	Jack Fox	Detroit Lions	48.56
7.	Corey Bojorquez	Cleveland Browns	48.51
8.	Michael Dickson	Seattle Seahawks	48.47
9.	Johnny Hekker	Carolina Panthers	48.46
10.	Bryan Anger	Dallas Cowboys	48.40

#### NFL net punting average leaders in 2022:

Play	er	Team	Net Punt Avg.
1.	Tommy Townsend	Kansas City Chiefs	45.58
2.	Michael Dickson	Seattle Seahawks	44.42
3.	Johnny Hekker	Carolina Panthers	44.12
4.	Ryan Stonehouse	Tennessee Titans	44.03
5.	AJ Cole	Las Vegas Raiders	43.90
6.	Logan Cooke	Jacksonville Jaguars	43.78
7.	Tress Way	Washington Commande	ers 42.89
8.	Bryan Anger	Dallas Cowboys	42.84
9.	Cameron Johnston	Houston Texans	42.59
10.	Drue Chrisman	Cincinnati Bengals	42.57

## SINGLE-GAME GROSS AVERAGE, TEAM HISTORY

Against the Los Angeles Chargers on Sept. 17, 2023, **Ryan Stonehouse** established a new franchise single-game record with a gross average of 61.2 yards per punt (minimum four punts to qualify), totaling 306 yards on five punts. It topped **Brett Kern's** previous franchise record of 60.5 yards, set on Oct. 25, 2020 against Pittsburgh.

In only his second season, Stonehouse has recorded five of the franchise's top 11 single-game gross punting averages (minimum four punts).

Highest single-game gross punting average, franchise history (min. 4 punts):

				_	Gross
Play	/er	Date	Opponent	Punts	Avg
1.	Ryan Stonehouse	9/17/23	L.A. Chargers	5	61.2
2.	Brett Kern	10/25/20	Pittsburgh	4	60.5
3.	Greg Montgomery	12/27/92	Buffalo	5	59.2
4.	Greg Montgomery	9/19/93	at San Diego	5	57.6
5.	Craig Hentrich	11/4/01	Jacksonville	4	57.5
6.	Ryan Stonehouse	12/4/22	at Philadelphia	7	57.3
7.	Ryan Stonehouse	9/11/22	N.Y. Giants	6	57.0
8.	Brett Kern	9/24/17	Seattle	6	56.8
9.	Brett Kern	11/12/17	Cincinnati	6	56.5
10.	Ryan Stonehouse	12/18/22	at L.A. Chargers	7	56.0
11.	Ryan Stonehouse	9/19/22	at Buffalo	6	55.5





## FRANCHISE SINGLE-SEASON LEADERS

As a rookie in 2022, Ryan Stonehouse set franchise and NFL records with a 53.10 gross punting average. His 44.03 net average ranked second in franchise history, while his 90 punts tied for the fourth-highest figure for the organization.

#### Highest gross punting average in a season, franchise history:

Play	yer	Season	Gross Average	
1.	Ryan Stonehouse	2022	53.10	
2.	Brett Kern	2017	49.71	
3.	Brett Kern	2012	47.59	
4.	Brett Kern	2015	47.44	
5.	Craig Hentrich	1998	47.22	
6.	Brett Kern	2019	47.08	
7.	Brett Kern	2018	47.07	
8.	Greg Montgomery	1992	46.92	
9.	Brett Kern	2014	46.80	
10.	Greg Montgomery	1993	45.59	

#### Highest net punting average in a season, franchise history:

Play	ver	Season	Net Average	
1.	Brett Kern	2017	44.56	
2.	Ryan Stonehouse	2022	44.03	
3.	Brett Kern	2019	43.12	
4.	Brett Kern	2018	41.69	
5.	Brett Kern	2014	40.76	
6.	Brett Kern	2021	40.43	
7.	Brett Kern	2012	40.36	
8.	Brett Kern	2015	40.34	
9.	Brett Kern	2013	39.70	
10.	Brett Kern	2011	39.37	

#### Most punts in a season, franchise history:

Play	er	Season	Punt	
1.	Rich Camarillo	1994	96	
2.	Cliff Parsley	1979	93	
3.	Cliff Parsley	1978	91	
4.	Ryan Stonehouse	2022	90	
	Craig Hentrich	1999	90	
6.	Craig Hentrich	2006	88	
	John James	1984	88	
	Lee Johnson	1986	88	
	Brett Kern	2015	88	
	Brett Kern	2014	88	

## TITANS PRACTICE SQUAD CAPSULES



2023 Regular Season Week 4: Titans vs. Bengals

## TITANS **PRACTICE SQUAD**

<b>No.</b> 28 29 33	Carter, Shyheim Cruikshank, Dane Garror, Eric	Pos DB DB DB	Ht 5-10 6-1 5-8	209 174	1 6 R	College Alabama Arizona Louisiana-Lafayette
82	Harrison, Tre'Shaun	WR	5-11	188	R	Oregon State
94 38	Johnson, Jaleel Marsh, Armani	DT DB	6-3 5 <b>-</b> 9	316 182	7 R	lowa Washington State
69	McLendon Jr., TK	DE	6-4	275	R	Eastern Kentucky
73	Murray, Justin	Τ	6-5	315	6	Cincinnati
89	Odukoya, Thomas	TE	6-6	253	1	Eastern Michigan
61	Ojukwu, John	OL	6-5	309	R	Boise State
35	Patrick, Jacques	RB	6-2	239	1	Florida State
92	Peevy, Jayden	DT	6-5	308	1	Texas A&M
86	Rader, Kevin	TE	6-4	250	3	Youngstown State
76	Rupcich, Andrew	OL	6-6	318	1	Culver-Stockton
48	Rush, Thomas	OLB	6-3	251	R	Minnesota
13	York, Cade	K	6-1	206	2	Louisiana State

#### 28 - DB SHYHEIM CARTER

#### 5-10, 194, 2nd Year, Alabama

- ➤ The Titans re-signed Carter to the practice squad on Jan. 3, 2023 after he previously served on the practice squad from Week 5 to Week 9 of 2023. He also spent time on the team's practice squad in 2021.
- In 2022, he spent a total of six games on the practice squad.
- > Carter originally entered the NFL as an undrafted college free agent with the New York Jets in 2020.
- ➤ He also spent time with Atlanta (2020) and Houston (2021).
- > The Kentwood, La., native tallied 101 tackles, three interceptions, two of which were returned for touchdowns, 18 passes defensed and two forced fumbles in 50 games at the University of Alabama.

#### 29 - DB DANE CRUIKSHANK

#### 6-1, 209, 6th NFL Season, Arizona

- Signed to practice squad on September 25, 2023.
- Earlier in 2023, he signed with the Jets before being released prior of the start of the regular season.
- > The Chino Hills, Calif., native was selected by the Titans in the fifth round (152nd overall) of the 2018 NFL Draft.
- > Prior to rejoining the Titans, he appeared in 52 career games with the Titans, Bears and Jets. He started four games and totaled 66 tackles, one tackle for loss, one interception, two passes defensed and one forced fumble.
- > In 2022, he played in eight games for the Bears before being placed on injured reserve.
- From 2018-21, Cruikshank played in 44 games with the Titans. From 2018-19, Cruikshank tallied 18 special teams tackles which ranked second on the squad.
- In 2019, Cruikshank totaled a career-high 10 special teams tackles, which ranked second on the team, and blocked one extra point and one field goal. He saw action as a reserve in all 16 games and all three postseason contests. He tied for the team lead in special teams tackles four times in
- In 2018, he scored his first career touchdown with a 66-yard reception on a fake punt against Houston (9/16) and was named AFC Special Teams Player of the Week.

## TITANS PRACTICE SQUAD CAPSULES

2023 Regular Season Week 4: Titans vs. Bengals

> During a two-year career at Arizona (2016-2017), he started all 25 games at 'spur' safety and cornerback. Cruikshank recorded 135 tackles, 1.5 sacks, seven tackles for loss, 17 passes defensed, one forced fumble and intercepted five passes for 68 yards.

#### 33 - DB ERIC GARROR

#### 5-8, 174, Rookie, Louisiana-Lafayette

- > Eric Garror was signed by the Titans as a rookie free agent on May 15, 2023 after a rookie camp tryout.
- In four seasons at Louisiana-Lafayette (2018-22), he appeared in 62 games and recorded 129 tackles, three tackles for loss, 35 passes defensed, one sack and nine interceptions. He also returned 93 punts for 778 yards and three touchdowns.
- > As a graduate in 2022, he played in 13 games and recorded 26 tackles, two interceptions and eight passes defense. He returned 26 punts for 392 yards and two touchdowns, ranking third in the nation with an average of 15.1 yards per punt return. He also returned three kickoffs for 51 yards. he was a first-team All-Sun Belt Conference selection.
- As a senior in 2021, he appeared in 14 games and tallied 23 tackles, two interceptions and nine passes defensed. He also returned 24 punts for 139 yards and three kickoffs for 38 yards. He earned second-team All-Sun Belt Conference honors.
- He is a native of Mobile, Ala.

#### 82 - WR TRE'SHAUN HARRISON

#### 5-11, 188, Rookie, Oregon State

- Tre'Shaun Harrison was signed by the Titans as a rookie free agent on
- ➤ In three seasons at Oregon State (2020-22), he played in 27 games with 17 starts. His career totals included 90 receptions for 1,147 yards and eight touchdowns. His yardage total tied for 29th in the Oregon State record books.
- As a senior in 2022, he started all 12 games for the Beavers and led the offense with 52 receptions for 604 yards (11.6-yard average) and scored four touchdowns. He earned All-Pac-12 honorable mention.
- ➤ He transferred to Oregon State after two seasons at Florida State (2018-19), where he saw action in 24 games. He recorded 37 receptions for 355 yards and three touchdowns with the Seminoles and also had nine kickoff returns for 174 yards.
- He is a native of Seattle, Wash.

## 94 - DT JALEEL JOHNSON

#### 6-3, 316, 7th Year, Iowa

- ➤ Jaleel Johnson was added to the practice squad on Sept. 20, 2023 after initially spending time with the Titans during the 2023 offseason and training
- > Prior to 2023, he spent a total of six NFL seasons with the Minnesota Vikings (2017-20), Houston Texans (2021-22) and Atlanta Falcons (2022). In 74 career games during that time, he logged 21 starts, 125 tackles, 6.5 sacks, 11 tackles for loss, one forced fumble and two fumble recoveries.
- In 2022, he split the season between Atlanta (six games) and Houston (three games, one start). He totaled 15 tackles, one sack and one fumble recovery.
- In 2020, Johnson started all 16 games for the Vikings and totaled 44 tackles, 1.5 sacks and three tackles for loss.
- ➤ The Brooklyn, N.Y., native entered the NFL as a fourth-round selection by the Vikings in the 2017 NFL Draft from the University of Iowa, where he earned first-team All-Big 10 honors as a senior. During his Hawkeye career, he tallied 112 tackles and 13 sacks in 47 games.

#### 38 - DB ARMANI MARSH

#### 5-9, 182, Rookie, Washington State

- Armani Marsh was signed by the Titans as a rookie free agent on May 15, 2023 after a rookie camp tryout.
- In six seasons at Washington State (2017-22), Marsh appeared in 46 games with 31 starts, totaling 184 tackles, 10 tackles for loss, two sacks, 17 passes defensed, two forced fumbles and four interceptions, including one returned for a touchdown. He was a two-time captain for the Cougars (2021-22).
- As a graduate in 2022, he appeared in 12 games with 11 starts and recorded 67 tackles, three tackles for loss, two sacks, seven passes defensed and one interception. He was named All-Pac-12 Conference honorable mention.
- As a senior in 2021, he started in 12 games and led the team with three interceptions, including one he returned for a touchdown. He ranked third on the team with 70 tackles and added 5.5 tackles for loss, seven passes defensed and two forced fumbles. He earned the seventh-best overall cornerback coverage grade in the Pac-12, according to PFF College and earned All-Pac-12 Conference honorable mention.
- > The Spokane, Wash. native was put on scholarship prior to the 2019 season after enrolling in 2017 as a preferred walk-on.

#### 69 - DE TK McLENDON JR.

#### 6-4, 275, Rookie, Eastern Kentucky

- > TK McLendon Jr. was signed by the Titans as a rookie free agent on May 12, 2023.
- In two seasons at Eastern Kentucky (2021-22), he appeared in 21 games with 15 starts. He transferred to Eastern Kentucky from Louisiana State after the 2020 season and switched positions from tight end to defensive
- As a graduate in 2022, started all 12 games for Eastern Kentucky and led the team with 11.5 tackles for loss and six sacks. He added 58 tackles, two pass breakups, one forced fumble and one fumble recovery. He was an All-ASUN selection.
- > He appeared in three games over two seasons at Louisiana State (2019-20).
- Prior to attending Louisiana State, he was a tight end at Copiah-Lincoln Community College (2017-18), where he appeared in 18 games over two years and recorded eight receptions for 106 yards and two touchdowns.
- > He is a native of Soperton, Ga.

#### 73 - T JUSTIN MURRAY

#### 6-5, 315, 6th Year, Cincinnati

- Justin Murray joined the Titans as a free agent on August 5, 2023.
- > Prior to joining the Titans, Murray played in 37 games over five NFL seasons and started 20 of them. He saw action with the Raiders, Cardinals and Bills.
- In 2022, he played in five games for the Bills.
- In 2021, Murray played in three games with one start for the Cardinals.
- ➤ He recorded a career-high 14 games played and 12 starts for Arizona in 2019.
- > He was initially signed by the Broncos as an undrafted free agent in
- > At the University of Cincinnati, Murray played from 2012 to 2015 after redshirting in 2011. During his senior season, he started all 13 games.
- Native of Cincinnati, Ohio. His cousin, Rico Murray, played defensive back for the Bengals from 2009-11.

## **TITANS PRACTICE SQUAD CAPSULES**

#### 89 - TE THOMAS ODUKOYA

TennesseeTitans.com/Media

#### 6-6, 253, 1st Year, Eastern Michigan

- > Thomas Odukoya joined the Titans on May 13, 2022 as part of the NFL's International Player Pathway program, which allows participating teams a practice squad roster exemption.
- > In 2022, Odukoya spent the entire season on the Titans practice squad as an international allocation.
- > A native of Almere, Netherlands, Odukoya played four seasons at Eastern Michigan University (2018-21), where he saw action in 40 games with 30 starts. His career totals included 21 catches for 194 yards and four touchdowns.
- > As a graduate in 2021, he started all 13 games and tallied career-best marks in receptions (13) and receiving yards (130) and tied his career-high mark with two touchdowns.
- ➤ He earned a scholarship to Eastern Michigan after competing at Garden City (Kan.) and West Hills-Coalinga (Calif.) junior colleges.

#### 61 - OL JOHN OJUKWU

#### 6-5, 309, Rookie, Boise State

- > John Ojukwu (last name pronounced "oh-JOO-koo") was signed by the Titans as a rookie free agent on May 12, 2023.
- ➤ In six seasons at Boise State (2017-22), he played in 56 games with 51 starts. He made 18 starts as a right tackle during his first two seasons and then transitioned to left tackle and started in all 33 games he played in his final three seasons. He ended his career with 43 consecutive starts.
- ➤ As a graduate in 2022, he was the only Bronco to start all 14 games on offense. He did not allow a sack and did not commit a false start or a holding penalty. He was a team captain and was named to the All-Mountain West first team.
- > As a senior in 2021, he started all 12 games at left tackle and was named to the All-Mountain West first team.
- He is a native of Boise. Idaho.

#### 35 - RB JACQUES PATRICK

#### 6-2, 239, 1st NFL Season, Florida State

- > Re-signed to the practice squad on Sept. 14 after initially joining the Titans on Aug. 14 and spending the remainder of the preseason with the team.
- ➤ In 2023, Patrick played with the XFL's San Antonio Brahmas, finishing with 443 rushing yards and five touchdowns.
- > Previously played in two NFL games, both with the 49ers in 2021, when he carried the ball twice for 12 yards. He also spent time with the Bengals, Panthers. Ravens and Broncos.
- > At Florida State, Patrick played 45 games with 13 starts and finished his career with 1,790 yards and 17 touchdowns for the Seminoles. He finished in the top 20 (16th and 15th, respectively) in school history in those categories.
- ➤ A native of Orlando, Fla., he was the Florida Gatorade Player of the Year as a senior at Timber Creek High School (2014).

#### 92 - DE JAYDEN PEEVY

#### 6-5, 308, 1st Year, Texas A&M

- ➤ Jayden Peevy was signed by the Titans as a rookie free agent on May 13, 2022.
- ➤ In 2022, he spent his entire rookie season on the team's practice squad. He appeared in one game as a reserve (Dec. 29 vs. Dallas).
- ➤ In five seasons at Texas A&M (2017-21), he appeared in 58 games with 24 starts and totaled 137 career tackles, 19 tackles for loss, 7.5 sacks, one interception, eight passes defensed, one forced fumble, one fumble recovery and four blocked kicks.
- > As a redshirt senior in 2021, he started all 11 games and posted a career-high 43 tackles and six tackles for loss. He added two sacks, one interception, a career-best four passes defensed and one forced fumble.
- ➤ He is a native of Bellaire, Texas.

#### 86 - TE KEVIN RADER

#### 6-4, 250, 2nd Year, Youngstown State

- ➤ Kevin Rader joined the Titans in 2022. He was signed to the practice squad on Sept. 1, 2022 and signed to the 53-man roster on Sept. 22, 2022.
- ➤ In 2022, he appeared in 14 games with two starts and ranked fourth on the team with nine special teams tackles.
- > Prior to joining the Titans, Rader appeared in seven career NFL games, all with the Pittsburgh Steelers. His totals included two receptions for eight yards and three special teams tackles.
- > In 2021, Rader registered six games played, one start and two receptions for eight yards with the Steelers.
- ➤ After originally entering the NFL as an undrafted free agent with the Green Bay Packers in 2018, Rader spent the majority of 2019 and 2020 on the Steelers practice squad.
- ➤ A native of Pittsburgh, Pa., Rader played 42 games for Youngstown State University, totaling 44 receptions for 601 yards and four touchdowns during his college career.

#### 76 - OL ANDREW RUPCICH

#### 6-6, 318, 1st Year, Culver-Stockton

- ➤ Andrew Rupcich (last name pronounced "RUPP-sitch") was signed by the Titans as a rookie free agent on May 13, 2022.
- ➤ In 2022, he spent all 17 games on the Titans practice squad.
- > During his college career, Rupcich appeared in 48 games, registering 48 consecutive starts at left tackle. He became the first three-time All-American at the same position in the NAIA.
- > As a fifth-year senior in 2021, he started all 11 games at left tackle and earned first-team All-American honors from the Associated Press, NAIA, and the American Football Coaches Association.
- > He is a native of Wonder Lake, III.

## 48 - OLB THOMAS RUSH

#### 6-3, 251, Rookie, Minnesota

- > Thomas Rush was signed by the Titans as a rookie free agent on May 12, 2023.
- ➤ In five seasons at the University of Minnesota (2018-22), Rush played in 58 games with 19 starts and recorded 86 tackles, 13.5 tackles for loss, 8.5 sacks, five passes defensed, one forced fumble and one fumble recovery.
- ➤ As a graduate in 2022, he started all 13 games and tallied 34 tackles, 2.5 tackles for loss, 1.5 sacks, two passes defensed and one forced fumble. He was named All-Big Ten honorable mention.
- > As a senior in 2021, he appeared in 13 games with five starts and notched 31 tackles, 7.5 tackles for loss, 5.5 sacks and one pass defensed.
- > He is a native of Marysville, Ohio.

#### 13 - K CADE YORK

#### 6-1, 206, 2nd Year, Louisiana State

- > Cade York was signed by the Titans to the practice squad on Aug. 31, 2023.
- > York entered the NFL as a fourth-round selection by the Cleveland Browns in the 2022 NFL Draft
- > As a rookie in 2022, York connected on 24 of 32 field goal attempts with a long of 58 yards. He also went 35-of-37 on extra points to finish the campaign with 107 total points.
- ➤ Over a three-year career at Louisiana State, he appeared in 37 games and made 54 of his 66 field goal attempts (81.8%), including 15 successful field goals on 19 attempts from 50-plus yards. He was 164-of-168 on extra points to finish his college career with 326 points.
- He is a native of McKinney, Texas.



## **CONTACT INFORMATION**

Titans Practice Facility/Training Camp Site: Ascension Saint Thomas Sports Park 460 Great Circle Road Nashville, TN 37228

Nissan Stadium: One Titans Way Nashville, TN 37213

Media Resources: www.TennesseeTitans.com/media

#### Phone:

(615) 565-4000 (main) (615) 565-4100 (media relations) (615) 565-4200 (ticket office)

#### **Titans Football Communications:**

**Robbie Bohren** 

Vice President of Football Communications rbohren@titans.nfl.com

Jim Wyatt

Senior Writer/Editor jwyatt@titans.nfl.com

**Dwight Spradlin** 

Director of Football Communications dspradlin@titans.nfl.com

**Jared Puffer** 

Associate Director of Football Communications jpuffer@titans.nfl.com

**Kaylee Connors** 

Coordinator of Football Communications kconnors@titans.nfl.com

Travis McDaniel

Football Communications Seasonal Assistant tmcdaniel@titans.nfl.com



## **TITANS TV RATINGS**

Page 92

2023 Titans television ratings in the Nashville market:

Date/Opp	Day/Time	Network	Rating/ Share	HH (000)	Rank
9/10 at NO	Sun. noon	CBS	20.2/55	236	1
9/17 vs. LAC	Sun. noon	CBS	19.8/55	231	1
9/24 at Cle	Sun. noon	CBS	TBA	TBA	TBA
10/1 vs. Cin	Sun. noon	FOX			
10/8 at Ind	Sun. noon	CBS			
10/15 vs. Bal (London	)Sun. 8:30 a.m.	NFLN			
10/29 vs. Atl	Sun. noon	CBS			
11/2 at Pit	Thu. 7:15 p.m.	Prime Video			
11/12 at TB	Sun. noon	CBS			
11/19 at Jax	Sun. noon	CBS			
11/26 vs. Car	Sun. noon	FOX			
12/3 vs. Ind	Sun. noon	CBS			
12/11 at Mia	Mon. 7:15 p.m.	ESPN			
12/17 vs. Hou	Sun. noon	CBS			
12/24 vs. Sea	Sun. noon	CBS			
12/31 at Hou	Sun. noon	FOX			
TBD vs. Jax	TBD	TBD			
2023 Regular Se	ason Average		20.0/55	234	

Previous yearly Titans television ratings in the Nashville market (regular season only):

l	Season	Rtg/Shr/(000)	Season	Rtg/Shr/(000)	Season	Rtg/Shr
l	2022*	21.2/50/245	2013	25.0/41/259	2005	21.8/42
l	2021	27.1/50/239	2012	23.5/39/239	2004	26.5/48
l	2020	25.8/47/239	2011	27.7/46/285	2003	33.4/57
l	2019	24.1/44/238	2010	30.2/50/313	2002	26.8/49
l	2018	22.7/39/232	2009	30.9/50/315	2001	24.5/42
l	2017	19.9/35/204	2008	32.4/55/327	2000	29.1/50
l	2016	22.0/38/221	2007	28.6/49/276	1999	19.8/35
l	2015	21.3/37/211	2006	23.0/42/217		
l	2014	20.7/36/209				

<sup>\*</sup> New ratings methodology instituted in January 2022, resulting in less meaningful comparisons to prior years across all programming.

## **TITANS PODCAST**



The OTP: Official Titans Podcast

Hosted by Mike Keith and Amie Wells, The OTP features contributions from TennesseeTitans.com senior writer/editor Jim Wyatt, Titans Radio analyst Dave McGinnis and various Titans players and guests each week.

**GAME PREVIEW** 

## TITANS TV PROGRAMMING



## **Titans All Access**

Airs locally throughout the season on Nashville's FOX 17 on Friday nights at 11:05 p.m., on MyTV 30 on Saturdays at 10;30 a.m., and on CW58 on Saturdays at 3 p.m.

Titans All Access also has affiliates in Chattanooga, Knoxville, Memphis, Jackson, Huntsville, Ala., and Paducah, Ky.



### The Mike Vrabel Show

Airs throughout the season on Tuesday nights at 6:30 p.m. CT on WKRN Channel 2.



## **Titans Gameday**

Chris Harris, Dave McGinnis and Mike Keith get you the last word before kickoff on Titans Gameday, Sundays at 10:30am on WSMV4.

## **TITANS RADIO**



Titans Radio brings football to fans across the Mid-South in one of the NFL's largest radio networks, including Nashville flagship 104.5 The Zone. Play-by-play announcer Mike Keith connection with pro football across the Mid-South dates back to 1996, a year before the Oilers arrived in Tennessee, and he became the "Voice of the Titans" in 1999. Former Titans assistant coach and NFL head coach Dave McGinnis began serving as Titans Radio's color analyst in 2017, while Titans Radio gameday host Rhett Bryan's involvement with the broadcast dates back to 1997. Amie Wells has been reporting on the sidelines since 2018. Former Tennessee Volunteer and NFL offensive lineman Ramon Foster joins the Titans Radio crew in 2023.

#### TITANS RADIO WEEKLY PROGRAMMING

#### Monday:

2023 Regular Season Week 4: Titans vs. Bengals

"The Mike Vrabel Show" | 6-7 p.m. | Titans Radio/104.5 The Zone

"Mac Talk" with Dave McGinnis & Rhett Bryan | 6-7 p.m. | 104.5 The Zone

### Wednesday:

"Titans Tonight" with Keith Bulluck | 6-7 p.m. | Titans Radio/104.5 The Zone

#### Sunday (Noon Kickoff):

"Countdown to Kickoff" | 10-11 a.m. | 104.5 The Zone "Titans Countdown" | 11 a.m.-12 p.m. | Titans Radio/104.5 The Zone "Titans Talkback" | 3-5 p.m. | 104.5 The Zone

## **TITANS RADIO AFFILIATES**

Flagship			
Nashville	WGFX	FM	104.5
Tonnococo			
Tennessee			
Camden	WRJB	FM	95.9
	WFWL	AM	1220
Chattanooga	WGOW	FM	102.3
		AM	1150
Clarksville	WKFN	AM	540
		FΜ	104.1
Cleveland	WCLE	FΜ	104.1
Columbia	WKOM	FM	101.7
Cookeville	WKXD	FM	106.9
Dickson	WDKN	AM	1260
Franklin	WAKM	AM	950
Greeneville	WIKQ	FM	103.1
Jackson	WZDQ	FM	102.3
Knoxville	WOKI	FM	98.7
Lebanon	WANT	FM	98.9
Lebanon	WCOR	AM	1490
Lewisburg	WJJM	FM	94.3
Manchester	WMSR	FM	107.9
		AM	1320
Memphis	WKIM	FM	98.9
Morristown	WCRK	FM	105.7
Nashville	WGFX	FM	104.5
Shelbyville	WZNG	FM	100.9
,		AM	1400
Tri-Cities	WXSM	AM	640
Union City	WQAK	FM	105.7

ı				
ı	Tennessee			
ı	Waverly	WQMV	FM	93.5
ı	•		AM	1060
	Winchester	WCDT	AM	1340
	Alabama			
ı	Birmingham	WJOX	FM	94.5
ı	Bridgeport	WJTW	AM	1480
ı	Florence	WQLT	FM	107.3
ı	Huntsville	WUMP	AM	730
ı			FM	103.9
ı	Huntsville	WVNN	AM	770
ı			FM	92.5
	Scottsboro	WWIC	AM	1050
	Kentucky			
ı	Benton	WCBL	AM	1290
ı	Bowling Green	WPTQ	FM	105.3
ı	Cadiz	WKDZ	FM	106.5
ı	Columbia	WAIN	FM	101.9
ı			AM	1270
ı	Henderson	WSON	AM	860
			FM	96.5
	Madisonville	WWKY	FM	97.7
	Owensboro	WVJS	FM	92.9
ı			AM	1420

## TennesseeTitans.com/Media

### NISSAN STADIUM GAMEDAY MEDIA INFORMATION

#### **MEDIA RELATIONS CONTACTS**

Titans Media Relations (Press Box Seats 1-7): (615) 565-4450

Robbie Bohren, Vice President, Football Communications

Dwight Spradlin, Director of Football Communications

Jared Puffer, Associate Director of Football Communications (Field Contact)

Kaylee Connors, Coordinator of Football Communications

Travis McDaniel, Football Communications Seasonal Assistant (Media Will Call) Visiting Team Media Relations (Press Box Seats 29-32): (615) 565-4452

#### **DIRECTIONS TO NISSAN STADIUM**

FROM AIRPORT TO NISSAN STADIUM (APPROXIMATELY 15 MINUTES): Take I-40 West toward Nashville/Memphis to I-24 West (before downtown). Exit at James Robertson Parkway (Exit 48). Turn left at first light (Interstate Drive). Turn right on Woodland Street. Nissan Stadium will be on the left. Follow signs to parking lot ("M" lot on northwest corner/river side of stadium).

#### NISSAN STADIUM MEDIA WILL CALL/MEDIA ENTRANCE

The media will call window and media entrance are located in the northwest corner of Nissan Stadium near Gate 6. The media will call window opens three hours prior to kickoff.

#### **FIELD MEDIA VESTS**

All members of the media with field access during the game must wear a media vest. Still and video photographers will be issued tan vests, while team-affiliated photographers and videographers (scoreboard, social, coaches' shows, etc.) will be issued gray vests. Additionally, media with in-game field access will be issued an armband. All vests and armbands must be obtained prior to each game at the checkintable. Vest check-in is located on the third-floor landing near the press box. All vests must be returned at the conclusion of the game to Titans personnel or to the vest check-in table.

#### NISSAN STADIUM PRESS BOX INTERNET ACCESS

Wireless internet access is available free of charge in the Nissan Stadium press box. The login information will be available upon arrival in the press box. A limited number of ethernet lines also are available. Accessing the wireless network works the same in the Nissan Stadium press box as it does in most areas with free connectivity. Titans staff may be able to assist in a limited manner, but you should first contact your company's I.T. department with any questions.

#### FROM NISSAN STADIUM PRESS BOX TO INTERVIEW ROOMS

Take the press box elevator (Level 3) to field level (Level 1). The Titans interview room is immediately on the right. Turn left and continue straight along the concourse to reach the visiting team's interview room (white line).

#### POSTGAME POLICIES

Reporters with press box credentials will not be allowed on the field during pre-game activities or during the game itself. Press box credentials do NOT provide access to the field at the two-minute warning in the fourth quarter. Media will be allowed to gather in the Titans interview room to watch the end of the game or remain in the press box to make the short walk down to the field level at the conclusion of the game. Interviews with Titans players are not permitted on the field following the game. The press conference will begin approximately 10 minutes following the conclusion of the game and will be held in the interview room across from the Titans locker room. Key players also will be brought to the interview room. Simultaneously, the locker room will open to credentialed media members with a working function. The press conference audio will be played live over the press box speakers.

#### **POSTGAME QUOTES**

Quotes from each team's head coach and key players will be transcribed and distributed throughout the Nissan Stadium press box following the game. The quotes also will be available at <a href="https://www.TennesseeTitans.com/media">www.TennesseeTitans.com/media</a>.

#### POOL REPORTS

Pool reporters are assigned by the Pro Football Writers of America. Requests for pool reports with game officials must be made in advance through the home team's media relations. Interviews will be conducted virtually. Pool reports will be recorded, transcribed and then distributed in the press box.

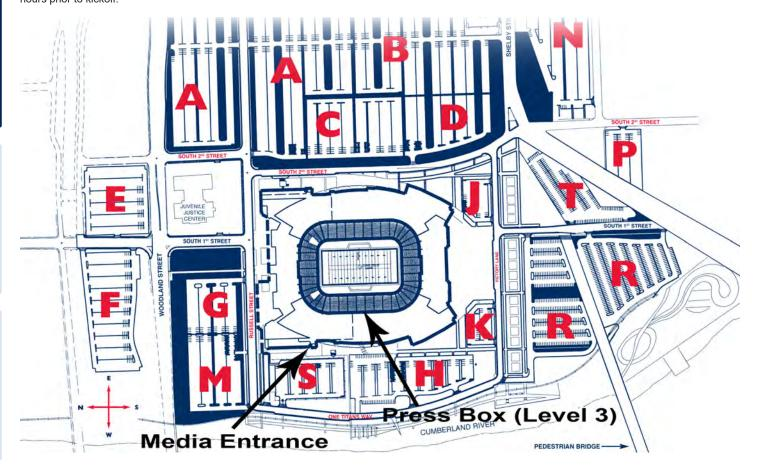
#### **EXITING NISSAN STADIUM**

FROM NISSAN STADIUM PRESS BOX TO STADIUM EXIT: Cross the press box catwalk to the third floor lobby. Take the stairs or elevator one floor down to Level 2. Exit through the doors and walk right to get to the "M" lot.

FROM NISSAN STADIUM TO AIRPORT (APPROXIMATELY 15 MINUTES): Take I-24 East toward Chattanooga to I-40 East toward Knoxville. The airport is at Exit  $^{216}$ 

## **NISSAN STADIUM PARKING AND MEDIA ENTRANCE**

The media will call window and media entrance are located in the northwest corner of Nissan Stadium near Gate 6. The media will call window opens three hours prior to kickoff.



**NFLN** 

FOX

**CBS** 

FOX

Sunday, November 12, 2023

Cle at Bal

Hou at Cin

SF at Jax

Ind vs NE (Frankfurt) 3:30p (CET)

1:00p (ET)

1:00p (ET)

1:00p (ET)

#### TennesseeTitans.com/Media 2023 Regular Season Week 4: Titans vs. Bengals 2023 NFL SCHEDULE Games grouped by start times and listed alpha-LAR at Cin (Mon) 8:15p (ET) **ESPN** Jax at NO (Thu) 7:15p (CT) Prime Video betically by home team. Times listed are local. Sunday, October 22, 2023 WEEK 4 Det at Bal 1:00p (ET) **FOX** WEEK 1 Thursday, September 28, 2023 LV at Chi 12:00p (CT) FOX Thursday, September 7, 2023 Det at GB (Thu) 7:15p (CT) Prime Video Cle at Ind 1:00p (ET) **CBS** Det at KC (Thu) Detroit, 21-20 Sunday, October 1, 2023 Buf at NE **CBS** 1:00p (ET) Sunday, September 10, 2023 Atl vs Jax (Wembley) 2:30p (BST) ESPN+ Was at NYG **CBS** 1:00p (ET) Car at Atl Atlanta, 24-10 Mia at Buf 1:00p (ET) **CBS** Atl at TB 1:00p (ET) **FOX** Hou at Bal Baltimore, 25-9 Min at Car 1:00p (ET) FOX Pit at LAR 1:05p (PT) FOX Cin at Cle Cleveland, 24-3 Den at Chi 12:00p (CT) **CBS** Ari at Sea 1:05p (PT) FOX Jax at Ind Jacksonville, 31-21 CBS CBS Bal at Cle 1:00p (ET) GB at Den 2:25p (MT) TB at Min Tampa Bay, 20-17 **CBS CBS** Pit at Hou 12:00p (CT) LAC at KC 3:25p (CT) Ten at NO New Orleans, 16-15 NBC\* LAR at Ind 1:00p (ET) FOX Mia at Phi 8:20p (ET) SF at Pit San Francisco, 30-7 TB at NO FOX 12:00p (CT) Monday, October 23, 2023 Ari at Was Washington, 20-16 Was at Phi FOX SF at Min (Mon) 7:15p (CT) **ESPN** 1:00p (ET) GB at Chi Green Bay, 38-20 FOX Cin at Ten 12:00p (CT) IV at Den Las Vegas, 17-16 WEEK 8 **CBS** IV at IAC 1:05p (PT) Mia at LAC Miami, 36-34 NE at Dal 3:25p (CT) FOX Thursday, October 26, 2023 Phi at NE Philadelphia, 25-20 FOX Ari at SF 1:25p (PT) TB at Buf (Thu) 8:15p (ET) Prime Video LAR at Sea LA Rams, 30-13 KC at NYJ **NBC** Sunday, October 29, 2023 8:20p (ET) Dal at NYG Dallas, 40-0 Monday, October 2, 2023 Hou at Car FOX 1:00p (ET) Monday, September 11, 2023 **ESPN** LAR at Dal FOX Sea at NYG (Mon) 12:00p (CT) 8:15p (ET) Buf at NYJ (Mon) NY Jets, 22-16 (OT) Min at GB 12:00p (CT) FOX WEEK 5 NO at Ind FOX 1:00p (ET) WEEK 2 Thursday, October 5, 2023 NE at Mia **CBS** 1:00p (ET) Thursday, September 14, 2023 8:15p (ET) NYJ at NYG **CBS** Chi at Was (Thu) Prime Video 1:00p (ET) Min at Phi (Thu) Philadelphia, 34-28 **CBS** Sunday, October 8, 2023 Jax at Pit 1:00p (ET) Sunday, September 17, 2023 Jax vs Buf (Tottenham) 2:30p (BST) **NFLN** Atl at Ten 12:00p (CT) **CBS** GB at Atl Atlanta, 25-24 Phi at Was FOX Hou at Atl 1:00p (ET) FOX 1:00p (ET) LV at Buf Buffalo, 38-10 Car at Det FOX Cle at Sea FOX 1:00p (ET) 1:05p (PT) Bal at Cin Baltimore, 27-24 Ten at Ind **CBS** Bal at Ari **CBS** 1:00p (ET) 1:25p (MST) Sea at Det Seattle, 37-31 (OT) NYG at Mia FOX **CBS** 1:00p (ET) KC at Den 2:25p (MT) Ind at Hou Indianapolis, 31-20 NO at NE 1:00p (ET) **CBS** Cin at SF 1:25p (PT) **CBS** Kansas City, 17-9 KC at Jax Bal at Pit 1:00p (ET) **CBS** Chi at LAC 5:20p (PT) NBC\* Chi at TB Tampa Bay, 27-17 Cin at Ari 1:05p (MST) FOX Monday, October 30, 2023 LAC at Ten Tennessee, 27-24 (OT) Phi at I AR 1:05p (PT) **FOX** LV at Det (Mon) **ESPN** 8:15p (ET) NYG at Ari NY Giants, 31-28 NYJ at Den **CBS** 2:25p (MT) San Francisco, 30-23 SF at LAR KC at Min 3:25p (CT) **CBS** WEEK 9 Dallas, 30-10 NYJ at Dal NBC\* Dal at SF 5:20p (PT) Thursday, November 2, 2023 Was at Den Washington, 35-33 Monday, October 9, 2023 Ten at Pit (Thu) 8:15p (ET) Prime Video Mia at NE Miami, 24-17 **ESPN** GB at LV (Mon) 5:15p (PT) Sunday, November 5, 2023 Monday, September 18, 2023 Mia vs KC (Frankfurt) 3:30p (CET) **NFLN** NO at Car (Mon) New Orleans, 20-17 WEEK 6 Min at Atl 1:00p (ET) FOX Pittsburgh, 26-22 Cle at Pit (Mon) Thursday, October 12, 2023 Sea at Bal 1:00p (ET) **CBS** Den at KC (Thu) Ari at Cle **CBS** 7:15p (CT) Prime Video 1:00p (ET) WEEK 3 LAR at GB FOX Sunday, October 15, 2023 12:00p (CT) Thursday, September 21, 2023 **NFLN** TB at Hou **CBS** Bal vs Ten (Tottenham) 2:30p (BST) 12:00p (CT) NYG at SF (Thu) San Francisco, 30-12 Was at Atl **CBS** Was at NE **FOX** 1:00p (ET) 1:00p (ET) Sunday, September 24, 2023 **CBS** Min at Chi 12:00p (CT) **FOX** Chi at NO 12:00p (CT) Ind at Bal Indianapolis, 22-19 **CBS CBS** Sea at Cin 1:00p (ET) Ind at Car 4:05p (ET) Ten at Cle Cleveland, 27-3 SF at Cle 1:00p (ET) FOX NYG at LV 1:25p (PT) **FOX** Atl at Det Detroit, 20-6 NO at Hou 12:00p (CT) FOX Dal at Phi 4:25p (ET) FOX NO at GB Green Bay, 18-17 Ind at Jax 1:00p (ET) **CBS** Buf at Cin 8:20p (ET) NBC\* Hou at Jax Houston, 37-17 Car at Mia 1:00p (ET) **CBS** Monday, November 6, 2023 Den at Mia Miami, 70-20 FOX Det at TR 1:00p (ET) LAC at NYJ (Mon) 8:15p (ET) **FSPN** LAC at Min L.A. Chargers, 28-24 **CBS** NE at LV 1:05p (PT) NE at NYJ New England, 15-10 Ari at LAR 1:25p (PT) FOX **WEEK 10** Buf at Was Buffalo, 37-3 Phi at NY,J 4:25p (ET) **FOX** Thursday, November 9, 2023 Car at Sea Seattle, 37-27 NYG at Buf 8:20p (ET) NBC\* Car at Chi (Thu) 7:15p (CT) Prime Video

Monday, October 16,

Thursday, October 19, 2023

Dal at LAC (Mon)

2023

5:15p (PT)

**ESPN** 

Dal at Ari

Chi at KC

Pit at LV

Phi at TB (Mon)

Monday, September 25, 2023

Arizona, 28-16

7:15p (ET)

Kansas City, 41-10

ABC

Pittsburgh, 23-18

Page 96

TennesseeTitans.com/Media

Den at Hou

**CBS** 

3:05p (CT)

Was at NYJ

CBS

1:00p (ET)

**2023 NFL SCHEDULE** NO at Min 12:00p (CT) FOX Cle at LAR 1:25p (PT) FOX Sea at Ten 12:00p (CT) **CBS** GB at Pit 1:00p (ET) **CBS** SF at Phi 4:25p (ET) **FOX** Jax at TB **CBS** 4:05p (ET) Ten at TB 1:00p (ET) **CBS** KC at GB 7:20p (CT) NBC\* Ari at Chi 3:25p (CT) FOX Atl at Ari 2:05p (MST) **CBS** Monday, December 4, 2023 Dal at Mia FOX 4:25p (ET) Det at LAC 1:05p (PT) **CBS** Cin at Jax (Mon) 8:15p (ET) ESPN\* NE at Den 6:15p (MT) **NFLN** NYG at Dal FOX Monday, December 25, 2023 3:25p (CT) Was at Sea FOX **WEEK 14** LV at KC (Mon) 12:00p (CT) **CBS** 1:25p (PT) NYJ at LV 5:20p (PT) NBC\* Thursday, December 7, 2023 NYG at Phi (Mon) 4:30p (ET) FOX Monday, November 13, 2023 NE at Pit (Thu) 8:15p (ET) Prime Video Bal at SF (Mon) 5:15p (PT) ABC Den at Buf (Mon) 8:15p (ET) **ESPN** Sunday, December 10, 2023 TB at Atl 1:00p (ET) CBS **WEEK 17** FOX **WEEK 11** I AR at Bal 1:00p (ET) Thursday, December 28, 2023 Thursday, November 16, 2023 Det at Chi 12:00p (CT) FOX NYJ at Cle (Thu) 8:15p (ET) Prime Video CBS Saturday, December 30, 2023 Cin at Bal (Thu) 8:15p (ET) Prime Video Ind at Cin 1:00p (ET) Sunday, November 19, 2023 Jax at Cle **CBS** Det at Dal (Sat) 7:15p (CT) ESPN/ABC 1:00p (ET) Dal at Car **FOX** Car at NO FOX Sunday, December 31, 2023 1:00p (ET) 12:00p (CT) Pit at Cle **CBS CBS CBS** Hou at NYJ Mia at Bal 1:00p (ET) 1:00p (ET) 1:00p (ET) Chi at Det 1:00p (ET) FOX Min at LV 1:05p (PT) FOX NE at Buf 1:00p (ET) **CBS** FOX FOX Atl at Chi **CBS** LAC at GB 12:00p (CT) Sea at SF 1:05p (PT) 12:00p (CT) Ari at Hou 12:00p (CT) **CBS** Buf at KC 3:25p (CT) **CBS** Ten at Hou 12:00p (CT) FOX Ten at Jax **CBS** Den at LAC **CBS** LV at Ind **CBS** 1:00p (ET) 1:25p (PT) 1:00p (ET) NBC\* **CBS** LV at Mia Phi at Dal **CBS** 1:00p (ET) 7:20p (CT) Car at Jax 1:00p (ET) NYG at Was 1:00p (ET) FOX Monday, December 11, 2023 LAR at NYG 1:00p (ET) FOX TB at SF FOX ESPN\* 1:05p (PT) Ten at Mia (Mon) 8:15p (ET) Ari at Phi 1:00p (ET) FOX NYJ at Buf **CBS** GB at NYG (Mon) 8:15p (ET) ABC\* NO at TB FOX 4:25p (ET) 1:00p (ET) Sea at LAR **CBS** SF at Was FOX 1:25p (PT) 1:00p (ET) NBC\* **WEEK 15** Pit at Sea FOX Min at Den 6:20p (MT) 1:05p (PT) Monday, November 20, 2023 Thursday, December 14, 2023 LAC at Den **CBS** 2:25p (MT) ESPN/ABC **CBS** Phi at KC (Mon) 7:15p (CT) LAC at LV (Thu) 5:15p (PT) Prime Video Cin at KC 3:25p (CT) Saturday, December 16, 2023 GB at Min NBC\* 7:20p (CT) TBD NFI N **WEEK 12 TBD** Thursday, November 23, 2023 TBD TBD **NFLN WEEK 18** GB at Det 12:30p (ET) FOX TBD **TBD NFLN** Saturday, January 6, 2024 Was at Dal 3:30p (CT) **CBS** Saturday Pool Date/Time/Network TBD Game TBD TBD ESPN/ABC\* SF at Sea 5:20p (PT) **NBC** Atl at Car **TBD** TBD Game TBD TBD ESPN/ABC\* Friday, November 24, 2023 Min at Cin **TBD TBD** Sunday, January 7, 2024 Chi at Cle Mia at NYJ 3:00p (ET) Prime Video **TBD** TBD Games TBD **TBD** CBS\* Sunday, November 26, 2023 Den at Det **TBD** TBD Games TBD **TBD** FOX\* FOX NO at Atl 1:00p (ET) Pit at Ind TBD TBD Games TBD TBD CBS\* Pit at Cin **CBS** Sunday, December 17, 2023 Games TBD **TBD** FOX\* 1:00p (ET) **CBS** FOX Jax at Hou 12:00p (CT) TB at GB 12:00p (CT) Game TBD **TBD** NBC\* TB at Ind **CBS** NYJ at Mia **CBS** Week 18 Game Pool Date/Time/Network TBD 1:00p (ET) 1:00p (ET) NE at NYG **FOX** NYG at NO 12:00p (CT) FOX Sea at Ari **TBD** 1:00p (ET) **TBD** Car at Ten 12:00p (CT) FOX Hou at Ten 12:00p (CT) **CBS** Pit at Bal **TBD TBD** LAR at Ari FOX SF at Ari **CBS** TB at Car **TBD** 2:05p (MST) 2:05p (MST) **TBD** Cle at Cin Cle at Den **FOX** Was at LAR **CBS TBD TBD** 2:05p (MT) 1:05p (PT) **CBS FOX** Min at Det KC at LV 1:25p (PT) Dal at Buf 4:25p (ET) **TBD TBD** Buf at Phi **CBS** Phi at Sea **FOX** Chi at GB **TBD TBD** 4:25p (ET) 1:25p (PT) Bal at LAC 5:20p (PT) NBC\* Bal at Jax 8:20p (ET) NBC\* Hou at Ind **TBD TBD** KC at LAC **TBD** Monday, November 27, 2023 Monday, December 18, 2023 **TBD** ESPN\* Chi at Min (Mon) 7:15p (CT) ESPN\* KC at NE (Mon) 8:15p (ET) Den at LV **TBD TBD** Buf at Mia TBD **TBD WEEK 13 WEEK 16** NYJ at NE TBD **TBD** Thursday, November 30, 2023 Thursday, December 21, 2023 Atl at NO **TBD TBD** Sea at Dal (Thu) 7:15p (CT) Prime Video NO at LAR (Thu) 5:15p (PT) Prime Video Phi at NYG TRD **TBD** Saturday, December 23, 2023 LAR at SF TBD Sunday, December 3, 2023 TBD LAC at NE 1:00p (ET) **CBS** Cin at Pit (Sat) 4:30p (ET) **NBC** Jax at Ten TBD **TBD** Det at NO 12:00p (CT) FOX Buf at LAC (Sat) 5:00p (PT) Peacock Dal at Was TBD **TBD** Atl at NYJ 1:00p (ET) FOX Sunday, December 24, 2023 Ari at Pit 1:00p (ET) **CBS** Ind at Atl 1:00p (ET) FOX \* - Select Prime Time games subject to change; Week 18 games TBD Car at TB 1:00p (ET) **CBS** GB at Car 1:00p (ET) FOX Ind at Ten 12:00p (CT) **CBS** Cle at Hou 12:00p (CT) **CBS** FOX Det at Min Mia at Was 1:00p (ET) 12:00p (CT) FOX

## TennesseeTitans.com/Media

					202	23 N	FL D	IVISIC	NAL STANDINGS
AFC East	W	L	Т	Pct	Home	Road	Conf	Div	NFC East
Miami Dolphins	3	0	0	1.000	1-0-0	2-0-0	3-0-0	1-0-0	Philadelphia Eagles
Buffalo Bills	2	1	0	.667	1-0-0	1-1-0	1-1-0	0-1-0	Dallas Cowboys
New England Patriots	1	2	0	.333	0-2-0	1-0-0	1-1-0	1-1-0	Washington Commanders
New York Jets	1	2	0	.333	1-1-0	0-1-0	1-1-0	1-1-0	New York Giants
AFC North	w	L	Т	Pct	Home	Road	Conf	Div	NFC North
Pittsburgh Steelers	2	1	0	.667	1-1-0	1-0-0	2-0-0	1-0-0	Green Bay Packers
Baltimore Ravens	2	1	0	.667	1-1-0	1-0-0	2-1-0	1-0-0	Detroit Lions
Cleveland Browns	2	1	0	.667	2-0-0	0-1-0	2-1-0	1-1-0	Minnesota Vikings
Cincinnati Bengals	0	2	0	.000	0-1-0	0-1-0	0-2-0	0-2-0	Chicago Bears
AFC South	w	L	т	Pct	Home	Road	Conf	Div	NFC South
Indianapolis Colts	2	1	0	.667	0-1-0	2-0-0	2-1-0	1-1-0	Tampa Bay Buccaneers
Houston Texans	1	2	0	.333	0-1-0	1-1-0	1-2-0	1-1-0	Atlanta Falcons
Jacksonville Jaguars	1	2	0	.333	0-2-0	1-0-0	1-2-0	1-1-0	New Orleans Saints
Tennessee Titans	1	2	0	.333	1-0-0	0-2-0	1-1-0	0-0-0	Carolina Panthers
AFC West	w	L	т	Pct	Home	Road	Conf	Div	NFC West
Kansas City Chiefs	2	1	0	.667			1-0-0		San Francisco 49ers
Las Vegas Raiders	1	2	0	.333		1-1-0			Seattle Seahawks
Los Angeles Chargers	1	2	0	.333		1-1-0			Los Angeles Rams
Denver Broncos	0	3	0	.000		0-1-0			Arizona Cardinals

NFC East	W	L	Т	Pct	Home	Road	Conf	Div
Philadelphia Eagles	2	0	0	1.000	1-0-0	1-0-0	1-0-0	0-0-0
Dallas Cowboys	2	1	0	.667	1-0-0	1-1-0	1-1-0	1-0-0
Washington Commanders	2	1	0	.667	1-1-0	1-0-0	1-0-0	0-0-0
New York Giants	1	2	0	.333	0-1-0	1-1-0	1-2-0	0-1-0
NFC North	W	L	Т	Pct	Home	Road	Conf	Div
Green Bay Packers	2	1	0	.667	1-0-0	1-1-0	2-1-0	1-0-0
Detroit Lions	2	1	0	.667	1-1-0	1-0-0	1-1-0	0-0-0
Minnesota Vikings	0	3	0	.000	0-2-0	0-1-0	0-2-0	0-0-0
Chicago Bears	0	3	0	.000	0-1-0	0-2-0	0-2-0	0-1-0
NFC South	w	L	Т	Pct	Home	Road	Conf	Div
NFC South Tampa Bay Buccaneers	<b>W</b>	<b>L</b>	<b>T</b>	<b>Pct</b> 1.000	<b>Home</b> 1-0-0	<b>Road</b> 1-0-0	<b>Conf</b> 2-0-0	<b>Div</b> 0-0-0
			_					
Tampa Bay Buccaneers	2	0	0	1.000	1-0-0	1-0-0	2-0-0	0-0-0
Tampa Bay Buccaneers Atlanta Falcons	2	0	0	1.000	1-0-0 2-0-0	1-0-0 0-1-0	2-0-0 2-1-0	0-0-0 1-0-0
Tampa Bay Buccaneers Atlanta Falcons New Orleans Saints	2 2 2	0 1 1	0 0	1.000 .667 .667	1-0-0 2-0-0 1-0-0	1-0-0 0-1-0 1-1-0	2-0-0 2-1-0 1-1-0	0-0-0 1-0-0 1-0-0
Tampa Bay Buccaneers Atlanta Falcons New Orleans Saints	2 2 2	0 1 1	0 0	1.000 .667 .667	1-0-0 2-0-0 1-0-0	1-0-0 0-1-0 1-1-0 0-2-0	2-0-0 2-1-0 1-1-0	0-0-0 1-0-0 1-0-0
Tampa Bay Buccaneers Atlanta Falcons New Orleans Saints Carolina Panthers	2 2 2 0	0 1 1 3	0 0 0 0	1.000 .667 .667 .000	1-0-0 2-0-0 1-0-0 0-1-0	1-0-0 0-1-0 1-1-0 0-2-0	2-0-0 2-1-0 1-1-0 0-3-0	0-0-0 1-0-0 1-0-0 0-2-0
Tampa Bay Buccaneers Atlanta Falcons New Orleans Saints Carolina Panthers  NFC West	2 2 2 0	0 1 1 3	0 0 0 0	1.000 .667 .667 .000	1-0-0 2-0-0 1-0-0 0-1-0	1-0-0 0-1-0 1-1-0 0-2-0	2-0-0 2-1-0 1-1-0 0-3-0	0-0-0 1-0-0 1-0-0 0-2-0
Tampa Bay Buccaneers Atlanta Falcons New Orleans Saints Carolina Panthers  NFC West San Francisco 49ers	2 2 2 0 <b>W</b> 3	0 1 1 3 <b>L</b>	0 0 0 0 <b>T</b>	1.000 .667 .667 .000 <b>Pct</b>	1-0-0 2-0-0 1-0-0 0-1-0 <b>Home</b> 1-0-0	1-0-0 0-1-0 1-1-0 0-2-0 <b>Road</b> 2-0-0	2-0-0 2-1-0 1-1-0 0-3-0 <b>Conf</b> 2-0-0	0-0-0 1-0-0 1-0-0 0-2-0 <b>Div</b> 1-0-0

x - Clinched Playoffs; y - Clinched Division; z - Clinched Home Field

2023 Season		NFL OFFENSE			AFC OFFENSE			2023 S	eason	NFL <u>DEFENSE</u>			AFC DEFENSE		
Week	Орр.	Tot	Rush	Pass	Tot	Rush	Pass	Week	Орр.	Tot	Rush	Pass	Tot	Rush	Pass
1	at NO	14	12	17	7	5	10	1	at NO	23	5	26	10	3	13
2	LAC	21	11	22	11	5	13	2	LAC	20	3T	28	9	1	14
3	at Cle	30	25T	29	14	12	14	3	at Cle	17	5	27	7	2	14
4	Cin							4	Cin						
5	at Ind							5	at Ind						
6	Bal							6	Bal						
7	Bye							7	Bye						
8	Atl							8	Atl						
9	at Pit							9	at Pit						
10	at TB							10	at TB						
11	at Jax							11	at Jax						
12	Car							12	Car						
13	Ind							13	Ind						
14	at Mia							14	at Mia						
15	Hou							15	Hou						
16	Sea							16	Sea						
17	at Hou							17	at Hou						
18 Final r	Jax egular se	ocon off	ionolivo ro	nkingo				18 Final r	Jax	ocon do	fensive ra	nkingo			
	in 2022	30	13	30	15	4	16		egulai se in 2022	23	1	32	13	1	16
	in 2022	17	5	24	9	4	13		in 2022	12	2	25	5	2	12
	in 2021	2T	2	23	2T	2	10	1	in 2021	28	19	29	14	9	16
	in 2019	12	3	21	5	2	9		in 2020	21	12	24	11	7	13
	in 2018	25	7	29	11	3	14	1	in 2018	8	18	6	5	8	4
	in 2017	23	15	23	9	8	11	1	in 2017	13	4	25	5	1	12
	in 2017	11	3	25	5	2	11		in 2017	20	2	30	11	i	16
	in 2015	30	25	25T	16	10	14	1	in 2015	12	18	7	8	12	3
	in 2014	29	26	22	14	14	11	1	in 2014	27	31	15	16	15	9
	in 2013	22	14	21	11	7	11	1	in 2013	14	20	11	8	8	6
	in 2012	26	21	22	12	10	11	1	in 2012	27	24	26	15	11	14
	in 2011	17	31	12	8	16	5	1	in 2011	18T	24	14	11	11	10
	in 2010	27	17	25	15	10	13	1	in 2010	26	20	29	13	10	14
	in 2009	12	2	23	6	2	10	1	in 2009	28	11T	31	14	5T	16
Titans	in 2008	21	7	27	10	3	12	Titans	in 2008	7	6	9	3	3	4
Titans	in 2007	21	5	27	10	3	14	Titans	in 2007	5	5	10	4	3	9
Titans	in 2006	27	5	30	12	3	15	Titans	in 2006	32	30	27	16	15	15
Titans	in 2005	17	23	9	10	12	5	Titans	in 2005	19	22	17	10	11	7
Titans	in 2004	11	14	10	6	10	5	Titans	in 2004	27	18	26	13	11	12
Titans	in 2003	8	26	5	4	14	3	Titans	in 2003	12	1	30	9	1	15
Titans	in 2002	17	11	20	9	7	11	Titans	in 2002	10	2	25	5	2	13
Titans	in 2001	8	12	8T	5	8	4	Titans	in 2001	25	5	31	15	3	16
Titans	in 2000	14	7	16	8	6	8	Titans	in 2000	1	3	1	1	2	1
Titans	in 1999	13	13	13T	6	9	5T	Titans	in 1999	17	10	25	12	6	15

Page 98



## TENNESSEE TITANS OFFENSIVE AND DEFENSIVE STATS, 1999-2022 (REGULAR SEASON)

TRIPS TOMMS 19 16 16 16 16 16 16 16 16 16 16 16 16 16	TENNES	SEL	4111	AN	3 U	FFE	IV DI	VE	ANL						15,	198	9-2	202	<b>Z</b> (r	KEG	ULA	IK 3	EAS	DUN	)
STATE COMMUNICATION 19 12 19 12 19 12 19 12 19 12 19 12 19 12 19 12 19 12 19 12 19 12 19 12 19 12 19 12 19 12 19 12 19 12 19 13 19 12 19 1	OFFENSE	2022	2021	2020	2019	2018	2017	2016	2015						2009	2008	2007	2006	2005	2004	2003	2002	2001	2000	1999
Passeng   19   19   19   19   19   19   19   1	GAMES (Won-Lost)	7-10	12-5	11-5	9-7	9-7	9-7	9-7	3-13	2-14	7-9	6-10	9-7	6-10	8-8	13-3	10-6	8-8	4-12	5-11	12-4	11-5	7-9	13-3	13-3
Personally 18 3 194 207 37 58 57 78 58 592 593 594 595 595 595 595 595 595 595 595 595	FIRST DOWNS	277	362	381	317	289	290	322	298	258	311	260	281	252	288	268	306	261	279	308	310	312	288	299	294
Parally   Para	Rushing	104	134	142	104	106	97	115	66	75	103	70	71	73	115	108	118	105	72			112		107	109
Composition	•																					1			
Magnetic mode   Magnetic mod						_												_				_			
Substitution   Subs	` ,	,	,	-,-	,	/	-,-	,	,	,	,	-,-	,	,	.,.	-,-	,	,	,	,	,	1	-,	.,	,
May Page Page 1 19 1 19 1 19 1 19 1 19 1 19 1 19 1																									
Particis per Riams 14 2 5 6 5 5 5 5 5 5 5 5 5 5 5 5 5 5 5 5 5	, ,	,	,	,	,	'	,	,		,	,	,	,	1 '	,		,	'	,		,	'	,		,
Mary Marker Perkers   Marker Perkers   Mar	• .																					1			
**************************************																									
Magnetic m																									
Part Persone No. 19	` ,	,	,	,	,	'	,	,		,	.,	,	,	1 '	-,	,	,	'	,	,	,	1	,	.,	,
Complement   Com	• .																								
Part Configuration 1 625 674 673 673 673 673 673 673 673 673 673 673																									
Yeshescheel 42 75 74 75 19 19 19 19 19 19 19 19 19 19 19 19 19	•																								
Sakked 48 48 47 29 156 54 47 149 149 149 149 149 149 149 149 149 149																						1			
Years Deptile 1 2 1 2 2 2 2 2 2 2 2 2 2 2 2 2 2 2 2						1 '							, -		-, -										
Mathematic																									
The Proper level 17 9 28 8 1 20 1 20 20 20 20 20 20 20 20 20 20 20 20 20																						1			
Composing   1				-														1							
Part																									
May Pay May Pay May Pay Pay Pay Pay Pay Pay Pay Pay Pay P																									
Purf Interlikation   See																									
Age Returned For Park Returned														_				_				_			
Part																									
SIGKIOFERETUNNS 37 49 38 39 39 33 33 48 49 49 63 32 64 69 52 52 79 70 70 70 68 69 50 71 47 58 68 68 68 69 82 71 69 70 70 70 70 16 19 20 30 40 70 70 70 70 70 70 70 70 70 70 70 70 70	•																								
PARTICIPATION 1 214   915   202   213   320   221   915   300   201   915   91																									
Pattentifies   Patt																						1			
FEMALTIES 111 103 86 99 82 85 110 83 91 110 101 106 104 128 98 108 101 94 125 110 110 110 112 119 107 1141 117 119 107 1141 119 119 107 1141 119 119 107 1141 119 119 107 1141 119 119 107 1141 119 119 107 1141 119 119 119 119 119 119 119 119 11	•																								
Marcheline   98   97   98   98   98   98   98   98													•					-					•		
FUNDING SON P. 22 25 15 21 18 10 10 17 25 22 27 11 17 22 27 18 32 20 29 13 34 4 20 18 24 17 14 10 11 12 11 14 10 10 10 10 10 10 10 10 10 10 10 10 10																						1			
Furnishe Lord   19																									
Ope Fulmbors 16 8 6 8 9 6 9 6 9 6 8 4 12 12 16 16 77 24 15 20 25 20 28 20 19 20 22 21 13 11 13 22 21 13 11 13 24 24 20 20 20 20 20 20 20 20 20 20 20 20 20																									
Composition																									
POSE TIME (wg) 29-16 32-40 82-82 82-30 82-																									
Figure   F														_											31:30
Fulshing   16																						_			
Passing 16 22 33 29 16 14 29 25 26 20 22 31 29 16 14 29 25 26 20 22 17 22 414 3575 3474 38 29 18 23 27 30 22 27 30 32 24 36 3 4 34 25 25 27 3 3 9 4 34 35 3 3 9 4 3 8 2 2 8 2 2 2 2 3 3 9 4 34 3 5 3 9 4 3 8 2 2 8 2 2 2 2 3 3 9 4 3 4 3 8 3 3 4 3 8 2 2 8 2 2 2 3 3 9 4 3 4 3 8 3 3 4 3 8 2 2 8 2 2 2 3 3 9 4 3 4 3 8 3 3 4 3 8 3 4 3 8 3 4 3 8 3 4 3 8 3 4 3 8 3 4 3 8 3 4 3 8 3 4 3 8 3 4 3 8 3 4 3 8 3 4 3 8 3 4 3 8 4 3 8 3 4 3 8 4 3																						1			
ENTRA-PT KINGS 2323 3447 5153 5505 233 2347 330 313 339 349 369 349 349 349 349 349 349 349 349 349 34	· ·																								
EXTRAPY KICKS 3213 4347 5163 5052 2831 3173 3947 2960 2772 4774 10.00 10	J																								
Propertion   Pro	EXTRA-PT KICKS		43/47	51/53	50/52		31/33	39/41	29/31	27/27		35/35	34/34	38/38	37/37	40/40	28/28	32/32		39/39	43/44	36/36	34/35	37/38	43/43
FIELD GOALSIFGA 2002 2002 8/18 8/18 8/19 301 931 932 8/18 8/19 8/19 491 491 492 8/19 8/19 8/19 8/19 8/19 8/19 8/19 8/19	2-PT CONVERSIONS																								
POINTS SCORED 288 419 491 402 310 334 381 299 224 362 330 325 356 354 375 301 324 299 344 435 467 336 346 392 TURNOVER DIFF.  3 3 3 +11 +6 -1 4 0 1 -14 -10 0 0 4 +1 +1 4 0 1 +2 -6 -1 +13 +4 4 0 1 +19 +19 +19 +19 +19 +19 +19 +19 +19 +	FIELD GOALS/FGA		26/32															_	23/29						21/25
Passing   15   201   202   2	POINTS SCORED	298	419	491	402	310	334	381	299	254	362	330	325	356	354	375	301	324	299	344	435	367	336	346	392
Part	TURNOVER DIFF.	-3	-3	+11	+6	-1	-4	0	-14	-10	0		+1	-4	-4	+14	0	+2	-6	-1		+4	-4	0	+19
Part						1				1				ı				1				1			
POINTS ALLOWED 359 354 439 331 303 356 378 423 438 381 471 317 319 402 234 297 400 421 439 324 324 328 381 91 324 328 329 324 318 275 297 300 215 300 310 399 390 313 391 335 298 323 324 317 357 329 388 324 365 324 327 328 328 324 328 328 324 328 328 324 318 325 328 328 324 318 325 328 328 328 328 328 328 328 328 328 328										1999	9-2022	TITANS	- <u>DEF</u>	ENSE											
PP FIRST DOWNS 39 331 391 395 395 334 391 395 298 323 324 317 357 329 358 324 356 323 276 268 329 294 318 275 297 300 215 300 300 215 300 300 318 395 394 395 395 395 395 395 395 395 395 395 395	DEFENSE																	_				_			1999
Rushing 93 90 113 95 98 68 70 101 119 109 108 122 111 107 89 81 80 121 89 99 79 75 79 62 81 Passing 215 204 247 213 182 231 227 192 24 27 30 26 25 29 23 27 25 30 29 27 25 30 29 25 29 19 26 Penalty 31 37 31 27 18 2231 227 18 19 26 27 28 27 28 36 38 29 29 23 27 25 30 29 25 29 19 26 Penalty 31 37 31 27 18 29 33 42 27 28 27 28 38 38 38 38 38 38 38 38 38 38 38 38 38																									
Passing   Pass																									
Penalty 31 37 31 27 18 24 27 25 5,334 5,248 5,729 5,735 5,334 5,248 5,729 5,735 5,334 5,248 5,729 5,735 5,334 5,248 5,729 5,735 5,73	•																								
Page	•																								
Avg per Game 351.6 329.8 398.3 359.5 33.4 328.0 357.5 342.2 373.0 373.9 374.9 355.1 367.7 365.6 293.6 391.6 369.7 319.4 357.8 06.3 310.3 344.7 238.4 327.1 327.2 3																						_			
Pack		,	,	,	,	1 '	,	,	,	,	,	,	,		,	,	,		,	,	,		,	,	5,245
Avg per Game 76.9 84.6 120.8 104.5 116.4 88.8 88.3 112.3 137.2 112.2 127.2 128.3 115.7 106.9 93.9 92.4 144.6 118.4 119.8 80.9 89.0 89.0 89.0 89.0 89.0 89.0 8																									
Rushes 390 368 427 415 429 398 356 462 515 446 483 461 474 402 403 369 506 449 421 342 372 405 387 383 383 320 399 399 45 4.0 4.3 3.6 4.0 3.9 4.3 4.0 4.2 4.5 3.9 4.3 3.7 4.0 4.6 4.2 4.6 3.8 3.8 3.5 3.6 4.0 50PP PASSING(net) 4,671 4,169 4,39 4,080 3,471 3,828 4,307 3,678 3,773 3,612 3,964 3,629 4,032 4,139 3,163 3,187 3,602 3,216 3,807 3,606 3,540 4,084 2,424 3,699 4,099	. ,	,	,	,	,	'	,	,		,	,	,	,	1 '	,	,	,	'	,		,	1	,		1,550
Yards per Rush         3.4         3.9         4.5         4.0         4.3         3.6         4.0         3.9         4.5         4.0         4.3         3.6         4.0         3.9         4.3         4.0         4.2         4.5         3.9         4.3         3.7         4.0         4.6         4.2         4.6         3.8         3.5         3.6         4.0           OPP PASSING(net)         4,671         4,169         4,439         4,080         3.471         3,672         3,678         3,773         3,612         3,964         4,032         4,139         3,196         3,187         3,602         3,281         4,049         4,084         2,242         3,283         605         605         505         525         256.8         257.8         256.8         252.0         252.0         256.1         199.8         199.2         225.1         201.0         237.9         226.3         250.3         151.5         230.0           Passes Alt.         671         628         503         505         533         605         505         545         546         591         625         604         575         569         530         63.0         60.8         58.7         51.9	• .																								
OPP PASSING(net)         4,671         4,169         4,399         4,080         3,471         3,828         4,307         3,678         3,773         3,612         3,629         4,032         4,139         3,187         3,602         3,218         3,807         3,606         3,604         3,604         3,604         4,084         2,424         3,693           Avg per Game         274.8         245.2         277.4         255.0         216.9         239.3         269.2         229.9         235.8         258.6         564         591         625         604         575         569         530         470         525.3         151.5         230.3           Completed         439         395         433         386         337         369         388         319         347         344         404         404         342         39         333         392         366         555         564         561         661.6         66.9         59.5         61.3         63.0         63.5         63.7         63.1         66.3         62.4         65.6         66.9         59.5         61.3         63.2         63.0         63.5         60.8         63.2         63.0         63.5																									
Avg per Game 274.8 245.2 277.4 255.0 216.9 239.3 269.2 229.9 235.8 225.8 247.8 226.8 252.0 258.7 199.8 199.2 225.1 201.0 237.9 225.4 221.3 255.3 151.5 230.9 Passes Att. 671 628 630 598 533 605 635 502 545 545 545 564 591 625 604 575 569 530 470 524 546 562 559 466 557 Completed 439 395 423 386 337 369 388 319 347 344 374 369 410 404 342 349 335 296 333 332 339 328 242 312 Pct Completed 65.4 62.9 67.1 64.5 63.2 61.0 61.1 63.5 63.7 63.1 66.3 62.4 65.6 66.9 59.5 61.3 63.2 63.0 63.5 60.8 60.3 58.7 51.9 56.0 Sacked 39 43 19 43 39 43 40 39 39 39 36 39 28 40 32 44 40 26 41 32 38 40 32 213 175 337 305 NTERCEPTED BY 14 16 15 14 11 12 12 12 11 12 13 19 11 17 20 20 20 22 17 9 18 21 18 13 17 16 Yards Returned for TD 1 2 0 1 1 2 0 0 1 1 2 0 0 0 1 1 1 1 1 1																									
Passes Att. 671 628 630 598 533 605 635 502 545 545 564 591 625 604 575 569 530 470 524 546 562 559 466 557 Completed 439 395 423 386 337 369 388 319 347 344 374 369 410 404 342 349 335 296 333 332 339 328 242 312 Pct Completed 65.4 62.9 67.1 64.5 63.2 61.0 61.1 63.5 63.7 63.1 66.3 62.4 65.6 66.9 59.5 61.3 63.2 63.0 63.5 60.8 60.3 58.7 51.9 56.0 Sacked 39 43 19 43 39 43 40 39 39 36 39 28 40 32 44 40 26 41 32 38 40 32 38 40 32 55 54 Yards Lost 264 316 154 276 248 272 278 271 222 227 241 180 272 224 262 241 148 246 220 223 213 175 337 305 NTERCEPTED BY 14 16 15 14 11 12 12 11 12 13 19 11 17 20 20 20 22 17 9 18 21 18 13 17 16 Yards Returned for TD 1 2 0 1 1 2 0 0 1 1 1 1 4 1 1 4 1 1 4 1 1 2 0 0 0 1 1 1 1 4 1 1 1 4 1 1 1 2 0 0 0 0 1 1 1 1 1 1 1 1 1 1 1 1			,	,	,	'	,	,		,		,	,	1 '	,	,	,	'	,		,	1	,	,	,
Completed 439 395 423 386 337 369 388 319 347 344 374 369 410 404 342 349 335 296 333 332 339 328 242 312 Pct Completed 65.4 62.9 67.1 64.5 63.2 61.0 61.1 63.5 63.7 63.1 66.3 62.4 65.6 66.9 59.5 61.3 63.2 63.0 63.5 60.8 60.3 58.7 51.9 56.0 Sacked 39 43 19 43 39 43 40 39 39 36 39 28 40 32 44 40 26 41 32 38 40 32 55 54 Yards Lost 264 316 154 276 248 272 278 271 222 227 241 180 272 224 262 241 148 246 220 223 213 175 337 305 NTERCEPTED BY 14 16 15 14 11 12 12 11 12 13 19 11 17 20 20 20 22 17 9 18 21 18 13 17 16 Yards Returned 149 128 189 158 120 154 68 164 122 113 358 179 198 433 351 358 282 129 285 312 198 78 285 257 Returned for TD 1 2 0 1 1 2 0 0 1 1 1 1 4 1 1 4 3 2 2 2 1 1 3 3 0 4 1 1 4 1 1 2 1 1 1 1 1 1 1 1 1 1 1 1 1	• .																								
Pct Completed 65.4 62.9 67.1 64.5 63.2 61.0 61.1 63.5 63.7 63.1 66.3 62.4 65.6 66.9 59.5 61.3 63.2 63.0 63.5 60.8 60.3 58.7 51.9 56.0 Sacked 39 43 19 43 39 43 40 39 39 36 39 28 40 32 44 40 26 41 32 38 40 32 55 54 Yards Lost 264 316 154 276 248 272 278 271 222 227 241 180 272 224 262 241 148 246 220 223 213 175 337 305 NTERCEPTED BY 14 16 15 14 11 12 12 11 12 13 19 11 17 20 20 20 22 17 9 18 21 18 13 17 16 Yards Returned 149 128 189 158 120 154 68 164 122 113 358 179 198 433 351 358 282 129 285 312 198 78 285 257 Returned for TD 1 2 0 1 1 2 0 0 1 1 1 1 4 1 1 1 2 0 1 1 1 1 1 1 1 1 1 1 1 1 1 1 1																									
Sacked 39 43 19 43 39 43 40 39 43 40 39 39 36 39 28 40 32 44 40 26 41 32 38 40 32 55 54 Yards Lost 264 316 154 276 248 272 278 271 222 227 241 180 272 224 262 241 148 246 220 223 213 175 337 305 NTERCEPTED BY 14 16 15 14 11 12 12 11 12 13 19 11 17 20 20 20 22 17 9 18 21 18 13 17 16 Yards Returned 149 128 189 158 120 154 68 164 122 113 358 179 198 433 351 358 282 129 285 312 198 78 285 257 Returned for TD 1 2 0 1 2 0 0 1 1 2 0 0 1 1 1 1 1 1 1 1										-												1			
Yards Lost         264         316         154         276         248         272         278         271         222         227         241         180         272         224         262         241         148         246         220         223         213         175         337         305           NTERCEPTED BY         14         16         15         14         11         12         12         11         12         13         19         11         17         20         22         21         79         18         21         18         13         17         16           Yards Returned for TD         1         2         10         15         468         164         122         113         358         179         198         433         351         358         282         129         285         312         198         78         285         257           Returned for TD         1         2         0         0         1         1         1         4         1         1         4         3         2         2         2         1         23         3         4         1         4         3         <																						1			
NTERCEPTED BY 14 16 15 14 11 12 12 11 12 13 19 11 17 20 20 22 17 9 18 21 18 13 17 16 Yards Returned 149 128 189 158 120 154 68 164 122 113 358 179 198 433 351 358 282 129 285 312 198 78 285 257 Returned for TD 1 2 0 1 2 0 0 1 1 1 1 1 4 1 1 4 3 2 2 2 1 1 3 3 3 0 4 1 1 2 2 2 2 2 2 1 3 3 3 0 4 1 1 2 2 2 2 2 2 2 2 2 2 2 2 2 2 2 2 2																									
Yards Returned         149         128         189         158         120         154         68         164         122         113         358         179         198         433         351         358         282         129         285         312         198         78         285         257           Returned for TD         1         2         0         1         2         0         0         1         1         4         1         4         3         2         2         2         1         3         3         0         4         1           DPP PINT RETURNS         59         22         20         30         33         41         36         47         43         35         39         36         35         29         32         31         30         28         36         28         45           Avg return         10.8         10.1         8.6         9.0         7.0         9.6         12.9         8.1         6.0         10.4         6.1         6.1         7.2         9.1         8.8         8.4         4.5         6.3         9.2         13.9         7.3         5.7         7.4																									
Returned for TD 1 2 0 1 2 0 0 1 2 0 0 1 1 2 0 0 0 1 1 1 1																									
OPP PUNT RETURNS         59         22         20         30         33         41         36         47         43         35         39         36         35         29         32         31         30         28         36         28         45           Avg return         10.8         10.1         8.6         9.0         9.0         7.0         9.6         12.9         8.1         6.0         10.4         6.1         6.1         7.2         9.1         8.8         8.4         4.5         6.3         9.2         13.9         7.3         5.7         7.4           OPP KICKOFF RET         32         40         37         37         25         32         21         22         31         45         33         30         56         71         61         58         58         57         69         81         74         57         76         76           Avg return         20.3         20.3         22.2         23.7         27.8         23.4         22.0         27.2         27.6         24.4         26.1         22.7         24.8         24.1         25.0         24.2         21.8         22.6         20.1         18.8																						1			
Avg return 10.8 10.1 8.6 9.0 9.0 7.0 9.6 12.9 8.1 6.0 10.4 6.1 6.1 7.2 9.1 8.8 8.4 4.5 6.3 9.2 13.9 7.3 5.7 7.4  OPP KICKOFF RET 32 40 37 37 25 32 21 22 31 45 33 30 56 71 61 58 58 57 69 81 74 57 76 76  Avg return 20.3 20.3 22.2 23.7 27.8 23.4 22.0 27.2 27.6 24.4 26.1 22.7 24.8 24.1 25.0 24.2 21.8 22.6 20.1 18.8 20.0 24.9 20.9 21.0  OPP TOUCHDOWNS 41 38 55 39 32 36 43 51 48 40 55 34 32 48 25 35 46 51 52 35 40 46 20 39  Rushing 9 14 18 14 9 5 10 11 17 21 16 10 7 16 12 11 20 12 18 10 7 17 7 8  Passing 29 24 36 25 21 27 25 34 28 15 31 21 23 31 12 21 24 33 29 20 27 27 10 26																		_							
OPP KICKOFF RET         32         40         37         37         25         32         21         22         31         45         33         30         56         71         61         58         58         57         69         81         74         57         76																									
Avg return 20.3 20.3 22.2 23.7 27.8 23.4 22.0 27.2 27.6 24.4 26.1 22.7 24.8 24.1 25.0 24.2 21.8 22.6 20.1 18.8 20.0 24.9 20.9 21.0 CPP TOUCHDOWNS 41 38 55 39 32 36 43 51 48 40 55 34 32 48 25 35 46 51 52 35 40 46 20 39 Rushing 9 14 18 14 9 5 10 11 17 21 16 10 7 16 12 11 20 12 18 10 7 17 7 8 Passing 29 24 36 25 21 27 25 34 28 15 31 21 23 31 12 21 24 33 29 20 27 27 10 26	Ava return	8.01	10.1									10.4													
OPP TOUCHDOWNS         41         38         55         39         32         36         43         51         48         40         55         34         32         48         25         35         46         51         52         35         40         46         20         39           Rushing         9         14         18         14         9         5         10         11         17         21         16         10         7         16         12         11         20         12         18         10         7         17         7         8           Passing         29         24         36         25         21         27         25         34         28         15         31         21         23         31         12         21         24         33         29         20         27         27         10         26																			E-7		04				
Rushing 9 14 18 14 9 5 10 11 17 21 16 10 7 16 12 11 20 12 18 10 7 17 7 8 Passing 29 24 36 25 21 27 25 34 28 15 31 21 23 31 12 21 24 33 29 20 27 27 10 26	OPP KICKOFF RET																								
Passing 29 24 36 25 21 27 25 34 28 15 31 21 23 31 12 21 24 33 29 20 27 27 10 26	OPP KICKOFF RET Avg return	20.3	20.3	22.2	23.7	27.8	23.4	22.0	27.2	27.6	24.4	26.1	22.7	24.8	24.1	25.0	24.2	21.8	22.6	20.1	18.8	20.0	24.9	20.9	21.0
	OPP KICKOFF RET Avg return OPP TOUCHDOWNS	20.3	20.3 <b>38</b>	22.2 <b>55</b>	23.7 <b>39</b>	27.8 <b>32</b>	23.4 <b>36</b>	22.0 <b>43</b>	27.2 <b>51</b>	27.6 <b>48</b>	24.4 <b>40</b>	26.1 <b>55</b>	22.7 <b>34</b>	24.8 <b>32</b>	24.1 <b>48</b>	25.0 <b>25</b>	24.2 <b>35</b>	21.8 <b>46</b>	22.6 <b>51</b>	20.1 <b>52</b>	18.8 <b>35</b>	20.0 <b>40</b>	24.9 <b>46</b>	20.9 <b>20</b>	21.0 <b>39</b>
Returns 3 0 1 0   2 4 8 6   3 4 8 3   2 1 1 3   2 6 5 5   6 2 3 5	OPP KICKOFF RET Avg return OPP TOUCHDOWNS Rushing	20.3 41 9	20.3 38 14	22.2 <b>55</b> 18	23.7 <b>39</b> 14	27.8 <b>32</b> 9	23.4 <b>36</b> 5	22.0 <b>43</b> 10	27.2 <b>51</b> 11	27.6 48 17	24.4 <b>40</b> 21	26.1 <b>55</b> 16	22.7 <b>34</b> 10	24.8 <b>32</b> 7	24.1 48 16	25.0 <b>25</b> 12	24.2 <b>35</b> 11	21.8 46 20	22.6 <b>51</b> 12	20.1 <b>52</b> 18	18.8 <b>35</b> 10	20.0 <b>40</b> 7	24.9 <b>46</b> 17	20.9 <b>20</b> 7	21.0 <b>39</b> 8
	OPP KICKOFF RET Avg return OPP TOUCHDOWNS Rushing Passing	20.3 41 9 29	20.3 38 14 24	22.2 <b>55</b> 18 36	23.7 39 14 25	27.8 32 9 21	23.4 36 5 27	22.0 43 10 25	27.2 51 11 34	27.6 48 17 28	24.4 <b>40</b> 21 15	26.1 <b>55</b> 16 31	22.7 34 10 21	24.8 32 7 23	24.1 48 16 31	25.0 25 12 12	24.2 35 11 21	21.8 46 20 24	22.6 <b>51</b> 12 33	20.1 <b>52</b> 18 29	18.8 35 10 20	20.0 40 7 27	24.9 46 17 27	20.9 <b>20</b> 7 10	21.0 <b>39</b> 8 26

## 🕡 TennesseeTitans.com/Media

## **2023 TENNESSEE TITANS REGULAR SEASON STATISTICS**

Won 1, L	ost 2
----------	-------

Date	W-L	Score	ОТ	Opponent	Attendance
09/10	L	15-16		at New Orleans	70,024
09/17	W	27-24	OT	L.A. Chargers	67,438
09/24	L	3-27		at Cleveland	67,919
10/01				Cincinnati	
10/08				at Indianapolis	
10/15				Baltimore	
10/29				Atlanta	
11/02				at Pittsburgh	
11/12				at Tampa Bay	
11/19				at Jacksonville	
11/26				Carolina	
12/03				Indianapolis	
12/11				at Miami	
12/17				Houston	
12/24				Seattle	
12/31				at Houston	
01/07				Jacksonville	

Statistic	Tenn.	Opp.
<b>Total First Downs</b>	44	57
Rushing	15	13
Passing	22	38
Penalty	7	6
3rd Down: Made/Att	10/37	15/43
3rd Down Pct.	27.0	34.9
4th Down: Made/Att	1/2	4/4
4th Down Pct.	50.0	100.0
Possession Avg.	29:05	30:55
Total Net Yards	720	1034
Avg. Per Game	240.0	344.7
Total Plays	167	196
Avg. Per Play	4.3	5.3
Net Yards Rushing	271	208
Avg. Per Game	90.3	69.3
Total Rushes	71	79
Net Yards Passing	449	826
Avg. Per Game	149.7	275.3
Sacked/Yards Lost	13/99	10/73
Gross Yards	548	899
Att./Completions	83/49	107/77
Completion Pct.	59.0	72.0
Had Intercepted	3	1
Punts/Average	15/52.5	14/43.9
Net Punting Avg.	15/43.1	14/39.5
Penalties/Yards	21/170	16/134
Fumbles/Ball Lost	1/0	5/2
Touchdowns	3	6
Rushing	2	1
Passing	1	5
Returns	0	0

Score By Pe	riods	Q1	Q2	Q3	Q4	ОТ	Р	<u>TS</u>		
Team		6	16	7	13	3	4	5		
Opponents		9	24	17	17	0	6	7		
Scoring	TD	Rush	Rec	Ret	K-PAT	FG	S	PTS		
Folk	0	0	0	0	3/3	8/8	0	27		
Henry	1	1	0	0			0	6		
Tannehill	1	1	0	0			0	6		
Westbrook-II	khin	1	0	1	0			0	6	
Team	3	2	1	0	3/3	8/8	0	45		
Opponents	6	1	5	0	5/5	8/8	0	67		
2-Pt Conv: T	2-Pt Conv: TM 0-0. OPP 1-1									

Sacks: Autry 3.5, Simmons 2, Key 1.5, Al-Shaair 1, Landry 1, McCreary 1, TM 10, OPP 13

FUM/Lost: Tannehill 1/0

<u>Passing</u>	Att	Cmp	Yds	Cmp%	Yds/At	t TD	TD%	Int	Int%	Long	Sack/Lost	Rating
Tannehill	83	49	548	59.0	6.60	1	1.2	3	3.6	70	13/99	67.7
Team	83	49	548	59.0	6.60	1	1.2	3	3.6	70	13/99	67.7
Opponents	107	77	899	72.0	8.40	5	4.7	1	0.9	45	10/73	108.7

Rushing	No.	Yds	Avg	Long	TD			
Henry	51	163	3.2	23	1			
Spears	15	82	5.5	17	0			
Tannehill	4	17	4.3	12t	1			
Burks	1	9	9.0	9	0			
Team	71	271	3.8	23	2			
Opponents	79	208	2.6	15	1			
			_					
Receiving	No.	Yds	Avg	Long				
Hopkins	14	153	10.9	26	0			
Westbrook-Ikhine	7	83	11.9	24	1			
Okonkwo	7	42	6.0	20	0			
Spears	7	10	1.4	5	0			
Burks	6	99	16.5	70	0			
Henry	5	71	14.2	46	0			
C. Moore	3	90	30.0	49	0			
Team	49	548	11.2	70	1			
Opponents	77	899	11.7	45	5			
Interceptions	No.	Yds	Avg	Long	TD			
Hooker	1	10	10.0	10	0			
Team	1	10	10.0	10	0			
Opponents	3	5	1.7	5	0			
<u>Punting</u>	No.	Yds	Avg	Net	TB	In	Lg	В
Stonehouse	15	787	52.5	43.1	3	5	74	0
Team	15	787	52.5	43.1	3	5	74	0
Opponents	14	614	43.9	39.5	0	7	53	0
Punt Returns	Ret	FC	Yds	Avg	Long	<u> TD</u>		
K. Jackson	6	3	48	8.0	14	0		
Kinsey	1	1	13	13.0	13	0		
Team	7	4	61	8.7	14	0		
Opponents	8	0	80	10.0	20	0		
Kickoff Returns	No.	Yds	Avg	Long				
Spears	1	21	21.0	21	0			
Team	1	21	21.0	21	0			
Opponents	7	160	22.9	27	0			
Field Cools	4.40	20.22		40.40				
<u>Field Goals</u> Folk	1-19		30-39					
	0/0	2/2	2/2	3/3	1/1			
Team	0/0	2/2	2/2	3/3	1/1			
Opponents	0/0	2/2	3/3	1/1	2/2			

Folk: (50G,27G,31G,45G,29G)(33G,41G)(44G) OPP: (26G,33G,52G)(27G,30G,33G)(48G,52G)

TennesseeTitans.com/Media

PLAYER NO E	
MED ₩	

	2023	TENN	NESSI	EE TIT	ANS	REGU	LAR	SEAS	ON D	EFEN	SIVE	STAT	ISTIC	S	
		TACKLE	S	SA	CKS			l	INTER	RCEPTIO	ONS		F	UMBLE	S
PLAYER	Tot	Solo	Asst	Sk	Yds	QBP	TFL	No	Yds	Lg	TD	PD	FF	FR	Yds
Al-Shaair, Azeez	23	10	13	1.0	2.0	2	2	0	0	0	0	0	0	0	0
Byard, Kevin	22	13	9	0.0	0.0	0	0	0	0	0	0	0	0	0	0
Gibbens, Jack	18	12	6	0.0	0.0	2	1	0	0	0	0	0	0	0	0
Murphy-Bunting, Sea	an 17	12	5	0.0	0.0	0	0	0	0	0	0	3	2	1	5
Molden, Elijah	16	11	5	0.0	0.0	0	1	0	0	0	0	1	0	0	0
McCreary, Roger	16	9	7	1.0	8.0	2	2	0	0	0	0	0	0	0	0
Hooker, Amani	15	11	4	0.0	0.0	1	1	1	10	10	0	2	0	0	0
Simmons, Jeffery	12	7	5	2.0	12.0	11	3	0	0	0	0	0	0	0	0
Fulton, Kristian	11	9	2	0.0	0.0	0	1	0	0	0	0	0	0	0	0
Autry, Denico	10	9	1	3.5	33.5	11	3	0	0	0	0	0	1	0	0
Tart, Teair	10	8	2	0.0	0.0	3	3	0	0	0	0	0	0	0	0
Avery, Tre	8	7	1	0.0	0.0	0	1	0	0	0	0	1	0	0	0
Key, Arden	7	2	5	1.5	9.5	18	1	0	0	0	0	1	0	0	0
Landry III, Harold	6	3	3	1.0	8.0	7	1	0	0	0	0	0	0	0	0
Jones, Naquan	3	0	3	0.0	0.0	3	0	0	0	0	0	0	0	0	0
Weaver, Rashad	3	0	3	0.0	0.0	1	0	0	0	0	0	0	0	0	0
Vildor, Kindle	1	1	0	0.0	0.0	0	0	0	0	0	0	0	0	0	0
Jackson, Matthew	1	0	1	0.0	0.0	0	0	0	0	0	0	0	0	0	0
Brown, Mike	0	0	0	0.0	0.0	0	0	0	0	0	0	1	0	0	0
Gipson, Trevis	0	0	0	0.0	0.0	1	0	0	0	0	0	0	0	0	0
Total	199	124	75	10.0	73.0	62	20	1	10	10	0	9	3	1	5

## **TITANS SPECIAL TEAMS STATISTICS**

		TACKLE	S	FUM	BLES	В	LOCKS	
PLAYER	Tot	Solo	Asst	FF	FR	PAT	FG	PUNT
Rice, Monty	4	2	2	0	0	0	0	0
Kendall, Anthony	3	2	1	0	0	0	0	0
Gifford, Luke	3	0	3	0	0	0	0	0
Chestnut, Julius	2	1	1	0	0	0	0	0
Gibbens, Jack	2	1	1	0	0	0	0	0
Hooker, Amani	1	1	0	1	1	0	0	0
Reese IV, Otis	1	0	1	0	0	0	0	0
Molden, Elijah	1	1	0	0	0	0	0	0
Weaver, Rashad	1	1	0	0	0	0	0	0
Campbell, Chance	1	0	1	0	0	0	0	0
TEAM TOTALS:	19	9	10	1	1	0	0	0

## **MISCELLANEOUS STATISTICS**

		TACKLI	FUMBLES			
PLAYER	Tot	Solo	Asst	FF	FR	
Hopkins, DeAndre	2	2	0	0	0	
Moore, Chris	1	1	0	0	0	
Henry, Derrick	0	0	0	0	1	
TEAM TOTALS:	3	3	0	0	1	

Tot . . . . . Total Tackles Solo. . . . Unassisted Tackles Asst. . . . Assisted Tackles Sk . . . . . Quarterback Sacks Yds . . . . Yards Lost on Sack QBP..... Quarterback Pressure TFL . . . Tackle for Loss Int . . . . Interceptions

Yds . . . . Interception Return Yards TD . . . . . Interceptions Return Touchdowns

PD . . . . Passes Defensed FF . . . . . Forced Fumble FR . . . . . Fumble Recoveries Yds . . . . Yards on Fumble Returns

## **2023 CINCINNATI BENGALS REGULAR SEASON STATISTICS**

	411.			<b>5</b> 7 (LO	ь		
WON 0, LOST 2					*		
09/10 L 3-24	at Cl	Leveland		67,919	M		
09/17 L 24-27							
09/25	L.A. Rams						
10/01	at Te	ennessee			B		
10/08	at Ar	rizona			C		
10/15	Seatt	:le			C		
10/29	at Sa	an Francisc	:o		B		
11/05	Buffa]	Lo			T		
11/12	Houst	con			0		
11/16	at Ba	altimore			*		
11/26	Pitts	sburgh			C.		
12/04	at Ja	acksonville	•		н		
12/10 Indianapolis							
12/17 Minnesota							
12/23	at Pi	ittsburgh			I		
12/31	at Ka	ansas City			т		
01/07 Cleveland							
		Cin.	Opp.		T		
TOTAL FIRST DOWNS	3	25		47	0		
Rushing		6		23	*		
Passing		16		21	D		
Penalty		3		3	T		
3rd Down: Made	/Att	12/30	13/	28	0		
3rd Down Pct.		40.0		46.4	*		

🗑 TennesseeTitans.com/Media

	CIII.	<u> </u>				
TOTAL FIRST DOWNS	25	47				
Rushing	6	23				
Passing	16	21				
Penalty	3	3				
3rd Down: Made/Att	12/30	13/28				
3rd Down Pct.	40.0	46.4				
4th Down: Made/Att	1/2	0/0				
4th Down Pct.	50.0	0.0				
POSSESSION AVG.	25:33	34:27				
TOTAL NET YARDS	424	765 382.5				
Avg. Per Game	212.0					
Total Plays	111	142 5.4 384				
Avg. Per Play	3.8					
NET YARDS RUSHING	141					
Avg. Per Game	70.5	192.0				
Total Rushes	35	77				
NET YARDS PASSING	283	381				
Avg. Per Game	141.5	190.5				
Sacked/Yards Lost	3/21	3/10				
Gross Yards	304	391				
Att./Completions	73/41	62/40				
Completion Pct.	56.2	64.5				
Had Intercepted	1	1				
PUNTS/AVERAGE	13/40.7	9/49.8 9/35.9 11/99 2/1				
NET PUNTING AVG.	13/37.8					
PENALTIES/YARDS	9/50					
FUMBLES/BALL LOST	0/0					
TOUCHDOWNS	3	5				
Rushing	0	2				
Passing	2	3				
Returns	1	0				
* SCORE BY PERIODS	Q1 Q2 Q3	Q4 OT PTS				
TEAM	0 10 10	7 0 27				
OPPONENTS	7 16 10	18 0 51				
* SCORING TD-Ru-	Pa-Rt K-PAT	FG S PTS				
Higgins 2 0	2 0	0 12				
McPherson 0 0	0 0 3/3	2/309				
C. Jones 1 0	0 1	0 6				
TEAM 3 0	2 1 3/3	2/3027				
OPPONENTS 5 2	3 0 4/4	5/6051				
2-Pt Conv: TM 0-0, OF	P 1-1					
SACKS: Hendrickson 1,		Pratt 1,				
TM 3, OPP 3	-,	•				
-,						

FUM/LOST:

* RUSHING			1	No.	Yds		Avg	Lor	ıg	TD
Mixon			:	26	115		4.4	22	2	0
Evans				2	12		6.0	7	7	0
T. Williams				2	7		3.5	5	5	0
Burrow				2	4		2.0	5	5	0
C. Brown				1	2		2.0	2	2	0
Chase				1	2		2.0	2	2	0
Browning				1	-1	- 1	1.0	-1	L	0
TEAM			3	35	141		4.0	22	2	0
OPPONENTS			7	77	384		5.0	20	)	2
* RECEIVING			1	١o.	Yds		Avg	Lor	ıg	TD
Chase			2	LO	70		7.0			0
Higgins				8	89	1	1.1	20	)	2
Boyd				8	62		7.8	13		0
Mixon				7	53		7.6	32	2	0
I. Smith				5	27		5.4			0
T. Williams				2	4		2.0		3	0
Evans				1	-1			-1		0
TEAM				41	304			32		2
OPPONENTS				40	391			52		3
* INTERCEPTIONS					Yds			Lor		
D. Hill			-	L	20		. 0	20		0
TEAM				L	20	20		20		0
OPPONENTS				L	36	36		36		0
* PUNTING					vg					
Robbins	13				.7 3				54	
TEAM	13				.7 3				54	
OPPONENTS	9				.8 3				66	
* PUNT RETURNS		F			Yd				_	
C. Jones			4	_		5			31t	
TEAM			4	_			26.		31t	
OPPONENTS			4	6	_	7			6	-
* KICKOFF RETURNS					Yds 45					TD
Evans				2 2			22.5		7	0
TEAM									' 	0
* FIELD GOALS					30-				50	
McPherson	0/			/ 1	- •	0		1		1
TEAM	0/			/ 1		0	1/			1
OPPONENTS	0/			/ 0	1/	1	4/	4	0/	1
McPherson: (42G,51N)(27G)										
OPP: (42G,34G,43G)(59N,44G,40G)										

\* PASSING TD% Int Int% Long Sack/Lost Rating Yds Cmp% Yds/Att TD Att Cmp Burrow 72 41 304 56.9 4.22 2.8 1 1.4 32 3/ 21 70.6 Browning 1 0 0 0.0 0.00 0 0.0 0 0.0 ---0/ 0 39.6 1.4 32 TEAM 73 41 304 56.2 4.16 2 2.7 1 3/ 21 69.7 OPPONENTS 64.5 6.31 4.8 1.6 91.5



## TennesseeTitans.com/Media

## REGULAR SEASON: THE LAST TIME THE TENNESSEE TITANS ...

## **GAMES WON**

## WON BY SCORING IN THE LAST TWO MINUTES OF REGULATION

**By Titans**—Randy Bullock 44-yard FG (0:04 remaining) vs. San Francisco, 12/23/21 (W)

**By Opponents**—Cameron Dicker 43-yard field goal (0:04 remaining), at Los Angeles Chargers, 12/18/22 (L)

#### **WON OVERTIME GAME**

**By Titans**—at Tennessee 27, L.A. Chargers 24, 9/17/23 (W)

By Opponents—at Kansas City 20, Tennessee 17, 11/6/22 (L)

#### **WON BY 20 OR MORE POINTS**

**By Titans**—at Tennessee 34, Miami 3, 1/2/22 (W)

**By Opponents**—Tennessee 3, at Cleveland 27, 9/24/23 (L)

#### **WON BY SHUTOUT**

**By Titans**—at Tennessee 20, Jacksonville 0, 12/12/21 (W)

By Opponents—at Denver 16, Tennessee 0, 10/13/19 (L)

### **TEAM SCORING**

#### **SCORED 50 POINTS**

By Titans—Never in Titans era (since 1999)

By Oilers—Houston 58, vs. Cleveland 14, 12/9/90 (W)

By Opponents—at Houston 57, Tennessee 14, 10/1/17 (L)

#### **SCORED 40 POINTS**

By Titans—at Houston 38, Tennessee 41, 1/3/21 (W)

**By Opponents**—Tennessee 7, at Buffalo 41, 9/19/22 (L)

### **SCORED 20 POINTS IN A QUARTER**

**By Titans**—21 points in second quarter, at Houston, 1/9/22 (W)

By Opponents—24 points in third quarter, at Buffalo, 9/19/22 (L)

#### **SCORED 30 POINTS IN A HALF**

**By Titans**—35 points in first half, at Indianapolis, 11/29/20 (W)

**By Opponents**—38 points in first half, vs. Cleveland, 12/6/20 (L)

## SCORED TOUCHDOWNS ON OFFENSE, DEFENSE AND SPECIAL TEAMS

**By Titans**—One rushing, two interception returns, two punt returns, vs. Jacksonville, 12/30/12 (W)

By Opponents—Four passing, one interception return, two punt returns, at Oakland, 9/29/02 (L)

## SCORED A TOUCHDOWN ON FIRST OFFENSIVE POSSESSION

**By Titans**—Derrick Henry 3-yard run, vs. Jacksonville, 12/11/22 (L)

**By Opponents**—Joshua Kelley 1-yard run, at Los Angeles Chargers, 12/18/22 (L)

## TEAM YARDAGE TOTALS

#### **500 TOTAL NET YARDS**

By Titans—at Seattle (532 yards), 9/19/21 (W)
By Opponents—vs. Kansas City (530 yards), 11/10/19 (W)

#### **400 TOTAL NET YARDS**

By Titans—at Green Bay (408 yards), 11/17/22 (W)

By Opponents—vs. Jacksonville (428 yards), 12/11/22 (L)

## **TEAM DEFENSE**

#### **HELD OPPONENT WITHOUT A TOUCHDOWN**

**By Titans**—at Tennessee 34, Miami 3, 1/2/22 (W)

**By Opponents**—at Cleveland 27, Tennessee 3, 9/24/23 (L)

## HELD OPPONENT TO 200 OR FEWER NET YARDS OF OFFENSE

By Titans—at Houston (161 yards), 10/30/22 (W)

By Opponents—at Cleveland (94 net yards), 9/24/23 (L)

## HELD OPPONENT TO 50 OR FEWER YARDS RUSHING

By Titans—at Jacksonville (19 yards), 1/7/23 (L) By Opponents—at Cleveland (26 yards),

## HELD OPPONENT TO 100 OR FEWER NET YARDS PASSING

**By Titans**—at Miami (78 net yards), 10/8/17 (L) **By Opponents**—at Cleveland (68 net yards), 9/24/23 (L)

### SEVEN OR MORE SACKS BY TEAM

By Titans—at Arizona (8 sacks), 12/10/17 (L)
By Opponents—at N.Y. Jets (7 sacks), 10/3/21

#### **SIX OR MORE SACKS BY TEAM**

By Titans—vs. Denver (6 sacks), 11/13/22 (W)
By Opponents—at Philadelphia (6 sacks), 12/4/22 (L)

#### **FIVE OR MORE SACKS BY TEAM**

By Titans—vs. Denver (6 sacks), 11/13/22 (W)
By Opponents—at Cleveland (5 sacks), 9/24/23 (L

## FORCED FIVE OR MORE OPPONENT TURNOVERS

**By Titans**—vs. N.Y. Jets (4 interceptions, 1 fumble), 12/17/12 (W)

**By Opponents**—vs. Houston (4 interceptions, 1 fumble), 11/21/21 (L)

## FORCED FOUR OR MORE OPPONENT TURNOVERS

**By Titans**—vs. Jacksonville (4 interceptions, 0 fumbles), 12/12/21 (W)

**By Opponents**—vs. Jacksonville (1 interception, 3 fumbles), 12/11/22 (L)

## **SPECIAL TEAMS**

#### **KICKOFF RETURNED FOR TOUCHDOWN**

**By Titans**—A.J. Brown (42 yards) at Indianapolis, 11/29/20 (W)

By Opponents—Jakeem Grant (102 yards) at Miami, 9/9/18 (L)

#### OPENING KICKOFF RETURNED FOR TOUCHDOWN

By Titans—Derrick Mason (101 yards) at Cincinnati, 11/18/01 (W)

**By Opponents**—Josh Huff (107 yards) at Philadelphia, 11/23/14 (L)

### PUNT RETURNED FOR TOUCHDOWN

By Titans—Darius Reynaud (twice—69 yards and 81 yards) vs. Jacksonville, 12/30/12 (W)

By Opponents—Jakeem Grant (74 yards) at Miami, 10/9/16 (W)

#### FIELD GOAL BLOCKED

**By Titans**—Denico Autry vs. Miami (Jason Sanders), 1/2/22 (W)

**By Opponents**—Justin Reid, vs. Houston (Stephen Gostkowski), 10/18/20 (W)

#### FIELD GOAL BLOCKED, RETURNED FOR TD

**By Titans**—Tye Smith (63 yards) at Indianapolis (Adam Vinatieri's FG blocked by Dane Cruikshank), 12/1/19 (W)

**By Opponents**—Rob Morris (68 yards) at Indianapolis (Gary Anderson's FG blocked by Montae Reagor), 12/5/04 (L)

#### PUNT BLOCKED

**By Titans**—Tim Shaw vs. Pittsburgh (Drew Butler), 10/11/12 (W)

**By Opponents**—E.J. Speed, vs. Indianapolis (Trevor Daniel), 11/12/20 (L)

#### PUNT BLOCKED AND RETURNED FOR TD

**By Titans**—Jason McCourty vs. Indianapolis (Pat McAfee's punt blocked by Patrick Bailey and recovered in end zone by McCourty), 10/30/11 (W)

**By Opponents**—T.J. Carrie (6 yards), vs. Indianapolis (Trevor Daniel's punt blocked by E.J. Speed), 11/12/20 (L)

#### **FIVE FIELD GOALS**

**By Titans**—Nick Folk (5) at New Orleans, 9/10/23 (L)

By Opponents—Nick Folk (5), at New England, 11/28/21 (L)

### **FOUR FIELD GOALS**

**By Titans**—Nick Folk (5) at New Orleans, 9/10/23 (L)

By Opponents—Chris Boswell, at Pittsburgh, 12/19/21 (L)

#### **THREE FIELD GOALS**

By Titans—Nick Folk (5) at New Orleans, 9/10/23 (L)

By Opponents—Cameron Dicker (3), vs. L.A. Chargers, 9/17/23 (W)



## REGULAR SEASON: THE LAST TIME THE TENNESSEE TITANS ...

#### SUCCESSFUL ONSIDE KICK

**By Titans**—Rob Bironas kicks and Daimion Stafford recovers, vs. Arizona, 12/15/13 (L)

**By Opponents**—Connar Barth kicks and Adrian Amos recovers, at Chicago, 11/27/16 (W)

#### MISSED PAT

**By Titans**—Josh Lambo, at Green Bay, 11/17/22 (W)

By Opponents— Mason Crosby (kick blocked), at Green Bay, 11/17/22 (W)

## TWO-POINT CONVERSIONS

#### **TWO-POINT CONVERSION MADE**

By Titans—Chig Okonkwo (pass from Ryan Tannehill) vs. Jacksonville, 12/11/22 (L)

**By Opponents**—Trey Pipkins (pass from Justin Herbert), vs. L.A. Chargers, 9/17/23 (W)

#### **TWO-POINT CONVERSION FAILED**

By Titans—vs. Cleveland (run failed), 12/6/20 (L)

By Opponents—vs. Houston (pass failed, 12/24/22 (L)

## INDIVIDUAL OFFENSIVE PERFORMANCES

#### **INDIVIDUAL WITH 200 SCRIMMAGE YARDS**

**By Titans**—Derrick Henry (228 yards) at Houston, 10/30/22 (W)

**By Opponents**—Todd Gurley (276 yards), vs. Los Angeles Rams, 12/24/17 (L)

## RUSHING TOUCHDOWN AND RECEIVING TOUCHDOWN

By Titans—Derrick Henry (1 rushing, 1 receiving) at Carolina, 11/3/19 (L)

By Opponents—Jerome Ford (1 rushing, 1 receiving), at Cleveland, 9/24/23 (L)

## RUSHING TOUCHDOWN AND PASSING TOUCHDOWN

**By Titans**—Ryan Tannehill (1 passing, 1 rushing) vs. L.A. Chargers, 9/17/23 (W)

By Opponents—Trevor Lawrence (3 passing, 1 rushing), vs. Jacksonville, 12/11/22 (L)

## INDIVIDUAL RUSHING

#### **200 YARDS RUSHING**

**By Titans**—Derrick Henry (219 yards) at Houston, 10/30/22 (W)

**By Opponents**—Le'Veon Bell (204 yards) vs. Pittsburgh, 11/17/14 (L)

#### 150 YARDS RUSHING

By Titans—Derrick Henry (219 yards) at Houston, 10/30/22 (W)

**By Opponents**—Saquon Barkley (164 yards), vs. N.Y. Giants, 9/11/22 (L)

#### 100 YARDS RUSHING

**By Titans**—Derrick Henry (109 yards) at Jacksonville, 1/7/23 (L)

**By Opponents**—Saquon Barkley (164 yards), vs. N.Y. Giants, 9/11/22 (L)

#### **CONSECUTIVE 100-YARD RUSHING GAMES**

By Titans— Derrick Henry vs. Jacksonville, 12/11/22 (L); at Los Angeles Chargers, 12/18/22 (L); vs. Houston, 12/24/22 (L)

#### 30 OR MORE CARRIES

**By Titans**—Derrick Henry (30 carries) at Jacksonville, 1/7/23 (L)

**By Opponents**—Melvin Gordon (32 carries) at San Diego, 11/6/16 (L)

#### **RUSHING PLAY OF 80 OR MORE YARDS**

**By Titans**—Derrick Henry (94 yards) vs. Houston, 10/18/20 (W)

**By Opponents**—Lamar Miller (97 yards), at Houston, 11/26/18 (L)

#### **RUSHING PLAY OF 50 OR MORE YARDS**

**By Titans**—Derrick Henry (50 yards) vs. Jacksonville, 12/11/22 (L)

**By Opponents**—Saquon Barkley (68 yards), vs. N.Y. Giants, 9/11/22 (L)

#### THREE TOUCHDOWNS RUSHING

**By Titans**—Derrick Henry (3) vs. Buffalo, 10/18/21 (W)

By Opponents—Corey Dillon (4) at Cincinnati, 12/4/97 (L)

#### **TWO TOUCHDOWNS RUSHING**

By Titans—Derrick Henry (2) at Kansas City, 11/6/22 (L)

**By Opponents**—Tyrod Taylor (2), vs. Houston, 11/21/21 (L)

### INDIVIDUAL PASSING

#### **400 YARDS PASSING**

**By Titans**—Ryan Fitzpatrick (402 yards) vs. Arizona, 12/15/13 (L)

**By Opponents**—Patrick Mahomes (446 yards), at Kansas City, 11/6/22 (L)

#### **300 YARDS PASSING**

**By Titans**—Ryan Tannehill (333 yards) at Green Bay, 11/17/22 (W)

**By Opponents**—Justin Herbert (305 yards), vs. L.A. Chargers, 9/17/23 (W)

#### CONSECUTIVE 300-YARD PASSING GAMES

**By Titans**—Matt Hasselbeck vs. Baltimore (358 yards), 9/18/11 (W), vs. Denver (311 yards), 9/25/11 (W)

### FIVE TOUCHDOWN PASSES

**By Titans**—Steve McNair vs. Jacksonville, 12/26/99 (W)

**By Opponents**—Blake Bortles vs. Jacksonville, 12/6/15 (W)

#### **FOUR TOUCHDOWN PASSES**

**By Titans**—Ryan Tannehill at Houston, 1/9/22 (W)

By Opponents—Josh Allen, at Buffalo, 9/19/22 (L)

#### 50 OR MORE PASS ATTEMPTS

**By Titans**—Ryan Tannehill (52 att) vs. Houston, 11/21/21 (L)

**By Opponents**—Patrick Mahomes (68), at Kansas City, 11/6/22 (L)

#### 40 OR MORE PASS ATTEMPTS

**By Titans**—Ryan Tannehill (52 att) vs. Houston, 11/21/21 (L)

**By Opponents**—Justin Herbert (41), vs. L.A. Chargers, 9/17/23 (W)

#### 30 OR MORE COMPLETIONS

**By Titans**—Ryan Tannehill (35 comp) vs. Houston, 11/21/21 (L)

By Opponents—Trevor Lawrence (30 comp), vs. Jacksonville, 12/11/22 (L)

#### NO SACKS ALLOWED

By Titans—vs. Buffalo, 10/18/21 (W)

By Opponents—vs. Jacksonville, 12/11/22 (L)

#### **COMPLETION OF 80 OR MORE YARDS**

**By Titans**—Ryan Tannehill (91 yards) at Oakland, 12/8/19 (W)

By Opponents—Jared Goff (80 yards), vs. Los Angeles Rams, 12/24/17 (L)

#### **COMPLETION OF 50 OR MORE YARDS**

**By Titans**—Ryan Tannehill (70 yards) vs. L.A. Chargers, 9/17/23 (W)

**By Opponents**—Russell Wilson (66 yards), vs. Denver, 11/13/22 (W)

## INDIVIDUAL RECEIVING

### **200 YARDS RECEIVING**

**By Titans**—Kenny Britt (225 yards) vs. Philadelphia, 10/24/10 (W)

**By Opponents**—DeAndre Hopkins (238 yards) at Houston, 11/30/14 (L)

#### **150 YARDS RECEIVING**

**By Titans**—A.J. Brown (155 yards) at Indianapolis, 10/31/21 (W)

By Opponents—Evan Engram (162 yards), vs. Jacksonville, 12/11/22 (L)

#### **100 YARDS RECEIVING**

**By Titans**—Treylon Burks (111 yards) at Green Bay, 11/17/22 (W)

**By Opponents**—Amari Cooper (116 yards), at Cleveland, 9/24/23 (L)

#### **CONSECUTIVE 100-YARD RECEIVING GAMES**

**By Titans**—A.J. Brown vs. Kansas City (133 yards), 10/24/21 (W), at Indianapolis (155 yards), 10/31/21 (W)

#### **10 OR MORE RECEPTIONS**

**By Titans**—A.J. Brown (11 rec.) vs. San Francisco, 12/23/21 (W)

**By Opponents**—CeeDee Lamb (11 rec.), vs. Dallas, 12/29/22 (L)



### **RECEPTION OF 80 OR MORE YARDS**

TennesseeTitans.com/Media

By Titans—A.J. Brown (91 yards) at Oakland, 12/8/19 (W)

**By Opponents**—Todd Gurley (80 yards), vs. Los Angeles Rams, 12/24/17 (L)

#### **RECEPTION OF 50 OR MORE YARDS**

**By Titans**—Treylon Burks (70 yards) vs. L.A. Chargers, 9/17/23 (W)

**By Opponents**—Jalen Virgil (66 yards), vs. Denver, 11/13/22 (W)

#### **THREE TOUCHDOWN RECEPTIONS**

**By Titans**—Kenny Britt vs. Philadelphia, 10/24/10 (W)

**By Opponents**—Stefon Diggs, at Buffalo, 9/19/22 (L)

#### **TWO TOUCHDOWN RECEPTIONS**

By Titans—Austin Hooper at Green Bay, 11/17/22 (W)

**By Opponents**—Keenan Allen, vs. L.A. Chargers, 9/17/23 (W)

## COMBINED OFFENSIVE PERFORMANCES BY TEAMMATES

## 100-YARD RUSHER AND 100-YARD RECEIVER IN A GAME

**By Titans**—Derrick Henry (182 rush.) and Julio Jones (128 rec.) at Seattle, 9/19/21 (W)

**By Opponents**—AJ Dillon (124 rush.) and Davante Adams (142 rec.), at Green Bay, 12/27/20 (L)

By One Player (Opponent)—Todd Gurley (118 rush. and 158 receiving), vs. Los Angeles Rams, 12/24/17 (L)

## 100-YARD RUSHER, 100-YARD RECEIVER AND 300-YARD PASSER IN A GAME

**By Titans**—Derrick Henry (182 rush.), Julio Jones (128 rec.) and Ryan Tannehill (347 pass.) at Seattle, 9/19/21 (W)

**By Opponents**—Todd Gurley (118 rush. and 158 rec.) and Jared Goff (301 pass.), vs. Los Angeles Rams, 12/24/17 (L)

## 300-YARD PASSER AND 100-YARD RECEIVER IN A GAME

By Titans— Ryan Tannehill (333 pass.) and Treylon Burks (111 rec.) at Green Bay, 11/17/22 (W)

**By Opponents**—Justin Herbert (305 pass.) and Keenan Allen (111 rec.), vs. L.A. Chargers, 9/17/23 (W)

## 100-YARD RUSHER AND 300-YARD PASSER IN A GAME

**By Titans**—Derrick Henry (182 rush.) and Ryan Tannehill (347 pass.) at Seattle, 9/19/21 (W)

**By Opponents**— Gardner Minshew II (339 pass.) and James Robinson (102 rush.), vs. Jacksonville, 9/20/20 (W)

#### **TWO 100-YARD RUSHERS IN A GAME**

**By Titans**—Dontrell Hilliard (131 yards) and D'Onta Foreman (109), at New England, 11/28/21 (L)

**By Opponents**—Arian Foster (115 yards) and Ben Tate (104 yards) vs. Houston, 10/23/11 (L)

#### TWO 100-YARD RECEIVERS IN A GAME

**By Titans**—Justin Hunter (109 yards) and Kendall Wright (103 yards) at Oakland, 11/24/13 (W)

**By Opponents**—A.J. Brown (119 rec.) and DeVonta Smith (102 rec.), at Philadelphia, 12/4/22 (L)

## INDIVIDUAL DEFENSE

#### INTERCEPTION RETURNED FOR TOUCHDOWN

**By Titans**— Andrew Adams (76 yards) against Indianapolis, 10/23/22 (W)

**By Opponents**—Matt Milano (43 yards), at Buffalo, 9/19/22 (L)

#### **FUMBLE RETURNED FOR TOUCHDOWN**

**By Titans**—Kevin Byard (30 yards) at Jacksonville, 10/10/21 (W)

**By Opponents**—Josh Allen (37 yards) at Jacksonville, 1/7/23 (L)

#### **SAFETY SCORED**

By Titans—Browns quarterback Baker Mayfield sacked in end zone by Cameron Wake, at Cleveland, 9/8/19 (W)

**By Opponents**—Ryan Tannehill sacked in end zone by Romeo Okwara vs. Detroit, 12/20/20 (W)

#### **THREE INTERCEPTIONS**

By Titans—Kevin Byard (3) at Cleveland, 10/22/17 (W)

**By Opponents**—Glover Quin (3) at Houston, 11/28/10 (L)

#### **TWO INTERCEPTIONS**

**By Titans**—Kevin Byard (2) vs. Dallas, 12/29/22 (L)

**By Opponents**—Desmond King (2), vs. Houston, 11/21/21 (L)

#### THREE SACKS

**By Titans**—Jeffery Simmons (3.0) at L.A. Rams, 11/7/21 (W)

**By Opponents**—Myles Garrett (3.5), at Cleveland, 9/24/23 (L)

## POSTSEASON: THE LAST TIME THE TENNESSEE TITANS ...

### **GAMES WON (PLAYOFFS)**

## WON BY SCORING IN THE LAST TWO MINUTES OF REGULATION

**By Titans**—Gary Anderson 46-yard field goal with 0:29 remaining, at Baltimore, 1/3/04 (W)

**By Opponents**—Evan McPherson 52-yard field goal with 0:00 remaining, vs. Cincinnati, 1/22/22 (L)

#### **WON OVERTIME GAME**

**By Titans**—Tennessee 34, vs. Pittsburgh 31, 1/11/03 (W)

**By Opponents**—at Buffalo 41, Houston 38, 1/3/93 (L)

#### **WON BY 20 OR MORE POINTS**

By Titans/Oilers—Never Happened

**By Opponents**—at New England 35, Tennessee 14, 1/13/18 (L)

## **WON BY SHUTOUT**

By Titans/Oilers—Never Happened

By Opponents—Never Happened

## **TEAM SCORING (PLAYOFFS)**

#### SCORED 50 POINTS

By Titans/Oilers—Never Happened

**By Opponents**—at Oakland 56, Houston 7, 12/21/69 (L)

#### **SCORED 40 POINTS**

By Titans/Oilers—Never Happened

By Opponents—at Oakland 41, Tennessee 24, 1/19/03 (L)

#### **SCORED 20 POINTS IN A QUARTER**

By Titans—Never in Titans era (since 1999)

By Oilers—21 points in second quarter, at Buffalo, 1/3/93 (L)

By Opponents—21 points in second quarter, at New England, 1/13/18 (L)

### SCORED 30 POINTS IN A HALF

By Titans/Oilers—Never Happened

By Opponents—35 points in second half, at Buffalo, 1/3/93 (L)

## SCORED TOUCHDOWNS ON OFFENSE, DEFENSE AND SPECIAL TEAMS

By Titans/Oilers—Never Happened

By Opponents—Never Happened

## SCORED A TOUCHDOWN ON FIRST OFFENSIVE POSSESSION

**By Titans**—Anthony Firkser 12-yard pass from Ryan Tannehill, at New England, 1/4/20 (W)

**By Opponents**—Bethel Johnson 41-yard pass from Tom Brady, at New England, 1/10/04 (L)

## TEAM YARDAGE TOTALS (PLAYOFFS)

#### **500 TOTAL NET YARDS**

By Titans/Oilers—Never Happened

**By Opponents**—at Baltimore (530 yards), 1/11/20 (W)

#### **400 TOTAL NET YARDS**

**By Titans**—vs. Pittsburgh (430 yards), 1/11/03

**By Opponents**—vs Baltimore (401 yards), 1/10/21 (L)

## TennesseeTitans.com/Media

## POSTSEASON: THE LAST TIME THE TENNESSEE TITANS ...

## **TEAM DEFENSE (PLAYOFFS)**

#### HELD OPPONENT WITHOUT A TOUCHDOWN

By Titans—Never in Titans era (since 1999)

By Oilers-Houston 10, at San Diego 3, 12/24/61 (W)

By Opponents—at San Diego 17, Tennessee 6, 1/6/08 (L)

#### HELD OPPONENT TO 200 OR FEWER NET YARDS OF OFFENSE

By Titans—vs. Baltimore (134 net yards), 1/7/01

By Opponents-vs. Buffalo (194 net yards), 1/8/00 (W)

#### HELD OPPONENT TO 50 OR FEWER YARDS **RUSHING**

By Titans-vs. Baltimore (50 yards), 1/10/09 (L) By Opponents-vs. Kansas City (39 yards), 1/16/94 (L)

#### HELD OPPONENT TO 100 OR FEWER NET YARDS PASSING

By Titans-vs. Buffalo (97 net yards), 1/8/00 (W)

By Opponents—at Baltimore (83 net yards), 1/11/20 (W)

#### **SEVEN OR MORE SACKS BY TEAM**

By Titans/Oilers-vs. Cincinnati (9 sacks), 1/22/22 (L)

By Opponents—at New England (8 sacks), 1/13/18 (L)

## SPECIAL TEAMS (PLAYOFFS)

#### KICKOFF RETURNED FOR TOUCHDOWN

By Titans-Derrick Mason (80 yards) at Jacksonville, 1/23/00 (W)

By Opponents—Never Happened

#### RETURNED OPENING KICKOFF FOR TOUCHDOWN

By Titans/Oilers—Never Happened

By Opponents—Never Happened

#### **PUNT RETURNED FOR TOUCHDOWN**

By Titans/Oilers—Never Happened

By Opponents—Never Happened

#### FIELD GOAL BLOCKED

By Titans/Oilers—Never Happened

By Opponents-Richard Seymour at New England (Gary Anderson), 1/10/04 (L)

### FIELD GOAL BLOCKED, RETURNED FOR TD

By Titans/Oilers-Never Happened

By Opponents—Anthony Mitchell (90 yards) vs. Baltimore (Al Del Greco's FG blocked by Keith Washington), 1/7/01 (L)

#### **PUNT BLOCKED**

By Titans-Chris Coleman vs. Baltimore (Kyle Richardson, twice), 1/7/01 (L)

By Opponents-Jerry Olsavsky vs. Pittsburgh (Greg Montgomery), 12/31/89 (L)

#### PUNT BLOCKED AND RETURNED FOR TD

By Titans/Oilers—Never Happened

By Opponents—Never Happened

#### **FIVE FIELD GOALS**

By Titans/Oilers—Never Happened

By Opponents—Never Happened

#### **FOUR FIELD GOALS**

By Titans—Al Del Greco at Indianapolis, 1/16/00 (W)

McPherson, Opponents—Evan Βv Cincinnati, 1/22/22 (L)

#### **THREE FIELD GOALS**

By Titans-Al Del Greco (4) at Indianapolis, 1/16/00 (W)

By Opponents-Evan McPherson (4), vs. Cincinnati, 1/22/22 (L)

#### MISSED PAT (KICK)

By Titans/Oilers—Never Happened

By Opponents—David Treadwell (Wide Left) at Denver, 1/4/92 (L)

## TWO-POINT CONVERSIONS (PLAYOFFS)

#### **TWO-POINT CONVERSION MADE**

By Titans/Oilers—Never Happened

By Opponents-Plaxico Burress (pass from Hines Ward) vs. Pittsburgh, 1/11/03 (W)

#### **TWO-POINT CONVERSION FAILED**

By Titans-vs. Cincinnati (run failed), 1/22/22

By Opponents—at Baltimore (pass failed), 1/11/20 (W)

## INDIVIDUAL OFFENSIVE PERFORMANCES (PLAYOFFS)

#### **INDIVIDUAL WITH 200 SCRIMMAGE YARDS**

By Titans-Derrick Henry (202 yards) at Baltimore, 1/11/20 (W)

By Opponents—Never Happened

#### RUSHING TOUCHDOWN AND RECEIVING **TOUCHDOWN**

By Titans—Never in Titans era (since 1999)

By Oilers—Allen Pinkett at Cleveland, 12/24/88

By Opponents—James White at New England, 1/13/18 (L)

#### RUSHING TOUCHDOWN AND PASSING TOUCHDOWN

By Titans—Ryan Tannehill at Baltimore, 1/11/20 (W)

By Opponents-Patrick Mahomes at Kansas City, 1/19/20 (L)

## INDIVIDUAL RUSHING (PLAYOFFS)

#### **200 YARDS RUSHING**

By Titans/Oilers—Never Happened

By Opponents—Never Happened

#### **150 YARDS RUSHING**

By Titans-Derrick Henry (195 yards) at Baltimore, 1/11/20 (W)

By Opponents—Paul Lowe (165 yards) vs. Los Angeles Chargers, 1/1/61 (W)

#### **100 YARDS RUSHING**

By Titans-Derrick Henry (195 yards) at Baltimore, 1/11/20 (W)

By Opponents—Lamar Jackson (136 yards), vs. Baltimore, 1/10/21 (L)

#### **CONSECUTIVE 100-YARD RUSHING GAMES**

By Titans—Derrick Henry at New England (182 yards), 1/4/20 (W), at Baltimore (195 yards), 1/11/20 (W)

#### 30 OR MORE CARRIES

By Titans-Derrick Henry (30) at Baltimore, 1/11/20 (W)

By Opponents—Never Happened

#### **RUSHING PLAY OF 80 OR MORE YARDS**

By Titans/Oilers—Never Happened

By Opponents—Never Happened

#### **RUSHING PLAY OF 50 OR MORE YARDS**

By Titans—Derrick Henry (66 yards) Baltimore, 1/11/20 (W)

By Opponents—Never Happened

#### THREE TOUCHDOWNS RUSHING

By Titans/Oilers—Never Happened

By Opponents—Never Happened

#### TWO TOUCHDOWNS RUSHING

By Titans-Steve McNair at Oakland, 1/19/03

By Opponents—Antowain Smith vs. Buffalo, 1/8/00 (W)

## INDIVIDUAL PASSING (PLAYOFFS)

## **400 YARDS PASSING**

By Titans/Oilers—Never Happened

By Opponents—Kurt Warner (414 yards) vs. St. Louis, 1/30/00 (L)

#### **300 YARDS PASSING**

By Titans-Steve McNair (338 yards) vs. Pittsburgh, 1/11/03 (W)

By Opponents-Joe Burrow (348 yards), vs. Cincinnati, 1/22/22 (L)

#### **CONSECUTIVE 300-YARD PASSING GAMES** Playoffs:

By Titans/Oilers—Never Happened

ROSTERS

# **FIVE TOUCHDOWN PASSES**

## POSTSEASON: THE LAST TIME THE TENNESSEE TITANS ...

By Titans/Oilers—Never Happened

By Opponents-Daryle Lamonica (6) at Oakland, 12/21/69 (L)

#### **FOUR TOUCHDOWN PASSES**

By Titans—Never in Titans era (since 1999)

By Oilers—Warren Moon at Buffalo. 1/3/93 (L)

By Opponents—Frank Reich at Buffalo. 1/3/93

#### **50 OR MORE PASS ATTEMPTS**

By Titans—Never in Titans era (since 1999)

By Oilers-Warren Moon (50 att) at Buffalo,

By Opponents-Lamar Jackson (59 att), at Baltimore, 1/11/20 (W)

#### 40 OR MORE PASS ATTEMPTS

By Titans-Kerry Collins (42 att) vs. Baltimore, 1/10/09 (L)

By Opponents-Lamar Jackson (59 att), at Baltimore, 1/11/20 (W)

#### 30 OR MORE COMPLETIONS

By Titans—Never in Titans era (since 1999)

By Oilers— Warren Moon (32 comp) vs. Kansas City, 1/16/94 (L)

By Opponents-Lamar Jackson (31 comp), at Baltimore, 1/11/20 (W)

#### NO SACKS ALLOWED

By Titans—at Baltimore, 1/3/04 (W)

By Opponents—at New England, 1/4/20 (W)

#### **COMPLETION OF 80 OR MORE YARDS**

By Titans/Oilers—Never Happened

By Opponents—Never Happened

### **COMPLETION OF 50 OR MORE YARDS**

By Titans—Never in Titans era (since 1999)

By Oilers- Dan Pastorini (71 yards) at New England, 12/31/78 (L)

By Opponents-Joe Burrow (57 yards), vs. Cincinnati, 1/22/22 (L)

## INDIVIDUAL RECEIVING (PLAYOFFS)

#### **200 YARDS RECEIVING**

By Titans/Oilers—Never Happened

By Opponents—Never Happened

#### **150 YARDS RECEIVING**

By Titans/Oilers—Never Happened

By Opponents—Isaac Bruce (162 yards) vs. St. Louis, 1/30/00 (L)

#### **100 YARDS RECEIVING**

By Titans—A.J. Brown (142 yards) vs. Cincinnati, 1/22/22 (L)

By Opponents—Ja'Marr Chase (109 yards), vs. Cincinnati, 1/22/22 (L)

#### **CONSECUTIVE 100-YARD RECEIVING GAMES**

By Titans—Never in Titans era (since 1999)

By Oilers—Ernest Givins at Denver (111 yards), 1/4/92 (L), at Buffalo (117 yards), 1/3/93 (L)

#### **10 OR MORE RECEPTIONS**

By Titans—Justin Gage (11 rec.) vs. Baltimore, 1/10/09 (L)

By Opponents-Danny Amendola (11 rec.) at New England, 1/13/18 (L)

#### RECEPTION OF 80 OR MORE YARDS

By Titans/Oilers—Never Happened

By Opponents—Never Happened

#### **RECEPTION OF 50 OR MORE YARDS**

By Titans—Never in Titans era (since 1999)

By Oilers-Ken Burrough (71 yards) at New England, 12/31/78 (L)

By Opponents—Ja'Marr Chase (57 yards), vs. Cincinnati, 1/22/22 (L)

#### THREE TOUCHDOWN RECEPTIONS

By Titans/Oilers—Never Happened

By Opponents—Andre Reed at Buffalo, 1/3/93

#### **TWO TOUCHDOWN RECEPTIONS**

By Titans/Oilers—Corey Davis at New England, 1/13/18 (L)

By Opponents-Tyreek Hill, at Kansas City, 1/19/20 (L)

## **COMBINED OFFENSIVE** PERFORMANCES BY **TEAMMATES (PLAYOFFS)**

#### 100-YARD RUSHER AND 100-YARD RECEIVER **IN A GAME**

By Titans/Oilers—Never Happened

By Opponents—Lamar Jackson (136 rush.) and Marquise Brown (109 rec.), vs. Baltimore, 1/10/21 (L)

#### 100-YARD RUSHER, 100-YARD RECEIVER AND 300-YARD PASSER IN A GAME

By Titans/Oilers—Never Happened

By Opponents-Lamar Jackson (143 rush.), Lamar Jackson (365 pass.) and Marquis Brown (126 rec.), at Baltimore, 1/11/20 (W)

#### 300-YARD PASSER AND 100-YARD RECEIVER IN A GAME

By Titans—Steve McNair (338 pass.) and Frank Wycheck (123 rec.) vs. Pittsburgh, 1/11/03 (W)

By Opponents-Joe Burrow (348 pass.) and Ja'Marr Chase (109 rec.), vs. Cincinnati, 1/22/22

#### 100-YARD RUSHER AND 300-YARD PASSER IN A GAME

By Titans/Oilers—Never Happened

By Opponents-Lamar Jackson (143 rush. and 365 pass.), at Baltimore, 1/11/20 (W)

#### **TWO 100-YARD RUSHERS IN A GAME**

By Titans/Oilers—Never Happened

By Opponents—Hewritt Dixon (144 yards) and Pete Banaszak (116 yards) at Oakland, 12/31/67

#### TWO 100-YARD RECEIVERS IN A GAME

By Titans—Never in Titans era (since 1999)

By Oilers-Mike Barber (112 yards) and Ken Burrough (103 yards) at Miami, 12/24/78 (W)

By Opponents—Chris Chambers (121 yards) and Vincent Jackson (114 yards) at San Diego, 1/6/08 (L)

## INDIVIDUAL DEFENSE (PLAYOFFS)

#### **INTERCEPTION RETURNED FOR TOUCHDOWN**

By Titans-Logan Ryan (9 yards) at New England, 1/4/20 (W)

By Opponents-Will Demps (56 yards), at Baltimore, 1/3/04 (W)

#### **FUMBLE RETURNED FOR TOUCHDOWN**

By Titans/Oilers—Never Happened

By Opponents—Never Happened

#### **SAFETY SCORED**

By Titans—Josh Evans and Jason Fisk (sacked Mark Brunell), at Jacksonville, 1/23/00 (W)

By Opponents- Dan Pastorini ran out of the End Zone, at Miami, 12/24/78 (W)

#### **THREE INTERCEPTIONS**

By Titans—Never in Titans era (since 1999)

By Oilers-Vernon Perry (4\*) at San Diego, 12/29/79 (W)

By Opponents—Never Happened

### **TWO INTERCEPTIONS**

By Titans—Never in Titans era (since 1999)

By Oilers—Bubba McDowell vs. N.Y. Jets, 12/29/91 (W)

By Opponents-Johnny Robinson vs. Dallas Texans, 12/23/62 (L)

#### **THREE SACKS**

By Titans—Jeffery Simmons vs. Cincinnati, 1/22/22 (L)

By Opponents-Willie McGinest at New England, 1/10/04 (L)

## LAST TIME IN A SEASON THE TITANS ...

#### TEAM OFFENSE

Ranked 1st in Overall Offense — 1990

TennesseeTitans.com/Media

Ranked 1st in Rushing Offense — 1967 (AFL)

Ranked 1st in Passing Offense — 1992

#### **TEAM DEFENSE**

Ranked 1st in Overall Defense — 2000

Ranked 1st in Rushing Defense — 2022

Ranked 1st in Passing Defense — 2000

#### **GAMES WON (REGULAR SEASON)**

**10 Wins** — 2021 (12-5)

**11 Wins** — 2021 (12-5)

**12 Wins** — 2021 (12-5) **13 Wins** — 2008 (13-3)

#### **ADVANCED IN PLAYOFFS**

Wild Card Round — 2021

Divisional Round — 2021

Conference Championship — 2019

Super Bowl — 1999

#### **RUSHING**

**1,000 Yards** — **Derrick Henry** (1,538), 2022

1,500 Yards — Derrick Henry (1,538), 2022

**2,000 Yards** — **Derrick Henry** (2,027), 2020

300 Attempts — Derrick Henry (349), 2022

400 Attempts — Eddie George (403), 2000

10 Touchdowns — Derrick Henry (13), 2022

15 Touchdowns — Derrick Henry (17), 2020

#### **PASSING**

3,000 Yards — Ryan Tannehill (3,734), 2021

3,500 Yards — Ryan Tannehill (3,734), 2021

4,000 Yards — Warren Moon (4,690), 1991

400 Attempts — Ryan Tannehill (531), 2021

500 Attempts — Ryan Tannehill (531), 2021

**600 Attempts** — Warren Moon (655), 1991

20 Touchdowns — Ryan Tannehill (21), 2021

30 Touchdowns — Ryan Tannehill (33), 2020

90.0 Passer Rating — Ryan Tannehill (94.6), 2022

**100.0 Passer Rating** — Ryan Tannehill (106.5), 2020

#### **RECEIVING**

80 Receptions — Delanie Walker (94), 2015

90 Receptions — Delanie Walker (94), 2015

100 Receptions — Haywood Jeffires (100), 1991

**1,000 Yards** — A.J. Brown (1,075), 2020

**1,500 Yards** — Charlie Hennigan (1,546), 1964

**10 Touchdowns** — A.J. Brown (11), 2020

15 Touchdowns — Bill Groman (17), 1961

#### SCORING

100 Points — Randy Bullock (120), 2021

110 Points — Randy Bullock (120), 2021

120 Points — Randy Bullock (120), 2021

130 Points — Ryan Succop (136), 2017

30 Field Goals - Ryan Succop (35), 2017

35 Field Goals — Ryan Succop (35), 2017

10 Touchdowns — Derrick Henry (13), 2022

15 Touchdowns — Derrick Henry (17), 2020

#### **DEFENSE**

7 Interceptions — Kevin Byard (8), 2017

8 Interceptions — Kevin Byard (8), 2017

9 Interceptions — Mike Reinfeldt (12), 1979

10 Interceptions — Mike Reinfeldt (12), 1979

10 Sacks — Harold Landry III (12), 2021

**12 Sacks — Harold Landry III** (12), 2021

14 Sacks — Jevon Kearse (14.5), 1999 150 Tackles — Wesley Woodyard (172), 2017

175 Tackles — Keith Bulluck (180), 2002

**200 Tackles** — Gregg Bingham (212), 1980

## TITANS RECORDS AT A GLANCE

Team record holders in major statistical categories

#### **SCORING**

Points (Game) — 30 by Billy Cannon (5 TDs) at N.Y. Titans, 12/10/61

Points (Season) — 136 by Al Del Greco, 1998; by Ryan Succop, 2017

**Points (Career)** — 1,060 by Al Del Greco, 1991-00

Touchdowns (Game) — 5 by Billy Cannon at N.Y. Titans, 12/10/61

Touchdowns (Season) — 19 by Earl Campbell, 1979

Touchdowns (Career) — 82 by Derrick Henry, 2016-23

Field Goals (Game) — 8 by Rob Bironas at Hou., 10/21/07

Field Goals (Season) — 36 by Al Del Greco, 1998

Field Goals (Career) — 246 by Al Del Greco, 1991-00

#### **RUSHING**

Rushing Yards (Game) — 250 by Derrick Henry at Hou., 1/3/21

Rushing Yards (Season) — 2,027 by Derrick Henry, 2020

Rushing Yards (Career) — 10,009 by Eddie George, 1996-03

Rushing Touchdowns (Game) — 4 by Earl Campbell vs. Mia., 11/20/78;

Lorenzo White vs. Cle., 12/9/90; Derrick Henry vs. Jax, 12/6/18

Rushing Touchdowns (Season) — 19 by Earl Campbell, 1979

Rushing Touchdowns (Career) — 78 by Derrick Henry, 2016-23

#### **PASSING**

Passing Yards (Game) — 527 by Warren Moon at K.C., 12/16/90

Passing Yards (Season) — 4,690 by Warren Moon, 1991

Passing Yards (Career) — 33,685 by Warren Moon, 1984-93

Passing Touchdowns (Game) — 7 by George Blanda vs. N.Y. Titans, 11/19/61

Passing Touchdowns (Season) — 36 by George Blanda, 1961

Passing Touchdowns (Career) — 196 by Warren Moon, 1984-93

Passer Rating (Game) — 158.3 by Chris Chandler at Cin., 9/24/95

Passer Rating (Season) — 117.5 by Ryan Tannehill, 2019

Passer Rating (Career) — 98.9 by Ryan Tannehill, 2019-23

#### **RECEIVING**

Receptions (Game) — 13 (three times, last by Drew Bennett at Oak., (12/19/04)

Receptions (Season) — 101 by Charlie Hennigan, 1964

Receptions (Career) — 542 by Ernest Givins, 1986-94

Receiving Yards (Game) — 272 by Charlie Hennigan at Bos., 10/13/61

Receiving Yards (Season) — 1,746 by Charlie Hennigan, 1961

Receiving Yards (Career) — 7,935 by Ernest Givins, 1986-94 Receiving Touchdowns (Game) — 3 (17 times, last by Kenny Britt vs.

Phi., 10/24/10)

Receiving Touchdowns (Season) — 17 by Bill Groman, 1961 Receiving Touchdowns (Career) — 51 by Charlie Hennigan, 1960-66

## **PUNTING**

Punts (Game) — 11 (twice by Rich Camarillo, last at Pit., 12/3/95)

Punts (Season) — 96 by Rich Camarillo, 1994

Punts (Career) — 923 by Brett Kern, 2009-21

#### **PUNT RETURNS**

Punt Return Yards (Game) — 160 by Darius Reynaud vs. Jax., 12/30/12 Punt Return Average (Season) — 15.4 by Billy Johnson, 1977

Punt Return Average (Career) — 13.2 by Billy Johnson, 1974-80

## **KICKOFF RETURNS**

Kickoff Return Yards (Game) — 240 by Bobby Jancik at Oak.,

Kickoff Return Average (Season) — 31.7 by Darius Jennings, 2018 Kickoff Return Average (Career) — 26.5 by Bobby Jancik, 1962-67

#### **INTERCEPTIONS**

Interceptions (Game) — 3 (nine times, last by Kevin Byard at Cle., 10/22/17)

Interceptions (Season) — 12 by Freddy Glick, 1963; by Mike Reinfeldt, 1979

Interceptions (Career) — 45 by Jim Norton, 1960-68

#### **SACKS**

Sacks (Game) — 4 (five times, last by William Fuller vs. Pit., 11/28/93)

Sacks (Season) — 17 by Elvin Bethea, 1973

Sacks (Career) - 105 by Elvin Bethea, 1968-83

TennesseeTitans.com/Media

TENNESSEE TITANS 2023 PARTICIPATION CHART																					
Plaver	9/10 @NO	9/17 LAC	9/24 @Cle	10/1 Cin	10/8 @Ind	10/15 Bal			11/12 @TB			12/3	12/11 @Mia		12/24 Sea	12/31 @Hou		S	eason GS	Totals DNP	14
Al-Shaair, Azeez	LB	LAC	LB	Cin	@ina	Dai	Atl	@PIt	@IB	@Jax	Car	Ind	@IVIIa	Hou	Sea	<u>шпои</u>	Jax	3	3	0 0	<u>IA</u>
Autry, Denico	DL	DL	Р															3	2	0	0
Avery, Tre	IA	P	Р															2	0	0	1
Brewer, Aaron	С	С	С															3	3	0	0
Brown, Mike	Р	Р	Р															3	0	0	0
Brown, Shakel	IR	IR	IR															0	0	0	0
Brunskill, Daniel	RG	RG	RG															3	3	0	0
Burks, Treylon	WR	WR	WR															3	3	0	0
Byard, Kevin Campbell, Chance	S PS	S PS	S P															2	2	0 0	0
Carter, Shyheim	PS	PS	PS															0	0	0	0
Chestnut, Julius	P	P	P															3	0	0	0
Cox, Morgan	P	P	P															3	0	Ö	0
Dillard, Andre	LT	LT	LT															3	3	0	0
Dowell, Colton	IA	IA	IA															0	0	0	3
Duncan, Jaelyn	IA	Р	IA															1	0	0	2
Dwumfour, Michael	PS	PS	Х															0	0	0	0
Farley, Caleb Folk, Nick	PUP P	PUP P	PUP P															0 3	0	0	0
Fulton, Kristian	СВ	IA	CB															2	2	0	1
Garror, Eric	PS	P	PS															1	0	0	0
Gibbens, Jack	LB	LB	LB															3	3	0	0
Gifford, Luke	Р	Р	OLB															3	1	0	0
Gipson, Trevis	Р	IA	IA															1	0	0	2
Harrison, Tre'Shaun	PS	PS	PS															0	0	0	0
Haskins, Hassan	EX	EX	IR															0	0	0	0
Henry, Derrick Hooker, Amani	RB S	RB IA	RB S															3 2	3 2	0	0 1
Hopkins, DeAndre	WR	WR	WR															3	3	0	0
Hubbard, Chris	RT	RT	RT															3	3	0	0
Jackson, Kearis	P	P	IR															2	0	0	0
Jackson, Matthew	Ρ	Р	Р															3	0	0	0
Johnson, Jaleel	Χ	Χ	Р															1	0	0	0
Jones, Naquan	Р	Р	Р															3	0	0	0
Kendall, Anthony	P	P	Р															3	0	0	0
Key, Arden	Р	P PS	OLB P															3	1	0	0
Kinsey, Mason Landry III, Harold	PS OLB	OLB	P															1 3	0 2	0	0
Levin, Corey	DNP	P	P															2	0	1	0
Levis, Will	IA	IΑ	İΑ															0	0	0	3
Mack, Alizé	IR	Х	Х															0	0	0	0
Marsh, Armani	PS	PS	PS															0	0	0	0
McCreary, Roger	Р	CB	Р															3	1	0	0
McLendon Jr., TK	PS	PS	PS															0	0	0	0
Molden, Elijah Moore, Chris	P P	S P	P P															3	0	0	0
Murphy, Caleb	ΙA	IA	ΙA															0	0	0	3
Murphy-Bunting, Sear		CB	CB															3	3	0	0
Murray, Justin	Р	PS	Р															2	0	Ö	0
Newman, Xavier	DNP	LG	Р															2	1	1	0
Odukoya, Thomas	PS	PS	PS															0	0	0	0
Ojukwu, John	PS	PS	PS															0	0	0	0
Okonkwo, Chig Patrick, Jacques	TE X	TE PS	TE PS															3	3 0	0	0
Peevy, Jayden	ΙA	P	PS															1	0	0	1
Peko, Kyle	DT	DT	DT															3	3	0	0
Petit-Frere, Nicholas		SUS																0	0	0	0
Philips, Kyle	IR	IR	IR															0	0	0	0
Rader, Kevin	PS	PS	PS															0	0	0	0
Radunz, Dillon	<u>IA</u>	P	LG															2	1	0	1
Reese IV, Otis Rice, Monty	P P	P P	X P															2	0	0	0
Roos, Jordan	PS	X	X															0	0	0	0
Rupcich, Andrew	PS	PS	PS															Ιŏ	0	0	0
Rush, Thomas	PS	PS	PS															o	0	0	0
Shelvin, Tyler	IR	Χ	Х															0	0	0	0
Simmons, Jeffery	DT	DT	DT															3	3	0	0
Skoronski, Peter	LG	IA	IA															1	1	0	2
Spears, Tyjae Stonehouse, Ryan	P P	P P	P P															3	0	0 0	0
Tannehill, Ryan	QB	QB	QB															3	3	0	0
Tart, Teair	NT	NT	NT															3	3	0	0
Vildor, Kindle	Р	DNP																1	0	1	1
Weaver, Rashad	P	Р	Р															3	0	0	0
Wesco, Trevon	TE	Р	TE															3	2	0	0
Westbrook-Ikhine, Nic		WR	Р															3	1	0	0
Whyle, Josh	Ь	Р	Р															3	0	0	0
Willis, Malik York, Cade	DNP PS	DNP PS	P PS															1 0	0	2	0
		1		( )	. ·		ana -		W.C	1	C-11: 1			45		DC			-		-
Starters indicated by	oositioi	n (QB,	кв, ILE	s, etc.);	r = play	∕ed but	aid not	start; D	יויר = ac	ctive but	aid not	piay; I	A = Inac	tive for	game;	PS = pro	actice s	quad; F	15-1 = K	ractice s	guad

Starters indicated by position (QB, RB, ILB, etc.); P = played but did not start; DNP = active but did not play; IA = inactive for game; PS = practice squad; PS - I = practice squad injured; PSUS = practice squad/suspended; X = not on roster; IR = injured reserve; SUS = reserve/suspended; NFI = non-football illness; PUP = physically unable to perform; PS = practice squad/suspended; PSUS = practice squad/sus



# 2023 TENNESSEE TITANS TRANSACTIONS

#### January 2

Placed on injured reserve – **DB ANDREW ADAMS** 

Signed – **S MIKE BROWN** from the Cleveland Browns practice squad

Signed to the practice squad – **DB NATE MEADORS** 

#### January 3

Signed to the practice squad – DT CURTIS BROOKS, CB SHYHEIM CARTER, OLB SAM OKUAYINONU

#### January 9

Relieved of their duties – offensive line coach **KEITH CARTER**, offensive coordinator **TODD DOWNING**, offensive skills assistant **ERIK FRAZIER** and secondary coach **ANTHONY MIDGET** 

#### January 10

Signed to future contracts – DT CURTIS BROOKS, CB SHYHEIM CARTER, OL ZACK JOHNSON, WR MASON KINSEY, OLB ZACH McCLOUD, TE THOMAS ODUKOYA, OLB SAM OKUAYINONU, DT JAYDEN PEEVY, WR REGGIE ROBERSON JR., OL ANDREW RUPCICH, K CALEB SHUDAK

#### January 12

Signed to a future contract - TE JUSTIN RIGG

#### January 17

Signed to a future contract - OL JOHN LEGLUE

#### January 18

Hired – RAN CARTHON as the franchise's 14th general manager

#### January 23

Signed to a future contract - NT TYLER SHELVIN

#### February 7

Elevated to offensive coordinator - TIM KELLY

Elevated to offensive line coach - JASON HOUGHTALING

Hired as passing game coordinator/quarterbacks coach – **CHARLES LONDON** 

Hired as defensive pass game coordinator/cornerbacks coach – **CHRIS HARRIS** 

Hired as defensive quality control coach - JUSTIN HAMILTON

Hired as defensive quality control coach - LORI LOCUST

Moved to tight ends coach – TONY DEWS

Moved to pass game analyst - PAT O'HARA

Moved to run game analyst - LUKE STECKEL

#### February 21

Elevated to assistant director of sports performance - BRIAN BELL

Elevated to assistant head coach - defense/defensive line coach -

#### TERRELL WILLIAMS

Elevated to director of football administration – JOHN STREICHER

Hired as run game coordinator/running backs coach – **JUSTIN OUTTEN** 

#### February 22

Terminated vested veterans – K RANDY BULLOCK, WR ROBERT WOODS

Terminated vested veterans failed physical – LB ZACH CUNNINGHAM, T TAYLOR LEWAN

#### March 10

Terminated vested veteran failed physical - C BEN JONES

#### March 16

Terminated vested veteran - OLB BUD DUPREE

Signed as exclusive rights free agent - DT NAQUAN JONES

Signed as free agent - WR NICK WESTBROOK-IKHINE

#### March 20

Signed as unrestricted free agents – LB AZEEZ AL-SHAAIR, OL DANIEL BRUNSKILL, T ANDRE DILLARD, LB LUKE GIFFORD, OLB ARDEN KEY

#### March 21

Signed as unrestricted free agent – CB SEAN MURPHY-BUNTING

Hired as offensive line assistant - MATT JONES

Hired as special teams assistant - ANTHONY LEVINE

Hired as special teams assistant – TOM QUINN

#### March 31

Signed as unrestricted free agents – C/G COREY LEVIN, TE TREVON WESCO

#### April 4

Signed as restricted free agent – G/C AARON BREWER

#### April 1

Signed as unrestricted free agent – LB BEN NIEMANN

#### April 19

Signed as unrestricted free agent - WR CHRIS MOORE

#### April 27

Drafted - OL PETER SKORONSKI (first round, 11th overall)

#### April 28

Traded - a 2023 second-round pick (41st overall), a 2023 third-round pick (72<sup>nd</sup> overall) and a 2024 third-round pick to the Arizona Cardinals for their 2023 second-round pick (33rd overall) and their 2023 third-round pick (81st overall)

Drafted – **QB WILL LEVIS** (second round, 33rd overall), **RB TYJAE SPEARS** (third round, 81st overall)

#### April 29

Drafted – **TE JOSH WHYLE** (fifth round, 147th overall), **OL JAELYN DUNCAN** (sixth round, 186th overall), **WR COLTON DOWELL** (seventh round, 228th overall)

#### May 12

Signed - fifth-round choice TE JOSH WHYLE, sixth-round choice OL JAELYN DUNCAN and seventh-round choice WR COLTON DOWELL

Signed undrafted free agents – DT SHAKEL BROWN, WR JACOB COPELAND, WR TRE'SHAUN HARRISON, S MATTHEW HARRISON, CB STEVEN JONES JR., S TYREQUE JONES, CB ANTHONY KENDALL, RB CHUCK McCLELLAND, DE TK McLENDON JR., OLB CALEB MURPHY, T JOHN OJUKWU, LB OTIS REESE IV, OLB THOMAS RUSH and K TREY WOLFF

#### May 15

Signed free agents – DB ALONZO DAVIS, C JAMES EMPEY, DB ERIC GARROR, WR GAVIN HOLMES, WR KEARIS JACKSON and DB ARMANI MARSH

#### May 18

Signed as free agent - TE ALIZÉ MACK

#### May 25

Signed - third-round choice RB TYJAE SPEARS

#### lav 30

Signed - first-round choice OL PETER SKORONSKI

Signed as free agent - DT JALEEL JOHNSON

#### June 5

Signed as restricted free agent – NT TEAIR TART

#### July 20

Waived - RB CHUCK McCLELLAND

#### July 23

Signed – second-round choice QB WILL LEVIS

Declared physically unable to perform – CB CALEB FARLEY, OL DILLON RADUNZ

Declared non-football illness – DB JOSH THOMPSON

#### <u>July 24</u>

Signed as free agent – WR DeANDRE HOPKINS



# 2023 TENNESSEE TITANS TRANSACTIONS

#### **July 26**

Waived - DT CURTIS BROOKS

Signed as free agent - S A.J. MOORE JR.

#### July 28

Waived - C JAMES EMPEY

Signed as free agent - OL CHRIS HUBBARD

#### August 2

Waived - WR JACOB COPELAND

Signed as free agent - C/G JIMMY MURRAY

#### August 3

Terminated vested veteran - OL JAMARCO JONES

#### August 5

Signed as free agent - T JUSTIN MURRAY

#### August 14

Passed physical - DB JOSH THOMPSON

Placed on injured reserve - DT SHAKEL BROWN

Waived - CB CHRIS JACKSON

Signed as free agents - RB JACQUES PATRICK, DT KYLE PEKO

#### August 16

Waived - OLB ZACH McCLOUD

Signed as free agent – DT MICHAEL DWUMFOUR

#### August 20

Terminated vested veteran – S A.J. MOORE JR.

#### August 21

Signed as free agent - DT TREVON COLEY

#### August 22

Waived - K CALEB SHUDAK, K TREY WOLFF

Signed as free agent - K MICHAEL BADGLEY

#### August 27

Terminated vested veteran - K MICHAEL BADGLEY

Waived – DB ALONZO DAVIS, WR GAVIN HOLMES, OL ZACK JOHNSON, C/G JIMMY MURRAY, TE JUSTIN RIGG

#### August 28

Waived injured – TE ALIZÉ MACK, DB JOSH THOMPSON, RB JONATHAN WARD

Passed physical - OL DILLON RADUNZ

Placed on injured reserve - RB HASSAN HASKINS

#### August 20

Terminated vested veterans – DT TREVON COLEY, DT JALEEL JOHNSON, LB BEN NIEMANN, DT KYLE PEKO, TE KEVIN RADER, G JORDAN ROOS

Waived – LB CHANCE CAMPBELL, CB SHYHEIM CARTER, DT MICHAEL DWUMFOUR, DB ERIC GARROR, WR TRE'SHAUN HARRISON, CB STEVEN JONES JR., S TYREQUE JONES, WR MASON KINSEY, OL JOHN LEGLUE, DB ARMANI MARSH, DE TK MCLENDON JR., WR RACEY McMATH, TE THOMAS ODUKOYA, T JOHN OJUKWU, OLB SAM OKUAYINONU, RB JACQUES PATRICK, WR REGGIE ROBERSON JR., OL ANDREW RUPCICH, OLB THOMAS RUSH

Waived injured - NT TYLER SHELVIN

Placed on reserve/physically unable to perform - CB CALEB FARLEY

Placed on Commissioner exempt list - RB HASSAN HASKINS

Placed on reserve/suspended by Commissioner – **OL NICHOLAS PETIT-FRERE** 

Traded – a 2025 seventh-round pick to the New England Patriots for **K NICK FOLK** 

#### August 30

Claimed - CB KINDLE VILDOR off waivers from the Chicago Bears

Terminated vested veteran - C/G COREY LEVIN

Signed to the practice squad – LB CHANCE CAMPBELL, CB SHYHEIM CARTER, DT MICHAEL DWUMFOUR, DB ERIC GARROR, WR TRE'SHAUN HARRISON, WR MASON KINSEY, DB ARMANI MARSH, DE TK McLENDON JR., TE THOMAS ODUKOYA, T JOHN OJUKWU, OLB SAM OKUAYINONU, DT KYLE PEKO, TE KEVIN RADER, G JORDAN ROOS, OL ANDREW RUPCICH, OLB THOMAS RUSH

Waived with an injury settlement – DB JOSH THOMPSON, RB JONATHAN WARD

#### August 31

Placed on injured reserve - WR KYLE PHILIPS

Terminated vested veteran – T JUSTIN MURRAY

Signed as free agents - C/G COREY LEVIN, OLB TREVIS GIPSON

Released from the practice squad – OLB SAM OKUAYINONU

Signed to the practice squad - K CADE YORK

#### September 4

Waived with an injury settlement - TE ALIZÉ MACK

#### September 7

Waived with an injury settlement –  $\mbox{\bf NT}$   $\mbox{\bf TYLER}$   $\mbox{\bf SHELVIN}$ 

#### September 9

Activated from the practice squad to the active roster standard elevation – T JUSTIN MURRAY, DT KYLE PEKO

#### September 14

Released from the practice squad - G JORDAN ROOS

Signed to the practice squad - RB JACQUES PATRICK

#### September 16

Activated from the practice squad to the active roster standard elevation – CB ERIC GARROR, DT KYLE PEKO

#### September 19

Waived - DE JAYDEN PEEVY

Signed to the active roster from the practice squad – DT KYLE PEKO

Released from the practice squad – **DT MICHAEL DWUMFOUR** 

#### September 20

Signed to the practice squad - DT JALEEL JOHNSON

#### September 21

Signed to the practice squad - DE JAYDEN PEEVY

#### September 22

Waived - LB OTIS REESE IV

Placed on injured reserve - WR KEARIS JACKSON

Signed to the active roster from the practice squad – LB CHANCE CAMPBELL, WR MASON KINSEY

#### September 23

Reverted back to injured reserve from Commissioner exempt list – RB HASSAN HASKINS

Activated from the practice squad to the active roster standard elevation – DT JALEEL JOHNSON, T JUSTIN MURRAY

#### September 25

Signed to the practice squad - DB DANE CRUIKSHANK

#### September 26

Placed on injured reserve - S MIKE BROWN, RB JULIUS CHESTNUT

Signed to the practice squad - LB OTIS REESE IV

# TennesseeTitans.com/Media

# TENNESSEE TITANS UNOFFICIAL DEPTH CHART

# **OFFENSE**

WR	16	Treylon Burks	11	Chris Moore	12	Mason Kinsey
TE	88	Trevon Wesco				
LT	71	Andre Dillard	79	Jaelyn Duncan		
LG	<u>77</u>	Peter Skoronski	67	Xavier Newman		
С	55	Aaron Brewer	62	Corey Levin	67	Xavier Newman
RG	60	Daniel Brunskill	75	Dillon Radunz	62	Corey Levin
RT	66	Chris Hubbard	75	Dillon Radunz		
TE	85	Chig Okonkwo	81	Josh Whyle		
WR	10	DeAndre Hopkins	15	Nick Westbrook-Ikhine	14	Colton Dowell
QB	17	Ryan Tannehill	7	Malik Willis /	8	Will Levis
RB	22	Derrick Henry	32	Tyjae Spears	36	Julius Chestnut

# **DEFENSE**

DE	96	Denico Autry	95	Kyle Peko		
NT	93	Teair Tart	90	Naquan Jones		
DT	98	Jeffery Simmons				
OLB	49	Arden Key	99	Rashad Weaver	42	Caleb Murphy
ILB	2	Azeez Al-Shaair	57	Luke Gifford		
ILB	50	Jack Gibbens	56	Monty Rice	45	Chance Campbell
OLB	58	Harold Landry III	51	Trevis Gipson		
СВ	0	Sean Murphy-Bunting /	21	Roger McCreary	40	Anthony Kendall
S	31	Kevin Byard	24	Elijah Molden		
S	37	Amani Hooker	44	Mike Brown	39	Matthew Jackson
СВ	26	Kristian Fulton	23	Tre Avery	20	Kindle Vildor

# **SPECIAL TEAMS**

K	6	Nick Folk		4	Ryan Stonehouse			
KO	6	Nick Folk		4	Ryan Stonehouse			
Р	4	Ryan Stonehouse		6	Nick Folk			
Н	4	Ryan Stonehouse		17	Ryan Tannehill			
PR	12	Mason Kinsey		37	Amani Hooker			
KOR	12	Mason Kinsey	/	<u>32</u>	Tyjae Spears	/	36	Julius Chestnut
LS	46	Morgan Cox		50	Jack Gibbens			

Rookies are underlined

As of Sept. 25, 2023

# **TITANS PRONUNCIATION GUIDE**

AZEEZ AL-SHAAIR (uh-ZEEZ al-SHY-er); TREYLON Burks (TRAY-lin); Kevin BYARD (BY-urd); XAVIER Newman (ZAY-vee-er); Chig OKONKWO (oh-KAHN-kwoh); Dillon RADUNZ (RAY-dinz); Peter SKORONSKI (skuh-RON-ski); TYJAE Spears (TAH-zhay); Ryan TANNEHILL (TAN-uh-hill); TEAIR Tart (tee-AIR); Nick Westbrook-IKHINE (uh-KEEN-ay); Josh WHYLE (WHY-lee)

TennesseeTitans.com/Media

		TENNESSEE TITA	ANS RO	OSTER BY EXPERIE	NCE		
16TH YEAR		5TH YEAR		2ND YEAR		UNDRAFTED ROOF	KIES
Nick Folk	K	Azeez Al-Shaair	LB	Tre Avery	CB	Shakel Brown (IR)	DT
		Daniel Brunskill	OL	Treylon Burks	WR	Kearis Jackson (IR)	WR
<u>14TH YEAR</u>		Andre Dillard	Т	Chance Campbell	LB	Matthew Jackson	S
Morgan Cox	LS	Luke Gifford	LB	Julius Chestnut	RB	Anthony Kendall	CB
		Amani Hooker	S	Hassan Haskins (IR)	RB	Caleb Murphy	OLB
<u>12TH YEAR</u>		Corey Levin	C/G	Roger McCreary	CB		
Ryan Tannehill	QB	Sean Murphy-Bunting	CB	Chig Okonkwo	TE	As of Sept. 25, 2023	
		Kyle Peko	DT	Nicholas Petit-Frere (R/SUS)			
<u>11TH YEAR</u>		Jeffery Simmons	DT	Kyle Philips (IR)	WR		
DeAndre Hopkins	WR	Trevon Wesco	TE	Ryan Stonehouse	Р		
				Malik Willis	QB		
<u>10TH YEAR</u>		4TH YEAR					
Denico Autry	OLB	Aaron Brewer	G/C	<u>1ST YEAR</u>			
Chris Hubbard	OL	Kristian Fulton	CB	Mike Brown	S		
		Trevis Gipson	OLB	Jack Gibbens	LB		
8TH YEAR		Teair Tart	DT	Mason Kinsey	WR		
Kevin Byard	S	Kindle Vildor	CB	Xavier Newman	C/G		
Derrick Henry	RB	Nick Westbrook-Ikhine	WR				
Chris Moore	WR			ROOKIE DRAFT PIC			
		3RD YEAR		Colton Dowell	WR		
<u>6TH YEAR</u>		Caleb Farley (PUP)	CB	Jaelyn Duncan	OL		
Arden Key	OLB	Naquan Jones	DT	Will Levis	QB		
Harold Landry III	OLB	Elijah Molden	CB	Peter Skoronski	OL		
		Dillon Radunz	OL	Tyjae Spears	RB		
		Monty Rice	LB	Josh Whyle	TE		
		Rashad Weaver	OLB				

		TENNE	SSEE TITANS RO	STER B	Y DRAFT	ROUND		
ROUND 1 Player	Pos.	Year	ROUND 4 Player	Pos.	Year	UNDRAFTED Player	Pos.	Year
Peter Skoronski	OL	2023	Hassan Haskins (IR)	RB	2022	Shakel Brown (IR)	DT	2023
Treylon Burks	WR	2022	Chiq Okonkwo	TE	2022	Kearis Jackson (IR)	WR	2023
Caleb Farley (PUP)	CB	2021	Rashad Weaver	OLB	2021	Matthew Jackson	S	2023
Andre Dillard	Т	2019 (Phi)	Amani Hooker	S	2019	Anthony Kendall	СВ	2023
Jeffery Simmons	DT	2019 ` ′	Trevon Wesco	TE	2019 (NYJ)	Caleb Murphy	OLB	2023
DeAndre Hopkins	WR	2013 (Hou)	Chris Moore	WR	2016 (Bal)	Tre Avery	CB	2022
Ryan Tannehill	QB	2012 (Mia)			` ,	Mike Brown	S	2022 (Min)
•		, ,	ROUND 5			Julius Chestnut	RB	2022
ROUND 2			Player	Pos.	Year	Jack Gibbens	LB	2022
Player	Pos.	Year	Josh Whyle	TE	2023	Xavier Newman	C/G	2022
Will Levis	QB	2023	Kyle Philips (IR)	WR	2022	Ryan Stonehouse	Р	2022
Roger McCreary	CB	2022	Trevis Gipson	OLB	2020 (Chi)	Naquan Jones	DT	2021
Dillon Radunz	Т	2021	Kindle Vildor	CB	2020 (Chi)	Aaron Brewer	G/C	2020
Kristian Fulton	CB	2020				Mason Kinsey	WR	2020
Sean Murphy-Bunting	CB	2019 (TB)	ROUND 6			Teair Tart	DT	2020
Harold Landry III	OLB	2018	Player	Pos.	Year	Nick Westbrook-Ikhine	WR	2020
Derrick Henry	RB	2016	Jaelyn Duncan	OL	2023	Azeez Al-Shaair	LB	2019 (SF)
			Chance Campbell	LB	2022	Luke Gifford	LB	2019 (Dal)
ROUND 3			Corey Levin	C/G	2017	Daniel Brunskill	OL	2017 (Atl)
Player	Pos.	Year	Nick Folk	K	2007 (Dal)	Kyle Peko	DT	2016 (Den)
Tyjae Spears	RB	2023				Denico Autry	OLB	2014 (Oak)
Nicholas Petit-Frere (R/SUS	) OL	2022	ROUND 7			Chris Hubbard	OL	2013 (Pit)
Malik Willis	QB	2022	Player	Pos.	Year	Morgan Cox	LS	2010 (Bal)
Elijah Molden	CB	2021	Colton Dowell	WR	2023			
Monty Rice	LB	2021						
Arden Key	OLB	2018 (Oak)				As of Sept. 25, 2023		
Kevin Byard	S	2016						

	HOW THE TENNESSEE TITANS WERE BUILT													
YEAR	DRA	AFTEES (21)	FRE	EE AGENTS (28)	TR	ADES/WAIVERS (4)								
2023	OL QB RB TE OL WR	QB Will Levis (2) RB Tyjae Spears (3) FE Josh Whyle (5) DL Jaelyn Duncan (6) VR Colton Dowell (7)  VR Treylon Burks (1)		Mason Kinsey (FA) Azeez Al-Shaair (UFA-SF) Daniel Brunskill (UFA-SF) Andre Dillard (UFA-PHI) Luke Gifford (UFA-DAL) Arden Key (UFA-JAX) Sean Murphy-Bunting (UFA-TB) Trevon Wesco (UFA-CHI) Chris Moore (UFA-HOU) Matthew Jackson (FA) Anthony Kendall (FA) Caleb Murphy (FA) DeAndre Hopkins (FA) Chris Hubbard (FA) Kyle Peko (FA) Trevis Gipson (FA)	K CB	Nick Folk (T-NE) Kindle Vildor (W-CHI)								
2022	WR CB QB TE LB	Treylon Burks (1) Roger McCreary (2) Malik Willis (3b) Chig Okonkwo (4b) Chance Campbell (6b)	CB RB LB C/G P S	Tre Avery (FA) Julius Chestnut (FA) Jack Gibbens (FA) Xavier Newman (FA) Ryan Stonehouse (FA) Mike Brown (FA)										
2021	OL LB DB OLB	Dillon Radunz (2) Monty Rice (3a) Elijah Molden (3b) Rashad Weaver (4b)	DL LS DT	Denico Autry (UFA-IND) Morgan Cox (UFA-BAL) Naquan Jones (FA)	C/G	Corey Levin (W-NYJ)								
2020	СВ	Kristian Fulton (2)	G/C DT WR	Aaron Brewer (FA) Teair Tart (FA) Nick Westbrook-Ikhine (FA)										
2019	DT S	Jeffery Simmons (1) Amani Hooker (4)			QB	Ryan Tannehill (T-MIA)								
2018 2016	OLB RB S	Harold Landry III (2) Derrick Henry (2c) Kevin Byard (3)												

As of Sept. 25, 2023

TennesseeTitans.com/Media

TennesseeTitans.com/Media

		TE	NNES:	SEE T	ITANS PO	OSIT	IONAL ROSTER -	OFFENSE	
QUA	RTERBACKS (3)								
8	Levis, Will	QB	6-4	229	6/27/99	R	Kentucky	Madison, Conn.	D2-'23
17	Tannehill, Ryan	QB	6-4	217	7/27/88	12	Texas A&M	Big Spring, Texas	T (MIA)-'19
7	Willis, Malik	QB	6-1	219	5/25/99	2	Liberty	Atlanta, Ga.	D3b-'22
							•		
RUN	NING BACKS (3)								
36	Chestnut, Julius	RB	5-11	228	10/26/00	2	Sacred Heart	Bowie, Md.	FA-'22
22	Henry, Derrick	RB	6-3	247	1/4/94	8	Alabama	Yulee, Fla.	D2c-'16
32	Spears, Tyjae	RB	5-11	195	6/15/01	R	Tulane	Ponchatoula, La.	D3-'23
WIDI	E RECEIVERS (6)								
16	Burks, Treylon	WR	6-2	225	3/23/00	2	Arkansas	Warren, Ark.	D1-'22
14	Dowell, Colton	WR	6-3	212	4/19/99	R	Tennessee-Martin	Lebanon, Tenn.	D7-'23
10	Hopkins, DeAndre	WR	6-1	212	6/6/92	11	Clemson	Central, S.C.	FA-'23
12	Kinsey, Mason	WR	5-11	200	8/29/98	1	Berry College	Demorest, Ga.	FA-'21
11	Moore, Chris	WR	6-1	200	6/16/93	8	Cincinnati	Tampa, Fla.	UFA (HOU)-'23
15	Westbrook-Ikhine, Nick	WR	6-2	211	3/21/97	4	Indiana	Lake Mary, Fla.	FA-'20
	IT ENDS (3)								
85	Okonkwo, Chig	TE	6-3	238	9/8/99	2	Maryland	Powder Springs, Ga.	D4b-'22
88	Wesco, Trevon	TE	6-3	267	9/12/95	5	West Virginia	Martinsburg, W.Va.	UFA (CHI)-'23
81	Whyle, Josh	TE	6-7	248	9/8/99	R	Cincinnati	Cincinnati, Ohio	D5-'23
CEN	TERS (3)								
55	Brewer, Aaron	G/C	6-1	295	10/28/97	4	Texas State	Dallas, Texas	FA-'20
62	Levin, Corey	C/G	6-4	307	8/12/94	5	Chattanooga	Dacula, Ga.	FA-'21
67	Newman, Xavier	C/G	6-2	297	8/4/99	1	Baylor	Desoto, Texas	FA-'22
GUA	RDS (3)								
60	Brunskill, Daniel	OL	6-5	300	1/27/94	5	San Diego State	Valley Center, Calif.	UFA (SF)-'23
75	Radunz, Dillon	OL	6-6	301	3/28/98	3	North Dakota State	Becker, Minn.	D2-'21
77	Skoronski, Peter	OL	6-4	313	7/31/01	R	Northwestern	Park Ridge, III.	D1-'23
	,							0 /	
TAC	KLES (3)								
71	Dillard, Andre	Т	6-5	315	10/3/95	5	Washington State	Woodinville, Wash.	UFA (PHI)-'23
79	Duncan, Jaelyn	OL	6-6	306	7/8/00	R	Maryland	New Carrollton, Md.	D6-'23
66	Hubbard, Chris	OL	6-4	295	4/23/91	10	Alabama-Birmingham	Columbus, Ga.	FA-'23
LON	G SNAPPER (1)								
46	Cox, Morgan	LS	6-4	233	4/26/86	14	Tennessee	Collierville, Tenn.	UFA (BAL)-'21
-	, 3		-					,	( , = -
PLA	CEKICKERS (1)								
6	Folk, Nick	K	6-1	225	11/5/84	16	Arizona	Sherman Oaks, Calif.	T (NE)-'23

As of Sept. 25, 2023

D3b-'21

FA-'22

West Linn, Ore.

La Verne, Calif.

As of Sept. 25, 2023

**PUNTERS (1)** 

Molden, Elijah

Stonehouse, Ryan

5-10

5-10

192

193

DB

Ρ

1/30/99

5/11/99

3

2

Washington

Colorado State

24

🗑 TennesseeTitans.com/Media

TennesseeTitans.com/Media

	TENNESSEE TITANS ALPHABETICAL ROSTER													
NO.	NAME	POS.	HT.	WT.	BIRTHDATE	EXP.	COLLEGE	HOMETOWN	ACQUIRED					
2	Al-Shaair, Azeez	LB	6-2	228	8/4/97	5	Florida Atlantic	Tampa, Fla.	UFA (SF)-'23					
96	Autry, Denico	DL	6-5	285	7/15/90	10	Mississippi State	Albemarle, N.C.	UFA (IND)-'21					
23	Avery, Tre	CB	5-11	181	2/26/97	2	Rutgers	Baltimore, Md.	FA-'22					
55	Brewer, Aaron	G/C	6-1	295	10/28/97	4	Texas State	Dallas, Texas	FA-'20					
44 60	Brown, Mike Brunskill, Daniel	S OL	6-1 6-5	215 300	4/7/99 1/27/94	5	Miami (Ohio) San Diego State	Grand Rapids, Mich. Valley Center, Calif.	FA-'22 UFA (SF)-'23					
16	Burks, Treylon	WR	6-2	225	3/23/00	2	Arkansas	Warren, Ark.	D1-'22					
31	Byard, Kevin	S	5-11	212	8/17/93	8	Middle Tennessee State	Lithonia, Ga.	D3-'16					
45	Campbell, Chance	LB	6-2	232	10/8/99	2	Mississippi	Ellicott City, Md.	D6b-'22					
36	Chestnut, Julius	RB	5-11	228	10/26/00	2	Sacred Heart	Bowie, Md.	FA-'22					
46	Cox, Morgan	LS	6-4	233	4/26/86	14	Tennessee	Collierville, Tenn.	UFA (BAL)-'21					
71	Dillard, Andre	Т	6-5	315	10/3/95	5	Washington State	Woodinville, Wash.	UFA (PHI)-'23					
14	Dowell, Colton	WR	6-3	212	4/19/99	R	Tennessee-Martin	Lebanon, Tenn.	D7-'23					
79	Duncan, Jaelyn	OL	6-6	306	7/8/00	R	Maryland	New Carrollton, Md.	D6-'23					
6 26	Folk, Nick	K	6-1	225	11/5/84	16 4	Arizona	Sherman Oaks, Calif.	T (NE)-'23					
20 50	Fulton, Kristian Gibbens, Jack	CB LB	5-11 6-3	197 242	9/3/98 11/24/98	1	Louisiana State Minnesota	New Orleans, La. Bulverde, Texas	D2-'20 FA-'22					
57	Gifford, Luke	LB	6-3	242	8/28/95	5	Nebraska	Lincoln, Neb.	UFA (DAL)-'23					
51	Gipson, Trevis	OLB	6-4	263	6/13/97	4	Tulsa	Cedar Hill, Texas	FA-'23					
22	Henry, Derrick	RB	6-3	247	1/4/94	8	Alabama	Yulee, Fla.	D2c-'16					
37	Hooker, Amani	S	5-11	210	6/14/98	5	lowa	Minneapolis, Minn.	D4-'19					
10	Hopkins, DeAndre	WR	6-1	212	6/6/92	11	Clemson	Central, S.C.	FA-'23					
66	Hubbard, Chris	OL	6-4	295	4/23/91	10	Alabama-Birmingham	Columbus, Ga.	FA-'23					
39	Jackson, Matthew	S	6-1	209	11/9/98	R	Eastern Kentucky	Nashville, Tenn.	FA-'23					
90	Jones, Naquan	DT	6-3	313	2/5/98	3	Michigan State	Evanston, III.	FA-'21					
40	Kendall, Anthony	CB	5-10	188	12/17/99	R	Baldwin Wallace	Port Richey, Fla.	FA-'23					
49	Key, Arden	OLB	6-5	240	5/3/96	6	Louisiana State	Atlanta, Ga.	UFA (JAX)-'23					
12	Kinsey, Mason	WR	5-11	200	8/29/98	1	Berry College	Demorest, Ga.	FA-'21					
58 62	Landry III, Harold Levin, Corey	OLB C/G	6-2 6-4	252 307	6/5/96 8/12/94	6 5	Boston College Chattanooga	Spring Lake, N.C. Dacula, Ga.	D2-'18 FA-'21					
8	Levin, Corey	QB	6-4	229	6/27/99	R	Kentucky	Madison, Conn.	D2-'23					
21	McCreary, Roger	CB	5-11	190	2/10/00	2	Auburn	Mobile, Ala.	D2-23 D2-'22					
24	Molden, Elijah	DB	5-10	192	1/30/99	3	Washington	West Linn, Ore.	D3b-'21					
11	Moore, Chris	WR	6-1	200	6/16/93	8	Cincinnati	Tampa, Fla.	UFA (HOU)-'23					
42	Murphy, Caleb	OLB	6-3	254	12/15/99	R	Ferris State	Dowagiac, Mich.	FA-'23					
0	Murphy-Bunting, Sean	СВ	6-0	195	6/19/97	5	Central Michigan	Macomb, Mich.	UFA (TB)-'23					
67	Newman, Xavier	C/G	6-2	297	8/4/99	1	Baylor	Desoto, Texas	FA-'22					
85	Okonkwo, Chig	TE	6-3	238	9/8/99	2	Maryland	Powder Springs, Ga.	D4b-'22					
95	Peko, Kyle	DT	6-1	305	7/23/93	5	Oregon State	La Habra, Calif.	FA-'23					
75	Radunz, Dillon	OL	6-6	301	3/28/98	3	North Dakota State	Becker, Minn.	D2-'21					
56	Rice, Monty	LB DT	6-0	233	1/8/99	3	Georgia	Huntsville, Ala.	D3a-'21					
98 77	Simmons, Jeffery Skoronski, Peter	OL	6-4 6-4	305 313	7/28/97 7/31/01	5 R	Mississippi State Northwestern	Macon, Miss. Park Ridge, III.	D1-'19 D1-'23					
32	Spears, Tyjae	RB	5-4 5-11	195	6/15/01	R	Tulane	Park Ridge, III. Ponchatoula, La.	D1-23 D3-'23					
4	Stonehouse, Ryan	P	5-10	193	5/11/99	2	Colorado State	La Verne, Calif.	FA-'22					
17	Tannehill, Ryan	QB	6-4	217	7/27/88	12	Texas A&M	Big Spring, Texas	T (MIA)-'19					
93	Tart, Teair	DT	6-2	304	2/28/97	4	Florida International	Philadelphia, Pa.	FA-'20					
20	Vildor, Kindle	CB	5-11	189	12/11/97	4	Georgia Southern	College Park, Ga.	W (CHI)-'23					
99	Weaver, Rashad	OLB	6-4	259	11/10/97	3	Pittsburgh	Fort Lauderdale, Fla.	D4b-'21					
88	Wesco, Trevon	TE	6-3	267	9/12/95	5	West Virginia	Martinsburg, W.Va.	UFA (CHI)-'23					
15	Westbrook-Ikhine, Nick	WR	6-2	211	3/21/97	4	Indiana	Lake Mary, Fla.	FA-'20					
81	Whyle, Josh	TE	6-7	248	9/8/99	R	Cincinnati	Cincinnati, Ohio	D5-'23					
7	Willis, Malik	QB	6-1	219	5/25/99	2	Liberty	Atlanta, Ga.	D3b-'22					
20	PRACTICE SQUAD (16):	DB	5 10	104	10/15/07	1	Alahama	Kontwood La	EA 122					
28 29	Carter, Shyheim Cruikshank, Dane	DB DB	5-10 6-1	194 209	12/15/97 4/27/95	1 6	Alabama Arizona	Kentwood, La. Chino Hills, Calif.	FA-'22 FA-'23					
33	Garror, Eric	DB	5-8	209 174	3/31/00	R	Louisiana-Lafayette	Mobile, Ala.	FA-23 FA-'23					
82	Harrison, Tre'Shaun	WR	5-11	188	6/26/00	R	Oregon State	Seattle, Wash.	FA-'23					
94	Johnson, Jaleel	DT	6-3	316	7/12/94	7	lowa	Brooklyn, N.Y.	FA-'23					
38	Marsh, Armani	DB	5-9	182	2/17/99	R	Washington State	Spokane, Wash.	FA-'23					
69	McLendon Jr., TK	DE	6-4	275	2/27/99	R	Eastern Kentucky	Soperton, Ga.	FA-'23					
73	Murray, Justin	T	6-5	315	4/19/93	6	Cincinnati	Cincinnati, Ohio	FA-'23					
89	Odukoya, Thomas	TE	6-6	253	5/5/97	1	Eastern Michigan	Almere, Netherlands	FA-'22					
61	Ojukwu, John	OL	6-5	309	1/9/99	R	Boise State	Boise, Idaho	FA-'23					
35	Patrick, Jacques	RB	6-2	239	1/7/97	1	Florida State	Orlando, Fla.	FA-'23					
92	Peevy, Jayden	DT	6-5	308	9/3/99	1	Texas A&M	Bellaire, Texas	FA-'22					
86 76	Rader, Kevin Rupcich, Andrew	TE	6-4 6-6	250	4/26/95 4/1/99	3 1	Youngstown State Culver-Stockton	Pittsburgh, Pa. Wonder Lake, III.	FA-'22 FA-'22					
76 48	Rupcicn, Andrew Rush, Thomas	OL OLB	6-6 6-3	318 251	4/1/99 1/31/00	1 R	Minnesota	Marysville, Ohio	FA-'22 FA-'23					
13	York, Cade	K	6-1	206	1/27/01	2	Louisiana State	McKinney, Texas	FA-'23					
	RESERVE/INJURED (4):	••	<b>5</b> 1	_00	.,,	-		oioy, Toxao	=0					
91	Brown, Shakel (8/14)	DT	6-3	295	12/4/98	R	Troy	Miami, Fla.	FA-'23					
25	Haskins, Hassan (8/28)	RB	6-2	228	11/26/99	2	Michigan	St. Louis, Mo.	D4a-'22					
5	Jackson, Kearis * (9/22)	WR	5-11	196	12/9/99	R	Georgia	Fort Valley, Ga.	FA-'23					
18	Philips, Kyle * (8/31)	WR	5-11	189	6/17/99	2	UCLĂ	San Marcos, Calif.	D5-'22					
	RESERVE/PHYSICALLY U													
3	Farley, Caleb	CB	6-2	197	11/2/98	3	Virginia Tech	Maiden, N.C.	D1-'21					
70	RESERVE/SUSPENDED (		0.5	0.10	0/45/00		011: 01:7	T 51	D0 - 100					
78	Petit-Frere, Nicholas	OL	6-5	316	9/15/99	2	Ohio State	Tampa, Fla.	D3a-'22					
A . 45.	a Postar Count: 53					_	/Injured: ( ) - date placed on IP							

Active Roster Count: 53 As of Sept. 24, 2023 \* - Eligible to Return From Reserve/Injured; ( ) - date placed on IR

#### HEAD COACH: MIKE VRABEL

ASSISTANT COACHES: SHANE BOWEN (defensive coordinator), TIM KELLY (offensive coordinator), CRAIG AUKERMAN (assistant head coach/special teams coordinator), BRIAN BELL (assistant director of sports performance), SCOTT BOOKER (safeties), KYLAN BUTLER (offensive assistant), RYAN CROW (outside linebackers), TONY DEWS (tight ends), JUSTIN HAMILTON (defensive quality control), CHRIS HARRIS (defensive pass game coordinator/cornerbacks), JASON HOUGHTALING (offensive line), MATT JONES (offensive line assistant), BOBBY KING (inside linebackers), ZAK KUHR (inside linebackers assistant), ANTHONY LEVINE (special teams assistant), LORI LOCUST (defensive quality control), CHARLES (LONDON (pass game coordinator/quarterbacks), CLINTON McMILLAN (defensive line assistant), ROB MOORE (wide receivers), PAT O'HARA (passing game analyst), JUSTIN OUTTEN (run game coordinator/running backs), FRANK PIRAINO (director of sports performance), TOM QUINN (special teams assistant), HALEY ROBERTS (sports performance assistant), TYLER ROUSE (sports performance assistant), LUKE STOCKER (offensive assistant), JOHN STREICHER (director of football administration), MIKE SULLIVAN (assistant offensive line), TERRELL WILLIAMS (assistant head coach - defense/defensive line)

TENNESSEE TITANS NUMERICAL ROSTER												
10.	NAME	POS.	HT.	WT.	AGE	EXP.	COLLEGE	HOMETOWN	ACQUIRED			
	Sean Murphy-Bunting	СВ	6-0	195	26	5	Central Michigan	Macomb, Mich.	UFA (TB)-'23			
	Azeez Al-Shaair	LB	6-2	228	26	5	Florida Atlantic	Tampa, Fla.	UFA (SF)-'23			
	Ryan Stonehouse	Р	5-10	193	24	2	Colorado State	La Verne, Calif.	FA-'22 ´			
	Nick Folk	K	6-1	225	38	16	Arizona	Sherman Oaks, Calif.	T (NE)-'23			
	Malik Willis	QB	6-1	219	24	2	Liberty	Atlanta, Ga.	D3b-'22			
	Will Levis	QB	6-4	229	24	R	Kentucky	Madison, Conn.	D2-'23			
)	DeAndre Hopkins	WR	6-1	212	31	11	Clemson	Central, S.C.	FA-'23			
	Chris Moore	WR	6-1	200	30	8	Cincinnati	Tampa, Fla.	UFA (HOU)-'23			
2	Mason Kinsey	WR	5-11	200	25	1	Berry College	Demorest, Ga.	FA-'21			
ļ	Colton Dowell	WR	6-3	212	24	R	Tennessee-Martin	Lebanon, Tenn.	D7-'23			
5	Nick Westbrook-Ikhine	WR	6-2	211	26	4	Indiana	Lake Mary, Fla.	FA-'20			
3	Treylon Burks	WR	6-2	225	23	2	Arkansas	Warren, Ark.	D1-'22			
,	Rvan Tannehill	QB	6-4	217	35	12	Texas A&M	Big Spring, Texas	T (MIA)-'19			
	Kindle Vildor	CB	5-11	189	25	4	Georgia Southern	College Park, Ga.	W (CHI)-'23			
ĺ	Roger McCreary	CB	5-11	190	23	2	Auburn	Mobile, Ala.	D2-'22			
2	Derrick Henry	RB	6-3	247	29	8	Alabama	Yulee, Fla.	D2-22 D2c-'16			
3	Tre Avery	CB	5-11	181	26	2	Rutgers	Baltimore, Md.	FA-'22			
								-				
	Elijah Molden	DB	5-10	192	24	3	Washington	West Linn, Ore.	D3b-'21			
;	Kristian Fulton	СВ	5-11	197	25	4	Louisiana State	New Orleans, La.	D2-'20			
	Kevin Byard	S	5-11	212	30	8	Middle Tennessee State	Lithonia, Ga.	D3-'16			
2	Tyjae Spears	RB	5-11	195	22	R	Tulane	Ponchatoula, La.	D3-'23			
)	Julius Chestnut	RB	5-11	228	22	2	Sacred Heart	Bowie, Md.	FA-'22			
	Amani Hooker	S	5-11	210	25	5	lowa	Minneapolis, Minn.	D4-'19			
	Matthew Jackson	S	6-1	209	24	R	Eastern Kentucky	Nashville, Tenn.	FA-'23			
)	Anthony Kendall	CB	5-10	188	23	R	Baldwin Wallace	Port Richey, Fla.	FA-'23			
2	Caleb Murphy	OLB	6-3	254	23	R	Ferris State	Dowagiac, Mich.	FA-'23			
1	Mike Brown	S	6-1	215	24	1	Miami (Ohio)	Grand Rapids, Mich.	FA-'22			
5	Chance Campbell	LB	6-2	232	23	2	Mississippi ´	Ellicott City, Md.	D6b-'22			
3	Morgan Cox	LS	6-4	233	37	14	Tennessee	Collierville, Tenn.	UFA (BAL)-'21			
9	Arden Key	OLB	6-5	240	27	6	Louisiana State	Atlanta, Ga.	UFA (JAX)-'23			
)	Jack Gibbens	LB	6-3	242	24	1	Minnesota	Bulverde, Texas	FA-'22			
1	Trevis Gipson	OLB	6-4	263	26	4	Tulsa	Cedar Hill, Texas	FA-'23			
5	Aaron Brewer	G/C	6-1	295	25	4	Texas State	Dallas, Texas	FA-'20			
	Monty Rice	LB	6-0	233	24	3	Georgia	Huntsville, Ala.	D3a-'21			
,	Luke Gifford	LB	6-3	243	28	5	Nebraska	Lincoln, Neb.	UFA (DAL)-'23			
3	Harold Landry III	OLB	6-2	252	27	6	Boston College	Spring Lake, N.C.	D2-'18			
		OLD	6-5	300	29							
)	Daniel Brunskill					5	San Diego State	Valley Center, Calif.	UFA (SF)-'23			
2	Corey Levin	C/G	6-4	307	29	5	Chattanooga	Dacula, Ga.	FA-'21			
3	Chris Hubbard	OL	6-4	295	32	10	Alabama-Birmingham	Columbus, Ga.	FA-'23			
7	Xavier Newman	C/G	6-2	297	24	1	Baylor	Desoto, Texas	FA-'22			
1	Andre Dillard	T	6-5	315	27	5	Washington State	Woodinville, Wash.	UFA (PHI)-'23			
5	Dillon Radunz	OL	6-6	301	25	3	North Dakota State	Becker, Minn.	D2-'21			
7	Peter Skoronski	OL	6-4	313	22	R	Northwestern	Park Ridge, III.	D1-'23			
9	Jaelyn Duncan	OL	6-6	306	23	R	Maryland	New Carrollton, Md.	D6-'23			
1	Josh Whyle	TE	6-7	248	24	R	Cincinnati	Cincinnati, Ohio	D5-'23			
5	Chig Okonkwo	TE	6-3	238	24	2	Maryland	Powder Springs, Ga.	D4b-'22			
3	Trevon Wesco	TE	6-3	267	28	5	West Virginia	Martinsburg, W.Va.	UFA (CHI)-'23			
)	Naquan Jones	DT	6-3	313	25	3	Michigan State	Evanston, III.	FA-'21			
3	Teair Tart	DT	6-2	304	26	4	Florida International	Philadelphia, Pa.	FA-'20			
5	Kyle Peko	DT	6-1	305	30	5	Oregon State	La Habra, Calif.	FA-'23			
3	Denico Autry	DL	6-5	285	33	10	Mississippi State	Albemarle, N.C.	UFA (IND)-'21			
3	Jeffery Simmons	DT	6-4	305	26	5	Mississippi State	Macon, Miss.	D1-'19			
9	Rashad Weaver	OLB	6-4	259	25	3	Pittsburgh	Fort Lauderdale, Fla.	D4b-'21			
-	PRACTICE SQUAD (16):	020	٠,	_50		-						
3	Cade York	K	6-1	206	22	2	Louisiana State	McKinney, Texas	FA-'23			
3	Shyheim Carter	DB	5-10	194	25	1	Alabama	Kentwood, La.	FA-23 FA-'22			
	Dane Cruikshank	DB	6-1	209	28	6	Arizona	Chino Hills, Calif.	FA-22 FA-'23			
9	Eric Garror	DB	5-8		28	ь R		Mobile, Ala.	FA-23 FA-'23			
3				174			Louisiana-Lafayette					
3	Jacques Patrick	RB	6-2	239	26 24	1 P	Florida State	Orlando, Fla.	FA-'23			
	Armani Marsh	DB	5-9	182		R	Washington State	Spokane, Wash.	FA-'23			
3	Thomas Rush	OLB	6-3	251	23	R	Minnesota	Marysville, Ohio	FA-'23			
1	John Ojukwu	OL	6-5	309	24	R	Boise State	Boise, Idaho	FA-'23			
9	TK McLendon Jr.	DE	6-4	275	24	R	Eastern Kentucky	Soperton, Ga.	FA-'23			
3	Justin Murray	T	6-5	315	30	6	Cincinnati	Cincinnati, Ohio	FA-'23			
3	Andrew Rupcich	OL	6-6	318	24	1	Culver-Stockton	Wonder Lake, III.	FA-'22			
2	Tre'Shaun Harrison	WR	5-11	188	23	R	Oregon State	Seattle, Wash.	FA-'23			
3	Kevin Rader	TE	6-4	250	28	3	Youngstown State	Pittsburgh, Pa.	FA-'22			
)	Thomas Odukoya	TE	6-6	253	26	1	Eastern Michigan	Almere, Netherlands	FA-'22			
2	Jayden Peevy	DT	6-5	308	24	1	Texas A&M	Bellaire, Texas	FA-'22			
1	Jaleel Johnson	DT	6-3	316	29	7	Iowa	Brooklyn, N.Y.	FA-'23			
	RESERVE/INJURED (4):		-		-			, ,				
	Kearis Jackson * (9/22)	WR	5-11	196	23	R	Georgia	Fort Valley, Ga.	FA-'23			
3	Kyle Philips * (8/31)	WR	5-11	189	24	2	UCLA	San Marcos, Calif.	D5-'22			
5	Hassan Haskins (8/28)	RB	6-2	228	23	2	Michigan	St. Louis, Mo.	D3-22 D4a-'22			
) 1			6-2 6-3				· ·					
	Shakel Brown (8/14) RESERVE/PHYSICALLY U	DT		295	24	R	Troy	Miami, Fla.	FA-'23			
		MABLE	IU PERFO	r(1):								
			0.0	10-	0.4	^	Minimized To 1					
	Caleb Farley RESERVE/SUSPENDED (	CB	6-2	197	24	3	Virginia Tech	Maiden, N.C.	D1-'21			

Active Roster Count: 53 As of Sept. 24, 2023 \* - Eligible to Return From Reserve/Injured; ( ) - date placed on IR

#### HEAD COACH: MIKE VRABEL

🕡 TennesseeTitans.com/Media

ASSISTANT COACHES: SHANE BOWEN (defensive coordinator), TIM KELLY (offensive coordinator), CRAIG AUKERMAN (assistant head coach/special teams coordinator), BRIAN BELL (assistant director of sports performance), SCOTT BOOKER (safeties), KYLAN BUTLER (offensive assistant), RYAN CROW (outside linebackers), TONY DEWS (tight ends), JUSTIN HAMILTON (defensive quality control), CHRIS HARRIS (defensive pass game coordinator/cornerbacks), JASON HOUGHTALING (offensive line), MATT JONES (offensive line assistant), BOBBY KING (inside linebackers), ZAK KUHR (inside linebackers assistant), ANTHONY LEVINE (special teams assistant), LORI LOCUST (defensive quality control), CHARLES LONDON (pass game coordinator/quarterbacks), CLINTON McMILLAN (defensive line assistant), ROB MOORE (wide receivers), PAT O'HARA (passing game analyst), JUSTIN OUTTEN (run game coordinator/running backs), FRANK PIRAINO (director of sports performance), TOM QUINN (special teams assistant), HALEY ROBERTS (sports performance assistant), TYLER ROUSE (sports performance assistant), LUKE STOCKER (offensive assistant), JOHN STREICHER (director of football administration), MIKE SULLIVAN (assistant offensive line), TERRELL WILLIAMS (assistant head coach defense/defensive line)



# TENNESSEETITANS LIGHT 
### HEAD COACH MIKE VRABEL PRESS CONFERENCE TRANSCRIPT

Monday, September 25, 2023

(on how much from yesterday is fixable versus how much is execution needing to be better)

Well, both. I think there's a lot of things that are fixable. And obviously the execution has to be better, in all three phases. When you lose, that's how it is. Certainly offensively, we have to remain and understand who we are and how we have to stay efficient. The difference in third-and-four and third-and-10 or 11 is critical just to our ability to play the game in that fashion, much like we did against the Chargers. We weren't able to do that consistently enough yesterday. So, our ability to pick up and convert on possession downs of third-and-five or less, is really good. And then the third-and-10 pluses are two-for-25 and that's just too many third-and-longs.

# (on how disappointing he is on the lack of physicality)

I'm disappointed that we lost. This isn't a battle of being the most physical or thowing for more yards. Again, it's about winning and losing. I would say that's where the disappointment is. And then why we lost, we can get into those factors. But in the end, none of it was good enough and that's why I'm disappointed is just that we lost.

(on how he feels about a couple of the guys being focused on the officiating after the game) They're free to speak for themselves. That's what I do.

# (on what the primary message was he wanted players to take away after the game)

Well, when you when you play like that, you're going to lose, you're going to get beat. So we have to understand that. We have to realize why it is that we lost. And also realize that you can define your culture by what you look like when things aren't great, when things don't go well. Yesterday they didn't go very well, and we'll find out what kind of football team we have this week and what kind of individuals, what type of people we have here, which I believe in, and who we are. So, that was my message. Didn't have a whole lot to say. Give them (the Browns) all the credit. Get back to work and don't think that anybody did enough to help us win.

# (on Jeffery Simmons comments about the run defense's performance not equating to wins)

Again, got a lot of respect for Jeff(ery Simmons) and Jeff's free to say what he wants to and speak for what he thinks. We knew the number one key was to affect the quarterback. Didn't tackle him at least four or five times. So again, we'll stop the run when we need to. And we've talked about this, we have to find ways to affect quarterback and not just on third down, on first and second down and so that that's what we're aiming to do.

# (on being careful to not overreact over the one-on-one losses on the edges)

Yeah, there were some one-on-one losses. There were some one-on-one wins. One's a second and-12, probably come back here, I'm sure Ryan (Tannehill) wished he would probably not look the guy off and just thrown it out to Derrick (Henry) down in the red zone, second-and-12. The other one's are third-and-long situations, one was a second-and-two that created the third-and-long. That's a play-action protection that we've done multiple times. So again, if we can stay efficient and be able to not turn it into a dropback passing game, which against the type of players that they have is no small task, then I think we'll all be better.

#### (on if he is considering doing some shuffling on the offensive line)

We will continue to look and see what's best and where guys go. As it stands here right now today, I don't see something changing until we have some more time to visit on it tomorrow and see who's available, see who's healthy and find a way to beat the Bengals.

# (on what is the challenge on staying efficient offensively)

Well, we gain nine yards and then we run. Tyjae (Spears) bounces out a gap-scheme run which, he's hit a couple of those, and I think against a fast team, I think he realized you probably can't bounce that out. But we give him the ball, we give Derrick (Henry) the ball and they make the decisions. Then that created another third-and-long. I think we might've picked it up, it wasn't too long, but it's about just making sure that you're capitalizing on your opportunities, that you're able to get into drives. If you can't get into drives, then some of the plays and formations don't necessarily complement each other. And that's our whole goal is to try to get them all to complement and be balanced and have a run game that helps and gets Derrick (Henry) what he needs, and Tyjae (Spears) can supplement that. The passing game where some of those contested catches like come down with one, we get a DPI and then there's some drops and some misses.

# (on how often that was happening with Tyjae Spears where there might've been holes)

There weren't a whole lot. There were some. I meant Tyjae (Spears) has this skillset, throughout the spring and in the first couple of games. You can design a play, but you tell them to run where they're not and try not to overcoach a running back that has vision. So, I just was using that as an example that he may have gotten away with it against a couple other opponents and he realized that yesterday, when he tried to bounce it outside, that they caught up with him.

# (on DeAndre Hopkins sliding after a reception)

(DeAndre Hopkins) Made a good catch. Take care of the football. I'm sure he'll have plenty of chances to catch and run and help us.

# (on if it was a body maintenance decision)

You'd have to ask DeAndre (Hopkins). I can't speak for him.

# (on why the offensive line was chipping on Myles Garrett to start the drive right before halftime but got away from it in the red zone)

Like I talked about last night, some of those red zone concepts, (we're) trying to get guys out to spread the field and it didn't work out for us on that particular play. We'll have to have an answer for that. Something that we know that the ball's got to go in the end zone or it's got to go out of bounds. Those are critical. That's the end of the half and being able to get three points and hopefully come back in the second half, get regrouped, go in there with a little bit of energy and confidence that you went down there and scored. It didn't turn out that way.

# (on if there is a chance to get Peter Skoronski to get back)

I'm sure there's a chance. But I don't know what how big or how small the chance is.

### (on if the last touchdown was a miscommunication)

It was mis-execution. Kristian (Fulton) was supposed to cover the guy.

# (on if Nicholas Petit-Frere is back in the building)

He is in the building, yep. And he's allowed to meet. He's allowed to work out, he's allowed to condition, train by himself. But he can be in meetings. He can't be in practice or attend games.

# (on what he imagines the ramp up to his return will be like)

I imagine that he will be working out and he'll be training by himself with the strength and conditioning staff. I imagine that he'll be in meetings. I imagine that he won't be at the games or practice.

# (on if Hassan Haskins will be released from the Commissioner Exempt List since his case was dismissed)

It's not my exempt list. I mean, I try to help you out, guys. I would have no idea.

# (on if he has spoken to Chris Hubbard about losing a friend to suicide with this being Suicide Prevention Month)

No, but I will. I didn't know. I hadn't been aware of that. And again, mental health is critical. Our ability to take care of ourselves and what we need to be happy and healthy and function. Again, a lot of attacks on the Tennessee Titans and our players and our coaches. And that's just a small example. I mean, we play a game here. So, we're going to try to win and do everything we can and we're going to improve but we're also going to be mindful of our mental health and our physical health. He's been a great addition, by the way. Chris (Hubbard) had been a great addition.

# (on how Chris Hubbard has been able to come into the organization)

I think he's just a veteran. He spent time with two good organizations, spent time in Pittsburgh and Cleveland. I've always seen him from afar, but really respect the person that he is and how he's come in and earned a position on this team and continued to work.

# (on if Sean Murphy-Bunting is in the protocol or if he was cleared) He was not placed in the protocol.

# (on if the X-plays are due to receivers making big plays or the result of an error)

I think that, unfortunately, that's the categories that we lump them into. Did we just get beat? Were we in close proximity or maybe our technique was poor? Did we have a communication error like what occurred maybe against the Chargers? Or did we just have a mental error like maybe what occurred yesterday at the end of the game? Just playing quarters coverage and thinking that Hook (Amani Hooker) was going to take him. So again, there's no easy answer to that, I apologize. I know that's not what you're looking for. We know that has to stop. We talked about making them earn it. Part of that is affecting the quarterback with the pass rush or getting him off the spot, or when you do get him off the spot, being able to get him on the ground. So, I think it all goes hand-in-hand. It's just not the guys in coverage, it's the guys up front. And that's how we have to look at it and that's how we have to coach it.

# (on the offense scoring three touchdowns through three games)

Well, I think we want to make sure that we're as efficient and as confident and as urgent and decisive as we possibly can. So, looking through the first three games, what we've done well, I think that when we look at it, do the players look like they're executing it with confidence? Whether it's a positive play or just a couple-yard gain. But it looks like they know what they're doing. I'm not talking analytics and saying it was a 10-yard gain because of a missed tackle. It was a 10-yard gain because it was well blocked, guys knew what to do, guys were flying, they could adjust to whatever look that the defense gave us. I think the Saints and certainly the Browns are going to be two of the better defenses in the league. The Chargers presented their problems. But on the road, you have to be really good against those two defenses. We were not. So, we're going to get back to work. We're going to make sure that we're doing everything for our players to help them and help us move the ball, whether it's hit an X-plays, get down to the red zone, be locked in, know that they're probably going to pressure after a turnover. For us to win, we have to be able to do that. We had a great turnover from SMB (Sean Murphy-Bunting). Got to turn that into a touchdown on the 18-yard line.

# (on if the double moves are affecting the defense more so now than in the past and if anything can be done against them)

Get your eyes on your man. That's one way. Get there a little quicker in the pass rush. But when you look in the backfield, you don't really see the receiver. Covered it well against the Chargers. Got beat against the Saints. Probably ran a couple yesterday.



# TENNESSEETITANS CALME-BY-GAME STATISTICS

Policia						202 <u>3 TI</u>	TANS G	SAME-B	Y-GAME	OFFEN	ISIVE S	TATIS <u>T</u>	ICS						
Points		9												⊴	_				
Points		8	Ĭ		z	2	NA L	阜	<b>E</b>	(B)	) (a)	CAR	₽	<b>E</b>	ᅙ	SEA	(8)	×	<u>8</u>
Points		10	17	24	ᅙ	<b>©</b>	15	Z9 7	7	12	6	26 (	≥ ≈	7	1	24.8		₹	ļ <sup>t</sup>
Points		e pt	e p	e pt	ğ	ğ	ğ	ğ	<u>8</u>	<u>8</u>	<u>8</u>	<u>8</u>	၁ဓ	၁ဓ	၁ဓ	ခိုင	§ <u>∩</u>	¥18	023
March   G	Points				- 0	- 0	- 0	- 0									- D T	->	
38-OF																			
Section   Go																			
Ownfilme         0         3         0           PATS (RAP)         00         2.10         0.90           PATS (RAP)         0.00         33         0.00           PGS (RAP)         0.0         0.0         0.0           PGS (RAP)         0.0         0.0         0.0           PGS (RAP)         5         3.2         1.1           Solidas         6         2.2           Rashing         5         1.0         0           Peasing         8         9         5           Passing         8         6         13           All Dem Core MA         201         1.1         1.0           All Dem Core MA         2005         200 <td>3rd Qtr</td> <td>0</td> <td>7</td> <td>0</td> <td></td>	3rd Qtr	0	7	0															
To   Clark Pube   0-00   2-1-0   0-00   2-1-0   3-3   0-0   0-0	4th Qtr	6	7	0															13
PATS (MA) 0 0 3 3 0 00 PTGs (MA) 0 0 0 0 0 0 0 0 0 0 0 0 0 0 0 0 0 0 0	Overtime	0	3	0															3
2PT Conne (MAN)	TDs (Ru-P-Ret)	0-0-0	2-1-0	0-0-0															2-1-0
FGS MIA    5-5   2-2   1-1		0-0																	3-3
Selection   O																			
First Downs																			
Rushing   S   10   0   0   15   15   15   15   15							_		_								_		
Passing   8   9   5   7   7   7   7   7   7   7   7   7																			
Panelly   3   3   1   1   1037   3rd Down Corw (MA)   2-12   6-13   2-12   10-37   3rd Down Corw Pet   10,00%   0,00%   100,00%   0,																			
3rd Dom Conv (MA)	-																		
3rd Down Conv Pet   16,67%   46,15%   16,67%   16,75%   16,67%   16,11   11   12   12   14   10 wom Conv Pet   0,00%   0,00%   0,000%																			
Min Dom Conv (MA)																			
Min Devin Corny Pct   0,00%   0,00%   100,00%   0,00																			
Red Zone Conv (M/A)																			
Red Zone Conv Pct         0.00%         0.75%         0.00%         33.33%           Goal to Go Conv (MA)         0         2.2         0-0         2.2           Goal to Go Conv Pct         0.00%         100.00%         0.00%         100.00%           Total Net Yards         285         341         94         707           Total Olf, Plays         59         83         45         98         167           Avg, Gain Per Play         4.8         5.4         2.1         4.3         98           Net Yards Rushing         104         141         26         271         71         74         4.3         71         71         Avg, Gain Per Rush         4.7         4.1         1.7         9.0         8.8         9.0         3.8         9.0																			
Goal to Go Conv Pct		0.00%	0.75%	0.00%															33.33%
Total Off-Plays	Goal to Go Conv (M/A)	0-0	2-2	0-0															2-2
Total Off, Plays 59 83 45 42 1 97 48, 54 21 97 1 167 Aya, Gain Per Play 48 54 21 97 1 141 26 271 Total Rushing Plays 22 34 15 71 1 17 97 1 15 1 15 1 15 1 15 1 15	Goal to Go Conv Pct	0.00%	100.00%	0.00%															100.00%
Avg. Gain Per Play         4.8         5.4         2.1           Net Yards Rushing         104         14.1         26           Total Rushing Plays         22         34         15         71           Avg. Gain Per Rush         4.7         4.1         1.7         3.8           Net Yards Passing         181         20         68         449           Times Sacked         3         5         5         13           Yards Lost on Sacks         17         46         36         99           Gross Yards Passing         198         246         104         548           Pass Attempts         34         24         25         83           Pass Completions         16         20         13         49           Completion Per Ass         49         6,9         2,3         47           Pur Gross Purting Arer Pass         49         6,9         2,3         47           Interceptions         3         0         0         1-0           Penalities         6         7         8         21           Net Demandary Ards         45         8         21           Penality Furth         45         45			341																
Net Yards Rushing         104         141         28         271           Total Rushing Plays         22         34         15         71           Ayg. Gain Per Rush         4.7         4.1         1.7         3.8           Net Yards Passing         181         200         68         449           Yards Lost on Sacks         17         46         36         99           Pass Completions         3         0         1         49           Cross Puriting Lost on Sacks         49         6.9         2.3																			
Total Rushing Plays			411						_								_		
Avg. Gain Per Rush         4.7         4.1         1.7           Net Yards Passing         181         200         68           Times Sacked         3         5         5           Yards Lost on Sacks         17         46         36         99           Gross Yards Passing         198         246         104         99           Pass Attempts         34         24         25         83           Pass Completions         16         20         13         49           Completion Pct         47.06%         83.33%         52.00%         47           Avg. Gain Per Pass         4.9         6.9         2.3         4.7           Interceptions         3         0         0         4.7           Fumbles / Fum. Lost         0-0         0         1-0           Penaltives         4.5         4.5         80         170           Penalty Yards         4.5         4.5         80         170           Punts         3         5         7         8         21           Penalty Yards         4.5         4.5         80         170           Punt Rum Parage         3.7         4.7         15																			
Net Yards Passing																			
Times Sacked     3     5     5       Yards Lost on Sacks     17     46     36       Gross Yards Passing     198     246     104       Pass Attempts     34     24     25       Pass Completions     16     20     13       Completion Pct     47.06%     83.33%     52.00%       Avg. Gain Per Pass     4,9     6,9     2.3       Interceptions     3     0     0       Fumbles / Fum. Lost     0-0     0-0     1-0       Penalties     6     7     8       Penalty/Yards     45     45     80       Punts     3     5     7     170       Punts     35.7     61.2     53.4     52.5       Touchbacks     0     1     2       Inside20     1     0     4       Punts Bloked     0     0     0       Net Punting Average     33.7     44.6     46.1       Punt Returns     4     2     1       Punt Returns     4     2     1       Punt Return Yards     37     11     13       Punt Return Yards     37     11     13       Punt Return Yards     0     0     1 <t< td=""><td></td><td></td><td></td><td></td><td></td><td></td><td>_</td><td></td><td>_</td><td></td><td></td><td></td><td></td><td></td><td></td><td></td><td>_</td><td></td><td></td></t<>							_		_								_		
Yards Lot on Sacks         17         46         36         99           Gross Yards Passing         198         246         104         548           Pass Attempts         34         24         25         83           Pass Completions         16         20         13         49           Completion Pct         47.06%         83.33%         52.09%         59.04%           Avg. Gain Per Pass         4.9         6.9         2.3         4.7           Interceptions         3         0         0         3           Fumbles / Fum. Lost         0-0         0-0         1-0           PenaltyYards         45         45         80         21           Punts         3         5         7         15           Gross Punting Average         35.7         61.2         53.4         52.5           Touchbacks         0         1         2         1         52.5           Funts Blocked         0         0         0         0         43.1         44.1         43.1           Purt Blocked         0         0         0         0         44.1         44.1         44.1         44.1         44.1         44.1 <td></td>																			
Gross Yards Passing         198         246         104         548           Pass Attempts         34         24         25         83           Pass Completions         16         20         13         49           Completion Pct         47,06%         83,33%         52,00%         47           Avg. Gain Per Pass         4,9         6,9         2.3         4.7           Interceptions         3         0         0         4.7           Penalty         6         7         8         2.1           Penalties         6         7         8         2.1           Penalty Ards         45         45         80         170           Punts         3         5         7         150           Gross Punting Average         35.7         61.2         53.4         155           Touchbacks         0         1         2         15           Punts Blocked         0         1         2         1           Punts Blocked         0         0         0         0           Net Punting Average         33.7         44.6         46.1         4           Punt Return Yards         3 <t< td=""><td></td><td></td><td></td><td></td><td></td><td></td><td></td><td></td><td></td><td></td><td></td><td></td><td></td><td></td><td></td><td></td><td></td><td></td><td></td></t<>																			
Pass Attempts         34         24         25         83           Pass Completions         16         20         13         49           Completion Pct         47.06%         83.33%         52.00%         59.04%           Avg. Gain Per Pass         4.9         6.9         2.3         4.7           Interceptions         3         0         0         4.7           Fumbles / Fum. Lost         0.0         0.0         1.0           Penalties         6         7         8         21           Penaltyards         45         45         80         170           Punts         3         5         7         170           Punts         3         5         7         170           Gross Punting Average         35.7         61.2         53.4         52.5           Touchbacks         0         1         2         3           Inside20         1         0         4         4         4         4           Punt Biocked         0         0         0         0         4         43.1           Punt Return Yards         37         11         13         61           Punt Re																			
Pass Completions         16         20         13           Completion Pct         47.06%         83.33%         52.00%           Avg. Gain Per Pass         4.9         6.9         2.3           Interceptions         3         0         0           Furn. Lost         0-0         0-0         1-0           Penalties         6         7         8           PenaltyYards         45         45         80           Punts         3         5         7           Gross Punting Average         35.7         61.2         53.4           Touchbacks         0         1         2           Touchbacks         0         1         2           Touchbacks         0         1         2           Touris Blocked         0         0         0           Net Punting Average         33.7         44.6         46.1         43.1           Punt Return Yards         3         5.5         13.0         5           Net Punting Average         33.7         44.6         46.1         43.1           Punt Return Yards         37         11         13         6.1           Punt Return Wards         3.7<	•																		
Completion Pct     47,06%     83,33%     52,00%       Avg. Gain Per Pass     4.9     6.9     2.3       Interceptions     3     0     0       Fumbles / Fum. Lost     0-0     0-0     1-0       Penalties     6     7     8       PenaltyYards     45     45     80       Punts     3     5     7       Gross Punting Average     35.7     61.2     53.4       Touchbacks     0     1     2       Inside20     1     0     4       Puts Blocked     0     0     0       Net Punting Average     33.7     44.6     46.1       Punt Returns     4     2     1       Punt Returns     4     2     1       Punt Return Yards     37     11     13       Punt Return Avg.     9.3     5.5     13.0       Fair Catches     0     3     1       Kickoff Returns     0     0     21       Kickoff Return Avg.     0.0     0.0     21.0       Time of Possession     31:20     36:49     21:31																			
Avg. Gain Per Pass       4.9       6.9       2.3         Interceptions       3       0       0         Fumbles / Fum. Lost       0-0       0-0       1-0         Penalties       6       7       8         PenaltyYards       45       45       80         Punts       3       5       7         Gross Punting Average       35.7       61.2       53.4         Touchbacks       0       1       2         Inside20       1       0       4         Punts Blocked       0       0       0         Net Punting Average       33.7       44.6       46.1         Punt Returns       4       2       1         Punt Return Yards       37       11       13         Punt Return Avg.       9.3       5.5       13.0         Fair Catches       0       3       1         Kickoff Returns       0       0       21         Kickoff Return Avg.       0       0       21         Kickoff Return Avg.       0       0       0         Time of Possession       31:20       36:49       21:31																			
Fumbles / Fum. Lost         0-0         0-0         1-0           Penalties         6         7         8           PenaltyYards         45         45         80           Punts         3         5         7           Gross Punting Average         35.7         61.2         53.4           Touchbacks         0         1         2           Inside20         1         0         4           Punts Blocked         0         0         0           Net Punting Average         33.7         44.6         46.1           Punt Returns         4         2         1           Punt Return Avg.         9.3         5.5         13.0           Fair Catches         0         3         1           Kickoff Return Avg.         0.0         0         21           Kickoff Return Avds.         0.0         0.0         21           Time of Possession         31:20         36:49         21:31																			4.7
PenaltyYards         6         7         8           PenaltyYards         45         45         80           Punts         3         5         7           Gross Punting Average         35.7         61.2         53.4           Touchbacks         0         1         2           Sounds 20         1         0         4           Punts Blocked         0         0         4           Punt Returns         33.7         44.6         46.1           Punt Return Yards         37         11         13           Punt Return Avg.         9.3         5.5         13.0           Fair Catches         0         3         1           Kickoff Returns         0         0         21           Kickoff Return Yards         0         0         21           Kickoff Return Avg.         0.0         0.0         21.0           Time of Possession         31:20         36:49         21:31	Interceptions	3	0	0															3
PenaltyYards         45         45         80           Puts         3         5         7           Gross Punting Average         35.7         61.2         53.4           Touchbacks         0         1         2           Inside20         1         0         4           Punts Blocked         0         0         0           Net Punting Average         33.7         44.6         46.1           Punt Returns         4         2         1           Punt Return Yards         37         11         13           Punt Return Avg.         9.3         5.5         13.0           Fair Catches         0         3         1           Kickoff Return Avg.         0         0         1           Kickoff Return Yards         0         0         21           Kickoff Return Avg.         0.0         0.0         21.0           Time of Possession         31:20         36:49         21:31	Fumbles / Fum. Lost	0-0	0-0	1-0															1-0
Punts         3         5         7           Gross Punting Average         35.7         61.2         53.4           Touchbacks         0         1         2           Inside20         1         0         4           Punts Blocked         0         0         0           Net Punting Average         33.7         44.6         46.1           Punt Returns         4         2         1           Punt Return Yards         37         11         13           Punt Return Avg.         9.3         5.5         13.0         61           Punt Return Avg.         9.3         5.5         13.0         4           Kickoff Return Avg.         0         0         1         1           Kickoff Return Yards         0         0         21         21           Time of Possession         31:20         36:49         21:31         29:05																			
Gross Punting Average   35.7   61.2   53.4   52.5     Touchbacks   0																			
Touchbacks   0																			
Inside20																			
Punts Blocked         0         0         0           Net Punting Average         33.7         44.6         46.1         43.1           Punt Returns         4         2         1         7           Punt Return Yards         37         11         13         61           Punt Return Avg.         9.3         5.5         13.0         8.7           Fair Catches         0         3         1         4           Kickoff Returns         0         0         1         1           Kickoff Return Yards         0         0         21         21           Time of Possession         31:20         36:49         21:31         29:05																			
Net Punting Average         33.7         44.6         46.1           Punt Returns         4         2         1           Punt Return Yards         37         11         13         61           Punt Return Avg.         9.3         5.5         13.0         8.7           Fair Catches         0         3         1         4           Kickoff Returns         0         0         1         1           Kickoff Return Yards         0         0         21           Kickoff Return Avg.         0.0         0.0         21.0         21.0           Time of Possession         31:20         36:49         21:31         29:05																			
Punt Returns         4         2         1         7           Punt Return Yards         37         11         13         61           Punt Return Avg.         9.3         5.5         13.0         8.7           Fair Catches         0         3         1         4           Kickoff Returns         0         0         1         1           Kickoff Return Yards         0         0         21           Kickoff Return Avg.         0.0         0.0         21.0           Time of Possession         31:20         36:49         21:31																			
Punt Return Yards       37       11       13       61         Punt Return Avg.       9.3       5.5       13.0       8.7         Fair Catches       0       3       1       4         Kickoff Returns       0       0       1       1         Kickoff Return Yards       0       0       21         Kickoff Return Avg.       0.0       0.0       21.0         Time of Possession       31:20       36:49       21:31																	_		
Punt Return Avg.       9.3       5.5       13.0       8.7         Fair Catches       0       3       1       4         Kickoff Returns       0       0       1       1         Kickoff Return Yards       0       0       21       21         Kickoff Return Avg.       0.0       0.0       21.0       21.0         Time of Possession       31:20       36:49       21:31       29:05																			
Fair Catches         0         3         1           Kickoff Returns         0         0         1           Kickoff Return Yards         0         0         21           Kickoff Return Avg.         0.0         0.0         21.0           Time of Possession         31:20         36:49         21:31           29:05																			
Kickoff Returns         0         0         1           Kickoff Return Yards         0         0         21           Kickoff Return Avg.         0.0         0.0         21.0           Time of Possession         31:20         36:49         21:31           36:49         21:31         29:05																			
Kickoff Return Yards         0         0         21           Kickoff Return Avg.         0.0         0.0         21.0           Time of Possession         31:20         36:49         21:31           29:05																			
Kickoff Return Avg.         0.0         0.0         21.0           Time of Possession         31:20         36:49         21:31           29:05																			
Time of Possession 31:20 36:49 21:31 29:05																			

Sept 10 @ NO Sept 17 LAC Sept 17 LAC CLE CLE Nov 2 @ PIT Nov 19 @ JAX Nov 19 @ JAX Dec 11 @ MIA Dec 21 SEA Dec 24 SEA		
		ω
	) ×	2023 Totals
ov o	HOU W18 JAX	3
	HOU W18	
Points 16 24 27		67
1st Qtr 3 3 3		9
2nd Qtr 3 11 10		24
3rd Qtr 10 0 7 4th Qtr 0 10 7		17
4th Qtr 0 10 7 Overtime 0 0 0		17 0
Overtime 0 0 0 0 0 0 0 0 0 0 0 0 0 0 0 0 0 0 0		1-5-0
PATS (MA) 1-1 1-1 3-3		5-5
ZPT Convs (M/A) 0-0 1-1 0-0		1-1
FGs (MA) 3-3 3-3 2-2		8-8
Safeties 0 0 0		0
First Downs 15 19 23		57
Rushing 2 4 7		13
Passing 12 14 12		38
Penalty 1 1 4		6
3rd Down Conv (M/A) 7-16 2-14 6-13		15-43
3rd Down Conv Pct 43.75% 14.29% 46.15%		34.88%
4th Down Conv (M/A) 0-0 3-3 1-1		4-4
4th Down Conv Pct 0.00% 100.00% 100.00%		100.00%
Red Zone Conv (M/A) 1-4 2-5 2-2		5-11
Red Zone Conv Pct 25.00% 40.00% 100.00%		45.45%
Goal to Go Conv (M/A) 0-1 0-1 1-1		1-3
Goal to Go Conv Pct 0.00% 0.00% 100.00% <b>Total Net Yards</b> 351 342 341		33.33%
		1034 196
Total Off. Plays 64 65 67 Avg. Gain Per Play 5.5 5.3 5.1		5.3
Avg. Osini Pet Piay 5.5 5.3 5.1 S.5 Net Yards Rushing 69 61 78		208
Total Rushing Plays 27 21 31		79
Avg. Gain Per Rush 2.6 2.9 2.5		2.6
Net Yards Passing 282 281 263		826
Times Sacked 4 3 3		10
Yards Lost on Sacks 23 24 26		73
Gross Yards Passing 305 305 289		899
Pass Attempts 33 41 33		107
Pass Completions 23 27 27		77
Completion Pct 69.70% 65.85% 81.82%		71.96%
Avg. Gain Per Pass 7.6 6.4 7.3		7.1
Interceptions 1 0 0		11
Fumbles / Fum. Lost 2-1 0-0 3-1		5-2
Penalties 7 4 5		16
PenaltyYards 45 43 46		134
Punts         5         6         3           Gross Punting Average         48.2         39.0         46.3		14 43.9
Touchbacks 0 0 0 0		43.9
Tournacks 0 0 0 0 0 1 1 1 4 2 1 1 1 1 1 1 1 1 1 1 1 1 1 1 1		7
Punts Blocked 0 0 0		0
Net Punting Average 40.8 37.2 42.0		39.5
Vect   Uniting Average		8
Punt Return Yards 6 63 11		80
Punt Return Avg. 3.0 15.8 5.5		10.0
Fair Catches 0 0 0		0
Kickoff Returns 5 1 1		7
Kickoff Return Yards 110 24 26		160
Kickoff Return Avg. 22.0 24.0 26.0		22.9
Time of Possession 28:40 28:09 38:29		30:55

				202	3 TENNESSEE T	TITANS GAME-BY-GA	ME INDIVIDUAL	LEADERS		
Date		Орр	PASSING YDS.	RUSHING YDS.	RUSHING ATT.	RECEPTIONS	RECEIVING YDS.	TOTAL TACKLES	SACKS	INTERCEPTIONS
Sept 10	@	NO	R. Tannehill (198)	D. Henry (63)	D. Henry (15)	D. Hopkins (7)	D. Hopkins (65)	K. Byard (9)	D. Autry, A. Key (1.5)	A. Hooker (1)
Sept 17		LAC	R. Tannehill (246)	D. Henry (80)	D. Henry (25)	D. Hopkins, C. Okonkwo (4)	T. Burks (76)	K. Byard (12)	D. Autry, H. Landry III, J. Simmons (1)	(none)
Sept 24	@	CLE	R. Tannehill (104)	D. Henry (20)	D. Henry (11)	T. Spears (4)	D. Hopkins (48)	A. Hooker (11)	A. Al-Shaair, D. Autry, R. McCreary (1)	(none)
Oct 1		CIN								
Oct 8	@	IND								
Oct 15		BAL								
Oct 29		ATL								
Nov 2	@	PIT								
Nov 12	@	ТВ								
Nov 19	@	JAX								
Nov 26		CAR								
Dec 3		IND								
Dec 11	@	MIA								
Dec 17		HOU								
Dec 24		SEA								
Dec 31	@	HOU								
W18		JAX								
					2023 OPPONEN	TS GAME-BY-GAME	INDIVIDUAL LE	ADERS		

	_			2023 OPPONEN	TS GAME-BY-GAME	INDIVIDUAL LE	ADERS		
Date	Орр	PASSING YDS.	RUSHING YDS.	RUSHING ATT.	RECEPTIONS	RECEIVING YDS.	TOTAL TACKLES	SACKS	INTERCEPTIONS
Sept 10	@ NO	D. Carr (305)	J. Williams (45)	J. Williams (18)	C. Olave (8)	C. Olave (112)	D. Davis (10)	C. Granderson (1.5)	P. Adebo, M. Lattimore, M. Maye (1)
Sept 17	LAC	J. Herbert (305)	J. Kelley (39)	J. Kelley (13)	K. Allen, M. Williams (8)	K. Allen (111)	D. James (11)	J. Bosa (2)	(none)
Sept 24	@ CLE	D. Watson (289)	P. Strong (27)	J. Ford (10)	E. Moore (9)	A. Cooper (116)	M. Garrett (5)	M. Garrett (3.5)	(none)
Oct 1	CIN								
Oct 8	@ IND								
Oct 15	BAL								
Oct 29	ATL								
Nov 2	@ PIT								
Nov 12	@ TB								
Nov 19	@ JAX								
Nov 26	CAR								
Dec 3	IND								
Dec 11	@ MIA								
Dec 17	HOU								
Dec 24	SEA								
Dec 31	@ HOU								

W18

JAX

2023 TENNESSEE TITANS GAME-BY-GAME STARTERS													
<b>BOLD</b> der	note	s rookie					OFFE	NSE					
Date		Орр	WR	LT	LG	С	RG	RT	TE	WR/RB/TE	QB	WR	RB
Sept 10	@	NO	T.Burks	A.Dillard	P.Skoronski	A.Brewer	D.Brunskill	C.Hubbard	C.Okonkwo	T.Wesco	R.Tannehill	D. Hopkins	D.Henry
Sept 17		LAC	T. Burks	A. Dillard	X. Newman	A.Brewer	D.Brunskill	C.Hubbard	C.Okonkwo	N. Westbrook-Ikhine	R.Tannehill	D. Hopkins	D.Henry
Sept 24	@	CLE	T. Burks	A. Dillard	D. Radunz	A.Brewer	D.Brunskill	C.Hubbard	C.Okonkwo	T.Wesco	R.Tannehill	D. Hopkins	D.Henry
Oct 1		CIN											
Oct 8	@	IND											
Oct 15		BAL											
Oct 29		ATL											
Nov 2	@	PIT											
Nov 12	@	TB											
Nov 19	@	JAX											
Nov 26		CAR											
Dec 3		IND											
Dec 11	@	MIA											
Dec 17		HOU											
Dec 24		SEA											
Dec 31	@	HOU											
W18		JAX											

BOLD den	ote	es rookie					DEFE	NSE					
Date		Орр	DE/LB	NT/DT	DT	OLB	ILB	ILB	СВ	СВ	DL/DT	S	S
Sept 10	@	NO	D.Autry	T.Tart	J.Simmons	H.Landry	A.Al-Shaair	J.Gibbens	S.Murphy-Bunting	K.Fulton	K. Peko	A.Hooker	K.Byard
Sept 17		LAC	D. Autry	T.Tart	J.Simmons	H.Landry	A.Al-Shaair	J.Gibbens	S.Murphy-Bunting	R. McCreary	K. Peko	E. Molden	K.Byard
Sept 24	@	CLE	L. Gifford	T.Tart	J.Simmons	A. Key	A.Al-Shaair	J.Gibbens	S.Murphy-Bunting	K.Fulton	K. Peko	A.Hooker	K.Byard
Oct 1		CIN											
Oct 8	@	IND											
Oct 15		BAL											
Oct 29		ATL											
Nov 2	@	PIT											
Nov 12	@	TB											
Nov 19	@	JAX											
Nov 26		CAR											
Dec 3		IND											
Dec 11	@	MIA											

Dec 17

Dec 24

W18

Dec 31 @ HOU

HOU

SEA

JAX

# 2023 TENNESSEE TITANS INDIVIDUAL GAME-BY-GAME PASSING STATISTICS

WILL LEVIS (QB)																	
											PASSING	;					
Date		Opp	W-L	GP / GS	Att	Cmp	Pct	Yds	Yd/Att	TD	TD%	Int	Int%	Lg	Sk	Yds	Rat
Sept 10	@	NO	L	IA	0	0	-	0	-	0	-	0	-	0	0	0	-
Sept 17		LAC	W	IA	0	0	-	0	-	0	-	0	-	0	0	0	-
Sept 24	@	CLE	L	IA	0	0	-	0	-	0	-	0	-	0	0	0	-
Oct 1		CIN	0	0	0	0	-	0	-	0	-	0	-	0	0	0	-
Oct 8	@	IND	0	0	0	0	-	0	-	0	-	0	-	0	0	0	-
Oct 15		BAL	0	0	0	0	-	0	-	0	-	0	-	0	0	0	-
Oct 29		ATL	0	0	0	0	-	0	-	0	-	0	-	0	0	0	-
Nov 2	@	PIT	0	0	0	0	-	0	-	0	-	0	-	0	0	0	-
Nov 12	@	TB	0	0	0	0	-	0	-	0	-	0	-	0	0	0	-
Nov 19	@	JAX	0	0	0	0	-	0	-	0	-	0	-	0	0	0	-
Nov 26		CAR	0	0	0	0	-	0	-	0	-	0	-	0	0	0	-
Dec 3		IND	0	0	0	0	-	0	-	0	-	0	-	0	0	0	-
Dec 11	@	MIA	0	0	0	0	-	0	-	0	-	0	-	0	0	0	-
Dec 17		HOU	0	0	0	0	-	0	-	0	-	0	-	0	0	0	-
Dec 24		SEA	0	0	0	0	-	0	-	0	-	0	-	0	0	0	-
Dec 31	@	HOU	0	0	0	0	-	0	-	0	-	0	-	0	0	0	-
W18		JAX	0	0	0	0	-	0	-	0	-	0	-	0	0	0	-
2023 Totals	5		1-2	0 / 0	0	0	-	-	-	0	-	0	-	0	0	0	-

	RYAN TANNEHILL (QB)																
											PASSING	;					
Date		Орр	W-L	GP/GS	Att	Cmp	Pct	Yds	Yd/Att	TD	TD%	Int	Int%	Lg	Sk	Yds	Rat
Sept 10	@	NO	L	S	34	16	47.1	198	5.8	0	0.0	3	8.8	46	3	17	28.8
Sept 17		LAC	W	S	24	20	83.3	246	10.3	1	4.2	0	0.0	70	5	46	123.3
Sept 24	@	CLE	L	S	25	13	52.0	104	4.2	0	0.0	0	0.0	33	5	36	62.8
Oct 1		CIN	0	0	0	0	-	0	-	0	-	0	-	0	0	0	-
Oct 8	@	IND	0	0	0	0	-	0	-	0	-	0	-	0	0	0	-
Oct 15		BAL	0	0	0	0	-	0	-	0	-	0	-	0	0	0	-
Oct 29		ATL	0	0	0	0	-	0	-	0	-	0	-	0	0	0	-
Nov 2	@	PIT	0	0	0	0	-	0	-	0	-	0	-	0	0	0	-
Nov 12	@	TB	0	0	0	0	-	0	-	0	-	0	-	0	0	0	-
Nov 19	@	JAX	0	0	0	0	-	0	-	0	-	0	-	0	0	0	-
Nov 26		CAR	0	0	0	0	-	0	-	0	-	0	-	0	0	0	-
Dec 3		IND	0	0	0	0	-	0	-	0	-	0	-	0	0	0	-
Dec 11	@	MIA	0	0	0	0	-	0	-	0	-	0	-	0	0	0	-
Dec 17		HOU	0	0	0	0	-	0	-	0	-	0	-	0	0	0	-
Dec 24		SEA	0	0	0	0	-	0	-	0	-	0	-	0	0	0	-
Dec 31	@	HOU	0	0	0	0	-	0	-	0	-	0	-	0	0	0	-
W18		JAX	0	0	0	0	-	0	-	0	-	0	-	0	0	0	-
2023 Totals	3		1-2	3 / 3	83	49	59.0	548	6.6	1	1.2	3	3.6	70	13	99	67.7

							MA	LIK W	ILLIS (Q	В)							
											PASSING	ì					
Date		Орр	W-L	GP / GS	Att	Cmp	Pct	Yds	Yd/Att	TD	TD%	Int	Int%	Lg	Sk	Yds	Rat
Sept 10	@	NO	L	DNP	0	0	-	0	-	0	-	0	-	0	0	0	-
Sept 17		LAC	W	DNP	0	0	-	0	-	0	-	0	-	0	0	0	-
Sept 24	@	CLE	L	DNP	0	0	-	0	-	0	-	0	-	0	0	0	-
Oct 1		CIN	0	0	0	0	-	0	-	0	-	0	-	0	0	0	-
Oct 8	@	IND	0	0	0	0	-	0	-	0	-	0	-	0	0	0	-
Oct 15		BAL	0	0	0	0	-	0	-	0	-	0	-	0	0	0	-
Oct 29		ATL	0	0	0	0	-	0	-	0	-	0	-	0	0	0	-
Nov 2	@	PIT	0	0	0	0	-	0	-	0	-	0	-	0	0	0	-
Nov 12	@	TB	0	0	0	0	-	0	-	0	-	0	-	0	0	0	-
Nov 19	@	JAX	0	0	0	0	-	0	-	0	-	0	-	0	0	0	-
Nov 26		CAR	0	0	0	0	-	0	-	0	-	0	-	0	0	0	-
Dec 3		IND	0	0	0	0	-	0	-	0	-	0	-	0	0	0	-
Dec 11	@	MIA	0	0	0	0	-	0	-	0	-	0	-	0	0	0	-
Dec 17		HOU	0	0	0	0	-	0	-	0	-	0	-	0	0	0	-
Dec 24		SEA	0	0	0	0	-	0	-	0	-	0	-	0	0	0	-
Dec 31	@	HOU	0	0	0	0	-	0	-	0	-	0	-	0	0	0	-
W18		JAX	0	0	0	0	-	0	-	0	-	0	-	0	0	0	-
2023 Totals			1-2	0 / 0	0	0	_			0		0		0	0	0	

Other passers: (none)

# 2023 TENNESSEE TITANS INDIVIDUAL GAME-BY-GAME RUSHING STATISTICS

			JULIUS C	HESTN	IUT (RB	)						DERRIC	K HEN	RY (RB)	)		
					F	RUSHING	<b>3</b>							F	RUSHING	<b>3</b>	
Date		Орр	GP/GS	Att	Yds	Avg	Lg	TD	Date		Орр	GP/GS	Att	Yds	Avg	Lg	TD
Sept 10	@	NO	р	0	0	-	0	0	Sept 10	@	NO	S	15	63	4.2	18	0
Sept 17		LAC	р	0	0	-	0	0	Sept 17		LAC	S	25	80	3.2	23	1
Sept 24	@	CLE	р	0	0	-	0	0	Sept 24	@	CLE	S	11	20	1.8	9	0
Oct 1		CIN	0	0	0	-	0	0	Oct 1		CIN	0	0	0	-	0	0
Oct 8	@	IND	0	0	0	-	0	0	Oct 8	@	IND	0	0	0	-	0	0
Oct 15		BAL	0	0	0	-	0	0	Oct 15		BAL	0	0	0	-	0	0
Oct 29		ATL	0	0	0	-	0	0	Oct 29		ATL	0	0	0	-	0	0
Nov 2	@	PIT	0	0	0	-	0	0	Nov 2	@	PIT	0	0	0	-	0	0
Nov 12	@	TB	0	0	0	-	0	0	Nov 12	@	TB	0	0	0	-	0	0
Nov 19	@	JAX	0	0	0	-	0	0	Nov 19	@	JAX	0	0	0	-	0	0
Nov 26		CAR	0	0	0	-	0	0	Nov 26		CAR	0	0	0	-	0	0
Dec 3		IND	0	0	0	-	0	0	Dec 3		IND	0	0	0	-	0	0
Dec 11	@	MIA	0	0	0	-	0	0	Dec 11	@	MIA	0	0	0	-	0	0
Dec 17		HOU	0	0	0	-	0	0	Dec 17		HOU	0	0	0	-	0	0
Dec 24		SEA	0	0	0	-	0	0	Dec 24		SEA	0	0	0	-	0	0
Dec 31	@	HOU	0	0	0	-	0	0	Dec 31	@	HOU	0	0	0	-	0	0
W18		JAX	0	0	0	-	0	0	W18		JAX	0	0	0	-	0	0
2023 Totals	;	•	3 / 0	0	0	-	0	0	2023 Totals	5		3 / 3	51	163	3.2	23	1

			TYJAE	SPEAR	S (RB)							RYAN TA	ANNEH	ILL (QB	)		
					F	RUSHING	3							F	RUSHING	;	
Date		Opp	GP/GS	Att	Yds	Avg	Lg	TD	Date		Opp	GP/GS	Att	Yds	Avg	Lg	TD
Sept 10	@	NO	р	3	27	9.0	17	0	Sept 10	@	NO	S	3	5	1.7	2	0
Sept 17		LAC	р	8	49	6.1	14	0	Sept 17		LAC	S	1	12	12.0	12t	1
Sept 24	@	CLE	р	4	6	1.5	5	0	Sept 24	@	CLE	S	0	0	-	0	0
Oct 1		CIN	0	0	0	-	0	0	Oct 1		CIN	0	0	0	-	0	0
Oct 8	@	IND	0	0	0	-	0	0	Oct 8	@	IND	0	0	0	-	0	0
Oct 15		BAL	0	0	0	-	0	0	Oct 15		BAL	0	0	0	-	0	0
Oct 29		ATL	0	0	0	-	0	0	Oct 29		ATL	0	0	0	-	0	0
Nov 2	@	PIT	0	0	0	-	0	0	Nov 2	@	PIT	0	0	0	-	0	0
Nov 12	@	TB	0	0	0	-	0	0	Nov 12	@	TB	0	0	0	-	0	0
Nov 19	@	JAX	0	0	0	-	0	0	Nov 19	@	JAX	0	0	0	-	0	0
Nov 26		CAR	0	0	0	-	0	0	Nov 26		CAR	0	0	0	-	0	0
Dec 3		IND	0	0	0	-	0	0	Dec 3		IND	0	0	0	-	0	0
Dec 11	@	MIA	0	0	0	-	0	0	Dec 11	@	MIA	0	0	0	-	0	0
Dec 17		HOU	0	0	0	-	0	0	Dec 17		HOU	0	0	0	-	0	0
Dec 24		SEA	0	0	0	-	0	0	Dec 24		SEA	0	0	0	-	0	0
Dec 31	@	HOU	0	0	0	-	0	0	Dec 31	@	HOU	0	0	0	-	0	0
W18		JAX	0	0	0	-	0	0	W18		JAX	0	0	0	-	0	0
2023 Totals			3 / 0	15	82	5.5	17	0	2023 Totals	s		3 / 3	4	17	4.3	12t	1

Other rushers: (none)

			TREYLO	N BURK	(S (WR)	)						JULIUS CI	HESTN	UT (RB	)		
			TIKETEGI	V DOILL		ECEIVIN	G					OCLIOC C	ILOTIN		, ECEIVIN	G	
Date		Орр	GP / GS	No	Yds	Avg	Lg	TD	Date		Орр	GP/GS	No	Yds	Avg	Lg	TD
Sept 10	@	-	S	2	18 76	9.0	14	0	Sept 10	@	NO	0	0	0	0.0	0	0
Sept 17 Sept 24	@	CLE	S S	3	5	25.3 5.0	70 5	0	Sept 17 Sept 24	@	CLE	0	0	0	0.0	0	0
Oct 1	<u>@</u>	CIN	0	0	0	-	0	0	Oct 1	<u>@</u>	CIN	0	0	0	0.0	0	0
Oct 8	@		0	0	0	-	0	0	Oct 8	@	IND	0	0	0	0.0	0	0
Oct 15		BAL	0	0	0	-	0	0	Oct 15		BAL	0	0	0	0.0	0	0
Oct 29		ATL	0	0	0	-	0	0	Oct 29		ATL	0	0	0	0.0	0	0
Nov 2	@	PIT	0	0	0	-	0	0	Nov 2	@	PIT	0	0	0	0.0	0	0
Nov 12 Nov 19	@	TB JAX	0	0	0	-	0	0	Nov 12 Nov 19	@	TB JAX	0	0	0	0.0	0	0
Nov 19	w	CAR	0	0	0	-	0	0	Nov 26	w	CAR	0	0	0	0.0	0	0
Dec 3		IND	0	0	0	-	0	0	Dec 3		IND	0	0	0	0.0	0	0
Dec 11	@		0	0	0	-	0	0	Dec 11	@	MIA	0	0	0	0.0	0	0
Dec 17		HOU	0	0	0	-	0	0	Dec 17		HOU	0	0	0	0	0	0
Dec 24		SEA	0	0	0	-	0	0	Dec 24		SEA	0	0	0	0.0	0	0
Dec 31	@		0	0	0	-	0	0	Dec 31	@	HOU	0	0	0	0.0	0	0
W18 2023 Totals		JAX	3 / 3	0 <b>6</b>	99	16.5	7 <b>0</b>	0 <b>0</b>	W18 2023 Totals		JAX	3 / O	0 <b>0</b>	0	0.0	0 <b>0</b>	0
2023 TOtals			3 / 3		33	10.5	70	Ů	2023 TOtals			3 / 0	_	Ů	-	Ü	Ů
			COLTON	DOWE	<u> </u>	) ECEIVIN	G					HASSAN	HASKII	<u> </u>	ECEIVIN	c	
Date		Орр	GP / GS	No	Yds	Avg	Lg	TD	Date		Орр	GP/GS	No	Yds	Avg	Lg	TD
Sept 10	@	NO	IA	0	0	-	0	0	Sept 10	@	NO	0	0	0	-	0	0
Sept 17		LAC	IA	0	0	-	0	0	Sept 17		LAC	0	0	0	-	0	0
Sept 24	@	CLE	IA	0	0	-	0	0	Sept 24	@	CLE	0	0	0	-	0	0
Oct 1	^	CIN	0	0	0	-	0	0	Oct 1	_	CIN	0	0	0	-	0	0
Oct 8	@	IND	0	0	0	-	0	0	Oct 8	@	IND	0	0	0	-	0	0
Oct 15 Oct 29		BAL ATL	0	0	0	-	0	0	Oct 15 Oct 29		BAL ATL	0	0	0	-	0	0
Nov 2	@	PIT	0	0	0	-	0	0	Nov 2	@	PIT	0	0	0	-	0	0
Nov 12	@	TB	0	0	0	-	0	0	Nov 12	@	TB	0	0	0	-	0	0
Nov 19	@	JAX	0	0	0	-	0	0	Nov 19	@	JAX	0	0	0	-	0	0
Nov 26		CAR	0	0	0	-	0	0	Nov 26		CAR	0	0	0	-	0	0
Dec 3	^	IND	0	0	0	-	0	0	Dec 3	_	IND	0	0	0	-	0	0
Dec 11 Dec 17	@	MIA HOU	0	0	0	-	0	0	Dec 11 Dec 17	@	MIA	0	0	0	-	0	0
Dec 17		SEA	0	0	0	-	0	0	Dec 17		SEA	0	0	0	-	0	0
Dec 31	@	HOU	0	0	0	-	0	0	Dec 31	@	HOU	0	0	0		0	0
W18		JAX	0	0	0	-	0	0	W18		JAX	0	0	0	-	0	0
W18 2023 Totals			0 / 0	0	0	•						0 / 0	0	0	-	0 <b>0</b>	
				0	0 Y (RB)	-	0	0	W18				0	0 0 NS (WF	- (3)	0	0
		JAX	0 / 0	0	0 Y (RB)	- ECEIVIN	0 0 G	0	W18			0 / 0	0	0 0 NS (WF	- R) ECEIVIN	0 G	0
2023 Totals	@		0 / 0 DERRICK	0 CHENR	0 Y (RB) R	-	0	0	W18 2023 Totals	@		0 / 0 DEANDRE	0 HOPKI	0 NS (WF	- (3)	0	0
2023 Totals  Date		Opp NO LAC	O / O DERRICK  GP/GS  S S	No 2 3	0 Y (RB) R Yds 56 15	- ECEIVIN Avg	0 0 <b>G</b> Lg 46 9	0 0 TD	W18 2023 Totals Date	@	Opp NO LAC	O / O DEANDRE GP/GS S S	No 7	0 NS (WF R Yds 65 40	- ECEIVIN Avg 9.3 10.0	0 G Lg 16 14	0 0 TD 0 0
Date Sept 10 Sept 17 Sept 24	@ @	Opp NO LAC CLE	O / O DERRICK GP/GS S S S	0 HENR No 2 3 0	0 R Yds 56 15 0	- ECEIVIN Avg 28.0 5.0	0 0 <b>G</b> Lg 46 9	0 0 TD 0 0	W18 2023 Totals  Date Sept 10 Sept 17 Sept 24		Opp NO LAC CLE	O / O DEANDRE GP/GS S S S	0 HOPKI No 7 4 3	0 NS (WF R Yds 65 40 48	ECEIVIN Avg 9.3 10.0 16.0	0 Lg 16 14 26	0 0 TD 0 0
Date Sept 10 Sept 17 Sept 24 Oct 1	@	Opp NO LAC CLE CIN	GP/GS S S S	0 HENR No 2 3 0 0	0 RY (RB) R Yds 56 15 0	- ECEIVIN Avg 28.0 5.0	0 0 <b>G</b> Lg 46 9 0	0 0 TD 0 0 0	W18 2023 Totals  Date Sept 10 Sept 17 Sept 24 Oct 1	@	Opp NO LAC CLE CIN	O / ODEANDRE  GP/GS  S S S O	0 HOPKI No 7 4 3 0	0 0 NS (WF R Yds 65 40 48 0	ECEIVIN Avg 9.3 10.0 16.0	0 Lg 16 14 26 0	0 0 TD 0 0 0
Date Sept 10 Sept 17 Sept 24 Oct 1 Oct 8		Opp NO LAC CLE CIN IND	GP/GS S S S O	0 HENR 2 3 0 0	0 RY (RB) R Yds 56 15 0 0	- ECEIVIN Avg 28.0 5.0	0 0 0 46 9 0 0	0 0 TD 0 0 0 0	Date Sept 10 Sept 17 Sept 24 Oct 1 Oct 8	@	Opp NO LAC CLE CIN IND	O / ODEANDRE  GP/GS  S S S O O	0 HOPKI 7 4 3 0	0 0 NS (WF R Yds 65 40 48 0	- R) ECEIVIN Avg 9.3 10.0 16.0 -	0 Lg 16 14 26 0	0 0 0 0 0 0 0 0
Date Sept 10 Sept 17 Sept 24 Oct 1	@	Opp NO LAC CLE CIN	GP/GS S S S	0 HENR No 2 3 0 0	0 RY (RB) R Yds 56 15 0	- ECEIVIN Avg 28.0 5.0	0 0 <b>G</b> Lg 46 9 0	0 0 TD 0 0 0	W18 2023 Totals  Date Sept 10 Sept 17 Sept 24 Oct 1	@	Opp NO LAC CLE CIN	O / ODEANDRE  GP/GS  S S S O	0 HOPKI No 7 4 3 0	0 0 NS (WF R Yds 65 40 48 0	ECEIVIN Avg 9.3 10.0 16.0	0 Lg 16 14 26 0	0 0 TD 0 0 0
Date Sept 10 Sept 17 Sept 24 Oct 1 Oct 8 Oct 15	@	Opp NO LAC CLE CIN IND BAL	0 / 0 DERRICE  GP / GS  S S S 0 0	0 HENR No 2 3 0 0 0 0	0 RY (RB) R Yds 56 15 0 0 0	- ECEIVIN Avg 28.0 5.0	0 0 <b>G</b> <b>Lg</b> 46 9 0 0	0 0 TD 0 0 0 0	W18 2023 Totals  Date Sept 10 Sept 17 Sept 24 Oct 1 Oct 8 Oct 15	@	Opp NO LAC CLE CIN IND BAL	O / ODEANDRE  GP/GS  S S S O O	0 HOPKI 7 4 3 0 0	0 0 NS (WF R Yds 65 40 48 0 0	- R) ECEIVIN Avg 9.3 10.0 16.0 -	0 G Lg 16 14 26 0 0	0 0 0 0 0 0 0 0
2023 Totals  Date Sept 10 Sept 17 Sept 24 Oct 1 Oct 8 Oct 15 Oct 29 Nov 2 Nov 12	@	Opp NO LAC CLE CIN IND BAL ATL PIT TB	0 / 0 DERRICA  GP / GS S S S 0 0 0	0 HENR No 2 3 0 0 0 0	0 RY (RB) R Yds 56 15 0 0 0 0	- ECEIVIN Avg 28.0 5.0	0 0 0 46 9 0 0 0 0	0 0 0 0 0 0 0 0 0	W18 2023 Totals  Date Sept 10 Sept 17 Sept 24 Oct 1 Oct 8 Oct 15 Oct 29 Nov 2 Nov 12	@ @ @	Opp NO LAC CLE CIN IND BAL ATL PIT TB	0 / 0 DEANDRE  GP/GS  S S 0 0 0 0 0 0	0 HOPKI No 7 4 3 0 0 0 0 0	0 0 NS (WF R Yds 65 40 48 0 0 0 0	- R) ECEIVIN Avg 9.3 10.0 16.0 -	0 Lg 16 14 26 0 0 0 0	0 0 0 0 0 0 0 0 0 0
2023 Totals  Date  Sept 10  Sept 17  Sept 24  Oct 1  Oct 8  Oct 15  Oct 29  Nov 2  Nov 12  Nov 19	@ @ @	Opp NO LAC CLE CIN IND BAL ATL PIT TB JAX	0 / 0 DERRICK  GP / GS S S O 0 0 0 0 0 0	0 HENR 2 3 0 0 0 0 0 0	0 RY (RB) R Yds 56 15 0 0 0 0 0	- ECEIVIN Avg 28.0 5.0	0 0 0 46 9 0 0 0 0 0	0 0 0 0 0 0 0 0 0 0	W18 2023 Totals  Date Sept 10 Sept 17 Sept 24 Oct 1 Oct 8 Oct 15 Oct 29 Nov 2 Nov 12 Nov 19	0 0 0	Opp NO LAC CLE CIN IND BAL ATL PIT TB JAX	0 / 0 DEANDRE GP/GS S S O 0 0 0	No 7 4 3 0 0 0 0 0 0 0 0 0 0 0 0 0 0 0 0 0 0	0 0 NS (WF R Yds 65 40 48 0 0 0 0 0 0	P. S.	0 Lg 16 14 26 0 0 0 0 0	0 0 0 0 0 0 0 0 0 0 0
2023 Totals  Date  Sept 10  Sept 17  Sept 24  Oct 1  Oct 8  Oct 15  Oct 29  Nov 2  Nov 12  Nov 19  Nov 26	0 0 0 0 0	Opp NO LAC CLE CIN IND BAL ATL PIT TB JAX CAR	0 / 0 DERRICK  GP / GS S S O O O O O O O O O O O O O O O O O	0 HENR 2 3 0 0 0 0 0 0 0	0 RY (RB) R Yds 56 15 0 0 0 0 0 0	- ECEIVIN Avg 28.0 5.0	0 0 46 9 0 0 0 0 0 0	0 0 0 0 0 0 0 0 0 0 0 0	W18 2023 Totals  Date Sept 10 Sept 17 Sept 24 Oct 1 Oct 8 Oct 15 Oct 29 Nov 2 Nov 12 Nov 19 Nov 26		Opp NO LAC CLE CIN IND BAL ATL PIT TB JAX CAR	0 / 0 DEANDRE GP/GS S S O 0 0 0	0 HOPKI No 7 4 3 0 0 0 0 0 0 0 0	0 0 NS (WF R Yds 65 40 48 0 0 0 0 0 0	9.3 10.0 16.0 -	0 Lg 16 14 26 0 0 0 0 0 0	0 0 0 0 0 0 0 0 0 0 0 0 0
Date Sept 10 Sept 17 Sept 24 Oct 1 Oct 8 Oct 15 Oct 29 Nov 2 Nov 12 Nov 12 Nov 19 Nov 26 Dec 3	0 0 0 0	Opp NO LAC CLE CIN IND BAL ATL PIT TB JAX CAR IND	0 / 0 DERRIGE  GP/GS  S  S  O  0  0  0  0  0  0	0 HENR 1 No 2 3 0 0 0 0 0 0 0 0 0 0 0 0 0 0 0 0	0 PY (RB) R Yds 56 15 0 0 0 0 0 0 0	- ECEIVIN Avg 28.0 5.0	0 0 46 9 0 0 0 0 0 0 0 0	0 0 0 0 0 0 0 0 0 0 0 0 0	W18 2023 Totals  Date Sept 10 Sept 17 Sept 24 Oct 1 Oct 8 Oct 15 Oct 29 Nov 2 Nov 12 Nov 12 Nov 19 Nov 26 Dec 3	0 0 0 0 0 0 0 0 0 0 0 0 0 0 0 0 0 0 0 0	Opp NO LAC CLE CIN IND BAL ATL PIT TB JAX CAR IND	0 / 0 DEANDRE GP/GS S S S O 0 0 0 0 0	0 HOPKI No 7 4 3 0 0 0 0 0 0 0 0 0	0 0 NS (WF R Yds 65 40 48 0 0 0 0 0 0 0	Page 10	0 G Lg 16 14 26 0 0 0 0 0 0 0 0 0	0 0 0 0 0 0 0 0 0 0 0 0 0 0 0
2023 Totals  Date Sept 10 Sept 17 Sept 24 Oct 1 Oct 8 Oct 15 Oct 29 Nov 2 Nov 12 Nov 12 Nov 19 Nov 26 Dec 3 Dec 11	0 0 0 0 0	Opp NO LAC CLE CIN IND BAL ATL PIT TB JAX CAR IND MIA	0 / 0 DERRIGE  GP/GS S S S 0 0 0 0 0 0 0 0 0 0	0 HENR 2 3 0 0 0 0 0 0 0 0 0 0 0	0 RY (RB) R Yds 56 15 0 0 0 0 0 0 0 0 0	- ECEIVIN Avg 28.0 5.0	0 0 46 9 0 0 0 0 0 0 0	0 0 0 0 0 0 0 0 0 0 0 0 0 0 0 0 0 0 0	W18 2023 Totals  Date Sept 10 Sept 17 Sept 24 Oct 1 Oct 8 Oct 15 Oct 29 Nov 2 Nov 12 Nov 12 Nov 19 Nov 26 Dec 3 Dec 11		Opp NO LAC CLE CIN IND BAL ATL PIT TB JAX CAR IND MIA	0 / 0 DEANDRE GP/GS S S S O O O O O O O	0 HOPKI No 7 4 3 0 0 0 0 0 0 0 0 0 0 0	0 0 NS (WF R Yds 65 40 48 0 0 0 0 0 0 0 0	9.3 10.0 16.0 -	0 G Lg 16 14 26 0 0 0 0 0 0 0 0 0 0	0 0 0 0 0 0 0 0 0 0 0 0 0 0 0 0 0 0 0
2023 Totals  Date Sept 10 Sept 17 Sept 24 Oct 1 Oct 8 Oct 15 Oct 29 Nov 2 Nov 12 Nov 19 Nov 26 Dec 3 Dec 11 Dec 17	0 0 0 0	Opp NO LAC CLE CIN IND BAL ATL PIT TB JAX CAR IND MIA HOU	0 / 0 DERRIGE  GP/GS  S  S  O  0  0  0  0  0  0	0 HENR  No 2 3 0 0 0 0 0 0 0 0 0 0 0 0 0 0 0 0 0 0	0 RY (RB) R Yds 56 15 0 0 0 0 0 0 0 0 0 0	- ECEIVIN Avg 28.0 5.0	0 0 46 9 0 0 0 0 0 0 0 0	0 0 0 0 0 0 0 0 0 0 0 0 0	W18 2023 Totals  Date Sept 10 Sept 17 Sept 24 Oct 1 Oct 8 Oct 15 Oct 29 Nov 2 Nov 12 Nov 19 Nov 26 Dec 3 Dec 11 Dec 17	0 0 0 0 0 0 0 0 0 0 0 0 0 0 0 0 0 0 0 0	Opp NO LAC CLE CIN IND BAL ATL PIT TB JAX CAR IND MIA HOU	0 / 0 DEANDRE GP/GS S S S 0 0 0 0 0 0 0 0	0 HOPKI No 7 4 3 0 0 0 0 0 0 0 0 0	0 0 NS (WF R Yds 65 40 48 0 0 0 0 0 0 0	9.3 10.0 16.0	0 G Lg 16 14 26 0 0 0 0 0 0 0 0 0	0 0 0 0 0 0 0 0 0 0 0 0 0 0 0
2023 Totals  Date Sept 10 Sept 17 Sept 24 Oct 1 Oct 8 Oct 15 Oct 29 Nov 2 Nov 12 Nov 12 Nov 19 Nov 26 Dec 3 Dec 11	0 0 0 0	Opp NO LAC CLE CIN IND BAL ATL PIT TB JAX CAR IND MIA	0 / 0 DERRICH GP/GS S S 0 0 0 0 0 0 0 0	0 HENR 2 3 0 0 0 0 0 0 0 0 0 0 0	0 RY (RB) R Yds 56 15 0 0 0 0 0 0 0 0 0	- ECEIVIN Avg 28.0 5.0	0 0 46 9 0 0 0 0 0 0 0 0	0 0 0 0 0 0 0 0 0 0 0 0 0 0 0 0 0 0 0	W18 2023 Totals  Date Sept 10 Sept 17 Sept 24 Oct 1 Oct 8 Oct 15 Oct 29 Nov 2 Nov 12 Nov 12 Nov 19 Nov 26 Dec 3 Dec 11	0 0 0 0 0 0 0 0 0 0 0 0 0 0 0 0 0 0 0 0	Opp NO LAC CLE CIN IND BAL ATL PIT TB JAX CAR IND MIA	0 / 0 DEANDRE GP/GS S S S O O O O O O O	0 HOPKI 7 4 3 0 0 0 0 0 0 0 0 0 0 0 0 0 0	0 0 NS (WF R R 9 65 40 48 0 0 0 0 0 0 0 0 0	9.3 10.0 16.0	0 G Lg 16 14 26 0 0 0 0 0 0 0 0 0 0	0 0 0 0 0 0 0 0 0 0 0 0 0 0 0 0 0 0 0
Date Sept 10 Sept 17 Sept 24 Oct 1 Oct 8 Oct 15 Oct 29 Nov 2 Nov 12 Nov 19 Nov 26 Dec 3 Dec 11 Dec 17 Dec 24 Dec 31 W18	0 0 0 0 0	Opp NO LAC CLE CIN IND BAL ATL PIT TB JAX CAR IND MIA HOU SEA	0 / 0 DERRIGE  GP/GS S S O 0 0 0 0 0 0 0 0 0 0 0 0 0 0 0 0	0 HENR 2 3 0 0 0 0 0 0 0 0 0 0 0 0 0 0 0 0 0 0	0 RY (RB) R Yds 56 15 0 0 0 0 0 0 0 0 0 0 0	- ECEIVIN Avg 28.0 5.0	0 0 46 9 0 0 0 0 0 0 0 0 0 0 0 0	0 0 0 0 0 0 0 0 0 0 0 0 0 0 0 0 0 0 0	W18 2023 Totals  Date Sept 10 Sept 17 Sept 24 Oct 1 Oct 8 Oct 15 Oct 29 Nov 2 Nov 12 Nov 19 Nov 26 Dec 3 Dec 11 Dec 17 Dec 24 Dec 31 W18	0 0 0 0 0 0	Opp NO LAC CLE CIN IND BAL ATL PIT TB JAX CAR IND MIA HOU SEA	0 / 0 DEANDRE GP/GS S S S O 0 0 0 0 0 0 0 0 0 0	0 HOPKI 7 4 3 0 0 0 0 0 0 0 0 0 0 0 0 0 0 0 0 0 0	0 0 NS (WF Yds 65 40 48 0 0 0 0 0 0 0 0 0 0 0 0 0	- R) ECEIVIN Avg 9.3 10.0 16.0	0 G Lg 16 14 26 0 0 0 0 0 0 0 0 0 0 0 0 0	0 0 0 0 0 0 0 0 0 0 0 0 0 0 0 0 0 0 0
Date Sept 10 Sept 17 Sept 24 Oct 1 Oct 8 Oct 15 Oct 29 Nov 2 Nov 12 Nov 19 Nov 26 Dec 3 Dec 11 Dec 17 Dec 24 Dec 31	0 0 0 0 0	Opp NO LAC CLE CIN IND BAL ATL PIT TB JAX CAR IND MIA HOU SEA HOU	0 / 0 DERRIGH  GP/GS S S O 0 0 0 0 0 0 0 0 0 0 0 0 0 0 0 0	0 HENR 2 3 0 0 0 0 0 0 0 0 0 0 0 0 0 0 0 0 5	0 Y (RB) R S 56 15 0 0 0 0 0 0 0 0 0 0 0 0 0 0 0 0 0 0	- ECEIVIN Avg 28.0 5.0	0 0 46 9 0 0 0 0 0 0 0 0 0 0 0 0 0 0 0 0 0 0	0 0 0 0 0 0 0 0 0 0 0 0 0 0 0 0 0 0 0	W18 2023 Totals  Date Sept 10 Sept 17 Sept 24 Oct 1 Oct 8 Oct 15 Oct 29 Nov 2 Nov 12 Nov 19 Nov 26 Dec 3 Dec 11 Dec 17 Dec 24 Dec 31	0 0 0 0 0 0	Opp NO LAC CLE CIN IND BAL ATL PIT TB JAX CAR IND MIA HOU SEA HOU	0 / 0 DEANDRE GP/GS S S S O O O O O O O O O O	0 HOPKI No 7 4 3 0 0 0 0 0 0 0 0 0 0 0 0 0 0 0 0 0 0	0 0 NS (WF R Yds 65 40 0 0 0 0 0 0 0 0 0 0 0 0 0 0 0 0 0 0	9.3 10.0 16.0 	0 G Lg 16 14 26 0 0 0 0 0 0 0 0 0 0 0 0 0	0 0 0 0 0 0 0 0 0 0 0 0 0 0 0 0 0 0 0
Date Sept 10 Sept 17 Sept 24 Oct 15 Oct 29 Nov 12 Nov 19 Nov 26 Dec 3 Dec 11 Dec 17 Dec 24 Dec 31 W18 2023 Totals	0 0 0 0 0	Opp NO LAC CLE CIN IND BAL ATL TB JAX CAR IND HOU SEA HOU JAX	0 / 0 DERRICH  GP/GS S S O 0 0 0 0 0 0 0 0 0 0 0 CHRIS	0 HENR  No 2 3 0 0 0 0 0 0 0 0 0 0 0 0 0 0 0 0 0 0	0 Y (RB) R 7 yds 56 15 0 0 0 0 0 0 0 0 0 0 71 E (WR)	- ECEIVIN Avg 28.0 5.0	0 0 0 46 9 0 0 0 0 0 0 0 0 0 0 0 0 0 0 0 0 0 0	TD 0 0 0 0 0 0 0 0 0 0 0 0 0 0 0 0 0 0 0	W18 2023 Totals  Date Sept 10 Sept 17 Sept 24 Oct 1 Oct 8 Oct 15 Oct 29 Nov 2 Nov 12 Nov 19 Nov 26 Dec 3 Dec 11 Dec 17 Dec 24 Dec 31 W18 2023 Totals	0 0 0 0 0 0	Opp NO LAC CLE CIN BAL ATL PIT TB JAX CAR IND MIA HOU SEA HOU JAX	0 / 0 DEANDRE  GP/GS S S S 0 0 0 0 0 0 0 0 0 0 0 0 CHIG OK	0 HOPKI No 7 4 3 0 0 0 0 0 0 0 0 0 0 0 0 0 0 0 0 0 0	0 0 NS (WF R Yds 65 40 0 0 0 0 0 0 0 0 0 0 0 0 0 0 0 0 0 0	- CONTROL CONT	0 G Lg 16 14 26 0 0 0 0 0 0 0 0 0 0 0 0 0	0 0 0 0 0 0 0 0 0 0 0 0 0 0 0 0 0 0 0
Date Sept 10 Sept 17 Sept 24 Oct 1 Oct 8 Oct 15 Oct 29 Nov 2 Nov 12 Nov 19 Nov 26 Dec 3 Dec 11 Dec 17 Dec 24 Dec 31 W18 2023 Totals Date	0 0 0 0 0	Opp NO LAC CLE CIN IND BAL ATL PIT TB JAX CAR IND MIA HOU SEA HOU JAX	0 / 0 DERRIGH  GP/GS S S O 0 0 0 0 0 0 0 0 0 0 0 CHRIS	0 HENR No 2 3 0 0 0 0 0 0 0 0 0 0 0 0 0 0 0 0 0 0	0 Y (RB) R Yds 56 15 0 0 0 0 0 0 0 0 0 0 0 0 0 0 0 0 0 0	- ECEIVIN Avg 28.0 5.0	0 0 0 46 9 0 0 0 0 0 0 0 0 0 0 0 0 0 0 0 0 0 0	TD 0 0 0 0 0 0 0 0 0 0 0 0 0 0 0 0 0 0 0	W18 2023 Totals  Date Sept 10 Sept 17 Sept 24 Oct 1 Oct 8 Oct 15 Oct 29 Nov 2 Nov 12 Nov 19 Nov 26 Dec 3 Dec 11 Dec 17 Dec 24 Dec 31 W18 2023 Totals  Date	@ @ @ @	Opp NO LAC CLE CIN IND BAL ATL PIT TB JAX CAR IND MIA HOU SEA HOU JAX	0 / 0 DEANDRE  GP/GS S S S 0 0 0 0 0 0 0 0 0 0 0 CHIG OK	0 HOPKI No 7 4 3 0 0 0 0 0 0 0 0 0 0 0 0 0 0 0 0 0 0	0 0 0 NS (WF R Yds 65 40 48 0 0 0 0 0 0 0 0 0 0 0 0 0 0 0 0 0	9.3 10.0 16.0 	0 G Lg 16 14 26 0 0 0 0 0 0 0 0 0 0 0 0 0	0 0 0 0 0 0 0 0 0 0 0 0 0 0 0 0 0 0 0
Date Sept 10 Sept 17 Sept 24 Oct 1 Oct 8 Oct 15 Oct 29 Nov 2 Nov 12 Nov 19 Nov 26 Dec 3 Dec 11 Dec 17 Dec 24 Dec 31 W18  Date Sept 10	0 0 0 0 0	Opp NO LAC CLE CIN IND BAL ATL PIT TB JAX CAR IND MIA HOU SEA HOU JAX	0 / 0 DERRIGH  GP/GS S S S 0 0 0 0 0 0 0 0 0 0 0 CHRIS  GP/GS	0 HENR No 2 3 0 0 0 0 0 0 0 0 0 0 0 0 0 0 0 0 0 0	0 RY (RB) R Yds 56 15 0 0 0 0 0 0 0 0 0 0 0 71 E (WR)	28.0 5.0	0 0 46 9 0 0 0 0 0 0 0 0 0 0 0 0 0 0 0 0 0 0	TD 0 0 0 0 0 0 0 0 0 0 0 0 0 0 0 0 0 0 0	W18 2023 Totals  Date Sept 10 Sept 17 Sept 24 Oct 1 Oct 8 Oct 15 Oct 29 Nov 2 Nov 12 Nov 12 Nov 19 Nov 26 Dec 3 Dec 11 Dec 17 Dec 24 Dec 31 W18 2023 Totals  Date Sept 10	0 0 0 0 0 0	Opp NO LAC CLE CIN IND BAL ATL PIT TJAX CAR IND MIA HOU JAX	0 / 0 DEANDRE  GP/GS S S S 0 0 0 0 0 0 0 0 0 0 0 CHIG OK  GP/GS	0 HOPKI No 7 4 3 0 0 0 0 0 0 0 0 0 0 0 0 0 0 0 0 0 0	0 0 0 NS (WF R Yds 65 40 0 0 0 0 0 0 0 0 0 0 0 0 0 0 0 0 0 0	ECEIVIN Avg 9.3 10.0 16.0	0  G Lg 16 14 26 0 0 0 0 0 0 0 0 0 0 0 0 0 0 0 Lg E B E B E B O D D D D D D D D D D D D D D D D D D	0 0 0 0 0 0 0 0 0 0 0 0 0 0 0 0 0 0 0
Date Sept 10 Sept 17 Sept 24 Oct 1 Oct 8 Oct 15 Oct 29 Nov 2 Nov 12 Nov 19 Nov 26 Dec 3 Dec 11 Dec 17 Dec 24 Dec 31 W18 2023 Totals Date	0 0 0 0 0	Opp NO LAC CLE CIN IND BAL ATL PIT TB JAX CAR IND MIA HOU SEA HOU JAX	0 / 0 DERRIGH  GP/GS S S O 0 0 0 0 0 0 0 0 0 0 0 CHRIS	0 HENR No 2 3 0 0 0 0 0 0 0 0 0 0 0 0 0 0 0 0 0 0	0 Y (RB) R Yds 56 15 0 0 0 0 0 0 0 0 0 0 0 0 0 0 0 0 0 0	- ECEIVIN Avg 28.0 5.0	0 0 0 46 9 0 0 0 0 0 0 0 0 0 0 0 0 0 0 0 0 0 0	TD 0 0 0 0 0 0 0 0 0 0 0 0 0 0 0 0 0 0 0	W18 2023 Totals  Date Sept 10 Sept 17 Sept 24 Oct 1 Oct 8 Oct 15 Oct 29 Nov 2 Nov 12 Nov 19 Nov 26 Dec 3 Dec 11 Dec 17 Dec 24 Dec 31 W18 2023 Totals  Date	@ @ @ @	Opp NO LAC CLE CIN IND BAL ATL PIT TB JAX CAR IND MIA HOU SEA HOU JAX	0 / 0 DEANDRE  GP/GS S S S 0 0 0 0 0 0 0 0 0 0 0 CHIG OK	0 HOPKI No 7 4 3 0 0 0 0 0 0 0 0 0 0 0 0 0 0 0 0 0 0	0 0 0 NS (WF R Yds 65 40 48 0 0 0 0 0 0 0 0 0 0 0 0 0 0 0 0 0	ECEIVIN Avg 9.3 10.0 16.0	0 G Lg 16 14 26 0 0 0 0 0 0 0 0 0 0 0 0 0	0 0 0 0 0 0 0 0 0 0 0 0 0 0 0 0 0 0 0
Date Sept 10 Sept 17 Sept 24 Oct 1 Oct 8 Oct 15 Oct 29 Nov 2 Nov 12 Nov 19 Nov 26 Dec 3 Dec 11 Dec 17 Dec 24 Dec 31 W18  2023 Totals  Date Sept 10 Sept 17	0 0 0 0 0 0 0 0 0 0 0 0 0 0 0 0 0 0 0 0	Opp NO LAC CIR TB JAX CAR HOU SEA HOU JAX Opp NO LAC	0 / 0 DERRIGE  GP/GS S S S 0 0 0 0 0 0 0 0 0 0 0 0 0 CHRIST  GP/GS	0 HENR No 2 3 0 0 0 0 0 0 0 0 0 0 0 0 0 0 5 WOORE	0 AY (RB)  8 Y (ds)  56  15  0  0  0  0  0  0  0  0  0  0  0  71  E (WR)  R  Yds  0  49	28.0 5.0	0 0 0 0 0 0 0 0 0 0 0 0 0 0 0 0 0 0 0	TD 0 0 0 0 0 0 0 0 0 0 0 0 0 0 0 0 0 0 0	W18 2023 Totals  Date Sept 10 Sept 17 Sept 24 Oct 1 Oct 8 Oct 15 Oct 29 Nov 2 Nov 12 Nov 19 Nov 26 Dec 3 Dec 11 Dec 17 Dec 24 Dec 31 W18 2023 Totals  Date Sept 10 Sept 17	0 0 0 0 0 0 0 0 0 0 0 0 0 0 0 0 0 0 0 0	Opp NO LAC CLE CIN IND BAL ATL TB JAX CAR HOU SEA HOU JAX Opp NO LAC	0 / 0 DEANDRE  GP/GS S S S 0 0 0 0 0 0 0 0 0 0 0 CHIGOK GP/GS S CHIGOK S S	No 7 4 3 0 0 0 0 0 0 0 0 0 0 0 0 0 0 0 0 0 0	0 0 0 NS (WF R Yds 65 40 48 0 0 0 0 0 0 0 0 0 0 0 0 0 0 0 0 0	ECEIVIN Avg 9.3 10.0 16.0	0  G Lg 16 14 26 0 0 0 0 0 0 0 0 0 0 0 0 0 0 0 Lg 6 Lg 6	0 0 0 0 0 0 0 0 0 0 0 0 0 0 0 0 0 0 0
Date Sept 10 Sept 17 Sept 24 Oct 1 Oct 8 Oct 15 Oct 29 Nov 2 Nov 12 Nov 19 Nov 26 Dec 3 Dec 11 Dec 17 Dec 24 Dec 31 W18  2023 Totals  Date Sept 10 Sept 17 Sept 24 Oct 1 Oct 8	0 0 0 0 0 0 0 0 0 0 0 0 0 0 0 0 0 0 0 0	Opp NO LAC CLE CIN IND BAL ATL PIT TB JAX CAR IND MIA HOU SEA HOU JAX  Opp NO LAC CLE CIN IND NO LAC CLE CIN IND IND	0 / 0 DERRICK  GP/GS S S S 0 0 0 0 0 0 0 0 0 0 0 CHRIST  GP/GS  P P 0 0 0 0	0 HENR No 2 3 0 0 0 0 0 0 0 0 0 0 0 0 0 0 5 WOORE	0 PY (RB) R Yds 56 15 0 0 0 0 0 0 0 0 0 0 0 0 0 71 E (WR) R Yds 0 49 41 0 0	- ECEIVIN Avg 28.0 5.0	0 0 0 0 0 0 0 0 0 0 0 0 0 0 0 0 0 0 0	TD 0 0 0 0 0 0 0 0 0 0 0 0 0 0 0 0 0 0 0	W18 2023 Totals  Date Sept 10 Sept 17 Sept 24 Oct 1 Oct 8 Oct 15 Oct 29 Nov 2 Nov 12 Nov 19 Nov 26 Dec 3 Dec 11 Dec 17 Dec 24 Dec 31 W18 2023 Totals  Date Sept 10 Sept 17 Sept 24 Oct 1 Oct 8	0 0 0 0 0 0 0 0 0 0 0 0 0 0 0 0 0 0 0 0	Opp NO LAC CLE CIN IND BAL ATL PIT JAX CAR IND MIA HOU JAX  Opp NO LAC CLE CLE CLE CLE CIN IND	0 / 0 DEANDRE  GP/GS S S S 0 0 0 0 0 0 0 0 0 0 0 0 0 CHIG OK  GP/GS S S S O O O O O O O O O O O O O O O O	0 HOPKI No 7 4 3 0 0 0 0 0 0 0 0 0 0 0 0 0 0 0 0 0 0	0 0 0 NS (WF R Yds 65 40 48 0 0 0 0 0 0 0 0 0 0 0 0 0 0 0 0 0	- CONTROL CONT	0  G  Lg  16  14  26  0  0  0  0  0  0  0  0  0  0  26  G  Lg  0  0  0  0  0  0  0  0  0  0  0  0  0	0 0 0 0 0 0 0 0 0 0 0 0 0 0 0 0 0 0 0
Date Sept 10 Sept 17 Sept 24 Oct 1 Oct 8 Oct 15 Oct 29 Nov 2 Nov 12 Nov 19 Nov 26 Dec 3 Dec 11 Dec 17 Dec 24 Dec 31 W18  Date Sept 10 Sept 17 Sept 24 Oct 1 Oct 8 Oct 15 Oct 29 Nov 19 Nov 26 Oct 3 Oct 17 Oct 17 Oct 20 Oct 15 Oct 15		Opp NO LAC CLE CIN IND BAL ATL TB JAX HOU SEA HOU JAX Opp NO LAC CLE CIN IND BAL	0 / 0 DERRIGH  GP/GS S S S 0 0 0 0 0 0 0 0 0 0 0 0 This is a second of the second of t	0 HENR  No 2 3 0 0 0 0 0 0 0 0 0 0 0 0 0 0 0 1 2 0 1 2 0 0 0 0	0	28.0 5.0	0 0 0 0 0 0 0 0 0 0 0 0 0 0 0 0 0 0 0	TD 0 0 0 0 0 0 0 0 0 0 0 0 0 0 0 0 0 0 0	W18 2023 Totals  Date Sept 10 Sept 17 Sept 24 Oct 1 Oct 8 Oct 15 Oct 29 Nov 2 Nov 12 Nov 12 Nov 19 Nov 26 Dec 3 Dec 11 Dec 17 Dec 24 Dec 31 W18 2023 Totals  Date Sept 10 Sept 17 Sept 24 Oct 1 Oct 8 Oct 15 Oct 8 Oct 15		Opp NO LAC CLE CIN IND BAL ATL TB JAX CAR HOU JAX Opp NO LAC CLE CIN IND BAL HOU JAX	0 / 0 DEANDRE  GP/GS  S S S O O O O O O O O O O O O O O O	No   7   4   3   0   0   0   0   0   0   0   0   0	0 0 0 NS (WF R Yds 65 40 0 0 0 0 0 0 0 0 0 0 0 0 0 0 0 0 0 0	ECEIVIN Avg 9.3 10.0 16.0	0  G Lg 16 14 26 0 0 0 0 0 0 0 0 0 0 0 0 0 0 0 0 0 0	0 0 0 0 0 0 0 0 0 0 0 0 0 0 0 0 0 0 0
Date		Opp NO LAC CIN IND BAL ATL TB JAX CAR HOU JAX Opp NO LAC CLE CIN IND BAL ATL TB JAX CAR IND IND BAL ATL ATL ATL	0 / 0 DERRICH  GP/GS S S S 0 0 0 0 0 0 0 0 0 0 0 0 0 0 0 0	No   2   3   0   0   0   0   0   0   0   0   0	0 AY (RB) R R S S S S S S S S S S S S S S S S S	28.0 5.0	0 0 0 0 0 0 0 0 0 0 0 0 0 0 0 0 0 0 0	TD 0 0 0 0 0 0 0 0 0 0 0 0 0 0 0 0 0 0 0	W18 2023 Totals  Date Sept 10 Sept 17 Sept 24 Oct 1 Oct 8 Oct 15 Oct 29 Nov 12 Nov 19 Nov 26 Dec 3 Dec 11 Dec 17 Dec 24 Dec 31 W18 2023 Totals  Date Sept 10 Sept 17 Sept 24 Oct 1 Oct 8 Oct 15 Oct 29		Opp NO LAC CLE CIN IND BAL ATL PIT JAX CAR IND HOU JAX Opp NO LAC CLE CIN IND BAL ATL TIT JAX CAR IND	0 / 0 DEANDRE  GP/GS S S S 0 0 0 0 0 0 0 0 0 0 0 0 0 0 CHIG OK  GP/GS S S S 0 0 0 0 0 0 0 0 0 0 0 0 0 0 0 0	0 HOPKI No 7 4 3 0 0 0 0 0 0 0 0 0 0 0 0 0 0 0 0 0 0	0 0 0 NS (WF R Yds 65 40 0 0 0 0 0 0 0 0 0 0 0 0 0 0 0 0 0 0	10.9  ECEIVIN Avg 9.3 10.0 16.0 10.9  ECEIVIN Avg - 8.8 2.3	0  G Lg 16 14 26 0 0 0 0 0 0 0 0 0 0 0 0 0 0 0 0 0 0	0 0 0 0 0 0 0 0 0 0 0 0 0 0 0 0 0 0 0
Date Sept 10 Sept 17 Sept 24 Oct 1 Oct 8 Oct 15 Oct 29 Nov 12 Nov 19 Nov 26 Dec 3 Dec 11 Dec 17 Dec 24 Dec 31 W18 2023 Totals  Date Sept 10 Sept 17 Sept 24 Oct 1 Oct 8 Oct 29 Nov 2		JAX  Opp NO LAC CLE CIN IND BAL ATL TTB JAX CAR IND SEA HOU JAX  Opp NO LAC CLE CIN IND BAL ATL PIT	0 / 0 DERRICH  GP/GS S S S 0 0 0 0 0 0 0 0 0 0 0 0 THE RES S S S O O O O O O O O O O O O O O O O	No   2   3   0   0   0   0   0   0   0   0   0	0 AY (RB) R R Y ds 56 15 0 0 0 0 0 0 0 0 0 0 0 0 71 E (WR) R Yds 0 49 41 0 0 0 0 0 0 0 0 0 0 0 0 0 0 0 0 0 0	- ECEIVIN Avg 28.0 5.0	0 0 0 0 0 0 0 0 0 0 0 0 0 0 0 0 0 0 0	TD 0 0 0 0 0 0 0 0 0 0 0 0 0 0 0 0 0 0 0	W18 2023 Totals  Date Sept 10 Sept 17 Sept 24 Oct 1 Oct 8 Oct 15 Oct 29 Nov 12 Nov 19 Nov 26 Dec 3 Dec 11 Dec 17 Dec 24 Dec 31 W18 2023 Totals  Date Sept 10 Sept 17 Sept 24 Oct 1 Oct 8 Oct 15 Oct 29 Nov 2		Opp NO LAC CLE CIN IND BAL ATL PIT B JAX CAR IND MIA HOU SEA HOU JAX  Opp NO CLE CIN IND BAL ATL PIT	0 / 0 DEANDRE  GP/GS S S S 0 0 0 0 0 0 0 0 0 0 0 0 0 0 0 0	0 HOPKI No 7 4 3 0 0 0 0 0 0 0 0 0 0 0 0 0 0 0 0 0 0	0 0 0 NS (WF R Yds 65 40 0 0 0 0 0 0 0 0 0 0 0 0 0 0 0 0 0 0	ECEIVIN Avg 9.3 10.0 16.0	0  G Lg 16 14 26 0 0 0 0 0 0 0 0 0 0 0 0 0 0 0 0 0 0	0 0 0 0 0 0 0 0 0 0 0 0 0 0 0 0 0 0 0
Date		Opp NO LAC CLE CIN IND BAL ATL PIT B JAX CAR IND MIA HOU JAX Opp NO LAC CLE CIN IND BAL ATL TB	0 / 0 DERRICH  GP/GS S S S 0 0 0 0 0 0 0 0 0 0 0 0 THRIS  GP/GS  P P P 0 0 0 0 0 0 0 0 0 0 0 0 0 0 0 0	No   2   3   0   0   0   0   0   0   0   0   0	0 Y (RB) R Y ds 56 15 0 0 0 0 0 0 0 0 0 0 0 0 0 0 0 0 0 0	28.0 5.0	0 0 0 0 0 0 0 0 0 0 0 0 0 0 0 0 0 0 0	TD 0 0 0 0 0 0 0 0 0 0 0 0 0 0 0 0 0 0 0	W18 2023 Totals  Date  Sept 10 Sept 17 Sept 24 Oct 1 Oct 8 Oct 29 Nov 2 Nov 12 Nov 19 Nov 26 Dec 3 Dec 11 Dec 17 Dec 24 Dec 31 W18 2023 Totals  Date Sept 10 Sept 17 Sept 24 Oct 1 Oct 8 Oct 15 Oct 29 Nov 2 Nov 12 Nov 19 Nov 26 Nov 2 Nov 12 Nov 19 Nov 26 Nov 2 Nov 10 Nov 20 Nov 2 Nov 10 Nov 2 Nov 10 Nov 2 Nov 10 Nov 2 Nov 12		Opp NO LAC CLE CIN BAL ATL PIT B JAX CAR IND MIA HOU JAX Opp NO LAC CLE CIN IND BAL ATL TB	0 / 0 DEANDRE  GP/GS S S S 0 0 0 0 0 0 0 0 0 0 0 0 0 0 CHIG OK  GP/GS S S S 0 0 0 0 0 0 0 0 0 0 0 0 0 0 0 0	No   7   4   3   0   0   0   0   0   0   0   0   0	0 0 0 NS (WF R Yds 65 40 0 0 0 0 0 0 0 0 0 0 0 0 0 0 0 0 0 0	10.9  ECEIVIN Avg 9.3 10.0 16.0 10.9  ECEIVIN Avg - 8.8 2.3	0  G  Lg  16  14  26  0  0  0  0  0  0  0  0  0  0  0  0  0	0 0 0 0 0 0 0 0 0 0 0 0 0 0 0 0 0 0 0
Date Sept 10 Sept 17 Sept 24 Oct 1 Oct 8 Oct 15 Oct 29 Nov 12 Nov 19 Nov 26 Dec 3 Dec 11 Dec 17 Dec 24 Dec 31 W18 2023 Totals  Date Sept 10 Sept 17 Sept 24 Oct 1 Oct 8 Oct 29 Nov 2		JAX  Opp NO LAC CLE CIN IND BAL ATL TTB JAX CAR IND SEA HOU JAX  Opp NO LAC CLE CIN IND BAL ATL PIT	0 / 0 DERRICH  GP/GS S S S 0 0 0 0 0 0 0 0 0 0 0 0 THE RES S S S O O O O O O O O O O O O O O O O	No   2   3   0   0   0   0   0   0   0   0   0	0 AY (RB) R R Y ds 56 15 0 0 0 0 0 0 0 0 0 0 0 0 71 E (WR) R Yds 0 49 41 0 0 0 0 0 0 0 0 0 0 0 0 0 0 0 0 0 0	- ECEIVIN Avg 28.0 5.0	0 0 0 0 0 0 0 0 0 0 0 0 0 0 0 0 0 0 0	TD 0 0 0 0 0 0 0 0 0 0 0 0 0 0 0 0 0 0 0	W18 2023 Totals  Date Sept 10 Sept 17 Sept 24 Oct 1 Oct 8 Oct 15 Oct 29 Nov 12 Nov 19 Nov 26 Dec 3 Dec 11 Dec 17 Dec 24 Dec 31 W18 2023 Totals  Date Sept 10 Sept 17 Sept 24 Oct 1 Oct 8 Oct 15 Oct 29 Nov 2		Opp NO LAC CLE CIN IND BAL ATL PIT B JAX CAR IND MIA HOU SEA HOU JAX  Opp NO CLE CIN IND BAL ATL PIT	0 / 0 DEANDRE  GP/GS S S S 0 0 0 0 0 0 0 0 0 0 0 0 0 0 0 0	0 HOPKI No 7 4 3 0 0 0 0 0 0 0 0 0 0 0 0 0 0 0 0 0 0	0 0 0 NS (WF R Yds 65 40 0 0 0 0 0 0 0 0 0 0 0 0 0 0 0 0 0 0	ECEIVIN Avg 9.3 10.0 16.0	0  G Lg 16 14 26 0 0 0 0 0 0 0 0 0 0 0 0 0 0 0 0 0 0	0 0 0 0 0 0 0 0 0 0 0 0 0 0 0 0 0 0 0
Date Sept 10 Sept 17 Sept 24 Oct 1 Oct 8 Oct 15 Oct 29 Nov 2 Nov 12 Nov 19 Nov 26 Dec 3 Dec 11 Dec 17 Dec 24 Dec 31 W18  2023 Totals  Date Sept 10 Sept 17 Sept 24 Oct 1 Oct 8 Oct 15 Oct 29 Nov 2 Nov 12 Nov 19		JAX  Opp NO LAC CLE CIN IND BAL ATL PIT TB JAX HOU SEA HOU JAX  Opp NO LAC CLE CIN IND BAL ATL PIT BAL ATL	0 / 0 DERRICK  GP/GS S S S 0 0 0 0 0 0 0 0 0 0 0 0 0 CHRIST  GP/GS  P P 0 0 0 0 0 0 0 0 0 0 0 0 0 0 0 0 0	0 HENR No 2 3 0 0 0 0 0 0 0 0 0 0 0 0 0 0 0 1 1 2 0 0 0 0	0	- ECEIVIN Avg 28.0 5.0	0	TD 0 0 0 0 0 0 0 0 0 0 0 0 0 0 0 0 0 0 0	W18 2023 Totals  Date Sept 10 Sept 17 Sept 24 Oct 1 Oct 8 Oct 15 Oct 29 Nov 2 Nov 12 Nov 19 Nov 26 Dec 3 Dec 11 Dec 17 Dec 24 Dec 31 W18 2023 Totals  Date Sept 10 Sept 17 Sept 24 Oct 15 Oct 29 Nov 21 Nov 19 Nov 26 Nov 26 Nov 26 Nov 27 Nov 19 Nov 27 Nov 19 Nov 28 Nov 28 Nov 28 Nov 20 Nov 10 Nov 10 Nov 10 Nov 10		Opp NO LAC CLE CIN BAL ATL PIT JAX CAR IND MIA HOU JAX  Opp NO LAC CLE CLE CLE CLE TIB JAX ATL JAX ATL JAX ATL ATL JAX ATL	0 / 0 DEANDRE  GP/GS S S S O O O O O O O O O O O O O O O O	No   7   4   3   0   0   0   0   0   0   0   0   14   3   0   0   0   0   0   0   0   0   0	0 0 0 0 NS (WF R Yds 65 40 0 0 0 0 0 0 0 0 0 0 0 0 0 0 0 0 0 0	ECEIVIN Avg 9.3 10.0 16.0	0  G Lg 16 14 26 0 0 0 0 0 0 0 0 0 0 0 0 0 0 0 0 0 0	0 0 0 0 0 0 0 0 0 0 0 0 0 0 0 0 0 0 0
Date Sept 10 Sept 17 Sept 24 Oct 1 Oct 8 Oct 15 Oct 29 Nov 12 Nov 19 Nov 26 Dec 3 Dec 11 Dec 17 Dec 24 Dec 31 W18  2023 Totals  Date Sept 10 Sept 17 Sept 24 Oct 1 Oct 8 Oct 15 Oct 29 Nov 2 Nov 12 Nov 19 Nov 26 Dec 31 Dec 11 Dec 17 Dec 24 Dec 31 W18  Date Sept 10 Sept 10 Sept 17 Sept 24 Oct 1 Oct 8 Oct 15 Oct 29 Nov 2 Nov 12 Nov 19 Nov 26		Opp NO LAC CLE CIN IND BAL ATL TB JAX CAR HOU JAX  Opp NO LAC CLE CIN IND BAL ATL PIT IND BAL ATL PIT IND BAL ATL ATL PIT JAX CAR	0 / 0 DERRICH  GP / GS S S S 0 0 0 0 0 0 0 0 0 0 0 0 0 0 0 0	No   2   3   0   0   0   0   0   0   0   0   0	0 ay (RB) R R S S S S S S S S S S S S S S S S S S	- ECEIVIN Avg 28.0 5.0	0	TD 0 0 0 0 0 0 0 0 0 0 0 0 0 0 0 0 0 0 0	W18 2023 Totals  Date Sept 10 Sept 17 Sept 24 Oct 1 Oct 8 Oct 15 Oct 29 Nov 2 Nov 12 Nov 19 Nov 26 Dec 3 Dec 11 Dec 17 Dec 24 Dec 31 W18 2023 Totals  Date Sept 10 Sept 17 Sept 24 Oct 1 Oct 8 Oct 15 Oct 29 Nov 2 Nov 19 Nov 26 Dec 31 Dec 11 Dec 17 Dec 24 Dec 31 Dec 11 Dec 17 Dec 24 Dec 31 Dec 11 Dec 17 Dec 24 Dec 31 D		Opp NO LAC CLE IND BAL ATL PIT TB JAX CAR IND MIA HOU JAX  Opp NO LAC CLE CIN IND BAL ATL PIT TB JAX CAR IND BAL ATL PIT TB JAX CAR IND MIA	0 / 0 DEANDRE  GP/GS S S S 0 0 0 0 0 0 0 0 0 0 0 0 0 0 0 0	No   7   4   3   0   0   0   0   0   0   0   0   0	0 0 0 NS (WF R Yds 65 40 0 0 0 0 0 0 0 0 0 0 0 0 0 0 0 0 0 0	ECEIVIN Avg 9.3 10.0 16.0	0  G Lg 16 14 26 0 0 0 0 0 0 0 0 0 0 0 0 0 26  G Lg 0 0 0 0 0 0 0 0 0 0 0 0 0 0 0 0 0 0	0 0 0 0 0 0 0 0 0 0 0 0 0 0 0 0 0 0 0
Date Sept 10 Sept 17 Sept 24 Oct 1 Oct 8 Oct 15 Oct 29 Nov 2 Nov 12 Nov 19 Nov 26 Dec 3 Dec 11 Dec 17 Dec 24 Dec 31 W18  Date Sept 10 Sept 17 Sept 24 Oct 1 Oct 8 Oct 15 Oct 29 Nov 2 Nov 20 Dec 11 Dec 17 Dec 24 Dec 31 Dec 17 Dec 24 Dec 31 W18 Date Sept 10 Sept 17 Sept 24 Oct 1 Oct 8 Oct 15 Oct 29 Nov 2 Nov 12 Nov 19 Nov 26 Dec 3 Dec 11 Dec 17		Opp NO LAC CLE CIN IND BAL ATL PIT TB JAX CAR IND MIA HOU SEA NO LAC CLE CIN IND BAL ATL PIT TB JAX CAR IND HOU LAC CLE CIN IND BAL ATL ATL HOU	0 / 0 DERRICH  GP/GS S S S 0 0 0 0 0 0 0 0 0 0 0 0 0 0 0 0	No   2   3   0   0   0   0   0   0   0   0   0	0 Y (RB) R Yds 56 15 0 0 0 0 0 0 0 0 0 0 0 0 0 0 0 0 0 0	- ECEIVIN Avg 28.0 5.0	0	TD 0 0 0 0 0 0 0 0 0 0 0 0 0 0 0 0 0 0 0	W18 2023 Totals  Date Sept 10 Sept 17 Sept 24 Oct 1 Oct 8 Oct 15 Oct 29 Nov 2 Nov 12 Nov 19 Nov 26 Dec 3 Dec 11 Dec 17 Dec 24 Dec 31 W18 2023 Totals  Date Sept 10 Sept 17 Sept 24 Oct 1 Oct 8 Oct 15 Oct 29 Nov 2 Nov 12 Nov 19 Date Dec 31 W18 Date Date Sept 10 Sept 17 Sept 24 Oct 1 Oct 8 Oct 15 Oct 29 Nov 2 Nov 12 Nov 19 Nov 26 Dec 3 Dec 11 Dec 3 Dec 11 Dec 3 Dec 11 Dec 17		Opp NO LAC CLE CIN IND BAL ATL PIT TB JAX CAR IND MIA HOU SEA HOU JAX  Opp IND BAL ATL TB JAX CAR IND ATL TB JAX CAR HOU JAX  OPP IT TB JAX ATL TB HOU	0 / 0 DEANDRE  GP/GS S S S O O O O O O O O O O O O O O O O	No   7   4   3   0   0   0   0   0   0   0   0   0	0 0 0 0 0 15 48 0 0 0 0 0 0 0 0 0 0 0 0 0 0 0 0 0 0	Color   Colo	0  G  Lg  16  14  26  0  0  0  0  0  0  0  0  0  26  G  Lg  0  0  0  0  0  0  0  0  0  0  0  0  0	TD 0 0 0 0 0 0 0 0 0 0 0 0 0 0 0 0 0 0 0
2023 Totals  Date Sept 10 Sept 17 Sept 24 Oct 1 Oct 8 Oct 15 Oct 29 Nov 2 Nov 12 Nov 19 Nov 26 Dec 3 Dec 11 Dec 17 Dec 24 Dec 31 W118  2023 Totals  Date Sept 10 Sept 17 Sept 24 Oct 1 Oct 8 Oct 15 Oct 29 Nov 2 Nov 12 Nov 19 Nov 26 Dec 3 Dec 11 Dec 17 Dec 24 Dec 31 Dec 11 Dec 17 Dec 24 Dec 3 Dec 11 Dec 17 Dec 24		Opp NO LAC CAR HOU JAX  Opp NO LAC CAR HIND MIA HOU SEA HOU JAX  Opp NO LAC CLE CIN IND BAL ATL PIT TB JAX CAR IND MIA HOU SEA ATL PIT TB JAX CAR IND SEA	0 / 0 DERRICH  GP / GS S S S 0 0 0 0 0 0 0 0 0 0 0 0 0 0 0 0	No   2   3   0   0   0   0   0   0   0   0   0	0 AY (RB) R R R S S S S S S S S S S S S S S S S S	28.0 5.0	0	TD 0 0 0 0 0 0 0 0 0 0 0 0 0 0 0 0 0 0 0	W18 2023 Totals  Date Sept 10 Sept 17 Sept 24 Oct 1 Oct 8 Oct 15 Oct 29 Nov 12 Nov 19 Nov 26 Dec 3 Dec 11 Dec 17 Dec 24 Det 31 W18  2023 Totals  Date Sept 10 Sept 17 Sept 24 Oct 1 Oct 8 Oct 15 Oct 29 Nov 19 Nov 26 Dec 3 Dec 11 Dec 17 Dec 24 Dec 31 Dec 10 Sept 17 Sept 24 Oct 1 Oct 8 Oct 15 Oct 29 Nov 12 Nov 19 Nov 26 Dec 3 Dec 11 Dec 17 Dec 24		Opp NO LAC CLE CIN IND BAL ATL PIT JAX CAR IND MIA HOU SEA ATL PIT JAX CAR IND BAL ATL PIT JAX CAR IND SEA	0 / 0 DEANDRE  GP/GS S S S 0 0 0 0 0 0 0 0 0 0 0 0 0 0 0 0	No   7   4   3   0   0   0   0   0   0   0   0   0	0 0 0 NS (WF R Yds 65 40 0 0 0 0 0 0 0 0 0 0 0 0 0 0 0 0 0 0	ECEIVIN Avg 9.3 10.0 16.0	0  G Lg 16 14 26 0 0 0 0 0 0 0 0 0 0 0 0 0 0 0 0 0 0	0 0 0 0 0 0 0 0 0 0 0 0 0 0 0 0 0 0 0
Date		Opp NO LAC CIN IND BAL ATL TB JAX CAR HOU JAX Opp NO LAC CLE CIN IND BAL HOU SEA HOU JAX OPP TT TB JAX CAR HOU	0 / 0 DERRICH  GP / GS S S S 0 0 0 0 0 0 0 0 0 0 0 0 0 0 0 0	No   2   3   0   0   0   0   0   0   0   0   0	0 AY (RB) R R S S S S S S S S S S S S S S S S S	- ECEIVIN Avg 28.0 5.0	0	TD 0 0 0 0 0 0 0 0 0 0 0 0 0 0 0 0 0 0 0	W18 2023 Totals  Date Sept 10 Sept 17 Sept 24 Oct 1 Oct 8 Oct 15 Oct 29 Nov 12 Nov 19 Nov 26 Dec 3 Dec 11 Dec 17 Dec 24 Dec 31 W18  2023 Totals  Date Sept 10 Sept 17 Sept 24 Oct 1 Oct 8 Oct 15 Oct 29 Nov 12 Nov 19 Nov 26 Dec 3 Dec 11 Dec 17 Dec 24 Dec 31 Dec 11 Dec 17 Dec 24 Dec 3		Opp NO LAC CLE CIN IND BAL ATL PIT JAX CAR IND HOU JAX OPP NO LAC CLE CIN IND BAL ATL HOU JAX OPP IND LAC CAR IND HOU JAX OPP IND HOU JAX OPP IND HOU JAX OPP IND HOU	0 / 0 DEANDRE  GP/GS S S S 0 0 0 0 0 0 0 0 0 0 0 0 0 0 0 0	No   7   4   3   0   0   0   0   0   0   0   0   0	0 0 0 NS (WF R Yds 65 40 0 0 0 0 0 0 0 0 0 0 0 0 0 0 0 0 0 0	10.9  ECEIVIN Avg 9.3 10.0 16.0	0  G Lg 16 14 26 0 0 0 0 0 0 0 0 0 0 0 0 0 0 0 0 0 0	TD 0 0 0 0 0 0 0 0 0 0 0 0 0 0 0 0 0 0 0
2023 Totals  Date Sept 10 Sept 17 Sept 24 Oct 1 Oct 8 Oct 15 Oct 29 Nov 2 Nov 12 Nov 19 Nov 26 Dec 3 Dec 11 Dec 17 Dec 24 Dec 31 W118  2023 Totals  Date Sept 10 Sept 17 Sept 24 Oct 1 Oct 8 Oct 15 Oct 29 Nov 2 Nov 12 Nov 19 Nov 26 Dec 3 Dec 11 Dec 17 Dec 24 Dec 31 Dec 11 Dec 17 Dec 24 Dec 3 Dec 11 Dec 17 Dec 24		Opp NO LAC CAR HOU JAX  Opp NO LAC CAR HIND MIA HOU SEA HOU JAX  Opp NO LAC CLE CIN IND BAL ATL PIT TB JAX CAR IND MIA HOU SEA ATL PIT TB JAX CAR IND SEA	0 / 0 DERRICH  GP / GS S S S 0 0 0 0 0 0 0 0 0 0 0 0 0 0 0 0	No   2   3   0   0   0   0   0   0   0   0   0	0 AY (RB) R R R S S S S S S S S S S S S S S S S S	28.0 5.0	0	TD 0 0 0 0 0 0 0 0 0 0 0 0 0 0 0 0 0 0 0	W18 2023 Totals  Date Sept 10 Sept 17 Sept 24 Oct 1 Oct 8 Oct 15 Oct 29 Nov 12 Nov 19 Nov 26 Dec 3 Dec 11 Dec 17 Dec 24 Det 31 W18  2023 Totals  Date Sept 10 Sept 17 Sept 24 Oct 1 Oct 8 Oct 15 Oct 29 Nov 19 Nov 26 Dec 3 Dec 11 Dec 17 Dec 24 Dec 31 Dec 10 Sept 17 Sept 24 Oct 1 Oct 8 Oct 15 Oct 29 Nov 12 Nov 19 Nov 26 Dec 3 Dec 11 Dec 17 Dec 24		Opp NO LAC CLE CIN IND BAL ATL PIT JAX CAR IND MIA HOU SEA ATL PIT JAX CAR IND BAL ATL PIT JAX CAR IND SEA	0 / 0 DEANDRE  GP/GS S S S 0 0 0 0 0 0 0 0 0 0 0 0 0 0 0 0	No   7   4   3   0   0   0   0   0   0   0   0   0	0 0 0 NS (WF R Yds 65 40 0 0 0 0 0 0 0 0 0 0 0 0 0 0 0 0 0 0	ECEIVIN Avg 9.3 10.0 16.0	0  G Lg 16 14 26 0 0 0 0 0 0 0 0 0 0 0 0 0 0 0 0 0 0	0 0 0 0 0 0 0 0 0 0 0 0 0 0 0 0 0 0 0

			KYLE F	ни про	s /WD)				i			TREVON	WESC	O (TE)			
			KILLI	THEIR	<u> </u>	RECEIVII	VC.					TREVOR	WLGC	- \ /	ECEIVIN	C	
Date		Орр	GP/GS	No	Yds	Avg	Lg	TD	Date		Орр	GP/GS	No	Yds	Avg	Lg	TD
Sept 11	@		0	0	0		0	0	Sept 10	@	NO	S S	0	0	Avy	0	0
Sept 17	٠	LAC	0	0	0		0	0	Sept 17	<u>@</u>	LAC	р	0	0	-	0	0
Sept 17	@	CLE	0	0	0		0	0	Sept 17	@	CLE	S	0	0	-	0	0
Oct 1	<b>©</b>	CIN	0	0	0		0	0	Oct 1	<u>@</u>	CIN	0	0	0	-	0	0
Oct 8	@	IND	0	0	0	-	0	0	Oct 8	@	IND	0	0	0	-	0	0
Oct 15	<u>@</u>	BAL	0	0	0	-	0	0	Oct 15	<u>@</u>	BAL	0	0	0	-	0	0
Oct 29		ATL	0	0	0		0	0	Oct 13		ATL	0	0	0		0	0
Nov 2	@	PIT	0	0	0		0	0	Nov 2	@	PIT	0	0	0	-	0	0
Nov 12	@	TB	0	0	0		0	0	Nov 12	@	TB	0	0	0		0	0
Nov 12	@	JAX	0	0	0		0	0	Nov 12	@	JAX	0	0	0	-	0	0
Nov 19	w	CAR	0	0	0	-	0	0	Nov 26	w	CAR	0	0	0	-	0	0
Dec 3		IND	0	0	0	-	0	0	Dec 3		IND	0	0	0	-	0	0
Dec 3	@	MIA	0	0	0		0	0	Dec 3	@	MIA	0	0	0		0	0
Dec 17	w	HOU	0	0	0	-	0	0	Dec 17	w	HOU	0	0	0	-	0	0
Dec 17		SEA		0	0			-			SEA		-			0	0
	@		0	0	0	-	0	0	Dec 24	@		0	0	0	-		-
Dec 31	w	HOU	0	-	-	-	-	0	Dec 31	@	HOU	0	-	-	-	0	0
W18 2023 Totals		JAX	0 / 0	0 <b>0</b>	0		0	0	W18 2023 Totals		JAX	3 / 2	0	0	-	0	0
2023 Totals		NIC	K WESTBI	-	-		U	U	2023 Totals	•		JOSH \	-			U	-
		INIO	K WEGIE	took		RECEIVII	NG					UUUII		<u> </u>	ECEIVIN	G	
Date		Opp	GP/GS	No	Yds	Avg	Lg	TD	Date		Opp	GP/GS	No	Yds	Avg	Lg	TD
Sept 10	@	NO	р	4	58	14.5	24	0	Sept 10	@	NO	р	0	0	-	0	0
Sept 17		LAC	S	3	25	8.3	14	1	Sept 17		LAC	р	0	0	-	0	0
Sept 24	@	CLE	р	0	0	-	0	0	Sept 24	@	CLE	р	0	0	-	0	0
Oct 1		CIN	0	0	0	-	0	0	Oct 1		CIN	0	0	0	-	0	0
Oct 8	@	IND	0	0	0	-	0	0	Oct 8	@	IND	0	0	0	-	0	0
Oct 15		BAL	0	0	0	-	0	0	Oct 15		BAL	0	0	0	-	0	0
Oct 29		ATL	0	0	0	-	0	0	Oct 29		ATL	0	0	0	-	0	0
Nov 2	@	PIT	0	0	0	-	0	0	Nov 2	@	PIT	0	0	0	-	0	0
Nov 12	@	TB	0	0	0	-	0	0	Nov 12	@	TB	0	0	0	-	0	0
Nov 19	@	JAX	0	0	0	-	0	0	Nov 19	@	JAX	0	0	0	-	0	0
Nov 26		CAR	0	0	0	-	0	0	Nov 26		CAR	0	0	0	-	0	0
Dec 3		IND	0	0	0	-	0	0	Dec 3		IND	0	0	0	-	0	0
Dec 11	@	MIA	0	0	0	-	0	0	Dec 11	@	MIA	0	0	0	-	0	0
Dec 17		HOU	0	0	0	-	0	0	Dec 17		HOU	0	0	0	-	0	0
Dec 24		SEA	0	0	0	-	0	0	Dec 24		SEA	0	0	0	-	0	0
Dec 31	@	HOU	0	0	0	-	0	0	Dec 31	@	HOU	0	0	0	-	0	0
W18		JAX	0	0	0	-	0	0	W18		JAX	0	0	0	-	0	0
2023 Totals			3 / 1	7	83	11.9	24	1	2023 Totals	;		3 / 0	0	0	-	0	0

# 2023 TENNESSEE TITANS INDIVIDUAL GAME-BY-GAME PUNTING

					F	YAN S	TONEH	OUSE	(P)					
									PUNTING	i				
Date		Орр	GP/GS	No.	Yds	Avg	Ret	Yds	R Avg	TB	In	Lg	Blk	Net
Sept 10	@	NO	р	3	107	35.7	2	6	3.0	0	1	62	0	33.7
Sept 17		LAC	р	5	306	61.2	4	63	15.8	1	0	63	0	44.6
Sept 24	@	CLE	р	7	374	53.4	2	11	5.5	2	4	74	0	46.1
Oct 1		CIN	0	0	0	-	0	0	-	0	0	0	0	-
Oct 8	@	IND	0	0	0	-	0	0	-	0	0	0	0	-
Oct 15		BAL	0	0	0	-	0	0	-	0	0	0	0	-
Oct 29		ATL	0	0	0	-	0	0	-	0	0	0	0	-
Nov 2	@	PIT	0	0	0	-	0	0	-	0	0	0	0	-
Nov 12	@	TB	0	0	0	-	0	0	-	0	0	0	0	-
Nov 19	@	JAX	0	0	0	-	0	0	-	0	0	0	0	-
Nov 26		CAR	0	0	0	-	0	0	-	0	0	0	0	-
Dec 3		IND	0	0	0	-	0	0	-	0	0	0	0	-
Dec 11	@	MIA	0	0	0	-	0	0	-	0	0	0	0	-
Dec 17		HOU	0	0	0	-	0	0	-	0	0	0	0	-
Dec 24		SEA	0	0	0	-	0	0	-	0	0	0	0	-
Dec 31	@	HOU	0	0	0	-	0	0	-	0	0	0	0	-
W18		JAX	0	0	0	-	0	0	-	0	0	0	0	-
2023 Tota	als		3 / 0	15	787	52.5	8	80	10.0	3	5	74	0	43.1

Other Punters: (none)

# 2023 INDIVIDUAL GAME-BY-GAME PUNT AND KICKOFF RETURNS

					KEAR	IS JAC	KSON (	WR)						
							ETURNS				KICKO	OFF RET	URNS	
Date		Opp	GP/GS	No	FC	Yds	Avq	Lq	TD	No	Yds	Avg	Lg	TD
Sept 10	@	NO	р	4	0	37	9.3	14	0	0	0	-	0	0
Sept 17		LAC	p	2	3	11	5.5	11	0	0	0	-	0	0
Sept 24	@	CLE	0	0	0	0	-	0	0	0	0	-	0	0
Oct 1		CIN	0	0	0	0	-	0	0	0	0	-	0	0
Oct 8	@	IND	0	0	0	0	-	0	0	0	0	-	0	0
Oct 15		BAL	0	0	0	0	-	0	0	0	0	-	0	0
Oct 29		ATL	0	0	0	0	-	0	0	0	0	-	0	0
Nov 2	@	PIT	0	0	0	0	-	0	0	0	0	-	0	0
Nov 12	@	TB	0	0	0	0	-	0	0	0	0	-	0	0
Nov 19	@	JAX	0	0	0	0	-	0	0	0	0	-	0	0
Nov 26		CAR	0	0	0	0	-	0	0	0	0	-	0	0
Dec 3		IND	0	0	0	0	-	0	0	0	0	-	0	0
Dec 11	@	MIA	0	0	0	0	-	0	0	0	0	-	0	0
Dec 17		HOU	0	0	0	0	-	0	0	0	0	-	0	0
Dec 24		SEA	0	0	0	0	-	0	0	0	0	-	0	0
Dec 31	@	HOU	0	0	0	0	-	0	0	0	0	-	0	0
W18		JAX	0	6	3	48	8.0	14	0	0	0	-	0	0
2023 Totals			2 / 0	6	3	48	8.0	14	0	0	0	-	0	0
					TYJ	AE SPE	ARS (R	B)						
						PUNT R	ETURNS				KICK	OFF RET	URNS	
Date		Орр	GP / GS	No	FC	Yds	Avg	Lg	TD	No	Yds	Avg	Lg	TD
Sept 10	@	NO	р	0	0	0	-	0	0	0	0	-	0	0
Sept 17		LAC	р	0	0	0	-	0	0	0	0	-	0	0
Sept 24	@	CLE	р	0	0	0	-	0	0	1	21	21.0	21	0
Oct 1		CIN	0	0	0	0	-	0	0	0	0	-	0	0
Oct 8	@	IND	0	0	0	0	-	0	0	0	0	-	0	0
Oct 15		BAL	0	0	0	0	-	0	0	0	0	-	0	0
Oct 29		ATL	0	0	0	0	-	0	0	0	0	-	0	0
Nov 2	@	PIT	0	0	0	0	-	0	0	0	0	-	0	0
Nov 12	@	TB	0	0	0	0	-	0	0	0	0	-	0	0
Nov 19	@	JAX	0	0	0	0	-	0	0	0	0	-	0	0
Nov 26		CAR	0	0	0	0	-	0	0	0	0	-	0	0
Dec 3		IND	0	0	0	0	-	0	0	0	0	-	0	0
Dec 17		HOU	<u>0</u>	0	0	0	-	0	0	0	0	-	0	0
Dec 11	@	MIA	0	0	0	0	-	0	0	0	0	-	0	0
Dec 24		SEA	0	0	0	0	-	0	0	0	0	-	0	0
Dec 31	@	HOU	0	0	0	0	-	0	0	0	0	-	0	0
W18		JAX	0	0	0	0	-	0	0	1	21	21.0	21	0
2023 Totals			3 / 0	0	0	0		0	0	1	21	21.0	21	0

Other Returns M. Kinsey (1 punt return for 13 yards at Cleveland, 9/24)

							AZEE	Z AL-S	וא א שי	D /LB	١								
							AZEE	Z AL-S	HAAII	K (LR									
					CKLES							ERCEP					IBLES		
Date		Opp	GP / GS	Tot	Solo	Asst	Sk	Yds	QBP	TFL	No	Yds	Lg	TD	PD	FF	FR	Yds	SpT
Sept 10	@	NO	S	6	2	4	0.0	0.0	0	0	0	0	0	0	0	0	0	0	0
Sept 17	@	LAC	S	8	5	3	0.0	0.0	0	0	0	0	0	0	0	0	0	0	0
Sept 24	w	CLE	S	9	3	6	1.0	2.0	2	2	0	0	0	0	0	0	0	0	0
Oct 1	0	CIN	0	0	0	0	0.0	0.0	0	0	0	0	0	0	0	0	0	0	0
Oct 8	@	IND	0	0	0	0	0.0	0.0	0	0	0	0	0	0	0	0	0	0	0
Oct 15		BAL	0	0	0	0	0.0	0.0	0	0	0	0	0	0	0	0	0	0	0
Oct 29		ATL	0	0	0	0	0.0	0.0	0	0	0	0	0	0	0	0	0	0	0
Nov 2		PIT	0	0	0	0	0.0	0.0	0	0	0	0	0	0	0	0	0	0	0
Nov 12	@		0	0	0	0	0.0	0.0	0	0	0	0	0	0	0	0	0	0	0
Nov 19	@	JAX	0	0	0	0	0.0	0.0	0	0	0	0	0	0	0	0	0	0	0
Nov 26		CAR	0	0	0	0	0.0	0.0	0	0	0	0	0	0	0	0	0	0	0
Dec 3	_	IND	0	0	0	0	0.0	0.0	0	0	0	0	0	0	0	0	0	0	0
Dec 11	@		0	0	0	0	0.0	0.0	0	0	0	0	0	0	0	0	0	0	0
Dec 17		HOU	0	0	0	0	0.0	0.0	0	0	0	0	0	0	0	0	0	0	0
Dec 24		SEA	0	0	0	0	0.0	0.0	0	0	0	0	0	0	0	0	0	0	0
Dec 31	@	HOU	0	0	0	0	0.0	0.0	0	0	0	0	0	0	0	0	0	0	0
W18 2023 Total	_	JAX	0 3 / 3	0 <b>23</b>	0 <b>10</b>	0 <b>13</b>	0.0 <b>1.0</b>	0.0 <b>2.0</b>	0 <b>2</b>	0 <b>2</b>	0 <b>0</b>								
2023 Total	5		3 / 3	23	10	13		IICO A			U	U	U	U	U	U	U	U	U
				TΔ	CKLES		DLI	IICO A	UIKI	(DL)	INT	ERCEP	TIONS			FUN	/BLES		
Date		Орр	GP / GS	Tot	Solo	Asst	Sk	Yds	QBP	TFL	No	Yds	Lg	TD	PD	FF	FR	Yds	SpT
Sept 10	@		S	5	4	1	1.5	10.5	6	1	0	0	0	0	0	0	0	0	0
Sept 17		LAC	S	3	3	0	1.0	7.0	2	1	0	0	0	0	0	0	0	0	0
Sept 24	@	CLE	р	2	2	0	1.0	16.0	3	1	0	0	0	0	0	1	0	0	0
Oct 1		CIN	0	0	0	0	0.0	0.0	0	0	0	0	0	0	0	0	0	0	0
Oct 8	@	IND	0	0	0	0	0.0	0.0	0	0	0	0	0	0	0	0	0	0	0
Oct 15		BAL	0	0	0	0	0.0	0.0	0	0	0	0	0	0	0	0	0	0	0
Oct 29		ATL	0	0	0	0	0.0	0.0	0	0	0	0	0	0	0	0	0	0	0
Nov 2	@	PIT	0	0	0	0	0.0	0.0	0	0	0	0	0	0	0	0	0	0	0
Nov 12	@	TB	0	0	0	0	0.0	0.0	0	0	0	0	0	0	0	0	0	0	0
Nov 19	@		0	0	0	0	0.0	0.0	0	0	0	0	0	0	0	0	0	0	0
Nov 26		CAR	0	0	0	0	0.0	0.0	0	0	0	0	0	0	0	0	0	0	0
Dec 3	0	IND	0	0	0	0	0.0	0.0	0	0	0	0	0	0	0	0	0	0	0
Dec 11	@	MIA	0	0	0	0	0.0	0.0	0	0	0	0	0	0	0	0	0	0	0
Dec 17 Dec 24		HOU SEA	0	0	0	0	0.0	0.0	0	0	0	0	0	0	0	0	0	0	0
Dec 24 Dec 31	@		0	0	0	0	0.0	0.0	0	0	0	0	0	0	0	0	0	0	0
W18	w.	JAX	0	0	0	0	0.0	0.0	0	0	0	0	0	0	0	0	0	0	0
2023 Total	s	JAX	3 / 2	10	9	1	3.5	33.5	11	3	Ō	0	0	0	0	1	0	0	0
	_					•													_
							TF	RE AVE	RY (C	:B)									
				TAG	CKLES				, -	· '	INT	ERCEP	TIONS			FUN	/IBLES		
Date		Орр	GP / GS	Tot		Asst	Sk	Yds	QBP	TFL	No	Yds	Lg	TD	PD	FF	FR	Yds	SpT
Sept 10	@	NO	IA	0	0	0	0.0	0.0	0	0	0	0	0	0	0	0	0	0	0
Sept 17		LAC	p	8	7	1	0.0	0.0	0	1	0	0	0	0	1	0	0	0	0
Sept 24	@	CLE	р	0	0	0	0.0	0.0	0	0	0	0	0	0	0	0	0	0	0
Oct 1		CIN	0	0	0	0	0.0	0.0	0	0	0	0	0	0	0	0	0	0	0
Oct 8	@	IND	0	0	0	0	0.0	0.0	0	0	0	0	0	0	0	0	0	0	0
Oct 15	w.	BAL	0	0	0	0	0.0	0.0	0	0	0	0	0	0	0	0	0	0	0
Oct 19		ATL	0	0	0	0	0.0	0.0	0	0	0	0	0	0	0	0	0	0	0
Nov 2	@	PIT	0	0	0	0	0.0	0.0	0	0	0	0	0	0	0	0	0		0
Nov 12		TB	0	0	0	0	0.0	0.0	0	0	0	0	0	0	0	0	0	0	0
Nov 12		JAX	0	0	0	0	0.0	0.0	0	0	0	0	0	0	0	0	0	0	0
Nov 26	•	CAR	0	0	0	0	0.0	0.0	0	0	0	0	0	0	0	0	0	0	0

Nov 26

Dec 3

Dec 11

Dec 17

Dec 24

Dec 31

2023 Totals

W18

CAR

IND

HOU

SEA

JAX

@ HOU

@ MIA

0

0

0

0

0

0

0

0

0

0 0 0 0.0

0

0

0 0 0 0.0

0 0 0 0.0

0 0

0 0 0.0

0 0 0.0

0.0

0.0

0.0 0.0

0.0

0.0

0.0

0.0

0.0

0.0

0.0

0 0

0

0 0

0 0 0 0 0

0 0 0 0 0 0 0 0 0 0

0

0 0 0 0 0 0 0 0 0

0 0 0 0 0 0 0 0 0

0 0 0

0

0

0 0 0 0 0 0 0

0 0 0 0

0

0

0 0

0

0 0

0

0

0

0

0

0

0

0

0

							MI	KE BR	OWN	(S)									
				TA	CKLES						INT	ERCEP	TIONS			FUN	IBLES		
Date		Opp	GP / GS	Tot	Solo	Asst	Sk	Yds	QBP	TFL	No	Yds	Lg	TD	PD	FF	FR	Yds	SpT
Sept 10	@	NO	р	0	0	0	0.0	0.0	0	0	0	0	0	0	0	0	0	0	0
Sept 17		LAC	р	0	0	0	0.0	0.0	0	0	0	0	0	0	1	0	0	0	0
Sept 24	@	CLE	р	0	0	0	0	0.0	0	0	0	0	0	0	0	0	0	0	0
Oct 1		CIN	0	0	0	0	0.0	0.0	0	0	0	0	0	0	0	0	0	0	0
Oct 8	@	IND	0	0	0	0	0.0	0.0	0	0	0	0	0	0	0	0	0	0	0
Oct 15		BAL	0	0	0	0	0.0	0.0	0	0	0	0	0	0	0	0	0	0	0
Oct 29		ATL	0	0	0	0	0.0	0.0	0	0	0	0	0	0	0	0	0	0	0
Nov 2	@	PIT	0	0	0	0	0.0	0.0	0	0	0	0	0	0	0	0	0	0	0
Nov 12	@	TB	0	0	0	0	0.0	0.0	0	0	0	0	0	0	0	0	0	0	0
Nov 19	@	JAX	0	0	0	0	0.0	0.0	0	0	0	0	0	0	0	0	0	0	0
Nov 26		CAR	0	0	0	0	0.0	0.0	0	0	0	0	0	0	0	0	0	0	0
Dec 3		IND	0	0	0	0	0.0	0.0	0	0	0	0	0	0	0	0	0	0	0
Dec 11	@	MIA	0	0	0	0	0.0	0.0	0	0	0	0	0	0	0	0	0	0	0
Dec 17		HOU	0	0	0	0	0.0	0.0	0	0	0	0	0	0	0	0	0	0	0
Dec 24		SEA	0	0	0	0	0.0	0.0	0	0	0	0	0	0	0	0	0	0	0
Dec 31	@	HOU	0	0	0	0	0.0	0.0	0	0	0	0	0	0	0	0	0	0	0
W18		JAX	0	0	0	0	0.0	0.0	0	0	0	0	0	0	0	0	0	0	0
2023 Totals	3		3 / 0	0	0	0	0.0	0.0	0	0	0	0	0	0	1	0	0	0	0

							KE	VIN B	YARD	(S)									
				TA	CKLES						INTI	ERCEP	TIONS			FUN	/IBLES		
Date		Орр	GP / GS	Tot	Solo	Asst	Sk	Yds	QBP	TFL	No	Yds	Lg	TD	PD	FF	FR	Yds	SpT
Sept 10	@	NO	S	8	5	3	0.0	0.0	0	0	0	0	0	0	0	0	0	0	0
Sept 17		LAC	S	12	7	5	0.0	0.0	0	0	0	0	0	0	0	0	0	0	0
Sept 24	@	CLE	S	2	1	1	0.0	0.0	0	0	0	0	0	0	0	0	0	0	0
Oct 1		CIN	0	0	0	0	0.0	0.0	0	0	0	0	0	0	0	0	0	0	0
Oct 8	@	IND	0	0	0	0	0.0	0.0	0	0	0	0	0	0	0	0	0	0	0
Oct 15		BAL	0	0	0	0	0.0	0.0	0	0	0	0	0	0	0	0	0	0	0
Oct 29		ATL	0	0	0	0	0.0	0.0	0	0	0	0	0	0	0	0	0	0	0
Nov 2	@	PIT	0	0	0	0	0.0	0.0	0	0	0	0	0	0	0	0	0	0	0
Nov 12	@	TB	0	0	0	0	0.0	0.0	0	0	0	0	0	0	0	0	0	0	0
Nov 19	@	JAX	0	0	0	0	0.0	0.0	0	0	0	0	0	0	0	0	0	0	0
Nov 26		CAR	0	0	0	0	0.0	0.0	0	0	0	0	0	0	0	0	0	0	0
Dec 3		IND	0	0	0	0	0.0	0.0	0	0	0	0	0	0	0	0	0	0	0
Dec 11	@	MIA	0	0	0	0	0.0	0.0	0	0	0	0	0	0	0	0	0	0	0
Dec 17		HOU	0	0	0	0	0.0	0.0	0	0	0	0	0	0	0	0	0	0	0
Dec 24		SEA	0	0	0	0	0.0	0.0	0	0	0	0	0	0	0	0	0	0	0
Dec 31	@	HOU	0	0	0	0	0.0	0.0	0	0	0	0	0	0	0	0	0	0	0
W18		JAX	0	0	0	0	0.0	0.0	0	0	0	0	0	0	0	0	0	0	0
2023 Totals			3 / 3	22	13	9	0.0	0.0	0	0	0	0	0	0	0	0	0	0	0

						I	KRIST	TIAN F	ULTOI	N (CB	)								
				TAG	CKLES						INT	ERCEP	TIONS			FUN	IBLES		
Date		Орр	GP / GS	Tot	Solo	Asst	Sk	Yds	QBP	TFL	No	Yds	Lg	TD	PD	FF	FR	Yds	SpT
Sept 10	@	NO	S	2	2	0	0.0	0.0	0	0	0	0	0	0	0	0	0	0	0
Sept 17		LAC	IA	0	0	0	0.0	0.0	0	0	0	0	0	0	0	0	0	0	0
Sept 24	@	CLE	S	9	7	2	0.0	0.0	0	1	0	0	0	0	0	0	0	0	0
Oct 1		CIN	0	0	0	0	0.0	0.0	0	0	0	0	0	0	0	0	0	0	0
Oct 8	@	IND	0	0	0	0	0.0	0.0	0	0	0	0	0	0	0	0	0	0	0
Oct 15		BAL	0	0	0	0	0.0	0.0	0	0	0	0	0	0	0	0	0	0	0
Oct 29		ATL	0	0	0	0	0.0	0.0	0	0	0	0	0	0	0	0	0	0	0
Nov 2	@	PIT	0	0	0	0	0.0	0.0	0	0	0	0	0	0	0	0	0	0	0
Nov 12	@	TB	0	0	0	0	0.0	0.0	0	0	0	0	0	0	0	0	0	0	0
Nov 19	@	JAX	0	0	0	0	0.0	0.0	0	0	0	0	0	0	0	0	0	0	0
Nov 26		CAR	0	0	0	0	0.0	0.0	0	0	0	0	0	0	0	0	0	0	0
Dec 3		IND	0	0	0	0	0.0	0.0	0	0	0	0	0	0	0	0	0	0	0
Dec 11	@	MIA	0	0	0	0	0.0	0.0	0	0	0	0	0	0	0	0	0	0	0
Dec 17		HOU	0	0	0	0	0.0	0.0	0	0	0	0	0	0	0	0	0	0	0
Dec 24		SEA	0	0	0	0	0.0	0.0	0	0	0	0	0	0	0	0	0	0	0
Dec 31	@	HOU	0	0	0	0	0.0	0.0	0	0	0	0	0	0	0	0	0	0	0
W18		JAX	0	0	0	0	0.0	0.0	0	0	0	0	0	0	0	0	0	0	0
2023 Totals	s		2 / 2	11	9	2	0.0	0.0	0	1	0	0	0	0	0	0	0	0	0

							JAC	K GIB	BENS	(LB)									
				TAG	CKLES						INTI	ERCEP	TIONS			FUN	IBLES		
Date		Орр	GP / GS	Tot	Solo	Asst	Sk	Yds	QBP	TFL	No	Yds	Lg	TD	PD	FF	FR	Yds	SpT
Sept 10	@	NO	S	6	5	1	0.0	0.0	0	1	0	0	0	0	0	0	0	0	1
Sept 17		LAC	S	5	3	2	0.0	0.0	0	0	0	0	0	0	0	0	0	0	0
Sept 24	@	CLE	S	7	4	3	0.0	0.0	2	0	0	0	0	0	0	0	0	0	1
Oct 1		CIN	0	0	0	0	0.0	0.0	0	0	0	0	0	0	0	0	0	0	0
Oct 8	@	IND	0	0	0	0	0.0	0.0	0	0	0	0	0	0	0	0	0	0	0
Oct 15		BAL	0	0	0	0	0.0	0.0	0	0	0	0	0	0	0	0	0	0	0
Oct 29		ATL	0	0	0	0	0.0	0.0	0	0	0	0	0	0	0	0	0	0	0
Nov 2	@	PIT	0	0	0	0	0.0	0.0	0	0	0	0	0	0	0	0	0	0	0
Nov 12	@	TB	0	0	0	0	0.0	0.0	0	0	0	0	0	0	0	0	0	0	0
Nov 19	@	JAX	0	0	0	0	0.0	0.0	0	0	0	0	0	0	0	0	0	0	0
Nov 26		CAR	0	0	0	0	0.0	0.0	0	0	0	0	0	0	0	0	0	0	0
Dec 3		IND	0	0	0	0	0.0	0.0	0	0	0	0	0	0	0	0	0	0	0
Dec 11	@	MIA	0	0	0	0	0.0	0.0	0	0	0	0	0	0	0	0	0	0	0
Dec 17		HOU	0	0	0	0	0.0	0.0	0	0	0	0	0	0	0	0	0	0	0
Dec 24		SEA	0	0	0	0	0.0	0.0	0	0	0	0	0	0	0	0	0	0	0
Dec 31	@	HOU	0	0	0	0	0.0	0.0	0	0	0	0	0	0	0	0	0	0	0
W18		JAX	0	0	0	0	0.0	0.0	0	0	0	0	0	0	0	0	0	0	0
2023 Totals			3 / 3	18	12	6	0.0	0.0	2	1	0	0	0	0	0	0	0	0	2

								LUK	E GIF	FORD	(LB)									
					TAC	KLES						INTI	ERCEP	TIONS			FUN	IBLES		
Date		Орр	GP/	GS	Tot	Solo	Asst	Sk	Yds	QBP	TFL	No	Yds	Lg	TD	PD	FF	FR	Yds	SpT
Sept 10	@	NO	р		0	0	0	0.0	0.0	0	0	0	0	0	0	0	0	0	0	0
Sept 17		LAC	р		0	0	0	0.0	0.0	0	0	0	0	0	0	0	0	0	0	1
Sept 24	@	CLE	S		0	0	0	0.0	0.0	0	0	0	0	0	0	0	0	0	0	2
Oct 1		CIN	0		0	0	0	0.0	0.0	0	0	0	0	0	0	0	0	0	0	0
Oct 8	@	IND	0		0	0	0	0.0	0.0	0	0	0	0	0	0	0	0	0	0	0
Oct 15		BAL	0		0	0	0	0.0	0.0	0	0	0	0	0	0	0	0	0	0	0
Oct 29		ATL	0		0	0	0	0.0	0.0	0	0	0	0	0	0	0	0	0	0	0
Nov 2	@	PIT	0		0	0	0	0.0	0.0	0	0	0	0	0	0	0	0	0	0	0
Nov 12	@	ТВ	0		0	0	0	0.0	0.0	0	0	0	0	0	0	0	0	0	0	0
Nov 19	@	JAX	0		0	0	0	0.0	0.0	0	0	0	0	0	0	0	0	0	0	0
Nov 26		CAR	0		0	0	0	0.0	0.0	0	0	0	0	0	0	0	0	0	0	0
Dec 3		IND	0		0	0	0	0.0	0.0	0	0	0	0	0	0	0	0	0	0	0
Dec 11	@	MIA	0		0	0	0	0.0	0.0	0	0	0	0	0	0	0	0	0	0	0
Dec 17		HOU	0		0	0	0	0.0	0.0	0	0	0	0	0	0	0	0	0	0	0
Dec 24		SEA	0		0	0	0	0.0	0.0	0	0	0	0	0	0	0	0	0	0	0
Dec 31	@	HOU	0		0	0	0	0.0	0.0	0	0	0	0	0	0	0	0	0	0	0
W18		JAX	0		0	0	0	0.0	0.0	0	0	0	0	0	0	0	0	0	0	0
2023 Totals	3		3 /	1	0	0	0	0.0	0.0	0	0	0	0	0	0	0	0	0	0	3

							AMA	ANI HO	OKE	? (S)			_				_		
			•	TA	CKLES						INT	ERCEP	TIONS	·		FUN	/IBLES		
Date		Орр	GP / GS	Tot	Solo	Asst	Sk	Yds	QBP	TFL	No	Yds	Lg	TD	PD	FF	FR	Yds	SpT
Sept 10	@	NO	S	4	2	2	0.0	0.0	0	1	1	10	10	0	2	0	0	0	1
Sept 17		LAC	IA	0	0	0	0.0	0.0	0	0	0	0	0	0	0	0	0	0	0
Sept 24	@	CLE	S	11	9	2	0.0	0.0	1	0	0	0	0	0	0	0	0	0	0
Oct 1		CIN	0	0	0	0	0.0	0.0	0	0	0	0	0	0	0	0	0	0	0
Oct 8	@	IND	0	0	0	0	0.0	0.0	0	0	0	0	0	0	0	0	0	0	0
Oct 15		BAL	0	0	0	0	0.0	0.0	0	0	0	0	0	0	0	0	0	0	0
Oct 29		ATL	0	0	0	0	0.0	0.0	0	0	0	0	0	0	0	0	0	0	0
Nov 2	@	PIT	0	0	0	0	0.0	0.0	0	0	0	0	0	0	0	0	0	0	0
Nov 12	@	TB	0	0	0	0	0.0	0.0	0	0	0	0	0	0	0	0	0	0	0
Nov 19	@	JAX	0	0	0	0	0.0	0.0	0	0	0	0	0	0	0	0	0	0	0
Nov 26		CAR	0	0	0	0	0.0	0.0	0	0	0	0	0	0	0	0	0	0	0
Dec 3		IND	0	0	0	0	0.0	0.0	0	0	0	0	0	0	0	0	0	0	0
Dec 11	@	MIA	0	0	0	0	0.0	0.0	0	0	0	0	0	0	0	0	0	0	0
Dec 17		HOU	0	0	0	0	0.0	0.0	0	0	0	0	0	0	0	0	0	0	0
Dec 24		SEA	0	0	0	0	0.0	0.0	0	0	0	0	0	0	0	0	0	0	0
Dec 31	@	HOU	0	0	0	0	0.0	0.0	0	0	0	0	0	0	0	0	0	0	0
W18		JAX	0	0	0	0	0.0	0.0	0	0	0	0	0	0	0	0	0	0	0
2023 Total	s		2 / 2	15	11	4	0.0	0.0	1	1	1	10	10	0	2	0	0	0	1

						N	ΙΔΤΤ	HEW J	ACKS	ON (S	(3								
				ТΔ	CKLES			LW	AONO	ON (C		ERCEP	TIONS			FUN	/BLES	•	
Date		Орр	GP/GS	Tot	Solo	Asst	Sk	Yds	QBP	TFL	No	Yds	Lg	TD	PD	FF	FR	Yds	SpT
Sept 10	@		р	0	0	0	0.0	0.0	0	0	0	0	0	0	0	0	0	0	0
Sept 17		LAC	p	0	0	0	0.0	0.0	0	0	0	0	0	0	0	0	0	0	0
Sept 24	@	CLE	p	1	0	1	0.0	0.0	0	0	0	0	0	0	0	0	0	0	0
Oct 1		CIN	0	0	0	0	0.0	0.0	0	0	0	0	0	0	0	0	0	0	0
Oct 8	@	IND	0	0	0	0	0.0	0.0	0	0	0	0	0	0	0	0	0	0	0
Oct 15		BAL	0	0	0	0	0.0	0.0	0	0	0	0	0	0	0	0	0	0	0
Oct 29		ATL	0	0	0	0	0.0	0.0	0	0	0	0	0	0	0	0	0	0	0
Nov 2	@	PIT	0	0	0	0	0.0	0.0	0	0	0	0	0	0	0	0	0	0	0
Nov 12	@	TB	0	0	0	0	0.0	0.0	0	0	0	0	0	0	0	0	0	0	0
Nov 19	@	JAX	0	0	0	0	0.0	0.0	0	0	0	0	0	0	0	0	0	0	0
Nov 26		CAR	0	0	0	0	0.0	0.0	0	0	0	0	0	0	0	0	0	0	0
Dec 3		IND	0	0	0	0	0.0	0.0	0	0	0	0	0	0	0	0	0	0	0
Dec 11	@	MIA	0	0	0	0	0.0	0.0	0	0	0	0	0	0	0	0	0	0	0
Dec 17		HOU	0	0	0	0	0.0	0.0	0	0	0	0	0	0	0	0	0	0	0
Dec 24		SEA	0	0	0	0	0.0	0.0	0	0	0	0	0	0	0	0	0	0	0
Dec 31	@	HOU	0	0	0	0	0.0	0.0	0	0	0	0	0	0	0	0	0	0	0
W18		JAX	0	0	0	0	0.0	0.0	0	0	0	0	0	0	0	0	0	0	0
2023 Totals			3 / 0	1	0	1	0.0	0.0	0	0	0	0	0	0	0	0	0	0	0
							NAQ	UAN J	ONES	(DL)									
				TA	CKLES						INTI	ERCEP	TIONS	·			IBLES		
Date		Орр	GP/GS	Tot	Solo	Asst	Sk	Yds	QBP	TFL	No	Yds	Lg	TD	PD	FF	FR	Yds	SpT
Sept 10	@	NO	<b>GP/GS</b>	Tot 1	Solo 0	Asst 1	0.0	0.0	0	0	<b>No</b>	Yds 0	<b>Lg</b>		0	<b>FF</b> 0	<b>FR</b> 0	Yds 0	0
Sept 10 Sept 17		NO LAC		<b>Tot</b> 1 1	<b>Solo</b> 0 0	Asst 1 1	0.0	0.0	0	0	<b>No</b> 0 0	<b>Yds</b> 0 0	<b>Lg</b> 0 0	<b>TD</b> 0 0	0	<b>FF</b> 0 0	<b>FR</b> 0 0	<b>Yds</b> 0 0	0
Sept 10 Sept 17 Sept 24		NO LAC CLE	p p p	1 1 1	0 0 0	1 1 1	0.0 0.0 0.0	0.0 0.0 0.0	0 1 2	0 0 0	0 0 0	<b>Yds</b> 0 0 0 0	0 0 0	0 0 0	0 0 0	<b>FF</b> 0 0 0	<b>FR</b> 0 0 0	<b>Yds</b> 0 0 0	0 0
Sept 10 Sept 17 Sept 24 Oct 1	@	NO LAC CLE CIN	р р р	1 1 1 0	Solo 0 0 0 0 0	1 1 1 0	0.0 0.0 0.0 0.0	0.0 0.0 0.0 0.0	0 1 2 0	0 0 0	0 0 0 0	7ds 0 0 0 0 0	0 0 0 0	0 0 0 0	0 0 0	<b>FF</b> 0 0 0 0 0	FR 0 0 0 0 0 0	Yds 0 0 0 0 0	0 0 0
Sept 10 Sept 17 Sept 24 Oct 1 Oct 8		NO LAC CLE CIN IND	р р р о	Tot 1 1 1 0 0	\$0 0 0 0 0 0 0 0 0 0 0 0 0 0 0 0 0 0 0	1 1 1 0 0	0.0 0.0 0.0 0.0 0.0	0.0 0.0 0.0 0.0 0.0	0 1 2 0	0 0 0 0	No 0 0 0 0 0 0	7ds 0 0 0 0 0 0	0 0 0 0 0	0 0 0 0 0	0 0 0 0	<b>FF</b> 0 0 0 0 0 0	FR 0 0 0 0 0 0 0 0	7ds 0 0 0 0 0 0	0 0 0 0
Sept 10 Sept 17 Sept 24 Oct 1 Oct 8 Oct 15	@	NO LAC CLE CIN IND BAL	p p p 0 0	Tot  1 1 1 0 0 0	\$0 0 0 0 0 0 0 0 0 0 0 0 0 0 0 0 0 0 0	1 1 1 0 0	0.0 0.0 0.0 0.0 0.0 0.0	0.0 0.0 0.0 0.0 0.0 0.0	0 1 2 0 0	0 0 0 0 0	No 0 0 0 0 0	Yds 0 0 0 0 0 0 0 0	0 0 0 0 0 0	0 0 0 0 0 0	0 0 0 0 0	FF 0 0 0 0 0 0 0 0 0	FR 0 0 0 0 0 0 0 0 0 0	Yds 0 0 0 0 0 0 0	0 0 0 0 0
Sept 10 Sept 17 Sept 24 Oct 1 Oct 8 Oct 15 Oct 29	@	NO LAC CLE CIN IND BAL ATL	p p p 0 0 0	1 1 1 0 0 0 0 0 0	\$000 0 0 0 0 0 0	1 1 1 0 0 0	0.0 0.0 0.0 0.0 0.0 0.0	0.0 0.0 0.0 0.0 0.0 0.0 0.0	0 1 2 0 0 0	0 0 0 0 0	0 0 0 0 0 0	Yds 0 0 0 0 0 0 0 0 0 0	0 0 0 0 0 0 0	TD 0 0 0 0 0 0 0 0 0 0 0 0 0 0 0 0 0 0 0	0 0 0 0 0	FF 0 0 0 0 0 0 0 0 0 0 0 0 0 0 0 0 0 0	FR 0 0 0 0 0 0 0 0 0 0 0 0 0 0 0 0 0 0 0	9 0 0 0 0 0 0 0 0 0 0 0 0 0 0 0 0 0 0 0	0 0 0 0 0 0
Sept 10 Sept 17 Sept 24 Oct 1 Oct 8 Oct 15 Oct 29 Nov 2	@	NO LAC CLE CIN IND BAL ATL PIT	P P P O O O O O O O	Tot  1 1 0 0 0 0 0	\$000 0 0 0 0 0 0 0	1 1 1 0 0 0 0 0 0 0 0 0	0.0 0.0 0.0 0.0 0.0 0.0 0.0	0.0 0.0 0.0 0.0 0.0 0.0 0.0 0.0	0 1 2 0 0 0 0	0 0 0 0 0 0	No 0 0 0 0 0 0 0 0 0 0 0 0 0 0 0 0 0 0 0	Yds 0 0 0 0 0 0 0 0 0 0 0	Lg 0 0 0 0 0 0 0 0 0 0 0	TD 0 0 0 0 0 0 0 0 0 0 0 0 0 0 0 0 0 0 0	0 0 0 0 0 0	FF 0 0 0 0 0 0 0 0 0 0 0 0 0 0 0 0 0 0	FR 0 0 0 0 0 0 0 0 0 0 0 0 0 0 0 0 0 0 0	Yds 0 0 0 0 0 0 0 0 0 0	0 0 0 0 0 0
Sept 10 Sept 17 Sept 24 Oct 1 Oct 8 Oct 15 Oct 29 Nov 2 Nov 12	@ @ @	NO LAC CLE CIN IND BAL ATL PIT TB	P P P O O O O O O O O O	Tot  1 1 0 0 0 0 0 0 0	Solo   0   0   0   0   0   0   0   0   0	1 1 1 0 0 0 0 0 0 0 0 0 0 0 0 0 0 0 0 0	0.0 0.0 0.0 0.0 0.0 0.0 0.0 0.0	0.0 0.0 0.0 0.0 0.0 0.0 0.0 0.0	0 1 2 0 0 0 0 0	0 0 0 0 0 0 0	No 0 0 0 0 0 0 0 0 0 0 0 0 0 0 0 0 0 0 0	Yds 0 0 0 0 0 0 0 0 0 0 0 0 0	Lg 0 0 0 0 0 0 0 0 0 0 0 0	TD 0 0 0 0 0 0 0 0 0 0 0 0 0 0 0 0 0 0 0	0 0 0 0 0 0 0	FF 0 0 0 0 0 0 0 0 0 0 0 0 0 0 0 0 0 0	FR 0 0 0 0 0 0 0 0 0 0 0 0 0 0 0 0 0 0 0	Yds 0 0 0 0 0 0 0 0 0 0 0	0 0 0 0 0 0
Sept 10 Sept 17 Sept 24 Oct 1 Oct 8 Oct 15 Oct 29 Nov 2 Nov 12 Nov 19	@ @ @	NO LAC CLE CIN IND BAL ATL PIT TB JAX	P P P O O O O O O O O O O O O O O O O O	Tot  1 1 0 0 0 0 0 0 0 0	Solo   0   0   0   0   0   0   0   0   0	1 1 1 0 0 0 0 0 0 0 0 0 0 0 0 0 0 0 0 0	0.0 0.0 0.0 0.0 0.0 0.0 0.0 0.0 0.0	0.0 0.0 0.0 0.0 0.0 0.0 0.0 0.0 0.0	0 1 2 0 0 0 0 0	0 0 0 0 0 0 0 0	No 0 0 0 0 0 0 0 0 0 0 0 0 0 0 0 0 0 0 0	Yds 0 0 0 0 0 0 0 0 0 0 0 0 0 0	Lg 0 0 0 0 0 0 0 0 0 0 0 0 0 0	TD 0 0 0 0 0 0 0 0 0 0 0 0 0 0 0 0 0 0 0	0 0 0 0 0 0 0 0	FF 0 0 0 0 0 0 0 0 0 0 0 0 0 0 0 0 0 0	FR 0 0 0 0 0 0 0 0 0 0 0 0 0 0 0 0 0 0 0	Yds 0 0 0 0 0 0 0 0 0 0 0 0 0 0	0 0 0 0 0 0 0
Sept 10 Sept 17 Sept 24 Oct 1 Oct 8 Oct 15 Oct 29 Nov 2 Nov 12 Nov 19 Nov 26	@ @ @	NO LAC CLE CIN IND BAL ATL PIT TB JAX CAR	P P P O O O O O O O O O O O O O O O O O	Tot  1 1 0 0 0 0 0 0 0 0 0	Solo 0 0 0 0 0 0 0 0 0 0 0 0 0 0 0 0 0	Asst 1 1 0 0 0 0 0 0 0 0 0	0.0 0.0 0.0 0.0 0.0 0.0 0.0 0.0 0.0	0.0 0.0 0.0 0.0 0.0 0.0 0.0 0.0 0.0	0 1 2 0 0 0 0 0 0	0 0 0 0 0 0 0 0	No 0 0 0 0 0 0 0 0 0 0 0 0 0 0 0 0 0 0 0	Yds 0 0 0 0 0 0 0 0 0 0 0 0 0 0 0 0	Lg 0 0 0 0 0 0 0 0 0 0 0 0 0 0 0 0	TD 0 0 0 0 0 0 0 0 0 0 0 0 0 0 0 0 0 0 0	0 0 0 0 0 0 0 0	FF 0 0 0 0 0 0 0 0 0 0 0 0 0 0 0 0 0 0	FR 0 0 0 0 0 0 0 0 0 0 0 0 0 0 0 0 0 0 0	Yds 0 0 0 0 0 0 0 0 0 0 0 0 0 0 0	0 0 0 0 0 0 0 0
Sept 10 Sept 17 Sept 24 Oct 1 Oct 8 Oct 15 Oct 29 Nov 2 Nov 12 Nov 19 Nov 26 Dec 3	@ @ @	NO LAC CLE CIN IND BAL ATL PIT TB JAX CAR IND	P P P O O O O O O O O O O O O O O O O O	Tot  1 1 0 0 0 0 0 0 0 0 0 0 0	Solo 0 0 0 0 0 0 0 0 0 0 0 0 0 0 0 0 0 0	Asst 1 1 0 0 0 0 0 0 0 0 0 0	0.0 0.0 0.0 0.0 0.0 0.0 0.0 0.0 0.0 0.0	0.0 0.0 0.0 0.0 0.0 0.0 0.0 0.0 0.0 0.0	0 1 2 0 0 0 0 0 0	0 0 0 0 0 0 0 0	No 0 0 0 0 0 0 0 0 0 0 0	Yds 0 0 0 0 0 0 0 0 0 0 0 0 0 0 0 0 0 0	Lg 0 0 0 0 0 0 0 0 0 0 0 0 0 0 0 0 0	TD 0 0 0 0 0 0 0 0 0 0 0 0 0 0 0 0 0 0 0	0 0 0 0 0 0 0 0	FF 0 0 0 0 0 0 0 0 0 0 0 0 0 0 0 0 0 0	FR 0 0 0 0 0 0 0 0 0 0 0 0 0 0 0 0 0 0 0	Yds 0 0 0 0 0 0 0 0 0 0 0 0 0 0 0 0 0	0 0 0 0 0 0 0 0 0
Sept 10 Sept 17 Sept 24 Oct 1 Oct 8 Oct 15 Oct 29 Nov 2 Nov 12 Nov 19 Nov 26 Dec 3 Dec 11	@ @ @	NO LAC CLE CIN IND BAL ATL PIT TB JAX CAR IND MIA	P P P O O O O O O O O O O O O O O O O O	Tot  1 1 0 0 0 0 0 0 0 0 0 0 0 0 0 0	Solo 0 0 0 0 0 0 0 0 0 0 0 0 0 0 0 0 0 0	Asst  1 1 0 0 0 0 0 0 0 0 0 0 0 0 0 0	0.0 0.0 0.0 0.0 0.0 0.0 0.0 0.0 0.0 0.0	0.0 0.0 0.0 0.0 0.0 0.0 0.0 0.0 0.0 0.0	0 1 2 0 0 0 0 0 0 0 0	0 0 0 0 0 0 0 0 0 0	No 0 0 0 0 0 0 0 0 0 0 0 0	Yds 0 0 0 0 0 0 0 0 0 0 0 0 0 0 0 0 0 0 0	Lg 0 0 0 0 0 0 0 0 0 0 0 0 0 0 0 0 0 0 0	TD 0 0 0 0 0 0 0 0 0 0 0 0 0 0 0 0 0 0 0	0 0 0 0 0 0 0 0 0	FF 0 0 0 0 0 0 0 0 0 0 0 0 0 0 0 0 0 0	FR 0 0 0 0 0 0 0 0 0 0 0 0 0 0 0 0 0 0 0	Yds 0 0 0 0 0 0 0 0 0 0 0 0 0 0 0 0 0 0 0	0 0 0 0 0 0 0 0 0 0
Sept 10 Sept 17 Sept 24 Oct 1 Oct 8 Oct 15 Oct 29 Nov 2 Nov 12 Nov 19 Nov 26 Dec 3 Dec 11 Dec 17	@ @ @ @	NO LAC CLE CIN IND BAL ATL PIT TB JAX CAR IND MIA HOU	P P P O O O O O O O O O O O O O O O O O	Tot  1 1 0 0 0 0 0 0 0 0 0 0 0 0 0 0 0 0	Solo 0 0 0 0 0 0 0 0 0 0 0 0 0 0 0 0 0 0	Asst  1 1 0 0 0 0 0 0 0 0 0 0 0 0 0 0 0 0 0	0.0 0.0 0.0 0.0 0.0 0.0 0.0 0.0 0.0 0.0	0.0 0.0 0.0 0.0 0.0 0.0 0.0 0.0 0.0 0.0	0 1 2 0 0 0 0 0 0 0 0 0 0	0 0 0 0 0 0 0 0 0 0	No 0 0 0 0 0 0 0 0 0 0 0 0 0 0 0 0 0 0 0	Yds 0 0 0 0 0 0 0 0 0 0 0 0 0 0 0 0 0 0 0	Lg 0 0 0 0 0 0 0 0 0 0 0 0 0 0 0 0 0 0 0	TD 0 0 0 0 0 0 0 0 0 0 0 0 0 0 0 0 0 0 0	0 0 0 0 0 0 0 0 0 0	FF 0 0 0 0 0 0 0 0 0 0 0 0 0 0 0 0 0 0	FR 0 0 0 0 0 0 0 0 0 0 0 0 0 0 0 0 0 0 0	Yds 0 0 0 0 0 0 0 0 0 0 0 0 0 0 0 0 0 0 0	0 0 0 0 0 0 0 0 0 0
Sept 10 Sept 17 Sept 24 Oct 1 Oct 8 Oct 15 Oct 29 Nov 2 Nov 12 Nov 19 Nov 26 Dec 3 Dec 11 Dec 17 Dec 24	0 0 0 0 0 0 0 0 0 0 0 0 0 0 0 0 0 0 0 0	NO LAC CLE CIN IND BAL ATL PIT TB JAX CAR IND MIA HOU SEA	P P P O O O O O O O O O O O O O O O O O	Tot  1 1 0 0 0 0 0 0 0 0 0 0 0 0 0 0 0 0 0	Solo 0 0 0 0 0 0 0 0 0 0 0 0 0 0 0 0 0 0	Asst 1 1 0 0 0 0 0 0 0 0 0 0 0 0 0 0 0 0 0	0.0 0.0 0.0 0.0 0.0 0.0 0.0 0.0 0.0 0.0	0.0 0.0 0.0 0.0 0.0 0.0 0.0 0.0 0.0 0.0	0 1 2 0 0 0 0 0 0 0 0 0 0 0	0 0 0 0 0 0 0 0 0 0	No 0 0 0 0 0 0 0 0 0 0 0 0 0 0 0 0 0 0 0	Yds 0 0 0 0 0 0 0 0 0 0 0 0 0 0 0 0 0 0 0	Lg 0 0 0 0 0 0 0 0 0 0 0 0 0 0 0 0 0 0 0	TD 0 0 0 0 0 0 0 0 0 0 0 0 0 0 0 0 0 0 0	0 0 0 0 0 0 0 0 0 0 0	FF 0 0 0 0 0 0 0 0 0 0 0 0 0 0 0 0 0 0	FR 0 0 0 0 0 0 0 0 0 0 0 0 0 0 0 0 0 0 0	Yds 0 0 0 0 0 0 0 0 0 0 0 0 0 0 0 0 0 0 0	0 0 0 0 0 0 0 0 0 0 0
Sept 10 Sept 17 Sept 24 Oct 1 Oct 8 Oct 15 Oct 29 Nov 2 Nov 12 Nov 19 Nov 26 Dec 3 Dec 11 Dec 17 Dec 24 Dec 31	0 0 0 0 0 0 0 0 0 0 0 0 0 0 0 0 0 0 0 0	NO LAC CLE CIN IND BAL ATL PIT TB JAX CAR IND MIA HOU SEA HOU	P P P O O O O O O O O O O O O O O O O O	Tot  1 1 0 0 0 0 0 0 0 0 0 0 0 0 0 0 0 0 0	Solo   0   0   0   0   0   0   0   0   0	Asst 1 1 0 0 0 0 0 0 0 0 0 0 0 0 0 0 0 0 0	0.0 0.0 0.0 0.0 0.0 0.0 0.0 0.0 0.0 0.0	0.0 0.0 0.0 0.0 0.0 0.0 0.0 0.0 0.0 0.0	0 1 2 0 0 0 0 0 0 0 0 0 0 0 0 0 0 0 0 0	0 0 0 0 0 0 0 0 0 0 0	No 0 0 0 0 0 0 0 0 0 0 0 0 0 0 0 0 0 0 0	Yds 0 0 0 0 0 0 0 0 0 0 0 0 0 0 0 0 0 0 0	Lg 0 0 0 0 0 0 0 0 0 0 0 0 0 0 0 0 0 0 0	TD 0 0 0 0 0 0 0 0 0 0 0 0 0 0 0 0 0 0 0	0 0 0 0 0 0 0 0 0 0 0 0	FF 0 0 0 0 0 0 0 0 0 0 0 0 0 0 0 0 0 0	FR 0 0 0 0 0 0 0 0 0 0 0 0 0 0 0 0 0 0 0	Yds 0 0 0 0 0 0 0 0 0 0 0 0 0 0 0 0 0 0 0	0 0 0 0 0 0 0 0 0 0 0 0 0 0
Sept 10 Sept 17 Sept 24 Oct 1 Oct 8 Oct 15 Oct 29 Nov 2 Nov 12 Nov 19 Nov 26 Dec 3 Dec 11 Dec 17 Dec 24	0 0 0 0 0 0 0 0 0 0 0 0 0 0 0 0 0 0 0 0	NO LAC CLE CIN IND BAL ATL PIT TB JAX CAR IND MIA HOU SEA	P P P O O O O O O O O O O O O O O O O O	Tot  1 1 0 0 0 0 0 0 0 0 0 0 0 0 0 0 0 0 0	Solo 0 0 0 0 0 0 0 0 0 0 0 0 0 0 0 0 0 0	Asst 1 1 0 0 0 0 0 0 0 0 0 0 0 0 0 0 0 0 0	0.0 0.0 0.0 0.0 0.0 0.0 0.0 0.0 0.0 0.0	0.0 0.0 0.0 0.0 0.0 0.0 0.0 0.0 0.0 0.0	0 1 2 0 0 0 0 0 0 0 0 0 0 0	0 0 0 0 0 0 0 0 0 0	No 0 0 0 0 0 0 0 0 0 0 0 0 0 0 0 0 0 0 0	Yds 0 0 0 0 0 0 0 0 0 0 0 0 0 0 0 0 0 0 0	Lg 0 0 0 0 0 0 0 0 0 0 0 0 0 0 0 0 0 0 0	TD 0 0 0 0 0 0 0 0 0 0 0 0 0 0 0 0 0 0 0	0 0 0 0 0 0 0 0 0 0 0	FF 0 0 0 0 0 0 0 0 0 0 0 0 0 0 0 0 0 0	FR 0 0 0 0 0 0 0 0 0 0 0 0 0 0 0 0 0 0 0	Yds 0 0 0 0 0 0 0 0 0 0 0 0 0 0 0 0 0 0 0	0 0 0 0 0 0 0 0 0 0 0

						Α	NTHO	DNY KI	ENDAL	L (C	3)								
				TA	CKLES						INT	ERCEP	TIONS			FUN	/IBLES		
Date		Орр	GP / GS	Tot	Solo	Asst	Sk	Yds	QBP	TFL	No	Yds	Lg	TD	PD	FF	FR	Yds	SpT
Sept 10	@	NO	р	0	0	0	0.0	0.0	0	0	0	0	0	0	0	0	0	0	3
Sept 17		LAC	р	0	0	0	0.0	0.0	0	0	0	0	0	0	0	0	0	0	0
Sept 24	@	CLE	р	0	0	0	0	0.0	0	0	0	0	0	0	0	0	0	0	0
Oct 1		CIN	0	0	0	0	0.0	0.0	0	0	0	0	0	0	0	0	0	0	0
Oct 8	@	IND	0	0	0	0	0.0	0.0	0	0	0	0	0	0	0	0	0	0	0
Oct 15		BAL	0	0	0	0	0.0	0.0	0	0	0	0	0	0	0	0	0	0	0
Oct 29		ATL	0	0	0	0	0.0	0.0	0	0	0	0	0	0	0	0	0	0	0
Nov 2	@	PIT	0	0	0	0	0.0	0.0	0	0	0	0	0	0	0	0	0	0	0
Nov 12	@	TB	0	0	0	0	0.0	0.0	0	0	0	0	0	0	0	0	0	0	0
Nov 19	@	JAX	0	0	0	0	0.0	0.0	0	0	0	0	0	0	0	0	0	0	0
Nov 26		CAR	0	0	0	0	0.0	0.0	0	0	0	0	0	0	0	0	0	0	0
Dec 3		IND	0	0	0	0	0.0	0.0	0	0	0	0	0	0	0	0	0	0	0
Dec 11	@	MIA	0	0	0	0	0.0	0.0	0	0	0	0	0	0	0	0	0	0	0
Dec 17		HOU	0	0	0	0	0.0	0.0	0	0	0	0	0	0	0	0	0	0	0
Dec 24		SEA	0	0	0	0	0.0	0.0	0	0	0	0	0	0	0	0	0	0	0
Dec 31	@	HOU	0	0	0	0	0.0	0.0	0	0	0	0	0	0	0	0	0	0	0
W18		JAX	0	0	0	0	0.0	0.0	0	0	0	0	0	0	0	0	0	0	0
2023 Total	s		3 / 0	0	0	0	0.0	0.0	0	0	0	0	0	0	0	0	0	0	3

							ARI	DEN K	EY (O	LB)									
				TA	CKLES						INTI	ERCEP	TIONS			FUN	/IBLES		
Date		Орр	GP / GS	Tot	Solo	Asst	Sk	Yds	QBP	TFL	No	Yds	Lg	TD	PD	FF	FR	Yds	SpT
Sept 10	@	NO	р	4	1	3	1.5	9.5	11	1	0	0	0	0	1	0	0	0	0
Sept 17		LAC	p	0	0	0	0	0.0	4	0	0	0	0	0	0	0	0	0	0
Sept 24	@	CLE	S	3	1	2	0.0	0.0	3	0	0	0	0	0	0	0	0	0	0
Oct 1		CIN	0	0	0	0	0.0	0.0	0	0	0	0	0	0	0	0	0	0	0
Oct 8	@	IND	0	0	0	0	0.0	0.0	0	0	0	0	0	0	0	0	0	0	0
Oct 15		BAL	0	0	0	0	0.0	0.0	0	0	0	0	0	0	0	0	0	0	0
Oct 29		ATL	0	0	0	0	0.0	0.0	0	0	0	0	0	0	0	0	0	0	0
Nov 2	@	PIT	0	0	0	0	0.0	0.0	0	0	0	0	0	0	0	0	0	0	0
Nov 12	@	TB	0	0	0	0	0.0	0.0	0	0	0	0	0	0	0	0	0	0	0
Nov 19	@	JAX	0	0	0	0	0.0	0.0	0	0	0	0	0	0	0	0	0	0	0
Nov 26		CAR	0	0	0	0	0.0	0.0	0	0	0	0	0	0	0	0	0	0	0
Dec 3		IND	0	0	0	0	0.0	0.0	0	0	0	0	0	0	0	0	0	0	0
Dec 11	@	MIA	0	0	0	0	0.0	0.0	0	0	0	0	0	0	0	0	0	0	0
Dec 17		HOU	0	0	0	0	0.0	0.0	0	0	0	0	0	0	0	0	0	0	0
Dec 24		SEA	0	0	0	0	0.0	0.0	0	0	0	0	0	0	0	0	0	0	0
Dec 31	@	HOU	0	0	0	0	0.0	0.0	0	0	0	0	0	0	0	0	0	0	0
W18		JAX	0	0	0	0	0.0	0.0	0	0	0	0	0	0	0	0	0	0	0
2023 Totals			3 / 1	7	2	5	1.5	9.5	18	1	0	0	0	0	1	0	0	0	0

						H	AROL	D LAN	IDRY I	II (OL	B)								
				TA	CKLES						INT	ERCEP	TIONS			FUN	/IBLES		
Date		Орр	GP / GS	Tot	Solo	Asst	Sk	Yds	QBP	TFL	No	Yds	Lg	TD	PD	FF	FR	Yds	SpT
Sept 10	@	NO	S	1	1	0	0.0	0.0	4	0	0	0	0	0	0	0	0	0	0
Sept 17		LAC	S	3	1	2	1.0	8.0	3	1	0	0	0	0	0	0	0	0	0
Sept 24	@	CLE	р	2	1	1	0	0.0	0	0	0	0	0	0	0	0	0	0	0
Oct 1		CIN	0	0	0	0	0.0	0.0	0	0	0	0	0	0	0	0	0	0	0
Oct 8	@	IND	0	0	0	0	0.0	0.0	0	0	0	0	0	0	0	0	0	0	0
Oct 15		BAL	0	0	0	0	0.0	0.0	0	0	0	0	0	0	0	0	0	0	0
Oct 29		ATL	0	0	0	0	0.0	0.0	0	0	0	0	0	0	0	0	0	0	0
Nov 2	@	PIT	0	0	0	0	0.0	0.0	0	0	0	0	0	0	0	0	0	0	0
Nov 12	@	ТВ	0	0	0	0	0.0	0.0	0	0	0	0	0	0	0	0	0	0	0
Nov 19	@	JAX	0	0	0	0	0.0	0.0	0	0	0	0	0	0	0	0	0	0	0
Nov 26		CAR	0	0	0	0	0.0	0.0	0	0	0	0	0	0	0	0	0	0	0
Dec 3		IND	0	0	0	0	0.0	0.0	0	0	0	0	0	0	0	0	0	0	0
Dec 11	@	MIA	0	0	0	0	0.0	0.0	0	0	0	0	0	0	0	0	0	0	0
Dec 17		HOU	0	0	0	0	0.0	0.0	0	0	0	0	0	0	0	0	0	0	0
Dec 24		SEA	0	0	0	0	0.0	0.0	0	0	0	0	0	0	0	0	0	0	0
Dec 31	@	HOU	0	0	0	0	0.0	0.0	0	0	0	0	0	0	0	0	0	0	0
W18		JAX	0	0	0	0	0.0	0.0	0	0	0	0	0	0	0	0	0	0	0
2023 Totals		·	3 / 2	6	3	3	1.0	8.0	7	1	0	0	0	0	0	0	0	0	0

							R	OGE	R MCC	REAR	Y (CE	3)								
					TAC	KLES						INT	ERCEP	TIONS			FUN	IBLES		
Date		Opp	GF	'/GS	Tot	Solo	Asst	Sk	Yds	QBP	TFL	No	Yds	Lg	TD	PD	FF	FR	Yds	SpT
Sept 10	@	NO		p	0	0	0	0.0	0.0	0	0	0	0	0	0	0	0	0	0	0
Sept 17		LAC		S	6	4	2	0.0	0.0	0	1	0	0	0	0	0	0	0	0	0
Sept 24	@	CLE		p	10	5	5	1.0	8.0	2	1	0	0	0	0	0	0	0	0	0
Oct 1		CIN		0	0	0	0	0.0	0.0	0	0	0	0	0	0	0	0	0	0	0
Oct 8	@	IND		0	0	0	0	0.0	0.0	0	0	0	0	0	0	0	0	0	0	0
Oct 15		BAL		0	0	0	0	0.0	0.0	0	0	0	0	0	0	0	0	0	0	0
Oct 29		ATL		0	0	0	0	0.0	0.0	0	0	0	0	0	0	0	0	0	0	0
Nov 2	@	PIT		0	0	0	0	0.0	0.0	0	0	0	0	0	0	0	0	0	0	0
Nov 12	@	TB		0	0	0	0	0.0	0.0	0	0	0	0	0	0	0	0	0	0	0
Nov 19	@	JAX		0	0	0	0	0.0	0.0	0	0	0	0	0	0	0	0	0	0	0
Nov 26		CAR		0	0	0	0	0.0	0.0	0	0	0	0	0	0	0	0	0	0	0
Dec 3		IND		0	0	0	0	0.0	0.0	0	0	0	0	0	0	0	0	0	0	0
Dec 11	@	MIA		0	0	0	0	0.0	0.0	0	0	0	0	0	0	0	0	0	0	0
Dec 17		HOU		0	0	0	0	0.0	0.0	0	0	0	0	0	0	0	0	0	0	0
Dec 24		SEA		0	0	0	0	0.0	0.0	0	0	0	0	0	0	0	0	0	0	0
Dec 31	@	HOU		0	0	0	0	0.0	0.0	0	0	0	0	0	0	0	0	0	0	0
W18		JAX		0	0	0	0	0.0	0.0	0	0	0	0	0	0	0	0	0	0	0
2023 Total	s		3	/ 1	16	9	7	1.0	8.0	2	2	0	0	0	0	0	0	0	0	0

							ELIJ	AH M	OLDE	N (S)									
				TA	CKLES						INTI	ERCEP	TIONS			FUN	IBLES		
Date		Орр	GP / GS	Tot	Solo	Asst	Sk	Yds	QBP	TFL	No	Yds	Lg	TD	PD	FF	FR	Yds	SpT
Sept 10	@	NO	р	8	6	2	0.0	0.0	0	0	0	0	0	0	1	0	0	0	0
Sept 17		LAC	S	4	3	1	0.0	0.0	0	0	0	0	0	0	0	0	0	0	1
Sept 24	@	CLE	р	4	2	2	0.0	0.0	0	1	0	0	0	0	0	0	0	0	0
Oct 1		CIN	0	0	0	0	0.0	0.0	0	0	0	0	0	0	0	0	0	0	0
Oct 8	@	IND	0	0	0	0	0.0	0.0	0	0	0	0	0	0	0	0	0	0	0
Oct 15		BAL	0	0	0	0	0.0	0.0	0	0	0	0	0	0	0	0	0	0	0
Oct 29		ATL	0	0	0	0	0.0	0.0	0	0	0	0	0	0	0	0	0	0	0
Nov 2	@	PIT	0	0	0	0	0.0	0.0	0	0	0	0	0	0	0	0	0	0	0
Nov 12	@	TB	0	0	0	0	0.0	0.0	0	0	0	0	0	0	0	0	0	0	0
Nov 19	@	JAX	0	0	0	0	0.0	0.0	0	0	0	0	0	0	0	0	0	0	0
Nov 26		CAR	0	0	0	0	0.0	0.0	0	0	0	0	0	0	0	0	0	0	0
Dec 3		IND	0	0	0	0	0.0	0.0	0	0	0	0	0	0	0	0	0	0	0
Dec 11	@	MIA	0	0	0	0	0.0	0.0	0	0	0	0	0	0	0	0	0	0	0
Dec 17		HOU	0	0	0	0	0.0	0.0	0	0	0	0	0	0	0	0	0	0	0
Dec 24		SEA	0	0	0	0	0.0	0.0	0	0	0	0	0	0	0	0	0	0	0
Dec 31	@	HOU	0	0	0	0	0.0	0.0	0	0	0	0	0	0	0	0	0	0	0
W18		JAX	0	0	0	0	0.0	0.0	0	0	0	0	0	0	0	0	0	0	0
2023 Totals			3 / 1	16	11	5	0.0	0.0	0	1	0	0	0	0	1	0	0	0	1

2023 Totals	3	3 / 1	16	11	5	0.0	0.0	0	1	0	0	0	0	1	0	0	0	1
						CALI	EB MU	IRPHY	(DL)									
			TA	CKLES					(/	INT	ERCEP	TIONS	·		FUI	/BLES		
Date	Орр	GP / GS	Tot	Solo	Asst	Sk	Yds	QBP	TFL	No	Yds	Lg	TD	PD	FF	FR	Yds	SpT
Sept 10	@ NO	IA	0	0	0	0.0	0.0	0	0	0	0	0	0	0	0	0	0	0
Sept 17	LAC	IA	0	0	0	0.0	0.0	0	0	0	0	0	0	0	0	0	0	0
Sept 24	@ CLE	IA	0	0	0	0.0	0.0	0	0	0	0	0	0	0	0	0	0	0
Oct 1	CIN	0	0	0	0	0.0	0.0	0	0	0	0	0	0	0	0	0	0	0
Oct 8	@ IND	0	0	0	0	0.0	0.0	0	0	0	0	0	0	0	0	0	0	0
Oct 15	BAL	0	0	0	0	0.0	0.0	0	0	0	0	0	0	0	0	0	0	0
Oct 29	ATL	0	0	0	0	0.0	0.0	0	0	0	0	0	0	0	0	0	0	0
Nov 2	@ PIT	0	0	0	0	0.0	0.0	0	0	0	0	0	0	0	0	0	0	0
Nov 12	@ TB	0	0	0	0	0.0	0.0	0	0	0	0	0	0	0	0	0	0	0
Nov 19	@ JAX	0	0	0	0	0.0	0.0	0	0	0	0	0	0	0	0	0	0	0
Nov 26	CAR	0	0	0	0	0.0	0.0	0	0	0	0	0	0	0	0	0	0	0
Dec 3	IND	0	0	0	0	0.0	0.0	0	0	0	0	0	0	0	0	0	0	0
Dec 11	@ MIA	0	0	0	0	0.0	0.0	0	0	0	0	0	0	0	0	0	0	0
Dec 17	HOU	0	0	0	0	0.0	0.0	0	0	0	0	0	0	0	0	0	0	0
Dec 24	SEA	0	0	0	0	0.0	0.0	0	0	0	0	0	0	0	0	0	0	0
Dec 31	@ HOU	0	0	0	0	0.0	0.0	0	0	0	0	0	0	0	0	0	0	0
W18	JAX	0	0	0	0	0.0	0.0	0	0	0	0	0	0	0	0	0	0	0
2023 Totals	3	0 / 0	0	0	0	0.0	0.0	0	0	0	0	0	0	0	0	0	0	0
					SEA	N MU	IRPHY	-BUN	TING (	(CB)								
			TA	CKLES						INT	ERCEP	TIONS			FUI	/IBLES	3	
Date	Орр	GP / GS	Tot	Solo	Asst	Sk	Yds	QBP	TFL	No	Yds	Lg	TD	PD	FF	FR	Yds	SpT
Sept 10	@ NO	S	6	4	2	0.0	0.0	0	0	0	0	0	0	0	1	0	0	0
Sept 17	LAC	S	5	2	3	0.0	0.0	0	0	0	0	0	0	3	0	0	0	0
Sept 24	@ CLE	S	6	6	0	0.0	0.0	0	0	0	0	0	0	0	1	1	5	0
Oct 1	CIN	0	0	0	0	0.0	0.0	0	0	0	0	0	0	0	0	0	0	0
Oct 8	@ IND	0	0	0	0	0.0	0.0	0	0	0	0	0	0	0	0	0	0	0
Oct 15	BAL	0	0	0	0	0.0	0.0	0	0	0	0	0	0	0	0	0	0	0
Oct 29	ATL	0	0	0	0	0.0	0.0	0	0	0	0	0	0	0	0	0	0	0
Nov 2	@ PIT	0	0	0	0	0.0	0.0	0	0	0	0	0	0	0	0	0	0	0
Nov 12	@ TB	0	0	0	0	0.0	0.0	0	0	0	0	0	0	0	0	0	0	0
Nov 19	@ JAX	0	0	0	0	0.0	0.0	0	0	0	0	0	0	0	0	0	0	0
Nov 26	CAR	0	0	0	0	0.0	0.0	0	0	0	0	0	0	0	0	0	0	0
Dec 3	IND	0	0	0	0	0.0	0.0	0	0	0	0	0	0	0	0	0	0	0
Dec 11	@ MIA	0	0	0	0	0.0	0.0	0	0	0	0	0	0	0	0	0	0	0
Dec 17	HOU	0	0	0	0	0.0	0.0	0	0	0	0	0	0	0	0	0	0	0
Dec 24	SEA	0	0	0	0	0.0	0.0	0	0	0	0	0	0	0	0	0	0	0
D00 2 1	SEA																	
Dec 31	@ HOU	0	0	0	0	0.0	0.0	0	0	0	0	0	0	0	0	0	0	0
		0	0	0	0	0.0	0.0	0	0	0	0	0	0	0	0	0	0	0

							IAV	DEN P	EEVV	(DL )									
				TAC	KLES		JAT	DEN P	CEVI	(DL)	INT	ERCEP	TIONS			FUM	IBLES		
Date		Орр	GP / GS	Tot	Solo	Asst	Sk	Yds	QBP	TFL	No	Yds	Lg	TD	PD	FF	FR	Yds	SpT
Sept 10	@	NO	IA	0	0	0	0.0	0.0	0	0	0	0	0	0	0	0	0	0	0
Sept 17		LAC	р	0	0	0	0.0	0.0	0	0	0	0	0	0	0	0	0	0	0
Sept 24	@	CLE	PS	0	0	0	0.0	0.0	0	0	0	0	0	0	0	0	0	0	0
Oct 1		CIN	0	0	0	0	0.0	0.0	0	0	0	0	0	0	0	0	0	0	0
Oct 8	@		0	0	0	0	0.0	0.0	0	0	0	0	0	0	0	0	0	0	0
Oct 15		BAL	0	0	0	0	0.0	0.0	0	0	0	0	0	0	0	0	0	0	0
Oct 29 Nov 2	@	ATL PIT	0	0	0	0	0.0	0.0	0	0	0	0	0	0	0	0	0	0	0
Nov 12	@	TB	0	0	0	0	0.0	0.0	0	0	0	0	0	0	0	0	0	0	0
Nov 12	@		0	0	0	0	0.0	0.0	0	0	0	0	0	0	0	0	0	0	0
Nov 26		CAR	0	0	0	0	0.0	0.0	0	0	0	0	0	0	0	0	0	0	0
Dec 3		IND	0	0	0	0	0.0	0.0	0	0	0	0	0	0	0	0	0	0	0
Dec 11	@	MIA	0	0	0	0	0.0	0.0	0	0	0	0	0	0	0	0	0	0	0
Dec 17		HOU	0	0	0	0	0.0	0.0	0	0	0	0	0	0	0	0	0	0	0
Dec 24		SEA	0	0	0	0	0.0	0.0	0	0	0	0	0	0	0	0	0	0	0
Dec 31	@	HOU	0	0	0	0	0.0	0.0	0	0	0	0	0	0	0	0	0	0	0
W18		JAX	0	0	0	0	0.0	0.0	0	0	0	0	0	0	0	0	0	0	0
2023 Totals			1 / 0	0	0	0	0.0	0.0	0	0	0	0	0	0	0	0	0	0	0
							ОТ	IS REE	ESE IV	(S)									
Data		0	CD / CC		KLES		CI.	Vda	QBP	TCI		ERCEP			DD.		IBLES FR		C <sub>m</sub> T
Date Sept 10	@	Opp NO	GP / GS	Tot 0	Solo 0	Asst 0	<b>Sk</b>	<b>Yds</b> 0.0	0	TFL 0	<b>No</b>	Yds 0	<b>Lg</b> 0	<b>TD</b>	<b>PD</b>	<b>FF</b> 0	0	Yds 0	SpT 1
Sept 17	w.	LAC	p p	0	0	0	0.0	0.0	0	0	0	0	0	0	0	0	0	0	0
Sept 24	@	CLE	0	0	0	0	0.0	0.0	0	0	0	0	0	0	0	0	0	0	0
Oct 1	Ŭ	CIN	0	0	0	0	0.0	0.0	0	0	0	0	0	0	0	0	0	0	0
Oct 8	@	IND	0	0	0	0	0.0	0.0	0	0	0	0	0	0	0	0	0	0	0
Oct 15		BAL	0	0	0	0	0.0	0.0	0	0	0	0	0	0	0	0	0	0	0
Oct 29		ATL	0	0	0	0	0.0	0.0	0	0	0	0	0	0	0	0	0	0	0
Nov 2	@	PIT	0	0	0	0	0.0	0.0	0	0	0	0	0	0	0	0	0	0	0
Nov 12	@	TB	0	0	0	0	0.0	0.0	0	0	0	0	0	0	0	0	0	0	0
Nov 19	@	JAX	0	0	0	0	0.0	0.0	0	0	0	0	0	0	0	0	0	0	0
Nov 26		CAR	0	0	0	0	0.0	0.0	0	0	0	0	0	0	0	0	0	0	0
Dec 3		IND	0	0	0	0	0.0	0.0	0	0	0	0	0	0	0	0	0	0	0
Dec 11	@	MIA	0	0	0	0	0.0	0.0	0	0	0	0	0	0	0	0	0	0	0
Dec 17		HOU	0	0	0	0	0.0	0.0	0	0	0	0	0	0	0	0	0	0	0
Dec 24 Dec 31	@	SEA HOU	0	0	0	0	0.0	0.0	0	0	0	0	0	0	0	0	0	0	0
W18	•	JAX	0	0	0	0	0.0	0.0	0	0	0	0	0	0	0	0	0	0	0
2023 Totals			2 / 0	0	0	0	0.0	0.0	0	0	0	0	0	0	0	0	0	0	1
				T 4.0	W 50		MC	ONTY F	RICE (I	LB)	INIT		TIONO			E118	IDI 50		
Date		Орр	GP / GS	Tot	Solo		Sk	Yds	QBP	TFL	No	ERCEP Yds	Lg	TD	PD	FF	IBLES FR	Yds	SpT
Sept 10	@	NO	p	0	0	0	0.0	0.0	0	0	0	0	0	0	0	0	0	0	2
Sept 17		LAC	p	0	0	0	0.0	0.0	0	0	0	0	0	0	0	0	0	0	1
Sept 24	@	CLE	р	0	0	0	0.0	0.0	0	0	0	0	0	0	0	0	0	0	1
Oct 1	@	CIN	0	0	0	0	0.0	0.0	0	0	0	0	0	0	0	0	0	0	0
Oct 8 Oct 15	w	IND BAL	0	0	0	0	0.0	0.0	0	0	0	0	0	0	0	0	0	0	0
Oct 29		ATL	0	0	0	0	0.0	0.0	0	0	0	0	0	0	0	0	0	0	0
Nov 2	@	PIT	0	0	0	0	0.0	0.0	0	0	0	0	0	0	0	0	0	0	0
Nov 12	@	TB	0	0	0	0	0.0	0.0	0	0	0	0	0	0	0	0	0	0	0
Nov 19	@	JAX	0	0	0	0	0.0	0.0	0	0	0	0	0	0	0	0	0	0	0
Nov 26		CAR	0	0	0	0	0.0	0.0	0	0	0	0	0	0	0	0	0	0	0
Dec 3		IND	0	0	0	0	0.0	0.0	0	0	0	0	0	0	0	0	0	0	0
Dec 11	@	MIA	0	0	0	0	0.0	0.0	0	0	0	0	0	0	0	0	0	0	0
Dec 17		HOU	0	0	0	0	0.0	0.0	0	0	0	0	0	0	0	0	0	0	0
Dec 24	^	SEA	0	0	0	0	0.0	0.0	0	0	0	0	0	0	0	0	0	0	0
Dec 31 W18	@	HOU	0	0	0	0	0.0	0.0	0	0	0	0	0	0	0	0	0	0	0
2023 Totals		JAX	0 3 / 0	0	0	0	0.0	0.0	0	0	0	0	0	0	0	0	0	0	<b>4</b>
LULU I Utais			3 / 0		J	J	0.0	0.0	U	J		J	J	,	9	,	J	9	-

						J	EFFE	RY SI	MMON	IS (DL	_)								
				TAG	CKLES					Ť	<u> </u>	ERCEP	TIONS			FUN	/IBLES		
Date		Орр	GP / GS	Tot	Solo	Asst	Sk	Yds	QBP	TFL	No	Yds	Lg	TD	PD	FF	FR	Yds	Spl
Sept 10	@	NO	S	5	3	2	1.0	3.0	3	2	0	0	0	0	0	0	0	0	0
Sept 17		LAC	S	5	2	3	1.0	9.0	4	1	0	0	0	0	0	0	0	0	0
Sept 24	@	CLE	S	2	2	0	0.0	0.0	4	0	0	0	0	0	0	0	0	0	0
Oct 1		CIN	0	0	0	0	0.0	0.0	0	0	0	0	0	0	0	0	0	0	0
Oct 8	@	IND	0	0	0	0	0.0	0.0	0	0	0	0	0	0	0	0	0	0	0
Oct 15		BAL	0	0	0	0	0.0	0.0	0	0	0	0	0	0	0	0	0	0	0
Oct 29		ATL	0	0	0	0	0.0	0.0	0	0	0	0	0	0	0	0	0	0	0
Nov 2	_	PIT	0	0	0	0	0.0	0.0	0	0	0	0	0	0	0	0	0	0	0
Nov 12		TB	0	0	0	0	0.0	0.0	0	0	0	0	0	0	0	0	0	0	0
Nov 19	@	JAX	0	0	0	0	0.0	0.0	0	0	0	0	0	0	0	0	0	0	0
Nov 26		CAR	0	0	0	0	0.0	0.0	0	0	0	0	0	0	0	0	0	0	0
Dec 3		IND	0	0	0	0	0.0	0.0	0	0	0	0	0	0	0	0	0	0	0
Dec 11	@	MIA	0	0	0	0	0.0	0.0	0	0	0	0	0	0	0	0	0	0	0
Dec 17		HOU	0	0	0	0	0.0	0.0	0	0	0	0	0	0	0	0	0	0	0
Dec 24	_	SEA	0	0	0	0	0.0	0.0	0	0	0	0	0	0	0	0	0	0	0
Dec 31	@	HOU	0	0	0	0	0.0	0.0	0	0	0	0	0	0	0	0	0	0	0
W18		JAX	0	0	0	0	0.0	0.0	0	0	0	0	0	0	0	0	0	0	0
2023 Totals	3		3 / 3	12	7	5	2.0	12.0	11	3	0	0	0	0	0	0	0	0	0
							TE	AIR T	ART (D	DL)									
D. / .		•	05 / 55		CKLES		٥.		055	<b>TF</b> :		ERCEP			-		/IBLES		
Date		Opp	GP / GS	Tot	Solo	Asst	Sk	Yds	QBP	TFL	No	Yds	Lg	TD	PD	FF	FR	Yds	Sp
Sept 10	@	NO	S	5	3	2	0.0	0.0	0	1	0	0	0	0	0	0	0	0	0
Sept 17		LAC	S	2	2	0	0.0	0.0	1	1	0	0	0	0	0	0	0	0	0
Sept 24	@	CLE	S	3	3	0	0.0	0.0	2	1	0	0	0	0	0	0	0	0	0
Oct 1		CIN	0	0	0	0	0.0	0.0	0	0	0	0	0	0	0	0	0	0	0
Oct 8	@	IND	0	0	0	0	0.0	0.0	0	0	0	0	0	0	0	0	0	0	0
Oct 15		BAL	0	0	0	0	0.0	0.0	0	0	0	0	0	0	0	0	0	0	0
Oct 29		ATL	0	0	0	0	0.0	0.0	0	0	0	0	0	0	0	0	0	0	0
Nov 2		PIT	0	0	0	0	0.0	0.0	0	0	0	0	0	0	0	0	0	0	0
Nov 12		ТВ	0	0	0	0	0.0	0.0	0	0	0	0	0	0	0	0	0	0	0
Nov 19	@	JAX	0	0	0	0	0.0	0.0	0	0	0	0	0	0	0	0	0	0	0
Nov 26		CAR	0	0	0	0	0.0	0.0	0	0	0	0	0	0	0	0	0	0	0
Dec 3		IND	0	0	0	0	0.0	0.0	0	0	0	0	0	0	0	0	0	0	0
Dec 11	@	MIA	0	0	0	0	0.0	0.0	0	0	0	0	0	0	0	0	0	0	0
Dec 17		HOU	0	0	0	0	0.0	0.0	0	0	0	0	0	0	0	0	0	0	0
Dec 24		SEA	0	0	0	0	0.0	0.0	0	0	0	0	0	0	0	0	0	0	0
Dec 31	@	HOU	0	0	0	0	0.0	0.0	0	0	0	0	0	0	0	0	0	0	0
W18		JAX	0	0	0	0	0.0	0.0	0	0	0	0	0	0	0	0	0	0	0
2023 Totals	3		3 / 3	10	8	2	0.0	0.0	3	3	0	0	0	0	0	0	0	0	0
							KINE	DLE VI	LDOR	(CB)									
					CKLES							ERCEP					/IBLES		
Date		Opp	GP / GS		Solo		Sk	Yds		TFL	No		Lg	TD	PD	FF	FR	Yds	-
Sept 10	@	NO	p	1	1	0	0.0	0.0	0	0	0	0	0	0	0	0	0	0	0
Sept 17		LAC	DNP	0	0	0	0.0	0.0	0	0	0	0	0	0	0	0	0	0	0
Sept 24	@	CLE	IA	0	0	0	0.0	0.0	0	0	0	0	0	0	0	0	0	0	0
Oct 1		CIN	0	0	0	0	0.0	0.0	0	0	0	0	0	0	0	0	0	0	0
Oct 8	@	IND	0	0	0	0	0.0	0.0	0	0	0	0	0	0	0	0	0	0	0
Oct 15		BAL	0	0	0	0	0.0	0.0	0	0	0	0	0	0	0	0	0	0	0
Oct 29		ATL	0	0	0	0	0.0	0.0	0	0	0	0	0	0	0	0	0	0	0
Nov 2		PIT	0	0	0	0	0.0	0.0	0	0	0	0	0	0	0	0	0	0	0
Nov 12		TB	0	0	0	0	0.0	0.0	0	0	0	0	0	0	0	0	0	0	0
Nov 19	@	JAX	0	0	0	0	0.0	0.0	0	0	0	0	0	0	0	0	0	0	0
Nov 26		CAR	0	0	0	0	0.0	0.0	0	0	0	0	0	0	0	0	0	0	0
Dec 3		IND	0	0	0	0	0.0	0.0	0	0	0	0	0	0	0	0	0	0	0
Dec 11	@	MIA	0	0	0	0	0.0	0.0	0	0	0	0	0	0	0	0	0	0	0
Dec 17		HOU	0	0	0	0	0.0	0.0	0	0	0	0	0	0	0	0	0	0	0
Dec 24		SEA	0	0	0	0	0.0	0.0	0	0	0	0	0	0	0	0	0	0	0
D00 L.			0	0	0	0	0.0	0.0	0	0	0	0	0	0	0	0	0	0	0
Dec 31	@	HOU	U	0	0														
	@	JAX	0	0	0	0	0.0	0.0	0	0	0	0	0	0	0	0	0	0	0

						R	RASHA	AD WE	AVER	(OLE	3)								
				TAC	CKLES						INT	RCEP	TIONS			FUN	IBLES		
Date		Орр	GP / GS	Tot	Solo	Asst	Sk	Yds	QBP	TFL	No	Yds	Lg	TD	PD	FF	FR	Yds	SpT
Sept 10	@	NO	р	0	0	0	0.0	0.0	1	0	0	0	0	0	0	0	0	0	0
Sept 17		LAC	р	1	0	1	0.0	0.0	0	0	0	0	0	0	0	0	0	0	1
Sept 24	@	CLE	р	2	0	2	0.0	0.0	0	0	0	0	0	0	0	0	0	0	0
Oct 1		CIN	0	0	0	0	0.0	0.0	0	0	0	0	0	0	0	0	0	0	0
Oct 8	@	IND	0	0	0	0	0.0	0.0	0	0	0	0	0	0	0	0	0	0	0
Oct 15		BAL	0	0	0	0	0.0	0.0	0	0	0	0	0	0	0	0	0	0	0
Oct 29		ATL	0	0	0	0	0.0	0.0	0	0	0	0	0	0	0	0	0	0	0
Nov 2	@	PIT	0	0	0	0	0.0	0.0	0	0	0	0	0	0	0	0	0	0	0
Nov 12	@	TB	0	0	0	0	0.0	0.0	0	0	0	0	0	0	0	0	0	0	0
Nov 19	@	JAX	0	0	0	0	0.0	0.0	0	0	0	0	0	0	0	0	0	0	0
Nov 26		CAR	0	0	0	0	0.0	0.0	0	0	0	0	0	0	0	0	0	0	0
Dec 3		IND	0	0	0	0	0.0	0.0	0	0	0	0	0	0	0	0	0	0	0
Dec 11	@	MIA	0	0	0	0	0.0	0.0	0	0	0	0	0	0	0	0	0	0	0
Dec 17		HOU	0	0	0	0	0.0	0.0	0	0	0	0	0	0	0	0	0	0	0
Dec 24		SEA	0	0	0	0	0.0	0.0	0	0	0	0	0	0	0	0	0	0	0
Dec 31	@	HOU	0	0	0	0	0.0	0.0	0	0	0	0	0	0	0	0	0	0	0
W18		JAX	0	0	0	0	0.0	0.0	0	0	0	0	0	0	0	0	0	0	0
2023 Totals			3 / 0	3	0	3	0.0	0.0	1	0	0	0	0	0	0	0	0	0	1

Other Tackles: (none) Other Sacks: (none)

# 2023 TENNESSEE TITANS GAME-BY-GAME FIELD GOALS AND SCORING BY QUARTER

							TITA	NS						OPPO	NENTS
Date	Орр	1ST	2ND	3RD	4TH	ОТ	TOTAL	TITANS FIELD GOALS	1ST	2ND	3RD	4TH	ОТ	TOTAL	OPPONENTS FG
Sept 10	@ NO	6	3	0	6	0	15	N. Folk (50), (27), (31), (45), (29)	3	3	10	0	0	16	B. Grupe (26), (33), (52)
Sept 17	LAC	0	10	7	7	3	27	N.Folk (33), (41)	3	11	0	10	0	24	C. Dicker (27), (30), (33)
Sept 24	@ CLE	0	3	0	0	0	3	N. Folk (44)	3	10	7	7	0	27	D. Hopkins (48), (52)
Oct 1	CIN														
Oct 8	@ IND														
Oct 15	BAL														
Oct 29	ATL														
Nov 2	@ PIT														
Nov 12	@ TB														
Nov 19	@ JAX														
Nov 26	CAR														
Dec 3	IND														
Dec 11	@ MIA														
Dec 17	HOU														
Dec 24	SEA														
Dec 31	@ HOU														
W18	JAX														
2023 Totals		6	16	7	13	3	45		9	24	17	17	0	67	

2023 TENNESSEE TITANS GAME-BY-GAME SCORING										
Game 1: Titans @ Saints, Sept. 10, 2023										
Team	Qtr	Time	Play Description (Drive Plays-Yards, Time)	Titans	Saints					
Titans	1	13:40	N.Folk 50 yd. Field Goal (48, 1:16)	3	0					
Saints	1	10:18	B.Grupe 26 yd. Field Goal (9-67, 3:22)	3	3					
Titans	1	3:07	N.Folk 27 yd. Field Goal (11-66, 7:11)	6	3					
Saints	2	7:37	B.Grupe 33 yd. Field Goal (7-14, 2:17)	6	6					
Titans	2	1:40	N.Folk 31 yd. Field Goal (7-57, 2:49)	9	6					
Saints	3	9:25	B.Grupe 52 yd. Field Goal (7-60, 3:30)	9	9					
Saints	3	1:23	R.Shaheed 19 yd. pass from D.Carr (B.Grupe kick) (5-33, 1:45)	9	16					
Titans	4	11:12	N.Folk 45 yd. Field Goal (12-48, 5:11)	12	16					
Titans	4	2:17	N.Folk 29 yd. Field Goal (9-62, 4:25)	15	16					

Game 2: Chargers	@ Titans.	Sept. 17.	2023
------------------	-----------	-----------	------

Team	Qtr	Time Play Description (Drive Plays-Yards, Time)	Chargers	Titans
Chargers	1	3:46 C.Dicker 27 yd. Field Goal (11-39, 4:25)	3	0
Chargers	2	8:16 K.Allen 8 yd. pass from J.Herbert (J.Herbert-T.Pipkins pass) (8-47, 3:34)	11	0
Titans	2	7:09 D.Henry 1 yd. run (N.Folk kick) (3-75, 1:07)	11	7
Chargers	2	4:23 C.Dicker 30 yd. Field Goal (7-63, 2:46)	14	7
Titans	2	0:00 N.Folk 33 yd. Field Goal (9-60, 4:23)	14	10
Titans	3	10:08 R.Tannehill 12 yd. run (N.Folk kick) (9-75, 4:52)	14	17
Chargers	4	14:38 K.Allen 12 yd. pass from J.Herbert (C.Dicker kick) (7-80, 3:01)	21	17
Titans	4	2:22 N.Westbrook-Ikhine 4 yd. pass from R.Tannehill (N.Folk kick) (7-82, 3:38)	21	24
Chargers	4	0:00 C.Dicker 33 yd. Field Goal (10-60, 2:22)	24	24
Titans	5	5:02 N.Folk 41 yd. Field Goal (8-38, 4:30)	24	27

ritans	5	5:02	IV. FOIK	41	ya. F	ieia	Goai	(8-38
Game 3: Titans @ B	rowns	s, Sej	t. 24,	202	23			

Team	Qtr	Time	Play Description (Extra Point) (Drive Info)	Titans	Browns
Browns	1	7:49	D.Hopkins 48 yd. Field Goal (12-48, 7:11)	0	3
Titans	2	14:14	N.Folk 44 yd. Field Goal (49, 2:06)	3	3
Browns	2	9:39	J.Ford 19 yd. pass from D.Watson (D.Hopkins kick) (9-75, 4:35)	3	10
Browns	2	1:00	D.Hopkins 52 yd. Field Goal (7-46, 2:49)	3	13
Browns	3	5:49	J.Ford 3 yd. run (D.Hopkins kick) (11-85, 5:34)	3	20
Browns	4	6:51	A.Cooper 43 yd. pass from D.Watson (D.Hopkins kick) (10-64, 6:28)	3	27

### TITANS-SAINTS: GAME SUMMARY



### Week 1: Titans 15, Saints 16 Sunday, Sept. 10, 2023 • 12:00 p.m. CT • Caesars Superdome



In Week 1 of the 2023 season, the Titans traveled to New Orleans to face the Saints and fell by a score of 16-15. It was a game of field goals before the Saints scored the only touchdown of the day to take the lead and the win.

The Titans took a 3-0 lead on the first possession of the game off a 50-yard field goal from **K Nick Folk**. Titans were able to gain possession to set up the score after **S Amani Hooker** forced and recovered a fumble on the opening kickoff.

The Saints responded with a field goal of their own from **K Balke Grupe** after stringing together a nine-play 67-yard drive to tie it at 3-3.

The Titans then turned in an 11-play, 66-yard drive that ended with another field goal by Folk, this one from 27 yards, and it was 6-3 Tennessee at the 3:07 mark of the first quarter.

After another Grupe field goal made it 6-6 midway through the second quarter, Folk added his third field goal of the game, a 31-yard kick, making it 9-6 Titans with 1:40 remaining in the first half. The seven-play 57-yard field goal drive was highlighted by a 46-yard gain by **RB Derrick Henry** off a screen pass from **QB Ryan Tannehill**.

Tennessee held a 9-6 lead going into halftime after Hooker came up with his second takeaway of the day after intercepting **QB Derek Carr** with 37 seconds remaining in the half.

**S Marcus Maye** intercepted Tannehill on the opening drive of the second half at the New Orleans one-yard line. The Saints drove down and settled for another filed goal by Grupe to tie it 9-9.

Later in the third quarter, the Saints made the Titans pay after Tannehill's third interception of the game, as Carr connected with **WR Rashid Shaheed** for a 19-yard touchdown pass to make it 16-9 with 1:23 left to play in the stanza.

The Titans then strung together a 12-play 48-yard drive highlighted by three first down completions from Tannehill that culminated in a 45-yard field goal by Folk to make it 16-12

Folk made his fifth field goal of the day with 2:17 left to bring Tennessee within one. But the Titans never got the ball back, as the Saints offense converted two third-down opportunities to run out the clock and seal the victory.

SCORING					
	1	2	3	4	Final
Tennessee	6	3	0	6	15
New Orleans	3	3	10	0	16

TEAM	SCORING PLAY	TIME	
Titans	N.Folk 50 yd. Field Goal	1-13:40	
Saints	B.Grupe 26 yd. Field Goal	1-10:18	
Titans	N.Folk 27 yd. Field Goal	1-3:07	
Saints	B.Grupe 33 yd. Field Goal	2-7:37	
Titans	N.Folk 31 yd. Field Goal	2-1:40	
Saints	B.Grupe 52 yd. Field Goal	3-9:25	
Saints	R.Shaheed 19 yd. pass from D.Carr (B.Grupe kick)	3-1:23	
Titans	N.Folk 45 yd. Field Goal	4-11:12	
Titans	N.Folk 29 yd. Field Goal	4-2:17	

Missed FGs: None Attendance: 70,024 Time of Game: 3:17 Weather: Inside Referee: Ronald Torbert



**TEAM STATISTICS** 

	Titans	Saints
TOTAL FIRST DOWNS	16	15
THIRD DOWN EFFICIENCY	2-12-16.7%	7-16-43.8%
FOURTH DOWN EFFICIENCY	0-0-0.0%	0-0-0.0%
TOTAL NET YARDS	285	351
Plays - Avg.	59-4.8	64-5.5
NET YARDS RUSHING	104	69
Rushes - Avg.	22-4.7	27-2.6
NET YARDS PASSING	181	282
Sacks - Yards Lost	3-17	4-23
PASS ATT-COMP-INT	34-16-3	33-23-1
PUNTS - Avg.	3-35.7	5-48.2
Net Punting Average	33.7	40.8
PUNT RETURNS - Yards	4-37	2-6
KICKOFF RETURNS - Yards	0-0	5-110
INTERCEPTIONS - Yards	1-10	3-5
PENALTIES Number and Yards	6-45	7-45
FUMBLES Number and Lost	0-0	2-1
TOUCHDOWNS	0	1
EXTRA POINTS Made-Attempts	0-0	1-1
RED ZONE EFFICIENCY	0-3-0%	1-4-25%
GOAL TO GO EFFICIENCY	0-0-0%	0-1-0%
SAFETIES	0	0
GIVEAWAYS	3	2
TAKEAWAYS	2	3
TIME OF POSSESSION	31:20	28:40

TITANS STARTERS						SAINTS STARTERS					
OFFENSE	DEFE	NSE		OFF	ENS	SE .	DEFE	NSE			
WR 16 T. Burks	DL	96	D.Autry	WR	13	M.Thomas	RDE	96	C.Granderson		
TE 85 C.Okonkwo	DT	93	T.Tart	WR	12	C.Olave	DT	99	K.Saunders		
TE 88 T.Wesco	DT	98	J.Simmons	LT	70	T.Penning	DT	93	N.Shepherd		
LT 71 A.Dillard	DT	95	K.Peko	LG	74	J.Hurst	LDE	94	C.Jordan		
LG 77 P.Skoronski	LB	2	A.Al-Shaair	C/G	78	E.McCoy	LB	20	P.Werner		
C 55 A.Brewer	LB	50	J.Gibbens	RG	51	C.Ruiz	LB	56	D.Davis		
RG 60 D.Brunskill	OLB	58	H.Landry	RT	71	R.Ramczyk	SAM	53	Z.Baun		
RT 66 C.Hubbard	CB	0	S.Murphy-Bunting	TE	83	J.Johnson	LCB	29	P.Adebo		
WR 10 D.Hopkins	S	31	K.Byard	TE	87	F.Moreau	SS	6	M.Maye		
QB 17 R.Tannehill	S	37	A.Hooker	QB	4	D.Carr	FS	32	T.Mathieu		
RB 22 D.Henry	CB	26	K.Fulton	RB	21	J.Williams	RCB	23	M.Lattimore		

TITANS INDIVIDUAL STATISTICS							
Rushing		Att	Yds	Avg		Lg	TD
D.Henry		15	63	4.2		18	0
T.Spears		3	27	9.0		17	0
T.Burks		1	9	9.0		9	0
R.Tannehill		3	5	1.7		2	0
Total		22	104	4.7		18	0
Passing	Att	Cmp	Yds	TD	Lg	IN	Rt
R.Tannehill	34	16	198	0	46	3	28.8
Total	34	16	198	0	46	3	28.8
Receiving		No	Yds	Avg		Lq	TD

Receiving	No	Yds	Avg	Lg	TD
D.Hopkins	7	65	9.3	16	0
N.Westbrook-Ikhine	4	58	14.5	24	0
D.Henry	2	56	28.0	46	0
T.Burks	2	18	9.0	14	0
T.Spears	1	1	1.0	1	0
Total	16	198	12.4	46	0
			_		
Interceptions	No	Yds	Avg	Lg	TD
A.Hooker	1	10	10.0	10	0
Total	1	10	10.0	10	0

<u>Leading Tacklers (Press Box Totals)</u> K.Byard 9-6-3; E.Molden 8-6-2; J.Gibbens 7-6-1

Sacks: D.Autry 1.5; A.Key 1.5; J.Simmons 1 FF: S.Murphy-Bunting 1; A.Hooker 1 FR: A. Hooker 1

SAINTS	INDIVIDUAL	STATISTICS

Rushing		Att	Yds	Avg		Lg	TD
J.Williams		18	45	2.5		11	0
R.Shaheed		2	11	5.5		6	0
T.Jones		1	5	5.0		5	0
D.Carr		3	4	1.3		7	0
T.Hill		3	4	1.3		4	0
Total		27	69	2.6		11	0
Passing	Att	Cmp	Yds	TD	Lg	IN	Rt
D.Carr	33	23	305	1	45	1	96.1
Total	33	23	305	1	45	1	96.1
Receiving		No	Yds	Avg		Lg	TD

Receiving	No	Yds	Avg	Lg	TD
C.Olave	8	112	14.0	45	(
R.Shaheed	5	89	17.8	41	1
M.Thomas	5	61	12.2	25	(
J.Johnson	3	36	12.0	27	(
J.Williams	2	7	3.5	5	(
Total	23	305	13.3	45	1

interceptions	NO	rus	Avg	Lg	Iυ
M.Maye	1	5	5.0	5	0
M.Lattimore	1	0	0.0	0	0
P.Adebo	1	0	0.0	0	C
Total	3	5	1.7	5	0

### **Leading Tacklers (Press Box Totals)**

D.Davis 10-9-1; P. Werner 8-3-5

Sacks: C.Granderson 1.5; P. Werner 0.5;

C.Jordan 0.5; B.Bresee 0.5

FF: None FR: None

### **TITANS-CHARGERS: GAME SUMMARY**



### Week 2: Titans 27, Chargers 24 Sunday, Sept. 17, 2023 • 12:00 p.m. CT • Nissan Stadium



In Week 2 of the 2023 season, the Titans hosted the Los Angeles Chargers for their home opener and won in overtime by a score of 27-24. The win snapped an eight-game losing streak dating back to last season.

Los Angeles took a 3-0 lead in the first quarter after a failed fourth down try by the Titans put the Chargers in good field position early and K Cameron Dicker nailed his 27-yard attempt.

The Chargers then extended their lead to 11-0 after QB Justin Herbert found WR Keenan Allen for an eight-yard touchdown on fourth-and-four. The Chargers converted the two-point conversion when Herbert found RT Trey Pipkins III in the end zone.

The Titans answered with a three-play 75-yard touchdown drive, highlighted by a 70yard pass from QB Ryan Tannehill to WR Treylon Burks to put the ball at the Chargers five. RB Derrick Henry ran it for a one-yard score two plays later to make it 11-7.

Los Angeles then made it 14-7 with a 30-yard field goal by Dicker.

But the Titans cut that lead with a 33-yard field goal from K Nick Folk as time expired

Tennessee opened the second half with a nine-play 75-yard touchdown drive that included a nine-yard completion to WR DeAndre Hopkins on third-and-four to keep the drive alive followed by a 20-yard completion to TE Chig Okonkwo. After two penalties from the Chargers put the ball at the Los Angeles 12, Tannehill ran it in on an option keeper to take a 17-14 lead.

The Chargers reclaimed the lead at the beginning of the fourth quarter, finishing a seven-play, 80-yard touchdown drive with a 12-yard pass from Herbert to Allen.

The Titans then went up 24-21 with 2:22 left in the fourth quarter after a 49-yard pass from Tannehill to WR Chris Moore put the seven-play, 82-yard scoring drive in motion. Tannehill found WR Nick Westbrook-Ikhine, for a four-yard touchdown.

The Chargers answered by marching 68 yards down the field to the Tennessee seven-yard line. Facing third-and-three, OLB Harold Landry III sacked Herbert for an eight-yard loss to forced the Chargers to kick the game-tying field goal to send it to overtime

The Chargers started with the ball in overtime but the Titans forced a three-and-out allowing the offense to start at its own 39-yard line.  $\ensuremath{\mathbf{RB}}$   $\ensuremath{\mathbf{Tyjae}}$   $\ensuremath{\mathbf{Spears}}$  started the drive with a 14-yard run. Henry then caught a 6-yard pass and ran for four yards on two attempts to get the next first down. Tannehill then found Hopkins for a 14-yard completion to put the Titans in field goal range. As rain started pouring down, Folk drilled the 41-yard game-winning field goal.

SCORING							
	1	2	3	4	ОТ	Final	
Los Angeles	3	11	0	10	0	24	
Tennessee	0	10	7	7	3	27	

TEAM	SCORING PLAY	TIME
Chargers	C.Dicker 27 yd Field Goal	1-3:46
Chargers	K.Allen 8 yd pass from J.Herbert (J.Herbert-Ti.Pipkins pass)	2-8:16
Titans	D.Henry 1 yd. run (N.Folk kick)	2-7:09
Chargers	C.Dicker 30 yd Field Goal	2-4:23
Titans	N.Folk 33 yd. Field Goal	2-0:00
Titans	R.Tannehill 12 yd. run (N.Folk kick)	3-10:08
Chargers	K.Allen 12 yd pass from J.Herbert (C.Dicker)	4-14:38
Titans	N.Westbrook-Ikhine 4 yd. pass from R.Tannehill	4-2:22
Chargers	C.Dicker 33 yd. Field Goal	4-0:00
Titans	N.Folk 41 yd. Field Goal	5-5:02

Missed FGs: None Attendance: 67 438 Time of Game: 3:02

Weather: 64°, Cloudy, Wind NW 11 mph

Referee: Alan Eck



TEAM STATISTICS

	Chargers	Titans
TOTAL FIRST DOWNS	19	22
THIRD DOWN EFFICIENCY	2-14-14.3%	6-13-46.2%
FOURTH DOWN EFFICIENCY	3-3-100.0%	0-1-0.0%
TOTAL NET YARDS	342	341
Plays - Avg.	65-5.3	63-5.4
NET YARDS RUSHING	61	141
Rushes - Avg.	21-2.9	34-4.1
NET YARDS PASSING	281	200
Sacks - Yards Lost	3-24	5-46
PASS ATT-COMP-INT	41-27-0	24-20-0
PUNTS - Avg.	6-39.0	5-61.2
Net Punting Average	37.2	44.6
PUNT RETURNS - Yards	4-63	2-11
KICKOFF RETURNS - Yards	1-24	0-0
INTERCEPTIONS - Yards	0-0	0-0
PENALTIES Number and Yards	4-43	7-45
FUMBLES Number and Lost	0-0	0-0
TOUCHDOWNS	2	3
EXTRA POINTS Made-Attempts	2-2	3-3
RED ZONE EFFICIENCY	2-5-40%	3-4-75%
GOAL TO GO EFFICIENCY	0-1-0%	2-2-100%
SAFETIES	0	0
GIVEAWAYS	0	0
TAKEAWAYS	0	0
TIME OF POSSESSION	28:09	36:49

CHA	RGI	ERS STARTE	RS			TITA	TITANS STARTERS				
OFF	ENS	E	DEFE	NSE		OFF	ENS	SE .	DEFENSE		
WR	81	M.Williams	OLB	52	K.Mack	WR	10	D.Hopkins	DL	96	D.Autry
WR	13	K.Allen	DL	98	A.Johnson	WR	16	T. Burks	DT	93	T.Tart
LT	70	R.Slater	OLB	45	T.Tuipulotu	LT	71	A.Dillard	DT	98	J.Simmons
LG	77	Z.Johnson	DL	51	S.Joseph	LG	77	X.Newman	DT	95	K.Peko
С	63	C.Linsley	LB	9	K.Murray	С	55	A.Brewer	LB	2	A.Al-Shaair
RG	68	J.Salyer	LB	31	N.Niemann	RG	60	D.Brunskill	LB	50	J.Gibbens
RT	79	T.Pipkins	DB	36	J.Taylor	RT	66	C.Hubbard	OLB	58	H.Landry
TE	89	D.Parham	CB	27	J.Jackson	TE	85	C.Okonkwo	S	24	E.Molden
TE	7	G.Everett	CB	26	A.Samuel	WR	10	N.Westbrook-likhine	CB	21	R.McCreary
QB	10	J.Herbert	S	32	A.Gilman	QB	17	R.Tannehill	CB	0	S.Murphy-Bunting
RB	25	J.Kelley	S	3	D.James	RB	22	D.Henry	S	31	K.Byard

CHARGERS INDIVIDUAL STATISTICS									
Rushing	Att	Yds	Avq	Lg	TD				
J.Kelley	13	39	3.0	15	0				
D.Davis	1	10	10.0	10	0				
E.Dotson	4	6	1.5	2	0				
M.Williams	1	3	3.0	3	0				
I.Spiller	1	3	3.0	3	0				
J.Herbert	1	0	0.0	0	0				
Total	21	61	2.9	15	0				

Passing	Att	Cmp	Yds	TD	Lg	IN	Rt
J.Herbert	41	27	305	2	42	0 1	04.2
Total	41	27	305	2	42	0 1	04.2
Receiving		No	Yds	Avg		Lg	TD
K.Allen		8	111	13.9		42	2
M.Williams		8	83	10.4		20	0
G.Everett		3	47	15.7		29	0
J.Palmer		3	13	4.3		6	0
E.Dotson		2	13	6.5		7	0
S.Smartt		1	24	24.0		24	0
Q.Johnston		1	7	7.0		7	0
D.Parham		1	7	7.0		7	0
Total		27	305	11.3		42	2
Interceptions None		No	Yds	Avg		Lg	TD
Total		0	0	0.0		0	0

Leading Tacklers (Press Box Totals)

D.James 11-7-4; K.Murray 10-5-5;

N.Niemman 8-4-4

Sacks: J.Bosa 2; K.Murray 1; T.Tuipulotu 1;

M.Fox 1 FF: None FR: None

TITANS	INDIVIDUAL	STATISTICS

Rushing		Att	Yds	Avg		Lg	TD
D.Henry		25	80	3.2		23	1
T.Spears		8	49	6.1		14	0
R.Tannehill		1	12	12.0		12	1
Total		34	141	4.1		23	2
Passing	Att	Cmp	Yds	TD	Lg	IN	Rt
R.Tannehill	24	20	246	1	70	0 ′	123.3
Total	24	20	246	1	70	0 ′	123.3
				_			
Receiving		No	Yds	Avg		Lg	TD

Interceptions	No	Yds	Avg	Lq	TD
Total	20	246	12.3	70	1
C.Moore	1	49	49.0	49	0
T.Spears	2	6	3.0	4	0
D.Henry	3	15	5.0	9	0
N.Westbrook-Ikhine	3	25	8.3	14	1
T.Burks	3	76	25.3	70	0
C.Okonkwo	4	35	8.8	20	0
D.Hopkins	4	40	10.0	14	U

Leading Tacklers (Press Box Totals)
K.Byard 12-7-5; T.Avery 8-7-1; A.Al-Shaair 8-5-3

0.0

Sacks: J.Simmons 1; D.Autry 1; H.Landry 1

FF: None

None Total

FR: None

### **TITANS-BROWNS: GAME SUMMARY**



### Week 3: Titans 3, Browns 27 Sunday, Sept. 24, 2023 • 1:00 p.m. ET • Cleveland Browns Stadium



TIME

In Week 3 of the 2023 season, the Titans traveled to Cleveland to face the Browns and fell by a score of 27-3.

Cleveland got on the board first on their opening drive with a 48-yard field goal by  ${\bf K}$  **Dustin Hopkins.** 

After both teams traded punts, **CB Sean Murphy-Bunting** stripped **WR Elijah Moore** and recovered the fumble at the Cleveland 17-yard line. But the offense was forced to settle for a 44-yard field goal by **K Nick Folk** to tie the game at 3-3 to open the second quarter.

The Browns reclaimed the lead on the following drive. **QB DeShaun Watson** found **RB Jerome Ford** for the 19-yard touchdown. The Titans were called for pass interference twice on the drive which put the Browns at the Tennessee 30-yard line.

Cleveland extended its lead on their next drive with a 52-yard field goal from Hopkins to make it 13-3 with one minute remaining in the first half. **QB Ryan Tannehill** drove the team down to the Cleveland 11-yard line with the help of two big receptions, a 26-yard completion to **WR DeAndre Hopkins** and a 33-yard completion to **WR Chris Moore**. But the scoring drive was thwarted as Tannehill was sacked on third-and-10 as time ran out.

The Browns then moved ahead 20-3 midway through the third quarter with a 11-play, 85-yard drive that culminated in a three-yard rushing touchdown by Ford.

Tennessee was unable to get anything going on offense as they punted on back-to-back possessions. The Browns scored a final time with 6:51 left in the game when Watson found **WR Amari Cooper** for a 43-yard touchdown.

The deficit proved too large for the Titans to overcome as Tennessee fell on the road to Cleveland.

SCORING						
	1	2	3	4	Final	
Tennessee	0	3	0	0	3	
Cleveland	3	10	7	7	27	

ILAM	SCORING FLAT	I IIVI L	
Browns	D.Hopkins 48 yd. Field Goal	1-7:49	
Titans	N.Folk 44-yd. Field Goal	2-14:14	
Browns	J.Ford 19 yd. pass from D.Watson (D.Hopkins kick)	2-9:39	
Browns	D.Hopkins 52 yd. Field Goal	2-1:00	
Browns	J.Ford 3-yd. run (D.Hopkins kick)	3-5:49	
Browns	A.Cooper 43 yd. pass from D.Watson (D.Hopkins kick)	4-6:51	

Missed FGs: None Attendance: 67,919 Time of Game: 2:48

Weather: 68°, Sun/Clouds, Wind NE 5 mph

SCOPING PLAY

Referee: Craig Wrolstad



**TEAM STATISTICS** 

	Titans	Browns
TOTAL FIRST DOWNS	6	23
THIRD DOWN EFFICIENCY	2-12-16.7%	5-13-46.2%
FOURTH DOWN EFFICIENCY	1-1-100.0%	1-1-100.0%
TOTAL NET YARDS	94	341
Plays - Avg.	45-2.1	67-5.1
NET YARDS RUSHING	26	78
Rushes - Avg.	15-1.7	31-2.5
NET YARDS PASSING	68	263
Sacks - Yards Lost	5-36	3-26
PASS ATT-COMP-INT	25-13-0	33-27-0
PUNTS - Avg.	7-53.4	3-46.3
Net Punting Average	46.1	42.0
PUNT RETURNS - Yards	1-13	2-11
KICKOFF RETURNS - Yards	1-21	1-26
INTERCEPTIONS - Yards	0-0	0-0
PENALTIES Number and Yards	8-80	5-46
FUMBLES Number and Lost	1-0	3-1
TOUCHDOWNS	0	3
EXTRA POINTS Made-Attempts	0-0	3-3
RED ZONE EFFICIENCY	0-2-0%	2-2-100%
GOAL TO GO EFFICIENCY	0-0-0%	1-1-100%
SAFETIES	0	0
GIVEAWAYS	0	1
TAKEAWAYS	1	0
TIME OF POSSESSION	21:31	38:29

TIT/	NS:	STARTERS				BRC	)WN	S STARTERS			
OFF	ENS	Ε	DEFE	ENSE		OFF	ENS	E	DEFE	NSE	
WR	10	D.Hopkins	OLB	49	A.Key	WR	2	A.Cooper	DE	95	M.Garrett
WR	16	T. Burks	DT	98	J.Simmons	LT	71	J.Wills	DT	96	J.Elliott
LT	71	A.Dillard	DT	93	T.Tart	LG	75	J.Bitonio	DT	94	D.Tomlinson
LG	75	D.Radunz	DT	95	K.Peko	С	55	E.Pocic	DE	99	Z.Smith
С	55	A.Brewer	LB	57	L.Gifford	RG	77	W.Teller	LB	6	J.Owusu-Koramoah
RG	60	D.Brunskill	LB	2	A.Al-Shaair	RT	79	D.Jones	LB	5	A.Walker
RT	66	C.Hubbard	LB	50	J.Gibbens	TE	85	D.Njoku	LB	44	S.Takitaki
TE	85	C.Okonkwo	S	37	A.Hooker	TE	88	H.Bryant	CB	21	D.Ward
TE	88	T.Wesco	CB	26	K.Fulton	WR	11	D.Peoples-Jones	S	22	G.Delpit
QB	17	R.Tannehill	CB	0	S.Murphy-Bunting	QB	4	D.Watson	S	1	J.Thornhill
RB	22	D.Henry	S	31	K.Byard	RB	34	J.Ford	CB	23	M.Emerson

QB 17 RB 22	R.Tanne D.Henry		CB 0 S 3	_	.Murph .Byard	ny-Buntir				
Т	ITANS IN	DIVID	UAL S	TATIS	TICS					
Rushing		Att	Yds	Avg	Lo	a TD				
D.Henry		11	20	1.8		9 0				
T.Spears		4	6	1.5		5 0				
Total		15	26	1.7	9	9 0				
Passing	Att	Cmp		TD	Lg IN	l Rt				
R.Tanneh	nill 25	13	3 104	0	33 (	62.8				
Total	25	13	3 104	0	33 (	62.8				
Receivin	α	No	Yds	Ava	Lg	a TD				
T.Spears	<b>3</b>	4	3	0.8		5 0				
D.Hopkin	s	3	48	16.0	20					
C.Okonk		3	7	2.3	(	6 0				
C.Moore		2	41	20.5	3	3 0				
T.Burks		1	5	5.0		5 0				
Total		13	104	8.0	3	3 0				
Intercept	tions	No	Yds	Avg	Lg	a TD				
None										
Total		0	0	0.0	(	0 0				
Leading Tacklers (Press Box Totals) A.Hooker 11-9-2; R.McCreary 10-5-5  Sacks: A.Al-Shaair 1; D.Autry 1; R.McCreary 1; FF: Autry 1; S.Murphy-Bunting 1										
FR: S.Mi	irphy-Bun	ting 1	J							

### **BROWNS INDIVIDUAL STATISTICS**

Rushing		Att	Yds	Avg	L	g	TD
P.Strong		6	27	4.5	9	9	0
J.Ford		10	18	1.8	9	9	1
D.Watson		4	16	4.0	10	0	0
K.Hunt		5	13	2.6		5	0
H.Bryant		2	4	2.0	:	2	0
M.Goodwin		1	1	1.0		1	0
E.Moore		3	-1	-0.3		2	0
Total		31	78	2.5	10	0	1
Passing	Att	Cmp	Yds	TD	Lg IN	ı	Rt
D.Watson	33	27		2	43 (	) 1:	23.4
Total	33	27	289	2	43 (	1:	23.4
Receiving		No	Yds	Avg	L		TD
E.Moore		9	49	5.4	14	4	0
A.Cooper		7	116	16.6	4:	3	1
D.Njoku		4	20	5.0		7	0
D.Peoples-Jone	es	3	49	16.3	2	9	0
J.Ford		2	33	16.5	19	9	1
K.Hunt		2	22	11.0	13	3	0
Total		27	289	10.7	4	3	2
Interceptions		No	Yds	Avg	L	g	TD
None							
Total		0	0	0.0	(	0	0

**Leading Tacklers (Press Box Totals)** 

M.Garrett 5-4-1; J.Owusu-Koramoah 5-3-2

Sacks: M.Garrett 3.5; A.Wright 1; O.Okoronkwo

FF: M.Garrett 1 FR: None



# TENNESSEETHANS MISCELLANEOUS STATISTICS

TENNESSEE TITANS RECORD WHEN																							
	20 W	23 L	20 W	)22 L	20 W	21 L	20 W	20 L	20 W	19 L	20 W	18 L	20 W	)17 L	20 W	16 L	20 W	15 L	20 W	14 L	10- W	-YR. <sup>·</sup> L	TOTAL Pct.
Overall Record Home Away	1 1 0	2 0 2	7 3 4	10 5 5	12 7 5	5 2 3	11 5 6	5 3 2	9 4 5	7 4 3	9 6 3	7 2 5	9 6 3	7 2 5	9 5 4	7 3 4	3 1 2	13 7 6	2 1 1	14 7 7	72 39 33	77 35 42	0.483 0.527 0.440
By Month September October November December January	1 0 0 0	2 0 0 0	1 4 2 0 0	2 0 2 5 1	2 4 2 2 2	1 1 2 1 0	3 2 3 2 1	0 1 2 2 0	2 2 2 3 0	2 2 1 2 0	3 0 2 4 0	1 3 2 1 0	2 2 3 2 0	1 2 1 3 0	1 3 2 2 1	2 2 2 1 0	1 0 1 1 0	2 3 4 3 1	1 1 0 0	3 3 4 4 0	17 18 17 16 4	16 17 20 22 2	0.515 0.514 0.459 0.421 0.667
vs. AFC South East West North	1 0 0 1 0	1 0 0 0 1	5 3 0 2 0	7 3 1 2 1	8 5 2 1 0	4 1 2 0 1	8 5 1 1	4 1 0 0 3	7 3 0 3 1	5 3 1 1 0	5 3 2 0 0	7 3 2 1 1	8 5 0 0 3	4 1 1 1	6 2 1 2 1	6 4 0 2 0	1 1 0 0 0	11 5 4 1 1	2 1 0 1 0	10 5 1 0 4	51 28 6 11 6	59 26 12 8 13	0.464 0.519 0.333 0.579 0.316
vs. NFC South East North West	0 0 0 0	1 1 0 0 0	2 0 1 1 0	3 0 3 0 0	4 1 0 0 3	1 0 0 0 1	3 0 0 3 0	1 0 0 1 0	2 2 0 0 0	2 2 0 0 0	4 0 4 0 0	0 0 0 0	1 0 0 0 1	3 0 0 0 3	3 0 0 3 0	1 0 0 1 0	2 2 0 0 0	2 2 0 0 0	0 0 0 0	4 0 4 0 0	21 5 5 7 4	18 5 7 2 4	0.538 0.500 0.417 0.778 0.500
Playing Conditions On grass On synthetic grass Outdoors Indoors Day Night Temp. 85 or higher Temp. 32 or lower	0 1 1 0 1 0 0	1 1 1 1 2 0 0	5 2 6 1 6 1 0	8 2 10 0 6 4 0	8 4 11 1 9 3 0	3 2 5 0 5 0 0	8 3 9 2 9 2 0 0	4 1 5 0 3 2 0 1	6 3 7 2 9 0 0	7 0 7 0 6 1 1	7 2 9 0 7 2 1	4 3 5 2 5 2 1 0	8 1 9 0 8 1 1	6 1 6 1 6 1 1	8 1 8 1 8 1 1	5 2 5 2 7 0 1	2 1 2 1 3 0 0	9 4 11 2 12 1 0	2 0 2 0 2 0 0 0	11 3 14 0 12 2 0 1	54 18 64 8 62 10 3 3	58 19 69 8 64 13 4 3	0.482 0.486 0.481 0.500 0.492 0.435 0.429 0.500
In white jerseys In navy jerseys In light blue jerseys	1 0 0	2 0 0	3 2 2	5 4 1	4 5 3	3 2 0	7 3 1	1 2 2	4 3 2	5 1 1	5 3 1	4 2 1	2 6 1	4 1 2	3 4 2	6 1 0	1 2 0	6 6 1	2 0 0	13 1 0	32 28 12	49 20 8	0.395 0.583 0.600
Following a win Following a loss	0 1	1 0	5 2	2 7	8 4	3 1	6 4	4 1	4 4	4	6 3	3	5 4	3	3 6	5 1	0 2	3 10	0	2 12	37 31	30 41	0.552 0.431
Win coin toss Lose coin toss	1 0	2 0	2 5	6 4	7 5	2	2 9	3 2	6 3	3 4	4 5	0 7	4 5	4 3	6 3	5 2	2 1	5 8	2 0	10 4	36 36	40 37	0.474 0.493
Titans score on 1st drive Opp. scores on 1st drive Titans score first Opponent scores first	0 0 0 1	1 1 1 1	3 1 5 2	3 4 6 4	2 3 7 5	1 3 2 3	7 1 10 1	1 4 1 4	3 6 3 6	0 2 1 6	5 3 6 3	3 4 3 4	5 3 7 2	1 4 1 6	3 2 6 3	2 6 3 4	1 1 2 1	3 6 5 8	0 1 0 2	2 6 5 9	29 21 46 26	17 40 28 49	0.630 0.344 0.622 0.347
Lead after 1 quarter Tied after 1 quarter Trail after 1 quarter	0 0 1	1 0 1	5 2 0	3 4 3	6 2 4	2 0 3	7 2 2	1 0 4	2 5 2	1 3 3	7 0 2	2 0 5	5 3 1	0 2 5	6 1 2	1 0 6	2 0 1	2 3 8	0 1 1	5 1 8	40 16 16	18 13 46	0.690 0.552 0.258
Lead at half Tied at half Trail at half	0 0 1	1 0 1	6 0 1	3 2 5	8 0 4	2 0 3	8 1 2	1 0 4	5 3 1	1 0 6	4 2 3	0 0 7	6 1 2	1 1 5	7 0 2	1 0 6	2 0 1	2 1 10	2 0 0	5 1 8	48 7 17	17 5 55	0.738 0.583 0.236

	20	)23		22	_	21	20	20	_	19	-	18	_	17	_	16	_	15	_	14		-YR.	TOTAL
	W	L	W	L	W	L	W	L	W	L	W	L	W	L	W	L	W	L	W	L	W	L	Pct.
Lead after 3 quarters	1	0	7	4	8	1	8	0	5	1	6	0	6	1	7	0	2	3	2	3	52	13	0.800
Tied after 3 quarters	0	0	0	2	1	0	1	0	2	1	0	0	1	2	0	0	0	0	0	0	5	5	0.500
Trail after 3 quarters	0	2	0	4	3	4	2	5	2	5	3	7	2	4	2	7	1	10	0	11	15	59	0.203
Outcome 7 points or less	1	1	5	6	6	2	7	2	3	3	4	3	6	4	6	3	2	6	1	4	41	34	0.547
Outcome 3 points or less	1	1	1	3	6	1	4	1	3 2	3 2	4 3	3 2	6 2	4 1	6 4	0	1	4	1	3	25	18	0.581
·			•		•		•						•		•		•						
In Overtime	1	0	0	1	2	1	2	0	0	0	1	0	1	0	0	0	1	0	0	0	8	2	0.800
Score 20 or more points	1	0	4	2	12	1	10	3	9	3	7	1	7	2	6	3	3	3	1	4	60	22	0.732
Allow 20 or fewer points	0	1	6	5	7	1	4	0	6	4	7	2	7	2	5	1	1	4	2	2	45	22	0.672
Outgain opponent	0	0	2	1	7	3	7	1	4	4	6	1	5	1	5	3	3	4	1	3	40	21	0.656
Even yardage	0	0	0	0	0	0	0	0	0	0	0	0	0	0	0	0	0	0	0	0	0	0	0.000
Out-rush opponent	1	1	6	8	9	4	9	2	8	3	5	1	8	1	8	4	3	4	1	2	58	30	0.659
Out-pass opponent	0	0	1	2	3	1	4	1	2	3	3	2	2	3	2	3	2	5	1	6	20	26	0.435
+ Turnover Margin	0	1	3	4	8	1	7	1	5	3	4	1	4	0	5	2	2	1	2	1	40	15	0.727
Even turnover margin	1	0	2	2	2	0	3	1	3	0	5	0	4	3	2	1	0	5	0	3	22	15	0.595
- Turnover margin	0	1	2	4	2	4	1	3	1	4	0	6	1	4	2	4	1	7	0	10	10	47	0.175
Titans 300+ yards	1	0	4	5	Ιo	1	I 10	2	I 7	1	l 6	2	l 5	1	I 7	6	Ιa	2	I 1	9	52	40	0.565
Titans –300 yards	0	2	3	5 5	8 4	4 1	10 1	2	7 2	4 3	6 3	3 4	5 4	4 3	7 2	6 1	3 0	3 10	1	5	20	37	0.351
ritaris -500 yarus	U	_	3	J	1 7		ı '	0		3	J	7	1 7	J	~	'	1 0	10	'	3	20	31	0.551
Titans 30+ rushes	1	0	4	2 8	8	3	10	1	5 4	0	6	1	6	0	5	1	2	1	1	1	48	10	0.828
Titans –30 rushes	0	2	3	8	4	2	1	4	4	0 7	6 3	6	6	0 7	5 4	6	1	12	1	13	24	67	0.264
Time of wasa 20:00 .	4	4	I 4	2	l۵	4	I -	0	La	_	۱ ۵	_	l c	4	I -	4	l۵	•	ı ,	4	45	27	0.625
Time of poss. 30:00 +	1 0	1 1	3	3 7	9	4 1	4	0 5	8	2 5	6 3	2 5	6	1 6	7 2	4 3	3 0	6 7	1	4 10	45 27	27 50	0.625
Time of poss. – 30:00	U	1	3	1	3	'	4	5	8	5	3	5	3	О	2	3	U	,	1	10	21	50	0.331
Have 100-yard rusher	0	0	4	5	5	3	8	2	6	0	2	0	3	0	3	2	1	0	0	0	32	12	0.727
(D. Foreman)	-	-	-	-	1	2	0	0	-	-	-	-	-	-	-	-	-	-	-	-	1	2	0.333
(D. Henry)	0	0	4	5	4	1	8	2	6	0	2	0	2	0	0	0	-	-	-	-	26	8	0.765
(D. Hilliard)	-	-	0	0	0	1	-	-	-	-	-	-	-	-	-	-	-	-	-	-	0	1	0.000
(M. Mariota)	-	-	-	-	-	-	-	-	0	0	0	0	0	0	0	0	1	0	-	-	1	0	1.000
(D. Murray	-	-	-	-	-	-	-	-	-	-	-	-	1	0	3	2	-	-	-	-	4	2	0.667
Have 100-yard receiver	0	0	2	0	5	1	8	3	4	1	3	1	0	1	4	1	2	2	0	4	28	14	0.667
(A. Brown) (T. Burks)	0	0	1	0	3	0	3	1	4	1 -	-	-	-	-	<del>-</del>	-	-	-	-	-	10 1	2 0	0.833
(C. Davis)	- -	U	'	-	_	-	3	2	0	0	2	0	0	0	_	-	-	-	-	-	5	2	1.000 0.714
(A. Firkser)	_	_	-	_	0	0	1	0	0	0	0	0	-	<u>-</u>	-	_				_	1	0	1.000
(D. Green-Beckham)	_	_	_	_	-	-		-	_	-	-	-	_	_	l <u>-</u>	_	1	1	_	_	1	1	0.500
(M. Johnson)	_	_	_	_	1	0	_	-	_	-	_	_	_	_	_	_	-	-	_	-	1	0	1.000
(J. Jones)	-	_	-	-	1	0	-	-	-	_	-	_	-	-	-	-	-	-	-	-	1	0	1.000
(R. Matthews)	-	-	-	-	-	-	-	-	-	-	0	0	0	1	2	1	-	-	-	-	2	2	0.500
(K. Raymond)	-	-	-	-	-	-	1	0	0	0	-	-	-	-	-	-	-	-	-	-	1	0	1.000
(T. Sharpe)	-	-	-	-	-	-	-	-	0	0	0	1	0	0	0	0	-	-	-	-	0	1	0.000
(T. Taylor)	-	-	-	-	-	-	-	-	-	-	1	0	0	0	-	-	-	-	-	-	1	0	1.000
(D. Walker)	-	-	-	-	-	-	-	-	0	0	0	0	0	0	1	0	0	1	0	2	1	3	0.250
(N. Washington)	-	-	-	-	-	-	-	-	-	-	-	-	-	-	-	-	-	-	0	1	0	1	0.000
(N. Westbrook-Ikhine)	0	0	1	0	0	1	0	0	-	-	-	-	-	-	- 1	-	-	-	-	-	1	1	0.500
(K. Wright)	0	0	1	0	1	- 1	- 2	- 1	2	2	4	- 1	4	- 1	1 0	0 1	1	0 1	0	1 1	9	1	0.667 0.500
Have 300-yard passer (M. Mariota)	U	- -	'	- -	Ι'	1 -	2	1	2	1	1	1	1 1	1	0	1	1	1	U	-	3	9 5	0.500 0.375
(R. Tannehill)	0	0	1	0	1	1	2	1	2	1		-		-	_	-		-	_	-	6	3	0.375
(Z. Mettenberger)	-	-		-		-	_	-	-	-	-	_	-	_	<u>-</u>	_	0	0	0	1	ő	1	0.007
Oppon. 100-yard rusher	0	0	0	1	1	0	2	1	0	2	1	2	0	1	0	1	0	3	0	7	4	18	0.182
Oppon. 100-yard receiver	1	2	2	6	3	1	5	2	5	3	3	3	2	4	5	4	2	5	1	6	29	36	0.446
Oppon. 300-yard passer	1	1	3	5	4	1	4	2	5	0	2	1	2	2	5	2	2	1	1	3	29	18	0.617
- · · · · · · · · · · · · · · · · · · ·			•		-		-	Į.	•		-		-		-		-		-		-		

### **2023 TENNESSEE TITANS SUPERLATIVES**

### **TITANS**

LONGEST RUN FROM SCRIMMAGE:	23	by Derrick Henry vs. L.A. Chargers, 9/17
LONGEST PASS COMPLETION:	70	by Ryan Tannehill to Treylon Burks vs. L.A. Chargers, 9/17
LONGEST PUNT RETURN:	14	by Kearis Jackson at New Orleans, 9/10
LONGEST KICKOFF RETURN:	21	by Tyjae Spears at Cleveland, 9/24
LONGEST INTERCEPTION RETURN:	10	by Amani Hooker at New Orleans, 9/10
LONGEST PUNT:	74	by Ryan Stonehouse at Cleveland, 9/24
LONGEST FIELD GOAL:	50	by Nick Folk at New Orleans, 9/10
MOST RUSHING ATTEMPTS:	25	by Derrick Henry vs. L.A. Chargers, 9/17

MOST YARDS RUSHING:

MOST PASSES ATTEMPTED:

MOST YARDS PASSING:

MOST PASSES CAUGHT:

MOST YARDS ON RECEPTIONS:

MOST TOUCHDOWN PASSES:

MOST INTERCEPTIONS THROWN:

25 by Defrick Henry vs. L.A. Chargers, 9/17

by Ryan Tannehill vs. L.A. Chargers, 9/17

by DeAndre Hopkins at New Orleans, 9/10

by Ryan Tannehill vs. L.A. Chargers, 9/17

by Ryan Tannehill at New Orleans, 9/10

MOST RUSHING TOUCHDOWNS: 1 by Derrick Henry and Ryan Tannehill vs. L.A. Chargers, 9/17

MOST TOUCHDOWN RECEPTIONS: 1 by Nick Westbrook-Ikhine vs. L.A. Chargers, 9/17

# OPPONENTS

LONGEST RUN FROM SCRIMMAGE:	15	by Joshua Kelley vs. L.A. Chargers, 9/17
LONGEST PASS COMPLETION:	45	by Derek Carr to Chris Olave at New Orleans, 9/10
LONGEST PUNT RETURN:	20	by Derius Davis vs. L.A. Chargers, 9/17
LONGEST KICKOFF RETURN:	27	by Rashid Shaheed at New Orleans, 9/10
LONGEST INTERCEPTION RETURN:	5	by Marcus Maye at New Orleans, 9/10
LONGEST PUNT:	53	by Corey Bojorquez at Cleveland, 9/24
LONGEST FIELD GOAL:	52	Twice, last by Dustin Hopkins at Cleveland, 9/24
MOST RUSHING ATTEMPTS:	18	by Jamaal Williams at New Orleans, 9/10
MOST YARDS RUSHING:	45	by Jamaal Williams at New Orleans, 9/10
MOST PASSES ATTEMPTED:	41	by Justin Herbert vs. L.A. Chargers, 9/17
MOST YARDS PASSING:	305	Twice, last by Justin Herbert vs. L.A. Chargers, 9/17
MOST PASSES CAUGHT:	9	by Elijah Moore at Cleveland, 9/24
MOST YARDS ON RECEPTIONS:	116	by Amari Cooper at Cleveland, 9/24
MOST TOUCHDOWN PASSES:	2	Twice, last by Deshaun Watson at Cleveland, 9/24
MOST INTERCEPTIONS THROWN:	1	by Derek Carr at New Orleans, 9/10
MOST RUSHING TOUCHDOWNS:	1	by Jerome Ford at Cleveland, 9/24
MOST TOUCHDOWN RECEPTIONS:	2	by Keenan Allen vs. L.A. Chargers, 9/17

### TITANS HIGHS AND LOWS

		,		
	<u>HIGH</u>		<u>LOW</u>	
POINTS:	27	vs. L.A. Chargers, 9/17	3	at Cleveland, 9/24
FIRST DOWNS:	22	vs. L.A. Chargers, 9/17	6	at Cleveland, 9/24
NET RUSHING YARDS:	141	vs. L.A. Chargers, 9/17	26	at Cleveland, 9/24
NET PASSING YARDS:	200	vs. L.A. Chargers, 9/17	68	at Cleveland, 9/24
TOTAL OFFENSE:	341	vs. L.A. Chargers, 9/17	94	at Cleveland, 9/24
TOTAL PLAYS:	63	vs. L.A. Chargers, 9/17	45	at Cleveland, 9/24
RUSHING ATTEMPTS:	34	vs. L.A. Chargers, 9/17	15	at Cleveland, 9/24
PASSING ATTEMPTS:	34	at New Orleans, 9/10	24	vs. L.A. Chargers, 9/17
PASSES COMPLETED:	20	vs. L.A. Chargers, 9/17	13	at Cleveland, 9/24
PASSES HAD INT.:	3	at New Orleans, 9/10	0	Twice, last at Cleveland, 9/24
FUMBLES LOST:	0	Three times, last at Cleve., 9/24	0	Three times, last at Cleve., 9/24
NUMBER OF PENALTIES:	8	at Cleveland, 9/24	6	at New Orleans, 9/10
YARDS PENALIZED:	80	at Cleveland, 9/24	45	Twice, last vs. LAC, 9/17
TIME OF POSSESSION:	36:49	vs. L.A. Chargers, 9/17	21:31	at Cleveland, 9/24

### **OPPONENTS HIGHS AND LOWS**

	<u>HIGH</u>		<u>LOW</u>	
POINTS:	27	at Cleveland, 9/24	16	at New Orleans, 9/10
FIRST DOWNS:	23	at Cleveland, 9/24	15	at New Orleans, 9/10
NET RUSHING YARDS:	78	at Cleveland, 9/24	61	vs. L.A. Chargers, 9/17
NET PASSING YARDS:	282	at New Orleans, 9/10	263	at Cleveland, 9/24
TOTAL OFFENSE:	351	at New Orleans, 9/10	341	at Cleveland, 9/24
TOTAL PLAYS:	67	at Cleveland, 9/24	64	at New Orleans, 9/10
RUSHING ATTEMPTS:	31	at Cleveland, 9/24	21	vs. L.A. Chargers, 9/17
PASSING ATTEMPTS:	41	vs. L.A. Chargers, 9/17	33	Twice, last at Cleveland, 9/24
PASSES COMPLETED:	27	Twice, last at Cleveland, 9/24	23	at New Orleans, 9/10
PASSES HAD INT.:	1	at New Orleans, 9/10	0	Twice, last at Cleveland, 9/24
FUMBLES LOST:	1	Twice, last at Cleveland, 9/24	0	vs. L.A. Chargers, 9/17
NUMBER OF PENALTIES:	7	at New Orleans, 9/10	4	vs. L.A. Chargers, 9/17
YARDS PENALIZED:	46	at Cleveland, 9/24	43	vs. L.A. Chargers, 9/17
TIME OF POSSESSION:	38:29	at Cleveland, 9/24	28:09	vs. L.A. Chargers, 9/17

### LONGEST 2023 SCORING DRIVES

Most Plays:	Titans Opponent	12 12	at New Orleans, 9/10, 48 yards, 5:11, FG at Cleveland, 9/24, 48 yards, 7:11, FG
Most Yards:	Titans Opponent	82 85	vs. L.A. Chargers, 9/17, 7 plays, 3:38, TD at Cleveland, 9/24, 11 plays, 5:34, TD
Most Time:	Titans Opponent	7:11 7:11	at New Orleans, 9/10, 11 plays, 66 yards, FG at Cleveland, 9/24, 12 plays, 48 yards, FG

### TURNOVER ANALYSIS

### **PLUS-MINUS TURNOVER RATIO**

	Takeaways	Turnovers	Ratio
1st Half	3	1	+2
1st quarter	2	0	+2
2 <sup>nd</sup> quarter	1	1	0
2 <sup>nd</sup> Half	0	2	-2
3 <sup>rd</sup> quarter	0	2	-2
4 <sup>th</sup> quarter	0	0	0
Overtime	0	0	0
Totals	3	3	0

### **GAME-BY-GAME TURNOVER RATIO**

Date	Opponent	Takeaways	Turnovers	Ratio	Result
9/10	at New Orleans	2	3	-1	L
9/17	vs. L.A. Chargers	s 0	0	0	W
9/24	at Cleveland	1	0	+1	L

### **FUMBLES**

<u>Player</u>	Fumbles	Lost
Ryan Tannehill	1	0
TOTALS	1	0
OPPONENTS	5	2

### **BIG PLAYS (30 OR MORE YARDS FROM SCRIMMAGE)**

### **TITANS BIG PLAYS**

1.	46	-yard pass from Ryan Tannehill to Derrick Henry at New Orleans, 9/10
2.	70	-yard pass from Ryan Tannehill to Treylon Burks vs. L.A. Chargers, 9/17

- 3. 49 -yard pass from Ryan Tannehill to Chris Moore vs. L.A. Chargers, 9/17
- 4. 33 -yard pass from Ryan Tannehill to Chris Moore at Cleveland, 9/24

### **OPPONENTS BIG PLAYS**

- 1. 45 -yard pass from Derek Carr to Chris Olave at New Orleans, 9/10
- 2. 41 -yard pass from Derek Carr to Rashid Shaheed at New Orleans, 9/10
- 3. 42 -yard pass from Justin Herbert to Keenan Allen vs. L.A. Chargers, 9/17
- 4. 43 -yard touchdown pass from Deshaun Watson to Amari Cooper at Cleveland, 9/24

### **INACTIVE PLAYERS**

Date	Opponent	Inactive Players
9/10	at New Orleans	Avery, Dowell, Duncan, Levis, Murphy, Peevy, Radunz
9/17	vs. L.A. Chargers	Dowell, Fulton, Gipson, Hooker, Levis, Murphy, Skoronski
9/24	at Cleveland	Dowell, Duncan, Gipson, Levis, Murphy, Skoronski, Vildor

# DRIVE ENGINEERING TITANS

		Drives				rives	Ended	By.				Points	Points/	Drive
QB	Game	Started	TD	FG	FGA	PNT	DWN	TRN	SAF	GM	HLF	Yield	Drive	Eff.
Tannehill	9/10 at NO	12	0	5	5	3	0	3	0	0	1	15	1.3	41.7%
	9/17 LAC	11	3	2	2	5	1	0	0	0	0	27	2.5	45.5%
	9/24 at CLE	9	0	1	1	7	0	0	0	0	1	3	0.3	11.1%
	10/1 CIN												-	-
	10/8 at IND												-	-
	10/15 BAL												-	-
	10/29 ATL												-	-
	11/2 at PIT												-	-
	11/12 at TB												-	-
	11/19 at JAX												-	-
	11/26 CAR												-	-
	12/3 IND												-	-
	12/11 at MIA												-	-
	12/17 HOL	J											-	-
	12/24 SEA												-	-
	12/31 at HOL	J											-	-
	1/7 JAX												-	-
	NNEHILL TOTA	LS 32	3	8	8	15	1	3	0	0	2	45	1.4	34.4%
Willis	9/24 at CLE	1	0	0	0	0	0	0	0	1	0	0	0.0	0.0%
·	WILLIS TOTA	LS 1	0	0	0	0	0	0	0	1	0	0	0.0	0.0%
·	TEAM TOTA	LS 33	3	8	8	15	1	3	0	1	2	45	1.4	33.3%

### **OPPONENTS**

	Drives Drives Ended By												Points	Points/	Drive	
QB	Gam	ne	Started	TD	FG	FGA	PNT	DWN	TRN	SAF	GM	HLF	Yield	Drive	Eff.	
Carr	9/10 at	NO	12	1	3	3	5	0	2	0	1	0	16	1.3	33.3%	
Herbert	9/17	LAC	11	2	3	3	6	0	0	0	0	0	24	2.2	45.5%	
Watson/Thompson-Robinson	9/24 at	CLE	9	3	2	2	3	0	1	0	0	0	27	3.0	55.6%	
	10/1	CIN												-	-	
	10/8 at	IND												-	-	
	10/15	BAL												-	-	
	10/29	ATL												-	-	
	11/2 at	PIT												-	-	
	11/12 at	ТВ												-	-	
	11/19 at	JAX												-	-	
	11/26	CAR												-	-	
	12/3	IND												-	-	
	12/11 at	MIA												-	-	
	12/17	HOU												-	-	
	12/24	SEA												-	-	
	12/31 at	HOU												-	-	
	1/7	JAX												-	-	
OPI	PONENTS T	TOTALS	32	6	8	8	14	0	3	0	1	0	67	2.1	43.8%	

### THIRD DOWN EFFICIENCY

# **TITANS**

	THIRD DOWN AND																							
			1	2		3		4		5		6		7		8		9		10-	+	TOT	AL	
Game		Made	Att.	PCT.																				
9/10 at	NO	0	0	1	1	0	0	0	0	0	2	0	2	0	1	0	0	0	2	1	4	2	12	16.7
9/17	LAC	0	0	3	3	0	0	3	5	0	1	0	0	0	1	0	0	0	1	0	2	6	13	46.2
9/24 at	CLE	0	0	1	1	0	1	0	1	0	1	0	0	0	0	0	1	0	0	1	7	2	12	16.7
10/1	CIN																							
10/8 at	IND																							
10/15	BAL																							
10/29	ATL																							
11/2 at	PIT																							
11/12 at	TB																							,
11/19 at	JAX																							
11/26	CAR	!																						
12/3	IND																							
12/11 at	MIA																							
12/17	HOL	J																						
12/24	SEA																							
12/31 at	HOL	J																						
1/7	JAX																							
TOT	ΓALS	0	0	5	5	0	1	3	6	0	4	0	2	0	2	0	1	0	3	2	13	10	37	27.0

	Made	Att.	Pct.
Titans third down and 1 - 4:	8	12	66.7
Titans third down and 5 - 9:	0	12	0.0
Titans third down and 10+:	2	13	15.4

## **OPPONENTS**

	THIRD DOWN AND																							
		1		2		3		4	.	5		6		7		8		9		10-	+	Тот	AL	
Game		Made	Att.	PCT.																				
9/10 at	NO	1	2	0	0	1	1	1	1	1	1	1	1	1	3	0	1	0	1	1	5	7	16	43.8
9/17	LAC	0	1	1	1	0	3	0	2	0	0	0	1	0	3	1	1	0	1	0	1	2	14	14.3
9/24 at	CLE	2	3	0	1	0	2	1	2	1	1	1	1	0	0	0	2	1	1	0	0	6	13	46.2
10/1	CIN																							
10/8 at	IND																							
10/15	BAL																							
10/29	ATL																							
11/2 at																								
11/12 at	TB																							
11/19 at	JAX																							
11/26	CAF	2																						
12/3	IND																							
12/11 at																								
12/17	HOL																							
12/24	SEA																							
12/31 at	HOL	J																						
1/7	JAX																							
Т	OTAL	-S 3	6	1	2	1	6	2	5	2	2	2	3	1	6	1	4	1	3	1	6	15	43	34.9

	Made	Att.	Pct.
Opponents third down and 1 - 4:	7	19	36.8
Opponents third down and 5 - 9:	7	18	38.9
Opponents third down and 10+:	1	6	16.7

				INSIDE THE 20 EFFICIENCY															
Game			Results	s		Tota		l TD	FG	FGA	Int	Fum	Dwn	Gm	HIf	Punt	Total Points	Scoring Eff.	TD Eff.
9/10 at NO						- Gusti,	,,,,,,												
Titans: 3	3 3					3 /	3	0	3	3	0	0	0	0	0	0	9	100.0%	0.0%
Opponents: 3	3 7	Gn	m			3 /	4	1	2	2	0	0	0	1	0	0	13	75.0%	25.0%
9/17 LAC																			
Titans: 7	3 7	7				4 /		3	1	1	0	0	0	0	0	0	24	100.0%	75.0%
Opponents: 3	8 3	7	3			5 /	5	2	3	3	0	0	0	0	0	0	24	100.0%	40.0%
9/24 at CLE																			
Titans: 3	HIf					1 /		0	1	1	0	0	0	0	1	0	3	50.0%	0.0%
Opponents: 7	7					2 /	2	2	0	0	0	0	0	0	0	0	14	100.0%	100.0%
10/1 CIN																			
Titans:						0 /		0	0	0	0	0	0	0	0	0	0	-	-
Opponents:						0 /	0	0	0	0	0	0	0	0	0	0	0	-	-
10/8 at IND							•				•								
Titans:						0 /		0	0	0	0	0	0	0	0	0	0	-	-
Opponents:						0 /	0	0	0	0	0	0	0	0	0	0	0	-	-
10/15 BAL							•				•								
Titans:						0 /		0	0	0	0	0	0	0	0	0	0	-	-
Opponents:						0 /	0	0	0	0	0	0	0	0	0	0	0	-	-
10/29 ATL						0 /	0	_	0	0	0	0	0	0	0	0	0		
Titans:						0 /		0	0	0	0	0	0	0	0	0	0	-	-
Opponents:						0 /	U	U	U	U	U	U	U	U	U	U	U		-
						0 /	0	0	0	0	0	0	0	0	0	0	0		
Titans: Opponents:						0 /		0	0	0	0	0	0	0	0	0	0	-	-
11/12 at TB						0 /	0	U	0	- 0	U	- 0	- 0	- 0	U	0	0		
Titans:						0 /	Λ	0	0	0	0	0	0	0	0	0	0	_	_
Opponents:						0 /		0	0	0	0	0	0	0	0	0	0	_	_
11/19 at JAX						0 /	0	U	0	- 0	U	- 0	- 0	- 0	U	- 0	- 0		
Titans:						0 /	0	0	0	0	0	0	0	0	0	0	0	_	_
Opponents:						0 /	-	0	0	0	0	0	0	0	0	0	0	_	_
11/26 CAR						- 0,		_								Ť			
Titans:						0 /	0	0	0	0	0	0	0	0	0	0	0	-	_
Opponents:						0 /		0	0	0	0	0	0	0	0	0	0	-	_
12/3 IND																-			
Titans:						0 /	0	0	0	0	0	0	0	0	0	0	0	-	-
Opponents:						0 /	0	0	0	0	0	0	0	0	0	0	0	-	-
12/11 at MIA																			
Titans:						0 /	0	0	0	0	0	0	0	0	0	0	0	-	-
Opponents:						0 /	0	0	0	0	0	0	0	0	0	0	0	-	-
12/17 HOU																			
Titans:						0 /	0	0	0	0	0	0	0	0	0	0	0	-	-
Opponents:						0 /	0	0	0	0	0	0	0	0	0	0	0		
12/24 SEA																			-
Titans:						0 /		0	0	0	0	0	0	0	0	0	0	-	-
Opponents:						0 /	0	0	0	0	0	0	0	0	0	0	0	-	-
12/31 at HOU		_				1													
Titans:						0 /	-	0	0	0	0	0	0	0	0	0	0	-	-
Opponents:						0 /	0	0	0	0	0	0	0	0	0	0	0	-	-
1/7 JAX						1													
Titans:						0 /		0	0	0	0	0	0	0	0	0	0	-	-
Opponents:						0 /	0	0	0	0	0	0	0	0	0	0	0	-	-
TOTALS						1													
Titans: Opponents:						8 / 10 /		3 5	5 5	5 5	0	0	0	0 1	1 0	0	36 51	88.9% 90.9%	33.3% 45.5%

Game	Results	Total   Succ. / Att.	TD	FG	FGA	Int	Fum	Dwn	Gm	HIf	Punt	Total Points	Scoring Eff.	TD Eff.
9/10 at NO														
Titans:		0 / 0	0	0	0	0	0	0	0	0	0	0	-	-
Opponents: Gm		0 / 1	0	0	0	0	0	0	1	0	0	0	0.0%	0.09
9/17 LAC			_		_	_	_	_	_	_	_			
Titans: 7 7		2 / 2	2	0	0	0	0	0	0	0	0	14	100.0%	100.0
Opponents: 3 9/24 at CLE		1 / 1	0	1	1	0	0	0	0	0	0	3	100.0%	0.0
Titans:		0 / 0	0	0	0	0	0	0	0	0	0	0	_	
Opponents: 7		1 / 1	1	0	0	0	0	0	0	0	0	7	100.0%	100.0
10/1 CIN		17.1	-	U	U	U	U	U	0	U	U		100.0%	100.
Titans:		0 / 0	0	0	0	0	0	0	0	0	0	0	_	-
Opponents:		0 / 0	0	0	0	0	0	0	0	0	0	0	_	
10/8 at IND		0 / 0	-			- 0	0	0	- 0	-	U	0		
Titans:		0 / 0	0	0	0	0	0	0	0	0	0	0	-	_
Opponents:		0 / 0	0	0	0	0	0	0	0	0	0	0	-	_
10/15 BAL														
Titans:		0 / 0	0	0	0	0	0	0	0	0	0	0	-	-
Opponents:		0 / 0	0	0	0	0	0	0	0	0	0	0	-	-
10/29 ATL														
Titans:		0 / 0	0	0	0	0	0	0	0	0	0	0	-	-
Opponents:		0 / 0	0	0	0	0	0	0	0	0	0	0	-	-
11/2 at PIT														
Titans:		0 / 0	0	0	0	0	0	0	0	0	0	0	-	-
Opponents:		0 / 0	0	0	0	0	0	0	0	0	0	0	-	-
11/12 at TB														
Titans:		0 / 0	0	0	0	0	0	0	0	0	0	0	-	-
Opponents:		0 / 0	0	0	0	0	0	0	0	0	0	0	-	-
11/19 at JAX														
Titans:		0 / 0	0	0	0	0	0	0	0	0	0	0	-	-
Opponents:		0 / 0	0	0	0	0	0	0	0	0	0	0	-	
11/26 CAR														
Titans:		0 / 0	0	0	0	0	0	0	0	0	0	0	-	-
Opponents:		0 / 0	0	0	0	0	0	0	0	0	0	0	-	
12/3 IND		0.4.0										•		
Titans:		0 / 0	0	0	0	0	0	0	0	0	0	0	-	-
Opponents:		0 / 0	0	0	0	0	0	0	0	0	0	0	-	
I2/11 at MIA Titans:		0 / 0	0	0	0	0	0	0	0	^	0	0		
Opponents:		0 / 0	0	0	0	0	0	0 0	0	0	0	0	-	_
2/17 HOU		0 / 0	U	U	U	U	U	U	U	U	U	U		
Titans:		0 / 0	0	0	0	0	0	0	0	0	0	0	_	_
Opponents:		0 / 0	0	0	0	0	0	0	0	0	0	0	-	
12/24 SEA		0,0	۳	-					-		-			
Titans:		0 / 0	0	0	0	0	0	0	0	0	0	0	_	_
Opponents:		0 / 0	0	0	0	0	0	0	0	0	0	0	-	-
12/31 at HOU			Ť											
Titans:		0 / 0	0	0	0	0	0	0	0	0	0	0	-	-
Opponents:		0 / 0	0	0	0	0	0	0	0	0	0	0	-	-
1/7 JAX														
Titans:		0 / 0	0	0	0	0	0	0	0	0	0	0	-	-
Opponents:		0 / 0	0	0	0	0	0	0	0	0	0	0		-
TOTALS														
Titans:		2 / 2	2	0	0	0	0	0	0	0	0	14	100.0%	100
Opponents:		2 / 3	1	1	1	0	0	0	1	0	0	10	66.7%	33.

### **TAKEAWAYS & GIVEAWAYS** TITANS TAKEAWAYS Caused by Takeaway Game Qtr Scrim. Player Turnover Ret. Yds. Results Pts. at 1 TEN 35 R. Shaheed 2 TEN 31 D. Carr 9/10 at NO 3 0 Fumble A. Hooker NO 24 Field Goal A. Hooker 0 TEN 12 9/10 at NO Interception A. Hooker 10 Half 9/24 at CLE 1 CLE 28 E. Moore Fumble S. Murphy-Bunting S. Murphy-Bunting **CLE 22** 5 Field Goal 3

### Takeaway Season Totals:

Takeaways resulted in											
No.	TD	FG	FG Att.	Punt	Downs	Int.	Fum.	Saf.	Game	Half	Pts.
3	0	2	2	0	0	0	0	0	0	1	6

### **TITANS GIVEAWAYS**

Game	Qtr	Scrim.	Player	Turnover	Caused by	Takeaway	at	Ret. Yds.	Results	Pts.
9/10 at NO	2	TEN 30	R. Tannehill	Interception		M. Lattimore	NO 41	0	Punt	0
9/10 at NO	3	NO 47	R. Tannehill	Interception	<ol> <li>Yiadom</li> </ol>	M. Maye	NO 1	5	Field Goal	3
9/10 at NO	3	<b>TEN 16</b>	R. Tannehill	Interception		P. Adebo	TEN 33	0	Touchdown	7

### **Giveaway Season Totals:**

### Giveaways resulted in ...

No.	TD	FG	FG Att.	Punt	Downs	Int.	Fum.	Saf.	Game	Half	Pts.
3	1	1	1	1	0	0	0	0	0	0	10

## FIRST DOWNS EARNED

Total first downs earned (parentheses indicates number earned on third or fourth down)

NAME	RUSHING	<b>PASSING</b>	RECEIVING	PENALTY	TOTAL
Ryan Tannehill	1	22 (8)			23 (8)
Derrick Henry	9 (1)		1		10 (1)
DeAndre Hopkins			9 (5)		9 (5)
PENALTY				7 (5)	7 (5)
Nick Westbrook-Ikhine			5 (2)		5 (2)
Tyjae Spears	5 (2)				5 (2)
Chris Moore			3 (1)		3 (1)
Chig Okonkwo			2		2 ()
Treylon Burks			2		2 ()
TITANS TOTALS	15 (3)	22 (8)	22 (8)	7 (5)	66 (24)

Note: One first down awarded to both passer and receiver on passes resulting in first down.

				KICK	OFF AN	ALYSIS				
TITANS										
		No.		Орр.	Ret.	Ret.			Out of	Onside
FOLK	No.	In EZ	ТВ	Ret.	Yds.	Avg.	FC	Squib	Bounds	Rec. / Att.
9/10 at NO	6	2	1	5	110	22.0	0	0	0	0 / 0
9/17 LAC	5	4	4	1	24	24.0	0	0	0	0 / 0
9/24 at CLE	2	2	1	1	26	26.0	0	0	0	0 / 0
10/1 CIN						-				1
10/8 at IND						=				1
10/15 BAL						-				1
10/29 ATL						-				1
11/2 at PIT						-				1
11/12 at TB						-				1
11/19 at JAX						-				1
11/26 CAR						-				1
12/3 IND						-				1
12/11 at MIA						-				1
12/17 HOU						-				1
12/24 SEA						-				1
12/31 at HOU						-				1
1/7 JAX						-				1
FOLK TOTALS	13	8	6	7	160	22.9	0	0	0	0 / 0
TEAM TOTALS	13	8	6	7	160	22.9	0	0	0	0 / 0

### **OPPONENTS**

				O.	IONE	1.0				
		No.		Titans	Ret.	Ret.			Out of	Onside
	No.	In EZ	TB	Ret.	Yds.	Avg.	FC	Squib	Bounds	Rec. / Att.
9/10 at NO	5	5	5	0	0	-	0	0	0	0/0
9/17 LAC	5	5	5	0	0	-	0	0	0	0/0
9/24 at CLE	6	5	4	1	21	21.0	1	0	0	0/0
10/1 CIN						-				1
10/8 at IND						-				1
10/15 BAL						-				1
10/29 ATL						-				1
11/2 at PIT						-				1
11/12 at TB						-				1
11/19 at JAX						-				1
11/26 CAR						-				1
12/3 IND						-				1
12/11 at MIA						-				1
12/17 HOU						-				1
12/24 SEA						-				1
12/31 at HOU						-				1
1/7 JAX						-				1
TOTALS	16	15	14	1	21	21.0	1	0	0	0 / 0

### **INSTANT REPLAY ANALYSIS**

### **CHALLENGES BY TITANS**

Game	Qtr	Time	Dwn	Dist	Play	Review Result	Explanation
9/10 at NO	1	15:00	1	10	R. Shaheed fumble recovered by A. Hooker out of bounds	Reversed	A. Hooker fumble recovered inbounds at NO 24
9/10 at NO	2	7:45	3	10	D. Carr pass intended for M. Thomas defensed by A. Key	Upheld	No fumble forced by A. Key; arm going forward
9/17 vs. LAC					(none)		
9/24 at CLE					(none)		

Total challenges by Titans: 2 Calls reversed: 1

### **CHALLENGES BY OPPONENTS**

Game	Qtr	Time	Dwn	Dist	Play	Review Result	Explanation
9/10 at NO	2	7:59	1	10	D. Carr pass incomplete to R. Shaheed in end zone	Upheld	R. Shaheed didn't secure the ball inbounds
9/17 vs. LAC	2	8:29	3	4	J. Herbert pass incomplete to J. Palmer in end zone	Upheld	J. Palmer didn't get both feet inbounds
9/24 at CLF					(none)		

Total challenges by Opponents: 2 Calls reversed: 0

### CHALLENGES BY REVIEW ASSISTANT

Game	Qtr	Time	Dwn	Dist	Play	Review Result	Explanation
9/10 at NO	2	1:06	2	2	C. Olave 7-yard reception to TEN 33 for first down	Upheld	C. Olave secured the catch along the sideline
9/10 at NO	4	1:55	3	6	R. Shaheed 41-yard reception to TEN 26 for first down	Upheld	R. Shaheed got both feet inbounds along the sideline
9/17 vs. LAC	5	7:31	3	2	D. Henry 2-yard run for first down	Upheld	<ul> <li>D. Henry reached the line to gain for first down</li> </ul>
9/24 at CLE	2	1:00	1	10	R. Tannehill pass incomplete to D. Hopkins along sideline	Upheld	D. Hopkins didn't get both feet inbounds

Total reviews by Assistant: 4 Calls reversed: 0



# TENNESSEETITANS CALLE-BY-GAME STATISTICS

### **National Football League Game Summary**

NFL Copyright © 2023 by The National Football League. All rights reserved. This summary and play-by-play is for the express purpose of assisting media in their coverage of the game; any other use of this material is prohibited without the written permission of the National Football League.

Date: Sunday, 9/24/2023 **Tennessee Titans at Cleveland Browns** Start Time: 1:02 PM EDT

at Cleveland Browns Stadium, Cleveland, OH

Game Day Weather -

Game Weather: Sun/Clouds
Open Stadium on Natural Grass

Temp: 68° F (20.0° C) Humidity: 69%, Wind: NE 5 mph

Outdoor Weather: Sun/Clouds

Officials

Referee: Wrolstad, Craig (4) Line Judge: Sutter, Tripp (37) Umpire: Woods, Steven (54) Field Judge: Shears, Jeff (60)

Down Judge: Mello, Jim (48)

Side Judge: Steratore, Frank (132)

Back Judge: Bell, Grantis (27) Replay Official: Stine, Kevin (0)

### Lineups

		<b>Tennessee Titans</b>				Clevela	nd Browns		
	Offense		Defense			Offense			Defense
WR	10 D.Hopkins	OLB	49 A.Key	WR	2	A.Cooper	DE	95	M.Garrett
WR	16 T.Burks	DT	98 J.Simmons	LT	71	J.Wills	DT	96	J.Elliott
LT	71 A.Dillard	DT	93 T.Tart	LG	75	J.Bitonio	DT	94	D.Tomlinson
LG	75 D.Radunz	DT	95 K.Peko	С	55	E.Pocic	DE	99	Z.Smith
С	55 A.Brewer	LB	57 L.Gifford	RG	77	W.Teller	LB	6	J.Owusu-Koramoah
RG	60 D.Brunskill	LB	2 A.Al-Shaair	RT	79	D.Jones	LB	5	A.Walker
RT	66 C.Hubbard	LB	50 J.Gibbens	TE	85	D.Njoku	LB	44	S.Takitaki
TE	85 C.Okonkwo	S	37 A.Hooker	TE	88	H.Bryant	CB	21	D.Ward
TE	88 T.Wesco	СВ	26 K.Fulton	WR	11	D.Peoples-Jones	S	22	G.Delpit
QB	17 R.Tannehill	СВ	0 S.Murphy-Bunting	QB	4	D.Watson	S	1	J.Thornhill
RB	22 D.Henry	S	31 K.Byard	RB	34	J.Ford	СВ	23	M.Emerson

Substitutions — Substitutions

P 4 R.Stonehouse, K 6 N.Folk, QB 7 M.Willis, WR 11 C.Moore, WR 12 M.Kinsey, WR 15 N.Westbrook-Ikhine, CB 21 R.McCreary, CB 23 T.Avery, DB 24 E.Molden, RB 32 T.Spears, RB 36 J.Chestnut, S 39 M.Jackson, CB 40 A.Kendall, S 44 M.Brown, LB 45 C.Campbell, LS 46 M.Cox, LB 56 M.Rice, OLB 58 H.Landry, C/G 62 C.Levin, G/C 67 X.Newman-Johnson, T 73 J.Murray, TE 81 J.Whyle, DT 90 N.Jones, DT 94 J.Johnson, DL 96 D.Autry, OLB 99 R.Weaver

WR 3 M.Goodwin, K 7 D.Hopkins, WR 8 E.Moore, P 13 C.Bojorquez, QB 17 D.Thompson-Robinson, WR 18 Dav.Bell, WR 19 C.Tillman, RB 20 P.Strong, CB 25 K.Hailassie, S 26 R.McLeod, RB 27 K.Hunt, CB 28 M.Ford, CB 29 C.Mitchell, S 37 Da.Bell, LB 40 M.Adams, LB 42 T.Fields, LB 43 M.Diabate, LS 47 C.Hughlett, C 53 N.Harris, DE 54 O.Okoronkwo, G 68 M.Dunn, T 72 T.Nsekhe, TE 84 J.Akins, DT 90 M.Hurst, DE 91 A.Wright, DT 93 S.Harris

Did Not Play —————

**Not Active** 

Not Active

Did Not Play -

3QB 8 W.Levis, WR 14 C.Dowell, CB 20 K.Vildor, OLB 42 C.Murphy, OLB 51 T.Gipson, OL 77 P.Skoronski, OL 79 J.Duncan

CB 0 G.Newsome, S 33 R.Hickman, C 56 L.Wypler, DE 57 I.McGuire, DT 62 S.Ika, T 66 J.Hudson

Field Goals (made () & missed).

				,				
N.Folk		(44)	D.Hopkins			(48) (52)		
			1	2	3	4	ОТ	Total
VISITOR:	Tennessee Titans		0	3	0	0	0	3
HOME:	Cleveland Browns		3	10	7	7	0	27

### Scoring Plays -

Team	Qtr	Time	Play Description (Extra Point) (Drive Info)	Visitor	Home
Browns	1	7:49	D.Hopkins 48 yd. Field Goal (12-48, 7:11)	0	3
Titans	2	14:14	N.Folk 44 yd. Field Goal (49, 2:06)	3	3
Browns	2	9:39	J.Ford 19 yd. pass from D.Watson (D.Hopkins kick) (9-75, 4:35)	3	10
Browns	2	1:00	D.Hopkins 52 yd. Field Goal (7-46, 2:49)	3	13
Browns	3	5:49	J.Ford 3 yd. run (D.Hopkins kick) (11-85, 5:34)	3	20
Browns	4	6:51	A.Cooper 43 yd. pass from D.Watson (D.Hopkins kick) (10-64, 6:28)	3	27

Paid Attendance: 67,919 Time: 2:48

# **Final Individual Statistics**

Name		Ten	nesse	e Tit	ans								Cle	velan	d Bro	wns			
1	RUSHING			ATT	YDS	AV	G	LG	TD	RUSH	IING				ATT	YDS	AVG	LG	TD
Note	D.Henry			11	20	1.	8	9	0	P.Stro	ng				6	27	4.5	9	0
Figure	T.Spears			4	6	1.	5	5	0	J.Ford					10	18	1.8	9	1
Table										D.Wat	tson				4	16	4.0	10	0
The proper lange of the p																			0
PASSING   AT   VINE										-									
PASSING															· ·				
PASSING	Takal			45	24		_	0	0		re								
R-Tamehilli																			
Total         18 <t< td=""><td>-</td><td></td><td></td><td></td><td></td><td></td><td></td><td></td><td></td><td></td><td></td><td></td><td></td><td></td><td></td><td></td><td></td><td></td><td></td></t<>	-																		
PASS RECEIVING											tson								
T.Spears	Total	25	13	104	5/36	0	33	0	62.8	rotai			33	27	289	3/26	2	43 0	123.4
D. Höpkins (Cokonewo         4         3         48         6.0         2.0         0         ACCoper         1         6         6         3         2         0         D. Popules-Jones         4         2         0         7         0         7         0         7         0         0         0         D. Popules-Jones         4         2         0 <td>PASS RECEIVING</td> <td></td> <td>TAR</td> <td>REC</td> <td>YDS</td> <td>AV</td> <td>G</td> <td>LG</td> <td>TD</td> <td>PASS</td> <td>RECE</td> <td>IVING</td> <td></td> <td>TAR</td> <td>REC</td> <td>YDS</td> <td>AVG</td> <td>LG</td> <td>TD</td>	PASS RECEIVING		TAR	REC	YDS	AV	G	LG	TD	PASS	RECE	IVING		TAR	REC	YDS	AVG	LG	TD
CKONNOMO         4         3         7         2.3         6         0         D, D	T.Spears		4	4	3	0.	8	5	0	E.Moo	re			9		49	5.4	14	0
CMOORE         3         2         41         20.5         3.3         0         Decompley of the processor         4         3         49         16.3         20.9         10.9         1.5 cm         1.5 c	•		7		48	16.	0	26	0		•			8		116		43	1
The Burks										_									
Table 1											•	ones							
Total 104   13   104   80   33   04   104   104   104   104   105	T.Burks		6	1	5	5.	0	5	0										
No	Total		24	10	104	0	^	22	0		it								
PUNTING   NO   YDS   AVG   NET   TB   INZO   LG   PUNTING   NO   YDS   AVG   NET   TB   INZO   LG   R.Stonehouse   7   374   53.4   46.1   2   4   74   74   751   1   3   139   46.3   42.0   0   2   53   751			24											31					
PUNTING	-										RCEP	IIONS							
R.Stonehouse 7 374 53.4 46.1 2 4 74 74 761al		NO	VDC								TNC		NO	VDC					
Total 7 374 53.4 46.1 2 4 74 701al																			
M.K.Insey										-	orquez								
Mikinsey	Total	,	374	55.4	40.1		_	4	74	TOtal			3	137	40.3	42.0	U	2	55
Total   1			NO						TD										TD
Total 1 13 13.0 1 13 0 Total 1 13 13.0 1 13 0 Total 2 0 0.0 0 0 0 0 0 0 0 0 0 0 0 0 0 0 0 0	,																		
Total         1         13         13.0         1         13         0         Total         1         21         21.0         1         21         0         P.Strust         Inchesses         1         26         26.0         0         26         0           Total         1         21         21.0         1         21         0         P.Strust         1         26         26.0         0         26         0           Total         1         21         21.0         1         21         0         Total         1         26         26.0         0	[OUT OF BOUNDS]		1	0	0.0		0	0	0	_		_							
NO   YDS   AVG   FC   LG   TD							_		_	_	CHBAC	K]							
T.Spears	Total		1	13	13.0		1	13	0	Total				2	11	5.5	0	13	0
Touch   Touc			NO	YDS	AVG	F	С	LG	TD	KICK	OFF R	ETURNS		NO	YDS	AVG	FC	LG	TD
Tennessee Titans FUMBLES FUM LOST OWN-REC YDS TD FORCED OPP-REC YDS TD OUT-BDS  R.Tannehill D.Henry O.Autry D.Autry Total  FUMBLES FUM LOST OWN-REC YDS TD FORCED OPP-REC YDS TD OUT-BDS  TOTAL   •						1		0		-						0		0	
Fumbles									-	_	CHBAC	K]		· ·					
FUMBLES         FUM         LOST         OWN-REC         YDS         TD         FORCED         OPP-REC         YDS         TD         OUT-BDS           R.Tannehill         1         0         <	Total		1	21	21.0		1	21	0	Total				1	26	26.0	0	26	0
R.Tannehill 1 0 0 0 0 0 0 0 0 0 0 0 0 0 0 0 0 0 0		tans						014	DEG	VDC		500050	0.00		VD6				
D.Henry         0         0         1         0         0         0         0         0         0           S.Murphy-Bunting         0         0         0         0         0         1         1         5         0         0           D.Autry         0         0         0         0         1         0	<u>-</u>							UV					OPP				001-		
S.Murphy-Bunting         0         0         0         0         1         1         5         0         0           D.Autry         0         0         0         0         0         1         0         0         0         0           Total         1         0         1         0         0         2         1         5         0         0           Cleveland Browns           FUMBLES         FUM         LOST         OWN-REC         YDS         TD         FORCED         OPP-REC         YDS         TD         OUT-BDS           E.Moore         1         1         1         0         0         0         0         0         0           D.Peoples-Jones         1         0         0         0         0         0         0         0         0         0           D.Watson         1         0         0         0         0         0         0         0         0         0         0           M.Garrett         0         0         0         0         0         0         0         0         0         0         0         0																			
D.Autry         0 </td <td>_</td> <td></td> <td></td> <td></td> <td></td> <td></td> <td></td> <td></td> <td>-</td> <td>_</td> <td></td> <td></td> <td></td> <td></td> <td></td> <td></td> <td></td> <td></td> <td></td>	_								-	_									
Total         1         0         1         0         2         1         5         0         0           Cleveland Browns         FUMBLES         FUM LOST         OWN-REC YDS         TD         FORCED         OPP-REC         YDS         TD         OUT-BDS           E.Moore         1         1         1         0         0         0         0         0         0         0           D.Peoples-Jones         1         0         1         0<		ing			-				_	_				-					
Cleveland Browns           FUMBLES         FUM         LOST         OWN-REC         YDS         TD         FORCED         OPP-REC         YDS         TD         OUT-BDS           E.Moore         1         1         1         0         0         0         0         0         0         0           D.Peoples-Jones         1         0         1         0         0         0         0         0         0         0         0           D.Watson         1         0         0         0         0         0         0         0         0         0         0           M.Garrett         0         0         0         0         0         0         0         0         0         0	=																		
FUMBLES         FUM         LOST         OWN-REC         YDS         TD         FORCED         OPP-REC         YDS         TD         OUT-BDS           E.Moore         1         1         1         0						ı	U		'	U	U	2		ı	5	U		U	
E.Moore 1 1 1 1 0 0 0 0 0 0 0 0 0 0 0 0 0 0 0		owns			FUM	I LO	ST	ov	VN-REC	YDS	TD	FORCED	OPP	P-REC	YDS	TD	OUT-	BDS	
D.Peoples-Jones       1       0       1       0       0       0       0       0       0       0         D.Watson       1       0       0       0       0       0       0       0       0       0       0       0         M.Garrett       0       0       0       0       0       1       0       0       0       0																			
D.Watson 1 0 0 0 0 0 0 0 0 0 0 0 0 0 M.Garrett 0 0 0 0 0 1 0 0 0 0		es																	
M.Garrett 0 0 0 0 0 1 0 0 0	· · · · · · · · · · · · · · · · · · ·	-																	

# **Final Team Statistics**

	Visitor Titans	Home Browns
TOTAL FIRST DOWNS	6	23
By Rushing	0	7
By Passing	5	12
By Penalty	1	4
THIRD DOWN EFFICIENCY	2-12-16.7%	6-13-46.2%
FOURTH DOWN EFFICIENCY	1-1-100.0%	1-1-100.0%
TOTAL NET YARDS	94	341
Total Offensive Plays (inc. times thrown passing)	45	67
Average gain per offensive play	2.1	5.1
NET YARDS RUSHING	26	78
Total Rushing Plays	15	31
Average gain per rushing play	1.7	2.5
Tackles for a loss-number and yards	4-10	4-12
NET YARDS PASSING	68	263
Times thrown - yards lost attempting to pass	5-36	3-26
Gross yards passing	104	289
PASS ATTEMPTS-COMPLETIONS-HAD INTERCEPTED	25-13-0	33-27-0
Avg gain per pass play (inc.# thrown passing)	2.3	7.3
KICKOFFS Number-In End Zone-Touchbacks	2-2-1	6-5-4
PUNTS Number and Average	7-53.4	3-46.3
Had Blocked	0	0
FGs - PATs Had Blocked	0-0	0-0
Net Punting Average	46.1	42.0
TOTAL RETURN YARDAGE (Not Including Kickoffs)	13	11
No. and Yards Punt Returns	1-13	2-11
No. and Yards Kickoff Returns	1-21	1-26
No. and Yards Interception Returns	0-0	0-0
PENALTIES Number and Yards	8-80	5-46
FUMBLES Number and Lost	1-0	3-1
TOUCHDOWNS	0	3
Rushing	0	1
Passing	0	2
EXTRA POINTS Made-Attempts	0-0	3-3
Kicking Made-Attempts	0-0	3-3
FIELD GOALS Made-Attempts	1-1	2-2
RED ZONE EFFICIENCY	0-2-0%	2-2-100%
GOAL TO GO EFFICIENCY	0-0-0%	1-1-100%
SAFETIES	0	0
FINAL SCORE	3	27
TIME OF POSSESSION	21:31	38:29

## **Ball Possession And Drive Chart**

### **Tennessee Titans**

#	Time Recd	Time Lost		How Ball Obtained	Drive Began	# Play	Yds Gain	Yds Pen	Net Yds	1st Down	Last Scrm	How Given Up
1	7:49	6:18	1:31	Kickoff	TEN 25	3	7	0	7	0	TEN 32	Punt
2	4:55	3:30		Punt	TEN 39	3	4	0	4	0	TEN 43	Punt
3	1:20	14:14		Fumble	CLV 17	4	-9	0	-9	0	* CLV 26	Field Goal
4	9:39	3:49	5:50	Kickoff	TEN 20	7	11	21	32	2	CLV 48	Punt
5	1:00	0:00	1:00	Kickoff	TEN 25	10	55	0	55	2	* CLV 11	End of Half
6	15:00	11:23	3:37	Kickoff	TEN 25	6	15	-5	10	1	TEN 35	Punt
7	5:49	4:47		Kickoff	TEN 25	3	2	0	2	0	TEN 27	Punt
8	0:11	13:19		Punt	TEN 10	3	-7	0	-7	0	TEN 3	Punt
9	6:51	4:49	2:02	Kickoff	TEN 25	5	14	5	19	1	<b>TEN 44</b>	Punt
10	1:06	0:00	1:06	Punt	TEN 5	2	2	0	2	0	TEN 6	End of Game

(282) Average TEN 28

### **Cleveland Browns**

#	Time Recd	Time Lost		How Ball Obtained	Drive Began	# Play	Yds Gain	Yds Pen	Net Yds	1st Down	Last Scrm	How Given Up
1	15:00	7:49	7:11	Kickoff	CLV 22	12	48	0	48	3	TEN 30	Field Goal
2	6:18	4:55	1:23	Punt	CLV 19	3	7	0	7	0	CLV 26	Punt
3	3:30	1:20	2:10		CLV 12	4	16	0	16	1	CLV 28	Fumble
4	14:14	9:39		Kickoff	CLV 25	9	30	45	75	5	* TEN 19	Touchdown
5	3:49	1:00	2:49	Punt	CLV 20	7	46	0	46	2	TEN 34	Field Goal
6	11:23	5:49	5:34	Punt	CLV 15	11	80	5	85	5	* TEN 3	Touchdown
7	4:47	0:11	4:36	Punt	CLV 19	8	33	0	33	2	TEN 48	Punt
8	13:19	6:51	6:28	Punt	CLV 36	10	59	5	64	4	TEN 43	Touchdown
9	4:49	1:06	3:43	Punt	CLV 20	5	22	-5	17	1	CLV 37	Punt

(188) Average CLV 21

### \* inside opponent's 20

Time of	Possession by Quarter	1st	2nd	3rd	4th	ОТ	Total
Visitor	Tennessee Titans	4:16	7:36	4:50	4:49		21:31
Home	Cleveland Browns	10:44	7:24	10:10	10:11		38:29

**Kickoff Drive No.-Start Average**Titans: 6 - TEN 24
Browns: 2 - CLV 24

# **Final Defensive Statistics**

Tennessee Titans			Re	egular	Defens	ive P	lays					S	pecial	Team	ıs			Misc		
	TKL	AST	СОМВ	SK	/ YDS	TFL	Q	IN	PD	FF	FR	TKL	AST	FF	FR	BL	TKL	AST	FF	FR
A.Hooker	9	2	11	0	0	0	0	0	0	0	0	0	0	0	0	0	0	0	0	0
R.McCreary	5	5	10	1	8	1	1	0	0	0	0	0	0	0	0	0	0	0	0	0
K.Fulton	7	2	9	0	0	1	0	0	0	0	0	0	0	0	0	0	0	0	0	0
A.Al-Shaair	3	6	9	1	2	2	1	0	0	0	0	0	0	0	0	0	0	0	0	0
J.Gibbens	4	3	7	0	0	0	1	0	0	0	0	1	0	0	0	0	0	0	0	0
S.Murphy-Bunting	6	0	6	0	0	0	0	0	0	1	1	0	0	0	0	0	0	0	0	0
E.Molden	2	2	4	0	0	1	0	0	0	0	0	0	0	0	0	0	0	0	0	0
T.Tart	3	0	3	0	0	1	0	0	0	0	0	0	0	0	0	0	0	0	0	0
A.Key	1	2	3	0	0	0	0	0	0	0	0	0	0	0	0	0	0	0	0	0
D.Autry	2	0	2	1	16	1	2	0	0	1	0	0	0	0	0	0	0	0	0	0
J.Simmons	2	0	2	0	0	0	0	0	0	0	0	0	0	0	0	0	0	0	0	0
C.Campbell	1	1	2	0	0	0	0	0	0	0	0	0	1	0	0	0	0	0	0	0
H.Landry	1	1	2	0	0	0	0	0	0	0	0	0	0	0	0	0	0	0	0	0
K.Byard	1	1	2	0	0	0	0	0	0	0	0	0	0	0	0	0	0	0	0	0
J.Johnson	1	1	2	0	0	0	0	0	0	0	0	0	0	0	0	0	0	0	0	0
R.Weaver	0	2	2	0	0	0	0	0	0	0	0	0	0	0	0	0	0	0	0	0
N.Jones	0	1	1	0	0	0	0	0	0	0	0	0	0	0	0	0	0	0	0	0
M.Jackson	0	1	1	0	0	0	0	0	0	0	0	0	0	0	0	0	0	0	0	0
K.Peko	0	1	1	0	0	0	0	0	0	0	0	0	0	0	0	0	0	0	0	0
L.Gifford	0	0	0	0	0	0	0	0	0	0	0	0	2	0	0	0	0	0	0	0
M.Rice	0	0	0	0	0	0	0	0	0	0	0	0	1	0	0	0	0	0	0	0
D.Henry	0	0	0	0	0	0	0	0	0	0	0	0	0	0	0	0	0	0	0	1
Total	48	31	79	3	26	7	5	0	0	2	1	1	4	0	0	0	0	0	0	1

TKL = Tackle AST = Assist COMB = Combined QH=QB Hit IN = Interception PD = Pass Defense FF = Forced Fumble FR = Fumble Recovery

<b>Cleveland Browns</b>			R	egular	Defens	ive Pla	ays					S	pecial '	Team	IS			Misc		
	TKL	AST	СОМВ	SK	/ YDS	TFL	QH	IN	PD	FF	FR	TKL	AST	FF	FR	BL	TKL	AST	FF	FR
M.Garrett	4	1	5	3.5	22	3	5	0	0	1	0	0	0	0	0	0	0	0	0	0
J.Owusu-Koramoah	3	2	5	0	0	1	0	0	0	0	0	1	0	0	0	0	0	0	0	0
A.Wright	3	1	4	1	10	1	1	0	0	0	0	0	0	0	0	0	0	0	0	0
D.Ward	3	1	4	0	0	1	0	0	2	0	0	0	0	0	0	0	0	0	0	0
M.Emerson	3	0	3	0	0	1	0	0	1	0	0	0	0	0	0	0	0	0	0	0
A.Walker	2	1	3	0	0	0	0	0	1	0	0	1	0	0	0	0	0	0	0	0
M.Hurst	2	0	2	0	0	1	1	0	0	0	0	0	0	0	0	0	0	0	0	0
G.Delpit	2	0	2	0	0	0	0	0	0	0	0	0	0	0	0	0	0	0	0	0
J.Thornhill	2	0	2	0	0	0	0	0	0	0	0	0	0	0	0	0	0	0	0	0
O.Okoronkwo	1	1	2	0.5	4	1	1	0	0	0	0	0	0	0	0	0	0	0	0	0
Z.Smith	1	1	2	0	0	0	0	0	0	0	0	0	0	0	0	0	0	0	0	0
R.McLeod	1	0	1	0	0	0	0	0	0	0	0	0	0	0	0	0	0	0	0	0
C.Mitchell	1	0	1	0	0	0	0	0	0	0	0	0	0	0	0	0	0	0	0	0
S.Takitaki	1	0	1	0	0	0	0	0	0	0	0	0	0	0	0	0	0	0	0	0
D.Tomlinson	0	1	1	0	0	0	0	0	0	0	0	0	0	0	0	0	0	0	0	0
S.Harris	0	1	1	0	0	0	0	0	0	0	0	0	0	0	0	0	0	0	0	0
M.Diabate	0	0	0	0	0	0	0	0	0	0	0	0	1	0	0	0	0	0	0	0
D.Peoples-Jones	0	0	0	0	0	0	0	0	0	0	0	0	0	0	1	0	0	0	0	0
W.Teller	0	0	0	0	0	0	0	0	0	0	0	0	0	0	0	0	1	0	0	0
E.Moore	0	0	0	0	0	0	0	0	0	0	0	0	0	0	0	0	0	0	0	1
Total	29	10	39	5	36	9	8	0	4	1	0	2	1	0	1	0	1	0	0	1

# **First Half Summary**

PERIOD SCORES

TIME OF POSSESSION

		Scoring Flays	
		Scoring Plays —	
Browns	3 10 = 13	Browns	18:08
Titans	0 3 = 3	Titans	11:52

			g		
Team	Qtr	Time	Play Description (Extra Point) (Drive Info)	Visitor	Home
Browns	1	7:49	D.Hopkins 48 yd. Field Goal (12-48, 7:11)	0	3
Titans	2	14:14	N.Folk 44 yd. Field Goal (49, 2:06)	3	3
Browns	2	9:39	J.Ford 19 yd. pass from D.Watson (D.Hopkins kick) (9-75, 4:35)	3	10
Browns	2	1:00	D.Hopkins 52 yd. Field Goal (7-46, 2:49)	3	13

	Tennessee Titans	Cleveland Browns
TOTAL FIRST DOWNS	4	11
First Downs Rushing-Passing-by Penalty	0 - 3 - 1	2 - 7 - 2
THIRD DOWN EFFICIENCY	1-7-14.3%	3-6-50.0%
TOTAL NET YARDS	68	147
Total Offensive Plays	26	33
NET YARDS RUSHING	-2	19
NET YARDS PASSING	70	128
Gross Yards Passing	91	146
Times thrown-yards lost attempting to pass	3-21	2-18
Pass Attempts-Completions-Had Intercepted	18 - 11 - 0	20 - 16 - 0
Punts-Number and Average	3 - 47.3	1 - 48.0
Penalties-Number and Yards	4 - 60	3 - 36
Fumbles-Number and Lost	1 - 0	2 - 1
Red Zone Efficiency	0-2-0%	1-1-100%
Average Drive Start	TEN 38	CLV 20

	Te	ennesse	ee Tita	ns						Cle	veland	Brown	ns				
RUSHING			ATT	YDS	AVG	3	LG	TD	RUSHING			ATT	YDS	AVC	3	LG	TD
T.Spears			1	5	5.0	)	5	0	K.Hunt			2	5	2.	5	4	C
D.Henry			4	-7	-1.8	3	2	0	P.Strong			1	5	5.0	)	5	C
									J.Ford			3	3	1.0	)	2	C
									E.Moore			2	3	1.!	5	2	C
									H.Bryant			1	2	2.0	)	2	C
									M.Goodwin			1	1	1.0	0	1	C
									D.Watson			1	0	0.0	0	0	C
Total			5	-2	-0.4	4	5	0	Total			11	19	1.	7	5	C
PASSING	ATT	СМР	YDS	SK/YD	TD	LG	IN	RT	PASSING	ATT	СМР	YDS	SK/YD	TD	LG	IN	RT
R.Tannehill	18	11	91	3/21	0	33	0	74.1	D.Watson	20	16	146	2/18	1	25	0	113.8
Total	18	11	91	3/21	0	33	0	74.1	Total	20	16	146	2/18	1	25	0	113.8
PASS RECEIVING		TAR	REC	YDS	AVG	3	LG	TD	PASS RECEIVING		TAR	REC	YDS	AVC	3	LG	TD
T.Spears		4	4	3	0.8	3	5	0	E.Moore		6	6	42	7.0	)	14	C
C.Okonkwo		3	3	7	2.3	3	6	0	A.Cooper		5	4	50	12.	5	25	C
D.Hopkins		6	2	43	21.5	5	26	0	D.Njoku		3	3	13	4.3	3	7	C
C.Moore		1	1	33	33.0	)	33	0	J.Ford		3	2	33	16.	5	19	1
T.Burks		3	1	5	5.0	)	5	0	D.Peoples-Jones		1	1	8	8.0	О	8	C
Total		17	11	91	8.3	3	33	0	Total		18	16	146	9.	1	25	1

Tennessee Titans			Re	egular	Defens	ensive Plays						Special Teams						Misc			
	TKL	AST	СОМВ	SK	/ YDS	TFL	Q	IN	PD	FF	FR	TKL	AST	FF	FR	BL	TKL	AST	FF	FR	
A.Hooker	7	0	7	0	0	0	0	0	0	0	0	0	0	0	0	0	0	0	0	0	
S.Murphy-Bunting	5	0	5	0	0	0	0	0	0	1	1	0	0	0	0	0	0	0	0	0	
R.McCreary	3	2	5	0	0	0	0	0	0	0	0	0	0	0	0	0	0	0	0	0	
K.Fulton	3	1	4	0	0	0	0	0	0	0	0	0	0	0	0	0	0	0	0	0	
Total	18	3	21	0	0	0	0	0	0	1	1	0	0	0	0	0	0	0	0	0	

# **First Half Summary**

<b>Cleveland Browns</b>			R	egular	Defens	ive Pla	ays					S	pecial '	ial Teams				Misc			
	TKL	AST	СОМВ	SK	/ YDS	TFL	QН	IN	PD	FF	FR	TKL	AST	FF	FR	BL	TKL	AST	FF	FR	
M.Garrett	3	1	4	2.5	17	2	4	0	0	1	0	0	0	0	0	0	0	0	0	0	
G.Delpit	2	0	2	0	0	0	0	0	0	0	0	0	0	0	0	0	0	0	0	0	
M.Emerson	2	0	2	0	0	0	0	0	1	0	0	0	0	0	0	0	0	0	0	0	
J.Owusu-Koramoah	2	0	2	0	0	1	0	0	0	0	0	1	0	0	0	0	0	0	0	0	
Total	9	1	10	2.5	17	3	4	0	1	1	0	1	0	0	0	0	0	0	0	0	

First Quarter **Play By Play** 9/24/2023

TEN wins the coin toss and elects to defer. CLV elects to Receive, and TEN elects to defend the west goal.

N.Folk kicks 69 yards from TEN 35 to CLV -4. P.Strong to CLV 22 for 26 yards (M.Rice; L.Gifford).

Cleveland Browns at 15:00, (1st play	from scrimmage	14:54)
--------------------------------------	----------------	--------

1-10-CLV 22	(14:54) D.Watson pass short right to D.Peoples-Jones pushed ob at CLV 30 for 8 yards (S.Murphy-Bunting).	
2-2-CLV 30	(14:12) D.Watson sacked at CLV 28 for -2 yards (A.Al-Shaair).	
3-4-CLV 28	(13:43) (Shotgun) D.Watson pass short left to E.Moore pushed ob at CLV 38 for 10 yards (A.Hooker).	P1
1-10-CLV 38	(13:03) E.Moore left end to CLV 40 for 2 yards (A.Hooker).	
2-8-CLV 40	(12:28) (Shotgun) D.Watson pass short right to D.Njoku to CLV 42 for 2 yards (J.Gibbens).	
3-6-CLV 42	(11:47) (Shotgun) D.Watson pass short right to E.Moore to CLV 49 for 7 yards (R.McCreary).	P2
1-10-CLV 49	(11:11) (Shotgun) K.Hunt right guard to 50 for 1 yard (J.Simmons).	
2-9-50	(10:40) (Shotgun) D.Watson pass short right to E.Moore to TEN 36 for 14 yards (J.Simmons).	Р3
1-10-TEN 36	(9:55) M.Dunn reported in as eligible. P.Strong left tackle to TEN 31 for 5 yards (A.Key; J.Gibbens).	
2-5-TEN 31	(9:17) M.Goodwin left end to TEN 30 for 1 yard (K.Fulton).	
3-4-TEN 30	(8:35) (Shotgun) D.Watson left end to TEN 30 for no gain (K.Fulton; E.Molden).	

4-4-TEN 30 Timeout at 07:49.

### TEN 0 CLV 3, 12 plays, 48 yards, 7:11 drive, 7:11 elapsed

D.Hopkins kicks 65 yards from CLV 35 to end zone, Touchback.

### Tennessee Titans at 7:49

1-10-TEN 25	(7:49) R.Tannehill pass short right to T.Burks to TEN 30 for 5 yards (D.Ward).
2-5-TEN 30	(7:09) D.Henry right guard to TEN 32 for 2 yards (G.Delpit).
3-3-TEN 32	(6:28) (Shotgun) R.Tannehill pass incomplete short left to D.Hopkins [M.Garrett].
4-3-TEN 32	(6:24) R.Stonehouse punts 49 yards to CLV 19, Center-M.Cox, out of bounds. TEN-J.Chestnut was injured during the play. He is Out.

Timeout at 06:18.

### Cleveland Browns at 6:18

1-10-CLV 19	(6:18) (Shotgun) D.Watson pass short right to A.Cooper to CLV 26 for 7 yards (R.McCreary).
2-3-CLV 26	(5:45) (Shotgun) J.Ford left guard to CLV 26 for no gain (A.Al-Shaair; R.McCreary).
3-3-CLV 26	(5:09) (Shotgun) D.Watson pass incomplete short middle to J.Ford.
4-3-CLV 26	(5:05) C.Bojorquez punts 48 yards to TEN 26, Center-C.Hughlett. M.Kinsey pushed ob at TEN 39 for 13 yards (A.Walker).

(7:54) D.Hopkins 48 yard field goal is GOOD, Center-C.Hughlett, Holder-C.Bojorquez.

Timeout at 04:55.

### **Tennessee Titans at 4:55**

1-10-TEN 39	(4:55) (Shotgun) R.Tannehill pass incomplete short middle to T.Burks.
2-10-TEN 39	(4:51) (Shotgun) R.Tannehill pass short right to T.Spears to TEN 37 for -2 yards (O.Okoronkwo).
3-12-TEN 37	$(4:10)\ (Shotgun)\ R. Tannehill\ pass\ short\ left\ to\ C. Okonkwo\ pushed\ ob\ at\ TEN\ 43\ for\ 6\ yards\ (M. Emerson).$
4-6-TEN 43	(3:36) R.Stonehouse punts 45 yards to CLV 12, Center-M.Cox, out of bounds.

Timeout at 03:30.

### Cleveland Browns at 3:30

	1-10-CLV 12	(3:30) (Shotgun) E.Moore right end to CLV 13 for 1 yard (S.Murphy-Bunting).	
	2-9-CLV 13	(2:48) (Shotgun) D.Watson pass short left to A.Cooper to CLV 26 for 13 yards (K.Fulton, R.McCreary).	P4
	1-10-CLV 26	(2:07) (Shotgun) D.Watson pass short right to E.Moore to CLV 28 for 2 yards (S.Murphy-Bunting).	
	2-8-CLV 28	(1:29) (No Huddle, Shotgun) D.Watson pass short right to E.Moore to CLV 32 for 4 yards (S.Murphy-Bunting). FUMBLES (S.Murphy-Bunting), touched at CLV 28, RECOVERED by TEN-S.Murphy-Bunting at CLV 22. S.Murphy-Bunting to CLV 17 for 5 yards (W.Teller).	
Г	ennessee Titans at 1	1:20	
	1-10-CLV 17	(1:20) (Shotgun) D.Henry right guard to CLV 20 for -3 yards (M.Garrett).	

2-13-CLV 20	(:38) (Shotgun) R.Tannehill sacked at CLV 27 for -7 yards (M.Garrett). FUMBLES (M.Garrett), touched at CLV 24, recovered by TEN-D.Henry
2-13-CL V 20	(.56) (Shorgan) K. Falinenni sacked at CEV 27 for -7 yards (W. Garrett). Powbles (W. Garrett), touched at CEV 24, recovered by Text-D. Henry
	at CLV 24

END OF QUARTER	Time	F	irst D	owns		Efficiencies			
	Score	Poss	R	P	X	T	3 Down	4 Down	
Tennessee Titans	0	4:16	0	0	0	0	0/2	0/0	
Cleveland Browns	3	10:44	0	4	0	4	2/4	0/0	

Play By Play Second Quarter 9/24/2023

Tennessee Titans continued.

3-17-CLV 24 (15:00) (Shotgun) R.Tannehill pass short right to C.Okonkwo to CLV 26 for -2 yards (D.Ward).

4-19-CLV 26 (14:18) N.Folk 44 yard field goal is GOOD, Center-M.Cox, Holder-R.Stonehouse.

Timeout at 14:14.

### TEN 3 CLV 3, 4 plays, -9 yards, 2:06 drive, 0:46 elapsed

N.Folk kicks 65 yards from TEN 35 to end zone, Touchback.

### Cleveland Browns at 14:14

1-10-CLV 36

1-10-CLV 25	(14·14) (Shotgun) D Watson pass short left to D Nioku to CLV 32 for 7 yards (A Hook	· · · · ·
1-10-01 7 75	(1/1·1/1) (Shotoun) 1) Wateon pace chort left to 1) Nioku to (1 V 3) for / varde (A Hook	er)

2-3-CLV 32 (13:38) K.Hunt right guard to CLV 36 for 4 yards (A.Al-Shaair; J.Gibbens).

(12:55) (Shotgun) D.Watson pass short right to A.Cooper to CLV 41 for 5 yards (S.Murphy-Bunting).

2-5-CLV 41 (12:16) D.Watson pass incomplete deep left.

3-5-CLV 41 (12:08) (Shotgun) D.Watson pass incomplete short right to A.Cooper.

PENALTY on TEN-S.Murphy-Bunting, Defensive Pass Interference, 8 yards, enforced at CLV 41 - No Play.

R5

X6

X7

**R8** 

**P9** 

P1

X2

P10

1-10-CLV 49 (12:05) (Shotgun) D.Watson sacked at CLV 43 for -6 yards (D.Autry). FUMBLES (D.Autry) [D.Autry], recovered by CLV-E.Moore at CLV 32. E.Moore to CLV 33 for 1 yard (E.Molden).

2-26-CLV 33 (11:15) (Shotgun) D.Watson pass incomplete deep left to A.Cooper.

PENALTY on TEN-K.Fulton, Defensive Pass Interference, 37 yards, enforced at CLV 33 - No Play.

Penalty on TEN-A.Key, Roughing the Passer, declined.

<u>1-10-TEN 30</u> (11:09) D.Watson pass incomplete deep left [J.Gibbens].

2-10-TEN 30 (11:00) (Shotgun) D.Watson pass short middle to E.Moore to TEN 21 for 9 yards (A.Hooker).

3-1-TEN 21 (10:27) H.Bryant right guard to TEN 19 for 2 yards (T.Tart).

1-10-TEN 19 (9:44) (Shotgun) D.Watson pass deep left to J.Ford for 19 yards, TOUCHDOWN.

D.Hopkins extra point is GOOD, Center-C.Hughlett, Holder-C.Bojorquez.

Timeout at 09:39.

1-10-TEN 20

### TEN 3 CLV 10, 9 plays, 75 yards, 2 penalties, 4:35 drive, 5:21 elapsed

D.Hopkins kicks 66 yards from CLV 35 to TEN -1. T.Spears to TEN 20 for 21 yards (J.Owusu-Koramoah, M.Diabate).

### Tennessee Titans at 9:39, (1st play from scrimmage 9:35)

2-10-TEN 20	(9:29) (Shotgun) R.Tannehill pass short right to D.Hopkins to TEN 37 for 17 yards (A.Walker).

(Sizz) (S

1-10-TEN 37 (8:45) (Shotgun) T.Spears left guard to TEN 42 for 5 yards (R.McLeod).

(9:35) R. Tannehill pass incomplete short left.

2-5-TEN 42 (8:07) (Shotgun) R.Tannehill pass short right to C.Okonkwo to TEN 45 for 3 yards (G.Delpit).

3-2-TEN 45 (7:35) (Shotgun) R.Tannehill pass short left to T.Burks pushed ob at TEN 46 for 1 yard (G.Delpit).

PENALTY on TEN-A.Dillard, Offensive Holding, 10 yards, enforced at TEN 45 - No Play.

3-12-TEN 35 (7:06) (Shotgun) PENALTY on TEN-A.Dillard, False Start, 5 yards, enforced at TEN 35 - No Play.

3-17-TEN 30 (6:40) (Shotgun) PENALTY on CLV-M.Garrett, Neutral Zone Infraction, 5 yards, enforced at TEN 30 - No Play.

3-12-TEN 35 (6:19) (Shotgun) R.Tannehill pass incomplete deep left to T.Burks.

PENALTY on CLV-M.Emerson, Defensive Pass Interference, 26 yards, enforced at TEN 35 - No Play.

1-10-CLV 39 (6:14) D.Henry left tackle to CLV 42 for -3 yards (J.Owusu-Koramoah).

2-13-CLV 42 (5:39) PENALTY on CLV-J.Elliott, Encroachment, 5 yards, enforced at CLV 42 - No Play.

2-8-CLV 37 (5:15) D.Henry left end to CLV 40 for -3 yards (M.Hurst).

3-11-CLV 40 (4:31) (Shotgun) R.Tannehill sacked at CLV 48 for -8 yards (sack split by O.Okoronkwo and M.Garrett).

4-19-CLV 48 (3:57) R.Stonehouse punts 48 yards to end zone, Center-M.Cox, Touchback.

Timeout at 03:49.

### Cleveland Browns at 3:49

1-10-CLV 20	(3:49) (Shotgun) D.Watson pass short left to J.Ford to CLV 34 for 14 yards (A.Hooker).	
1-10-CLV 20	(5:49) (Snotgun) D. watson pass snort left to J. Ford to CLV 34 for 14 yards (A. Hooker).	

1-10-CLV 34 (3:14) (Shotgun) J.Ford left tackle to CLV 35 for 1 yard (A.Hooker, A.Key).

2-9-CLV 35 (2:38) (Shotgun) D.Watson pass deep left to A.Cooper pushed ob at TEN 40 for 25 yards (K.Fulton).

Timeout #1 by CLV at 02:04.

1-10-TEN 40 (2:04) (Shotgun) D.Watson pass incomplete deep right to A.Cooper.

### Two-Minute Warning

2-10-TEN 40 (1:58) (Shotgun) J.Ford left guard to TEN 38 for 2 yards (A.Hooker).

3-8-TEN 38 (1:16) (Shotgun) D.Watson pass short right to D.Njoku to TEN 34 for 4 yards (R.McCreary).

Timeout #1 by TEN at 01:05.

4-4-TEN 34 (1:05) D.Hopkins 52 yard field goal is GOOD, Center-C.Hughlett, Holder-C.Bojorquez.

Timeout at 01:00.

### TEN 3 CLV 13, 7 plays, 46 yards, 2:49 drive, 14:00 elapsed

D.Hopkins kicks 65 yards from CLV 35 to end zone, Touchback.

### Tennessee Titans at 1:00

3-10-CLV 11

1-10-TEN 25	(1:00) (Shotgun) R.Tannehill pass incomplete deep left to D.Hopkins (M.Emerson).  The Replay Official reviewed the incomplete pass ruling, and the play was Upheld. The ruling on the field stands.	
2-10-TEN 25	(:55) (Shotgun) R.Tannehill pass incomplete deep right to T.Burks (D.Ward).	
3-10-TEN 25	(:50) (Shotgun) R.Tannehill pass deep left to D.Hopkins to CLV 49 for 26 yards.	P3
1-10-CLV 49	(:45) (Shotgun) R.Tannehill pass incomplete deep left to D.Hopkins [M.Hurst].	
2-10-CLV 49	(:40) (Shotgun) R.Tannehill pass short left to T.Spears pushed ob at CLV 44 for 5 yards (M.Emerson).	
3-5-CLV 44	(:34) (Shotgun) R.Tannehill pass short left to T.Spears pushed ob at CLV 44 for no gain (J.Owusu-Koramoah).	
4-5-CLV 44	(:29) (Shotgun) R.Tannehill pass deep right to C.Moore to CLV 11 for 33 yards (C.Mitchell).	P4
	Timeout #2 by TEN at 00:22.	
1-10-CLV 11	(:22) (Shotgun) R.Tannehill pass incomplete short right to D.Hopkins (A.Walker) [M.Garrett].	
2-10-CLV 11	(:19) (Shotgun) R.Tannehill pass short left to T.Spears to CLV 11 for no gain (J.Thornhill).	
	Timeout #3 by TEN at 00:13.	
	Timeout #2 by CLV at 00:13.	

END OF QUARTER		Time					Efficiencies		
	Score	Poss	R	P	X	T	3 Down	4 Down	
Tennessee Titans	3	7:36	0	3	1	4	1/5	1/1	
Cleveland Browns	13	7:24	2	3	2	7	1/2	0/0	

(:13) (Shotgun) R.Tannehill sacked at CLV 20 for -9 yards (M.Garrett).

Third Quarter **Play By Play** 9/24/2023

TEN elects to Receive, and CLV elects to defend the East goal.

D.Hopkins kicks 64 yards from CLV 35 to TEN 1, fair catch by T.Spears.

### Tennessee Titans at 15:00

	1-10-TEN 25	(15:00) D.Henry right guard to TEN 34 for 9 yards (J.Thornhill).
	2-1-TEN 34	(14:21) (Shotgun) T.Spears left guard to TEN 33 for -1 yards (M.Emerson, J.Owusu-Koramoah).
	3-2-TEN 33	(13:42) (Shotgun) R.Tannehill pass short left to D.Hopkins to TEN 38 for 5 yards (J.Owusu-Koramoah).
	<u>1-10-TEN 38</u>	(13:08) D.Henry left guard to TEN 39 for 1 yard (J.Owusu-Koramoah; Z.Smith).
	2-9-TEN 39	(12:29) (Shotgun) D.Henry left tackle to TEN 40 for 1 yard (A.Walker, D.Tomlinson).
	3-8-TEN 40	(12:04) PENALTY on TEN, Offensive Too Many Men on Field, 5 yards, enforced at TEN 40 - No Play.
	3-13-TEN 35	(11:50) R.Tannehill pass incomplete deep right to T.Burks.
	4-13-TEN 35	(11:34) R.Stonehouse punts 48 yards to CLV 17, Center-M.Cox. D.Peoples-Jones to CLV 15 for -2 yards (C.Campbell; L.Gifford).
r:	magus at 11:22	

### Timeout at 11:23.

### Cleveland Browns at 11:23

1-10-CLV 15	(11:23) J.Ford left tackle to CLV 24 for 9 yards (A.Hooker).	
2-1-CLV 24	(10:37) (Shotgun) D.Watson pass deep right to D.Peoples-Jones pushed ob at TEN 47 for 29 yards (R.McCreary).	P12
	Penalty on TEN-J.Simmons, Illegal Use of Hands, declined.	
1-10-TEN 47	(10:22) D.Watson pass incomplete short left to K.Hunt [D.Autry].	
2-10-TEN 47	(10:17) (Shotgun) J.Ford right tackle to TEN 39 for 8 yards (J.Gibbens).	

4-2-TEN 39 (9:01) (Shotgun) D.Watson pass incomplete short right to A.Cooper.

PENALTY on TEN-S.Murphy-Bunting, Defensive Holding, 5 yards, enforced at TEN 39 - No Play. X13

P5

(8:56) E.Moore left end pushed ob at TEN 38 for -4 yards (K.Fulton). 1-10-TEN 34

2-14-TEN 38 (8:19) (Shotgun) D.Watson pass short left to A.Cooper to TEN 29 for 9 yards (K.Fulton; A.Al-Shaair).

(9:39) (Shotgun) J.Ford right guard to TEN 39 for no gain (A.Al-Shaair, H.Landry).

3-5-TEN 29 (7:40) (Shotgun) D.Watson pass short middle to D.Peoples-Jones to TEN 17 for 12 yards (A.Hooker, K.Byard). P14

1-10-TEN 17 (6:59) D.Watson scrambles right end to TEN 13 for 4 yards (T.Tart). TEN-T.Tart was injured during the play. His return is Questionable.

Timeout at 06:41.

3-2-TEN 39

2-6-TEN 13 (6:35) (Shotgun) D.Watson right guard to TEN 3 for 10 yards (J.Gibbens, R.McCreary). R15 1-3-TEN 3 R16

(5:54) M.Dunn reported in as eligible. J.Ford left tackle for 3 yards, TOUCHDOWN.

D.Hopkins extra point is GOOD, Center-C.Hughlett, Holder-C.Bojorquez.

Timeout at 05:49.

### TEN 3 CLV 20, 11 plays, 85 yards, 1 penalty, 5:34 drive, 9:11 elapsed

D.Hopkins kicks 65 yards from CLV 35 to end zone, Touchback.

### Tennessee Titans at 5:49

1-10-TEN 25	(5:49) R.Tannehill pass incomplete deep left to T.Burks.
2-10-TEN 25	(5:44) D.Henry right tackle to TEN 27 for 2 yards (D.Ward; A.Wright).
3-8-TEN 27	(5:00) (Shotgun) R.Tannehill pass incomplete short right to C.Okonkwo.
4-8-TEN 27	(4:56) R.Stonehouse punts 54 yards to CLV 19, Center-M.Cox, out of bounds.

Timeout at 04:47.

### Cleveland Browns at 4:47

1-10-CLV 19	(4:47) D.Watson sacked at CLV 11 for -8 yards (R.McCreary).	
2-18-CLV 11	(4:07) D.Watson pass short middle to K.Hunt to CLV 20 for 9 yards (A.Al-Shaair; R.McCreary).	
3-9-CLV 20	(3:27) (Shotgun) D.Watson pass short left to K.Hunt to CLV 33 for 13 yards (R.Weaver; R.McCreary).	P17
1-10-CLV 33	(2:48) J.Ford left tackle to CLV 31 for -2 yards (D.Autry, J.Johnson).	
2-12-CLV 31	(2:08) (Shotgun) D.Watson pass short left to A.Cooper pushed ob at CLV 45 for 14 yards (K.Fulton).	P18
1-10-CLV 45	(1:38) (Shotgun) D.Watson pass short left to E.Moore pushed ob at 50 for 5 yards (K.Fulton).	
2-5-50	(1:07) D.Watson pass short right to E.Moore to TEN 48 for 2 yards (K.Byard).	
3-3-TEN 48	(:22) (Shotgun) D.Watson pass incomplete short right to D.Peoples-Jones.	
4-3-TEN 48	(:19) C.Bojorquez punts 38 yards to TEN 10, Center-C.Hughlett, fair catch by M.Kinsey.	

### Tennessee Titans at 0:11

1-10-TEN 10 (:11) D.Henry left guard to TEN 18 for 8 yards (S.Takitaki).

END OF QUARTER	Time			irst D	owns		<b>Efficiencies</b>		
	Score	Poss	R	P	X	T	3 Down	4 Down	
Tennessee Titans	3	4:50	0	1	0	1	1/3	0/0	
Cleveland Browns	20	10:10	2	4	1	7	2/4	0/0	

Tennessee Titans vs Cleveland Browns at Cleveland Browns Stadium **Fourth Quarter Play By Play** 9/24/2023 Tennessee Titans continued. 2-2-TEN 18 (15:00) (Shotgun) R.Tannehill sacked at TEN 8 for -10 yards (A.Wright). Timeout #1 by TEN at 14:14. 3-12-TEN 8 (14:14) (Shotgun) R.Tannehill sacked at TEN 3 for -5 yards (M.Garrett). 4-17-TEN 3 (13:32) R.Stonehouse punts 67 yards to CLV 30, Center-M.Cox. D.Peoples-Jones MUFFS catch, and recovers at CLV 23. D.Peoples-Jones to CLV 36 for 13 yards (J.Gibbens). Timeout at 13:19. Cleveland Browns at 13:19 1-10-CLV 36 (13:19) (Shotgun) K.Hunt left guard to CLV 40 for 4 yards (R.Weaver; A.Al-Shaair). 2-6-CLV 40 (12:43) (Shotgun) K.Hunt left guard to CLV 45 for 5 yards (J.Gibbens). 3-1-CLV 45 (11:59) (Shotgun) H.Bryant right guard to CLV 47 for 2 yards (H.Landry, A.Al-Shaair). R19 1-10-CLV 47 (11:16) K.Hunt left tackle to CLV 46 for -1 yards (A.Al-Shaair, A.Hooker). 2-11-CLV 46 (10:35) (Shotgun) D. Watson pass incomplete deep left to A. Cooper [T. Tart]. PENALTY on TEN-K.Fulton, Defensive Holding, 5 yards, enforced at CLV 46 - No Play. X20 1-10-TEN 49 (10:31) J.Ford right end to TEN 47 for 2 yards (S.Murphy-Bunting). 2-8-TEN 47 (9:47) (Shotgun) D. Watson pass short left to E. Moore to TEN 47 for no gain (K. Fulton). 3-8-TEN 47 (9:05) (Shotgun) D. Watson pass short left to D. Njoku to TEN 40 for 7 yards (E. Molden, A. Hooker). 4-1-TEN 40 (8:20) D. Watson right guard to TEN 38 for 2 yards (A.Key). R21 (7:37) J.Ford left guard to TEN 43 for -5 yards (T.Tart). 1-10-TEN 38 2-15-TEN 43 (6:58) D.Watson pass deep left to A.Cooper for 43 yards, TOUCHDOWN. P22 D.Hopkins extra point is GOOD, Center-C.Hughlett, Holder-C.Bojorquez. Timeout at 06:51. TEN 3 CLV 27, 10 plays, 64 yards, 1 penalty, 6:28 drive, 8:09 elapsed D.Hopkins kicks 65 yards from CLV 35 to end zone, Touchback. Tennessee Titans at 6:51 1-10-TEN 25 (6:51) (Shotgun) D.Henry right guard to TEN 30 for 5 yards (M.Hurst, A.Walker). 2-5-TEN 30 (6:16) (Shotgun) R.Tannehill pass short right to C.Moore to TEN 38 for 8 yards (D.Ward). Р6 1-10-TEN 38 (5:46) D.Henry right tackle to TEN 39 for 1 yard (Z.Smith). 2-9-TEN 39 (5:04) (Shotgun) R.Tannehill pass incomplete short left to C.Moore. 3-9-TEN 39 (5:02) (Shotgun) PENALTY on CLV-Z.Smith, Neutral Zone Infraction, 5 yards, enforced at TEN 39 - No Play. 3-4-TEN 44 (5:02) (Shotgun) R.Tannehill pass incomplete deep right to T.Burks (D.Ward). 4-4-TEN 44 (4:58) R.Stonehouse punts 56 yards to end zone, Center-M.Cox, Touchback. Cleveland Browns at 4:49 1-10-CLV 20 (4:49) P.Strong right guard to CLV 29 for 9 yards (C.Campbell). 2-1-CLV 29 (4:03) P.Strong right tackle to CLV 33 for 4 yards (N.Jones; J.Gibbens). R23 1-10-CLV 33 (3:19) P.Strong left guard to CLV 36 for 3 yards (J.Johnson). 2-7-CLV 36 (2:40) P.Strong left tackle to CLV 42 for 6 yards (E.Molden; M.Jackson). Two-Minute Warning 3-1-CLV 42 (2:00) P.Strong left guard to CLV 42 for no gain (K.Peko; C.Campbell). 4-1-CLV 42 (1:13) (Punt formation) PENALTY on CLV, Delay of Game, 5 yards, enforced at CLV 42 - No Play. 4-6-CLV 37 (1:13) C.Bojorquez punts 53 yards to TEN 10, Center-C.Hughlett, out of bounds. PENALTY on TEN-M.Rice, Offensive Holding, 5 yards, enforced at TEN 10. Tennessee Titans at 1:06 1-10-TEN 5 (1:06) (Shotgun) T.Spears right guard to TEN 6 for 1 yard (A.Wright).

END OF QUARTER	Time			irst D	owns		<b>Efficiencies</b>		
	Score	Poss	R	P	$\mathbf{X}$	T	3 Down	4 Down	
Tennessee Titans	3	4:49	0	1	0	1	0/2	0/0	
Cleveland Browns	27	10:11	3	1	1	5	1/3	1/1	

(:33) (Shotgun) T.Spears right guard to TEN 7 for 1 yard (A.Wright, S.Harris).

2-9-TEN 6

# **Miscellaneous Statistics Report**

# Tennessee Titans vs Cleveland Browns 9/24/2023 at Cleveland Browns Stadium

### **Ten Longest Plays for Tennessee Titans**

Yards	Qtr	Play Start	Play Description
33	2	4-5-CLV 44	(:29) (Shotgun) R.Tannehill pass deep right to C.Moore to CLV 11 for 33 yards (C.Mitchell).
26	2	3-10-TEN 25	(:50) (Shotgun) R.Tannehill pass deep left to D.Hopkins to CLV 49 for 26 yards.
17	2	2-10-TEN 20	(9:29) (Shotgun) R.Tannehill pass short right to D.Hopkins to TEN 37 for 17 yards (A.Walker).
9	3	1-10-TEN 25	(15:00) D.Henry right guard to TEN 34 for 9 yards (J.Thornhill).
8	3	1-10-TEN 10	(:11) D.Henry left guard to TEN 18 for 8 yards (S.Takitaki).
8	4	2-5-TEN 30	(6:16) (Shotgun) R.Tannehill pass short right to C.Moore to TEN 38 for 8 yards (D.Ward).
6	1	3-12-TEN 37	(4:10) (Shotgun) R.Tannehill pass short left to C.Okonkwo pushed ob at TEN 43 for 6 yards (M.Emerson).
5	1	1-10-TEN 25	(7:49) R.Tannehill pass short right to T.Burks to TEN 30 for 5 yards (D.Ward).
5	2	1-10-TEN 37	(8:45) (Shotgun) T.Spears left guard to TEN 42 for 5 yards (R.McLeod).
5	2	2-10-CLV 49	(:40) (Shotgun) R.Tannehill pass short left to T.Spears pushed ob at CLV 44 for 5 yards (M.Emerson).

### **Ten Longest Plays for Cleveland Browns**

Yards	Qtr	Play Start	Play Description
43	4	2-15-TEN 43	(6:58) D.Watson pass deep left to A.Cooper for 43 yards, TOUCHDOWN.
29	3	2-1-CLV 24	(10:37) (Shotgun) D.Watson pass deep right to D.Peoples-Jones pushed ob at TEN 47 for 29 yards (R.McCreary).
25	2	2-9-CLV 35	(2:38) (Shotgun) D.Watson pass deep left to A.Cooper pushed ob at TEN 40 for 25 yards (K.Fulton).
19	2	1-10-TEN 19	(9:44) (Shotgun) D.Watson pass deep left to J.Ford for 19 yards, TOUCHDOWN.
14	1	2-9-50	(10:40) (Shotgun) D.Watson pass short right to E.Moore to TEN 36 for 14 yards (J.Simmons).
14	2	1-10-CLV 20	(3:49) (Shotgun) D.Watson pass short left to J.Ford to CLV 34 for 14 yards (A.Hooker).
14	3	2-12-CLV 31	(2:08) (Shotgun) D.Watson pass short left to A.Cooper pushed ob at CLV 45 for 14 yards (K.Fulton).
13	1	2-9-CLV 13	(2:48) (Shotgun) D.Watson pass short left to A.Cooper to CLV 26 for 13 yards (K.Fulton, R.McCreary).
13	3	3-9-CLV 20	(3:27) (Shotgun) D.Watson pass short left to K.Hunt to CLV 33 for 13 yards (R.Weaver; R.McCreary).
12	3	3-5-TFN 29	(7:40) (Shotgun) D Watson pass short middle to D Peoples- Jones to TFN 17 for 12 yards (A Hooker, K Byard)

Touchdown Sco	ring Information	Offense	Defense	<b>Special Teams</b>
VISITOR	Tennessee Titans	0	0	0
HOME	Cleveland Browns	3	0	0

### **Player Scoring Information**

Club	Player	TD	Rush TD	Rec KO	O TD	Punt Int	t TD	Fum TD	Misc TD	FG	ХP	2Pt Rush		Sfty	Points	
TEN	N.Folk	0	0	0	0	0	0	0	0	1	0	0	0	0	3	
CLV	J.Ford	0	1	1	0	0	0	0	0	0	0	0	0	0	12	
CLV	D.Hopkins	0	0	0	0	0	0	0	0	2	3	0	0	0	9	
CLV	A.Cooper	0	0	1	0	0	0	0	0	0	0	0	0	0	6	

Possession Detail	First H	alf	Second	Half	Game	e
	Visitor	Home	Visitor	Home	Visitor	Home
Largest Lead	0	10	0	24	0	24
Drives Leading	0	3	0	4	0	7
Time of Possession Leading	0:00	6:22	0:00	20:21	0:00	26:43
Largest Deficit	-10	0	-24	0	-24	0
Drives Trailing	5	0	5	0	10	0
Time of Possession Trailing	11:52	0:00	9:39	0:00	21:31	0:00
Times Score Tied Up		1		0		1
Lead Changes		2		0		2



Juan Thornhill Amari Cooper WR WR Marquise Goodwin QB Deshaun Watson Anthony Walker Jr. LB Jeremiah Owusu-Koramoah **Dustin Hopkins** WR Elijah Moore Donovan Peoples-Jones WR 13 Corey Bojorquez 17 Dorian Thompson-Robinson QB 18 David Bell WR 19 Cedric Tillman WR RB Pierre Strong Jr. 50 CB S 21 22 Denzel Ward Grant Delpit 23 25 Martin Emerson Jr. CB CB Kahlef Hailassie 26 Rodney McLeod 27 Kareem Hunt RB CB 28 Mike Ford Jr. CB S 29 Cameron Mitchell 33 Ronnie Hickman RB 34 Jerome Ford 37 D'Anthony Bell S LB 40 Matthew Adams LB LB LB LS 42 Tony Fields II 43 Mohamoud Diabate 44 Sione Takitaki Charley Hughlett 53 C DE Nick Harris 54 55 Ogbo Okoronkwo Ethan Pocic 56 Luke Wypler 57 Isaiah McGuire DE DT 62 Siaki Ika 66 James Hudson III 68 Michael Dunn 71 75 Jedrick Wills Jr. Joel Bitonio 77 Wyatt Teller 79 Dawand Jones 84 85 TE TE TE DT DE DT Jordan Akins David Njoku 88 Harrison Bryant 90 Maurice Hurst II 91 Alex Wright 93 Shelby Harris DT DE DT 94 95 Dalvin Tomlinson Myles Garrett 96 Jordan Elliott 99 Za'Darius Smith DE PRACTICE SQUAD 10 P.J. Walker QB ŴR 16 Jaelon Darden RB 30 Hassan Hall 35 38 LB CB Charlie Thomas III A.J. Green III 39 Lucas Havrisik 48 Tanner McCalister 58 DE DE **Isaiah Thomas** 63 Lonnie Phelps 72 Ty Nsekhe Alex Leatherwood 80 Austin Watkins Jr. WR TE DE DT 83 Zaire Mitchell-Paden 92 97 Sam Kamara Tommy Togiai Trysten Hill DT

# CLEVELAND BROWNS



# TENNESSEE TITANS

# CLEVELAND BROWNS STADIUM | CLEVELAND, OHIO | SEPTEMBER 24, 2023 | 1:00 PM

Referee: Craig Wrolstad (4); Umpire: Steven Woods (54); Down Judge: Jim Mello (48); Line Judge: Tripp Sutter (37); Field Judge: Jeff Shears (60); Side Judge: Frank Steratore (132); Back Judge: Grantis Bell (27); Replay Official: Kevin Stine; Replay Assistant: Gavin Anderson

BROWNS OFFENSE								
WR	2	Amari Cooper	3	Marquise Goodwin				
LT	71	Jedrick Wills Jr.	66	James Hudson III				
LG	75	Joel Bitonio	68	Michael Dunn				
C	55	Ethan Pocic	53	Nick Harris	<u>56</u>	Luke Wypler		
RG	77	Wyatt Teller						
RT	<u>79</u>	Dawand Jones						
TE	85	David Njoku	84	Jordan Akins	88	Harrison Bryant		
WR	11	Donovan Peoples-Jones	18	David Bell				
QB	4	Deshaun Watson	<u>17</u>	Dorian Thompson-Robinson				
RB	34	Jerome Ford	50	Pierre Strong Jr.	27	Kareem Hunt		
WR	8	Elijah Moore	<u>19</u>	Cedric Tillman				

BROWNS DEFENSE								
DE	95	Myles Garrett	54	Ogbo Okoronkwo	<u>57</u>	Isaiah McGuire		
DT	94	Dalvin Tomlinson	90	Maurice Hurst II	62	<u>Siaki Ika</u>		
DT	96	Jordan Elliott	93	Shelby Harris				
DE	99	Za'Darius Smith	91	Alex Wright				
LB	6	Jeremiah Owusu-Koramoah	42	Tony Fields II				
LB	5	Anthony Walker Jr.	43	Mohamoud Diabate				
LB	44	Sione Takitaki	40	Matthew Adams				
CB	21	Denzel Ward	29	Cameron Mitchell	<u> 25</u>	Kahlef Hailassie		
CB	0	Greg Newsome II	53	Martin Emerson Jr.	28	Mike Ford Jr.		
SS	55	Grant Delpit	37	D'Anthony Bell	<u>33</u>	Ronnie Hickman		
FS	1	Juan Thornhill	26	Rodney McLeod				

	TITANS DEFENSE							
DE	96	Denico Autry	95	Kyle Peko				
NT	93	Teair Tart	90	Naquan Jones				
DT	98	Jeffery Simmons						
OLB	49	Arden Key	99	Rashad Weaver	42 Caleb Murphy			
ILB	2	Azeez Al-Shaair	57	Luke Gifford				
ILB	50	Jack Gibbens	56	Monty Rice	41 Otis Reese IV			
OLB	58	Harold Landry III	51	Trevis Gipson				
CB	0	Sean Murphy-Bunting	/ 21	Roger McCreary	40 Anthony Kendall			
S	31	Kevin Byard	24	Elijah Molden				
S	37	Amani Hooker	44	Mike Brown	39 Matthew Jackson			
CB	26	Kristian Fulton	53	Tre Avery	20 Kindle Vildor			

	TITANS OFFENSE								
WR	16 Treylon Burks	11 Chris Moore	5 Kearis Jackson						
TE	88 Trevon Wesco								
LT	71 Andre Dillard	79 Jaelyn Duncan							
LG	77 Peter Skoronski	67 Xavier Newman							
C	55 Aaron Brewer	62 Corey Levin	67 Xavier Newman						
RG	60 Daniel Brunskill	75 Dillon Radunz	62 Corey Levin						
RT	66 Chris Hubbard	75 Dillon Radunz							
TE	85 Chig Okonkwo	81 Josh Whyle							
WR	10 DeAndre Hopkins	15 Nick Westbrook-Ikhine	14 Colton Dowell						
QB	17 Ryan Tannehill	7 Malik Willis /	8 Will Levis						
RB	22 Derrick Henry	32 Tyjae Spears	36 Julius Chestnut						

BROWNS SPECIALISTS						
K 7 H 13 KR 34 PR 11	Corey Bojorquez Dustin Hopkins Corey Bojorquez Jerome Ford Donovan Peoples-Jones Charley Hughlett					

K P H PR KOR LS	6 Nick Folk 4 Ryan Stonehouse 4 Ryan Stonehouse 5 Kearis Jackson 5 Kearis Jackson 46 Morgan Cox	6 17	Ryan Stonehouse Nick Folk Ryan Tannehill Amani Hooker Tyjae Spears / Jack Gibbens	36 Julius Chestnut	
--------------------------------	---	---------	--	--------------------	--

TITANS PRONUNCIATION

	BROWNS PRO	NUNCIATIO
Jordan AKINS. Joel BITONIO Corey BOJORQUEZ MOHAMOUD DIABATE MARQUISE Goodwin KAHLEF HAILASSIE Charley HUGHLETT SIAKI IKA DAWAND Jones	buh-TONE-ee-oh boh-HOR-kez mah-MOOD / dee-ah-BAH-tay MAR-keez kuh-LEEF / huh-LAW-see HEW-lit SEE-ah-KEY / EE-kuh	Rodney MCLEOD David NOKU DGBO DKORONKWO Jeremiah DWUSU-KORJ Ethan POCIC ZADARIUS Smith SIONE TAKITAKI LUKE WYPLER

Rodney MCLEOD	muh-CLOUD
David NJOKU	nuh-J0E-koo
OGBO OKORONKWO	oh-BOW / oh-kor-RON-kwo
Jeremiah OWUSU-KORAMOAH	oh-W00-sue / COR-ah-M0-uh
Ethan POCIC	POH-sic
ZA'DARIUS Smith	zuh-DARE-ee-us
SIONE TAKITAKI	see-OH-nay / TOCK-ee-TOCK-ee
	WHIP-ler

AZEEZ AL-SHAAIR         uh-ZEEZ / al-SHY-er           TREYLDN Burks         TRAY-lin           Kevin BYARD         BY-urd           KFARTS Jackson         Kev-AIR-iss	Peter <u>SKORONSKI</u> "skuh-RON-ski <u>TYJAE</u> Spears. "TAH-zhay Ryan <u>TANNEHTLL</u> TAN-uh-hill TEAIR Tart. tee-AIR
KEARIS Jackson.         keyAIIF-iss           XAVIER Newman         ZAY-uee-er           Chig <u>DKONKWO</u> oh-KAIH-kwoh           Dillon RADUNZ         RAY-dinz	Nick Westbrook <u>IKHINE</u> uh-KEEN-ay Josh <u>WHYLE</u> WHYLEE

N	Sean Murnhy-Runting	C.I

Sean Murphy-Bunting Azeez Al-Shaair Ryan Stonehouse Kearis Jackson Kick Folk Mick Folk Milk Willis Will Levis DeAndre Hopkins Chris Moore Mick Westbrook-Ikhine Chris Moore Mick Westbrook-Ikhine Mick Westbrook-Ikhine Mick Westbrook-Ikhine Miran Tannehill Mick Westbrook-Ikhine Miran Tannehill Mick Westbrook-Ikhine Mick Westbrook-I		000	1	
2         Azeez Al-Shaair         LE           4         Ryan Stonehouse         F           5         Kearis Jackson         WF           6         Nick Folk         K           7         Malik Willis         QE           8         Will Levis         QE           10         DeAndre Hopkins         WF           11         Chris Moore         WF           14         Colton Dowell         WF           15         Nick Westbrook-Ikhine         WF           16         Treylon Burks         WF           17         Ryan Tannehill         QE           20         Kindle Vildor         CE           21         Roger McCreary         CE           22         Derrick Henry         RE           23         Tre Avery         CE           24         Elijah Molden         DE           25         Derrick Henry         RE           32         Tyjae Spears         RE           33         Mathew Jackson         S           40         Kristian Fulton         CE           32         Tyjae Spears         RE           33         Julius Chestnut	0	Sean Murphy-Bunting		CE
5         Kearis Jackson         WF           6         Nick Folk         WF           7         Malik Willis         QE           8         Will Levis         QE           10         DeAndre Hopkins         WF           11         Chris Moore         WF           12         Colton Dowell         WF           15         Nick Westbrook-Ikhine         WF           16         Treylon Burks         WF           17         Ryan Tannehill         QE           20         Kindle Vildor         CE           21         Roger McCreary         CE           22         Derrick Henry         RE           23         Tre Avery         CE           24         Elijah Molden         DE           25         Tre Avery         CE           24         Elijah Molden         DE           25         Kristian Fulton         CE           31         Kevin Byard         S           32         Tyjae Spears         RE           36         Julio Spears         RE           37         Amani Hooker         S           39         Matthew Jackson         S <td></td> <td></td> <td></td> <td></td>				
6         Nick Folk         A           7         Malik Willis         QE           8         Will Levis         QE           10         DeAndre Hopkins         WF           11         Chris Moore         WF           14         Colton Dowell         WF           15         Nick Westbrook-Ikhine         WF           16         Treylon Burks         WF           17         Ryan Tannehill         QE           20         Kindle Vildor         CE           21         Roger McCreary         CE           22         Derrick Henry         RE           23         Tre Avery         CE           24         Elijah Molden         DE           26         Kristian Fulton         CE           31         Kevin Byard         S           32         Tyjae Spears         RE           36         Julius Chestnut         RE           37         Amani Hooker         S           39         Matthew Jackson         S           40         Anthony Kendall         CE           41         Otis Reese IV         LE           42         Cale Murphy <td< td=""><td>-</td><td>,</td><td></td><td>-</td></td<>	-	,		-
7 Malik Willis QE 8 Will Levis QE 10 DeAndre Hopkins WF 11 Chris Moore WF 14 Colton Dowell WF 15 Nick Westbrook-Ikhine WF 16 Treylon Burks WF 17 Ryan Tannehill QE 20 Kindle Vildor CE 21 Roger McCreary CE 22 Derrick Henry RE 23 Tre Avery CE 24 Elijah Molden DE 26 Kristian Fulton CE 31 Kevin Byard SE 32 Tyjae Spears RE 36 Julius Chestnut RE 37 Amani Hooker SE 38 Matthew Jackson SE 40 Anthony Kendall CE 41 Otis Reese IV LE 42 Caleb Murphy QLE 44 Mike Brown SE 45 Aaron Brewer G/C 46 Morgan Cox LE 47 Arden Key QLE 50 Jack Gibbens LE 51 Trevis Gipson QLE 55 Aaron Brewer G/C 56 Monty Rice ST 57 Luke Gifford LE 58 Harold Landry III QLE 60 Daniel Brunskill QLE 61 Crey Levin C/C 65 Chris Hubbard QLE 65 Chris Hubbard QLE 66 Chris Hubbard QLE 67 Xavier Newman C/G 67 Xavier Newman C/G 68 Chris Hubbard QLE 69 Daniel Brunskill QLE 69 Daniel Brunskill QLE 60 Daniel Brunskill QLE 61 John QLE 62 Corey Levin C/G 63 Chris Hubbard QLE 64 Chris Hubbard QLE 65 Chig Qkonkwo TE 66 Chris Hubbard QLE 67 Savier Newman C/G 68 Chris Hubbard QLE 69 Daniel Brunskill QLE 60 Daniel Brunskill QLE 61 John QLE 62 Crey Levin C/G 63 Chris Hubbard QLE 64 Chris Hubbard QLE 65 Chig Qkonkwo TE 66 Chris Hubbard QLE 67 Savier Newman C/G 68 Chris Hubbard QLE 69 Naquan Jones QLE 60 Denico Autry QLE 61 John QLE 62 Crey Levin QLE 63 Chig Qkonkwo TE 64 Shyheim Carter QLE 65 Shyheim Carter QLE 66 Chris Garror QLE 67 Signan QLE 68 Shyheim Carter QLE 68 Shyheim Carter QLE 69 Tre'Shaun Harrison QLE 61 John QLUkwu QLE 62 Tre'Shaun Harrison QLE 63 Chris Harrison QLE 64 Chris Harrison QLE 65 Chig Qkonkwo TE 66 Chris Hubard QLE 67 Shyheim Carter QLE 68 Shyheim Carter QLE 69 Tre'Shaun Harrison QLE 60 Chris Harrison QLE 61 John QLUkwu QLE 62 Tre'Shaun Harrison QLE 63 Chris Harrison QLE 64 Chris Harrison QLE 65 Chig Qkonkwo TE 66 Chris Hubard QLE 67 Cade York QLE 68 Shyheim Carter QLE 69 Tre'Shaun Harrison QLE 60 Chris Harrison QLE 61 John QLE 62 Tre'Shaun Harrison QLE 63 Chris Harrison QLE 64 Chris Harrison QLE 65 Chig Qkonkwo TE 66 Chris Hubard QLE 66 Chris Hubard QLE				
8         Will Levis         QE           10         DeAndre Hopkins         WF           11         Chris Moore         WF           14         Colton Dowell         WF           15         Nick Westbrook-Ikhine         WF           16         Treylon Burks         WF           17         Ryan Tannehill         QE           20         Kindle Vildor         CE           21         Roger McCreary         CE           22         Derrick Henry         RE           23         Tre Avery         CE           24         Elijah Molden         DE           25         Tre Avery         CE           24         Elijah Molden         DE           25         Kristian Fulton         CE           31         Kevin Byard         SE           32         Tyjae Spears         RE           36         Julius Chestnut         RE           37         Amani Hooker         SE           38         Matthew Jackson         SE           40         Anthony Kendall         CE           41         Otis Reese IV         LE           42         Cale Murphy				-
11         Chris Moore         WF           14         Colton Dowell         WF           15         Nick Westbrook-Ikhine         WF           16         Treylon Burks         WF           17         Ryan Tannehill         QE           20         Kindle Vildor         CE           21         Roger McCreary         CE           22         Derrick Henry         RE           23         Tre Avery         CE           24         Elijah Molden         DE           26         Kristian Fulton         CE           31         Kevin Byard         SE           32         Tyjae Spears         RE           33         Matthew Jackson         SE           40         Anthony Kendall         CE           41         Otis Reese IV         LE           42         Caleb Murphy         OLE           44         Mike Brown         SE           45         Morgan Cox         LS           49         Arden Key         OLE           50         Jack Gibbens         LE           51         Trevis Gipson         OLE           52         Aaron Brewer				٦-
14         Colton Dowell         WF           15         Nick Westbrook-Ikhine         WF           16         Treylon Burks         WF           17         Ryan Tannehill         QE           20         Kindle Vildor         CE           21         Roger McCreary         CE           22         Derrick Henry         RE           23         Tre Avery         CE           24         Elijah Molden         DE           26         Kristian Fulton         CE           31         Kevin Byard         G           32         Tyjae Spears         RE           33         Matthew Jackson         G           40         Anthony Kendall         CE           41         Otis Reese IV         LE           42         Caleb Murphy         OLE           43         Arden Key         OLE           44         Mike Brown         G           45         Morgan Cox         LS           49         Arden Key         OLE           50         Jack Gibbens         LE           51         Trevis Gipson         OLE           55         Aaron Brewer <td< td=""><td></td><td></td><td></td><td></td></td<>				
15         Nick Westbrook-Ikhine           16         Treylon Burks           17         Ryan Tannehill           20         Kindle Vildor           21         Roger McCreary           22         Derrick Henry           23         Tre Avery           24         Elijah Molden           25         Kristian Fulton           26         Kristian Fulton           27         Jiae Spears           36         Julius Chestnut           37         Amani Hooker           39         Matthew Jackson           40         Anthony Kendall           41         Otis Reese IV           42         Caleb Murphy           44         Mike Brown           45         Jack Gibbens           51         Trevis Gipson           54         Monty Rice           55         Aaron Brewer           56         Monty Rice           51         Trevis Gipson           55         Aaron Brewer           56         Monty Rice           51         Trevis Gipson           55         Aaron Brewer           56         Monty Rice				
16         Treylon Burks         WF           17         Ryan Tannehill         QE           20         Kindle Vildor         CE           21         Roger McCreary         CE           22         Derrick Henry         RE           23         Tre Avery         CE           24         Elijah Molden         DE           26         Kristian Fulton         CE           31         Kevin Byard         S           32         Tyjae Spears         RE           36         Julius Chestnut         RE           37         Amani Hooker         S           39         Matthew Jackson         S           40         Anthony Kendall         CE           41         Otis Reese IV         LE           42         Caleb Murphy         OLE           44         Mike Brown         S           45         Arden Key         OLE           50         Jack Gibbens         LE           51         Trevis Gipson         OLE           55         Aaron Brewer         G/C           56         Monty Rice         LE           51         Trevis Gipson         OLE				
17         Ryan Tannehill         QE           20         Kindle Vildor         CE           21         Roger McCreary         CE           22         Derrick Henry         RE           23         Tre Avery         CE           24         Elijah Molden         DE           26         Kristian Fulton         CE           31         Kevin Byard         SE           32         Tyjae Spears         RE           36         Julius Chestnut         RE           37         Amani Hooker         SE           39         Matthew Jackson         SE           40         Anthony Kendall         CE           41         Otis Reese IV         LE           42         Caleb Murphy         OLE           44         Mike Brown         SE           45         Arden Key         OLE           50         Jack Gibbens         LE           51         Trevis Gipson         OLE           54         Monty Rice         LE           55         Aaron Brewer         G/C           66         Monty Rice         LE           57         Luke Gifford         LE<				
21         Roger McCreary         CE           22         Derrick Henry         RE           23         Tre Avery         CE           24         Elijah Molden         DE           26         Kristian Fulton         CE           31         Kevin Byard         SE           32         Tyjae Spears         RE           36         Julius Chestnut         RE           37         Amani Hooker         SE           39         Matthew Jackson         SE           40         Anthony Kendall         CE           41         Otis Reese IV         LE           42         Caleb Murphy         OLE           44         Mike Brown         SE           46         Morgan Cox         LE           49         Arden Key         OLE           50         Jack Gibbens         LE           51         Trevis Gipson         OLE           54         Aaron Brewer         G/C           50         Jack Gibbens         LE           51         Trevis Gipson         OLE           55         Aaron Brewer         G/C <trr>         66         Monty Rice         LE</trr>				
22         Derrick Henry         RE           23         Tre Avery         CE           24         Elijah Molden         DE           26         Kristian Fulton         CE           31         Kevin Byard         SE           32         Tyjae Spears         RE           36         Julius Chestnut         RE           37         Amani Hooker         SE           39         Matthew Jackson         SE           40         Anthony Kendall         CE           41         Otis Reese IV         LE           42         Caleb Murphy         OLE           44         Mike Brown         SE           46         Morgan Cox         LE           49         Arden Key         OLE           50         Jack Gibbens         LE           51         Trevis Gipson         OLE           54         Harold Landry III         OLE           55         Aaron Brewer         G/C           56         Monty Rice         LE           57         Luke Gifford         LE           58         Harold Landry III         OLE           60         Chris Hubbard				
23         Tre Avery         CE           24         Elijah Molden         DE           26         Kristian Fulton         CE           31         Kevin Byard         S           32         Tyjae Spears         RE           36         Julius Chestnut         RE           37         Amani Hooker         S           39         Matthew Jackson         S           40         Anthony Kendall         CE           41         Otis Reese IV         LE           42         Caleb Murphy         OLE           44         Mike Brown         S           46         Morgan Cox         LS           49         Arden Key         OLE           50         Jack Gibbens         LE           51         Trevis Gipson         OLE           55         Aaron Brewer         G/C           66         Monty Rice         LE           51         Trevis Gipson         OLE           55         Aaron Brewer         G/C           66         Monty Rice         LE           51         Trevis Gipson         OLE           65         Monty Rice         LE				
24         Elijah Molden         DE           26         Kristian Fulton         CE           31         Kevin Byard         SE           32         Tyjae Spears         RE           36         Julius Chestnut         RE           37         Amani Hooker         SE           39         Matthew Jackson         SE           40         Anthony Kendall         CE           41         Otis Reese IV         LE           42         Caleb Murphy         OLE           46         Morgan Cox         LS           49         Arden Key         OLE           50         Jack Gibbens         LE           51         Trevis Gipson         OLE           55         Aaron Brewer         G/C           56         Monty Rice         LE           51         Trevis Gipson         OLE           55         Aaron Brewer         G/C           56         Monty Rice         LE           51         Trevis Gipson         OLE           57         Luke Gifford         LE           58         Harold Landry III         OLE           60         Chris Hubbard				
26         Kristian Fulton         CE           31         Kevin Byard         S           32         Tyjae Spears         RE           36         Julius Chestnut         RE           37         Amani Hooker         S           39         Matthew Jackson         S           40         Anthony Kendall         CE           41         Otis Reese IV         LE           42         Caleb Murphy         OLE           44         Mike Brown         S           46         Morgan Cox         LE           49         Arden Key         OLE           50         Jack Gibbens         LE           51         Trevis Gipson         OLE           55         Aaron Brewer         G/C           66         Monty Rice         LE           57         Luke Gifford         LE           58         Harold Landry III         OLE           60         Daniel Brunskill         OL           61         Chris Hubbard         OL           66         Chris Hubbard         OL           67         Xavier Newman         C/C           71         Andre Dillard				
32         Tyjae Spears         RE           36         Julius Chestnut         RE           37         Amani Hooker         S           39         Matthew Jackson         S           40         Anthony Kendall         CE           41         Otis Reese IV         LE           42         Caleb Murphy         OLE           44         Mike Brown         S           46         Morgan Cox         LS           49         Arden Key         OLE           50         Jack Gibbens         LE           51         Trevis Gipson         OLE           55         Aaron Brewer         G/C           56         Monty Rice         LE           57         Luke Gifford         LE           58         Harold Landry III         OLE           60         Daniel Brunskill         OL           61         Chris Hubbard         OL           62         Corey Levin         C/C           63         Chris Hubbard         OL           64         Chris Hubbard         OL           65         Chris Hubbard         OL           67         Xavier Newman         <				
36         Julius Chestnut         RE           37         Amani Hooker         S           39         Matthew Jackson         S           40         Anthony Kendall         CE           41         Otis Reese IV         LE           42         Caleb Murphy         OLE           44         Mike Brown         S           46         Morgan Cox         LS           49         Arden Key         OLE           50         Jack Gibbens         LE           51         Trevis Gipson         OLE           55         Aaron Brewer         G/C           66         Monty Rice         LE           57         Luke Gifford         LE           58         Harold Landry III         OLE           60         Daniel Brunskill         OL           61         Chris Hubbard         OL           62         Corey Levin         C/C           63         Chris Hubbard         OL           64         Chris Hubbard         OL           67         Xavier Newman         C/C           71         Andre Dillard         T           75         Dillon Radunz	31	Kevin Byard		S
37         Amani Hooker         39           39         Matthew Jackson         5           40         Anthony Kendall         CE           41         Otis Reese IV         LE           42         Caleb Murphy         OLE           44         Mike Brown         S           46         Morgan Cox         LS           49         Arden Key         OLE           50         Jack Gibbens         LE           51         Trevis Gipson         OLE           56         Monty Rice         LE           57         Luke Gifford         LE           58         Harold Landry III         OLE           60         Monty Rice         LE           57         Luke Gifford         LE           58         Harold Landry III         OLE           60         Chris Hubbard         OLE           61         Chris Hubbard         OLE           62         Corey Levin         C/6           63         Chris Hubbard         OLE           64         Chris Hubbard         OLE           65         Chris Hubbard         OLE           66         Chris Hubbard				
39         Matthew Jackson         39           40         Anthony Kendall         CE           41         Otis Reese IV         LE           42         Caleb Murphy         OLE           44         Mike Brown         S           46         Morgan Cox         LS           49         Arden Key         OLE           50         Jack Gibbens         LE           51         Trevis Gipson         OLE           55         Aaron Brewer         G/C           56         Monty Rice         LE           57         Luke Gifford         LE           58         Harold Landry III         OLE           60         Daniel Brunskill         OL           61         Chris Hubbard         OL           62         Corey Levin         C/C           66         Chris Hubbard         OL           67         Xavier Newman         C/C           66         Chris Hubbard         OL           67         Xavier Newman         C/C           66         Chris Hubbard         OL           67         Xavier Newman         C/C           66         Chris Hubbard				
40         Anthony Kendall         CE           41         Otis Reese IV         LE           42         Caleb Murphy         OLE           44         Mike Brown         S           46         Morgan Cox         LS           49         Arden Key         OLE           50         Jack Gibbens         LE           51         Trevis Gipson         OLE           55         Aaron Brewer         G/C           56         Monty Rice         LE           57         Luke Gifford         LE           58         Harold Landry III         OLE           60         Daniel Brunskill         OL           61         Corey Levin         C/C           66         Chris Hubbard         OL           67         Xavier Newman         C/C           71         Andre Dillard         T           72         Peter Skoronski         OL           66         Chris Hubbard         OL           67         Xavier Newman         C/C           71         Andre Dillard         T           75         Dillon Radunz         OL           77         Peter Skoronski				
41         Otis Reese IV         LE           42         Caleb Murphy         OLE           44         Mike Brown         S           46         Morgan Cox         LE           49         Arden Key         OLE           50         Jack Gibbens         LE           51         Trevis Gipson         OLE           55         Aaron Brewer         G/C           66         Monty Rice         LE           57         Luke Gifford         LE           58         Harold Landry III         OLE           60         Daniel Brunskill         OL           60         Daniel Brunskill         OL           62         Corey Levin         C/C           66         Chris Hubbard         OL           67         Xavier Newman         C/C           66         Chris Hubbard         OL           67         Xavier Newman         C/C           66         Chris Hubbard         OL           67         Xavier Newman         C/C           71         Andree Dillard         T           72         Peter Skoronski         OL           8         Trevon Wesco				
42         Caleb Murphy         OLE           44         Mike Brown         S           46         Morgan Cox         LS           49         Arden Key         OLE           50         Jack Gibbens         LE           51         Trevis Gipson         OLE           55         Aaron Brewer         G/C           56         Monty Rice         LE           57         Luke Gifford         LE           58         Harold Landry III         OLE           60         Daniel Brunskill         OL           61         Carey Levin         C/C           62         Corey Levin         C/C           63         Chris Hubbard         OL           64         Chris Hubbard         OL           67         Xavier Newman         C/C           71         Andre Dillard         Tr           72         Peter Skoronski         OL           73         Jaelyn Duncan         OL           81         Josh Whyle         TE           85         Chig Okonkwo         TE           86         Trevon Wesco         TE           90         Naquan Jones         DT<				
46         Morgan Cox         LS           49         Arden Key         OLE           50         Jack Gibbens         LE           51         Trevis Gipson         OLE           55         Aaron Brewer         G/C           56         Monty Rice         LE           57         Luke Gifford         LE           58         Harold Landry III         OLE           60         Daniel Brunskill         OL           61         Chris Hubbard         OL           62         Corey Levin         C/C           63         Chris Hubbard         OL           64         Chris Hubbard         OL           65         Chris Hubbard         OL           66         Chris Hubbard         OL           67         Xavier Newman         C/C           71         Andre Dillard         T           75         Dillon Radunz         OL           77         Peter Skoronski         OL           79         Jaelyn Duncan         OL           81         Josh Whyle         TE           85         Chig Okonkwo         TE           86         Kyle Peko         D				
49         Arden Key         OLE           50         Jack Gibbens         LE           51         Trevis Gipson         OLE           55         Aaron Brewer         G/C           56         Monty Rice         LE           57         Luke Gifford         LE           58         Harold Landry III         OLE           60         Daniel Brunskill         OI           61         Chris Hubbard         OI           62         Corey Levin         C/C           66         Chris Hubbard         OI           67         Xavier Newman         C/C           71         Andre Dillard         T           75         Dillon Radunz         OI           75         Dillon Radunz         OI           77         Peter Skoronski         OI           79         Jaelyn Duncan         OI           81         Josh Whyle         TE           85         Chig Okonkwo         TE           88         Trevon Wesco         TE           90         Naquan Jones         DI           93         Teair Tart         DI           95         Kyle Peko         DI<		Mike Brown		
50         Jack Gibbens         LE           51         Trevis Gipson         OLE           55         Aaron Brewer         G/C           56         Monty Rice         LE           57         Luke Gifford         LE           58         Harold Landry III         OLE           60         Daniel Brunskill         OL           61         Chris Hubbard         OL           62         Corey Levin         C/C           66         Chris Hubbard         OL           67         Xavier Newman         C/C           71         Andre Dillard         T           71         Andre Billard         T           71         Andre Billard         T           71         Andre Billard         T           72         Peter Skoronski         OL           73         Jaelyn Duncan         OL           81         Josh Whyle         TE           85         Chig Okonkwo         TE           86         Trevon Wesco         TE           90         Naquan Jones         D1           93         Teair Tart         D1           95         Kyle Peko         D1<				
51         Trevis Gipson         OLE           55         Aaron Brewer         G/C           56         Monty Rice         LE           57         Luke Gifford         LE           58         Harold Landry III         OLE           60         Daniel Brunskill         OL           61         Chris Hubbard         OL           62         Corey Levin         C/C           63         Xavier Newman         C/C           71         Andre Dillard         T           75         Dillon Radunz         OL           77         Peter Skoronski         OL           79         Jaelyn Duncan         OL           81         Josh Whyle         TE           85         Chig Okonkwo         TE           88         Trevon Wesco         TE           90         Naquan Jones         DT           91         Teair Tart         DT           95         Kyle Peko         DT           96         Denico Autry         DL           98         Jeffery Simmons         DT           99         Rashad Weaver         OLE           PRACTICE SQUAD           <				
55         Aaron Brewer         6/0           56         Monty Rice         LE           57         Luke Gifford         LE           58         Harold Landry III         OLE           60         Daniel Brunskill         OL           61         Chris Hubbard         OL           65         Chris Hubbard         OL           67         Xavier Newman         C/6           71         Andre Dillard         T           75         Dillon Radunz         OL           77         Peter Skoronski         OL           79         Jaelyn Duncan         OL           81         Josh Whyle         TE           85         Chig Okonkwo         TE           88         Trevon Wesco         TE           90         Naquan Jones         DT           91         Naquan Jones         DT           92         Naquan Jones         DT           93         Teair Tart         DT           95         Kyle Peko         DT           96         Denico Autry         DL           98         Jeffery Simmons         DT           99         Rashad Weaver				
56         Monty Rice         LE           57         Luke Gifford         LE           58         Harold Landry III         OLE           60         Daniel Brunskill         OLE           60         Corey Levin         C/E           66         Chris Hubbard         OLE           67         Xavier Newman         C/E           71         Andre Dillard         T           75         Dillon Radunz         OL           77         Peter Skoronski         OL           79         Jaelyn Duncan         OL           81         Josh Whyle         TE           85         Chig Okonkwo         TE           88         Trevon Wesco         TE           90         Naquan Jones         DT           93         Teair Tart         DT           95         Kyle Peko         DT           96         Denico Autry         DL           98         Jeffery Simmons         DT           99         Rashad Weaver         DLE           PRACTICE SQUAD         N           12         Mason Kinsey         WF           28         Shyheim Carter         DE <td></td> <td></td> <td></td> <td></td>				
58         Harold Landry III         OLE           60         Daniel Brunskill         OLE           62         Corey Levin         C/E           66         Chris Hubbard         OLE           67         Xavier Newman         C/E           71         Andre Dillard         T           75         Dillon Radunz         OLE           77         Peter Skoronski         OLE           79         Jaelyn Duncan         OLE           81         Josh Whyle         TE           85         Chig Okonkwo         TE           88         Trevon Wesco         TE           90         Naquan Jones         DT           93         Teair Tart         DT           95         Kyle Peko         DT           96         Denico Autry         DT           98         Jeffery Simmons         DT           99         Rashad Weaver         OLE           PRACTICE SQUAD         DE           12         Mason Kinsey         WE           28         Shyheim Carter         DE           33         Eric Garror         DE           35         Jacques Patrick         RE				
60         Daniel Brunskill         OL           62         Corey Levin         C/E           66         Chris Hubbard         OL           67         Xavier Newman         C/E           71         Andre Dillard         T           75         Dillon Radunz         OL           77         Peter Skoronski         OL           79         Jaelyn Duncan         OL           81         Josh Whyle         TE           85         Chig Okonkwo         TE           88         Trevon Wesco         TE           90         Naquan Jones         DT           93         Teair Tart         DT           95         Kyle Peko         DT           96         Denico Autry         DT           98         Jeffery Simmons         DT           99         Rashad Weaver         OLE           PRACTICE SQUAD         DE           12         Mason Kinsey         WF           13         Cade York         K           28         Shyheim Carter         DE           33         Eric Garror         DE           35         Jacques Patrick         RE      <				LB
62         Corey Levin         C/6           66         Chris Hubbard         OL           67         Xavier Newman         C/6           71         Andre Dillard         T           75         Dillon Radunz         OL           77         Peter Skoronski         OL           79         Jaelyn Duncan         OL           81         Josh Whyle         TE           85         Chig Okonkwo         TE           88         Trevon Wesco         TE           90         Naquan Jones         DT           93         Teair Tart         DT           95         Kyle Peko         DT           96         Denico Autry         DL           98         Jeffery Simmons         DT           99         Rashad Weaver         OLE           PRACTICE SQUAD         DL           12         Mason Kinsey         WF           13         Cade York         W           28         Shyheim Carter         DE           33         Eric Garror         DE           35         Jacques Patrick         RE           38         Armani Marsh         DE				
66 Chris Hubbard OU 67 Xavier Newman C/6 71 Andre Dillard 1 75 Dillon Radunz OU 77 Peter Skoronski OU 78 Jaelyn Duncan OU 81 Josh Whyle TE 85 Chig Okonkwo TE 88 Trevon Wesco TE 90 Naquan Jones OU 91 Teair Tart OU 92 Jeffery Simmons OU 93 Jeffery Simmons OU 94 Mason Kinsey OU 95 Rashad Weaver OU 96 Shyheim Carter OU 97 Rashad Weaver OU 98 Shyheim Carter OU 99 Rashad Weaver OU 99 Rashad Weaver OU 99 Rashad Weaver OU 90 Macon Kinsey WF 13 Cade York WE 13 Cade York WE 14 Shyheim Carter OU 15 Jacques Patrick RE 16 Shyheim Carter OU 17 Jacques Patrick RE 18 Thomas Rush OU 18 Thomas Rush OU 19 TK McLendon Jr. OU 19 TK McLendon Jr. OU 19 TK McLendon Jr. OU 19 Tre Shaun Harrison WF 18 Kevin Rader TE 18 Thomas Odukoya TE				
67         Xavier Newman         C/6           71         Andre Dillard         T           75         Dillon Radunz         Ol           77         Peter Skoronski         Ol           79         Jaelyn Duncan         Ol           81         Josh Whyle         TE           85         Chig Okonkwo         TE           88         Trevon Wesco         TE           90         Naquan Jones         DT           90         Naquan Jones         DT           95         Kyle Peko         DT           96         Denico Autry         DL           98         Jeffery Simmons         DT           99         Rashad Weaver         OLE           PRACTICE SQUAD         DE           12         Mason Kinsey         WF           13         Cade York         W           28         Shyheim Carter         DE           33         Eric Garror         DE           35         Jacques Patrick         RE           38         Armani Marsh         DE           45         Chance Campbell         LE           48         Thomas Rush         OLE      <				
71         Andre Dillard           75         Dillon Radunz         OU           77         Peter Skoronski         OU           79         Jaelyn Duncan         OU           81         Josh Whyle         TE           85         Chig Okonkwo         TE           88         Trevon Wesco         TE           90         Naquan Jones         DI           93         Teair Tart         DI           95         Kyle Peko         DI           96         Denico Autry         DI           98         Jeffery Simmons         DI           99         Rashad Weaver         OLE           PRACTICE SQUAD         VF           12         Mason Kinsey         WF           13         Cade York         K           28         Shyheim Carter         DE           33         Eric Garror         DE           35         Jacques Patrick         RE           38         Armani Marsh         DE           45         Chance Campbell         LE           48         Thomas Rush         OLE           61         John Ojukwu         OU           69				
77         Peter Skoronski         OU           79         Jaelyn Duncan         OU           81         Josh Whyle         TE           85         Chig Okonkwo         TE           88         Trevon Wesco         TE           90         Naquan Jones         DT           90         Naquan Jones         DT           95         Kyle Peko         DT           96         Denico Autry         DI           98         Jeffery Simmons         DT           99         Rashad Weaver         OLE           PRACTICE SQUAD         LE           12         Mason Kinsey         WF           13         Cade York         K           28         Shyheim Carter         DE           33         Eric Garror         DE           35         Jacques Patrick         RE           38         Armani Marsh         DE           45         Chance Campbell         LE           48         Thomas Rush         OLE           61         John Ojukwu         OI           63         TK McLendon Jr.         DE           73         Justin Murray         TA      <				
79         Jaelyn Duncan         OL           81         Josh Whyle         TE           85         Chig Okonkwo         TE           88         Trevon Wesco         TE           90         Naquan Jones         DI           93         Teair Tart         DI           95         Kyle Peko         DI           96         Denico Autry         DI           98         Jeffery Simmons         DI           99         Rashad Weaver         OLE           PRACTICE SQUAD           12         Mason Kinsey         WF           13         Cade York         K           28         Shyheim Carter         DE           33         Eric Garror         DE           35         Jacques Patrick         RE           38         Armani Marsh         DE           45         Chance Campbell         LE           48         Thomas Rush         OLE           61         John Djukwu         DI           69         TK McLendon Jr.         DE           73         Justin Murray         TI           76         Andrew Rupcich         DI				
81         Josh Whyle         TE           85         Chig Okonkwo         TE           88         Trevon Wesco         TE           90         Naquan Jones         DT           93         Teair Tart         DT           95         Kyle Peko         DT           96         Denico Autry         DT           98         Jeffery Simmons         DT           99         Rashad Weaver         OLE           PRACTICE SQUAD         LE           12         Mason Kinsey         WF           13         Cade York         K           28         Shyheim Carter         DE           33         Eric Garror         DE           35         Jacques Patrick         RE           38         Armani Marsh         DE           45         Chance Campbell         LE           48         Thomas Rush         OLE           61         John Djukwu         DI           69         TK McLendon Jr.         DE           73         Justin Murray         TI           76         Andrew Rupcich         DI           86         Kevin Rader         TE				
85         Chig Okonkwo         TE           88         Trevon Wesco         TE           90         Naquan Jones         DT           93         Teair Tart         DT           95         Kyle Peko         DT           96         Denico Autry         DT           98         Jeffery Simmons         DT           99         Rashad Weaver         OLE           PRACTICE SQUAD           12         Mason Kinsey         WF           13         Cade York         W           28         Shyheim Carter         DE           33         Eric Garror         DE           35         Jacques Patrick         RE           38         Armani Marsh         DE           45         Chance Campbell         LE           48         Thomas Rush         OLE           61         John Djukwu         DI           69         TK McLendon Jr.         DE           73         Justin Murray         TA           76         Andrew Rupcich         DI           82         Tre'Shaun Harrison         WF           86         Kevin Rader         TE		Jaelyn Duncan		
88 Trevon Wesco TE 90 Naquan Jones DT 93 Teair Tart DT 95 Kyle Peko DT 96 Denico Autry DI 98 Jeffery Simmons DT 99 Rashad Weaver OLE PRACTICE SQUAD 12 Mason Kinsey WF 13 Cade York WR 28 Shyheim Carter DE 33 Eric Garror DE 33 Eric Garror DE 34 Armani Marsh DE 45 Chance Campbell LE 48 Thomas Rush OLE 61 John Ojukwu DI 69 TK McLendon Jr. 73 Justin Murray DE 74 Andrew Rupcich DI 75 Andrew Rupcich DI 86 Kevin Rader DE 89 Thomas Odukoya				
90 Naquan Jones DT 93 Teair Tart DT 95 Kyle Peko DT 96 Denico Autry DI 98 Jeffery Simmons DT 99 Rashad Weaver OLE PRACTICE SQUAD 12 Mason Kinsey WF 13 Cade York WF 28 Shyheim Carter DE 33 Eric Garror DE 35 Jacques Patrick RE 38 Armani Marsh DE 45 Chance Campbell LE 48 Thomas Rush OLE 61 John Ojukwu OI 69 TK McLendon Jr. 73 Justin Murray DE 76 Andrew Rupcich DI 82 Tre'Shaun Harrison WF 86 Kevin Rader TE				
95 Kyle Peko D1 96 Denico Autry D1 98 Jeffery Simmons D1 99 Rashad Weaver OLE PRACTICE SQUAD 12 Mason Kinsey WF 13 Cade York	90			
96 Denico Autry DI 98 Jeffery Simmons DT 99 Rashad Weaver OLE PRACTICE SQUAD  12 Mason Kinsey WF 13 Cade York W 28 Shyheim Carter DE 33 Eric Garror DE 35 Jacques Patrick RE 38 Armani Marsh DE 45 Chance Campbell LE 48 Thomas Rush OLE 61 John Ojukwu OI 69 TK McLendon Jr. DE 73 Justin Murray DE 74 Andrew Rupcich OI 82 Tre'Shaun Harrison WF 86 Kevin Rader TE 89 Thomas Odukoya		Teair Tart		
98 Jeffery Simmons DT 99 Rashad Weaver PRACTICE SQUAD 12 Mason Kinsey WF 13 Cade York K 28 Shyheim Carter DE 33 Eric Garror DE 35 Jacques Patrick RE 38 Armani Marsh DE 45 Chance Campbell LE 48 Thomas Rush OLE 61 John Ojukwu DI 69 TK McLendon Jr. DE 73 Justin Murray DE 74 Andrew Rupcich DI 82 Tre'Shaun Harrison WF 86 Kevin Rader TE 89 Thomas Odukoya				
99 Rashad Weaver PRACTICE SQUAD  12 Mason Kinsey WF 13 Cade York WF 28 Shyheim Carter DE 33 Eric Garror DE 35 Jacques Patrick RE 38 Armani Marsh DE 45 Chance Campbell LE 48 Thomas Rush OLE 61 John Djukwu DI 69 TK McLendon Jr. DE 73 Justin Murray DI 74 Andrew Rupcich DI 82 Tre'Shaun Harrison WF 86 Kevin Rader TE 89 Thomas Odukoya				
PRACTICE SQUAD  12 Mason Kinsey WF 13 Cade York				
12 Mason Kinsey WF 13 Cade York W 28 Shyheim Carter DE 33 Eric Garror DE 35 Jacques Patrick RE 38 Armani Marsh DE 45 Chance Campbell LE 48 Thomas Rush OLE 61 John Ojukwu OLE 69 TK McLendon Jr. DE 73 Justin Murray T 76 Andrew Rupcich OLE 82 Tre'Shaun Harrison WF 86 Kevin Rader TE 89 Thomas Odukoya	JJ			ULL
28 Shyheim Carter DE 33 Eric Garror DE 35 Jacques Patrick RE 38 Armani Marsh DE 45 Chance Campbell LE 48 Thomas Rush OLE 61 John Ojukwu OI 69 TK McLendon Jr. DE 73 Justin Murray 1 76 Andrew Rupcich OI 82 Tre'Shaun Harrison WE 86 Kevin Rader TE 89 Thomas Odukoya	12			WF
33 Eric Garror DE 35 Jacques Patrick RE 38 Armani Marsh DE 45 Chance Campbell LE 48 Thomas Rush OLE 61 John Ojukwu OL 69 TK McLendon Jr. DE 73 Justin Murray T 76 Andrew Rupcich OL 82 Tre Shaun Harrison WF 86 Kevin Rader TE 89 Thomas Odukoya				K
35 Jacques Patrick RE 38 Armani Marsh DE 45 Chance Campbell LE 48 Thomas Rush OLE 61 John Ojukwu Ol 69 TK McLendon Jr. DE 73 Justin Murray T 76 Andrew Rupcich Ol 82 Tre'Shaun Harrison WF 86 Kevin Rader TE 89 Thomas Odukoya				
38 Armani Marsh DE 45 Chance Campbell LE 48 Thomas Rush OLE 61 John Ojukwu OI 69 TK McLendon Jr. DE 73 Justin Murray T 76 Andrew Rupcich OI 82 Tre'Shaun Harrison WF 86 Kevin Rader TE 89 Thomas Odukoya				
45 Chance Campbell 48 Thomas Rush 61 John Djukwu 69 TK McLendon Jr. 73 Justin Murray 76 Andrew Rupcich 82 Tre Shaun Harrison 86 Kevin Rader 89 Thomas Odukoya  LE  LE  LE  LE  LE  LE  LE  LE  LE  L				
48 Thomas Rush OLE 61 John Ojukwu OU 69 TK McLendon Jr. DE 73 Justin Murray T 6 Andrew Rupcich OU 82 Tre'Shaun Harrison WF 86 Kevin Rader TE 89 Thomas Odukoya TE				
69 TK McLendon Jr. DB 73 Justin Murray T 76 Andrew Rupcich OU 82 Tre'Shaun Harrison WR 86 Kevin Rader TE 89 Thomas Odukoya TE				OLE
73 Justin Murray 7 76 Andrew Rupcich OI 82 Tre'Shaun Harrison WR 86 Kevin Rader TE 89 Thomas Odukoya TE				
76 Andrew Rupcich OI 82 Tre'Shaun Harrison WR 86 Kevin Rader TE 89 Thomas Odukoya TE				
82 Tre'Shaun Harrison WF 86 Kevin Rader TE 89 Thomas Odukoya TE				-
86 Kevin Rader TE 89 Thomas Odukoya TE				
89 Thomas Odukoya TE				
,				
	94	,		



Toqiai, Tommy

Watkins Jr., Austin

Walker, P.J.

10

80

			CLEVEL	AND B	ROWNS			
	NAME	POS	HT	WT	AGE	EXP	COLLEGE	
0	Greg Newsome II Juan Thornhill	CB S	6-0 6-0	192 205	완전용한건구정상강관관관관관관관관관관관관관관관관관관관관관관관관관관관관관관관관관	35917731346R2R2642R276RR2263R59467RRR344	Northwestern Virginia	
5	Amari Conner	WR	6-l	211	58	9	Ala <u>b</u> ama	
234567	Marquise Goodwin	WR	6-1 5-9 6-3	185 223	32 37	11	lexas	
5	Deshaun Watson Anthony Walker Jr.	QB LB	0-3 6-1	235 235	21 27	7	Clemson Northwestern	
Ğ	Jeremiah Owusu-Koramoal	n LB	<u>6</u> -5	235 221	23	3	Notre Dame	
/ g	Dustin Hopkins Elijah Moore	K WR	6-1 6-2 6-2 5-10	195 180	53 35	3 IU	Florida State Mississippi	
8 11	Donovan Peoples-Jones	WR	6-0 6-5	204	23	4	Michigan	
13 17	Corey Bojorquez Dorian Thompson-Robinso	P n n D	6-2	217 202	26 26	6	New Mexico UCLA	
18	David Bell	WR	6-1	203 212	55 E2	5 V	Purdue	
19	Cedric Tillman	WR	6-3	215	23	R	Tennessee	
51 51	Pierre Strong Jr. Denzel Ward	RB CB	5-11 5-11	215 190	24 25	ረ 6	South Dakota State Ohio State	
55	Grant Delpit	S	6-5 6-3	208	24	4	Louisiana State	
53	Martin Emerson Jr. Kahlef Hailassie	CB CB	6-1 6-5	201 195	55 55	Б .5	Mississippi State Western Kentucky	
56	Rodney McLeod	S	5-10	185	33	1,5	V <u>i</u> rginia	
27	Kareem Hunt Mike Ford Jr.	RB CB	5-11 6-0	216 195	28 30	7	loledo	
20 22 22 25 25 27 28 29 33 34 37	Cameron Mitchell	CB	5-11	191	55 50	R	Southeast Missouri State Northwestern	
33	Ronnie Hickman	S	6-1	209	21	Ŕ	Ohio State	
34 37	Jerome Ford D'Anthony Bell	RB S	5-10 6-1	210 211	23 26	<u>ځ</u>	Cincinnati West Florida	
40	Matthew Adams	ĽB LB	6-0	230	27	6	Houston	
45 113	Tony Fields II Mohamoud Diabate	rr FR	6-0 6-4	222 225	53	3	West Virginia Utah	
43 44	Sione Takitaki	LB LB	6-l	238	27	5	Brigham Young	
47	Charley Hughlett Nick Harris	LS	6-4	248 293	32	9	Central Florida	
54	Ogbo Okoronkwo	C DE	6-1 6-2	250	24 28	4 6	Washington Oklahoma	
55	Efhan Pocic	Č	6-3 6-3	320	27	Ž	Louisiana State	
47 53 54 55 56 57 66 68	Luke Wypler Isaiah McGuire	L DE	b-3 6-4	303 268	55 55	K R	Ohio State Migsouri	
65	Siaki Ika	ĎŤ	6-4 6-3 6-5 6-5	335	22	Ř	_ Baylor	
66	James Hudson III Michael Dunn	[- [-	6-5 6-5	313 315	23	3	Cincinnati Maryland	
71 75	Jedrick Wills Jr.	G T G	6-4	307	23	4	Alabama	
75	Joel Bitonio	G	6-4 6-4	320	31	10	Nevada Virginia Tanh	
77 79	Wyatt Teller Dawand Jones	G T	6-8	315 374	55 50	b R	Virginia Tech Ohio State	
84	Jordan Akins	ŢĘ	6-4	245	31	6	Central Florida	
85 88	David Njoku Harrison Bryant	TE TE TE	6-4 6-5	246 230	57 5p	10 6 R 6 7 4 5	Miami (Fla.) Florida Atlantic	
88 90	Maurice Hurst II	DT	6-5 6-2 6-5	290	28	5	Michigan	
83 8]	Alex Wright Shelby Harris	DE DT	6-5 6-2	267 288	55	1U 5	OAB Illingis State	
94	Dalvin Tomlinson	DT	6-2 6-3	288 325	29	7	Alabama	
95	Myles Garrett	DE	6-4 6-4	272 303	27 35	7	Texas A&M	
93 94 95 96 99	Jordan Elliott Za'Darius Smith	DT DE	6-4	270	32 29 27 25 31	10 7 7 4 9	Missouri Kentucky	
	PRACTICE SQUAD							
10 16	P.J. Walker Jaelon Darden	QB WR	5-8	215 175	28 24	3	lemple North Texas	
30	Hassan Hall	RB	5-10	196	23	Ř	Georgia Tech	
30 35 38 39 48 58 63	Charlie Thomas III A.J. Green III	LB CB	6-3 6-2	216 198	5/1	3 K	Georgia Tech Oklahoma State	
39	Lucas Havrisik	K	6-2 6-2 5- <u>11</u>	190	23	ĺ	Arizona	
48	Tanner McCalister	S	5-11 6-5	191	23	R	Ohio State	
63 00	Isaiah Thomas Lonnie Phelps	DE DE	6-5 0-0	266 247	23 23	c R	Oklahoma Kansas	
72	ly Nsekhe	Ţ	6- <u>8</u>	325	37	ΪO	Texas State	
72 74 80 83	Alex Leatherwood Austin Watkins Jr.	T WR	6-5 6-3	315 210	24 25	3	Alabama UAB	
83	Zaire Mitchell-Paden	TE	6-5	257	24	İ	Florida Atlantic	
92 97	Sam Kamara	DE	ĥ-N	272	25	5	Stony Brook	
98	Tommy Togiai Trysten Hill	DT DT	6-2 6-3	296 310	28 24 23 24 23 24 23 24 25 24 25 24 25 24 25	43RR31R2RD311235	Ohío State Central Florida	
	j =			HING S		<u>~</u>	2377.0770	

### COACHING STAFF

### HEAD COACH: KEVIN STEFANSKI

DT

QB

WR

ASSISTANTS: Bubba Ventrone (assistant head coach/special teams coordinator); Jim Schwartz (defensive coordinator); Alex Van Pelt (offensive coordinator); Stump Mitchell (run game coordinator/running backs); Chad O'Shea (pass game coordinator/wide receivers); Jeff Anderson (defensive quality control); Ephraim Banda (safeties); Ben Bloom (defensive unel; Stephen Bravo-Brown (assistant special teams); Callie Brownson (assistant wide receivers); Bill Callahan (offensive line); Josh Christovich (strength and conditioning assistant); Zach Dunn (defensive assistant); Jonathan Decoster (offensive assistant); Ashton Grant (offensive assistant)quarterbacks); Monty Gibson (strength and conditioning assistant); Riley Hecklinski (coordinator of coaching logistics); Shaun Huls (director of high performance); Larry Jackson (head of strength and conditioning); Dale Jones (strength and conditioning assistant); Brandon Lynch (cornerbacks); T.C. McCartney (tight ends); Bill Musgrave (senior offensive assistant); Scott Peters (assistant offensive line); Kevin Rogers (senior assistant/special projects); Jason Tarver (linebackers); Ty Taylor (strength and conditioning assistant); Jordan Thomas (assistant defensive line); Nemo Washington (Bill Willis diversity coaching fellow).

			TENNE	SSEE T	ITANS			1
0245678111456701223461267904124690156780267777788889999999	NAME Sean Murphy-Bunting Azeez Al-Shaair Ryan Stonehouse Kearis Jackson Nick Folk Malik Willis Will Levis DeAndre Hopkins Chris Moore Colton Dowell Nick Westbrook-Ikhine Treylon Burks Ryan Tannehill Kindle Vildor Roger McCreary Derrick Henry Tre Avery Elijah Molden Kristian Fulton Kevin Byard Tyjae Spears Julius Chestnut Amani Hooker Matthew Jackson Anthony Kendall Otis Reese IV Caleb Murphy Mike Brown Morgan Cox Arden Key Jack Gibbens Trevis Gipson Aaron Brewer Monty Rice Luke Gifford Harold Landry III Daniel Brunskill Corey Levin Chris Hubbard Xavier Newman Andre Dillard Dillon Radunz Peter Skoronski Jaelyn Duncan Josh Whyle Chig Okonkwo Trevon Wesco Naquan Jones Teair Tart Kyle Peko Denico Autry Jeffery Simmons Rashad Weaver	POS PCLIP WK OOWWWWWWBBBBBBBBBBBBBBBBBBBBBBBBBBBB	<b>HT</b> -02011	<b>WT</b> 1958 1958 1965 1965 1965 1965 1965 1965 1965 1965	AGE 유연인 본 전쟁 등 전 전쟁 등 전쟁 등 전쟁 등 전쟁 등 전쟁 등 전쟁 등	<b>EXP</b> E552R62R18R4224282348R25RRRR1461443565552153RRRR25345253	College Central Michigan Florida Atlantic Colorado State Georgia Arizona Liberty Kentucky Clemson Cincinnati Tennessee-Martin Indiana Arkansas Texas A&M Georgia Southern Auburn Alabama Rytgers Washington Louisiana State Middle Tennessee State Tulane Sacred Heart Iowa Eastern Kentucky Baldwin Wallace Mississippi Ferris State Miami (Ohio) Tennessee Louisiana State Minnesota Tulsa Texas State Georgia Nebraska Boston College San Diego State Chattanooga UAB Baylor Washington State North Dakota State North Dakota State North Dakota State North Dakota State North Dakota State Northwestern Maryland Cincinnati Maryland Cincinnati Maryland West Virginia Michigan State Florida International Oregon State Mississippi State Mississippi State Mississippi State Mississippi State Mississippi State Mississippi State Pittsburgh	
35 38 45 48 61 69 73 82 86 89	Mason Kinsey Cade York Shyheim Carter Eric Garror Jacques Patrick Armani Marsh Chance Campbell Thomas Rush John Ojukwu TK McLendon Jr. Justin Murray Andrew Rupcich Tre'Shaun Harrison Kevin Rader Thomas Odukoya Jaleel Johnson	WR K DB DB RB DLB OLB OL T OL WR TE TE DT	511 65182923545611463	200 206 194 174 239 182 232 251 309 275 315 318 250 253	25 25 26 28 28 24 28 28 28 28 29	121R1R2RRR61R317	Berry College Louisiana State Alabama Louisiana-Lafayette Florida State Washington State Mississippi Minnesota Boise State Eastern Kentucky Cincinnati Culver-Stockton Oregon State Youngstown State Eastern Michigan Iowa	

### **COACHING STAFF**

### HEAD COACH: MIKE VRABEL

ASSISTANTS: Craig Aukerman (assistant head coach - special teams coordinator), Shane Bowen (defensive coordinator), Tim Kelly (offensive coordinator), Brian Bell (assistant director of sports performance), Scott Booker (safeties), Kylan Butler (offensive assistant), Ryan Crow (outside linebackers), Tony Dews (tight ends), Justin Hamilton (defensive quality control), Chris Harris (defensive pass game coordinator/cornerbacks), Jason Houghtaling (offensive line), Matt Jones (offensive line assistant), Bobby King (inside linebackers), Zak Kuhr (inside linebackers assistant), Anthony Levine (special teams assistant), Lori Locust (defensive quality control), Charles London (pass game coordinator/quarterbacks), Clinton McMillan (defensive line assistant), Rob Moore (wide receivers), Pat O'Hara (passing game analyst), Justin Outten (run game coordinator/running backs), Frank Piraino (director of sports performance), Tom Quinn (special teams assistant), Haley Roberts (sports performance assistant), Tyler Rouse (sports performance assistant), Luke Stocker (offensive assistant), John Streicher (director of football administration), Mike Sullivan (assistant offensive line), Terrell Williams (assistant head coach - defense)defensive line).



S

LS

TE

TE

TE

TE

RB

TE

OL

OLB

96 23 55 Avery, Tre G/C Brewer, Aaron 44 Rrown, Mike 60 OL Brunskill, Daniel 16 WR Burks, Treylon 31 Byard, Kevin 36 RB Chestnut, Julius 46 Cox, Morgan 71 Dillard, Andre WR 14 Dowell, Colton 79 Duncan, Jaelyn OL Folk, Nick 26 CB Fulton, Kristian 50 Gibbens, Jack LB 57 LB Gifford, Luke 51 Gipson, Trevis OLB 55 RB Henry, Derrick 37 Hooker, Amani 10 Hopkins, DeAndre WR 66 Hubbard, Chris OL Jackson, Kearis WR 39 Jackson, Matthew 90 DT Jones, Naquan 40 Kendall, Anthony CB 49 OLB Key, Arden 58 Landry III, Harold OLB 62 C/G Levin, Corev Levis, Will QB 21 ĊB McCreary, Roger DB 24 Molden, Elijah 11 Moore, Chris WR 42 Murphy, Caleb OLB Murphy-Bunting, Sean CB 67 Newman, Xavier C/G 85 Okonkwo, Chia 95 Peko, Kyle DT 75 Radunz Dillon OL 41 LB Reese IV, Otis 56 Rice, Monty LB 98 Simmons, Jeffery DT 77 Skoronski, Peter OL 32 RB Spears, Tyjae Stonehouse, Ryan 17 Tannehill, Ryan OB 93 ĎT Tart, Teair 50 Vildor, Kindle CB 99 OLB Weaver, Rashad 88 Wesco, Trevon 15 Westbrook-Ikhine, Nick WR 81 Whyle, Josh Willis, Malik QB PRACTICE SQUAD 45 Campbell, Chance 28 NR Carter, Shvheim 33 Garror, Eric DB 82 Harrison, Tre'Shaun WR 94 DT Johnson, Jaleel 12 WR Kinsey, Mason 38 Marsh, Armani DB 69 McLendon Jr., TK DE 73 Murray, Justin 89 Odukoya, Thomas OL Ojukwu, John

6

8

0

35

86

76

48

Patrick, Jacques

Rupcich, Andrew

Rush, Thomas

York, Cade

Rader, Kevin



# TENNESSEETITANS LAST WELLS CANGE GILPS

### TITANS FALL TO BROWNS 27-3, DROP TO 1-2

### BY JIM WYATT TENNESSEETITANS.COM SEPTEMBER 24, 2023

CLEVELAND – The Titans made too many mistakes by the lake here on Sunday.

Throw in a sluggish day by the offense and a shaky day from the defense and it helped add up to a miserable 27-3 loss to the Cleveland Browns.

In the process, the Titans dropped to 1-2.

It was an ugly day from the start for the Titans, who had trouble getting anything going on offense against a Browns defense that harassed quarterback Ryan Tannehill all game.

Tannehill was sacked five times, including 3.5 times by Browns defensive end Myles Garrett.

Defensively, the Titans gave up too many plays, and committed too many penalties at Cleveland Browns Stadium, located next to Lake Erie.

The Titans fell behind early in this one.

After the Browns took an early 3-0 lead on a 48-yard field goal by kicker Dustin Hopkins, the Titans tied the game at 3-3 early in the second quarter on a 44-yard field goal by kicker Nick Folk.

The score was set up by a tremendous defensively play by Titans cornerback Sean-Murphy Bunting, who forced and recovered a fumble in Cleveland territory, which gave Tennessee the ball at the Cleveland 17-yard line.

Not much else went right on this day, however.

The Browns reclaimed the lead on a 19-yard touchdown pass from quarterback Deshaun Watson to running back Jerome Ford, and that made it 10-3 with 9:39 in the second quarter. The Titans were penalized twice for pass interference on the drive

The Browns then moved ahead 13-3 on a 52-yard field goal by Hopkins with one minute remaining in the first half.

The Titans got into position for a score at the end of the first half, but that opportunity was botched as time expired when Tannehill was sacked on a 3rd and 10 play that originated with just 13 seconds on the clock. Garrett blew past Titans left tackle Andre Dillard on the play, time ran out, and the Browns led 13-3 at the half.

Midway through the third quarter the Browns stretched their lead to 20-3 on a three-yard touchdown run by Ford.

The Browns made it 27-3 on a 43-yard touchdown pass from Watson to receiver Amari Cooper.

The Titans return to action next Sunday against the Bengals at Nissan Stadium.

# TENNESSEE TITANS MAULED BY CLEVELAND BROWNS IN EVERY PHASE IN UGLY 27-3 LOSS

### BY NICK SUSS NASHVILLE TENNESSEAN SEPTEMBER 24, 2023

CLEVELAND — The Cleveland Browns left the Tennessee Titans black and blue Sunday.

The Browns (2-1) mauled the visiting Titans is nearly every phase, dominating to the tune of a 27-3 win where the Titans' only points came on a drive that generated minus-9 Cleveland's yards. defense swallowed quarterback Ryan Tannehill with an unrelenting pass rush and stymied running back Derrick Henry with stifling pursuit, and the Browns' offense chugged up and down the field with gear-like precision from their passing game.

The Titans (1-2) totaled only 94 net yards, their first time generating fewer than 100 yards of total offense since Dec. 17, 2006.

No answer for No. 95

Browns defensive end Myles almost singlehandedly Garrett knocked the Titans out of their offensive game plan. Garrett harassed left tackle Andre Dillard from the start, logging 2.5 sacks, four quarterback hits and a forced fumble in the first half alone. His most consequential sack came in the waning moments of the second quarter, when he blew past Dillard to bury Tannehill, keeping the clock running to prevent the Titans from sending out the field goal unit for points before halftime.

Garrett finished with 3.5 sacks and five quarterback hits.

Where was the Titans' running game?

It's been a long time since a defense corralled Henry quite like the Browns did. His 20 rushing yards are his fewest since Dec. 17, 2017, his second year in the league. Henry

entered the game within striking distance of surpassing Earl Campbell on the Titans/Oilers all-time rushing list, but the Browns ensured Campbell's mark stayed safe another week.

Titans rookie running back Tyjae Spears didn't have all that much more success. He rushed two times for four yards and caught four passes for four yards but struggled to slip tackles and create yardage after the catch.

Titans' secondary a primary problem

Browns quarterback Deshaun Watson didn't need to take many deep shots downfield to pick the Titans' defense apart. Watson was 27-for-33 passing with 289 yards and a touchdown. When targeting receivers Amari Cooper, Elijah Moore and Donovan Peoples-Jones, he was 19-for-21 for 214 yards.

Watson's elusiveness behind the line of scrimmage was an asset; he wiggled out of a couple of pressures that would've ended in sacks for most quarterbacks. But the bigger issue was with the Titans' cornerbacks, who in addition to enabling Watson's efficiency were also flagged for two pass interferences and two defensive holding penalties.

What's next?

The Titans host the Cincinnati Bengals at Nissan Stadium on Oct. 1. Kickoff is scheduled for noon and the game will be televised on FOX.

###

### TITANS CRUSHED BY BROWNS; DOES 'PLAY BETTER, COACH-BETTER' RESONATE ANY MORE?

### BY PAUL KUHARSKY PAULKUHARSKY.COM SEPTEMBER 24, 2023

CLEVELAND – When the Titans lose, especially decisively, Mike Vrabel leans on a standard line.

It's an obvious and true element of a quick evaluation that carries a hint of the coach Vrabel played the majority of his 14-year career for, Bill Belichick. His team, he says, has to coach better and has to play better.

Sunday, shortly after a hard-towatch 27-3 loss at Cleveland Browns Stadium, he hit it again.

"In every phase, you can start it with me and go all the way down," he said. "Whether it's coaching. Whether it's our pass rush, their pass rush, their O-line, their ability to hit some plays down the field, penalties, every category. It's going to be the same thing for each one. It's important for us to stick together. You play like that in this league, you coach like that in this league, you get your ass beat, plain and simple. It's disappointing. But it's what happens when you perform and you coach like that."

I asked if that common theme continues to resonate with his players and coaches.

"You'd have to ask them right when you walk in there," he said. "Go ask them. What resonates is that we're going to compete just like we have for a lot of years and we'll get written off -- this isn't some sort of motivational speech. This is just what happens in this league. We're going to have to come back, we're going to have to have a great week of practice, figure out who we have available and figure out how to win a game at home. Point out the things that we need to work on, get them fixed right away and keep going.

In his fifth season, Jeffery Simmons has heard a lot of coach-better/play-betters.

"That's getting old, it's time to actually do it," Simmons said. "We've been hearing that message every week, now it's time for us to actually do it. We talk about it some much: We've got to do this, we've got to do that but it's a mindset, it's time to win and time to stop having the same thing over and over again, we've got to play better, whatever it may be. At the end of the day, I'm a winner, I like to win, it's time to just put it together and start winning."

The best player on the field was Myles Garrett, the Browns' 6-foot-4, 272-pound defensive end.

He gave Andre Dillard and his help fits, with five sacks, five QB hits, three tackles for a loss and a forced fumble. After the game, he also offered Dillard constructive criticism about his play, which the Titans' left tackle welcomed.

"I was just talking to (Jeremiah Owusu-Koramoah about) how the moves I felt were really going to work didn't work," Garrett said. "And then some of the moves, I'm just like, 'The hell with it, I'm just going to burn them off the edge.' And those worked. I was like, 'Sometimes you just got to keep on attacking."

Given so little time so often, Ryan Tannehill was just 13 for 25 for 104 yards, with no touchdown and no turnovers for a 62.8 passer rating. Fifty-nine of those passing yards came on two plays on the same series, a 26-yard throw to DeAndre Hopkins up the left sideline over Martin Emerson and a 33-yard ball to the other side for Chris Moore who made a pretty catch to snatch the ball away from Cameron Mitchell.

Down just 13-3, Tennessee was positioned to cut into the Browns' lead before intermission. On a third-and-10 from the 11 with 13 seconds left and out of timeouts.

But trying to give Tannehill options in tight quarters, they didn't double or chip on Garrett, who simply charged at the QB leaning hard into Dillard and got home with a sack that ended the half.

"We were in a situation where the ball had to be either in the end zone or out of bounds," Tannehill said. "It wasn't a long-developing play we had called. He got there pretty fast and made the play."

Said Vrabel: "We considered doubling him a lot. You're trying to score from the (11)-yard line, it's hard if you don't get guys out down there in the red zone cause of the space, so that's a product of trying to score and hoping that guys (hold) up. And now you're running and you have a lot of bodies out there in coverage. We like the call. Just need to execute it better which I am sure we will."

The Titans are built around their pass pressure much like the Browns, and they didn't measure up in impact.

Simmons and Key seemed to have trouble coming to terms with that, with Simmons saying the Titans were in the backfield and around Deshaun Watson a lot and pointing to penalty calls he disagreed with and Key saying he needed to see the film.

Even when the Titans rush better, their secondary is suspect on big plays.

In this game, the Browns got a 43-yard touchdown pass from Watson to Amari Cooper on a busted coverage, a 29-yard connection to Donovan Peoples-Jones and a 25-yard link-up with Cooper.

Also add in a terrible 37-yard pass interference against Kristian Fulton, a defensive holding against Sean Murphy-Bunting that questionably converted a fourth down, a defensive holding against Fulton good for a first down, and a 25-yard pass to Cooper where he was judged by an official to have stepped out of

bounds but didn't that should have been a 65-yard touchdown.

"I heard the ref apologize," Cooper said.

On the other side, the hopeless offense just couldn't figure anything out against the stout Browns.

Tennessee ran 45 offensive plays. Twenty-four of them were for no gain or negative yardage.

Derrick Henry touched the ball 11 times, for 20 ground yards, a 1.8-yard average. And Tyjae Spears, who played 25 snaps to Henry's 17, fared even worse, with four carries for 6 yards (1.5 average) and four catches for 3 more.

The Titans are 1-2 and both of the losses have to rate as two of the hardest watches of the NFL season.

Henry has always been very good about keeping the faith, and he said Vrabel's message does resonate.

"That's going to be the focus, that's all you can do, it's a tough loss, you have to learn from it, you can't go around the corner and cry about it," he said. "You've got to be a man and get better. We've all got to hold each other accountable, be a team and play like a team and let it translate on Sundays."

### BRUTALLY BAD TITANS BATTERED BY BROWNS

### BY JOHN GLENNON NASHVILLE POST SEPTEMBER 25, 2023

The only real competition involving the Titans on Sunday wound up being which unit — the team's offensive line or its secondary — would perform worst.

One could make a case for either as the Titans were absolutely battered on both sides of the ball, falling 27-3 to the Cleveland Browns and suffering a ninth loss in 10 games.

Trying to find positives out of this one? You'll be searching for a while. Maybe it was the three sacks the Titans recorded.

But the only real relief for Tennessee fans likely came with the final whistle, which marked the second time in the Titans' first three games they were held without a touchdown.

Yikes.

The final numbers for the Titans were grim ones, to say the least.

Offensively, the Titans mustered six first downs, 94 total yards. They surrendered five sacks and went two-for-12 on third downs. The team's only points came courtesy of a Browns fumble that gave the Titans the ball on Cleveland's 17-yard line. Tennessee produced a drive of minus nine yards before kicking a field goal.

Defensively, the Titans allowed Browns quarterback Deshaun Watson — who'd posted a quarterback rating of 69.1 in his first two games — to return to his Pro Bowl days of yesteryear. Watson, who threw two picks and lost two fumbles in those first two contests, torched the Titans, going 27-for-33 for 289 yards and two touchdowns, finishing with a quarterback rating of 123.4.

Should we even mention penalties? Unfortunately, they can't be ignored either

The Titans were flagged eight times for 80 yards. That total included four costly penalties in the secondary — two each on starting cornerbacks Kristian Fulton and Sean Murphy-Bunting — that helped the Browns to 21 points. One of the secondary penalties — a passinterference call on Fulton — gave Cleveland a first down on a secondand-26 play.

"In every phase, you can start with me and go all the way down," Titans coach Mike Vrabel told reporters afterward. "Whether it was coaching, whether it's our pass rush, their pass rush, their O-line, their ability to hit some plays down the field, penalties, every category.

"It's going to be the same thing for each one. It's important for us to stick together. You play like that in this league, you coach like that in this league, you get your ass beat. Plain and simple."

Hard as it is to believe now, the Titans were still in this game late in the first half, trailing 13-3.

On the team's most impressive drive of the day — actually the only one that produced more than 15 yards — the Titans had moved 55 yards on 10 plays to Cleveland's 11-yard line. Having used all their timeouts, the Titans faced third-and-10 with 13 seconds remaining.

But when the Titans surrendered one of Myles Garrett's 3.5 sacks, the clock ran out and the Titans trudged to the locker room without even a field goal.

"We were in a situation where the ball had to be either in the end zone or out of bounds," Titans quarterback Ryan Tannehill said of the half-ending play. "It wasn't a long-developing play we had called. [Garrett] got there pretty fast and made the play."

The opening two series of the second half sealed the deal. The

Titans mustered 15 yards and punted. The Browns marched 80 yards for a touchdown that gave the home team a 20-3 lead. It may as well have been 100-3 given the likelihood the Titans offense would rally on Sunday.

"It's frustrating, obviously," Tannehill said. "Haven't been part of a whole lot of games here [with the Titans] that ended like that. Not the way we want to go out and play, I think on any side of the ball, and we got to be better."

So where do the Titans stand now, looking ahead to next Sunday's home game against Cincinnati?

Offensively, an overmatched offensive line — minus regular starters Peter Skoronski and Nicholas Petit-Frere — has given up 13 sacks in 12 quarters. That's on pace for 74 sacks allowed this season, after changing offensive coordinators and offensive line coaches during the offseason.

Defensively, the Titans have surrendered 12 pass completions of 20 yards or more, an average of four per contest. They've made little progress improving what was the team's biggest weakness in 2022, despite a change in secondary coaches.

We know from experience, of course, that so much can change from week to week in the NFL.

That's probably the best cause for optimism following a real stinker on Sunday.

### BROWNS BURY LIFELESS TITANS, 27-3

### BY TERRY MCCORMICK TITANINSIDER.COM SEPTEMBER 24, 2023

Myles Garrett bears down on Ryan Tannehill for one of his 3.5 sacks in the Browns' 27-3 dominance over the Titans on Sunday. CBS BROADCAST SCREEN SHOT

One week after halting an eightgame losing streak, the Titans were back to the doldrums Sunday, being routed by 27-3 by the host Cleveland Browns.

The Titans, who pride themselves on their toughness and physicality, got punched in the mouth early by the Browns on both sides of the ball and never responded in falling to 1-

The Titans offensive line, rebuilt in the off-season, was ransacked by Myles Garrett and the rest of the Cleveland front, not only sacking Ryan Tannehill five times, but stifling Derrick Henry and the running game all day, as he finished with just 20 yards. Tennessee ended the day with an embarrassing 94 yards of total offense. Garrett had three-and-a-half of the Browns' five sacks on the day, working most of the day against beleaguered left tackle Andre Dillard.

The loss leaves the Titans again looking for answers not only everywhere on offense, but also have to be concerned about a defense that Sunday was unable to carry the team and allowed Deshaun Watson to turn back the clock about three years as he shredded the Titans secondary, completing 27 of 33 for 289 yards and two touchdowns.

"In every phase, you can start it with me and go all the way down," Coach Mike Vrabel told reporters after the game. "Whether it's coaching, their pass rush, our pass rush, their o-line, their ability to hit some plays down the field, every category. It's going to be the same thing for each one. It's important for us to stick together. You play like that in this league, and you coach like that, you're gonna get your (expletive) beat. Plain and simple."

The Titans sputtered from the outset in a disastrous first half. Henry was held to minus 7 yards in the first half, and Tannehill was sacked three times and harassed numerous more times as former Titans assistant Jim Schwartz shut down the run on early downs, then put the heat on Tannehill by either sacking him or forcing hurried throws that didn't hit the target. Tannehill was 13 of 25 for just 104 yards.

A case in point of how poorly the day would go for the Titans came in the first quarter when Sean Murphy-Bunting raked the ball out of the arms of Elijah Moore and recovered it, setting the offense up at the Browns' 17 trailing 3-0. Three straight plays lost yards and the Titans wound up settling for Nick Folk's 44-yard field goal, which would be all the scoring they would get on the day.

The offense compounded that by having a two-minute drive at the end of the first half end with a sack and no timeouts left, as Tannehill had Garrett smothering him from the moment he took the snap. With that sack, it prevented the Titans from getting a field goal try that could have kept them in the game at 13-6. Instead, the play was symptomatic of the poor play all over by the Titans.

"We weren't able to take advantage of the turnover, and then we got to the end of the half and we could done something and gotten the ball in the second half. It was just frustrating all the way around," Vrabel said.

By contrast, Watson, who came in completing just 55 percent of his passes through the first two games, found easy pickings against the Titans defense that managed just two sacks. Watson and the Browns dominated the Tennessee defense on third down, converting 6 of 13 times in third-down situations.

Between a defense that couldn't get off the field and an offense that couldn't make enough plays to stay on it, the Titans were not only dominated on the scoreboard, but also in time of possession. Cleveland held the ball for 38:29, compared to just 21:31 for Tennessee.

"It's frustrating, obviously," Tannehill said. "I haven't been a part of a lot of games that ended like that here. It was not the way we wanted to go out and play on any side of the ball. We've got to be better."

Murphy-Bunting in protocol

Vrabel told reporters after the game that cornerback Sean Murphy-Bunting was taken out of the game due to being in the concussion protocol.

### TITANS OFFENSE CRATERS IN CLEVELAND, BUT DON'T LET THIS DEFENSE OFF THE HOOK

### BY JOE REXRODE THE ATHLETIC SEPTEMBER 24, 2023

CLEVELAND — The Tennessee Titans' hopes of winning the AFC South and having a chance to do anything in the playoffs was always about having a great defense.

Dominating defense, improved and respectable offense that can at least get you into the 20s on most Sundays. That had to be the formula. And you know what? I'm not sure which of those I like the least as a possibility after Sunday's embarrassing 27-3 loss at Cleveland Browns Stadium. It's close. For as bad as the Titans were offensively in this game - historically bad, and incapable of keeping Myles Garrett from going all wrecking ball on it that should not gloss over how disappointing the defense has been.

Let's review. Teams still don't run on the Titans. But most teams don't care. The Saints were overwhelmed by this much-hyped Titans pass rush early in the opener, then kept it at bay and hit several huge passing plays to prevail. There's no shame in giving up 24 points to Justin Herbert and the Chargers, and the Titans got the Harold Landry sack late in regulation and three-and-out in overtime to prevail. But he had too much comfort in the pocket for too much of the day. And enjoyed some wide-open receivers courtesy of Titans communication gaffes.

So now this debacle in Cleveland. Yes, if you're divvying up a "debacle" pie of blame, the offense gets most of it. This was a truly inept afternoon, the most overwhelmed a Titans offense has been since a 16-0 loss at Denver in 2019 that lost Marcus Mariota the starting quarterback job in favor of Ryan Tannehill. The Titans managed 94 yards of total offense, the first time this franchise has been under 100 since 2006.

This offense was that of an FCS team playing at Georgia on Sunday. It badly needs left guard Peter Skoronski (appendix) back. The Titans might need to do something about Andre Dillard at left tackle, though he immediately improved as a player Sunday evening by boarding a plane and getting hundreds of miles away from Garrett.

Most of the talk after the game was about the offense. The offense was atrocious. The offense gets credit for an "ebacle." But as this team moves forward in what has so far been a wild and wacky AFC South, I'm wondering where this hallowed "D" is

You want to know what a great defense looks like? Check out the Cleveland Browns. They have guys who can't be blocked and defensive backs who don't get beat all over the field and don't commit devastating penalties because they keep getting beat.

The Browns also thought they had a great quarterback when they gave Deshaun Watson a ridiculous \$230 million guaranteed contract, but he has not been that so far, not at all. He's been uncertain, ponderous, prone to turnovers and largely ineffective. He's been pretty bad. On Sunday, the Titans helped make him look like the guy who used to play in Houston and do things like this to the Titans.

"You play like that in this league, you coach like this in this league, you get your ass beat," Titans coach Mike Vrabel said after a sour homecoming for him, watching Watson pass for 289 yards and two touchdowns, both to absurdly wideopen receivers. "Plain and simple. We'll be back. We're gonna get back to work, I know that."

There's no doubt that will happen, and there's no doubt Vrabel is right that the Titans will get "written off" after this performance. And safety Kevin Byard is right that people "are gonna say we suck." And the Titans will talk about it and use it and work

hard next week and probably play a lot better at home against Cincinnati. Draw conclusions at your own risk in this league and division, which just saw the Colts win at Baltimore to reach 2-1 and grab sole possession of first place, while the mighty Jacksonville Jaguars lost 37-17 at home to the lowly Houston Texans.

Titans coach Mike Vrabel watches during the fourth quarter as his team trails 20-3 against the Browns in Cleveland. (Andrew Nelles / USA Today)

Perspective is good. But what about this Titans defense? It can't just be good. It has to be great. It has not been that. Not at all. I asked Vrabel after the game if he's concerned, with the Titans offense struggling like this, that the Titans defense will be affected adversely.

"I think the defense needs to focus on the defense," he said. "We need to feed off each other. Certainly, we need to play better on offense and coach better, but our job on defense is to go out and play defense wherever they have the ball. We had a lot of opportunities to get off the field on third down and weren't able to. So you can maybe try to start that narrative. I don't think that Jeffery Simmons or Kevin Byard or Denico Autry or Amani Hooker ... I think they're gonna just play defense whenever they have to go out there. That's their job."

For the record, that was not an attempt to "start a narrative," I think it's a legitimate concern because this defense has been carrying this offense for quite a while now. A whole bunch of the folks in that Titans locker room who have lost nine of 10 games dating to last November also experienced the weekly understanding in 2022 that this defense probably needed to keep the opponent under 17 points to have a chance to win. Which is a totally fair thing to ask an NFL defense, in 1974.

And right now this defense is paired up with an offense averaging 15.0 points per game. I would think that would wear on these guys at some point.

"We understand, the way we're built, the way we're wired, our defense has got to play better than (the other team's) defense," said Byard, who has experienced a wide range of things since he arrived in 2016. "And at the end of the day, their defense played lights out, we didn't even have 100 yards of total offense. It's tough to win in the league when you're not playing great defense. I feel like I've been a part of this for a while, as far as the defense having to play better. And then usually a lot of times our offense will put a couple drives together. So I don't want to get too down on it."

Titans safety Kevin Byard tackles Browns wide receiver Elijah Moore (8) during the third quarter. (Andrew Nelles / USA Today)

Maybe trying to blame terrible offensive play for middling defensive play is excuse-making on my part. Certainly, putting Sunday's result on officiating in any way would be exorbitant excuse-making. And yet ...

Simmons was asked about the pass rush not having its usual impact in this game and said: "We were back there. We didn't get him down. It wasn't that. I mean they were doing a lot of ... the flags here and there, I don't know. We all have a job and I guess we all need to do better than that. I just don't agree with a lot of the stuff they (were) calling."

He was asked what needs to get better on his side of the ball and said: "I mean, we gave up a couple big plays when we were about to get off the field, but like I said, there was a lot of flags they threw that I don't agree with."

He said the Titans didn't get their "tails beat up and down the field" and was asked what the 27-3 score suggests, and he responded: "Of course you're gonna say that. I mean, that's the score. Like I said, we got how many flags? Whatever it may be, miscommunication on the

back end. I mean, how many times did they just drive the ball? How many rushing yards did they have? That's what I'm saying (when I say) they didn't beat our tail up and down the field."

To be clear, Simmons wasn't just spitting out excuses. His first words were: "We got our ass kicked. Simple as that."

But to even mention officiating in this game without being asked is wild to me. There were a couple of 50/50 calls downfield that were key that went against the Titans. It happens. Amari Cooper wasn't called for an obvious push-off—but officials also blew the whistle on the play and cost him a touchdown.

And the Kristian Fulton interference on Cooper that sparked the Browns, turning a second-and-26 at the Cleveland 33 into a first down at the Tennessee 30, was the right call. And a terrible play by Fulton. That's not the first of the season. The Titans got Fulton and Amani Hooker back from injuries Sunday and should have benefited, but instead kept making familiar mistakes. Ouarterbacks with time to throw seem to like throwing on this secondary.

The Titans need a great defense this season to win. The Titans need an overpowering pass rush — one that looks like Cleveland's — to have a great defense. These things aren't happening right now, and the Titans aren't happy. As long as they're just getting testy at media and officials and fans, and not each other, they've still got a chance.

### TITANS TOTAL 94 YARDS OF OFFENSE, THEIR LOWEST IN 49 YEARS, IN LOSS TO BROWNS

### BY TOM WITHERS ASSOCIATED PRESS SEPTEMBER 24, 2023

CLEVELAND (AP) — Gifted great field position when their defense forced a turnover, the Tennessee Titans moved the ball — backwards.

Incredibly, that was when they scored their only points in a 27-3 loss to the Cleveland Browns.

Derrick Henry was held to 20 yards rushing, quarterback Ryan Tannehill got sacked five times and harassed many more and the Titans were held to 94 yards, their lowest output since they pulled up stakes in Houston and relocated to Tennessee in 1997.

It was the franchise's worst offensive performance in 49 years — since Nov. 24, 1974, when the Oilers lost to the Dallas Cowboys.

Browns hope to keep moving without Nick Chubb as they start anew against Derrick Henry, Titans Titans running back Derrick Henry calls Nick Chubb's knee injury unfortunate

"They were much much better than we were," said Titans coach Mike Vrabel. "Coaching, playing, the whole bit."

Unable to contain Browns All-Pro defensive end Myles Garrett, who finished with 3 1/2 sacks and came close to getting several more, the Titans (1-2) were overwhelmed and overmatched.

"We can't go in the corner and cry about it," said Henry, who had minus-7 yards at halftime. "We have to get better. You never want to lose like that. They were the better team in all three phases. I'm not happy. Everyone on the offense is not happy. We've just got to find a way.

"We have a lot of room to grow from a lot of adversity early."

A two-time rushing champion, Henry has 163 yards on 51 carries — a 3.2-yard average — through three games this season.

There has been a common denominator in Tennessee's two losses — bad offense. Tannehill had three interceptions in Week 1 against New Orleans. Against the Browns, he didn't make any big throws and finished 13 of 25 for 104 yards.

This felt like more than a setback for Tannehill, who led his team to a win last week over the Los Angeles Chargers. The veteran QB is in the final season of a four-year, \$118 million contract.

"It's frustrating, obviously," he said.
"Haven't been a part of a whole lot
of games here that ended like that.
Not the way we wanted to go out
and play on any side of the ball. We
gotta be better."

A strange sequence in the first quarter summed up Tennessee's troubling day.

After Titans cornerback Sean Murphy-Bunting stripped Elijah Moore and recovered a fumble at the Browns' 17, the Titans became the first team in three games this season to run a play inside the red zone (20-yard line) against Cleveland.

It was a forgettable trip.

On first down, Garrett, who spent the day obliterating Titans left tackle Andre Dillard, grabbed Henry behind the line for a 3-yard loss. On second down, it was Garrett again, this time beating Dillard and tipping the ball away from Tannehill as he tried to throw.

Henry pounced on the fumble on the final play of the first quarter.

Switching ends of the field didn't help the Titans as Tannehill's short pass to tight end Chig Okonkwo on third down turned into a 2-yard loss when it got blown up by Browns cornerback Denzel Ward.

Three plays, minus-9 yards. Nick Folk converted a 44-yard field goal for Tennessee's lone score.


The Titans squandered another scoring chance late in the first half after moving the ball to Cleveland's 11 with 22 seconds left. After two pass plays netted nothing, Garrett burst past Dillard on third down and dropped Tannehill.

Out of timeouts, the Titans couldn't get their field-goal unit on the field and watched helplessly as the final seconds ticked off.

"We were in a situation where the ball had to be in the end zone or out of bounds," Tannehill said. "It wasn't the play that we had called, but he got there pretty fast and he made the play."



# TENNESSEETITANS UPDATED BOS



## AZEEZ AL-SHAAIR

LINEBACKER • 6'2" • 228 LBS • COLLEGE: FLORIDA ATLANTIC ACQUIRED: UNRESTRICTED FREE AGENT (SF) - 2023 NFL EXPERIENCE (NFL/TITANS): 5/1 • HOMETOWN: TAMPA, FLA. GAMES PLAYED/GAMES STARTED: 59/34 (PLAYOFFS: 6/4)



Captain: 2023

PRO: The Titans signed Azeez Al-Shaair (uh-ZEEZ al-SHY-er) as an unrestricted free agent early in the 2023 offseason to bring veteran leadership and experience to the inside linebacker position. The 6-foot-2-inch, 228-pound defender possesses grit and toughness with an uncanny knack for finding the ball carrier. The Florida Atlantic product entered the NFL as an undrafted free agent with the San Francisco 49ers in 2019. He spent his first four seasons with the club, appearing in 56 games with 31 starts while amassing 191 tackles, two sacks, two interceptions, 11 stops for loss, nine quarterback pressures, two forced fumbles and three fumble recoveries.

### **CAREER HIGHLIGHTS:**

 In 2021, Al-Shaair enjoyed a breakout campaign with the 49ers by setting career-highs with 102 tackles, two sacks, nine stops for loss and five passes defensed. He also started all three postseason games and registered 13 tackles.

### TITANS TIDBITS:

- Al-Shaair grew up in a family of nine, with his mother, Naadhirah, supporting him and his seven siblings. In 2012, struggling to make ends meet, the family moved into their grandmother's home in Tampa, Fla. One night, Al-Shaair awoke to the smell of smoke encompassing the house. He was able to wake up and lead the rest of his family to safety, as they watched the house burn down. The family moved from place to place before settling in a longstay motel. Al-Shaair chose to sleep on the floor, as the family had to fit into one room. He trekked two hours by bus each day to attend school and football practice, often only eating once a day, making sure any leftover food went to his mom and siblings. According to him his work ethic on and off the field grew in that adversity.
- While at Florida Atlantic, Al-Shaair decided to move his two younger brothers, Abdul-Lateef and Abdur-Rahmaan, into his Boca Raton apartment. Constantly worrying about whether they were eating or getting into trouble, Al-Shaair began to serve as the father figure of the household.
- Al-Shaair was the recipient of the N4A Wilma Rudolph Student-Athlete Achievement Award, which honors any collegiate student-athlete who has overcome great personal, academic, and/or emotional odds to achieve academic success while participating in intercollegiate athletics.

### **CAREER TRANSACTIONS:**

- The Tampa, Fla., native was originally signed by the San Francisco 49ers as a rookie free agent on May 3, 2019.
- Signed by the Titans as an unrestricted free agent on March 20, 2023.

### **SEASON RECAPS:**

**2023 (3/3 - Tennessee):** Leads the team with 23 tackles. Has tied for the team lead in sacks once in 2023 (at CLE). Selected as a captain by his teammates.

- At New Orleans (9/10), made his Titans debut as a starter at linebacker and notched six tackles. Teamed with Jack Gibbens to stuff Jamaal Williams for a one-yard loss on a rush off right tackle in the third quarter. Combined with Jeffery Simmons to stop Williams for no gain on a rush late in the final period.
- Against L.A. Chargers (9/17), finished second on the team with eight tackles. Teamed with Roger McCreary to stuff Joshua Kelley for a two-yard loss on a rush off right tackle in the opening stanza.
- At Cleveland (9/24), tallied nine tackles, including a sack, two quarterback pressures and another stop for loss. Registered a two-yard sack of Deshaun Watson early in the first quarter. Combined with Roger McCreary

to stonewall Jerome Ford for no gain on a rush off left guard in the opening stanza. Teamed with Harold Landry III to stop Jerome Ford for no gain on a rush off right guard in the third quarter. Combined with Amani Hooker to drop Kareem Hunt for a one-yard loss on a rush off left tackle in the fourth quarter.

**2022 (12/9, 3/3 - San Francisco):** Saw action in 12 games with nine starts at linebacker and recorded 44 tackles, a stop for loss, three quarterback pressures and a fumble recovery. Placed on injured reserve on Oct. 3 and missed five games before being designated to return on Nov. 12. Started all three postseason contests and collected 12 tackles.

- At Denver (9/25), started at linebacker and posted five tackles.
- Against Arizona (1/8), started at linebacker and notched a season-high 11 tackles.

**2021 (13/13, 3/1 - San Francisco):** Started 13 games and notched careerhighs with 102 tackles, two sacks, nine stops for loss and five passes defensed. Added two fumble recoveries, an interception and a forced fumble. Was inactive for four contests. Saw action all three postseason games with one start and registered 13 tackles.

- Against Green Bay (9/26), led the team with a then career-high 10 tackles.
- Against Indianapolis (10/24), registered nine tackles and his first career fumble recovery, scooping up a loose ball by Carson Wentz.
- Against Minnesota (11/28), registered a team-high eight tackles while adding a fumble recovery and an interception of Kirk Cousins.
- At Seattle (12/5), combined with Arden Key to sack Russell Wilson, marking the first half sack of his career. Also registered a career-high 15 tackles to go along with a forced fumble of Gerald Everett.
- At Cincinnati (12/12), collected 11 tackles, a sack and a pass defensed.
- At Tennessee (12/23), notched six tackles and a half sack.

**2020 (16/5 - San Francisco):** Saw action in all 16 games with five starts and recorded 34 tackles, an interception, a forced fumble and two passes defensed.

- Against Philadelphia (10/4), registered three tackles and picked off a Carson Wentz pass that was tipped by Javon Kinlaw, marking his first career interception.
- At New England (10/25), posted five tackles and forced a Jakob Johnson fumble.
- Against Seattle (1/3), notched a season-high nine tackles with a pass defensed.

**2019 (15/4, 0/0 - San Francisco):** Played in 15 games with four starts as a rookie and registered 11 tackles. Finished tied for third on the team with eight special teams tackles. Was inactive for one regular season contest and all three postseason games.

- Against Green Bay (11/24), made his first career NFL start at linebacker and collected a tackle.
- At Seattle (12/29), started at linebacker and registered three tackles.

### **COLLEGE:**

- During a four-year career at Florida Atlantic, appeared in 43 games with 42 starts and registered 397 tackles, 32.5 tackles for loss, eight passes defensed, 7.5 sacks, two forced fumbles and an interception returned for a touchdown.
- As a senior (2018), started all six games in which he appeared and tallied 43 tackles, 2.5 tackles for loss, 1.5 sacks and a pass defensed.
- As a junior (2017), earned first-team Conference USA honors after

starting 13 games and recording a league-high 147 tackles, to go along • Son of Naadhirah Lennon. with 11 tackles for loss, four passes defensed, 2.5 sacks and a forced

- As a sophomore (2016), was named Conference USA honorable mention after starting 12 games and notching 113 tackles, 12 tackles for loss, two sacks, an interception (returned for a touchdown) and a pass defensed.
- · As a true freshman (2015), earned Freshman All-America honors from USA Today and was named to Conference USA's All-Freshman team after playing in 12 games with 11 starts and registering 94 tackles, seven tackles for loss, two passes defensed, 1.5 sacks and a forced fumble. Was named Florida Atlantic's Co-Newcomer of the Year.
- Majored in public safety administration at Florida Atlantic.

### PERSONAL:

- Attended Hillsborough (Tampa, Fla.) High School where he was a two-time all-state, all-county and all-conference selection after finishing his career with 236 tackles, 15 sacks, five forced fumbles and two interceptions. Also blocked eight field goal attempts on special teams.
- As a senior, played in 11 games and registered 126 tackles, 6.5 sacks, six blocked field goals, a blocked punt, two interceptions, three forced fumbles and three fumble recoveries.
- As a junior, saw action in 10 games and recorded 110 tackles.

- Follow Al-Shaair on Twitter at @A\_train2\_.
- Follow Al-Shaair on Instagram at @a\_train2\_
- Born Azeez Al-Shaair on Aug. 4, 1997 in Tampa, Fla.

	AZEEZ AL-SHAAIR'S GAME-BY-GAME
2019 San Francisco 49ers	2022 San Francisco 49ers
Date         Opp         W/L         P/S           Sept 8         @ TB         W         p           Sept 15         @ Cin         W         p           Sept 22         Pit         W         p           Oct 7         Cle         W         p           Oct 13         @ LAR         W         p           Oct 20         @ Was         W         p           Oct 27         Car         W         p	Tot Solo Asst
Oct 31	0 0 0 0 0 0 0 0 0 0 0 0 0 0 0 0 0 0 0
Jan 11 Min W IA Jan 19 GB W IA Feb 2 @ KC L IA	Playoffs           Jan 14         Sea         W         S         3         2         1         0.0         0.0         0 <t< td=""></t<>
Totals 2-1 0/0 2020 San Francisco 49ers	0 0 0 0.0 0.0 0 0 0 0 0 0 0 0 0 0 0 0 0
Date         Opp         W/L         P/S           Sept 13         Ari         L         p           Sept 20         @ NYJ         W         p           Sept 27         @ NYG         W         p           Oct 4         Phi         L         S	Tot Solo Asst   Sik - Yids   QBP   TFL   Int- Yids - TD   PD   FF   FR- Yids   SpT
Oct 11 Mia L p Oct 18 LAR W p Oct 25 @ NE W S Nov 1 @ Sea L p Nov 5 GB L S Nov 15 @ NO L p Nov 29 @ LAR W p Dec 7 Buf L p Dec 13 Was L p	0 0 0 0.0 0.0 0.0 0 0 0 0 0 0 0 0 0 0 0
Dec 20 @ Dal L p Dec 26 @ Ari W S Jan 3 Sea L S Totals 6-10 16/5	5 4 1 0.0 0.0 0 0 0 0 0 0 0 0 0 0 0 0 0 0 0
Sept 12	Tot Solo Asst

				A	ZEE	Z AL	-SH	AAII	R'S I	NFL	STA	TIST	ICS						
REGUI	AR SEASON			TAC	KLES						INT	ERCE	PTIOI	NS		FUN	IBLE:	S	
Year	Team GF	Р	GS	Tot	Solo	Asst	Sk	Yds	QBP	TFL	No	Yds	Lg	TD	PD	FF	FR	Yds	SpT
2019	San Francisco 15	5	4	11	6	5	0.0	0.0	0	0	0	0	0	0	0	0	0	0	7
2020	San Francisco 16	6	5	34	21	13	0.0	0.0	1	1	1	0	0	0	2	1	0	0	1
2021	San Francisco 13	3	13	102	58	44	2.0	8.0	5	9	1	24	24	0	5	1	2	12	0
2022	San Francisco 12	2	9	44	20	24	0.0	0.0	3	1	0	0	0	0	0	0	1	5	0
2023	Tennessee 3	3	3	23	10	13	1.0	2.0	2	2	0	0	0	0	0	0	0	0	0
NFL To	otals 59	9	34	214	115	99	3.0	10.0	11	13	2	24	24	0	7	2	3	17	8
PLAYO	OFFS			TAC	KLES						INT	ERCE	PTIO	NS		FUN	IBLE:	S	
<u>Year</u>	Team GF	P	GS	Tot	Solo	Asst	Sk	Yds	QBP	TFL	No	Yds	Lg	TD	PD	FF	FR	Yds	SpT
2021	San Francisco	3	1	13	7	6	0.0	0.0	2	0	0	0	0	0	0	0	0	0	0
2022	San Francisco	3	3	12	6	6	0.0	0.0	0	0	0	0	0	0	0	0	0	0	0
NFL To	otals (	6	4	25	13	12	0.0	0.0	2	0	0	0	0	0	0	0	0	0	0

### **Single-Game Highs**

Tackles - 15 at Seattle (12/5/21)

Sacks - 1 (Twice, last at Cleveland 9/24/23)

Tackle For Loss - 3 at Cincinnati (12/12/21)

Interceptions - 1 (Twice, last vs. Minnesota 11/28/21)

Quarterback Pressures - 2 vs. Tampa Bay (12/11/22)

Passes Defensed - 2 at Detroit (9/12/21)

Forced Fumbles - 1 (Twice, last at Seattle 12/5/21)

Fumble Recoveries - 1 (Three times, last vs. Tampa Bay 12/11/22)

### **Playoff Single-Game Highs**

Tackles - 7 vs. Dallas (1/22/23)

Quarterback Pressures - 1 (Twice, last at L.A. Rams 1/30/22)



# 96 DENICO AUTRY

OUTSIDE LINEBACKER • 6'5" • 285 LBS • COLLEGE: MISSISSIPPI STATE ACQUIRED: UNRESTRICTED FREE AGENT (IND) - 2021
NFL EXPERIENCE (NFL/TITANS): 10/3 • HOMETOWN: ALBEMARLE, N.C. GAMES PLAYED/GAMES STARTED: 128/77 (PLAYOFFS: 5/4)

PRO: Seeking a physical and disruptive defensive lineman, the Titans signed Denico Autry as an unrestricted free agent from the rival Indianapolis Colts early in the 2021 offseason. Prior to his arrival in Tennessee, the 6-foot-5-inch, 285-pounder amassed 216 tackles, 30.5 sacks and 50 tackles for loss in his first seven NFL campaigns (2014-20) with the Oakland Raiders and Colts. Autry has made an immediate impact with the Titans during his first two seasons (2021-22) leading the team with 17 sacks and ranking second on the squad with 89 quarterback pressures. Autry, a former rookie free agent, offers an impressive combination of size, athleticism and power on the defensive front and also excels on special teams where he has recorded 10 career blocked kicks.

### **CAREER HIGHLIGHTS:**

- In 2022, Autry saw action in 12 games and led the team with eight sacks and a career-best 45 quarterback pressures.
- In 2021, Autry enjoyed a stellar first season with the Titans, playing in all 17 games and ranking second on the team with a career-best tying nine sacks and third on the squad with a then career-high 44 quarterback pressures.
- In 2020, Autry collected 7.5 sacks, nine tackles for loss and 10 quarterback hits in 14 games with the Colts.
- In his first campaign with the Colts in 2018, Autry led the squad with a career-best nine sacks to go along with 13 tackles for loss, two forced fumbles and a fumble recovery.
- In 2015, Autry led the NFL with three blocked kicks on special teams, posting the most blocks in a season by a single player since 2011. He has 10 career blocked kicks (six extra point attempts, three field goals and one punt).

### **TITANS TIDBITS:**

- Coming out of Albemarle (N.C.) High School, Autry did not have the collegiate opportunities he initially desired and attended East Mississippi Community College (EMCC). The football program has been featured in a popular Netflix documentary series titled, Last Chance U, which focuses on players' last chance to prove themselves to Division I programs. Autry played for EMCC from 2010-11 and helped the Lions to a 12-0 season and an NJCAA national championship title while being named an NJCAA Football All-America first-team selection his sophomore year. Following his career at EMCC, Autry signed with Mississippi State amid offers from Alabama, Auburn, Florida, Florida State, Ole Miss, Southern California and Texas among others.
- Denico's brother, Lee, played defensive line at EMCC before transferring to Mississippi State as well. He signed with the Chicago Bears as a rookie free agent in 2020 and also spent time with the Los Angeles Chargers and Las Vegas Raiders during his rookie campaign.

### **CAREER TRANSACTIONS:**

- The Albemarle, N.C., native was originally signed by the Oakland Raiders as a rookie free agent on May 20, 2014.
- Waived by the Raiders on Aug. 30, 2014 and signed to the team's practice squad two days later.
- Signed by the Raiders to their active roster from the team's practice squad on Oct. 25, 2014.
- Signed by the Indianapolis Colts as an unrestricted free agent on March 15, 2018.
- Signed by the Titans as an unrestricted free agent on March 19, 2021.

### **SEASON RECAPS:**

**2023** (3/2 - Tennessee): Tied for the fourth in the AFC with a team-best 3.5 sacks. Tied for second on the squad with 11 quarterback pressures. Has tied for the team lead in sacks three times in 2023 (at NO, vs. LAC, at CLE).

- At New Orleans (9/10), started at defensive end and notched five tackles, including 1.5 sacks and six quarterback pressures. Stuffed Jamaal Williams for no gain on a rush off right guard in the opening quarter. Teamed with Arden Key to sack Derek Carr for a seven-yard loss in the second quarter. Sacked Carr for a seven-vard loss late in the second stanza.
- Against L.A. Chargers (9/17), started at defensive end and collected three tackles, including a sack and two quarterback pressures. Ended the Chargers' opening drive by dropping Justin Herbert for a seven-yard sack on third-and-three. It was the 50th sack of Autry's 10-year NFL career
- At Cleveland (9/24), played as a reserve on the defensive frontand tallied two tackles, including a sack, three quarterback pressures and a forced fumble. Sacked Deshaun Watson for a 16-yard loss while forcing a fumble that was recovered by the Browns in the second quarter. Teamed with Jaleel Johnson to stuff Jerome Ford for a two-yard loss on a rush off left tackle late in the third quarter.
- **2022** (12/8 Tennessee): Played in 12 games with eight starts and led the team with eight sacks and a career-high 45 quarterback pressures. Registered 27 tackles, including eight stops for loss, four passes defensed, two forced fumbles and a blocked extra point attempt. Was inactive for five contests. Led or tied for the team lead in sacks five times in 2022 (at BUF, at IND, vs. IND, at KC, vs. HOU). Led the team in quarterback pressures four times in 2022 (at BUF, at IND, vs. HOU, at JAX). Led or tied for the team lead in passes defensed twice in 2022 (at BUF, vs. HOU).
- At Buffalo (9/19), saw action as a reserve at defensive end and collected two tackles, including a sack, a team-best three quarterback pressures and a pass defensed. Dropped Josh Allen for a four-yard sack early in the third quarter. Deflected a third-and-nine pass intended for Devin Singletary in the third stanza.
- At Indianapolis (10/2), started on the defensive front and collected a pair of sacks, a team-best five quarterback pressures and a forced fumble. Helped limit Jonathan Taylor to just 42 rushing yards on 20 carries in the victory. Burst through the line and strip-sacked Matt Ryan on third-and-15 with the loose ball being recovered by Bud Dupree at the Colts' 32-yard line in the first stanza. Dropped Ryan for an eight-yard sack on third-and-13 late in the fourth quarter. The Colts missed a 51-yard field goal on the next play
- At Washington (10/9), started at defensive end and recorded four tackles, including a sack and four quarterback pressures. Halted a Commanders' drive by sacking Carson Wentz for a nine-yard loss on third-and-13 early in the fourth quarter.
- Against Indianapolis (10/23), started on the defensive front and registered three tackles, including a sack, two quarterback pressures and a pass defensed. Registered his third consecutive game with at least one sack. Halted a Colts' drive by batting down a third-and-three pass intended for Jonathan Taylor in the first quarter. Stuffed Jonathan Taylor for no gain on a short pass in the third stanza. Dropped Matt Ryan for a four-yard sack in the fourth quarter.
- At Kansas City (11/6), started on the defensive front and produced three tackles, including a team-high two sacks with four quarterback pressures.
   Registered his 10th career game with at least two sacks. Ended a Chiefs' drive by sacking Patrick Mahomes for a five-yard sack on third-and-nine late in the second quarter. Halted another Chiefs' drive by dropping

Mahomes for a six-yard sack on third-and-one late in the second guarter.

- Against Denver (11/13), started on the defensive front and posted two tackles while finishing second on the squad with seven quarterback pressures. Teamed with Mario Edwards Jr. to stuff Latavius Murray for no gain on a rush up the middle in the second stanza.
- At Green Bay (11/17), started on the defensive front and registered a
  quarterback pressure before leaving the game in the third quarter with
  an injury. Blocked the Packers' initial extra point chance in the opening
  quarter. It was his NFL-best 10th total block since his rookie season in
  2014. Forced an Aaron Rodgers intentional grounding on third-and-six
  along the goal line in the second quarter.
- Against Houston (12/24), returned to the lineup as a starter on the defensive front and notched seven tackles, a sack, a team-high seven quarterback pressures, a forced fumble and a team-best two passes defensed. Forced a Davis Mills fumble that was recovered by the Texans in the end zone in the opening quarter. Deflected a pass at the line of scrimmage that was intended for Brandin Cooks in the third stanza. Teamed with Joshua Kalu to stuff Jeff Driskel for no gain on a fourth-and-one rush early in the third quarter. Combined with Jack Gibbens to stonewall Royce Freeman for a three-yard loss on a rush off left tackle in the third stanza. Batted down a pass intended for Chris Moore late in the third quarter. Dropped Davis Mills for a three-yard sack in the final period.
   At Jacksonville (1/7), started at outside linebacker in his 125th career regular season game and totaled a team-best three quarterback pressures.

2021 (17/11, 1/1 - Tennessee): Played in all 17 games with 11 starts in his first season with the Titans. Ranked second on the team with a career-high tying nine sacks and third on the squad with a then career-best 44 quarterback pressures. Notched 32 tackles, including 10 stops for loss, six passes defensed and a blocked field goal. Started the postseason contest and posted three tackles, including 1.5 sacks, five quarterback pressures and a pass defensed. Led or tied for the team lead in sacks six times in 2021 (at SEA, vs. KC, vs. JAX, at PIT, vs. SF, vs. MIA). Led or tied for the team lead in quarterback pressures four times in 2021 (vs. KC, at NE, vs. JAX, vs. CIN). Led or tied for the team lead in passes defensed four times in 2021 (vs. BUF, at LAR, vs. HOU, at HOU).

- At Seattle (9/19), played as a reserve at defensive end and posted three tackles, including 1.5 sacks and four quarterback pressures. Sacked Russell Wilson for a four-yard loss early in the second stanza. Halted a Seahawks' drive by combining with Jeffery Simmons for a seven-yard sack of Wilson on third-and-14 in the second quarter.
- Against Indianapolis (9/26), started at defensive end and tallied four quarterback pressures.
- At N.Y. Jets (10/3), started on the defensive front in his 100th career game and notched three tackles, including two stops for loss. Stuffed Michael Carter for a two-yard loss on a rush off right tackle in the third quarter. Forced the Jets to settle for a field goal in overtime by stonewalling Zach Wilson for a three-yard loss on a bootleg run on third-and-goal from the one-yard line.
- Against Buffalo (10/18), started at defensive end and registered four quarterback pressures and a pass defensed. Disrupted a Josh Allen pass that was then intercepted by Kevin Byard in the second quarter.
- Against Kansas City (10/24), started at defensive end and collected three tackles, including a team-high two sacks and a team-best seven quarterback pressures. Dropped Patrick Mahomes for a 10-yard sack on third-and-11, forcing a 57-yard field goal that was no good late in the third quarter. Sacked Mahomes for an eight-yard loss on fourth-and-18 midway through the fourth quarter.
- At Indianapolis (10/31), started at defensive end and posted three tackles and four quarterback pressures.
- At L.A. Rams (11/7), started at defensive end and tallied three tackles, including 1.5 sacks, five quarterback pressures and two passes defensed. Dropped Matthew Stafford for a nine-yard sack in the opening quarter. Ended a Rams' drive by batting down a third-and-four pass intended for Robert Woods in the first quarter. Halted a Rams' drive by knocking down a pass intended for Woods on third-and-13 late in the second stanza. Teamed with Harold Landry III to sack Stafford for a six-yard loss on third-and-six late in the third quarter.
- Against Jacksonville (12/12), started at defensive end and posted two tackles, including a sack and a team-best four quarterback pressures in the shutout victory. Dropped Trevor Lawrence for a nine-yard sack on the Jaguars' first play from scrimmage in the opening quarter.
- At Pittsburgh (12/19), played as a reserve on the defensive front and notched a sack and a quarterback pressure. Sacked Ben Roethlisberger

for a one-yard loss midway through the fourth quarter.

- Against San Francisco (12/23), saw significant action as a reserve on the defensive line and tallied three tackles, including a sack and three quarterback pressures. Stuffed Jeff Wilson Jr. for no gain on a rush off right end in the opening quarter. Halted a 49ers' drive by dropping Jimmy Garoppolo for a seven-yard sack on third-and-10 in the second quarter. Recorded his third consecutive game with at least one sack, marking the third three-game streak of his career.
- Against Miami (1/2), played as a reserve at defensive end and notched three tackles, including a sack and a quarterback pressure. Ended the Dolphins' first drive by sacking Tua Tagovailoa for a six-yard loss on third-and-10 in the first quarter. Recorded his fourth consecutive game with at least one sack, which is the longest such streak of his career. Partially blocked a Jason Sanders' 53-yard field goal attempt that was no good in the third quarter, marking his ninth career blocked kick.
- Against Cincinnati (1/22), started at defensive end and posted three tackles, including 1.5 sacks, a team-high-tying five quarterback pressures and a pass defensed. Registered his third consecutive postseason game with at least one sack. Combined with Naquan Jones to drop Joe Burrow for a three-yard sack on the Bengals' first play from scrimmage. Sacked Burrow for a six-yard loss later in the opening stanza. Teamed with David Long Jr. to stuff Joe Mixon for a three-yard loss on a rush off right end in the second quarter. Batted down a pass intended for Tyler Boyd in the second quarter.

**2020 (14/13, 1/1 - Indianapolis):** Appeared in 14 games with 13 starts and recorded 33 tackles, 7.5 sacks, nine tackles for loss and 10 quarterback hits. Spent two games on the reserve/COVID-19 list. Started the lone postseason contest and registered four tackles, including 1.5 sacks, two quarterback hits and a forced fumble.

- At Jacksonville (9/13), recorded two sacks of Gardner Minshew on opening day. It was his first multi-sack game since Week 2 of 2019 at Tennessee.
- At Detroit (11/1), tallied two sacks of Matthew Stafford in the victory.
- Against Baltimore (11/8), recorded two tackles including a sack of Lamar Jackson.
- At Tennessee (11/12), collected four tackles, including a 10-yard sack of Ryan Tannehill. It was his third consecutive game with a sack.
- Against Houston (12/20), accumulated four tackles, including 1.5 sacks.
- $\bullet$  At Buffalo (1/9), started and tallied four tackles, 1.5 sacks and a forced fumble.

**2019 (14/14 - Indianapolis):** Started all 14 games he appeared in and tallied 32 tackles, 3.5 sacks, four tackles for loss, four passes defensed and a forced fumble. Was inactive for the final two games of the season.

- At Tennessee (9/15), posted four solo tackles, two sacks of Marcus Mariota and a forced fumble.
- Against Tennessee (12/1), collected a season-best six tackles with a sack and two quarterback hits.

**2018 (12/11, 2/2 - Indianapolis):** Played in 12 games with 11 starts and notched 37 tackles, a career-high and team-leading nine sacks, 13 tackles for loss, two forced fumbles, a fumble recovery, a pass defensed, a blocked extra point and a blocked field goal. Was inactive for four contests. Started two postseason games and had four tackles, a sack and two tackles for loss.

- Against Houston (9/30), posted a season-best nine tackles with two sacks, two more tackles for loss and two quarterback hits.
- Against Tennessee (11/18), collected a seven-yard sack of Marcus Mariota late in the second quarter.
- At Jacksonville (12/2), registered seven tackles, including a career-best three sacks for losses of 18 yards, four quarterback hits and two forced fumbles.
- At Houston (12/9), notched four tackles, including two sacks in the victory.
  Against Dallas (12/16), recorded a sack in the third consecutive game by dropping Dak Prescott for a 10-yard loss late in the fourth quarter. Blocked a 48-yard field goal attempt by Brett Maher early in the first quarter.
- At Kansas City (1/12), posted four tackles, including a five-yard sack of Patrick Mahomes on fourth-and-five in the third quarter.

**2017 (16/3 - Oakland):** Played in all 16 games with three starts and totaled 35 tackles. Set then career-highs with five sacks and seven passes defensed.

 Against N.Y. Jets (9/17), contributed three tackles, a half sack and a pass defensed. Split a sack with Mario Edwards Jr., bringing down Josh McCown for a four-yard loss in the third quarter.

- Against Kansas City (10/19), tallied two tackles and a half sack in the victory. Teamed with Khalil Mack to take down Alex Smith late in the fourth quarter, forcing a punt and getting the ball back to the Raiders' offense to drive down the field for the game-winning score.
- Against Denver (11/26), posted one of the most productive games of his career, tallying three tackles and a career-high two sacks. Brought down Paxton Lynch for a nine-yard loss in the second quarter to force a punt. Dropped Lynch again in the third quarter for an eight-yard loss to force a punt.
- Against N.Y. Giants (12/3), tallied three tackles, a sack and a pass defensed in the victory. Brought down Geno Smith for a three-yard loss in the fourth quarter to force a field goal attempt.
- At Kansas City (12/10), made his first start of the season and tallied two passes defensed.
- At Philadelphia (12/25), posted his fifth sack of the season, dropping Nick Foles for a 16-yard loss in the fourth quarter.
- At L.A. Chargers (12/31), blocked an extra point attempt by Nick Rose in the second quarter.

**2016 (16/7, 1/0 - Oakland):** Saw playing time in all 16 games for the first time in his career and totaled 37 tackles, while adding 2.5 sacks, three passes defensed and the first two fumble recoveries of his career.

- At Tennessee (9/25), teamed with Shilique Calhoun to take down Marcus Mariota for a two-yard sack.
- At Baltimore (10/2), tallied three assisted tackles and registered his first career fumble recovery following a Bruce Irvin sack-fumble of Joe Flacco in the fourth quarter.
- Against Carolina (11/27), tied a then career best with five tackles.
   Blocked a PAT attempt in the third quarter, his fourth career blocked kick.
- Against Buffalo (12/4), racked up two tackles and his first full sack of the season. His sack came during the fourth quarter on the Bills' last-chance drive.
- At Kansas City (12/8), notched two tackles and one fumble recovery in his fourth start of the year. Pounced on a loose ball after Khalil Mack's stripsack of Alex Smith.
- At San Diego (12/18), notched his second sack in three games by taking Philip Rivers down for an eight-yard loss.
- At Houston (1/7), played in his first career postseason contest, recording three tackles and a pass defensed.

**2015** (14/8 - Oakland): Played in 14 games with eight starts, including starting the final seven games of the season. Totaled 29 tackles with three sacks and four passes defensed. Led the NFL with three blocked kicks on special teams, posting the most blocks in a season by a single player since 2011.

- At Cleveland (9/27), batted down a pass at the line of scrimmage on Cleveland's final drive of the game for his first career pass defensed.
- At Chicago (10/4), blocked a first quarter PAT attempt on special teams.
   Also posted three tackles.
- Against N.Y. Jets (11/1), posted a then career-high five tackles and recorded his first career sack.
- At Detroit (11/22), started at defensive end and notched his second sack of the season.
- At Tennessee (11/29), tipped a Marcus Mariota pass on the game's first play from scrimmage. Blocked his second PAT attempt of the season in the first quarter.
- Against Green Bay (12/20), credited with three tackles. Blocked his third kick of the season, deflecting a 49-yard field goal attempt by Mason Crosby in the fourth quarter.
- Against San Diego (12/24), recorded his first career safety with a sack of Philip Rivers. Also credited with three tackles and a pass defensed.

**2014** (10/0 - Oakland): Saw action in 10 games as a rookie and notched 13 tackles, three tackles for loss and two special teams stops. Spent first six games on the practice squad before being signed to the active roster on Oct. 25.

- At Cleveland (10/26), made his NFL debut, seeing significant action on defense and notched two tackles.
- At Seattle (11/2), came free up the middle on a third-quarter punt, blocking a Jon Ryan effort that was recovered in the end zone by Brice Butler for a Raiders touchdown. Added a tackle on kickoff coverage.
- Against Denver (11/9), recorded a personal-best two solo tackles.

- Played in 26 games with 23 starts for Mississippi State and finished his two-year Bulldogs career with 73 total tackles, 16 tackles for loss, six sacks and three forced fumbles. Spent his first two collegiate seasons at East Mississippi Community College where he was an NJCAA All-American and national champion.
- As a senior (2013), started all 13 games for the Bulldogs. Finished second on the team with 6.5 tackles for loss. Collected 31 tackles, two sacks and eight quarterback hurries.
- As a junior (2012), signed with Mississippi State and played in all 13 games with 10 starts. Tallied 42 tackles, 9.5 tackles for loss, four sacks, two forced fumbles and an interception. Came on strong in the final four games of the season, totaling four tackles for loss, two sacks, two forced fumbles, three quarterback hurries, one interception and a pass breakup.
- Attended East Mississippi Community College during his first two collegiate seasons (2010-2011) and collected 141 total tackles, 16.5 sacks and 24 tackles for loss.
- As a sophomore (2011), helped lead Lions to 12-0 record, state championship and NJCAA national title. Named 2011 NJCAA Football All-America first team after posting 81 tackles with 13 tackles for loss, 11 sacks and 41 quarterback hurries. Also credited with four pass breakups and a pair of forced fumbles.

### PERSONAL:

- Attended Albemarle (N.C.) High School, where he was a standout twoway player at defensive end and tight end.
- As a senior, led Albemarle to a 12-2 record and totaled 142 tackles, nine sacks, five forced fumbles and four fumble recoveries.
- Named the All-SNAP Defensive Player of the Year, as well as the Rocky River Conference Defensive Player of the Year. Played in the NCAA East-West All-Star game.
- Born Denico Autry on July 15, 1990 in Albemarle, N.C.

DENICO AUTRY'S	GAME-BY-GAME
2014 Oakland Raiders	2018 Indianapolis Colts
Date Opp W/L P/S Tot Solo Asst Sk - Yds QBP TFL Int - Yds -TD PD FF FR - Yds SpT Sept 7 @ NYJ L PS	Date         Opp         W/L         P/S         Tot Solo Asst         Sk - Yds         QBP         TFL         Int- Yds -TD         PD         FF         FR- Yds         SpT           Sept 9         Cin         L         S         1         1         0
Sept 14 Hou L PS Sept 21 @ NE L PS	Sept 16 @ Was W IA Sept 23 @ Phi L IA
Sept 28 Mia L PS Oct 12 SD L PS	Sept 30 Hou L S 9 7 2 2.0 5.0 2 4 0 0 0 0 0 0 0
Oct 19 Ari L PS	Oct 14 @ NYJ L IA
Oct 26 @ Cle L p 2 1 1 0.0 0.0 0 0 0 0 0 0 0 0 0 NA Nov 2 @ Sea L p 0 0 0 0.0 0.0 0 0 0 0 0 0 0 0 NA	Oct 21 Buf W IA Oct 28 @ Oak W S 2 1 1 0.0 0.0 0 0 0 0 0 0 0 0 0 0
Nov 9 Den L p 2 2 0 0.0 0.0 1 0 0 0 0 0 0 0 0 NA Nov 16 @ SD L p 2 1 1 0.0 0.0 0 1 0 0 0 0 0 0 NA	Nov11 Jax W S 2 2 0 0.0 0.0 0 0 0 0 0 0 0 0 0 0 0 0 Nov18 Ten W S 2 2 0 1.0 7.0 1 1 0 0 0 0 0 0 0 0
Nov 20 KC W p 2 1 1 0.0 0.0 0 0 0 0 0 0 0 0 0 NA Nov 30 @ StL L p 1 1 0 0.0 0.0 0 1 0 0 0 0 0 0 NA	Nov 25 Mia W S 3 2 1 0.0 0.0 1 0 0 0 0 0 1 0 0
Dec7 SF W p 0 0 0.00.0 0 0 0 0 0 0 0 0 NA	Dec 2
Dec 14 @ KC L p 1 0 1 0.0 0.0 0 0 0 0 0 0 0 0 0 NA Dec 21 Buf W p 1 1 0 0.0 0.0 0 0 0 0 0 0 0 0 NA	Dec 16 Dal W S 1 1 0 1.0 10.0 1 0 0 0 0 0 0 0 0 0 0 Dec 23 NYG W S 2 1 1 0.0 0.0 0 1 0 0 0 0 0 0 0 0
Dec 28 @ Den L p 2 1 1 0.0 0.0 0 1 0 0 0 0 0 0 0 NA Totals 3-13 10/0 13 8 5 0.0 0.0 1 3 0 0 0 0 0 0 2	Dec 30 @ Ten W S 1 1 0 0.0 0.0 0 0 0 0 0 1 0 0 0 0 0 0 0
2015 Oakland Raiders	Playoffs
Date Opp W/L P/S Tot Solo Asst Sk - Yds QBP TFL Int - Yds -TD PD FF FR - Yds SpT	Jan 12 @ KC L S 4 2 2 1.0 5.0 3 2 0 0 0 0 0 0 0 0 0 0 0 0 0 0 0 0 0
Sept 13         Cin         L         p         1         0         1         0.0         0.0         <	Totals 1-1 2/2 4 2 2 1.0 5.0 3 2 0 0 0 0 0 0 0 0
Sept 27         @ Cle         W         p         1         1         0         0.0         0.0         1         1         0	2019 Indianapolis Colts Date Opp W/L P/S Tot Solo Asst Sk - Yds QBP TFL Int-Yds -TD PD FF FR- Yds SpT
Oct 11 Den L IA Oct 25 @ SD W IA	Sept 8 @ LAC L S 4 2 2 0.5 3.0 1 0 0 0 0 0 0 0 0 0
Nov1 NYJ W p 5 3 2 1.0 3.0 2 2 0 0 0 0 0 0 0	Sept 22 Atl W S 2 1 1 0.0 0.0 0 0 0 0 0 0 0 0 0 0
Nov 8 @ Pit L S 0 0 0 0.0 0.0 0 0 0 0 0 0 0 0 0 0 0 0	Sept 29 Oak L S
Nov 22 @ Det L S 3 3 0 1.0 8.0 1 1 0 0 0 0 0 0 0 0 Nov 29 @ Ten W S 0 0 0 0.0 0.0 0 0 0 0 0 1 0 0 0 0	Oct 20 Hou W S 1 0 1 0.0 0.0 1 0 0 0 0 1 0 0 0 0 Oct 27 Den W S 3 3 0 0.0 0.0 1 0 0 0 0 0 0 0 0 0
Dec 6 KC L S 2 0 2 0.0 0.0 0 0 0 0 0 0 0 0 0	Nov 3 @ Pit L S 0 0 0 0.0 0.0 0 0 0 0 0 0 0 0 0 0
Dec 20 GB L S 3 1 2 0.0 0.0 0 0 0 0 0 0 0 0 0	Nov 10 Mia L S 1 0 1 0.0 0.0 1 0 0 0 2 0 0 0 0 Nov 17 Jax W S 0 0 0 0.0 0.0 1 0 0 0 0 0 0 0 0 0 0
Dec 24 SD W S 3 2 1 1.0 6.0 1 1 0 0 0 1 0 0 0 0 Jan 3 @ KC L S 1 1 0 0.0 0.0 0 0 0 0 0 0 0 0 0 0 0	Nov 21 @ Hou L S 3 1 2 0.0 0.0 0 1 0 0 0 0 0 0 0 0 Dec1 Ten L S 6 4 2 1.0 5.5 2 0 0 0 0 0 0 0 0 0
Totals 7-9 14/8 29 19 10 3.0 17.0 7 6 0 0 0 4 0 0 0	Dec 8 @ TB L S 4 2 2 0.0 0.0 0 0 0 0 0 0 0 0 0 0 0 Dec 16 @ NO L S 1 1 0 0.0 0.0 0 1 0 0 0 0 0 0 0 0
2016 Oakland Raiders Date Opp W/L P/S Tot Solo Asst Sk - Yds QBP TFL Int- Yds -TD PD FF FR- Yds SoT	Dec 22 Car W IA
Sept 11 @ NO W p 4 2 2 0.0 0.0 0 0 0 0 0 0 0 0 0	Dec 29 @ Jax L IA  Totals 7-9 14/14 32 20 12 3.5 28.5 11 4 0 0 0 4 1 0 0 0
Sept 18         Atl         L         p         1         0         1         0.0         0.0         <	2020 Indianapolis Colts
Oct 2 @ Bal W p 3 0 3 0.0 0.0 0 0 0 0 0 0 1 0 0 Oct 9 SD W p 0 0 0 0.0 0.0 0 0 0 0 0 0 0 0 0 0	Date         Opp         W/L         P/S         Tot Solo Asst         Sk         - Yds         QBP         TFL         Int- Yds -TD         PD         FF         FR- Yds         SpT           Sept 13         @ Jax         L         S         2         2         0         9.0         2         2         0 </th
Oct 16 KC L p 4 4 0 0.0 0.0 0 0 0 0 0 0 0 0 0 0 0 0 0	Sept 20 Min W S 1 1 0 0.0 0.0 0 0 0 0 0 0 0 0 0
Oct 30 @ TB W S 3 3 0 0.0 0.0 0 0 0 0 0 0 0 0 0	Sept 27         NYJ         W         S         5         4         1         0.0         0.0         1         0         <
Nov 6 Den W S 4 3 1 0.0 0.0 1 0 0 0 0 1 0 0 0 0 0 Nov 21 Hou W p 2 0 2 0.0 0.0 0 2 0 0 0 1 0 0 0 0	Oct 11 @ Cle L S 7 3 4 0.0 0.0 0 1 0 0 0 0 0 0 0 0 O O O O O O O O O
Nov 27 Car W p 5 2 3 0.0 0.0 0 0 0 0 0 0 0 0 0 0 0 0 0 0 0	Nov 1 @ Det W S 2 2 0 2.0 14.0 2 2 0 0 0 0 0 0 0 0 Nov 8 Bal L S 2 1 1 1.0 1.0 1 1 0 0 0 0 0 0 0 0
Dec 8 @ KC L S 2 1 1 0.0 0.0 0 0 0 0 0 0 1 0 0	Nov 12 @ Ten W S 4 2 2 1.0 10.0 1 1 0 0 0 0 0 0 0 0
Dec 24 Ind W S 0 0 0 0.0 0.0 0 0 0 0 0 0 0 0 0	Nov 22 GB W R/C Nov 29 Ten L R/C
Jan 1 @ Den L S 4 3 1 0.0 0.0 0 2 0 0 0 0 0 0 0 0 0 Totals 12-4 16/7 37 22 15 2.5 9.0 4 6 0 0 0 3 0 2 0 0	Dec 6 @ Hou W S 1 1 0 0.0 0.0 0 1 0 0 0 0 0 0 0 0 Dec 13 @ LV W S 0 0 0 0.0 0.0 0 0 0 0 0 0 0 0 0 0 0
Playoffs	
	Dec 20 Hou W S 4 3 1 1.5 9.5 2 1 0 0 0 0 0 0 0 0 0 0 0 0 0 0 0 0 0 0
Jan 7 @ Hou L p 3 2 1 0.0 0.0 0 2 0 0 0 1 0 0 0 Totals 0-1 1/0 3 2 1 0.0 0.0 0 2 0 0 0 1 0 0 0 0	Dec 27 @ Pit L S 3 1 2 0.0 0.0 0 0 0 0 0 0 0 0 0 0 0 0 0 0 0
Jan 7 @ Hou L p 3 2 1 0.0 0.0 0 2 0 0 0 1 0 0 0 0 Totals 0-1 1/0 3 2 1 0.0 0.0 0 2 0 0 0 1 0 0 0 0 0 0 0 0 0 0 0 0 0	Dec 27         ® Pit         L         S         3         1         2         0.0         0.0         0
Jan 7	Dec 27         @ Pit         L         S         3         1         2         0.0         0.0         0
Jan 7	Dec 27         @ Pit         L         S         3         1         2         0.0         0.0         0
Jan 7	Dec 27
Jan 7	Dec 27
Jan 7	Dec 27   @ Pit
Jan 7	Dec 27   @ Pit
Jan 7	Dec 27
Jan 7	Dec 27   @ Pit
Jan 7	Dec 27   @ Pit
Jan 7	Dec 27   @ Pit

									DE	NI	C		A	JΤ	R	Y	S	G	A	ME-	BY	-G	AN	ΛE	C	Ol	NT	•										
Dec 19	@ Pit	L	р	2	1	1	1.0	1.0	1	1	0	0	0	0	0	0	0	0	ī	2023 Ter	nessee	Titans	6															
Dec 23	SF	W	p p	3	2	1	1.0	7.0	3	1	0	0	0	0	0	0	0	0	1	Date	Opp	W/L	P/S	Tot S	Solo A	Asst	Sk	- Yds	QBP	TFL	Int-	Yds -	TD I	PD F	FF F	R - Yo	ds S	pΤ
Jan 2	Mia	W	p	3	3	0	1.0	6.0	1	1	0	0	0	0	0	0	0	0	1	Sept 10	@ NO	L	S	5	4	1	1.5	10.5	6	1	0	0	0	0	0	0	0	0
Jan 9	@ Hou	ı W	р	3	3	0	0.0	0.0	2	0	0	0	0	1	0	0	0	0	1	Sept 17	LAC	W	S	3	3	0	1.0	7.0	2	1	0	0	0	0	0	0	0	0
Totals		12-5	17/11	32	25	7	9.0	60.5	44	10	0	0	0	6	0	0	0	0	1	Sept 24	@ Cle	L	p	2	2	0	1.0	16.0	3	1	0	0	0	0	1	0	0	0
Playoff	s																		1	Oct 1	Cin																	
Jan 22	Cin	L	S	3	1	2	1.5	7.5	5	1	0	0	0	1	0	0	0	0	1	Oct 8	@ Ind																	
Totals		0-1	1/1	3	1	2	1.5	7.5	5	1	0	0	0	1	0	0	0	0	1	Oct 15	Bal																	
																			1	Oct 29	Atl																	
	ennessee																		1	Nov 2	@ Pit																	
Date	Орр	W/L	P/S	Tot S	Solo /	Asst	Sk		QBP	TFL	Int-	Yds ·	-TD	PD	FF	FR - ۱	/ds {	_	1	Nov 12	@ TB																	
Sept 11		L	р	4	2	2	0.0	0.0	2	0	0	0	0	0	0	0	0	0	1	Nov 19	@ Jax																	
Sept 19		L	р	2	1	1	1.0	4.0	3	1	0	0	0	1	0	0	0	0	1	Nov 26	Car																	
Sept 25		W	р	0	0	0	0.0	0.0	3	0	0	0	0	0	0	0	0	0	1	Dec 3	Ind																	
Oct 2	@ Ind	W	S	2	2	0	2.0	25.0	5	1	0	0	0	0	1	0	0	0	1	Dec 11	@ Mia																	
Oct 9	@ Was		S	4	1	3	1.0	9.0	4	1	0	0	0	0	0	0	0	0	1	Dec 17	Hou																	
Oct 23	Ind	W	S	3	2	1	1.0	4.0	2	1	0	0	0	1	0	0	0	0	1	Dec 24	Sea																	
Oct 30	@ Hou	ı W	р	0	0	0	0.0	0.0	4	0	0	0	0	0	0	0	0	0	1	Dec 31	@Hou																	
Nov 6	@ KC	L	S	3	3	0	2.0	11.0	4	2	0	0	0	0	0	0	0	0	1	Jan 6/7	Jax															_	_	
Nov 13	Den	W	S	2	1	1	0.0	0.0	7	0	0	0	0	0	0	0	0	0	1	Totals		1-2	3/2	10	9	1	3.5	33.5	11	3	0	0	0	0	1	0	0	0
Nov 17	@ GB	W	S	0	0	0	0.0	0.0	1	0	0	0	0	0	0	0	0	0	1																			
Nov 27	Cin	L	IA																1																			
Dec 4	@ Phi	L	IA																1																			
Dec 11	Jax	L	IA																1																			
Dec 18	@ LAC	i L	IA	7	-	0	4.0	0.0	7	0	^	۸	^	0	,	^	^		1																			
Dec 24	Hou	L	S	1	5	2	1.0	3.0	1	2	0	0	0	2	1	0	0	0	1																			
Dec 29	Dal	L	IA	0	٥	0	0.0	0.0	0	0	٥	0	٥	٥	۸	٥	٨	0	1																			
Jan 7	@ Jax		S 42/0	0	0	40	0.0	0.0	3	0	0	0	0	0	0	0	0	0	1																			
Totals		7-10	12/8	27	17	10	8.0	56.0	45	8	0	U	U	4	2	0	U	0	ı																			

					DEN	IICO	AU	TRY'	S NI	L S	IATI	STIC	S						
REGUI	LAR SEASON			TAC	KLES						INT	ERCE	PTIOI	NS		FUN	/BLES	3	
Year	Team	GP	GS	Tot	Solo	Asst	Sk	Yds	QBP	TFL	No	Yds	Lg	TD	PD	FF	FR	Yds	SpT
2014	Oakland	10	0	13	8	5	0.0	0.0	1	3	0	0	Ō	0	0	0	0	0	2
2015	Oakland	14	8	29	19	10	3.0	17.0	7	6	0	0	0	0	4	0	0	0	0
2016	Oakland	16	7	37	22	15	2.5	9.0	4	6	0	0	0	0	3	0	2	0	0
2017	Oakland	16	3	35	25	10	5.0	43.5	9	9	0	0	0	0	7	0	0	0	0
2018	Indianapolis	12	11	37	28	9	9.0	58.0	11	13	0	0	0	0	1	2	1	0	0
2019	Indianapolis	14	14	32	20	12	3.5	28.5	11	4	0	0	0	0	4	1	0	0	0
2020	Indianapolis	14	13	33	20	13	7.5	43.5	10	9	0	0	0	0	0	0	0	0	0
2021	Tennessee	17	11	32	25	7	9.0	60.5	44	10	0	0	0	0	6	0	0	0	0
2022	Tennessee	12	8	27	17	10	8.0	56.0	45	8	0	0	0	0	4	2	0	0	0
2023	Tennessee	3	2	10	9	1	3.5	33.5	11	3	0	0	0	0	0	11	0	0	0_
NFL To	otals	128	77	285	193	92	51.0	349.5	153	71	0	0	0	0	29	6	3	0	2
PLAYO	OFFS			TAC	KLES						INT	ERCE	PTIOI	NS		FUM	/BLES	3	
Year	Team	GP	GS	_	Solo	Asst	Sk	Yds	QBP	TFL	No	Yds	Lq	TD	PD	FF	FR		SpT
2016	Oakland	1	0	3	2	1	0.0	0.0	0	2	0	0	0	0	1	0	0	0	0
2018	Indianapolis	2	2	4	2	2	1.0	5.0	3	2	0	0	0	0	0	0	0	0	0
2020	Indianapolis	1	1	4	2	2	1.5	20.5	2	1	0	0	0	0	0	1	0	0	0
2021	Tennessee	1	1	3	1	2	1.5	7.5	5	1	0	0	0	0	1	0	0	0	0_
NFL To	otals	5	4	14	7	7	4.0	33.0	10	6	0	0	0	0	2	1	0	0	0

### Single-Game Highs

Tackles - 9 vs. Houston (9/30/18)

Sacks - 3 at Jacksonville (12/2/18)

Quarterback Pressures - 7 (Three times, last vs. Houston 12/24/22)

Forced Fumbles - 2 at Jacksonville (12/2/18)

Fumble Recovery - 1 (Three times, last vs. Miami, 11/25/18)

Pass Defensed - 2 (Four times, last vs. Houston, 12/24/22)

Tackles for Loss - 4 vs. Houston (9/30/18)

### **Additional Career Statistics**

Safety - 1 vs. San Diego (12/24/15)

Blocked PAT - 2 (2015), 1 (2016), 1 (2017), 1 (2018), 1 (2022)

Blocked Field Goal - 1 (2015), 1 (2018), 1 (2021)

Blocked Punt - 1 (2014)

### Playoff Single-Game Highs

Tackles - 4 (Two times, last at Buffalo, 1/9/21)

Sacks - 1.5 (Twice, last vs. Cincinnati 1/22/22)

Quarterback Pressures - 5 vs. Cincinnati (1/22/22)

Forced Fumbles - 1 at Buffalo (1/9/21)

Passes Defensed - 1 (Twice, last vs. Cincinnati 1/22/22)

Tackles for Loss - 2 (Twice, last at Kansas City, 1/12/19)



# 23 TRE AVERY

CORNERBACK • 5'11" • 181 LBS • COLLEGE: RUTGERS

ACQUIRED: FREE AGENT - 2022 • NFL EXPERIENCE (NFL/TITANS): 2/2

**HOMETOWN: BALTIMORE, MD.** 

GAMES PLAYED/GAMES STARTED: 16/3 (PLAYOFFS: 0/0)

PRO: The Titans signed Tre Avery as an undrafted free agent following the 2022 NFL Draft to add speed and depth to the cornerback room. He won a job in his first training camp and went on to appear in 14 games with three starts as a rookie. Prior to arriving in the NFL, the 5-foot-11-inch, 181-pounder appeared in 35 games with 22 starts over four seasons at Rutgers (2018-21) and totaled 92 career tackles, 4.5 tackles for loss, one sack, four interceptions, 17 passes defensed and one forced fumble. The Baltimore, Md., native also registered eight kick returns for 169 yards over his career.

### **CAREER HIGHLIGHTS:**

• In 2022, Avery led the team with nine passes defensed as an undrafted rookie. His total ranked sixth in the NFL among all rookies. He was the first Titans rookie to lead the team in passes defensed since Adoree' Jackson in 2017.

### **TITANS TIDBITS:**

- On Aug. 30, 2022, Avery welcomed a new son, Riley, into the world. The
  following day, he received a call from Titans head coach Mike Vrabel and
  then-general manager Jon Robinson that he had made the Titans roster as
  as an undrafted rookie.
- Avery initially committed to play football at Ohio State as part of the 2016 signing class, after being recruited by then-defensive coordinator Chris Ash, who departed a few months later to become the head coach at Rutgers. Despite leaving Ohio State prior to his freshman season and instead enrolling at Toledo, Avery maintained a relationship with Ash. Eventually, he joined Ash at Rutgers and went on to play in 35 career games for the Scarlet Knights.

### **CAREER TRANSACTIONS:**

• The Baltimore, Md., native was signed by the Titans as a rookie free agent on May 13, 2022.

### **SEASON RECAPS:**

### 2023 (2/0):

- At New Orleans (9/10), was inactive.
- Against L.A. Chargers (9/17), saw significant action as a reserve as the nickelback. Finished second on the squad with a career-best eight tackles to go along with a stop for loss and a pass defensed. Stuffed Mike Williams for a one-yard loss on a short pass in the opening stanza. Forced the Chargers to settle for a field goal attempt by breaking up a pass intended for Quentin Johnston in the end zone on third-and-seven in the second quarter.
- At Cleveland (9/24), played as a reserve at cornerback and on special teams.

**2022** (14/3): Played in 14 games with three starts during his rookie campaign and led the team with nine passes defensed. Registered 23 tackles, including a stop for loss. Posted six special teams tackles and a fumble recovery on coverage units. Was inactive for two contests and did not play in another game. Led or tied for the the team lead in passes defensed three times in 2022 (at GB, at PHI, vs. DAL). Led the team in special teams tackles twice in 2022 (vs. NYG, vs. DEN).

- Against N.Y. Giants (9/11), made his NFL debut as a reserve on special teams and led the team with three special teams tackles.
- At Buffalo (9/19), made his first career start at cornerback and collected three tackles. Pounced on a fumble after a muffed punt by Amani Hooker early in the fourth quarter.
- Against Denver (11/13), played as a reserve at cornerback. Led the team

with two special teams tackles on coverage units.

- At Green Bay (11/17), saw action as a reserve at cornerback and registered a tackle for loss and a team-best two passes defensed. Broke up a pass intended for Allen Lazard along the sideline in the fourth quarter. Stuffed Aaron Jones for a one-yard loss on a short pass in the final quarter. Defended a pass intended for Sammy Watkins in the fourth stanza.
- Against Cincinnati (11/27), played as a reserve at cornerback and collected two tackles with a team-best two passes defensed. Halted a Bengals' drive by breaking up a third-and-13 pass intended for Trenton Irwin in the opening quarter. Defended a pass intended for Irwin in the second stanza.
- At Philadelphia (12/4), saw significant action as a reserve at cornerback and tied for the team lead with seven tackles to go along with a team-best two passes defensed. Ended an Eagles' drive by breaking up a deep pass intended for DeVonta Smith in the third quarter. Broke up a third-and-10 pass intended for Zach Pascal in the final stanza.
- Against Houston (12/24), started at cornerback and notched two tackles and a pass defensed. Deflected a Davis Mills pass that was then intercepted by Jack Gibbens in the third quarter.
- Against Dallas (12/29), started at cornerback and tied a career-high with seven tackles and two passes defensed. Broke up a pass intended for Michael Gallup late in the second quarter. Ended a Cowboys' drive by defending a third-and-10 pass intended for Michael Gallup in the fourth quarter.

### **COLLEGE:**

- Appeared in 35 games with 22 starts over four seasons at Rutgers (2018-21). Totaled 92 career tackles, 4.5 tackles for loss, one sack, four interceptions, 17 passes defensed and one forced fumble. Added eight kick returns for 169 yards. Transferred to Rutgers in 2017 from Toledo where he did not appear in a game. Transferred to Toledo from Ohio State in 2016 prior to the season.
- As a senior (2021), saw action in 12 games with nine starts and tallied a career-high-tying 37 tackles. Added 1.5 tackles for loss, one interception and six passes defensed.
- As a junior (2020), started all nine games and recorded career-bests with 37 tackles, two tackles for loss and a team-high-tying eight passes defensed. Also tallied one interception. Named third-team All-Big Ten by the league's coaches and media.
- As a sophomore (2019), played in all 12 games and made four starts.
   Posted 17 tackles, one tackle for loss, one sack, a career-best two interceptions, three passes defensed and one forced fumble. Added eight kick returns for 169 yards (21.1-yard avg.) including a long return of 28 yards.
- As a redshirt freshman (2018), appeared in two games and notched one tackle in his first season at Rutgers.
- Transferred to Rutgers in 2017 from Toledo where he did not appear in a
- Transferred to Toledo from Ohio State in 2016 prior to the season.
- Graduated from Rutgers in May 2021 with a degree in labor studies and employment relations.

### PERSONAL:

- Attended Franklin (Md.) High School where he was named first team all-state and all-metro as a senior after collecting 91 tackles, seven passes defensed and four interceptions.
- Transferred to Franklin from St. Frances Academy (Md.) where he earned honorable mention all-state and all-conference accolades as a junior.

- Son of Talita Avery.
- Follow Avery on Instagram at @t.avery21 and on Twitter at @t21avery.
  Born Feb. 26, 1997 in Baltimore, Md.

2022 Ter	nessee '	Titans	<b>i</b>																2023 Ter	nessee 1	Titans																
Date	Орр	W/L	P/S	Tot S	olo A	sst	Sk -	Yds	QBP	TFL	Int-	Yds -	TD	PD	FF I	FR - Y	ds S	βpT	Date	Орр		P/S	Tot S	iolo A	sst	Sk	- Yds	QBP	TFL	Int-	Yds	-TD	PD	FF I	-R - Y	ds S	3p7
Sept 11	NYG	L	р	0	0	0	0.0	0.0	0	0	0	0	0	0	0	0	0	3	Sept 10	@ NO	Ĺ	IA															
Sept 19	@ Buf	L	S	3	3	0	0.0	0.0	0	0	0	0	0	0	0	0	0	0	Sept 17	LAC	W	D	8	7	1	0.0	0.0	0	1	0	0	0	1	0	0	0	(
Sept 25	LV	W	р	0	0	0	0.0	0.0	0	0	0	0	0	0	0	0	0	0	Sept 24	@ Cle	L	D	0	0	0	0.0	0.0	0	0	0	0	0	0	0	0	0	(
Oct 2	@ Ind	W	p p	0	0	0	0.0	0.0	0	0	0	0	0	0	0	0	0	0	Oct 1	Cin		г															
Oct 9	@ Was	W	DNP																Oct 8	@ Ind																	
Oct 23	Ind	W	р	0	0	0	0.0	0.0	0	0	0	0	0	0	0	0	0	0	Oct 15	Bal																	
Oct 30	@ Hou	W	p	0	0	0	0.0	0.0	0	0	0	0	0	0	0	0	0	0	Oct 29	Atl																	
Nov 6	@ KC	L	p	0	0	0	0.0	0.0	0	0	0	0	0	0	0	0	0	1	Nov 2	@ Pit																	
Nov 13	Den	W	p	0	0	0	0.0	0.0	0	0	0	0	0	0	0	0	0	2	Nov 12	@ TB																	
Nov 17	@ GB	W	p	1	1	0	0.0	0.0	0	1	0	0	0	2	0	0	0	0	Nov 19	@ Jax																	
Nov 27	Cin	L	p	2	1	1	0.0	0.0	0	0	0	0	0	2	0	0	0	0	Nov 26	Car																	
Dec 4	@ Phi	L	р	7	6	1	0.0	0.0	0	0	0	0	0	2	0	0	0	0	Dec 3	Ind																	
Dec 11	Jax	L	IÀ																Dec 11	@ Mia																	
Dec 18	@ LAC	L	IA																Dec 17	Hou																	
Dec 24	Hou	L	S	2	2	0	0.0	0.0	0	0	0	0	0	1	0	0	0	0	Dec 24	Sea																	
Dec 29	Dal	L	S	7	6	1	0.0	0.0	0	0	0	0	0	2	0	0	0	0	Dec 31	@Hou																	
Jan 7	@ Jax	L	р	1	1	0	0.0	0.0	0	0	0	0	0	0	0	0	0	0	Jan 6/7	Jax																	
Totals		7-10	14/3	23	20	3	0.0	0.0	0	1	0	0	0	9	0	0	0	6	Totals		1-2	2/0	8	7	1	0.0	0.0	0	1	0	0	0	1	0	0	0	(

					TF	RE A	<b>VER</b>	Y'S	NFL	STA	TIST	ics							
REGU	LAR SEASON			TAC	KLES						INT	ERCE	PTIO	NS		FUN	/IBLE	S	
Year	Team	GP	GS	Tot	Solo	Asst	Sk	Yds	QBP	TFL	No	Yds	Lg	TD	PD	FF	FR	Yds	SpT
2022	Tennessee	14	3	23	20	3	0.0	0.0	0	1	0	0	0	0	9	0	0	0	6
2023	Tennessee	2	0	8	7	1	0.0	0.0	0	1	0	0	0	0	1	0	0	0	0
NFL T	otals	16	3	31	27	4	0.0	0.0	0	2	0	0	0	0	10	0	0	0	6

### **Single-Game Highs**

Tackles - 8 vs. L.A. Chargers (9/17/23)


Tackle For Loss - 1 (Twice, last vs. L.A. Chargers 9/17/23)

Passes Defensed - 2 (Four times, last vs. Dallas 12/29/22)

Special Teams Tackles - 3 vs. N.Y. Giants (9/11/22)

### **Additional Career Statistics**

Special Teams Fumble Recovery - 1 at Buffalo (9/19/22)



# 55 AARON BREWER

GUARD/CENTER • 6'1" • 295 LBS • COLLEGE: TEXAS STATE

ACQUIRED: FREE AGENT - 2020 • NFL EXPERIENCE (NFL/TITANS): 4/4

**HOMETOWN: DALLAS, TEXAS** 

GAMES PLAYED/GAMES STARTED: 44/26 (PLAYOFFS: 1/0)



Captain: 2023

PRO: The Titans signed Aaron Brewer as a rookie free agent following the 2020 NFL Draft. The 6-foot-1-inch, 295-pounder earned a roster spot as a rookie, providing depth at guard and center, and appeared in 41 games with 23 total starts at left guard, right guard and center in his first three seasons. The Dallas, Texas, native appeared in 48 games with 47 consecutive starts over four seasons (2016-19) at Texas State, where he registered starts at all five offensive line positions.

### **CAREER HIGHLIGHTS:**

- In 2022, Brewer started every game for the first time in his career—15 starts at left guard and two starts at center.
- In 2021, Brewer started a then-career-best five games, including logging his first three career starts at right guard.

### **TITANS TIDBITS:**

- As an extremely versatile athlete, Brewer has even taught himself to do backflips.
- In college, he registered at least one start at all five positions along the offensive line.

### **CAREER TRANSACTIONS:**

• The Dallas, Texas, native was signed by the Titans as a rookie free agent on May 7, 2020.

### **SEASON RECAPS:**

2023 (3/3): Selected as a captain by his teammates.

- At New Orleans (9/10), started at center.
- Against L.A. Chargers (9/17), started at center and was a part of an offensive front that blocked for a unit that amassed 341 total yards, including 141 yards on the ground.
- At Cleveland (9/24), started at center.

**2022 (17/17):** Started all 17 games for the first time in his career. Logged 15 starts at left guard and two starts at center. Helped open holes for Derrick Henry to finish second in the NFL with 1,538 rushing yards.

- Against N.Y. Giants (9/11), started at left guard and was a part of an offensive line that allowed just one sack for zero yards on 33 pass attempts.
- Against Las Vegas (9/25), started at left guard and was a member of an offensive front that allowed just one sack on 27 pass attempts.
- At Indianapolis (10/2), started at left guard and helped open holes for Derrick Henry to amass 114 rushing yards on 22 carries with a touchdown.
- At Washington (10/9), started at left guard and helped create running lanes for Derrick Henry to post 102 yards on the ground with two rushing scores.
- Against Indianapolis (10/23), started at left guard and blocked for Derrick Henry to collect 128 yards on the ground.
- At Houston (10/30), started at left guard and helped open holes for Titans' ball carriers to gain 314 rushing yards, the second-highest total in franchise history, including a 219-yard, two-touchdown performance by Derrick Henry.
- At Kansas City (11/6), started at left guard and blocked for Derrick Henry to amass 115 rushing yards on 17 carries with two rushing touchdowns.
- At Green Bay (11/17), made his first career start at center and blocked for an offense that amassed 408 total vards with four touchdowns.
- Against Jacksonville (12/11), started at left guard and helped Derrick Henry rush for 121 yards on 17 carries with a touchdown.
- At L.A. Chargers (12/18), started at left guard and opened holes for Derrick Henry to amass 104 rushing yards on 21 carries with a touchdown.

- Against Houston (12/24), started at left guard and blocked for Derrick Henry to rush for 126 yards on 23 carries with a touchdown.
- At Jacksonville (1/7), started at left guard and helped open holes for Derrick Henry to amass 109 rushing yards.

**2021** (12/5, 1/0): Appeared in 12 games with five starts at guard. Placed on injured reserve on Oct. 8 and missed four games before being activated from injured reserve designated to return on Nov. 6. Dressed but did not play in one contest. Saw action as a reserve in the postseason contest.

- At Seattle (9/19), entered the game at left guard after Rodger Saffold III left the game in the third quarter with an injury. Helped open holes for Derrick Henry to rush for 182 yards.
- At N.Y. Jets (10/3), played as a reserve at both center and left guard after starters left the contest with injuries.
- At L.A. Rams (11/7), returned to the lineup as a starter at right guard.
- Against New Orleans (11/14), played as a reserve as an extra tight end.
- At New England (11/28), started at right guard and opened holes for Titans ball carriers to amass 270 yards on the ground, including two 100-yard rushers.
- Against Jacksonville (12/12), saw action as a reserve at left guard after Rodger Saffold III left the game with an injury.
- At Pittsburgh (12/19), started at left guard and helped block for Titans' ball carriers to amass 201 rushing yards.
- Against San Francisco (12/23), started at left guard. Helped the Titans convert a season-high nine third downs on 16 attempts in the game, while scoring on four of its five possessions in the second half.
- Against Miami (1/2), saw significant action as a reserve at tight end after MyCole Pruitt left the game in the second quarter with an injury.
- At Houston (1/9), played as a reserve as an extra tight end.
- Against Cincinnati (1/22), made his postseason debut and saw limited action as a reserve as an extra tight end and on special teams.

**2020 (12/1, 0/0):** Played in 12 games with one start at left guard during his rookie campaign. Was inactive for one contest and dressed but did not play in three games. Missed the postseason contest while on the reserve/ COVID-19 list. Made his NFL debut at Denver (9/14/20). Started his first career NFL contest at Baltimore (11/22/20).

- At Denver (9/14), saw action as a reserve in his first NFL contest.
- Against Buffalo (10/13), saw limited action as a reserve tight end in the jumbo package.
- Against Indianapolis (11/12), played as a reserve at center late in the game and as an extra tight end.
- At Baltimore (11/22), made his first career NFL start at left guard and helped open holes for Titans' ball carriers to gain 173 yards on the ground.
- At Jacksonville (12/13), played as a reserve at left guard in the second half.
- At Green Bay (12/27), saw limited action at left guard late in the fourth quarter.
- At Houston (1/3), entered the game as a reserve at left guard in the third quarter after Rodger Saffold III left with an injury. Blocked for Derrick Henry to gain a franchise-record 250 rushing yards in the Titans' division-clinching victory and in the process become the eighth player in NFL history to eclipse 2,000 rushing yards in a season.
- Against Baltimore (1/10), missed the game while on reserve/COVID-19.

### **COLLEGE:**

• In four seasons at Texas State (2016-19), appeared in 48 games with 47 consecutive starts along the offensive line. Brewer recorded starts at center, left guard, right guard, left tackle and right tackle.

- As a senior (2019), started all 12 games at right tackle. Earned All-Sun Belt second team recognition.
- As a junior (2018), started 12 games with six starts at center and six starts at left tackle. Named to the All-Sun Belt first team Offense by Pro Football Focus and earned honorable mention All-Sun Belt recognition by the league's coaches and media.
- As a sophomore (2017), started all 12 games on the offensive line. Made five starts at center, five starts at right guard and two starts at left tackle.
   Earned All-Sun Belt second team honors by Phil Steele and All-Sun Belt third team recognition by the league's coaches and media.
- At Arkansas State (11/18), caught one pass for seven yards.
- As a freshman (2016), played in 12 games and made 11 starts on the offensive line. Started seven games at left guard and four games at center.
   Earned All-Sun Belt third team honors by Phil Steele and All-Sun Belt honorable mention recognition by the league's coaches and media.
- · Majored in general studies at Texas State.

### **PERSONAL**:

- Attended Skyline (Texas) High School where he earned All-District 9-6A First-Team honors at guard.
- · Rated a two-star recruit by Rivals.
- Also competed in basketball, wrestling and track and field.
- Son of Thedra and Keith Brewer.
- Follow Brewer on Twitter and Instagram @bigtime\_ab.
- Born Aaron Jamal Brewer on Oct. 28, 1997 in Dallas, Texas.

### **AARON BREWER'S NFL STATISTICS**

REGU	LAR SEASON			
Year	Team	GP	GS	
2020	Tennessee	12	1	
2021	Tennessee	12	5	
2022	Tennessee	17	17	
2023	Tennessee	3	3	
NFL T	otals	44	26	

### **PLAYOFFS**

Year	Team	GP	GS	
2020	Tennessee	0	0	
2021	Tennessee	1	0	
NFL T	otals	1	0	


### **Starts Breakdown:**

2020 - LG 1; 2021 - RG 3, LG 2; 2022 - LG 15, C 2; 2023 - C

### **Additional Career Statistics**

Tackles - 1 (2022)

Fumble Recoveries - 1 (2021)



# 44 MIKE BROWN

SAFETY • 6'2" • 222 LBS • COLLEGE: MIAMI (OHIO)

ACQUIRED: FREE AGENT - 2022 • NFL EXPERIENCE (NFL/TITANS): 1/1

**HOMETOWN: GRAND RAPIDS, MICH.** 

GAMES PLAYED/GAMES STARTED: 6/0 (PLAYOFFS: 0/0)

PRO: The Titans signed Mike Brown from the Cleveland Browns' practice squad late in the 2022 season to add depth on special teams coverage units and in the secondary. As a rookie, the 6-foot-2-inch, 222-pounder played in three games as a reserve with the Browns. The Grand Rapids, Mich., native was originally signed as an undrafted free agent by the Minnesota Vikings following the 2022 NFL Draft and also spent time with the Green Bay Packers during his rookie campaign.

### **TITANS TIDBITS:**

- His best friend and teammate at Grand Rapids Central Catholic (Mich.)
   High School, offensive lineman Jalen Mayfield, was selected by the Atlanta Falcons in the third round of the 2021 NFL Draft.
- He chose No. 3 for his college jersey to represent him, his brother and his mother.

### **CAREER TRANSACTIONS:**

- The Grand Rapids, Mich., native was originally signed by the Minnesota Vikings as a rookie free agent on May 1, 2022.
- Released by the Vikings on Aug. 30, 2022.
- Signed by the Green Bay Packers to their practice squad on Sept. 14, 2022.
- Released by the Packers from their practice squad on Sept. 22, 2022.
- Signed by the Minnesota Vikings to their practice squad on Oct. 5, 2022.
- Released by the Vikings from their practice squad on Oct. 18, 2022.
- Signed by the Cleveland Browns to their practice squad on Oct. 25, 2022.
- Activated from the practice squad to the Browns active roster standard elevation on Nov. 19, 2022.
- Activated from the practice squad to the Browns active roster standard elevation on Dec. 3, 2022.
- Activated from the practice squad to the Browns active roster standard elevation on Dec. 10, 2022.
- Signed by the Titans to the team's active roster off of the Browns' practice squad on Jan. 2, 2023.

### **SEASON RECAPS:**

### 2023 (3/0 - Tennessee):

- At New Orleans (9/10), made his Titans debut as a reserve on special teams and saw limited snaps at safety.
- Against L.A. Chargers (9/17), played as a reserve at safety and collected a pass defensed. Halted a Chargers' drive by defending a pass intended for Keenan Allen on third-and-seven in the fourth quarter.
- At Cleveland (9/24), played as a reserve on special teams.

**2022** (3/0 - Cleveland; 0/0 - Tennessee): Signed by the Titans from the Cleveland Browns' practice squad prior to the regular season finale. Was inactive in his only contest as a member of the Titans. Saw action as a reserve in three games with the Browns and collected a special teams tackle. Spent one week on the Green Bay Packers' practice squad, two weeks on the Minnesota Vikings' practice squad and six weeks on the Browns' practice squad throughout the season.

• At Jacksonville (1/7), was inactive.

### COLLEGE:

- Appeared in 54 games at Miami (Ohio) and registered 197 total tackles, 10 passes defensed, four interceptions, 3.5 sacks, a forced fumble and two fumble recoveries.
- As a redshirt senior (2021), started 13 games and recorded 66 tackles,
   2.5 sacks, a forced fumble, a fumble recovery and a pass defensed.


- As a senior (2020), started three games in a COVID-19 pandemicshortened season and registered 13 tackles with a sack.
- As a junior (2019), started all 14 games and posted three interceptions
  with two of them returned for touchdowns. Tied for the most interception
  return touchdowns in the nation. Notched 56 total tackles, with a seasonhigh seven in both the lowa and Northern Illinois games. Named one of
  team's Defensive Skill Players of the Year and was also selected Academic
  All-MAC.
- As a sophomore (2018), played in all 12 games with nine starts and collected 58 tackles, three tackles for loss and one interception.
- As a freshman (2017), appeared in all 12 games and totaled four tackles on the season.
- Majored in sport leadership and management at Miami (Ohio).

### **PERSONAL:**

- Attended Grand Rapids Catholic Central (Mich.) High School.
- As a senior (2016), was a team captain and earned first-team all-state while leading his team to a state championship. Was named to the West Michigan Dream Team.
- Follow Brown on Instagram at @\_mymike and on Twitter at @mymike\_.
- Born Michael Curtis Brown II on April 7, 1999 in Grand Rapids, Mich.

2023 Ter	nessee '	Titans																Dec 3	Ind																
Date	Opp	W/L	P/S	Tot S	olo A	sst	Sk -	Yds	QBP	TFL	Int - \	Yds -	TD P	D FI	FR	- Yds	SpT	Dec 1	@ Mia																
Sept 10	@ NO	L	р	0	0	0	0.0	0.0	0	0	0	0	0	0 (	) (	) (	) (	Dec 1	Hou																
Sept 17	LAC	W	p	0	0	0	0.0	0.0	0	0	0	0	0	1 (	) (	) (	) (	Dec 24	Sea																
Sept 24	@ Cle	L	p	0	0	0	0.0	0.0	0	0	0	0	0	0 (	) (	) (	) (	Dec 3	@Hou																
Oct 1	Cin																	Jan 6/																	
Oct 8	@ Ind																	Totals		1-2	3/0	0	0	0	0.0	0.0	0	0	0	0	0	1	0 0	0	
Oct 15	Bal																																		
Oct 29	Atl																																		
Nov 2	@ Pit																																		
Nov 12	@ TB																																		
Nov 19	@ Jax																																		
Nov 26	Car																																		

					MII	(EB	ROV	NN'S	NF	L ST	ATIS	STIC	S						
REGU	LAR SEASON			TAC	KLES						INT	ERCE	PTIOI	NS		FUN	/IBLE	S	
Year	Team	GP	GS	Tot	Solo	Asst	Sk	Yds	QBP	TFL	No	Yds	Lg	TD	PD	FF	FR	Yds	SpT
2022	CLE/TEN	3	0	0	0	0	0.0	0.0	0	0	0	0	Ō	0	0	0	0	0	1
2023	Tennessee	3	0	0	0	0	0.0	0.0	0	0	0	0	0	0	1	0	0	0	0
NFL T	otals	6	0	0	0	0	0.0	0.0	0	0	0	0	0	0	1	0	0	0	1
Passes	e-Game Highs s Defensed - 1 al Teams Tackl			_															



# GO DANIEL BRUNSKILL

OFFENSIVE LINE • 6'5" • 300 LBS • COLLEGE: SAN DIEGO STATE ACQUIRED: UNRESTRICTED FREE AGENT (SF) - 2023
NFLEXPERIENCE (NFL/TITANS): 5/1 • HOMETOWN: VALLEY CENTER, CALIF.
GAMES PLAYED/GAMES STARTED: 64/45 (PLAYOFFS: 9/3)

PRO: The Titans signed Daniel Brunskill early in the 2023 free agency period to bring toughness, versatility and experience to the offensive front. The 6-foot-5-inch, 300-pounder entered the NFL as an undrafted free agent with the Atlanta Falcons in 2017. After two seasons on Atlanta's practice squad and a stint in the Alliance of American Football, he found a home with the San Francisco 49ers where he appeared in 61 games with 42 starts from 2019-2022. The San Diego State product and former collegiate tight end has shown versatility during his career having started games at all five positions on the offensive front in his first four NFL campaigns.

### **TITANS TIDBITS:**

- Brunskill went to San Diego State as a walk-on offensive lineman in 2012. He made the switch to tight end for his first three collegiate seasons and earned a scholarship after the spring semester of 2015. After being named honorable-mention All-Mountain West as a tight end during his junior campaign, Brunskill switched back to offensive line for his final season after depth issues cropped up on the Aztecs' offensive front. He started all 14 games at right tackle as a senior and was named second-team All-Mountain West.
- In February of 2020, Brunskill joined current and former NFL players in Budapest, Hungary, where the group conducted two days of free football camps for men, women and children, while additionally hosting community activities. The camps were organized by American Football Without Barriers, a nonprofit foundation that was co-created by former NFL tight end Gary Barnidge. Its mission is to teach American football to those all around the globe.
- As a member of the Alliance of American Football's (AAF) San Diego Fleet in 2019, Brunskill was coached by former NFL head coach Mike Martz.

### **CAREER TRANSACTIONS:**

- The Valley Center, Calif., native was originally signed by the Atlanta Falcons as a rookie free agent on May 1, 2017.
- Waived by the Falcons on Sept. 2, 2017 and signed to the team's practice squad a day later.
- Signed by the Falcons to a future's contract on Jan. 15, 2018.
- Waived by the Falcons on Sept. 1, 2018 and signed to the team's practice squad a day later.
- Released by the Falcons from their practice squad on Jan. 2, 2019.
- Signed by the San Francisco 49ers as a free agent on April 12, 2019.
- Signed by the Titans as an unrestricted free agent on March 20, 2023.

### **SEASON RECAPS:**

### 2023 (3/3 - Tennessee):

- At New Orleans (9/10), started at right guard in his Titans debut.
- Against L.A. Chargers (9/17), started at right guard and was a part of an offensive front that blocked for a unit that amassed 341 total yards, including 141 yards on the ground.
- At Cleveland (9/24), started at right guard.

**2022 (14/2, 3/0 - San Francisco):** Saw action in 14 games with two starts. Started games at right and left guard. Was inactive for the first three games of the season. Appeared as a reserve in all three postseason games.

- Against Miami (12/4), started at right guard and helped open holes for 49ers' rushers to gain 121 rushing yards.
- Against Arizona (1/8), started at left guard in the regular season finale and blocked for a rushing attack that accumulated 169 yards and two scores on the ground.

**2021 (17/17, 3/3 - San Francisco):** Started all 17 regular season games and all 3 postseason games at right guard.

- Against Atlanta (12/19), started at right guard and was a part of an offensive front that allowed zero sacks and blocked for ball carriers to gain 162 rushing yards.
- At Dallas (1/16), started at right guard and was a member of an offensive line that did not allow a sack and opened holes for 169 rushing yards in an NFL Wild Card matchup, marking the first time since 2003 that the 49ers' offensive line did not allow a sack in a postseason game.
- At L.A. Rams (1/30), part of an offensive unit that did not allow a sack in the NFC Championship Game, marking the second time this postseason and first time a team has allowed zero sacks in two-or-more postseason games in the same postseason since the 2018 New England Patriots.

**2020 (16/16 - San Francisco):** Started all 16 games for the first time in his career. Made eight starts at right guard and eight starts at center.

- Against L.A. Rams (10/18), blocked for the team to rush for 122 yards and did not allow a sack on 33 pass attempts.
- Against Buffalo (12/7), part of an offensive line that did not allow a sack as Nick Mullens threw for 316 yards.

**2019** (14/7, 3/0 - San Francisco): Played in 14 games with seven starts along the offensive line in his first season with the 49ers. Appeared in three postseason games.

- Against Cleveland (10/7), helped the 49ers rush for 275 yards and two touchdownss on 40 carries, the most rushing yards by the team in a single game since 2014.
- Against Carolina (10/27), helped the 49ers rush for 232 yards and five touchdowns on 38 carries. The five rushing touchdowns were the most by the 49ers in a single-game since 1992.
- Against Minnesota (1/11), helped the 49ers offense rush for 186 yards and two touchdowns on 47 carries in the NFC Divisional round. The 47 rushing attempts are the most in a postseason game in franchise history and the 186 rushing yards are the fifth-most in a postseason game in franchise history.

**2019 (San Diego Fleet - AAF):** Signed with San Diego of the Alliance of American Football and started eight games at tackle for the Fleet.

2018 (0/0 - Atlanta): Spent the entire season on the team's practice squad.

2017 (0/0 - Atlanta): Spent the entire season on the team's practice squad.

### **COLLEGE:**

- Appeared in 54 games with 32 starts at San Diego State. Switched from tight end to offensive line prior to his senior season. Finished his career with 15 receptions for 143 yards and three touchdowns.
- At San Diego State, Brunskill was on the Wuerffel Trophy watch list which
  goes to the athlete who does the most community service, among other
  attributes. He was also chosen as a Burlsworth nominee which is given to
  the best college walk-on.
- As a senior (2016), earned second-team All-Mountain West honors after starting all 14 games at right tackle. Was named the team's offensive lineman of the year and was one of two players to win the team's President's Award (highest standard of athletic and academic excellence).
- As a junior (2015), started all 14 games at tight end and recorded 10 receptions for 112 yds with two receiving scores. Was selected honorablemention All-Mountain West by the league's media and head coaches.

- As a sophomore (2014), saw action in all 13 games with four starts and posted five catches for 31 yards with a touchdown.
- As a redshirt freshman (2013), played in all 13 games mainly as the blocking tight end.
- Redshirted in 2012.
- Majored in civil engineering at San Diego State.

### **PERSONAL:**

- Attended Valley Center (Calif.) High School where he was a two-year letterwinner.
- As a senior (2011), named a team captain and was selected first-team all-CIF, first-team All-Valley League, first-team All-North County and secondteam All-State.
- Also played volleyball, lacrosse and was on the wrestling team.
- Follow Brunskill on Instagram at @dan\_skill.94.
- Born Daniel Zachary Brunskill on Jan. 27, 1994 in San Diego, Calif.

### **DANIEL BRUNSKILL'S NFL STATISTICS**


REGU	LAR SEASON			
Year	Team	GP	GS	
2019	San Francisco	14	7	
2020	San Francisco	16	16	
2021	San Francisco	17	17	
2022	San Francisco	14	2	
2023	Tennessee	3	3	_
NFL T	otals	64	45	

### **PLAYOFFS**

Year	Team	GP	GS	
2019	San Francisco	3	0	
2021	San Francisco	3	3	
2022	San Francisco	3	0	
NFL T	otals	9	3	

### **Starts Breakdown:**

2019 - RT 4, LT 1, RG 2; 2020 - RG 8, C 8; 2021 - RG 17 (Playoffs - RG 3); 2022 - RG 1, LG 1; 2023 - RG 3



# 16 TREYLON BURKS

WIDE RECEIVER • 6'2" • 225 LBS • COLLEGE: ARKANSAS

**ACQUIRED: 1ST ROUND - 2022** 

NFL EXPERIENCE (NFL/TITANS): 2/2 • HOMETOWN: WARREN, ARK.

GAMES PLAYED/GAMES STARTED: 14/9 (PLAYOFFS: 0/0)

PRO: The Titans selected Treylon Burks in the first round (18th overall) of the 2022 NFL Draft. As a rookie, he totaled 33 receptions for 444 yards and one touchdown in 11 games. The 6-foot-2-inch, 225-pounder brings a rare combination of size, speed and sure hands. The Arkansas product is a powerful runner with the ball in his hands, and he can be used all over the offensive formation as well as in the return game. In three college seasons (2019-21), he became the sixth all-time leading receiver in Razorbacks history (146 receptions for 2,399 yards) and tied for the fifth-most touchdown catches in school annals (18). He was drafted with the highest pick of any Arkansas player since Darren McFadden was taken fourth overall in 2008, and he was the first Arkansas wide receiver to be selected in the first round since Matt Jones was taken 21st overall by Jacksonville in 2006.

### **CAREER HIGHLIGHTS:**

- In 2022, Burks' 444 receiving yards placed ninth among all NFL rookies. He totaled 33 catches in 11 games.
- As a junior at Arkansas in 2021, Burks was named first-team All-SEC after totaling 66 receptions (seventh in the SEC) for 1,104 yards (fourth) and 11 touchdowns (fourth). His 92.0 receiving yards per game ranked third in the SEC behind only Jameson Williams (104.8) and Wan'Dale Robinson (102.6).
- As a sophomore in 2020, he was named second-team All-SEC after contributing 51 receptions for 820 yards and seven touchdowns. His 91.1 receiving yards per game ranked third in the SEC behind only Elijah Moore (149.1) and DeVonta Smith (142.8).

### **TITANS TIDBITS:**

- Burks is a hunting and fishing enthusiast. He is an experienced wild boar hunter, which involves hunting the animals with only his dogs and a knife.
- He lists "The Sandlot" and "Home Alone" among his favorite movies.
- Some of Burks' work ethic was developed on the farm of his greatgrandfather, Joe Burks, as he would do everything from bailing hay to working in the chicken house.
- Burks has two dogs, a pair of American bullies named Zara and Zazu.

### **CAREER TRANSACTIONS:**

• The Warren, Ark., native was selected by the Titans in the first round (18th overall) of the 2022 NFL Draft.

### **SEASON RECAPS:**

**2023 (3/3):** Ranks second on the team with 99 receiving yards. Has led the team in receiving yards once in 2023 (vs. LAC).

- At New Orleans (9/10), started at wide receiver and caught two passes for 18 yards. Rushed once for nine yards.
- Against L.A. Chargers (9/17), started at wide receiver and led the team with 76 receiving yards on three receptions. Kickstarted the Titans' opening touchdown drive with a career-long 70-yard grab down the left sideline to the Chargers' five-yard line in the second quarter.
- At Cleveland (9/24), started at wide receiver and caught one pass for five yards. Forced a 26-yard pass interference penalty in the second quarter.

**2022 (11/6):** Saw action in 11 games with six starts as a rookie and tied for third on the squad with 33 receptions and 444 receiving yards with a receiving score. Rushed four times for 47 yards. Placed on injured reserve on Oct. 8, 2022 and missed four games before being designated to return on Nov. 12, 2022. Was inactive for two contests. Had one 100-yard receiving performance (at GB). Led the team in receiving yards three times

(at BUF, at GB, vs. DAL). Led or tied for the team lead in receptions four times (at BUF, at GB, vs. CIN, at JAX).

- Against N.Y. Giants (9/11), made his NFL debut as a reserve at wide receiver and snared three receptions for 55 yards. Since 1970, his 55 receiving yards ranked sixth among Titans/Oilers rookies and first-year players in a Week 1 game. Snared his first career reception for 20 yards to set up the Titans' first touchdown of the season in the opening stanza. Set up the Titans' second touchdown with a 27-yard reception in the third quarter.
- At Buffalo (9/19), registered his first career start at wide receiver and tied for the team lead with four receptions for a team-best 47 receiving yards.
- Against Las Vegas (9/25), saw action as a reserve at wide receiver and caught one pass for 13 yards to go along with an eight-yard rush. Posted a 13-yard reception down to the Raiders' one-yard line setting up Derrick Henry's touchdown on the next play early in the second quarter.
- At Indianapolis (10/2), started at wide receiver and collected two receptions for 14 yards to go along with a four-yard rush for a first down before leaving the game early in the fourth quarter with an injury. Extended a Titans' scoring drive with a four-yard rush on third-and-one in the second quarter.
- At Green Bay (11/17), started at wide receiver and collected his first career 100-yard receiving performance, amassing a team-high 111 yards on a team-best seven catches. Kickstarted the Titans' opening touchdown drive with a 43-yard grab on third-and-seven in the first quarter. Sealed the victory with a 51-yard catch along the left sideline allowing the Titans to kneel out the clock in the fourth quarter.
- Against Cincinnati (11/27), played as a reserve at wide receiver and tied for the team lead with four catches for 70 yards. Collected his first career touchdown by recovering a fumble in the end zone. Scored his first touchdown after recovering a Derrick Henry fumble in the end zone during the second quarter. Set up the Titans' second field goal with a leaping 51-yard grab down to the Bengals' 24-yard line in the third quarter.
- At Philadelphia (12/4), started at wide receiver and hauled in his first career touchdown before leaving the contest late in the first quarter with an injury. Snared a 25-yard touchdown strike in the end zone to even the score at 7-7 in the opening stanza.
- Against Houston (12/24), set up the Titans' second touchdown with a 15-yard run on a reverse in the third quarter.
- Against Dallas (12/29), started at wide receiver and led the team with 66 receiving yards on four catches. Rushed once for 20 yards. Set up the Titans' second field goal with a 30-yard tightrope catch-and-run along the right sideline in the second quarter. Extended the Titans' touchdown drive with a 21-yard grab on third-and-six in the third quarter.

### COLLEGE

• One of the most accomplished wide receivers in Arkansas history, Burks appeared in 32 career games with 30 starts in three seasons with the Razorbacks. He totaled 146 receptions for 2,399 yards and 18 touchdowns to go along with 32 rushing attempts for 222 yards and one score. He returned 13 punts for 134 yards (10.3-yard average) and returned 11 kickoff returns for 226 yards (20.5 avg.). At the conclusion of his collegiate career, he ranked sixth in Razorbacks history in career receptions and receiving yards, and his touchdown reception total tied for fifth all-time. He set an Arkansas record with 10 career 100-yard receiving games, including a school-record six 100-yard receiving performances in his final year. He earned All-SEC honors in each of his three seasons: in 2019, second-team All-SEC as a returner and All-Freshman as a receiver; second-team All-SEC in 2020; and first-team All-SEC in 2021.

- As a junior (2021), started 12 games, totaling 66 catches for 1,104 yards and 11 touchdowns to earn first-team All-SEC honors. He became the fourth pass catcher in Arkansas history to post a 1,000-yard receiving season and the first since 2012.
- As a sophomore (2020), played and started in nine games. Earned second-team All-SEC honors and named to the 2020 Fall SEC Academic Honor Roll. Led the team with 51 catches, 820 yards (16.1 avg.) and seven touchdowns. Also returned one punt for four yards. Finished third in the SEC with an average of 91.1 receiving yards per game and ranked fifth in total receiving yards, despite missing one game. Was one of only two FBS receivers, joining Florida's Kadarius Toney, to log 800-plus receiving yards and 70-plus rushing yards. Accrued six games with at least 90 receiving yards and four games of 100-plus receiving yards. Became the first Arkansas receiver to record four 100-yard receiving games in the same season since Cobi Hamilton in 2012. Totaled four catches of 50-plus yards, which tied for sixth-most in FBS.
- As a freshman (2019), played in 11 games with nine starts. Named second-team All-SEC as a returner and added SEC All-Freshman honors as a receiver. Hauled in 29 passes for a team-high 475 yards. Averaged 16.4 yards per catch and 43.2 yards per game, both ranking second among conference freshmen. As the team's main punt returner, fielded 12 punts for 130 yards, averaging 10.8 yards per return. Also returned 10 kickoffs for 226 yards. Finished second on the team in all-purpose yards with 866, averaging 78.7 per game.
- · Majored in communications at Arkansas.

### PERSONAL:

- · Married Shelby Pearlman in 2023.
- Attended Warren (Ark.) High School, where he closed his high school career with 151 receptions for 3,403 yards and 43 touchdowns for the Lumberjacks. Rated a four-star prospect by Rivals, 247Sports and ESPN,

- and billed as the top player in the state of Arkansas by 247Sports. Slotted as the No. 11 wide receiver in the nation by ESPN.
- Also lettered in basketball, baseball and track.
- As a high school senior, hauled in eight catches for 244 yards, scoring four times before a season-ending injury. Also passed for three touchdowns. Played on both sides of the ball, tallying 17 tackles with one sack, two forced fumbles and a fumble recovery.
- As a high school junior, totaled 1,090 receiving yards and 12 touchdowns on 45 catches in 2017. Also rushed for 936 yards on 114 carries, scoring 27 touchdowns and helping the team to a 13-2 mark and a berth in the Arkansas 4A state championship game.
- · Son of Shafreda Strickland and has one brother and two sisters.
- · Follow Burks on Twitter at @TreylonBurks.
- Follow Burks on Instagram at @treylon\_burks13.
- Born Treylon Burks on March 23, 2000 in Flint, Mich.

Date   Opp.   W/L   P/S   No   Yds   Avg   Lg   TD   Date   Opp.   W/L   P/S   No   Yds   Avg   Lg   TD   Date   Opp.   W/L   P/S   No   Yds   Avg   Sept 11   NYG   L   P   3   55   18.3   27   0   Sept 19   @ Buf   L   S   4   47   11.8   16   0   Sept 17   LAC   W   S   3   76   25.3   Sept 25   LV   W   P   1   13   13.0   13   0   Sept 19   @ Was   W   IR   Oct 2   @ Ind   W   S   2   14   7.0   8   0   Oct 1   Cin   Oct 1   Cin   Oct 2   @ Ind   W   IR   Oct 30   @ Hou   W   IR   Nov 6   @ KC   L   IR   Nov 17   @ GB   W   S   7   111   15.9   51   0   Nov 12   @ TB   Nov 17   @ GB   W   S   7   111   15.9   51   0   Nov 19   @ Jax   Nov 27   Cin   L   P   4   70   17.5   51   0   Nov 26   Car   Dec 4   @ Phi   L   S   1   25   25.0   25t   1   Dec 3   Ind   Dec 11   Jax   L   IA   Dec 18   @ LAC   L   IA   L   S   4   66   16.5   30   0   Dec 24   Sea   Dec 29   Dal   L   S   4   19   4.8   9   0   Jan 6/7   Jax   Sept 10   @ NO   L   S   2   18   9.0   Sept 10   @ NO   L   S   2   18   9.0   Sept 10   @ NO   C   Sept 10   @ NO   C   Sept 10   @ NO   C   C   C   C   C   C   C   C   C							TRE	YLO	N BL	JRKS	' GAN	ΛE	-BY-	GAI	ME					
Sept 11         NYG         L         p         3         55         18.3         27         0         Sept 10         @         NO         L         S         2         18         9.0           Sept 19         @         Buf         L         S         4         47         11.8         16         0         Sept 17         LAC         W         S         3         76         25.3           Sept 25         LV         W         p         1         13         13.0         13         0         Sept 17         LAC         W         S         3         76         25.3           Sept 25         LV         W         p         1         13         13.0         13         0         Sept 17         LAC         W         S         3         76         25.3           Sept 25         LV         W         p         1         13         13.0         13         0         Sept 124         @         Cle         L         S         1         5         5.0           Oct 2         Mas         W         IR         R         R         R         R         R         R         R         R         <	2022 Tenr	nesse	e Titans			RE	CEIVING				2023 Ten	nesse	e Titans			RE	CEIVING			
Sept 19         @ Buf L         S         4         47         11.8         16         0         Sept 17         LAC         W         S         3         76         25.3           Sept 25         LV         W         p         1         13         13.0         13         0         Sept 17         LAC         W         S         3         76         25.3           Oct 2         @         Ind         W         S         2         14         7.0         8         0         Oct 1         Cin            Oct 9         @         Was         W         IR         R         R         Oct 15         Bal           Oct 23         Ind         W         IR         R         R         Oct 29         Atl           Nov 23         W         Bal         Oct 29         Atl         Nov 2         Pit           Nov 13         Den         W         P         3         24         8.0         15         0         Nov 12         W         TB           Nov 17         W         GB         W         S         7         111         15.9         51         0         Nov 26         Car	Date		Орр.	W/L	P/S	No	Yds	Avg	Lg	TD	Date		Opp.	W/L	P/S	No	Yds	Avg	Lg	TD
Sept 25         LV         W         p         1         13         13.0         13         0         Sept 24         @         Cle         L         S         1         5         5.0           Oct 2         @         Ind         W         S         2         14         7.0         8         0         Oct 1         Cin           Oct 9         @         Was         W         IR         IR         IR         Oct 15         Bal           Oct 30         @         Hou         W         IR         IR         IR         IR         Oct 29         Atl           Nov 13         Den         W         P         3         24         8.0         15         0         Nov 12         @         TB           Nov 17         @         GB         W         S         7         111         15.9         51         0         Nov 12         @         TB           Nov 27         Cin         L         p         4         70         17.5         51         0         Nov 26         Car           Dec 11         Jax         L         IA         IA         IA         IA         IA         IA <td>Sept 11</td> <td></td> <td>NYG</td> <td>L</td> <td>р</td> <td>3</td> <td>55</td> <td>18.3</td> <td>27</td> <td>0</td> <td>Sept 10</td> <td>@</td> <td>NO</td> <td>L</td> <td>S</td> <td>2</td> <td>18</td> <td>9.0</td> <td>14</td> <td>0</td>	Sept 11		NYG	L	р	3	55	18.3	27	0	Sept 10	@	NO	L	S	2	18	9.0	14	0
Oct 2         @ Ind         W         S         2         14         7.0         8         0         Oct 1         Cin           Oct 9         @ Was         W         IR         IR         Oct 28         @ Ind           Oct 23         Ind         W         IR         IR         Oct 15         Bal           Oct 30         @ Hou         W         IR         IR         Nov 2         @ Pit           Nov 6         @ KC         L         IR         IR         Nov 2         @ Pit           Nov 13         Den         W         P         3         24         8.0         15         0         Nov 12         @ TB           Nov 17         @ GB         W         S         7         111         15.9         51         0         Nov 19         @ Jax           Nov 27         Cin         L         D         4         70         17.5         51         0         Nov 26         Car           Dec 4         Phi         L         S         1         25         25.0         25t         1         Dec 3         Ind           Dec 11         Jax         L         IA         IA         Dec	Sept 19	@	Buf	L	S	4	47	11.8	16	0	Sept 17		LAC	W	S	3	76	25.3	70	0
Oct 9         @         Was         W         IR         Ind         Oct 15         Bal           Oct 30         @         Hou         W         IR         Oct 29         Atl           Nov 6         @         KC         L         IR         Nov 2         @         Pit           Nov 13         Den         W         P         3         24         8.0         15         0         Nov 12         @         TB           Nov 17         @         GB         W         S         7         111         15.9         51         0         Nov 19         @         Jax           Nov 27         Cin         L         p         4         70         17.5         51         0         Nov 26         Car           Dec 4         @         Phi         L         S         1         25         25.0         25t         1         Dec 3         Ind           Dec 11         Jax         L         IA         IA         IA         Dec 17         Hou           Dec 24         Hou         L         P         0         0         -         0         0         Dec 24         Sea	Sept 25		LV	W	р	1	13	13.0	13	0	Sept 24	@	Cle	L	S	1	5	5.0	5	0
Oct 23         Ind         W         IR         Oct 15         Bal           Oct 30         @         Hou         W         IR         Nov 2         @         Pit           Nov 13         Den         W         P         3         24         8.0         15         0         Nov 12         @         TB           Nov 17         @         GB         W         S         7         111         15.9         51         0         Nov 19         @         Jax           Nov 27         Cin         L         p         4         70         17.5         51         0         Nov 26         Car           Dec 4         @         Phi         L         S         1         25         25.0         25t         1         Dec 3         Ind           Dec 11         Jax         L         IA         IA         Dec 11         @         Mia           Dec 24         Hou         L         P         0         0         -         0         0         Dec 24         Sea           Dec 29         Dal         L         S         4         66         16.5         30         0         Dec 31	Oct 2	@	Ind	W	S	2	14	7.0	8	0	Oct 1		Cin							
Oct 30         @         Hou         W         IR         IR         Oct 29         Atl           Nov 6         @         KC         L         IR         Nov 2         @         Pit           Nov 13         Den         W         p         3         24         8.0         15         0         Nov 12         @         TB           Nov 17         @         GB         W         S         7         111         15.9         51         0         Nov 19         @         Jax           Nov 27         Cin         L         p         4         70         17.5         51         0         Nov 26         Car           Dec 4         @         Phi         L         S         1         25         25.0         25t         1         Dec 3         Ind           Dec 11         Jax         L         IA         IA         IA         Dec 11         @         Mia           Dec 24         Hou         L         p         0         0         -         0         0         Dec 24         Sea           Dec 29         Dal         L         S         4         66         16.5 <td< td=""><td>Oct 9</td><td>@</td><td>Was</td><td>W</td><td>IR</td><td></td><td></td><td></td><td></td><td></td><td>Oct 8</td><td>@</td><td>Ind</td><td></td><td></td><td></td><td></td><td></td><td></td><td></td></td<>	Oct 9	@	Was	W	IR						Oct 8	@	Ind							
Nov 6         @         KC         L         IR         Nov 13         Nov 12         @         Pit           Nov 13         Den         W         p         3         24         8.0         15         0         Nov 12         @         TB           Nov 17         @         GB         W         S         7         111         15.9         51         0         Nov 19         @         Jax           Nov 27         Cin         L         p         4         70         17.5         51         0         Nov 26         Car           Dec 4         @         Phi         L         S         1         25         25.0         25t         1         Dec 3         Ind           Dec 11         Jax         L         IA         IA         IA         Dec 11         @         Mia           Dec 18         @         LAC         L         IA         IA         Dec 17         Hou           Dec 24         Hou         L         D         0         0         0         Dec 24         Sea           Dec 29         Dal         L         S         4         66         16.5         30	Oct 23		Ind	W	IR						Oct 15		Bal							
Nov 13         Den         W         p         3         24         8.0         15         0         Nov 12         @         TB           Nov 17         @         GB         W         S         7         111         15.9         51         0         Nov 19         @         Jax           Nov 27         Cin         L         p         4         70         17.5         51         0         Nov 26         Car           Dec 4         @         Phi         L         S         1         25         25.0         25t         1         Dec 3         Ind           Dec 11         Jax         L         IA         IA         Dec 11         @         Mia           Dec 18         @         LAC         L         IA         IA         Dec 17         Hou           Dec 24         Hou         L         S         4         66         16.5         30         0         Dec 31         @         Hou	Oct 30	@	Hou	W	IR						Oct 29		Atl							
Nov 17         @ GB         W         S         7         111         15.9         51         0         Nov 19         @ Jax           Nov 27         Cin         L         p         4         70         17.5         51         0         Nov 26         Car           Dec 4         @ Phi         L         S         1         25         25.0         25t         1         Dec 3         Ind           Dec 11         Jax         L         IA         IA         Dec 11         @ Mia           Dec 18         @ LAC         L         IA         IA         Dec 17         Hou           Dec 24         Hou         L         P         0         0         -         0         0         Dec 24         Sea           Dec 29         Dal         L         S         4         66         16.5         30         0         Dec 31         @ Hou	Nov 6	@	KC	L	IR						Nov 2	@	Pit							
Nov 27         Cin         L         p         4         70         17.5         51         0         Nov 26         Car           Dec 4         @ Phi         L         S         1         25         25.0         25t         1         Dec 3         Ind           Dec 11         Jax         L         IA         IA         Dec 11         @ Mia           Dec 18         @ LAC         L         IA         IA         Dec 17         Hou           Dec 24         Hou         L         P         0         0         -         0         0         Dec 24         Sea           Dec 29         Dal         L         S         4         66         16.5         30         0         Dec 31         @         Hou	Nov 13		Den	W	р	3	24	8.0	15	0	Nov 12	@	TB							
Dec 4         @ Phi         L         S         1         25         25.0         25t         1         Dec 3         Ind           Dec 11         Jax         L         IA         Dec 11         @ Mia           Dec 18         @ LAC         L         IA         Dec 17         Hou           Dec 24         Hou         L         p         0         0         -         0         0         Dec 24         Sea           Dec 29         Dal         L         S         4         66         16.5         30         0         Dec 31         @         Hou	Nov 17	@	GB	W	S	7	111	15.9	51	0	Nov 19	@	Jax							
Dec 11         Jax         L         IA         Dec 11         @ Mia           Dec 18         @ LAC         L         IA         Dec 17         Hou           Dec 24         Hou         L         p         0         0         -         0         0         Dec 24         Sea           Dec 29         Dal         L         S         4         66         16.5         30         0         Dec 31         @ Hou	Nov 27		Cin	L	р	4	70	17.5	51	0	Nov 26		Car							
Dec 18         @ LAC         L         IA         Dec 17         Hou           Dec 24         Hou L         p         0         0         -         0         0         Dec 24         Sea           Dec 29         Dal L         S         4         66         16.5         30         0         Dec 31         @ Hou	Dec 4	@	Phi	L	S	1	25	25.0	25t	1	Dec 3		Ind							
Dec 24         Hou         L         p         0         0         -         0         0         Dec 24         Sea           Dec 29         Dal         L         S         4         66         16.5         30         0         Dec 31         @         Hou	Dec 11		Jax	L	IA						Dec 11	@	Mia							
Dec 29 Dal L S 4 66 16.5 30 0 Dec 31 @ Hou	Dec 18	@	LAC	L	IA						Dec 17		Hou							
	Dec 24		Hou	L	р	0	0	-	0	0	Dec 24		Sea							
Jan 7 @ Jax L S 4 19 4.8 9 0 Jan 6/7 Jax	Dec 29		Dal	L	S	4	66	16.5	30	0	Dec 31	@	Hou							
	Jan 7	@	Jax	L	S	4	19	4.8	9	0	Jan 6/7		Jax							
Totals 7-10 11/6 33 444 13.5 51 1 Totals 1-2 3/3 6 99 16.5	Totals			7-10	11/6	33	444	13.5	51	1	Totals			1-2	3/3	6	99	16.5	70	0
											l									

				IKETLUM BUKNS MFL STATISTICS											
REGU	LAR SEASON				RECI	EIVING		RUSHING							
<u>Year Team</u>		GP	GS	No	Yds	Avg Lg		TD	Att	Yds	Avg	Lg	TD		
2022 Tennessee		11	6	33	444	13.5	51	1	4	47	11.8	20	0		
2023 Tennessee		3	3	6	99	16.5	70	0	1	9	9.0	9	0		
NFL Totals		14	9	39	543	13.9	70	1	5	56	11.2	20	0		

### **Single-Game Highs**

Receptions - 7 at Green Bay (11/17/22)

Receiving Yards - 111 at Green Bay (11/17/22) Long Reception - 70 vs. L.A. Chargers (9/17/23)

Receiving Touchdowns - 1 at Philadelphia (12/4/22) Rushes - 1 (Five times, last at New Orleans 9/10/23)


Rushing Yards - 20 vs. Dallas (12/29/22)

Long Rush - 20 vs. Dallas (12/29/22)

### **Additional Career Statistics**

Fumble Recoveries - 1 (2022)

Fumble Recoveries for Touchdowns - 1 (2022)



# 31 KEVIN BYARD

SAFETY • 5'11" • 212 LBS • COLLEGE: MIDDLE TENNESSEE STATE
ACQUIRED: 3RD ROUND - 2016
NEL EXPERIENCE (NEL /TITANS) • 8 /8 • HOMETOWN: LITHONIA (

NFL EXPERIENCE (NFL/TITANS): 8/8 • HOMETOWN: LITHONIA, GA. GAMES PLAYED/GAMES STARTED: 117/108 (PLAYOFFS: 7/7)



Captain: 2019, 2020, 2021, 2022, 2023



Pro Bowl: 2017, 2021



Community Man of the Year: 2020

PRO: Since the Titans selected Kevin Byard with the first pick of the third round in the 2016 NFL Draft, he has established himself as one of the premier safeties in the NFL and one of the best at his position in franchise history. During his first seven seasons, he did not miss a single game and was a key contributor to six winning campaigns. He finished the 2022 season as a four-time team captain, two-time Pro Bowl selection and a two-time Associated Press first-team All-Pro. His 27 career interceptions through 2022 tied for fourth place on the franchise's all-time list, ranked first for the organization during its "Titans era" (1999-present) and ranked third among all Titans/Oilers safeties. Only former Oilers Jim Norton (45), Cris Dishman (31) and Fred Glick (30) totaled more interceptions than Byard, whose 27 thefts tied Tony Banfield, W.K. Hicks and Darryll Lewis. From 2017 through 2022, Byard's 27 interceptions led all NFL safeties and ranked second among all players. The 5-foot-11-inch, 212-pound defender is a product of Middle Tennessee State University, where he earned a reputation as a sideline-to-sideline, ball-hawking safety who plays with tremendous intelligence and effort.

### **CAREER HIGHLIGHTS:**

- In 2022, Byard led the Titans with four interceptions and 106 tackles. He notched his fifth total season (2017-19, 2021-22) and second consecutive season in which he led the squad in interceptions, and it was his third straight campaign (2020-22) leading the defense in tackles. Prior to 2021, no previous Titans/Oilers player had led the team in both interceptions and tackles in a single season, and Byard accomplished the feat in consecutive years.
- At the conclusion of 2022, Byard's 105 consecutive starts in the regular season trailed only New England's Devin McCourty (115) among NFL defenders.
- In 2021, Byard was announced as a starter to his second career Pro Bowl and earned first-team Associated Press All-Pro honors for the second time in his career. He joined Bruce Matthews (1999–2000) and Albert Haynesworth (2007–2008) as the franchise's only players in its "Titans era" (since 1999) to earn multiple first-team AP All-Pro honors.
- Byard led the Titans in 2021 with five interceptions and 88 tackles, becoming the franchise's first player to lead the team in tackles and interceptions in the same season since the team began tracking individual tackle statistics in 1974. It was his second consecutive season to lead the club in tackles and the fourth time in his career he was the interceptions leader. Additionally, his 13 passes defensed made up the highest total among NFL safeties.
- He scored his first two career touchdowns in 2021—one on a fumble return and one on an interception return—to become the first Titans player with two defensive touchdowns in the same season since linebacker Zach Brown in 2012.
- In 2020, Byard was named the team's Walter Payton Man of the Year for his work in the community.
- Byard led the team and set a career-high in 2020 with 111 tackles.
- From 2017 through 2019, Byard led the NFL with 17 interceptions.
- In 2019, Byard led the team in interceptions (five) for the third consecutive season, while starting every contest for the third consecutive season.
- In 2018, Byard led the team with four interceptions and ranked third on the team with 96 tackles and 10 passes defensed.
- In 2017, Byard was named to the Pro Bowl and earned first-team Associated Press All-Pro honors after tying Detroit's Darius Slay for the NFL lead with eight interceptions. He added a pair of fumble recoveries to pace the league with 10 total takeaways.
- His eight interceptions in 2017 tied for seventh in franchise history and made up the highest total by any franchise player since Oilers cornerback

Richard Johnson picked off eight passes in 1990.

• In 2016, Byard saw action in all 16 games with seven starts and compiled 63 tackles, a sack, five tackles for loss, three quarterback pressures, four passes defensed and 10 special teams tackles. His seven starts were the most by a Titans rookie safety since Michael Griffin (10) in 2007.

### **TITANS TIDBITS:**

- In 2022, Byard was voted by the Nashville chapter of the Pro Football Writers of America as the first recipient of the Eddie George Good Guy Award.
- In May 2022, Martin Luther King Jr. High School in Lithonia, Ga., renamed its updated athletic facilities in Byard's honor. Byard graduated from the school in 2011.
- Along with his wife, Clarke, Byard has made a profound impact in the Nashville community through the Byard Family Legacy Fund. With the mission to "provide ALL families and individuals in our community with hope, making sure everyone who needs it gets a second chance," the organization annually holds a back-to-school program, Thanksgiving dinner, Christmas fundraiser and football camp. It also changes lives through the "Grace Grant," which provides funds to individuals or organizations who need a second chance.
- In 2021, the Byard Family Legacy Fund used its "Grace Grant" to renovate the Davidson County Department of Children's Services' Safe Room. The room is designed to help reduce trauma for children who come into custody for child abuse and/or child neglect.
- In April 2022, Byard served as the honorary chair for the Rally Foundation for Childhood Cancer Research's annual event called "Rally On the Runway," which helped raise more than \$556,000 to fund research and aid families with children fighting cancer.
- In July 2020, Byard was named the official spokesperson for the United Way of Greater Nashville. His first order of business was to participate in the organization's virtual Stuff the Bus school supply drive.
- In August 2020, Byard assisted his wife, Clarke, in the unintentional home birth of their son, Kevin Leon Byard IV. After realizing they were not going to be able to make it to the hospital and their doula needing 30 minutes to get to their home, Byard sprung into action with instructions from the doula. The first: "Let's try and get her in the bathtub." But by this time, his son's head was already visible. The doula told him, "Tell her to start pushing. The baby is coming." Byard recalled: "His face was pointing upward, so I could see his face was real purple. I was nervous about that, so she told me to support his head." In less than 15 minutes, he was holding Kevin IV in his arms. "Once he got his head out, his shoulders and everything just kind of slipped out, and I kind of caught him in my arms. He waited about five seconds, coughed about two or three times, and started crying."
- Byard credits his mother, the late Artina Stanley, for much of his success. Following a divorce when Byard was in ninth grade, his mother moved with the children from Philadelphia to Atlanta. Although it was a financial struggle, Stanley worked long hours to make sure her children received what they needed. Byard claims he and his older brother "had to grow up really fast" as they helped their mother with taking care of the younger kids in the family. In May 2020, Byard was able to accomplish a goal of helping to purchase his mother a new home. She passed away in June 2022.
- Byard's nickname "Mayor of Murfreesboro," popularized by Titans playby-play announcer and vice president of broadcasting Mike Keith, is due to his success in the region, beginning at Middle Tennessee State University, which is located in the city of Murfreesboro.
- The Titans had an inside track in their scouting of Byard. Then-general manager Jon Robinson received glowing reports on Byard from his friend and MTSU recruiting coordinator Steve Ellis. When Robinson was a

linebackers coach at Nicholls State, Ellis was one of his pupils, and the two remained close through the years. Additionally, Patrick Callaway, college scout for the Titans, was Byard's high school teammate.

- Byard says his football role models are Ed Reed, Brian Dawkins and Troy Polamalu.
- · Byard has aspirations to travel the world, and his bucket list includes setting foot on every continent.

### **CAREER TRANSACTIONS:**

• The Lithonia, Ga., native was selected by the Titans in the third round (64th overall) of the 2016 NFL Draft.

### **SEASON RECAPS:**

2023 (3/3): Ranks second on the team with 22 tackles. Ranks first among NFL safeties with 27 interceptions since the beginning of the 2017 season. Has led or tied for the team lead in tackles twice in 2023 (at NO, vs. LAC). Selected as a captain by his teammates.

- At New Orleans (9/10), started at safety and tied for the team lead with eight tackles.
- Against L.A. Chargers (9/17), led the team with 12 tackles.
- At Cleveland (9/24), tallied two tackles.

2022 (17/17): Started all 17 games at safety, recording his seventh consecutive season in which he appeared in every game and his sixth consecutive season in which he started every contest. Led the team with 106 tackles and four interceptions. Led the team in both interceptions and tackles for the second consecutive season. Added two quarterback pressures, six passes defensed and two special teams stops. Selected as a captain by his teammates. Ranks first among NFL safeties with 27 interceptions since the beginning of the 2017 season. Tied for fourth in franchise history and leads all players in the Titans era with 27 interceptions. Led or tied for the team lead in tackles three times (vs. NYG, at KC, at PHI). Tied for the team lead in passes defensed three times (vs. LV, vs. JAX, vs. DAL). Surpassed Michael Griffin (25) for the most interceptions for the franchise during its "Titans era" (1999 to present) with two interceptions against Dallas (12/29/22).

- Against N.Y. Giants (9/11), led the team with 12 tackles.
- At Buffalo (9/19), collected seven tackles with a quarterback pressure. Halted a Bills' drive by shooting through the line and pressuring Josh Allen on a fourth-and-one pass in the first quarter.
- Against Las Vegas (9/25), saw action in his 100th career regular season game and notched four tackles and an interception. With his 24th career interception, he tied Zeke Moore (24) for 10th place on the all-time franchise interception list. Halted a potential Raiders' scoring drive by intercepting a deflected pass in the end zone that was intended for Darren Waller on third-and-three in the fourth quarter. Helped seal the victory by knocking down the initial deflected two-point conversion pass by Dylan Cole that was intended for Waller late in the fourth quarter.
- At Indianapolis (10/2), tallied six tackles. Helped limit Jonathan Taylor to just 42 rushing yards on 20 carries in the victory. Teamed with Roger McCreary to stop Parris Campbell for a two-yard loss on a short pass in the third quarter.
- At Kansas City (11/6), led the team with 12 tackles.
- At Philadelphia (12/4), started his 100th career game at safety and tied for the team lead with seven tackles.
- Against Jacksonville (12/11), posted three tackles and tied for the team lead with two passes defensed. Broke up a pass intended for Evan Engram in the first stanza. Deflected another pass intended for Engram in the opening quarter.
- At L.A. Chargers (12/18), recorded five tackles with an interception. Stepped in front of a Justin Herbert pass intended for Mike Williams for an interception deep in Titans' territory in the third quarter. With his 25th career interception, he tied Michael Griffin and Ken Houston (25) for eighth place all-time for the franchise.
- Against Dallas (12/29), collected six tackles and two interceptions, logging his fourth career multi-interception game. With his 26th and 27th career interceptions, tied for fourth place on the franchise's all-time interceptions list. Intercepted a bobbled Dak Prescott pass intended for Peyton Hendershot in the second quarter. Collected his second interception of the evening by stepping in front of a Prescott pass intended for Dalton Schultz late in the second stanza.

fourth in the NFL with a team-leading five interceptions. Led the team with 88 tackles and ranked second on the squad 13 passes defensed. Notched a sack, two quarterback pressures, two forced fumbles and a fumble returned for a touchdown. Started the postseason contest and registered three tackles. Selected as a captain by his teammates. Ranked third in the NFL with 23 regular season interceptions since the beginning of the 2017 season. Named AFC Defensive Player of the Month for October after registering 27 tackles, three interceptions, including one returned for a touchdown, a fumble recovery for a touchdown, a forced fumble and seven passes defensed. Led or tied for the team lead in passes defensed five times (vs. IND, at NYJ, at JAX, vs. BUF, at IND). Led the team in tackles once (at NE). Led the team in sacks once (at NE). Tied for the team lead in quarterback pressures once (at NE). Recorded his first career touchdown on a fumble return at Jacksonville (10/10/21). Posted his first career pick six at L.A. Rams (11/7/21). • Against Arizona (9/12), started at safety and collected two tackles and

to his second career Pro Bowl. Started all 17 games at safety and tied for

- an interception. Intercepted a Kyler Murray pass intended for Demetrius Harris and returned it 12 yards on third-and-three early in the third quarter.
- · Against Indianapolis (9/26), tallied five tackles and a team-best two passes defensed. Defended a pass intended for Zach Pascal at the goalline in the third quarter. Broke up a pass intended for Pascal over the middle late in the fourth quarter.
- At Jacksonville (10/10), compiled 11 tackles, an interception, another pass defensed and a fumble return for a touchdown. Became the ninth player in Titans/Oilers history with a fumble return for a touchdown and an interception in the same game. Gave the Titans an early 7-0 lead by recovering a Dan Arnold fumble that was forced by Elijah Molden and returning 30 yards for a touchdown early in the first quarter. Broke up a pass intended for Marvin Jones Jr. in the end zone in the fourth quarter. Ended the game with an interception of Trevor Lawrence in the end zone. With his 20th career interception, he moved past Keith Bulluck (19) and Miller Farr (19) for sole possession of 15th place on the franchise's career interception list.
- Against Buffalo (10/18), registered two tackles and an interception. Intercepted a Josh Allen pass that was deflected by Denico Autry and returned it to the Bills' 11-yard line in the second quarter. With an interception in back-to-back games, it marked the fourth time in his career he intercepted at least one pass in consecutive contests.
- Against Kansas City (10/24), collected four tackles with a forced fumble. Forced a Patrick Mahomes fumble that was recovered by Matthias Farley at the Titans' 48-yard line late in the second quarter.
- At Indianapolis (10/31), posted four tackles and three passes defensed, including an interception. Batted down a pass intended for Michael Pittman Jr. in the end zone in the first quarter. Broke up a pass intended for Mo Alie-Cox in the third quarter. Set up the Titans' game-winning field goal in overtime by intercepting a Carson Wentz pass intended for Pittman Jr. and returning it 14 yards to the Colts' 32-yard line.
- At L.A. Rams (11/7), tallied three tackles and an interception return for a touchdown. Increased the Titans lead to 14-3 by intercepting a Matthew Stafford pass intended for Robert Woods and returning 24 yards for a touchdown for his first career pick six. Logged his fifth consecutive game with either an interception, forced fumble or fumble recovery.
- Against New Orleans (11/14), collected five tackles with a pass defensed. Ended a Saints' drive by breaking up a third-and-seven pass intended for Kevin White late in the third quarter.
- Against Houston (11/21), totaled seven tackles. Registered his 500th career tackle.
- At New England (11/28), led the team with 12 tackles, including his first sack of the season. Teamed with Monty Rice to stuff Damien Harris for no gain on a rush up the middle in the first quarter. Halted a Patriots' drive by sacking Mac Jones for an 11-yard loss on third-and-eight in the third quarter.
- Against Jacksonville (12/12), posted five tackles and a pass defensed in the shutout victory. Broke up a deep pass intended for James O'Shaughnessy on a trick play in the third quarter.
- Against San Francisco (12/23), tallied six tackles with a forced fumble while helping limit All-Pro tight end George Kittle to just two receptions for 21 yards. Forced a JaMycal Hasty fumble that went out of bounds in the fourth quarter.
- Against Cincinnati (1/22), started his seventh career postseason contest and posted three tackles.

2020 (16/16, 1/1): Started all 16 games at safety and led the team with a career-high 111 tackles. Posted an interception, two quarterback pressures, a stop for loss, seven passes defensed and a forced fumble. Started the postseason contest and collected five tackles and a pass defensed. Selected as a captain by his teammates. Led or tied for the team lead in tackles four times (at DEN, vs. IND, at JAX, at GB). Led or tied for the team lead in passes defensed three times (at DEN, at CIN, vs. DET). Tied for the team lead in quarterback pressures once (at CIN).

- At Denver (9/14), started at safety and led the team with nine tackles. Also posted his first career forced fumble and a pass defensed. Gave the Titans offense great field position by forcing a Melvin Gordon III fumble that was recovered by Jeffery Simmons at the Broncos' 23-yard line early in the second quarter. Stuffed Gordon III for no gain on a rush off left end in the final stanza. Broke up a pass intended for Noah Fant late in the fourth quarter.
- At Minnesota (9/27), started at safety and registered four tackles and a pass defensed. Sealed the victory by popping loose a deep pass intended for Adam Thielen that was then intercepted by Amani Hooker late in the fourth quarter.
- Against Houston (10/18), started at safety and produced eight tackles. Stopped Brandin Cooks for no gain on a short pass near the goalline in the third guarter. Teamed with Jayon Brown to stonewall David Johnson for a two-yard loss on a rush off right tackle in the third stanza.
- Against Indianapolis (11/12), started at safety and led the team with 10 tackles. Teamed with Kenny Vaccaro to stuff Jonathan Taylor for no gain on a rush off left guard in the third quarter.
- At Baltimore (11/22), started at safety and totaled seven tackles and a pass defensed. Broke up a pass intended for Mark Andrews in the end zone in the first quarter.
- At Jacksonville (12/13), started at safety and led the team with 11 tackles.
- · Against Detroit (12/20), started at safety and produced 11 tackles, including his first interception of the season, a stop for loss and another pass defensed. Teamed with David Long Jr. to stuff Adrian Peterson for a one-yard loss on a rush off left guard in the first guarter. Broke up a pass intended for T.J. Hockenson late in the first quarter. Intercepted a Chase Daniel pass intended for Danny Amendola late in the fourth guarter.
- At Green Bay (12/27), started at safety and tied for the team lead with
- Against Baltimore (1/10) in the Wild Card game, started at safety and posted five tackles, a pass defensed and a quarterback pressure. Ended a Ravens' drive by breaking up a third-and-five pass intended for Mark Andrews in the first quarter.

2019 (16/16, 3/3): Started all 16 games for the third consecutive season and led the team and tied for fourth in the NFL with five interceptions. Tied for second on the squad with 10 passes defensed. Also posted 91 tackles, including two stops for loss, a quarterback pressure and five special teams tackles. Also caught one pass for 11 yards in 2019. Started all three postseason contests and registered 20 tackles, an interception and a special teams tackle. Selected as a captain by his teammates. Led or tied for the team lead in passes defensed four times (at ATL, vs. BUF, at IND, at HOU).

- At Cleveland (9/8), collected seven tackles and an interception. Intercepted a Baker Mayfield pass intended for Odell Beckham Jr. and returned it 28 yards early in the fourth quarter.
- At Atlanta (9/29), registered eight tackles and a team-best two passes defensed. Broke up a pass intended for Austin Hooper late in the third quarter.
- Against Buffalo (10/6), notched seven tackles and two passes defensed, including an interception. Set up the Titans' touchdown by intercepting a Josh Allen third-and-five pass in the third guarter. Halted a Bills' drive by knocking down a third-and-six pass intended for Dawson Knox late in the third quarter.
- At Denver (10/13), recorded three tackles and an interception. Notched a special teams tackle on coverage units. Halted a Broncos' drive by intercepting Joe Flacco's deep pass intended for Noah Fant and returning it 25 yards in the third quarter.
- Against L.A. Chargers (10/20), posted eight tackles and a pass defensed. Posted his first career reception on a fake punt. Halted the Chargers' opening drive by breaking up a fourth-and-two pass intended for Hunter Henry. Extended the Titans' opening scoring drive with an 11-yard reception from Brett Kern on the fake punt on fourth-and-eight in the opening stanza.
- · Against Jacksonville (11/24), notched a season-high 11 tackles and a special teams tackle on coverage units.
- At Indianapolis (12/1), posted four tackles, an interception and a quarterback pressure. Intercepted a Jacoby Brissett pass and returned it

- At Houston (12/29), recorded six tackles and an interception. Intercepted an A.J. McCarron pass intended for Jordan Akins late in the fourth quarter.
- At Baltimore (1/11), recorded 11 tackles and an interception. Intercepted a Lamar Jackson pass intended for Mark Andrews and returned it 31 yards setting up the Titans' opening touchdown in the first quarter. Stuffed Andrews for no gain on a short pass in the right flat early in the fourth quarter.

2018 (16/16): Started all 16 games for the second consecutive season and led the team with four interceptions. Ranked third on the team with 96 tackles and 10 passes defensed. Collected two sacks, four quarterback pressures and six special teams tackles. Also posted a 66-yard touchdown pass on a fake punt. Led the team in tackles once (vs. WAS). Tied for the team lead in passes defensed six times (at MIA, vs. PHI, at DAL, vs. NE, at NYG, vs. WAS). Tied for the team lead in quarterback pressures once (vs. NYJ). Tied for the team lead in sacks once (at NYG). Set a career-high with 16 tackles against Washington (12/22/18).

- Against Houston (9/16), tallied four tackles. Gave the Titans a 7-0 lead with a 66-yard touchdown pass to Dane Cruikshank on a fake punt early in the first quarter. It was the longest touchdown pass by a defensive player in the Super Bowl era. Byard became the first primarily defensive player in franchise history to record a touchdown pass. Posted a special teams stop on coverage units.
- Against Philadelphia (9/30), tied a then career-high with 10 tackles, and added a quarterback pressure and a pass defensed.
- Against Baltimore (10/14), amassed five tackles, an interception and two quarterback pressures. Registered two special teams stops on coverage units. Teamed with Jayon Brown to stop Hayden Hurst for no gain on a jet sweep in the first quarter. Collected his first interception of the season on a Joe Flacco pass that was deflected by Logan Ryan late in the second
- At Dallas (11/5), posted five tackles with an interception. Stuffed Ezekiel Elliott for a one-yard loss on a rush off right end early in the first quarter. Halted a potential Cowboys' scoring drive by intercepting a pass intended for Amari Cooper in the back of the end zone in the first quarter.
- · Against New England (11/11), notched five tackles and two passes defensed. Halted a Patriots' drive by knocking down a third-and-four pass intended for Jacob Hollister in the third guarter.
- Against Jacksonville (12/6), amassed three tackles, including a sack and a quarterback pressure. Ended a Jaguars' drive by sacking Cody Kessler for an eight-yard loss on third-and-nine in the first quarter.
- At N.Y. Giants (12/16), posted three tackles, including a sack, an interception and another pass defensed in the Titans' first shutout win since 2000. Collected a special teams tackle on coverage units. Ended the first half by sacking Eli Manning for a 10-yard loss on third-and-10. Halted a potential Giants' scoring drive by intercepting an Eli Manning pass intended for Russell Shepard on third-and-20 in the third quarter. Sealed the shutout by breaking up a fourth-and-goal pass intended for Evan Engram late in the fourth quarter.
- Against Washington (12/22), led the team with a career-best 16 tackles, an interception and another pass defensed. Broke up a deep pass over the middle intended for Michael Floyd in the third quarter. Intercepted a Josh Johnson third-and-three pass intended for Josh Doctson late in the fourth quarter.

2017 (16/16, 2/2): Selected first-team Associated Press All-Pro at safety and named to his first career Pro Bowl. Started all 16 games and tied for the NFL lead with eight interceptions. Ranked second on the team with 18 passes defensed and third on the squad with a career-high 87 tackles. Notched three quarterback pressures, four tackles for loss and two fumble recoveries. Started both postseason contests and led the team with 16 tackles. Named AFC Defensive Player of the Week after tallying eight tackles and two interceptions against Jacksonville (12/31/17). Named AFC Defensive Player of the Week after tying a single-game franchise record with three interceptions at Cleveland (10/22/17). His eight interceptions in 2017 were the most by any franchise player since Oilers cornerback Richard Johnson picked off eight passes in 1990. Collected his first career NFL interception at Houston (10/1/17). Tied a career-high with 10 tackles at Houston (10/1/17). Led or tied for the team lead in passes defensed six times (at JAX, at HOU, at CLE, vs. CIN, at PIT, vs. JAX).

• At Jacksonville (9/17), collected nine tackles and a pass defensed. Combined with Derrick Morgan to stonewall Leonard Fournette for no gain on a rush off left end in the second quarter. Halted a Jaguars' drive by 21 yards to the Colts' 14-yard line setting up a Titans' field goal in the third | batting down a pass intended for Marcedes Lews on third-and-14 in the third quarter.

- At Houston (10/1), tied a career-high with 10 tackles while posting a teambest two passes defensed, including his first career interception. Broke up a pass intended for DeAndre Hopkins in the second quarter. Halted a potential Texans' scoring drive by intercepting a Deshaun Watson pass intended for DeAndre Hopkins just before halftime.
- At Miami (10/8), totaled four tackles, including two stops for loss and a fumble recovery. Stuffed Jarvis Landry for no gain on a short pass in the first quarter. Recovered a Jay Ajayi fumble that was forced by Adoree' Jackson and returned it six yards in the second quarter. Stuffed Ajayi for a one-yard loss on a rush off right guard in the final stanza.
- At Cleveland (10/22), named AFC Defensive Player of the Week after posting two tackles, including a stop for loss and a career-high three interceptions. Tied a single-game franchise record with three interceptions and the feat had only happened nine previous times in team annals. Stonewalled Duke Johnson for a three-yard loss on a short pass in the second quarter. Halted a potential Browns' scoring drive by intercepting a DeShone Kizer pass intended for Rashard Higgins late in the second quarter. Intercepted Kizer for a second time by jumping in front of a pass intended for Bryce Treggs early in the third quarter. Collected his third interception of the afternoon by picking off a Cody Kessler pass intended for David Njoku on third-and-13 in the fourth quarter.
- Against Baltimore (11/5), collected six tackles, two interceptions and another pass defensed. With three interceptions at Cleveland and two interceptions against the Ravens, became the first player in franchise history to record five interceptions in a two-game span. Intercepted a Joe Flacco pass intended for Breshad Perriman after Logan Ryan deflected the ball in the first quarter. Hauled in his second interception of the afternoon by picking off a deep pass intended for Benjamin Watson early in the third quarter. Batted down a deep pass intended for Mike Wallace in the end zone late in the fourth quarter.
- At Indianapolis (11/26), registered four tackles and a fumble recovery. Set up the Titans' first touchdown by pouncing on a Marlon Mack fumble on the Colts' four-yard line in the third quarter.
- Against Jacksonville (12/31), named AFC Defensive Player of the Week after tallying eight tackles and two interceptions. Picked off a Blake Bortles pass intended for Allen Hurns on third-and-nine early in the fourth quarter. Sealed the victory by intercepting a Bortles pass intended for James O'Shaughnessy with 10 seconds left in the game.
- At Kansas City (1/6), started at safety and recorded six tackles in his first career postseason game. Stuffed Kareem Hunt for no gain on a short pass in the left flat in the second quarter.
- At New England (1/13), started at safety and finished second on the team with 10 tackles. Teamed with Avery Williamson to stop James White for no gain on a rush up the middle early in the second quarter.
- 2016 (16/7): Played in all 16 games with seven starts as a rookie and finished fifth on the team with 63 tackles. Ranked second on the squad with 10 special teams tackles. Collected a sack, five tackles for loss, three quarterback pressures and four passes defensed. Led or tied for the team lead in tackles twice (at SD, vs. GB). Tied for the team lead in passes defensed twice (vs. IND, at SD). Led or tied for the team lead in special teams tackles seven times (vs. MIN, at DET, at MIA, vs. JAX, at SD, at CHI, vs. DEN). Appeared in his first career NFL game against Minnesota (9/11/16). Made his first NFL start at safety against Green Bay (11/13/16).
- Against Minnesota (9/11), made his NFL debut as a reserve safety and collected four tackles, including a stop for loss. Notched a special teams tackle on coverage units. Burst through the line and stuffed Adrian Peterson for a five-yard loss on a rush off right tackle at the end of the third quarter.
- Against Jacksonville (10/27), played significant snaps as a reserve at safety and posted five tackles, including two stops for loss. Tied for the team lead with a special teams tackle. Pounced on Chris Ivory for no gain after the running back recovered his own fumble late in the first quarter.
   Stuffed Blake Bortles for a one-yard loss on a rush off left end in the final quarter.
- At San Diego (11/6), saw significant action as a reserve at safety and tied for the team lead with a career-best 10 tackles, including a stop for loss and a pass defensed. Tied for the team lead with a special teams tackle on coverage units. Ended a Chargers' drive by breaking up a third-and-two pass intended for Antonio Gates late in the second quarter. Stuffed Melvin Gordon for a two-yard loss on a rush off left guard late in the second quarter.
- Against Green Bay (11/13), made his first career NFL start at safety and notched a team-leading nine tackles, including a sack. Ended a Packers' drive by registering his first career sack when he dropped Aaron Rodgers

for an eight-yard loss on third-and-eight in the opening stanza.

- At Chicago (11/27), started at safety and registered seven tackles. Led the team with two special teams tackles on coverage units. Defended a deep pass intended for Cameron Meredith in the fourth quarter.
- Against Denver (12/11), started at safety and collected five tackles, two quarterback pressures and a pass defensed. Tied for the team lead with a special teams stop.
- Against Houston (1/1), started at safety and registered five tackles, including a stop for loss and a pass defensed. Broke up a pass intended for Alfred Blue in the first quarter. Stuffed Jonathan Grimes for no gain on a rush off left tackle on the final play of the first quarter. Stuffed Alfred Blue for no gain on a third-and-goal rush off right tackle in the fourth quarter.

### **COLLEGE:**

- During a four-year career at Middle Tennessee State, he appeared in 49 games and notched 46 starts at safety. He set school records with 19 career interceptions, 377 interception return yards and four interception returns for touchdowns. He finished sixth in MTSU history with 312 career tackles. In 49 career games, he had a hand in 25 turnovers (19 interceptions, five forced fumbles and one fumble recovery). Had 17 additional career passes defensed and five tackles for loss. He was twice named first-team All-Conference USA.
- As a senior (2015), appeared in 12 games with nine starts as a permanent team captain. Ranked fourth on the team with 66 tackles and led the squad with four interceptions and six additional pass breakups. Ranked second among safeties with 718 snaps played. Named first-team All-Conference USA for the second consecutive season. Against North Texas on Nov. 21, 2015, he set the Middle Tennessee State record with his 18th career interception. He picked off another pass the following week to finish his career with 19 interceptions.
- As a junior (2014), played and started all 12 games and led the team with six interceptions. Ranked fourth on the team with 66 tackles, including three tackles for loss, and added four pass breakups, two forced fumbles and a blocked kick. Ranked seventh nationally and first in Conference USA in interceptions. Played a team-high 980 snaps. Named first-team All-Conference USA.
- As a sophomore (2013), played and started all 13 games. Registered a
  career-best 106 tackles to finish second on the team. Led the team with
  five interceptions. Also finished with an additional five pass breakups, a
  forced fumble and a fumble recovery. Equaled his own school mark with
  two interceptions returned for touchdowns. Led the team with 996 snaps
  played. Voted honorable mention All-Conference USA.
- As a redshirt freshman (2012), started all 12 games and led the team with four interceptions. Tied for third on the team with 74 tackles and added two pass breakups, two forced fumbles and a hurry. Equaled the school record with two interception returns for touchdowns and set the single-season record for interception return yards with 167. Led the entire team with 925 total snaps played and had 80 or more snaps four times. Named FWAA Freshman All-American, second-team All-SBC. Against Troy (11/24), forced three turnovers in win with two interceptions and a forced fumble to go with a pass breakup and six tackles. Second pick went for 77 yards and game-winning score late in fourth quarter. Named the SBC Defensive Player of the Week and the College Performance Awards National Defensive Back of the Week.
- As a freshman (2011), redshirted.
- Graduated in May 2015 with a degree in liberal studies.

### PERSONAL:

- He splits time between Nashville and Lithonia, Ga., with his wife, Clarke, their daughter, Eliana, and their son, Kevin Leon Byard IV.
- Attended M.L. King (Lithonia, Ga.), where as a senior he totaled 94 tackles, two interceptions, two blocked punts, and two fumble recoveries on defense. On offense, he recorded 35 receptions for 723 yards and six touchdowns, as well as 245 rushing yards and two rushing touchdowns. Also returned 12 kickoffs for 350 yards and a touchdown.
- Voted Class AAAAA first-team all-state by the Atlanta Journal Constitution and the Associated Press. Earned all-region honors on offense and defense, while also garnering all-area and all-county accolades.
- · Also lettered in track as a high school athlete.
- Byard has three brothers and three sisters and is the second oldest of the group.
- List of favorites: (TV show) "Martin"; (movie) "Wolf of Wall Street" and "Paid in Full"; (musician or band) Future; (food) Philadelphia cheesesteaks and hot wings; (childhood sports teams) Philadelphia 76ers; (athlete as a child) Allen Iverson; and (guilty pleasure) late-night snacks.

- Follow Byard on Twitter at @KevinByard.
  Follow Byard on Instagram at @kb31\_savage.
  Born Kevin Leon Byard Jr. on Aug. 17, 1993 in Philadelphia, Pa.

										K	<b>(</b> =	VII	1	3 <b>Y</b>	Ά	RD	'S	GAI	ME-	B)	/-G	A	ИE												
2016 Ter	nessee	Titans																Nov 26	@ Hou	L	S	4	2	2	0.0	0.0	0	0	0	0	0	0	0 0	) 0	1
Date	Орр	W/L	P/S	Tot S	Solo A	Asst	Sk	- Yds	QBP	TFL	Int-	/ds -T[	PD	FF	FR-Y	/ds S	pΤ	Dec 2	NYJ	W	S	5	2	3	0.0	0.0	1	0	0	0	0	0	0 0	0	1
Sept 11	Min	L	p	4	3	1	0.0	0.0	0	1	0	0 (	0 (	0	0	0	1	Dec 6	Jax	W	S	3	2	1	1.0	8.0	1	0	0	0	0	0	0 0	0	0
Sept 18	@ Det	W	p	2	2	0	0.0	0.0	0	0	0	0 (	0 (	0	0	0	2	Dec 16	@ NYG	W	S	3	2	1	1.0	10.0	0	0	1	0	0	2	0 0	0	1
Sept 25	Oak	L	p	3	3	0	0.0	0.0	0	0	0	0 (	0 (	0	0	0	1	Dec 22	Was	W	S	16	10	6	0.0	0.0	0	0	1	1	0	2	0 0	0	0
Oct 2	@ Hou	L	p	1	1	0	0.0	0.0	0	0	0	0 (	0 (	0	0	0	0	Dec 30	Ind	L	S	10	6	4	0.0	0.0	0	0	0	0	0	0	0 0	) 0	0
Oct 9	@ Mia	W	p	2	2	0	0.0	0.0	0	0	0	0 (	0 (	0	0	0	1	Totals		9-7	16/16	96	64	32	2.0	18.0	4	0	4	1	0	10	0 0	0	6
Oct 16	Cle	W	р	2	2	0	0.0	0.0	0	0	0	0 (	0	0	0	0	0																		
Oct 23	Ind	L	р	0	0	0	0.0	0.0	0	0	0	0 (	) 1	0	0	0	0	2019 Te	nnessee	Titan:	S														
Oct 27	Jax	W	p	5	3	2	0.0	0.0	0	2	0	0 (		0	0	0	1	Date	Орр	W/L	P/S	Tot 9	Solo A	sst		- Yds	QBP	TFL	Int-	Yds	-TD	PD F	F FR	- Yds	SpT
Nov 6	@ SD	L	p	10	5	5	0.0	0.0	0	1	0	0 (		0	0	0	1	Sept 8	@ Cle	W	S	7	3	4	0.0	0.0	0	0	1	28	0	1	0 0	0	0
Nov 13	GB	W	S	9	7	2	1.0	8.0	0	0	0	0 (		0	0	0	0	Sept 15	Ind	L	S	4	4	0	0.0	0.0	0	0	0	0	0	0	0 0	-	
Nov 20	@ Ind	L	S	2	1	1	0.0	0.0	0	0	0	0 (		0	0	0	0	Sept 19	@ Jax	L	S	5	4	1	0.0	0.0	0	1	0	0	0	-	0 0	0	0
Nov 27	@ Chi	W	S	7	4	3	0.0	0.0	0	0	0	0 (	, ,	0	0	0	2	Sept 29	@ Atl	W	S	8	5	3	0.0	0.0	0	0	0	0	0	_	0 0	0	0
Dec 11	Den	W	S	5	3	2	0.0	0.0	2	0	0	0 (	, ,	0	0	0	1	Oct 6	Buf	L	S	7	5	2	0.0	0.0	0	0	1	5	0	_	0 0	-	0
Dec 18	@ KC	W	S	4	2	2	0.0	0.0	1	0	0	0 (		0	0	0	0	Oct 13	@ Den	L	S	3	3	0	0.0	0.0	0	0	1	25	0		0 0		1
Dec 24	@ Jax	L	S	2	2	0	0.0	0.0	0	0	0	0 (		0	0	0	0	Oct 20	LAC	W	S	8	4	4	0.0	0.0	0	0	0	0	0		0 0	-	-
Jan 1	Hou	W	S	5	2	3	0.0	0.0	0	1	0	0 (		0	0	0	0	Oct 27	TB	W	S	3	3	0	0.0	0.0	0	1	0	0	0	•	0 0		0
Totals		9-7	16/7	63	42	21	1.0	8.0	3	5	0	0 (	) 4	0	0	0	10	Nov 3	@ Car	L	S	6	3	3	0.0	0.0	0	0	0	0	0	1	0 0	0	1
																		Nov 10	KC	W	S	6	5	1	0.0	0.0	0	0	0	0	0	•	0 0		0
2017 Ter																	_	Nov 24	Jax	W	S	11	4	7	0.0	0.0	0	0	0	0	0	0	0 0	0	1
Date	Орр	W/L	P/S	Tot S				- Yds	QBP			/ds -TI			FR - \		pΤ	Dec 1	@ Ind	W	S	4	1	3	0.0	0.0	1	0	1	21	0	1	0 0	0	0
Sept 10	Oak	L	S	9	7	2	0.0	0.0	1	0	0	0 (		0	0	0	0	Dec 8	@ Oak	W	S	8	5	3	0.0	0.0	0	0	0	0	0	0	0 0	0	0
Sept 17	@ Jax	W	S	9	8	1	0.0	0.0	0	0	0	0 (	) 1	0	0	0	0	Dec 15	Hou	L	S	2	1	1	0.0	0.0	0	0	0	0	0	0	0 0	0	0
Sept 24	Sea	W	S	1	0	1	0.0	0.0	1	0	0	0 (	) 1	0	0	0	0	Dec 22	NO	L	S	3	3	0	0.0	0.0	0	0	0	0	0	0	0 0	0	1
Oct 1	@ Hou	L	S	10	5	5	0.0	0.0	0	0	1	7 (	) 2	0	0	0	0	Dec 29	@ Hou	W	S	6	4	2	0.0	0.0	0	0	1	0	0	1	0 0	) 0	0
Oct 8	@ Mia	L	S	4	3	1	0.0	0.0	0	2	0	0 (	0	0	1	6	0	Totals		9-7	16/16	91	57	34	0.0	0.0	1	2	5	79	0	10	0 0	0	5
Oct 16	Ind	W	S	3	3	0	0.0	0.0	0	0	0	0 (	0 (	0	0	0	0	Playoffs	<b>i</b>																
Oct 22	@ Cle	W	S	2	2	0	0.0	0.0	0	1	3	60 (	) 3	0	0	0	0	Jan 4	@ NE	W	S	5	4	1	0.0	0.0	0	0	0	0	0	0	0 0	0	1
Nov 5	Bal	W	S	6	4	2	0.0	0.0	0	0	2	33	) 3	0	0	0	0	Jan 11	@ Bal	W	S	11	8	3	0.0	0.0	0	0	1	31	0	1	0 0	0	0
Nov 12	Cin	W	S	5	3	2	0.0	0.0	0	1	0	0 (	) 2	0	0	0	0	Jan 19	@ KC	L	S	4	3	1	0.0	0.0	0	0	0	0	0	0	0 0	0	0
Nov 16	@ Pit	L	S	1	1	0	0.0	0.0	0	0	0	0 (	) 3	0	0	0	0	Totals		2-1	3/3	20	15	5	0.0	0.0	0	0	1	31	0	1	0 0	0	1
Nov 26	@ Ind	W	S	4	3	1	0.0	0.0	0	0	0	0 (	0 (	0	1	0	0																		
Dec 3	Hou	W	S	8	6	2	0.0	0.0	0	0	0	0 (	) 1	0	0	0	0	2020 Te	nnessee	Titan	S														
Dec 10	@ Ari	L	S	6	4	2	0.0	0.0	0	0	0	0 (	0 (	0	0	0	0	Date	Орр	W/L	P/S	Tot S	Solo A	sst	Sk	- Yds	QBP	TFL	Int-	Yds	-TD	PD F	F FR	- Yds	SpT
Dec 17	@ SF	L	S	5	4	1	0.0	0.0	0	0	0	0 (		0	0	0	0	Sept 14	@ Den	W	S	9	8	1	0.0	0.0	0	0	0	0	0	1	1 0	0	0
Dec 24	LAR	L	S	6	4	2	0.0	0.0	1	0	0	0 (		0	0	0	0	Sept 20	Jax	W	S	3	2	1	0.0	0.0	0	0	0	0	0	0	0 0	0	0
Dec 31	Jax	W	S	8	7	1	0.0	0.0	0	0	2	30 (		0	0	0	0	Sept 27	@ Min	W	S	4	1	3	0.0	0.0	0	0	0	0	0	1	0 0	0	0
Totals		9-7	16/16	87	64	23	0.0	0.0	3	4	8	130	18	0	2	6	0	Oct 13	Buf	W	S	2	2	0	0.0	0.0	0	0	0	0	0	1	0 0	0	0
Playoffs																		Oct 18	Hou	W	S	8	6	2	0.0	0.0	0	0	0	0	0	0	0 0	0	0
Jan 6	@ KC	W	S	6	5	1	0.0	0.0	0	0	0	0 (		0	0	0	0	Oct 25	Pit	L	S	6	6	0	0.0	0.0	0	0	0	0	0	0	0 0	0	0
Jan 13	@ NE	L	S	10	9	1	0.0	0.0	0	0	0	0 (			0	0	0	Nov 1	@ Cin	L	S	7	4	3	0.0	0.0	1	0	0	0	0	1	0 0	0	0
Totals		1-1	2/2	16	14	2	0.0	0.0	0	0	0	0 (	0	0	0	0	0	Nov 8	Chi	W	S	7	4	3	0.0	0.0	1	0	0	0	0	0	0 0	0	0
																		Nov 12	Ind	L	S	10	6	4	0.0	0.0	0	0	0	0	0	0	0 0	0	0
2018 Ter																		Nov 22	@ Bal	W	S	7	5	2	0.0	0.0	0	0	0	0	0	1	0 0	0	0
Date	Орр	W/L	P/S	Tot S	Solo A	Asst	_	- Yds	QBP			/ds -TI	PD		FR - \	/ds S	pΤ	Nov 29	@ Ind	W	S	7	7	0	0.0	0.0	0	0	0	0	0	0	0 0	0	0
Sept 9	@ Mia	L	S	5	4	1	0.0	0.0	0	0	0	0 (	) 1	0	0	0	0	Dec 6	Cle	L	S	6	4	2	0.0	0.0	0	0	0	0	0	0	0 0	0	0
Sept 16	Hou	W	S	4	3	1	0.0	0.0	0	0	0	0 (		0	0	0	1	Dec 13	@ Jax	W	S	11	8	3	0.0	0.0	0	0	0	0	0	0	0 0	0	0
Sept 23	@ Jax	W	S	2	1	1	0.0	0.0	0	0	0	0 (	0 (	0	0	0	0	Dec 20	Det	W	S	11	6	5	0.0	0.0	0	1	1	0	0	2	0 0	0	0
Sept 30	Phi	W	S	10	7	3	0.0	0.0	1	0	0	0 (	) 1	0	0	0	0	Dec 27	@ GB	L	S	9	6	3	0.0	0.0	0	0	0	0	0	0	0 0	0	0
Oct 7	@ Buf	L	S	7	6	1	0.0	0.0	0	0	0	0 (	0 (	0	0	0	0	Jan 3	@ Hou	W	S	4	4	0	0.0	0.0	0	0	0	0	0	0	0 0	) 0	0
Oct 14	Bal	L	S	5	2	3	0.0	0.0	1	0	1	0 (	) 1	0	0	0	2	Totals		11-5	16/16	111	79	32	0.0	0.0	2	1	1	0	0	7	1 0	0	0
Oct 21	@ LAC	L	S	4	2	2	0.0	0.0	0	0	0	0 (	0 (	0	0	0	0	Playoffs	i																
Nov 5	@ Dal	W	S	5	4	1	0.0	0.0	0	0	1	0 (	) 1	0	0	0	0	Jan 10	Bal	L	S	5	2	3	0.0	0.0	1	0	0	0	0	1	0 0	) 0	0
Nov 11	NE	W	S	5	4	1	0.0	0.0	0	0	0	0 (	) 2	0	0	0	0	Totals		0-1	1/1	5	2	3	0.0	0.0	1	0	0	0	0	1	0 0	0	0
Nov 18	@ Ind	L	S	8	7	1	0.0	0.0	0	0	0	0 (	0 (	0	0	0	0																		

Date   Opp   W/L   P/S   Tot Solo Asst   Sk - Yds   QBP   TFL   Int- Yds - TD   PD   FF   FR - Yds   SpT	0 0 0 0 0 0 0 0 0 0 0 0 0 0 0 0 0 1 0 0 0 1
Sept 12	0 0 0 0 0 0 0 0 0 0 0 0 0 1 0 0
Sept 19 @ Sea W S 3 2 1 0.0 0.0 0 0 0 0 0 0 0 0 0 0 0 0 0 0 0	0 0 0 0 0 0 0 0 0 0 0 1 0 0 0 1
Sept 26 Ind W S 5 4 1 0.0 0.0 0 0 0 0 0 0 0 0 0 0 0 0 0 0 0	0 0 0 0 0 0 0 1 0 0 0 1
Oct 3	0 0 0 0 0 1 0 0 0 1
Oct 10 @ Jax W S 11 8 3 0.0 0.0 0 0 1 0 0 2 0 1 30t 0 Oct 18 Buf W S 2 1 1 1 0.0 0.0 0 0 1 16 0 1 0 0 2 0 1 30t 0 Oct 24 KC W S 4 4 0 0.0 0.0 0 0 0 1 14 0 3 0 0 0 Oct 24 KC W S 4 4 0 0.0 0.0 0 0 0 1 14 0 3 0 0 0 Oct 31 @ Ind W S 4 4 0 0.0 0.0 0 0 0 1 14 0 3 0 0 0 Oct 31 @ Ind W S 3 3 0 3 0.0 0.0 0 0 1 14 0 3 0 0 0 Nov 7 @ LAR W S 3 3 0 3 0.0 0.0 0 0 1 14 0 3 0 0 0 Nov 14 NO W S 5 2 3 0.0 0.0 0 0 0 1 24t 1 1 1 0 0 0 0 Nov 24 Hou L S 7 3 4 0.0 0.0 0 0 0 0 0 0 0 0 0 0 0 Nov 24 Hou L S 7 3 4 0.0 0.0 0 0 0 0 0 0 0 0 0 0 0 Oct 32 W S 5 2 3 0.0 0.0 0 0 0 0 0 0 0 0 0 0 0 Oct 32 W S 5 2 3 0.0 0.0 0 0 0 0 0 0 0 0 0 0 0 Oct 34 KC W S 4 3 1 0.0 0.0 0 0 0 0 0 0 0 0 0 0 0 Oct 34 KC W S 4 3 1 0.0 0.0 0 0 0 0 0 0 0 0 0 0 Oct 34 KC W S 4 3 1 0.0 0.0 0 0 0 0 0 0 0 0 0 0 Oct 34 KC W S 4 3 1 0.0 0.0 0 0 0 0 0 0 0 0 0 0 Oct 34 KC W S 4 3 1 0.0 0.0 0 0 0 0 0 0 0 0 0 0 Oct 34 KC W S 4 3 1 0.0 0.0 0 0 0 0 0 0 0 0 0 0 0 Oct 34 KC W S 4 3 1 0.0 0.0 0 0 0 0 0 0 0 0 0 0 0 Oct 34 KC W S 5 2 3 0.0 0.0 0 0 0 0 0 0 0 0 0 0 0 0 Oct 34 KC W S 5 2 3 0.0 0.0 0 0 0 0 0 0 0 0 0 0 0 0 Oct 34 KC W S 5 2 3 0.0 0.0 0 0 0 0 0 0 0 0 0 0 0 0 0 0 Oct 34 KC W S 5 2 3 0.0 0.0 0 0 0 0 0 0 0 0 0 0 0 0 0 0 0	0 0 0 1 0 0 0 1
Oct 18 Buf W S 2 1 1 1 0.0 0.0 0 0 1 16 0 1 0 0 0 0 0 0 0 0 0 0 0 0 0	0 1 0 0 0 1
Oct 24 KC W S 4 4 0 0.0 0.0 0 0 0 0 0 0 0 1 0 0 0 0 0 0 0	0 1
Oct 31	0 1
Nov 7 @ LAR W S 3 0 0 0 0 0 0 1 24t 1 1 0 0 0 0 0 0 0 0 0 0 0 0 0 0 0 0 0	
Nov 14 NO W S 5 2 3 0.0 0.0 0 0 0 0 0 1 0 0 0 0 0 0 0 0 0 0	0 2
Nov 21 Hou L S 7 3 4 0.0 0.0 0 0 0 0 0 0 0 0 0 0 0 0 0 0 0	
Nov 28 @ NE L S 12 9 3 1.0 11.0 2 1 0 0 0 0 0 0 0 0 0 0 0 0 0 0 0 0 0	
Dec 12 Jax W S 5 2 3 0.0 0.0 0 0 0 0 0 1 0 0 0 0 0 0 Sept 10 ® NO L S 8 5 3 0.0 0.0 0 0 0 0 0 0 0 0 0 0 0 0 0 0 0	
Dec 12 Jax W S 5 2 3 0.0 0.0 0 0 0 0 0 1 0 0 0 0 0 0 Sept 10 ® NO L S 8 5 3 0.0 0.0 0 0 0 0 0 0 0 0 0 0 0 0 0 0 0	Yds SpT
Dec 19 @ Pit L S 4 3 1 0.0 0.0 0 0 0 0 0 0 0 0 0 0 0 0 0 0 0	0 0
Dec 23 SF W S 6 4 2 0.0 0.0 0 0 0 0 0 0 1 0 0 0 Sept 24 @ Cle L S 2 1 1 0.0 0.0 0 0 0 0 0 0 0 0 0 0 0 0 0 0	0 0
Jan 2       Mia       W       S       4       3       1       0.0       0.0       0 <td< th=""><th>0 0</th></td<>	0 0
Jan 9       @ Hou W S       5       3       2       0.0       0.0       0	
Totals         12-5 17/17 88 57 31 1.0 11.0 2 1 5 66 1 13 2 1 30t 0         Oct 15 Bal Oct 29 Atl           Playoffs         Jan 22 Cin         L S 3 3 3 0 0.0 0.0 0.0 0 0 0 0 0 0 0 0 0 0	
Playoffs         Oct 29 Atl           Jan 22 Cin         L         S         3         3         0         0.0         0	
Jan 22 Cin L S 3 3 0 0.0 0.0 0 0 0 0 0 0 0 0 0 0 0 0 0	
Nov 19 @ Jax	
2022 Tennessee Titans Nov 26 Car	
Date Opp WIL P/S Tot Solo Asst Sk - Yds QBP TFL Int-Yds -TD PD FF FR-Yds SpT Dec3 Ind	
Sept 11 NYG L S 12 8 4 0.0 0.0 0 0 0 0 0 0 0 0 0 Dec11 @ Mia	
Sept 19 @ Buf L S 7 6 1 0.0 0.0 1 0 0 0 0 0 0 0 0 0 0 Dec 17 Hou	
Sept 25 LV W S 4 1 3 0.0 0.0 0 0 1 24 0 1 0 0 0 0 Dec 24 Sea	
Sept 25 LV W S 4 1 3 0.0 0.0 0 0 1 24 0 1 0 0 0 0 0 0 Dec 31 @Hou	
Oct 9 @ Was W S 8 6 2 0.0 0.0 0 0 0 0 0 0 0 0 0 0 0 0 0 Jan 6/7 Jax	
Oct 30 @ Hou W S 4 3 1 0.0 0.0 0 0 0 0 0 0 0 0 0 0 0 1	0 0

					KE	VIN	BYA	RD'	S NF	L SI	ATI	STIC	S						
REGUI	LAR SEASON	ı		TAC	KLES			INTERCEPTIONS FUMBLES											
Year	Team	GP	GS	Tot	Solo	Asst	Sk	Yds	QBP	TFL	No	Yds	Lg	TD	PD	FF	FR	Yds	SpT
2016	Tennessee	16	7	63	42	21	1.0	8.0	3	5	0	0	Ö	0	4	0	0	0	10
2017	Tennessee	16	16	87	64	23	0.0	0.0	3	4	8	130	33	0	18	0	2	6	0
2018	Tennessee	16	16	96	64	32	2.0	18.0	4	0	4	1	1	0	10	0	0	0	6
2019	Tennessee	16	16	91	57	34	0.0	0.0	1	2	5	79	28	0	10	0	0	0	5
2020	Tennessee	16	16	111	79	32	0.0	0.0	2	1	1	0	0	0	7	1	0	0	0
2021	Tennessee	17	17	88	57	31	1.0	11.0	2	1	5	66	24t	1	13	2	1	30t	0
2022	Tennessee	17	17	106	69	37	0.0	0.0	2	0	4	57	28	0	6	0	0	0	2
2023	Tennessee	3	3	22	13	9	0.0	0.0	0	0	0	0	0	0	0	0	0	0	0
NFL To	otals	117	108	664	445	219	4.0	37.0	17	13	27	333	33	1	68	3	3	36	22
PLAYO	nees			TAC	KLES						INT	ERCE	DTIOI	NC		EIIN	/BLES	2	
		CD	CC				CI,	Vda	OPP	TEI					DD				CnT
Year	Team	GP	GS	Tot		Asst	Sk	Yds		TFL	No	Yds	Lg	TD	PD	FF	FR		
2017	Tennessee	2	2	16	14	2	0.0	0.0	0	0	0	0	0	0	0	0	0	0	0
2019	Tennessee	3	3	20	15	5	0.0	0.0	0	0	1	31	31	0	1	0	0	0	1
2020	Tennessee	1	1	5	2	3	0.0	0.0	1	0	0	0	0	0	1	0	0	0	0
2021	Tennessee	1	1	3	3	0	0.0	0.0	0	0	0	0	0	0	0	0	0	0	0
NFL To	otals	7	7	44	34	10	0.0	0.0	1	0	1	31	31	0	2	0	0	0	1

### Single-Game Highs

Tackles - 16 vs. Washington (12/22/18)

Interceptions - 3 at Cleveland (10/22/17)

Sacks - 1 (Four times, last at New England 11/28/21)

Tackles for Loss - 2 (Twice, last at Miami 10/8/17)

Quarterback Pressures - 2 (Twice, last at New England 11/28/21)

Forced Fumble - 1 (Three times, last vs. San Francisco 12/23/21) Fumble Recovery - 1 (Three times, last at Jacksonville 10/10/21)

Passes Defensed - 3 (Four times, last at Indianapolis 10/31/21) Special Teams Tackles - 2 (Three times, last vs. Baltimore 10/14/18)

### **Playoff Single-Game Highs**

Tackles - 11 at Baltimore (1/11/20)

Interceptions - 1 at Baltimore (1/11/20)

Passes Defensed - 1 (Twice, last vs. Baltimore 1/10/21)

Special Teams Tackles - 1 at New England (1/4/20)

### **Additional Statistics**

Pass Attempts - 1 for 66 yards and a touchdown vs. Houston (9/16/18)

Receptions - 1 for 11 yards vs. L.A. Chargers (10/20/19)

Touchdowns - 2 (30-yard fumble return at Jacksonville,

10/10/21; 24-yard interception return at L.A. Rams, 11/7/21)



# 45 CHANCE CAMPBELL

LINEBACKER • 6'2" • 232 LBS • COLLEGE: MISSISSIPPI

ACQUIRED: 6TH ROUND - 2022 • NFL EXPERIENCE (NFL/TITANS): 2/2

**HOMETOWN: ELLICOTT CITY, MD.** 

GAMES PLAYED/GAMES STARTED: 1/0 (PLAYOFFS: 0/0)

PRO: The Titans selected Chance Campbell in the sixth round (219th overall) of the 2022 NFL Draft. The 6-foot-2-inch, 232-pound defender possesses the aggressive instincts required to compete at the NFL level. The Ellicott City, Md., native played his final college season at Ole Miss (2021) where he started all 13 games and led the team with 109 tackles. He added six sacks, 11 quarterback pressures, 12.5 tackles for loss, two passes defensed, three forced fumbles and led the SEC with three fumble recoveries while with the Rebels. Campbell transferred to Ole Miss from Maryland where he played three seasons (2018-20) and amassed 107 tackles, 1.5 sacks, 10 tackles for loss, one interception, four passes defensed, one forced fumble and one fumble recovery in 25 games.

#### **CAREER HIGHLIGHTS:**

 In 2021, Campbell led Mississippi with 109 tackles on the season, led the SEC and ranked third nationally with three fumble recoveries, and ranked second in the SEC with three forced fumbles.

#### **TITANS TIDBITS:**

- Prior to transferring to Mississippi, Campbell played three seasons at Maryland and was teammates with fellow 2022 draft pick Chig Okonkwo.
- Participated in Uplifting Athletes and Reps for Rare Diseases at the Combine, raising over \$9,000 on the broad jump (10 feet, 7 inches). It was the most money raised of any participating player.
- During the COVID-19 pandemic, Campbell tried to learn how to play the guitar, but is "awful at it."
- Despite only being in Mississippi for six months, Campbell said the transfer was "fantastic" for him to get familiarized with uprooting and moving somewhere new. "I lived in Maryland my entire life, so going away to a new town and living off by yourself and being around new people and having to kind of re-establish yourself, those are all things that I'm going to have to do at the next level. I got a pretty good test run at it and I think that set me up pretty well."
- Campbell excelled at lacrosse in high school and initially visited Maryland for lacrosse prior to committing to football. He even entertained being a dual-sport athlete at Maryland.
- His younger brother, Trace, is a quarterback at the University of Alabama-Birmingham.
- He is close friends with former Maryland teammate and current Colts running back Jake Funk.

#### **CAREER TRANSACTIONS:**

- The Ellicott City, Md., native was selected by the Titans in the sixth round (219th overall) of the 2022 NFL Draft.
- Waived by the Titans on Aug. 29, 2023 and signed to the team's practice squad a day later.
- Signed by the Titans to their active roster from the practice squad on Sept. 22, 2023.

#### **SEASON RECAPS:**

2023 (1/0): Made his NFL debut at Cleveland (9/24/23).

 At Cleveland (9/24), played as a reserve at linebacker and tallied two tackles in his first career NFL contest. Registered a special teams stop on coverage units. Halted a Browns' drive by combining with Kyle Peko to stuff Pierre Strong Jr. for no gain on a third-and-one rush late in the final stanza

2022 (0/0): Placed on injured reserve on Sept. 9, 2022 and missed his

entire rookie season.

#### COLLEGE:


- In one season at Mississippi (2021), Campbell started all 13 games and led the team with 109 tackles. He added six sacks, 11 quarterback pressures, 12.5 tackles for loss, two passes defensed, three forced fumbles and led the SEC with three fumble recoveries while with the Rebels. Transferred to Mississippi from Maryland where he played three seasons (2018-20) and amassed 107 tackles, 1.5 sacks, 10 tackles for loss, one interception, four passes defensed, one forced fumble and one fumble recovery in 25 games.
- As a senior (2021), started all 13 games in his first season with the Rebels. Led the team with 109 tackles, and also posted six sacks, 11 quarterback pressures, 12.5 tackles for loss, two passes defensed, led the SEC and ranked third nationally with three fumble recoveries, and ranked second in the SEC with three forced fumbles. Transferred to Mississippi from Maryland.
- As a junior (2020), saw action in five games and made four starts. Led the squad with 43 tackles and added 1.5 sacks, 5.5 tackles for loss and one fumble recovery returned for a touchdown. Earned All-Big Ten honorable mention recognition.
- As a sophomore (2019), played in 10 games and made two starts. Amassed 54 tackles, 4.5 tackles for loss, one interception, four passes defensed and one forced fumble.
- As a freshman (2018), saw action in 11 games and registered 10 tackles.
- Graduated from Maryland in 2021 with a degree in finance and pursued a master's degree in higher education at Mississippi.

- Attended Calvery Hall (Md.) High School where he was a consensus three-start recruit.
- Was a first-team All-MIAA A conference selection as a junior.
- · Rated the 20th overall player in the state of Maryland by Rivals.
- Also played lacrosse and helped lead his team to a MIAA conference title as a junior.
- Son of Rick and Kati Campbell.
- Has two brothers and one sister.
- Follow Campbell on Twitter and Instagram at @ccam42.
- Born Chance Dixon Campbell on Oct. 8, 1999 in Ellicott City, Md.

2022 Ter	nessee	Titans																	2023 Te	nessee	Titans	3														
Date	Орр	W/L	P/S	Tot S	olo A	sst	Sk -	Yds (	QBP	TFL	Int-	Yds -	TD F	D F	FF	R - Yo	ls S	pΤ	Date	Орр	W/L	P/S	Tot S	Solo A	sst	Sk	- Yds	QBP	TFL	Int-	Yds -	íD P	D FF	FR-	Yds	Sp
Sept 11	NYG	L																	Sept 10	@ NO	L	PS														
Sept 19	@ Buf	L																	Sept 17	LAC	W	PS														
Sept 25	LV	W																	Sept 24	@ Cle	L	р	2	1	1	0.0	0.0	0	0	0	0	0	0 0	0 (	0	
Oct 2	@ Ind	W																	Oct 1	Cin																
Oct 9	@ Was		IR																Oct 8	@ Ind																
Oct 23	Ind		IR																Oct 15	Bal																
Oct 30	@ Hou	W																	Oct 29	Atl																
Nov 6	@ KC		IR																Nov 2	@ Pit																
Nov 13	Den	W																	Nov 12	@ TB																
Nov 17	@ GB	W																	Nov 19	@ Jax																
Nov 27	Cin	L																	Nov 26	Car																
Dec 4	@ Phi	L	IR																Dec 3	Ind																
Dec 11	Jax	L	IR																Dec 11	@ Mia																
Dec 18	@ LAC		IR																Dec 17	Hou																
Dec 24	Hou	L																	Dec 24	Sea																
Dec 29	Dal	L																	Dec 31	@Hou																
Jan 7	@ Jax																		Jan 6/7	Jax																
Totals		7-10	0/0	0	0	0	0.0	0.0	0	0	0	0	0	0	0	0	0	0	Totals		1-2	1/0	2	1	1	0.0	0.0	0	0	0	0	0	0 0	0	0	

				Cł	IAN	CE C	AMI	PBE	LĽ'S	NFL	STA	ATIS	TIC:	•					
REGU	LAR SEASON	l		TAC	KLES						INT	ERCE	PTIOI	NS		FUN	/IBLE	S	
Year	Team	GP	GS	Tot	Solo	Asst	Sk	Yds	QBP	TFL	No	Yds	Lg	TD	PD	FF	FR	Yds	SpT
2022	Tennessee	0	0	0	0	0	0.0	0.0	0	0	0	0	Ō	0	0	0	0	0	0
2023	Tennessee	1	0	2	1	1	0.0	0.0	0	0	0	0	0	0	0	0	0	0	1
NFL T	otals	1	0	2	1	1	0.0	0.0	0	0	0	0	0	0	0	0	0	0	1
	-Game Highs s - 2 at Clevel		9/24/2	23)						,	'								

Special Teams Tackles - 1 at Cleveland (9/24/23)



# 36 JULIUS CHESTNUT

RUNNING BACK • 5'11" • 228 LBS • COLLEGE: SACRED HEART ACQUIRED: FREE AGENT - 2022 • NFL EXPERIENCE (NFL/TITANS): 2/2

**HOMETOWN: BOWIE, MD.** 

GAMES PLAYED/GAMES STARTED: 9/0 (PLAYOFFS: 0/0)

PRO: The Titans signed Julius Chestnut as an undrafted free agent following the 2022 NFL Draft to provide depth to the running back rotation. The 5-foot-11-inch, 228-pounder possesses excellent play strength as a bigger-bodied running back and also adds value on special teams. He appeared in six games as a rookie in 2022, recording nine rushing attempts for 12 yards, three receptions for 41 yards while returning 10 kickoffs for 215 yards. The Bowie, Md., native logged 593 carries for 3,467 yards (5.8-yard avg.) and 29 touchdowns over four seasons at Sacred Heart (2018-21).

#### **CAREER HIGHLIGHTS:**

- As a rookie in 2022, Chestnut saw action in six contests and rushed nine times for 12 yards, caught three passes for 41 yards and returned 10 kickoffs for 215 yards.
- In 2021, Chestnut averaged 205.2 all-purpose yards per contest, which ranked first in the FCS.
- As a sophomore in 2019, Chestnut set career-highs with 293 carries for 1,495 yards and 11 touchdowns. His 1,495 rushing yards were the second-most in program history and third-most in the nation.

#### **TITANS TIDBITS:**

- While at Sacred Heart, Chestnut interned for the school's athletic department and assisted with statistical analysis, marketing, and ticket sales
- His father, Keith, owns a landscaping company. Throughout high school and college summer breaks, Chestnut would wake up at 5 a.m. to help load trucks and lay mulch.
- Despite having the opportunity enter the transfer portal and play for a larger program, Chestnut chose to remain at FCS-level Sacred Heart because of his relationships at the school and within the program. "Everybody thinks about it," Chestnut said. "But I was like, why would I leave a place where people love me and care about me? If I left, would I get the same love that I get here? I don't think so. The coaches care about me and I care about them, as well. I've made a lot of good friends here, met a lot of good people, and there are a lot of connections I can make in the outside world from here. So I was like, no no way I can do that."

#### **CAREER TRANSACTIONS:**

- The Bowie, Md., native was signed by the Titans as an undrafted free agent on May 13, 2022.
- Waived by the Titans on Oct. 1, 2022 and signed to the team's practice squad two days later.
- Activated from the practice squad to the active roster standard elevation on Dec. 3, 2022.
- Activated from the practice squad to the active roster standard elevation on Dec. 10, 2022.
- Signed by the Titans to their active roster from the practice squad on Dec. 17, 2022.

#### **SEASON RECAPS:**

2023 (3/0): Has led the team in special teams tackles once in 2023 (vs. LAC).

- At New Orleans (9/10), saw action as a reserve at running back and on special teams.
- Against L.A. Chargers (9/17), led the team with two special teams tackles on coverage units.
- At Cleveland (9/24), saw limited action on special teams before leaving

the game with an injury in the first quarter.

**2022 (6/0):** Saw action in six games as a reserve at running back during his rookie campaign. Rushed nine times for 12 yards and caught three passes for 41 yards. Returned 10 kickoffs for 215 yards. Was inactive for the first three games of the season. Spent eight contests on the team's practice squad. Played in his first career NFL contest at Philadelphia (12/4/22).

- At Philadelphia (12/4), made his NFL debut as a reserve at running back and on special teams. Carried the ball fives times for 13 yards.
- Against Jacksonville (12/11), played as a reserve at running back and caught two passes for eight yards out of the backfield. Returned two kickoffs for 53 yards with a long return of 33 yards.
- Against Houston (12/24), returned four kickoffs for 85 yards.
- Against Dallas (12/29), played as a reserve at running back and rushed four times for minus one yard. Hauled in a reception for 33 yards. Returned one kickoff for 25 yards. Set up the Titans' first field goal with a 33-yard gain on a screen pass in the second quarter.
- At Jacksonville (1/7), saw action on special teams and returned two kickoffs for 46 yards.

#### **COLLEGE:**

- Appeared in 32 games over four seasons at Sacred Heart (2018-21) and logged 593 carries for 3,467 yards (5.8-yard avg.), including a career-long 86-yard carry, with 29 touchdowns. Made 28 receptions for 412 yards (14.7yard avg.) and five scores. Added 10 kick returns for 108 yards and two punt returns for 10 yards.
- As a senior (2021), played in five games and posted 91 rushes for 542 yards (6.0-yard avg.) and three touchdowns. Recorded a season-long rush of 39 yards. Caught two passes for 15 yards.
- As a junior (2020), appeared in four games and rushed 93 times for 717 yards (7.7-yard avg.) and eight scores. Posted a season-long rush of 69 yards and averaged 205.2 all-purpose yards per contest which led the FCS. Added eight catches for 171 yards and three touchdowns including a career-long 60-yard reception. Earned first-team All-American recognition by AP and FCS. Named Northeast Conference Offensive Player of the Year.
- As a sophomore (2019), saw action in 12 games and set career-highs with 293 carries for 1,495 yards and 11 touchdowns. His 1,495 rushing yards were the second-most in program history and third-most in the nation. Logged a career-long 86-yard rush. Also caught a career-high 14 passes for a career-best 179 yards and two scores and added two punt returns for 10 yards. Earned third-team All-American recognition by AP and first-team All-NEC honors. Recorded 100-yard rushing games in nine contests.
- As a freshman (2018), played in 11 games and rushed 116 times for 713 yards with seven touchdowns. Rushed for a season-long gain of 75 yards.
   Made four catches for 47 yards and added 10 kick returns for 108 yards including a long of 29 yards. Also made six tackles and one forced fumble on defense. Named the NEC Offensive Rookie of the Year
- Graduated from Sacred Heart in May 2022 with a degree in economics.

- Attended Archbishop Spalding (Md.) High School where he carried the ball 133 times for 817 yards and 13 touchdowns as a senior.
- Son of Nichelle and Keith Chestnut.
- Has one older sister, Torri.
- Follow Chestnut on Instagram at @j.chestnut7 and on Twitter at @juliuschestnut.

								J	ULI	US	C	HES	ST	NU	"	S GA	\ N	IE-I	BY-	GA	M									
2022 Ter	nes	see Tit	ans			RUS	SHING				R	ECEIVI	NG		ī	2023 Tei	nnes	see Tit	ans			RU	SHING				R	ECEIVI	NG	
Date		Opp	W/L	P/S	Att	Yds	Avg	Lg	TD	No	Yds	Avg	Lg	TD	ı	Date		Opp	W/L	P/S	Att	Yds	Avg	Lg	TD	No	Yds	Avg	Lg	TD
Sept 11		NYG	L	IA											ı	Sept 10	@	NO	L	p	0	0	-	0	0	0	0	-	0	0
Sept 19	@	Buf	L	IA											ı	Sept 17		LAC	W	p	0	0	-	0	0	0	0	-	0	0
Sept 25		LV	W	IA											ı	Sept 24	@	Cle	L	p	0	0	-	0	0	0	0	-	0	0
Oct 2	@	Ind	W	PS											ı	Oct 1		Cin												
Oct 9	@	Was	W	PS											ı	Oct 8	@	Ind												
Oct 23		Ind	W	PS											ı	Oct 15		Bal												
Oct 30	@	Hou	W	PS											ı	Oct 29		Atl												
Nov 6	@	KC	L	PS											ı	Nov 2	@	Pit												
Nov 13		Den	W	PS											ı	Nov 12	@	TB												
Nov 17	@	GB	W	PS											ı	Nov 19	@	Jax												
Nov 27		Cin	L	PS											ı	Nov 26		Car												
Dec 4	@	Phi	L	p	5	13	2.6	5	0	0	0	-	0	0	ı	Dec 3		Ind												
Dec 11		Jax	L	p	0	0	-	0	0	2	8	4.0	4	0	ı	Dec 11	@	Mia												
Dec 18	@	LAC	L	p	0	0	-	0	0	0	0	-	0	0	ı	Dec 17		Hou												
Dec 24		Hou	L	p	0	0	-	0	0	0	0	-	0	0		Dec 24		Sea												
Dec 29		Dal	L	p	4	-1	-0.3	1	0	1	33	33.0	33	0		Dec 31	@	Hou												
Jan 7	@	Jax	L	р	0	0	-	0	0	0	0	-	0	0		Jan 6/7		Jax												
Totals			7-10	6/0	9	12	1.3	5	0	3	41	13.7	33	0		Totals			1-2	3/0	0	0	-	0	0	0	0		0	0
															1															

			JULIU	S CHE	STNU	T'S N	FL STA	TISTIC	S				
REGULAR SEASO	N			RUSI	HING				RECE	IVING			
Year Team	GP	GS	No	Yds	Avg	Lg	TD	Att	Yds	Avg	Lg	TD	
2022 Tennessee	6	0	9	12	1.3	5	0	3	41	13.7	33	0	
2023 Tennessee	9 3	0	0	0	-	0	0	0	0	-	0	0	
NFL Totals	9	0	9	12	1.3	5	0	3	41	13.7	33	0	
REGULAR SEASO	N	Pl	JNT RET	URNS			KIC	KOFF RE	TURNS				
Year Team	No	FC	Yds	Avg	Lg	TD	No	Yds	Avg	Lg	TD		
2022 Tennessee	9 0	0	0	-	0	0	10	215	21.5	33	0		
NFL Totals	0	0	0	-	0	0	10	215	21.5	33	0		
Single-Game High	<u>s</u>												

Rushes - 5 at Philadelphia (12/4/22)

Rushing Yards - 13 at Philadelphia (12/4/22)

Long Rush - 5 at Philadelphia (12/4/22)

Receptions - 2 vs. Jacksonville (12/11/22)

Receiving Yards - 33 vs. Dallas (12/29/22)

Long Reception - 33 vs. Dallas (12/29/22)

Kickoff Returns - 4 vs. Houston (12/24/22)

Kickoff Return Yards - 85 vs. Houston (12/24/22)

Long Kickoff Return - 33 vs. Jacksonville (12/11/22)

### **Additional Statistics**

Special Teams Tackles - 2 (2023)



### 46 MORGAN COX

LONG SNAPPER • 6'4" • 233 LBS • COLLEGE: TENNESSEE ACQUIRED: UNRESTRICTED FREE AGENT (BAL) - 2021 NFL EXPERIENCE (NFL/TITANS): 14/3 • HOMETOWN: COLLIERVILLE, TENN GAMES PLAYED/GAMES STARTED: 202/0 (PLAYOFFS: 11/0)

Super Bowl: 2012



Pro Bowl: 2015, 2016, 2019, 2020, 2022



Captain: 2023

PRO: The Titans signed unrestricted free agent Morgan Cox during the 2021 offseason to add a veteran presence and experience to the long snapping position. In his first 13 NFL seasons, the 6-foot-4-inch, 233-pounder appeared in 199 regular season games, including all 17 games with the Titans in 2021 and 2022. The University of Tennessee product is widely considered one of the best at his position in the NFL and has been selected to five Pro Bowls, four as a member of the Baltimore Ravens and one in 2022 with the Titans. The Collierville, Tenn., native was originally signed as a rookie free agent by the Ravens following the 2010 NFL Draft.

#### **CAREER HIGHLIGHTS:**

- Cox, a five-time Pro Bowler, spent his first 11 NFL seasons (2010-20) with the Baltimore Ravens and appeared in 165 games and 10 postseason contests with the club.
- In 2011, Cox earned the Ravens' Ed Block Courage Award after returning from a significant injury suffered in 2010.

#### **TITANS TIDBITS:**

- March 7, 2013 was proclaimed "Morgan Cox Day" in his hometown of Collierville, Tenn.
- Cox played an integral part in the Baltimore Ravens' social justice initiatives. In 2018, he participated in the announcement of the HVAC donation from the Players' Social Justice Fund at Lakewood Elementary in Baltimore. In 2017, Cox took part in a police ride along with law enforcement officials in West Baltimore to meet with local youth and discuss topics surrounding social justice.
- Cox was an integral figure in the AFC Pro Bowl team's Kick-Tac-Toe victory at the 2023 Pro Bowl. He nailed all three targets from distance to win the competition for his team.
- Cox's wife, Lauren, is an actress and has appeared in Baltimore filmed TV shows "House of Cards" and "Veep" and on the drama "To-Do."
- Cox served as his high school's newspaper sports editor his final two years at Evangelical Christian High School in Memphis.

#### **CAREER TRANSACTIONS:**

- The Collierville, Tenn., native was originally signed by the Baltimore Ravens as a rookie free agent on May 6, 2010.
- Signed by the Titans as an unrestricted free agent on March 19, 2021.

#### **SEASON RECAPS:**

**2023 (3/0 - Tennessee):** Selected as a captain by his teammates. Played in his his 200th career regular season game at New Orleans (9/10/23).

- At New Orleans (9/10), served as the team's long snapper in his 200th career regular season contest.
- Against L.A. Chargers (9/17), executed all of his snaps, including for Nick Folk's 41-yard game-winning field goal in overtime.
- At Cleveland (9/24), saw action as a reserve at long snapper.

**2022 (17/0 - Tennessee):** Named to his fifth career Pro Bowl after playing in all 17 games as the long snapper. Collected a special teams stop.

- Against Indianapolis (10/23), executed all of his snaps, including on all four of Randy Bullock's field goals.
- At Houston (10/30), served as the team's long snapper appearing in his 200th combined regular season (189) and postseason (11) game.
- Against Houston (12/24), saw action as a reserve at long snapper and registered a special teams tackle on coverage units.

**2021 (17/0, 1/0 - Tennessee):** Saw action in all 17 games at long snapper in his first season with the Titans. Registered a special teams tackle. Played as a reserve in the postseason contest.

- Against Arizona (9/12), made his Titans debut handling snapping duties.
- At Seattle (9/19), served as the team's long snapper and produced the snap for Randy Bullock's game-winning 36-yard field goal in overtime.
- At Indianapolis (10/31), saw action as the team's long snapper and executed the snap for Randy Bullock's game-winning 44-yard field goal in overtime.
- Against New Orleans (11/14), saw action as a reserve at long snapper in his 175th career regular season contest.
- At New England (11/28), saw action at long snapper and collected a special teams tackle on coverage units.
- Against San Francisco (12/23), saw action as the team's long snapper and executed the snap for Randy Bullock's game-winning 44-yard field goal.
- Against Miami (1/2), served as the team's long snapper and executed the snaps for Randy Bullock's two field goals and four extra point makes.
- Against Cincinnati (1/22), played as a reserve at long snapper in his 11th career postseason contest.

**2020 (15/0, 2/0 - Baltimore):** Earned his fourth career Pro Bowl selection, helped Justin Tucker record his fifth consecutive season with at least 130 points, tying the NFL record of consecutive seasons with 130-plus points. Tucker connected on 26 of 29 field goals (89.7 percent) and was 52 of 53 on extra points (98.1 percent). Also snapped on all 51 of Sam Koch's 51 punts, who produced a 44.5 gross average and 42.5 net average. Koch was the NFL's only punter to place at least 20 punts (22) inside in the 20-yard line and have no more than one touchback.

- At Cleveland (12/14), snapped to holder Sam Koch on Justin Tucker's 55-yard game-winning field goal with two seconds remaining to give Baltimore a 45-42 lead in the victory.
- At Tennessee (1/10), snapped for Justin Tucker who drilled two of three field goals, including a 51-yarder to give Baltimore a 20-13 lead in the fourth quarter.

**2019 (16/0, 1/0 - Baltimore):** Selected to his third career Pro Bowl. Saw action in all 16 games and helped Justin Tucker record his fourth consecutive season scoring 141 points, connecting on 28 of 29 field goal attempts and 57 of 59 extra points. The Ravens produced the NFL's No.

- 1 scoring offense (33.2 ppg) and set a franchise record for points (531).
- Against Arizona (9/15), snapped for Justin Tucker to connect on all three field goal attempts, hitting from 33, 28 and 51 yards in the 23-17 win.
- At Pittsburgh (10/6), snapped for Justin Tucker, who kicked a 46-yard field goal in overtime to seal the Ravens' victory in the 26-23 win.
- Against Cincinnati (10/13), snapped for Justin Tucker, who booted a 40-yard field goal to become the fastest kicker in NFL history (118 games) to score 1,000 career points in the 23-17 victory.
- Against San Francisco (12/1), snapped for Justin Tucker, who nailed a 49-yard boot that marked his second game-winning field goal of the season.

**2018 (16/0, 1/0 - Baltimore):** Played in all 16 games and snapped on 65 punts, 36 extra points and 39 field goal attempts, helping the Ravens once again produce one of the NFL's top kicking units with Sam Koch and Justin Tucker. Also posted a special teams tackle.

• Against Buffalo (9/9), snapped on two made field goals from Justin Tucker and helped Sam Koch register five punts for 257 yards (51.4 gross avg.), including three punts inside the 20, in the 47-3 season-opening win.

- Against Denver (9/23), snapped on each of Justin Tucker's two 52-yard field goals in the 27-14 win. Tucker now has six-career games with multiple 50-plus-yard field goals, the most in NFL history.
- At L.A. Chargers (12/22), snapped on three made field goals, including a season-long-tying 56-yarder from Justin Tucker. Recorded a special teams tackle in the victory.
- **2017 (16/0 Baltimore):** Appeared in all 16 games. Snapped on punts and kicks, helping Sam Koch place a franchise-record and NFL-best 40 punts inside the 20-yard line and Justin Tucker make 34 of 37 field goals (91.9 percent), tying his franchise record of 141 points.
- At Cincinnati (9/10), snapped on two made field goals from Justin Tucker and helped Sam Koch register six punts for 250 yards (41.3 gross avg), including two punts inside the 20-yard line, in the 20-0 season-opening victory.
- Against Chicago (10/15), handled snapping duties, helping Justin Tucker connect on three field goals and Sam Koch boot seven punts for 386 yards (55.0 avg.).
- At Minnesota (10/22), snapped on three made field goals, including a season-long 57-yarder from Justin Tucker. Added a special teams tackle on coverage.
- At Green Bay (11/19), served as the long snapper and helped Sam Koch place five of seven punts inside the 20, in a shutout victory.
- At Cleveland (12/17), handled snapping duties, helping Sam Koch place four punts inside the 20-yard line, including three punts inside the five-yard line.
- **2016 (16/0 Baltimore):** Earned his second straight Pro Bowl nod after handling all snapping duties and helping Justin Tucker score a franchise record 141 points by connecting on 37 of 38 field goal attempts (lone miss was a block), including 10 of 10 from 50-plus yards. Helped Tucker earn a second Pro Bowl invitation and become a unanimous first-team All-Pro selection.
- Against Cincinnati (11/27), snapped on four made field goals from Justin Tucker, who became the first kicker in NFL history to make three field goals of 50-plus yards in the first half of a game.
- Against Philadelphia (12/18), appeared in his 100th career game.
- **2015 (16/0 Baltimore):** Named to his first career Pro Bowl after snapping on 74 punts, 29 extra points and 40 field goal attempts. Helped Sam Koch earn first career Pro Bowl invite with 46.7 gross and 42.9 net averages.
- At Miami (12/6), snapped on two field goals and an extra point from Justin Tucker, who became the fastest kicker in NFL history to reach the 500point milestone (60 games).
- **2014** (7/0 Baltimore): Saw action in the first seven games of the season, snapping on 21 punts, extra points and 18 field goal attempts, before being placed on injured reserve on Oct. 20.
- Against Atlanta (10/19), snapped on punts, field goal attempts and extra points before leaving the game with a knee injury in the 29-7 victory.
- **2013 (16/0 Baltimore):** Played in all 16 games for the third consecutive season and snapped on 91 punts, 41 field goal attempts and 26 extra points. Tied a career high with two special teams stops.
- At Detroit (12/16), snapped on a franchise-record six made field goals, including a franchise record 61-yard game-winner by Justin Tucker, in the 18-16 victory.
- **2012** (16/0, 4/0 Baltimore): Saw action in all 16 games at long snapper and tied a career-high with two special teams tackles while snapping on 83 punts, 42 extra points and 33 field goal attempts. Played in all four postseason games, snapping on 16 extra points, 22 punts and four field goal attempts in the Ravens' Super Bowl XLVII title run.
- Against Oakland (11/11), snapped on a franchise-record extra points, punts and field goal attempts, and was a part of the successful fake field goal attempt that Sam Koch ran in for a touchdown in the 55-20 win.
- **2011 (16/0, 2/0 Baltimore):** Saw action in all 16 games for the first time in his career and snapped on 73 punts, 40 extra point attempts and 39 field goal attempts. Appeared as a reserve in both postseason contests.
- Against Pittsburgh (9/11), snapped on punts, field goal attempts and extra points, including a fake punt Sam Koch ran in for a two-point conversion.
- **2010 (15/0 Baltimore):** Saw action in 15 games and posted two special teams tackles before being placed on injured reserve on Dec. 29 missing the final regular season game.

- At N.Y. Jets (9/13), snapped on six punts and a field goal attempt in his NFL debut.
- At Cleveland (12/26), snapped on three punts, both extra point attempts and two field goal attempts after significantly injuring his knee in the second quarter.

#### **COLLEGE:**

- Played 38 games in three seasons as the primary long snapper at Tennessee.
- As a senior (2009), handled deep snapper duties on punts, extra points and field goals, the third consecutive year in which he served that role.
   Often led the charge down field on punts and finished the season with three tackles.
- As a junior (2008), saw action in 12 games. Served as Tennessee's deep snapper for all punts and placements for the second year in a row. Contributed four tackles on special teams, tying for seventh in that category.
- As a sophomore (2007), saw action as the deep snapper in all 14 games and helped placekicker Daniel Lincoln to All-America status and consensus Freshman All-SEC honors.
- In 2006, was a squad member.
- As a true freshman (2005), redshirted.
- Graduated with a degree in accounting from Tennessee.

- Attended Evangelical Christian (Memphis, Tenn.) High School, helping guide the Eagles to a state championship appearance as a senior and the semifinal game as a junior.
- As a senior, played center and long snapper earning All-State honorable mention and the Memphis Commercial Appeal Best of Preps Award.
- Began his role as the deep snapper during his junior season of high school.
- Played on the defensive and offensive lines as freshman and sophomore.
- Follow Cox on Twitter and Instagram at @morgancox46.
- Born Morgan Cox on April 26, 1986 in Collierville, Tenn.


### **MORGAN COX'S NFL STATISTICS**

REGU	LAR SEASON				
				SpT	
Year	Team	GP	GS	Tackles	
2010	Baltimore	15	0	1	
2011	Baltimore	16	0	0	
2012	Baltimore	16	0	2	
2013	Baltimore	16	0	2	
2014	Baltimore	7	0	0	
2015	Baltimore	16	0	0	
2016	Baltimore	16	0	2	
2017	Baltimore	16	0	1	
2018	Baltimore	16	0	1	
2019	Baltimore	16	0	0	
2020	Baltimore	15	0	2	
2021	Tennessee	17	0	1	
2022	Tennessee	17	0	1	
2023	Tennessee	3	0	0	
NFL T	otals	202	0	13	

### **PLAYOFFS**

				SpT	
Year	Team	GP	GS	Tackles	
2011	Baltimore	2	0	0	
2012	Baltimore	4	0	0	
2018	Baltimore	1	0	0	
2019	Baltimore	1	0	0	
2020	Baltimore	2	0	0	
2021	Tennessee	1	0	0	
NFL T	otals	11	0	0	

Additional Statistics Fumble Recovery - 1 (2013)



### ANDRE DILLARD

TACKLE • 6'5" • 315 LBS • COLLEGE: WASHINGTON STATE
ACQUIRED: UNRESTRICTED FREE AGENT (PHI) - 2023
NFL EXPERIENCE (NFL/TITANS): 5/1 • HOMETOWN: WOODINVILLE, WASH.
GAMES PLAYED/GAMES STARTED: 46/12 (PLAYOFFS: 5/0)

PRO: The Titans signed Andre Dillard early in the 2023 free agency period to bring veteran experience to the offensive front. The 6-foot-5-inch, 315-pounder was originally selected by the Philadelphia Eagles in the first round (22nd overall) of the 2019 NFL Draft. The Washington State product has started games at left tackle and right tackle during his first four NFL campaigns.

#### **TITANS TIDBITS:**

 Dillard's father, Mitch, also played football collegiately at Washington State and is a former Cougars offensive line coach as well.

#### **CAREER TRANSACTIONS:**

- The Woodinville, Wash., native was selected by the Philadelphia Eagles in the first round (22nd overall) of the 2019 NFL Draft.
- Signed by the Titans as an unrestricted free agent on March 20, 2023.

#### **SEASON RECAPS:**

#### 2023 (3/3 - Tennessee):

- At New Orleans (9/10), started at left tackle in his Titans debut.
- Against L.A. Chargers (9/17), started at left tackle and was a part of an offensive front that blocked for a unit that amassed 341 total yards, including 141 yards on the ground.
- At Cleveland (9/24), started at left tackle.

**2022 (12/0, 3/0 - Philadelphia):** Played as a reserve in 12 regular season contests and all three postseason games, including Super Bowl LVII. Placed on injured reserve on Sept. 6 and missed the first five games of the season before being activated on Oct. 15.

**2021 (15/5, 1/0 - Philadelphia):** Saw action in 15 games, starting a careerhigh five contests at left tackle. Blocked for a unit that helped the team lead the league in rushing offense (159.7 avg.), rushing touchdowns (25) and explosive plays (163). The Eagles established single-season franchise marks in rushing yards (2,715) and third-down percentage (45.7 percent). Missed two games while on the reserve/COVID-19 list.

**2020 (0/0 - Philadelphia):** Entered training camp as the projected starting left tackle, but suffered a season-ending injury and was placed on injured reserve on Sept. 3 missing the entire campaign.

**2019 (16/4, 1/0 - Philadelphia):** Played in all 16 games as a rookie. Started four contests (three at left tackle, one at right tackle). Saw action as a reserve in his first career postseason contest. Made his first career NFL start at Dallas (10/20/19).

#### **COLLEGE:**

- Appeared in 42 career games with 39 starts at left tackle at Washington State. Was a two-time All-Pac-12 selection.
- As a senior (2018), started all 13 games at left tackle, allowing just a sack and 13 total pressures in 722 pass-blocking snaps (per Pro Football Focus). Earned All-America honors and first-team All-Pac-12 accolades.
- As a junior (2017), started all 13 games at left tackle and was named All-Pac-12 honorable mention.
- As a sophomore (2016), received second-team All-Pac-12 recognition from Pro Football Focus after starting all 13 games at left tackle.
- As a freshman (2015), saw action as a reserve in three games at left tackle
- · Redshirted during the 2014 season.
- Earned a bachelor's degree in social science from Washington State.

#### PERSONAL:

- Attended Woodinville (Wash.) High School, where he was named All-KingCo first team and KingCo 4A Credit Division Offensive Lineman of the Year as a senior
- Named to The Seattle Times All-Area first team and was named a red chip prospect, one of Washington's top-16 prospects by The Seattle Times.
- · Follow Dillard on Instagram at @andredillard\_.
- List of favorites: (music) Metal; (athlete growing up) Shaquille O'Neal; (food) cheeseburger and fries; and (other sport) golf.
- Born Andre Dillard on Oct. 3, 1995 in Woodinville, Wash.

### ANDRE DILLARD'S NFL STATISTICS


REGU	LAR SEASON			
Year	Team	GP	GS	
2019	Philadelphia	16	4	
2020	Philadelphia	0	0	
2021	Philadelphia	15	5	
2022	Philadelphia	12	0	
2023	Tennessee	3	3	
NFL T	otals	46	12	

#### **PLAYOFFS**

Year	Team	GP	GS	
2019	Philadelphia	1	0	
2021	Philadelphia	1	0	
2022	Philadelphia	3	0	
NFI T	otals	5	0	

#### **Starts Breakdown:**

2019 - LT 3, RT 1; 2021 - LT 5; 2023 - LT 3



### 14. COLTON DOWELL

WIDE RECEIVER • 6'3" • 212 LBS • COLLEGE: TENNESSEE-MARTIN ACQUIRED: 7TH ROUND - 2023

NFL EXPERIENCE (NFL/TITANS): ROOKIE • HOMETOWN: LEBANON, TEN. GAMES PLAYED/GAMES STARTED: 0/0 (PLAYOFFS: 0/0)

PRO: The Titans selected Colton Dowell in the seventh round (228th overall) of the 2023 NFL Draft. The 6-foot-3-inch, 212-pound possesses a unique blend of size, speed, ball skills and explosiveness that creates opportunity to compete at the NFL level. The Lebanon, Tenn., native played six seasons at UT Martin (2017-22) where he saw action in 47 games with 34 starts, recording 177 receptions for 2,796 yards and 19 touchdowns.

#### **CAREER HIGHLIGHTS:**

- Dowell was named first-team All-OVC and to The Bluebloods allconference first team his senior year after tallying 67 receptions for 1,036 yards and six touchdowns.
- Broke all-time receiving yards mark at UT Martin finishing his career with 2,796 yards while ranking third in school history with 19 touchdowns and 177 receptions.
- Became just the fourth player in program history to eclipse 1,000 receiving yards in a season.

#### **TITANS TIDBITS:**

- Dowell's hidden talents are that he can juggle and play the guitar.
- Growing up in Lebanon, Tenn., Dowell was a fan of the Titans, attending training camp practices at Ascension Saint Thomas Sports Park and games at Nissan Stadium.

#### **CAREER TRANSACTIONS:**

• The Lebanon, Tenn., native was selected by the Titans in the seventh round (228th overall) of the 2023 NFL Draft.

#### **SEASON RECAPS:**

#### 2023 (0/0):

- At New Orleans (9/10), was inactive.
- Against L.A. Chargers (9/17), was inactive.
- At Cleveland (9/24), was inactive.

#### COLLEGE

During six seasons at Tennessee-Martin, Dowell appeared in 47 games with 34 starts and recorded 177 receptions for 2,796 yards and 19 touchdowns. Named first-team All-OVC in 2020 and 2022 and second team All-OVC in 2019 and 2021. Registered 11 career 100-yard receiving games. He became UT-Martin's all-time leader in receiving yards.

AS A GRADUATE (2022), started all 11 games for the Skyhawks at wide receiver. Tallied 67 receptions for 1,036 yards and six touchdowns to lead the team to an OVC Championship. Became the fourth player in program history to eclipse 1,000 receiving yards in a season. Averaged 15.5 yards per reception and 94.7 all-purpose yards per game. Ranked amongst FCS leaders in receiving yards per game (ninth), receiving yards (13th), and receptions per game (19th). Ranked among OVC leaders in receptions (second), receiving yards (second) and touchdowns (fourth).

- Against Western Illinois (9/1), had seven receptions for 100 yards and one touchdown.
- At Missouri State (9/8), led the team with 10 receptions for 159 receiving yards with one touchdown.
- At Murray State (10/8), posted a career-best 12 receptions for 172 yards.
- At Tennessee (10/22), totaled seven receptions for 112 yards.
- At Houston Christian (10/29), posted six receptions for 141 yards for his

third consecutive 100-yard receiving game and fourth of the season.

 Against Eastern Illinois (11/19), tallied four receptions for 118 yards and one touchdown. It was his fifth 100-yard receiving game of the season and 11th of his career.

**AS A SENIOR (2021)**, started six games for the Skyhawks before suffering a season-ending injury. Tallied 22 receptions for 398 yards and two touchdowns. Was named to All-OVC second team. Helped team to OVC Championship and second round berth in FCS NCAA Division 1 playoffs. Averaged 18.1 yards per catch to lead the OVC and 66.3 yards p;er game to rank third in the OVC.

- Against Western Kentucky (9/2), hauled in a season-high 102 receiving yards with one touchdown on six receptions.
- At No. 9 ranked Jacksonville State (9/25), tallied six receptions for 84 yards and one touchdown.

**AS A JUNIOR (2020)**, started all seven games. Led the team with 40 receptions for 459 yards and four touchdowns. Ranked among OVC leaders in receptions (first), receiving yards (second), touchdowns (second), receptions per game (5.7, second) and receiving yards per game (65.6, third). Ranked 21st nationally in both receiving touchdowns and receiving yards. Named to All-OVC first team and OVC Commissioner's Honor Roll.

- Against Jacksonville State (3/14), tallied five receptions for 59 yards and one touchdown.
- Against Southeast Missouri (4/3), recorded seven receptions for 59 yards for two touchdowns, his second multi-touchdown game.
- Against Tennessee Tech (4/11), totaled six receptions for 105 yards.

**AS A SOPHOMORE (2019),** played in 12 games with 10 starts between wide receiver and tight end. Recorded 38 receptions for 765 yards and four touchdowns. Average 20.1 yards per catch and 64.0 all-purpose yards per game. Tabbed to HERO Sports Sophomore All-American honorable mention squad, All-OVC second team and Phil Steele All-OVC first team.

- Against Northwestern State (8/29), had one reception for a 39-yard touchdown in the opening game of the season.
- At Tennessee Tech (10/12), recorded five receptions for then career-best 154 yards and two touchdowns. It was the first multi-touchdown and first 100-yard receiving game of his career
- At Southeast Missouri (10/26), totaled three receptions for 104 yards.
- Against Jacksonville State (11/2), recorded five receptions for 117 yards and one touchdown.
- At Austin Peay (11/9), had six receptions for 111 yards, his third consecutive 100-yard receiving game.

**AS A REDSHIRT FRESHMAN (2018)**, played in 11 games and compiled 10 receptions for 138 yards and three touchdowns.

**AS A FRESHMAN (2017)**, redshirted and did not see any game action.

• Graduated from Tennessee-Martin with a degree in exercise science in December of 2021.

- Attended Wilson Central High School (Tenn.) and played for coach Brad Dedman. Guided the Wildcats to a 8-3 record with a playoff berth in 2016.
- Tallied 44 receptions for 799 yards and five touchdowns. Averaged 18.2 yards per catch and notched three 100-yard receiving games.
- Named to the Region 6-3A all-region squad.

- Played in the 2016 Toyota East vs. West All-Star Game.
- Son of Chris and Tracy Dowell. Has one older brother named Coleby.
- Follow Jones on Twitter at @ColtonDowell2 and Instagram at @colton\_dowell15
- Born Colton Davis Dowell on Apr. 19, 1999 in Lebanon, Tenn.

			C	OLTO	N DOW	ELL'S	COLL	EGE S	TATIS	rics				
					REC	EIVING				RUSH	IING			
Year	Team	GP	GS	No	Yds	Avg	Lg	TD	Att	Yds	Avg	Lg	TD	
2018	<b>UT-Martin</b>	11	0	10	138	13.8	28	3	0	0	-	0	0	
2019	<b>UT-Martin</b>	12	10	38	765	20.1	73	4	1	3	3.0	3	0	
2020	<b>UT-Martin</b>	7	7	40	459	11.5	50	4	0	0	-	0	0	
2021	<b>UT-Martin</b>	6	6	22	398	18.1	56	2	0	0	-	0	0	
2022	<b>UT-Martin</b>	11	11	67	1,036	15.5	54	6	1	6	6.0	6	0	
Colleg	e Totals	47	34	146	2.796	15.8	73	19	2	9	4.5	6	0	

### Single-Game Highs

Receptions - 12 at Murray State (10/8/22)

Receiving Yards - 172 at Murray State (10/8/22)

Long Reception - 73 at Tennessee Tech (10/12/19)

Receiving Touchdowns - 2 (Twice, last against Southeast

Missouri 4/3/21)

						COL	TON	DOV	VELL	'S GA	ME	-BY	-GA	ME					
2023 Ten	nesse	e Titans			RE	CEIVING				Dec 3		Ind							
Date		Opp.	W/L	P/S	No	Yds	Avg	Lg	TD	Dec 11	@	Mia							
Sept 10	@	NO	L	IA				-		Dec 17		Hou							
Sept 17		LAC	W	IA						Dec 24		Sea							
Sept 24	@	Cle								Dec 31	@	Hou							
Oct 1		Cin								Jan 6/7		Jax							
Oct 8	@	Ind								Totals			1-1	0/0	0	0	-	0	0
Oct 15	_	Bal																	
Oct 29		Atl																	
Nov 2	@	Pit																	
Nov 12	@	TB																	
Nov 19	@	Jax																	
Nov 26		Car																	
20		Jui								'									

				COLT	ON DO	DWEL	ĽS NI	FL STA	TISTIC	S				
REGU	LAR SEASON				REC	EIVING				RUSH	ING			
Year	Team	GP	GS	No	Yds	Avg	Lg	TD	Att	Yds	Avg	Lg	TD	
2023	Tennessee	0	0	0	0	-	Ō	0	0	0	-	Ō	0	
NFL T	otals	0	0	0	0	-	0	0	0	0	-	0	0	

### **Single-Game Highs**

Receptions -

Receiving Yards -

Long Reception -

Receiving Touchdowns -

#### **Additional Statistics**

Special Teams Tackles -



### 79 JAELYN DUNCAN

OFFENSIVE LINE • 6'6" • 306 LBS • COLLEGE: MARYLAND ACQUIRED: 6TH ROUND - 2023 NFL EXPERIENCE (NFL/TITANS): ROOK

**HOMETOWN: NEW CARROLLTON, MD.** 

GAMES PLAYED/GAMES STARTED: 1/0 (PLAYOFFS: 0/0)

PRO: The Titans selected Jaelyn Duncan in the sixth round (186th overall) of the 2023 NFL Draft. The 6-foot-6-inch, 306-pounder brings quick feet and patient hands to the trenches of the offensive line. The New Carrollton, Md., native appeared in 42 games with 39 starts at left tackle over five seasons at Maryland.

#### **TITANS TIDBITS:**

- Growing up, Duncan didn't play organized sports and wasn't introduced
  to football until he was a freshman at Northern High School. As a freshman,
  Duncan played travel football for the Patuxent Rhinos 15-U team. He then
  joined the varsity team at Northern as a sophomore where he played until
  transferring for his senior year to St. Frances Academy, a Catholic high
  school in Baltimore with many high-profile recruits.
- Duncan said he relied on his sheer physical advantages until his redshirt freshman year of college when he really began to understand and implement different techniques into his game.
- Duncan and Titans first-round draft pick Peter Skoronski faced off in the Big Ten, worked out together and share the same trainer. Duncan will also be reuniting with Maryland alums Chig Okonkwo and Sam Okuayinonu.

#### **CAREER TRANSACTIONS:**

• The New Carrollton, Md., native was selected by the Tennessee Titans in the sixth round (186th overall) of the 2023 NFL Draft.

#### **SEASON RECAPS:**

2023 (1/0): Made his NFL debut against the L.A. Chargers (9/17/23).

- At New Orleans (9/10), was inactive.
- Against L.A. Chargers (9/17), saw action as a reserve on special teams in his first career NFL contest.
- At Cleveland (9/24), was inactive.

#### **COLLEGE:**

In five seasons at Maryland (2018-22), Duncan appeared in 42 games with 39 starts. A four-year starter on the offensive line, Duncan won the starting left tackle position one game into his redshirt freshman campaign. Was named Honorable Mention All-Big Ten three times during his career (2020-22).

**AS A SENIOR (2022)**, started all 12 games he appeared in. Blocked for a Maryland passing offense that ranked third in the Big Ten in 2022 by averaging 259.8 yards per game in the air. Participated in the Reese's Senior Bowl and was chosen to participate in the NFL Combine. Named Honorable Mention All-Big Ten.

AS A JUNIOR (2021), appeared in all 13 games with 11 starts at left tackle. Part of Pro Football Focus Offensive Line of the Week for efforts against Kent State (9/25). Blocked for the record-setting pass offense, which set a program record for most passing yards in a season with 3,960. Protected Taulia Tagovailoa, who broke program records in passing yards (3,860), passing touchdowns (26), completions (328), completion percentage (69.2%) and 300-yard passing games (seven). Named Honorable Mention All-Big Ten.

**AS A SOPHOMORE (2020)**, started all five games, one of only six Terps to play in all five contests. Helped block for Big Ten's second-highest ranked passing offense, averaging 264 yards per game. Opened holes for Jake Funk, who averaged 8.60 yards per carry, the second-highest average in the FBS. Protected for Taulia Tagovailoa, who threw for 1,011 yards in just

four games, including the 10th highest passing total in a single game in program history with 394 in win over Minnesota (10/30). Named Honorable Mention All-Big Ten.

AS A REDSHIRT FRESHMAN (2019), appeared in all 12 games, starting in the final 11 at left tackle. Blocked for a running back tandem in Javon Leake and Anthony McFarland Jr., who were one of only two duos on power five teams in the country to both have seven rushing touchdowns. Blocked for Javon Leake, who averaged 7.2 yards per carry, the fourth-highest total of the country. Contributed to an offense that had three games scoring over 45 points. Blocked for the second-most points in Maryland history with 79 vs Howard (8/31).

- · Redshirted in 2018.
- Graduated in December of 2022 with a degree in family science from Maryland.

- Attended Northern (Md.) High School for his first three years of high school before transferring to St. Francis for his senior year.
- Earned Baltimore Sun first-team All-Metro honors at left tackle after helping the Panthers to a 13-0 record against local and national opponents. and the MIAA A Conference Championship.
- Was a 4-star recruit and ranked third overall in the state of Maryland according to ESPN. A 2017 Under Armour All-American.
- Chose the University of Maryland over many other schools so that he could stay close to friends and family.
- Son of Tamika Duncan.
- · Has one daughter named Ava.
- Follow Duncan on Twitter at @king\_jay70 and Instagram at @\_bigdawgjay\_\_
- Born Jaelyn Alexander Duncan on July 8, 2000 in Silver Springs, Md.

### **JAELYN DUNCAN'S COLLEGE STATISTICS**

REGU	LAR	SEAS	SON
V/	-		

Year	Team	GP	GS	
2018	Maryland	Redshir	t	
2019	Maryland	12	11	
2020	Maryland	5	5	
2021	Maryland	13	11	
2022	Maryland	12	12	
College	e Totals	42	39	

#### Starts Breakdown:

2019 - LT 11; 2020 - LT 5; 2021 - LT 11;

2022 - LT 12

### **JAELYN DUNCAN'S NFL STATISTICS**

**REGULAR SEASON** 

Year	Team	GP	GS
2023	Tennessee	1	0
NFL T	otals	1	0

**Starts Breakdown:** 



### **G** NICK **FOLK**

KICKER • 6'1" • 225 LBS • COLLEGE: ARIZONA

ACQUIRED: TRADE (NE) - 2023 •NFL EXPERIENCE (NFL/TITANS): 16/1

**HOMETOWN: SHERMAN OAKS, CALIF.** 

GAMES PLAYED/GAMES STARTED: 214/0 (PLAYOFFS: 6/0)



**Pro Bowl: 2007** 

PRO: The Titans acquired Nick Folk prior to the start of the 2023 regular season to add stability and veteran experience to the kicking game. Prior to arriving in Tennessee, the 6-foot-1-inch, 225-pounder appeared in 211 games over 15 seasons with the Dallas Cowboys (2007-09), N.Y. Jets (2010-16), Tampa Bay Buccaneers (2017) and New England Patriots (2019-22). The University of Arizona product became the 35th NFL player to reach 300 career field goals and he holds the NFL record with 64 consecutive regular season field goals made under 50 yards.

#### **CAREER HIGHLIGHTS:**

- Enters the 2023 season tied with Eddie Money for 23rd in NFL history with 353 career field goals and ranks fifth among active kickers.
- Is one of six NFL players to have at least five seasons with 30 field goals.
- Enters the 2023 season with a streak to 60 straight field goals made under 40 yards. The NFL record for most consecutive field goals made under 40 yards is 70 by Baltimore's Justin Tucker (2016-20).
- Holds the NFL record with 64 consecutive regular season field goals made under 50 yards.

#### **TITANS TIDBITS:**

- Folk is a dual citizen of both the United States and Germany.
- Folk's mother is a direct descendant of William Bradford, an original Mayflower passenger and governor of Plymouth Colony.
- The Children's Tumor Foundation has a special place in Folk's heart. His cousin, Blake, has neurofibromatosis (NF), a genetic disorder that causes tumors to grow on nerves throughout the body. The term NF represents three distinct disorders: NF1, NF2 and schwannomatosis. For Blake, his NF impacts him most where his optic nerves cross in his brain. He currently has five brain tumors. Though NF affects over 2.5 million people worldwide, it is still relatively unknown in the general public. The Children's Tumor Foundation's MAKE NF VISIBLE campaign brings awareness and inclusion to all NF patients. Those with visible signs of NF struggle to be seen as more than just their NF, while patients whose NF is invisible struggle to make others understand. MAKE NF VISIBLE is about seeing NF, and seeing the person living with it. Learn more at makenfvisible.org.

#### **CAREER TRANSACTIONS:**

- The Sherman Oaks, Calif., native was originally selected by the Dallas Cowboys in the sixth round (178th overall) of the 2007 NFL Draft.
- · Waived by the Cowboys on Dec. 22, 2009.
- Signed by the N.Y.Jets as a free agent on Feb. 23, 2010.
- Released by the Jets on Feb. 24, 2017.
- Signed by the Tampa Bay Buccaneers as a free agent on March 20, 2017.
- · Released by the Buccaneers on Feb. 22, 2018.
- Signed by the New England Patriots as a free agent on Oct. 30, 2019.
- Released by the Patriots on Nov. 29, 2019 and re-signed by the team on Dec. 7, 2019.
- Released by the Patriots on Sept. 5, 2020 and signed to the team's practice squad a day later.
- Activated from the practice squad to the active roster standard elevation on Sept. 12, 2020.
- Signed by the Patriots to their active roster from the practice squad on Sept. 16, 2020.
- Released by the Patriots on Aug. 31, 2021 and signed to the team's practice squad a day later.
- · Activated from the practice squad to the active roster standard elevation

on Sept. 11, 2021.

- Activated from the practice squad to the active roster standard elevation on Sept. 18, 2021.
- Signed by the Patriots to their active roster from the practice squad on Sept. 21, 2021.
- Traded by the Patriots to the Titans on Aug. 29, 2023 in exchange for a 2025 seventh-round pick.

#### **SEASON RECAPS:**

**2023 (3/0 - Tennessee):** Named AFC Special Teams Player of the Week after nailing the game-winning field goal against the L.A. Chargers (9/17/23).

- At New Orleans (9/10), made his Titans debut and connected on all five of his field goals (50, 27, 31, 45, 29) which tied his career-high mark. Gave the Titans an early 3-0 lead with a 50-yard field goal in the opening quarter. Increased the Titans lead to 6-3 with a 27-yard field goal in the opening stanza. Nailed a 31-yard field goal to give the Titans a 9-6 halftime advantage. Cut the Saints' lead to 16-12 with a 45-yard field goal early in the fourth quarter. Connected on a 29-yard field goal to pull the Titans to within one at 16-15 with 2:20 remaining in the game.
- Against L.A. Chargers (9/17), named AFC Special Teams Player of the Week after making good on both of his field goals (33, 41) and all three extra point chances. Connected on his 13th career game-winning field goal. Cut the Chargers' lead to 14-10 with a 33-yard field goal as time expired in the first half. Nailed the game-winning, 41-yard field goal midway through the overtime session.
- At Cleveland (9/24), connected on his lone field goal attempt (44). Evened the score at 3-3 with a 44-yard field early in the second quarter.

**2022 (17/0 - New England):** Played in all 17 games and made 32 of 37 field goal attempts and 32 of 35 extra point attempts for 128 total points. Kicked five field goals in two games: against Detroit (10/9) and at the N.Y. Jets (10/30). Was AFC Special Teams Player of the Week for his performance against the Jets.

- At Cleveland (10/16), extended his NFL record to 64 straight field goals made under 50 yards with a 19-yard field goal in the first quarter, but the streak ended in the fourth quarter with a 45-yard field goal that was wide right. It was Folk's first miss from inside the 50-yard line since a 45-yard field goal attempt in the 2020 season-opener against Miami on Sept. 13.
- At Buffalo (1/8), made a 24-yard field goal in the third quarter to extend his streak to 60 straight field goals made under 40 yards. His last miss under 40 yards was a 31-yard field goal attempt on Oct. 12, 2017 against New England when he played for Tampa Bay.

2021 (17/0, 1/0 - New England): Began the season on the practice squad. Was elevated to the active roster for the first two games before being signed to the 53-man roster on Sept. 21. Played in all 17 regular season games and recorded an NFL-leading 150 points (tied with Daniel Carlson of the Raiders). Finished the season 36 of 39 on field goals and 42 of 47 on extra points. His 92.3 conversion rate was the second-highest of his career, behind the 92.9 mark he set in 2020. Had a career-high 36 field goals, which was second in the NFL. Tied the team record for most 50-yard field goals in a season with five 50-yard field goals. Had four or more field goals in a game five times. Became the 35th NFL player to reach 300 career field goals.

• Against Tampa Bay (10/3), set the Patriots team-record with 36 consecutive field goals with a 27-yarder before missing a 56-yarder with under a minute to go in the game, ending his streak. The 36 straight field goals are tied for the sixth-longest streak in NFL history.

- At Houston (10/10), connected on all four field goals in the victory (52, | Against Tampa Bay (9/8), was named AFC Special Teams Player of 52, 32 and 21) and earned AFC Special Teams Player of the Week for his performance.
- Against Tennessee (11/28), connected on five of six field goals (22, 37, 44, 28 and 52) and set a career-high with 18 total points.
- 2020 (16/0 New England): Initially began the season on the practice squad before being added to the 53-man roster prior to the season opener. Played in all 16 games and finished the season 26 of 28 on field goals and 30 of 33 on extra points. The 92.9 field goal conversion rate marked the highest percentage of his career and the third-highest in team history. Finished the season with 26 consecutive made field goals. After missing his first two field goals of the season, Folk did not miss, marking the second-longest field goal streak in team history and the longest streak in his career. Became the first kicker in NFL history to kick two game-winning field goals as time expired in a single season in NFL history. Kicked a 51-yarder at N.Y. Jets (11/9) and a 50-yarder vs. Arizona (11/29) with no time left to win both contests.
- At N.Y. Jets (11/9), lifted the Patriots to a 30-27 win with a 51-yard field as time expired, the longest game-winning field goal as time expired in team history. Went three for three on field goals overall and made all three extra point attempts. Was named AFC Special Teams Player of the Week.
- Against Arizona (11/29), successfully made both extra point attempts and went two for two on field goals, including a game-winning, walk-off 50-yard field goal as time expired in the win. Was named AFC Special Teams Player of the Week.
- 2019 (7/0, 1/0 New England): Appeared in seven regular season games with the Patriots and successfully converted 14 of 17 field goal attempts and all 12 extra point tries. Was released on Nov. 29 and re-signed on Dec. 7. Saw action in the playoff contest and connected on both field goals and an extra point.
- At Baltimore (11/3), made his Patriots debut and booted both field goals (22, 19) and made both extra points he attempted in the loss.
- At Philadelphia (11/17), made all three field goals he attempted (35, 22, 39) in the win.
- · Against Buffalo (12/21), connected on all four kicks he attempted with three field goals (36, 51, 20) and one extra point in the win. The 51-yard field goal in the third quarter was his season-long.
- Against Tennessee (1/4), made both field goals (36, 21) he attempted and an extra point in the AFC Wild Card loss.
- 2018 (0/0): Was out of the National Football League. Spent the 2019 NFL offseason with the Arizona Hotshots of the Alliance of American Football.
- 2017 (4/0 Tampa Bay): Played in four games for the Buccaneers and converted six of 11 field-goals and seven of nine extra points before suffering a season-ending injury. Placed on injured reserve on Oct. 9 and missed the final 12 contests.
- 2016 (16/0 N.Y. Jets): Played in all 16 games and made 27 of 31 field goals and 24 of 26 extra points. Posted five games of three or more made field goals.
- At Buffalo (9/15), registered a season-high 13 points, including tying a season-high with four extra points.
- Against New England (11/27), connected on a season-long 51-yard field
- 2015 (8/0 N.Y. Jets): Appeared in eight games for the Jets and converted 13 of 16 field goals and all 19 extra points. Was placed on season-ending injured reserve on Nov. 10.
- At New England (10/25), connected on all three field-goal attempts and both extra-point attempts for a season-high 11 points, including a seasonlong 55-yard field goal.
- 2014 (16/0 N.Y. Jets): Played in all 16 games and successfully made 32 of 39 field goal attempts and all 23 extra points. Had five games of three or more made field goals.
- Against Buffalo (10/26), booted a season-long 55-yard field goal.
- At Minnesota (12/7), connected on a career-high five field goals and an extra point for a season-high 16 points.
- 2013 (16/0 N.Y. Jets): Saw action in all 16 games and converted 33 of 36 field goals and all 27 extra points for 126 points scored. Had five games of three or more made field goals.

- the Week after successfully booting an extra point and three field goals, including a late-game winner in the season-opening win.
- Against New Orleans (11/3), posted a season-high 14 points on four field-goals and two extra points, earning AFC Special Teams Player of the Week for his efforts.
- At Carolina (12/15), kicked a season-long 54-yard field goal.
- 2012 (16/0 N.Y. Jets): Played in all 16 games and converted 21 of 27 field goals and all 30 extra points attempted, finishing the season with 93 points.
- Against Buffalo (9/9), tied a career-high with six extra points made and kicked two field goals in the season-opening win.
- At New England (10/21), tallied a season-high 14 points by connecting on all four field goal attempts and two extra points. Kicked a season-long 54-yard field goal.
- 2011 (16/0 N.Y. Jets): Kicked in all 16 games and finished the season making good on 19 of 25 field goals and 44 of 44 on extra points for 101
- Against Jacksonville (9/18), posted a season-high 12 points scored on three field goals and three extra points made.
- At Washington (12/4), booted a season-long 51-yard field goal in the win.
- 2010 (16/0, 3/0 N.Y. Jets): Played in all 16 regular season contests and successfully converted 30 of 39 field goals and all 37 extra points, tallying 127 points. Saw action in all three playoff games and converted two of three field goals and all eight extra-point attempts.
- Against Minnesota (10/11), notched a single-game career-high 17 points after kicking five field goals and two extra points in the win. His five field goals made also tied a career high.
- At Denver (10/17), booted a career-long 56-yard field goal.
- 2009 (14/0 Dallas): Appeared in 14 games for the Cowboys and converted 18 of 28 field-goal attempts and all 36 extra points, finishing the season with 90 points. Released by Dallas on Dec. 22.
- Against Atlanta (10/25), tallied a season-high 13 points on three made field goals and four extra points in the win.
- 2008 (16/0 Dallas): Played in all 16 games for the Cowboys, scoring 102 points on 20 of 22 field goals and all 42 extra points attempted.
- Against San Francisco (11/23), registered a season-high 15 points on four made field goals and three extra points in the win.
- 2007 (16/0, 1/0 Dallas): Kicked in all 16 regular season games as a rookie for the Cowboys, posting 131 points on 26 of 31 field goals and 53 of 53 extra points. Successfully converted one field goal and two extra points in the divisional playoffs. Earned Pro Bowl honors and was named to the PFWA All-Rookie Team.
- Against N.Y. Giants (9/9), made his NFL debut and made a single-game career-high six extra points in the season-opening win. Also made one field
- At Buffalo (10/8), named NFC Special Teams Player of the Week for converting all four field-goal attempts and an extra points in the win.

#### **COLLEGE:**

- Played collegiately at Arizona, where he made 30 of 47 field goals, with a long of 53 yards. Also went 79 of 81 on extra points.
- Also had 96 punts for 4,242 yards (44.2 avg.), including a long of 61
- As a senior (2006), earned first-team All-Pac-10 honors after hitting on 15 of 20 field goal attempts, with a long of 52 yards.
- Earned honorable mention All-Pac-10 honors as a junior (2005), making 31 of 33 extra points and seven of 11 field goals.
- Won the starting kicking job as a sophomore for the Wildcats (2004) and earned All-Pac-10 honorable mention after making eight of 13 field goal attempts and all 18 of his extra points.
- As a redshirt freshman (2003), played in 10 games and took over as the placekicker in the last four contests.
- · Majored in marketing at Arizona.

#### PFRSONAL .

 Attended Notre Dame High School (Sherman Oaks, Calif.), where he was named to the All-California Interscholastic Federation Southern Section

second-team kicker and first-team punter.

- Finished his prep career by hitting five-of-nine field goal attempts, including a long of 52 yards.
- Lettered four years in football and soccer.
- Was named to All-Mission League Academic Team and won the Scholar-Athlete Award.
- Married to wife, Julianne.
- Follow Folk on Instagram and Twitter @nickfolk2.
- Born Nicholas Alexander Folk on Nov. 5, 1984 in Los Angeles, Calif.

							ı	<b>IIC</b>	K F	-OL	.K'	S TI	TA	NS	G/	AMI	E-B	Y-C	A	ΛE				
2023 Tei	nessee	Titans																						
			P	AΤ		FG		1.	-19	20	)-29	30	-39	40	)-49	5	0+					Ki	ckoffs	
Date	Opp	W/L	Ma	Att	Ma	Att	Pct	Ma	Att	Ma	Att	Ma	Att	Ma	Att	Ma	Att	LG	Pts	Kick-by-Kick	No	InEZ	TB	PctTB
Sept 10	@ NO	L	0	0	5	5	100.0	0	0	2	2	1	1	1	1	1	1	50	15	50, 27, 31, 45, 29	6	2	1	16.7
Sept 17	LAC	W	3	3	2	2	100.0	0	0	0	0	1	1	1	1	0	0	41	9	33, 41	5	4	4	80.0
Sept 24	@ Cle	L	0	0	1	1	100.0	0	0	0	0	0	0	1	1	0	0	44	3	44	2	2	1	50.0
Oct 1	Cin																							
Oct 8	@ Ind																							
Oct 15	Bal																							
Oct 29	Atl																							
Nov 2	@ Pit																							
Nov 12	@ TB																							
Nov 19	@ Jax																							
Nov 26	Car																							
Dec 3	Ind																							
Dec 11	@ Mia																							
Dec 17	Hou																							
Dec 24	Sea																							
Dec 31	@ Hou																							
Jan 6/7	Jax																							
Totals		1-2	3	3	8	8	100.0	0	0	2	2	2	2	3	3	1	1	50	27		13	8	6	46.2
																				'	'			

						IVI	CK F	UL	Λ.		43	SIA	Ш	Ш	55								
REGU	LAR SEASO	N	P	AT		FG		1-	19	20	-29	30-	-39	40-	-49	50	0+				Kick	offs	
Date	Team	GP	Ma	Att	Ma	Att	Pct	Ма	Att	Ма	Att	Ма	Att	Ма	Att	Ма	Att	LG	Pts	No	InEZ	TB I	PctTB
2007	Dallas	16	53	53	26	31	83.9	0	0	10	12	7	7	7	7	2	5	53	131	93	18	4	4.3
2008	Dallas	16	42	42	20	22	90.9	0	0	1	1	7	8	10	11	2	2	52	102	73	8	0	0.0
2009	Dallas	14	36	36	18	28	64.3	1	1	5	6	6	7	5	12	1	2	51	90	0	0	0	-
2010	N.Y. Jets	16	37	37	30	39	76.9	1	1	10	11	14	16	3	6	2	5	56	127	81	18	7	8.6
2011	N.Y. Jets	16	44	44	19	25	76.0	0	0	5	6	6	6	5	7	3	6	51	101	79	49	17	21.5
2012	N.Y. Jets	16	30	30	21	27	77.8	0	0	7	8	6	8	5	7	3	4	54	93	66	42	12	18.2
2013	N.Y. Jets	16	27	27	33	36	91.7	0	0	8	8	10	11	12	14	3	3	54	126	72	52	30	41.7
2014	N.Y. Jets	16	23	23	32	39	82.1	0	0	13	13	7	7	9	13	3	6	55	119	68	48	21	30.9
2015	N.Y. Jets	8	19	19	13	16	81.3	0	0	2	2	6	6	3	6	2	2	55	58	37	10	13	35.1
2016	N.Y. Jets	16	24	26	27	31	87.1	0	0	12	13	10	11	3	3	2	4	51	105	69	33	39	56.5
2017	Tampa Bay	4	7	9	6	11	54.5	0	0	2	2	1	2	2	5	1	2	50	25	17	3	13	76.5
2019	New Englan	d 7	12	12	14	17	82.4	1	1	5	5	3	3	4	7	1	1	51	54	1	0	0	0.0
2020	New Englan	d 16	30	33	26	28	92.9	0	0	6	6	7	7	11	12	2	3	51	108	3	0	0	0.0
2021	New Englan	d 17	42	47	36	39	92.3	0	0	9	9	11	11	11	11	5	8	53	150	10	6	4	40.0
2022	New Englan	d 17	32	35	32	37	86.5	1	1	9	9	8	8	10	14	4	5	54	128	32	10	3	56.2
2023	Tennessee	3	3	3	8	8	100.0	0	0	2	2	2	2	3	3	1	1	50	27	13	8	6	46.2
NFL T	otals	214	461	476	361	434	83.2	4	4	106	113	111	120	103	138	37	59	56 1	1,544	714	305	169	23.7

NICK EOLK'S NEL STATISTICS

PLAY	DFFS		P/	AΤ		FG		1-	19	20	-29	30-	⋅39	40-	-49	5	0+				Kick	offs	
Date	Team	GP	Ma	Att	Ma	Att	Pct	Ma	Att	Ma	Att	Ma	Att	Ma	Att	Ма	Att	LG	Pts	No	InEZ	TB	<b>PctTB</b>
2007	Dallas	1	2	2	1	1	100.0	0	0	0	0	1	1	0	0	0	0	34	5	4	0	0	0.0
2010	N.Y. Jets	3	8	8	2	3	66.7	0	0	0	0	1	2	1	1	0	0	42	14	12	3	1	8.3
2019	New England	d 1	1	1	2	2	100.0	0	0	1	1	1	1	0	0	0	0	36	7	0	0	0	-
2021	New England	1 1	2	2	1	1	100.0	0	0	0	0	0	0	1	1	0	0	44	5	2	0	0	0.0
Playo	ff Totals	6	13	13	6	7	85.7	0	0	1	1	3	4	2	2	0	0	44	31	18	3	1	5.6

#### Single-Game Highs

Field Goals Made - 5 (Five times, last at New Orleans 9/10/23)

Field Goal Attempts - 6 vs. Tennessee (11/28/21)

Longest Field Goal - 56 at Denver (10/17/10)

PATs Made - 6 (Five times, last vs. Cleveland 11/14/21)

PATs Attempted - 7 vs. N.Y. Jets (10/24/21)

Points - 18 vs. Tennessee (11/28/21)

Special Teams Tackles - 1 (2007), 1 (2008), 1 (2010), 1 (2016)

#### **Playoff Single-Game Highs**

Field Goals Made - 2 vs. Tennessee (1/4/20)

Field Goal Attempts - 2 vs. Tennessee (1/4/20)

Longest Field Goal - 44 at Buffalo (1/15/22)

PATs Made - 4 at New England (1/16/11)

PATs Attempted - 4 at New England (1/16/11)

Points - 7 vs. Tennessee (1/4/20)

#### Regular Season Game-Winning Field Goals (12)\*

10/8/07 at Buffalo (53 yards)

11/7/10 at Detroit (30 yards, OT)

9/11/11 vs. Dallas (50 yards)

9/23/12 at Miami (33 yards, OT)

9/8/13 vs. Tampa Bay (48 yards)

10/7/13 at Atlanta (43 yards)

10/20/13 vs. New England (42 yards, OT)

10/1/17 vs. N.Y. Giants (34 yards)

11/9/20 at N.Y. Jets (51 yards)

11/29/20 vs. Arizona (50 yards)


10/10/21 at Houston (21 yards)

9/17/23 vs. L.A. Chargers (41 yards, OT)

#### Playoff Game-Winning Field Goals (1)\*

1/8/11 at Indianapolis (32 yards)

<sup>\*</sup> A game-winning field goal is defined as one that was the final score of the game and gave the kicker's team the lead at any time in the fourth quarter or overtime.



# **26** KRISTIAN FULTON

CORNERBACK • 5'11" • 197 LBS • COLLEGE: LOUISIANA STATE ACQUIRED: 2ND ROUND - 2020 • NFL EXPERIENCE (NFL/TITANS): 4/4

**HOMETOWN: NEW ORLEANS, LA.** 

GAMES PLAYED/GAMES STARTED: 32/28 (PLAYOFFS: 2/1)

PRO: The Titans selected Kristian Fulton with the 61st overall pick in the second round of the 2020 NFL Draft. The 5-foot-11 inch, 197-pound defender displays excellent speed when defending vertical routes and has the versatility to play both outside and in the slot. In his first three NFL seasons, Fulton appeared in 30 games with 26 starts and tallied 104 tackles, one sack, four interceptions and 20 passes defensed. The New Orleans, La., native helped guide Louisiana State to a CFP National Championship title as a senior in 2019.

#### **CAREER HIGHLIGHTS:**

- In 2022, Fulton saw action in 11 games and posted a career-high 48 tackles to go along with an interception, three stops for loss, five passes defensed, a forced fumble and a fumble recovery.
- In 2021, Fulton recorded career-highs in games played (13), games started (13), interceptions (2), and led the team in passes defensed (14), which also tied for 11th place in the NFL.

#### TITANS TIDBITS:

- Fulton and his older brother, Keith, opened an urban-wear boutique in Nashville called "The Trenches," in March 2021. The store, which is located on Buchanan Street, features a unique blend of fashion, footwear and art. None of the clothing brands in The Trenches are mainstream names. Instead, the store features rising designers from New Orleans and other cities across the country. A large variety of sneakers make up another part of the boutique's unique formula.
- During the 2023 offseason, Fulton visited the Nike World Headquarters in Beaverton, Ore., as a part of the NFL Career Tours initiative. The group of 15 players learned about the company's product development, marketing and branding, while touring Nike's state-of-the-art campus.
- Fulton's older brother, Keith, played wide receiver at Louisiana State. Kristian and Keith were teammates in 2018.
- Fulton wears jersey No. 26 to fuel his competitive fire. "It just reminds me every day that I had eight corners selected before me," Fulton told the Official Titans Podcast. Two plus six equals eight, "So, if you add it up, it's a reminder for me every day."
- His grandfather, Louis Fulton, passed away from coronavirus complications on April 6, 2020, just 18 days before Fulton was drafted.
- Fulton was college roommates with current Titans wide receiver Racey McMath while they were at Louisiana State.

#### **CAREER TRANSACTIONS:**

 The New Orleans, La., native was selected by the Titans in the second round (61st overall) of the 2020 NFL Draft.

#### **SEASON RECAPS:**

#### 2023 (2/2):

- At New Orleans (9/10), started at cornerback and notched two tackles.
- Against L.A. Chargers (9/17), was inactive.
- At Cleveland (9/24), started at cornerback and tallied a career-high nine tackles, including a stop for loss. Teamed with Elijah Molden to stuff Deshaun Watson for no gain on a rush off left end in the first quarter. Set the edge and dropped Elijah Moore for a four-yard loss on a jet sweep in the third quarter. Dropped Moore for no gain on a rush in the final stanza.

**2022 (11/11):** Started 11 games at cornerback and registered a careerhigh 48 tackles to go along with an interception, three stops for loss, five passes defensed, a forced fumble and a fumble recovery. Was inactive for six contests. Led or tied for the team lead in passes defensed three times

in 2022 (vs. LV, at HOU, at KC).

- Against N.Y. Giants (9/11), posted a career-high six tackles and a forced fumble. Forced a Saquon Barkley fumble that went out of bounds in the fourth quarter.
- Against Las Vegas (9/25), notched a career-high-tying six tackles, a career-best two stops for loss and a pass defensed. Posted tackles for loss on back-to-back plays in the first quarter: a four-yard stop of Davante Adams on a rush off left end and a one-yard loss on a Josh Jacobs screen pass. Broke up a third-and-three pass intended for Mack Hollins in the end zone late in the fourth quarter.
- At Indianapolis (10/2), tallied three tackles and a fumble recovery. Halted a Colts' drive by recovering a Jonathan Taylor fumble that was forced by Joe Schobert on third-and-one in the fourth quarter.
- Against Indianapolis (10/23), tied a career-high with six tackles.
- At Houston (10/30), notched three tackles, his fourth career interception, another pass defensed and a stop for loss. Ended a Texans' drive by intercepting a Davis Mills third-and-five pass intended for Brevin Jordan in the first quarter. Broke up a third-and-10 pass intended for Phillip Dorsett in the second stanza. Stuffed Brandin Cooks for a three-yard loss on a short pass in the fourth quarter.
- At Kansas City (11/6), produced four tackles and a team-high two passes defensed. Broke up a pass intended for Travis Kelce late in the second quarter. Deflected a pass intended for JuJu Smith-Schuster in the third stanza.
- At Green Bay (11/17), registered four tackles before leaving the game in the fourth quarter with an injury.
- Against Cincinnati (11/27), tied a career-high with six tackles.
- At Jacksonville (1/7), returned to the lineup as a starter at cornerback and totaled five tackles.
- 2021 (13/13, 1/1): Started 13 games at cornerback and led the team with 14 passes defensed. Registered 40 tackles and two interceptions. Placed on injured reserve on Oct. 18 and missed four games before being activated from injured reserve designated to return on Nov. 10. Started the postseason contest and posted six tackles. Led or tied for the team lead in passes defensed eight times in 2021 (vs. ARI, at SEA, at NYJ, vs. NO, at NE, vs. JAX, vs. SF, vs. MIA).
- Against Arizona (9/12), collected three tackles and a team-high two passes defensed. Defended a pass intended for A.J. Green in the end zone midway through the first quarter. Broke up a pass intended for Green in the third stanza.
- At Seattle (9/19), posted a tackle and a pass defensed. Ended a Seahawks' drive by breaking up a deep pass intended for D.K. Metcalf on third-and-two in the fourth quarter.
- Against Indianapolis (9/26), tallied four tackles and a pass defensed. Halted a Colts' drive by breaking up a pass intended for Michael Pittman Jr. in the first quarter.
- At N.Y. Jets (10/3), notched three tackles and an interception. Intercepted a Zach Wilson pass intended for Corey Davis in the second quarter.
- At Jacksonville (10/10), compiled five tackles and a pass defensed before leaving the game in the fourth quarter with an injury. Defended a third-andeight pass intended for Jamal Agnew late in the second quarter.
- Against New Orleans (11/14), returned to the lineup as a starter at cornerback and collected two tackles and a team-best two passes defensed. Broke up a pass intended for Taysom Hill early in the third quarter. Defended a pass intended for Tre'Quan Smith in the final quarter.
- At New England (11/28), recorded four tackles with a pass defensed.
   Broke up a pass intended for Jakobi Meyers in the third stanza.

- Against Jacksonville (12/12), posted four tackles, an interception and another pass defensed in the shutout victory. Intercepted a Trevor Lawrence deep pass intended for Jaydon Mickens on third-and-eight in the fourth quarter. Broke up a pass intended for Laquon Treadwell in the final stanza.
- Against Miami (1/2), notched three tackles and a team-best two passes defensed. Broke up a pass intended for DeVante Parker in the first quarter. Knocked loose a pass intended for Mike Gesicki in the second quarter.
- Against Cincinnati (1/22), made his first career postseason start at cornerback and posted six tackles.
- **2020 (6/2, 1/0):** Played in six games with two starts at cornerback as a rookie and registered 16 tackles, an interception and a sack. Was inactive for three games. Placed on injured reserve on Oct. 31 and missed seven games. Activated from injured reserve designated to return on Dec. 15. Saw action as a reserve in the postseason contest. Made his NFL debut at Denver (9/14/20). Collected his first career interception against Jacksonville (9/20/20). Made his first career start against Houston (10/18/20). Tied for the team lead in sacks once in 2020 (at MIN).
- At Denver (9/14), played as a reserve at cornerback in his first NFL contest and collected four tackles with a quarterback pressure.
- Against Jacksonville (9/20), saw action as a reserve at cornerback and posted three tackles and his first career NFL interception. Registered his first career interception off a deflected Gardner Minshew II pass and raced 44 yards to the Jaguars' 30-yard line setting up the Titans second touchdown.
- At Minnesota (9/27), played as a reserve at cornerback and registered two tackles, a sack and a quarterback pressure. Posted his first career sack by dropping Kirk Cousins for a seven-yard loss in the final quarter.
- Against Houston (10/18), made his first career start at cornerback and produced three tackles.
- Against Pittsburgh (10/25), started at cornerback and registered three tackles before leaving the game late in the second quarter with an injury.
- At Houston (1/3), returned to the lineup as a reserve at cornerback and notched a tackle in the Titans' division-clinching victory.
- Against Baltimore (1/10), played as a reserve at cornerback in his postseason debut.

#### COLLEGE:

- During a three-year career at Louisiana State, played in 28 games with 25 starts and totaled 65 tackles, two tackles for loss, 25 passes defensed, two interceptions and one forced fumble.
- As a senior (2019), started all 15 games and posted 38 tackles, one tackle for loss, 15 passes defensed and one interception. Earned second team All-SEC by the Associated Press. Helped LSU secure a National Championship victory over Clemson with a career-high six tackles and one

pass defensed.

- As a junior (2018), started 10 games and tallied 25 tackles, one tackle for loss, 10 passes defensed, one interception and one forced fumble.
- As a sophomore (2017), did not see game action.
- As a freshman (2016), appeared in three games and totaled two tackles.
- Graduated from Louisiana State in December 2019 with a degree in sports administration.

- Attended Archbishop Rummel (Metairie, La.) High School where he was a five-star prospect by 247Sports and a four-star prospect by Rivals, Scouts and ESPN.
- Listed as the No. 1 overall prospect in Louisiana by Rivals and 247 Sports, and the No. 3 corner in the nation by ESPN and Scout.
- Earned Defensive Player of the Year honors on the New Orleans Times Picayune All-Metro list as a senior.
- Named the New Orleans Advocate's Defensive Player of the Year as a junior after tallying 11 interceptions.
- Also played basketball and ran track (hurdles, long jump and triple jump).
- List of favorites: (TV show) "Snowfall," "Power," "Ozark," and "Martin"; (movies) "Harlem Nights," "Maze Runner," and "Harry Potter"; (musicians) Meek Mill and Kodak Black.
- Follow Fulton on Twitter and Instagram at @Kriss1\_.
- · Son of Michelle and Keith Fulton.
- Has two brothers and one sister.
- Born Kristian Michael Shaw Fulton on Sept. 3, 1998 in New Orleans, La.

									ŀ	(R	IS	П	A	N	FL	Ŀ	101	'S G	AM	E-	BY	-G	A	M	Ξ											
2020 Te	nnessee	Titans																2022 Ten	nessee	Titan	e e															
Date	Opp	W/L		Tot S	Solo	Asst	Sk	- Yds	QBP	TFL	Int-	Yds	-TD	PD F	F FF	₹ - Yds	SpT	Date	Opp			Tot S	Solo	Δsst	Sk	- Yds	ORP	TFI	Int-	2hY	-TD	PD	FF	FR - Y	'ds S	SnT
Sept 14			D	4	3	1	0.0	0.0	1	0	0	0	0	0	0 (			Sept 11		L	S	6	5	1	0.0	0.0	0	0	0	0	0	0	1	0	0	0
Sept 20		W	p	3	3	0	0.0	0.0	0	0	1	44	0	1	0 (	) (	0	Sept 19	@ Buf	Ĺ	IA	·	·	·	0.0	0.0	•	·	•	·	·	·	•	·	•	Ů
Sept 27	@ Min	W	p	2	2	0	1.0	7.0	1	1	0	0	0	0	0 (	) (	0		LV	W	S	6	3	3	0.0	0.0	0	2	0	0	0	1	0	0	0	0
Oct 13	Buf	W	R/C															Oct 2	@ Ind	W	S	3	2	1	0.0	0.0	0	0	0	0	0	0	0	1	0	0
Oct 18	Hou	W	S	3	3	0	0.0	0.0	0	0	0	0	0	0	0 (	) (	0	Oct 9	@ Was	W	S	4	3	1	0.0	0.0	0	0	0	0	0	0	0	0	0	0
Oct 25	Pit	L	S	3	2	1	0.0	0.0	0	0	0	0	0	0	0 (	) (	0	Oct 23	Ind	W	S	6	3	3	0.0	0.0	0	0	0	0	0	0	0	0	0	0
Nov 1	@ Cin	L	IR															Oct 30	@ Hou	W	S	3	2	1	0.0	0.0	0	1	1	0	0	2	0	0	0	0
Nov 8	Chi		IR															Nov 6	@ KC	L	S	4	4	0	0.0	0.0	0	0	0	0	0	2	0	0	0	0
Nov 12	Ind		IR															Nov 13	Den	W	IA															
Nov 22	@ Bal	W																Nov 17	@ GB	W	S	4	3	1	0.0	0.0	0	0	0	0	0	0	0	0	0	0
Nov 29	@ Ind	W																Nov 27	Cin	L	S	6	5	1	0.0	0.0	0	0	0	0	0	0	0	0	0	0
Dec 6	Cle		IR															Dec 4	@ Phi	L	S	1	1	0	0.0	0.0	0	0	0	0	0	0	0	0	0	0
Dec 13	@ Jax																	Dec 11	Jax	L	IA															
Dec 20	Det	W																Dec 18	@ LAC		IA															
Dec 27	@ GB		IA		,	0	0.0	0.0		^	٥		0	^				Dec 24	Hou	L	IA															
Jan 3 Totals	@ Hou		p 6/2	46	14	0	0.0	0.0 <b>7.0</b>	<u>0</u>	0 1	0 1	0 44	0 <b>0</b>	1	0 (			Dec 29	Dal	L	IA	_														
Playoffs		11-0	0/2	16	14	2	1.0	7.0	2	1	- 1	44	U	1	0 (	, ,	U	Jan 7	@ Jax		S	5	4	1	0.0	0.0	0	0	0	0	0	0	0	0	0	0_
Jan 10	Bal	L	D	0	0	0	0.0	0.0	0	0	0	0	0	0	0 (	) (	0	Totals		7-10	11/11	48	30	13	0.0	0.0	0	3	1	0	0	5	1	1	0	0
Totals	Dai		1/0	0	0	0	0.0	0.0	0	0	0	0	0	0	0 (			2023 Ten	noccoo	Titan																
Totalo		٠.	.,,	٠	٠	٠	0.0	0.0	٠	٠	٠	٠	٠	•	•	, ,		Date	Opp			Tot S	Solo	Δsst	Sk	- Yds	QBP	TFI	Int -	2hY	-TD	PD	FF	FR - Y	'ds S	SnT
2021 Te	nnessee	Titans	3																	L	S	2	2	0	0.0	0.0	0	0	0	0	0	0	0	0	0	0
2021 Te Date	nnessee Opp		s P/S	Tot 9	Solo	Asst	Sk	- Yds	QBP	TFL	Int-	Yds	-TD	PD F	F FF	R - Yds	SpT	Sept 10	@ NO LAC	L W	S IA	2	2	0	0.0	0.0	0				0	0	0	0	0	0
	Орр			Tot 9	Solo /	Asst 0	<b>Sk</b> 0.0	- Yds 0.0	QBP 0	TFL 0	Int-	Yds 0	- <b>TD</b>	<b>PD F</b>	F FF		_	Sept 10	@ NO			2	2 7	0	0.0	0.0	0				0	0	0	0	0	0
Date	<b>Opp</b> Ari	W/L L W	P/S		3 1									<b>PD F</b> 2 1		) (	0	Sept 10 Sept 17	@ NO LAC	W	IA							0	0	0	·	•	•			
Date Sept 12	Opp Ari @ Sea Ind	W/L L W	P/S S S S	3 1 4	3 1 2	0	0.0	0.0	0	0	0			PD F 2 1	0 (	) (	0	Sept 10 Sept 17 Sept 24	@ NO LAC @ Cle	W	IA							0	0	0	·	·	•			
Date Sept 12 Sept 19 Sept 26 Oct 3	Opp Ari @ Sea Ind @ NY.	W/L L W W J L	P/S S S S	3 1	3 1 2 3	0	0.0 0.0 0.0 0.0	0.0 0.0 0.0 0.0	0 0 0 0	0 0 0	0 0 0 1			PD F 2 1 1	0 (	) ( ) ( ) (	0 0 0 0	Sept 10 Sept 17 Sept 24 Oct 1	@ NO LAC @ Cle Cin	W	IA							0	0	0	·	·	•			
Date Sept 12 Sept 19 Sept 26 Oct 3 Oct 10	Opp Ari @ Sea Ind @ NY @ Jax	W/L L W W J L	P/S S S S S	3 1 4	3 1 2	0 0 2	0.0 0.0 0.0	0.0 0.0 0.0	0 0 0	0 0 0	0	0 0 0		PD F 2 1 1 1 1	0 (	) ( ) ( ) (	0 0 0 0	Sept 10 Sept 17 Sept 24 Oct 1 Oct 8 Oct 15 Oct 29	@ NO LAC @ Cle Cin @ Ind Bal Atl	W	IA							0	0	0	·	·	•			
Sept 12 Sept 19 Sept 26 Oct 3 Oct 10 Oct 18	Opp Ari @ Sea Ind @ NY @ Jax Buf	W/L W W J L W	P/S S S S S S IR	3 1 4	3 1 2 3	0 0 2 0	0.0 0.0 0.0 0.0	0.0 0.0 0.0 0.0	0 0 0 0	0 0 0	0 0 0 1	0 0 0		PD F 2 1 1 1	0 (	) ( ) ( ) (	0 0 0 0	Sept 10 Sept 17 Sept 24 Oct 1 Oct 8 Oct 15 Oct 29 Nov 2	@ NO LAC @ Cle Cin @ Ind Bal Atl @ Pit	W	IA							0	0	0	·	·	•			
Date Sept 12 Sept 19 Sept 26 Oct 3 Oct 10 Oct 18 Oct 24	Opp Ari @ Sea Ind @ NY @ Jax Buf KC	W/L L W W J L W W	P/S S S S S IR IR	3 1 4	3 1 2 3	0 0 2 0	0.0 0.0 0.0 0.0	0.0 0.0 0.0 0.0	0 0 0 0	0 0 0	0 0 0 1	0 0 0		PD F 2 1 1 1 1	0 (	) ( ) ( ) (	0 0 0 0	Sept 10 Sept 17 Sept 24 Oct 1 Oct 8 Oct 15 Oct 29 Nov 2 Nov 12	@ NO LAC @ Cle Cin @ Ind Bal Atl @ Pit @ TB	W	IA							0	0	0	·	·	•			
Date Sept 12 Sept 19 Sept 26 Oct 3 Oct 10 Oct 18 Oct 24 Oct 31	Opp Ari @ Sea Ind @ NYs @ Jax Buf KC @ Ind	W/L L W W U U W W W W W	P/S S S S S IR IR IR	3 1 4	3 1 2 3	0 0 2 0	0.0 0.0 0.0 0.0	0.0 0.0 0.0 0.0	0 0 0 0	0 0 0	0 0 0 1	0 0 0		PD F 2 1 1 1	0 (	) ( ) ( ) (	0 0 0 0	Sept 10 Sept 17 Sept 24 Oct 1 Oct 8 Oct 15 Oct 29 Nov 2 Nov 12 Nov 19	@ NO LAC @ Cle Cin @ Ind Bal Atl @ Pit @ TB @ Jax	W	IA							0	0	0	·	·	•			
Date Sept 12 Sept 19 Sept 26 Oct 3 Oct 10 Oct 18 Oct 24 Oct 31 Nov 7	Opp Ari @ Sea Ind @ NY @ Jax Buf KC @ Ind @ LAF	W/L  W W W W W W W W W W W W	P/S S S S S IR IR IR IR	3 1 4	3 1 2 3	0 0 2 0	0.0 0.0 0.0 0.0 0.0	0.0 0.0 0.0 0.0 0.0	0 0 0 0	0 0 0 0	0 0 0 1	0 0 0		PD F 2 1 1 1 1	0 (	0 0 0 0 0 0 0 0	0 0 0 0 0 0 0	Sept 10 Sept 17 Sept 24 Oct 1 Oct 8 Oct 15 Oct 29 Nov 2 Nov 12 Nov 19 Nov 26	@ NO LAC @ Cle Cin @ Ind Bal Atl @ Pit @ TB @ Jax Car	W	IA							0	0	0	·	·	•			
Date Sept 12 Sept 19 Sept 26 Oct 3 Oct 10 Oct 18 Oct 24 Oct 31 Nov 7 Nov 14	Opp Ari @ Sea Ind @ NY @ Jax Buf KC @ Ind @ LAR NO	W/L L W W U U W W W W W	P/S S S S S IR IR IR IR S	3 1 4 3 5	3 1 2 3	0 0 2 0 1	0.0 0.0 0.0 0.0 0.0	0.0 0.0 0.0 0.0 0.0	0 0 0 0 0	0 0 0 0 0	0 0 0 1	0 0 0		PD F 2 1 1 1 1	0 (	) (0 ) (0 ) (0 ) (0	0 0 0 0 0 0 0	Sept 10 Sept 17 Sept 24 Oct 1 Oct 8 Oct 15 Oct 29 Nov 2 Nov 12 Nov 19 Nov 26 Dec 3	@ NO LAC @ Cle Cin @ Ind Bal Atl @ Pit @ TB @ Jax Car Ind	W	IA							0	0	0	·	·	•			
Date Sept 12 Sept 19 Sept 26 Oct 3 Oct 10 Oct 18 Oct 24 Oct 31 Nov 7 Nov 14 Nov 21	Opp Ari @ Sea Ind @ NYX. @ Jax Buf KC @ Ind @ LAR NO Hou	W/L  W W W W W W W W C W W L	P/S S S S S S IR IR IR IR S S	3 1 4 3 5	3 1 2 3 4	0 0 2 0	0.0 0.0 0.0 0.0 0.0	0.0 0.0 0.0 0.0 0.0	0 0 0 0 0	0 0 0 0 0	0 0 0 1	0 0 0		PD F 2 1 1 1 1 1 1 1 2 0 1 1	0 (	0 0 0	0 0 0 0 0 0 0	Sept 10 Sept 17 Sept 24 Oct 1 Oct 8 Oct 15 Oct 29 Nov 2 Nov 12 Nov 19 Nov 26 Dec 3 Dec 11	@ NO LAC @ Cle Cin @ Ind Bal Atl @ Pit @ TB @ Jax Car Ind @ Mia	W	IA							0	0	0	·	·	•			
Date Sept 12 Sept 19 Sept 26 Oct 3 Oct 10 Oct 18 Oct 24 Oct 31 Nov 7 Nov 14 Nov 21 Nov 28	Opp Ari @ Sea Ind @ NY. @ Jax Buf KC @ Ind @ LAR NO Hou @ NE	W/L  W W W W W W W W L L	P/S S S S S S S IR IR IR IR S S S S S S S	3 1 4 3 5	3 1 2 3 4	0 0 2 0 1	0.0 0.0 0.0 0.0 0.0 0.0	0.0 0.0 0.0 0.0 0.0 0.0	0 0 0 0 0	0 0 0 0 0	0 0 0 1	0 0 0		PD F 2 1 1 1 1 2 0 1 2	0 (	O CO	0 0 0 0 0 0	Sept 10 Sept 17 Sept 24 Oct 1 Oct 8 Oct 15 Oct 29 Nov 12 Nov 19 Nov 26 Dec 3 Dec 11 Dec 17	@ NO LAC @ Cle Cin @ Ind Bal Atl @ Pit @ TB @ Jax Car Ind @ Mia Hou	W	IA							0	0	0	·	·	•			
Date Sept 12 Sept 19 Sept 26 Oct 3 Oct 10 Oct 18 Oct 24 Oct 31 Nov 7 Nov 14 Nov 21 Nov 28 Dec 12	Opp Ari @ Sea Ind @ NY @ Jax Buf KC @ Ind @ LAF NO Hou @ NE Jax	W/L  W W W W W W W U L W	<b>P/S</b> S S S S IR IR IR S S S S	3 1 4 3 5	3 1 2 3 4 1 1 1 3 3	0 0 2 0 1	0.0 0.0 0.0 0.0 0.0 0.0	0.0 0.0 0.0 0.0 0.0 0.0 0.0	0 0 0 0 0	0 0 0 0 0	0 0 0 1	0 0 0		PD F 2 1 1 1 1 1 1 1 2 0 1 2 0 1 2 0 1 2 0 1 2 1 1 2 1 1 1 1	0 (		0 0 0 0 0 0 0 0 0 0	Sept 10 Sept 17 Sept 24 Oct 1 Oct 8 Oct 15 Oct 29 Nov 2 Nov 12 Nov 19 Nov 26 Dec 3 Dec 11 Dec 17 Dec 24	@ NO LAC @ Cle Cin @ Ind Bal Atl @ Pit @ TB @ Jax Car Ind @ Mia Hou Sea	W	IA							0	0	0	·	•	•			
Date Sept 12 Sept 19 Sept 26 Oct 3 Oct 10 Oct 18 Oct 24 Oct 31 Nov 7 Nov 14 Nov 21 Nov 28 Dec 12 Dec 19	Opp Ari @ Sea Ind @ NY @ Jax Buf KC @ Ind @ LAF NO Hou @ NE Jax @ Pit	W/L L W W W W W W C W U L W L	<b>P/S</b> S S S S S IR IR IR IR S S S S S S	3 1 4 3 5	3 1 2 3 4	0 0 2 0 1	0.0 0.0 0.0 0.0 0.0 0.0 0.0 0.0 0.0	0.0 0.0 0.0 0.0 0.0 0.0 0.0 0.0 0.0	0 0 0 0 0	0 0 0 0 0	0 0 0 1	0 0 0		PD F 2 1 1 1 1 1 1 2 0 1 2 0 1 1 2 0 1 1	0 (		0 0 0 0 0 0 0 0 0 0 0 0	Sept 10 Sept 17 Sept 24 Oct 1 Oct 8 Oct 15 Oct 29 Nov 2 Nov 12 Nov 19 Nov 26 Dec 3 Dec 11 Dec 17 Dec 24 Dec 31	@ NO LAC @ Cle Cin @ Ind Bal Atl @ Pit @ TB @ Jax Car Ind @ Mia Hou Sea @ Hou	W	IA							0	0	0	·	•	•			
Date Sept 12 Sept 19 Sept 26 Oct 3 Oct 10 Oct 18 Oct 24 Oct 31 Nov 7 Nov 14 Nov 21 Nov 22 Dec 19 Dec 23	Opp Ari @ Sea Ind @ NY @ Jax Buf KC @ Ind @ LAF NO Hou @ NE Jax @ Pit SF	W/L L W W W W W W W W W W W W W W W W W	<b>P/S</b> S S S S S IR IR IR S S S S S S S S S S	3 1 4 3 5 5	3 1 2 3 4 1 1 3 3 3 1	0 0 2 0 1 1 1 2 1 1 0 1	0.0 0.0 0.0 0.0 0.0 0.0 0.0 0.0 0.0 0.0	0.0 0.0 0.0 0.0 0.0 0.0 0.0 0.0 0.0 0.0	0 0 0 0 0	0 0 0 0 0	0 0 0 1 0	0 0 0		PD F 2 1 1 1 1 2 0 1 2 0 1 2 0 1 2	0 (0 0 (0 0 (0 0 (0 0 (0 0 (0 0 (0			Sept 10 Sept 17 Sept 24 Oct 1 Oct 8 Oct 15 Oct 29 Nov 2 Nov 12 Nov 19 Nov 26 Dec 3 Dec 11 Dec 17 Dec 24 Dec 31 Jan 6/7	@ NO LAC @ Cle Cin @ Ind Bal Atl @ Pit @ TB @ Jax Car Ind @ Mia Hou Sea	WL	IA S	9	7	2	0.0	0.0	0	0	0	0	0	0	0	0	0	0
Date Sept 12 Sept 19 Sept 26 Oct 3 Oct 10 Oct 18 Oct 24 Oct 31 Nov 7 Nov 14 Nov 21 Nov 28 Dec 12 Dec 19 Dec 23 Jan 2	Opp Ari @ Sea Ind @ NY @ Jax Buf KC @ Ind @ LAF NO Hou @ NE Jax @ Pit SF Mia	W/L L W W W W W W W W W W W W W W W W W	<b>P/S</b> S S S S S S IR IR IR IR S S S S S S S S	3 1 4 3 5 5 2 3 4 4 4 3 2 3 3 2 3	3 1 2 3 4 1 1 1 3 3 3 3 1 3	0 0 2 0 1	0.0 0.0 0.0 0.0 0.0 0.0 0.0 0.0 0.0 0.0	0.0 0.0 0.0 0.0 0.0 0.0 0.0 0.0 0.0	0 0 0 0 0	0 0 0 0 0	0 0 0 1 0 0 0 0 0 1 0	0 0 0		PD F 2 1 1 1 1 1 2 0 1 2 0 1 2 0 1 2 0	0 (0 (0 (0 (0 (0 (0 (0 (0 (0 (0 (0 (0 (0			Sept 10 Sept 17 Sept 24 Oct 1 Oct 8 Oct 15 Oct 29 Nov 2 Nov 12 Nov 19 Nov 26 Dec 3 Dec 11 Dec 17 Dec 24 Dec 31	@ NO LAC @ Cle Cin @ Ind Bal Atl @ Pit @ TB @ Jax Car Ind @ Mia Hou Sea @ Hou	W	IA S				0.0			0	0	0	·	0	•			
Date Sept 12 Sept 19 Sept 26 Oct 3 Oct 10 Oct 18 Oct 24 Oct 31 Nov 7 Nov 14 Nov 21 Nov 22 Dec 19 Dec 23	Opp Ari @ Sea Ind @ NY @ Jax Buf KC @ Ind @ LAF NO Hou @ NE Jax @ Pit SF	W/L L W W W W W W W W W W W W W W W W W	<b>P/S</b> S S S S S IR IR IR S S S S S S S S S S	3 1 4 3 5 5 2 3 4 4 4 3 2 3 3 3 3 3 3 3 3 3 3 3 3 3	3 1 2 3 4 1 1 3 3 3 1	0 0 2 0 1 1 1 2 1 1 0 1	0.0 0.0 0.0 0.0 0.0 0.0 0.0 0.0 0.0 0.0	0.0 0.0 0.0 0.0 0.0 0.0 0.0 0.0 0.0 0.0	0 0 0 0 0	0 0 0 0 0	0 0 0 1 0 0 0 0 0 0 0	0 0 0 13 0	0 0 0 0 0 0 0 0	PD F 2 1 1 1 1 2 0 1 2 0 1 2 0 14	0 (0 (0 (0 (0 (0 (0 (0 (0 (0 (0 (0 (0 (0			Sept 10 Sept 17 Sept 24 Oct 1 Oct 8 Oct 15 Oct 29 Nov 2 Nov 12 Nov 19 Nov 26 Dec 3 Dec 11 Dec 17 Dec 24 Dec 31 Jan 6/7	@ NO LAC @ Cle Cin @ Ind Bal Atl @ Pit @ TB @ Jax Car Ind @ Mia Hou Sea @ Hou	WL	IA S	9	7	2	0.0	0.0	0	0	0	0	0	0	0	0	0	0
Date Sept 12 Sept 19 Sept 26 Oct 3 Oct 10 Oct 18 Oct 24 Oct 31 Nov 7 Nov 14 Nov 21 Dec 12 Dec 19 Dec 23 Jan 9	Opp Ari @ Sea Ind @ NY, @ Jax Buf KC @ Ind @ LAF NO Hou @ NE Jax @ Pit SF Mia @ Hou	W/L L W W W W W W W W W W W W W W W W W	<b>P/S</b> S S S S S IR IR IR IR S S S S S S S S S	3 1 4 3 5 5 2 3 4 4 4 3 2 3 3 3 3 3 3 3 3 3 3 3 3 3	3 1 2 3 4 1 1 3 3 3 3 3 1 3 2	0 0 2 0 1 1 2 1 1 0 1 0	0.0 0.0 0.0 0.0 0.0 0.0 0.0 0.0 0.0 0.0	0.0 0.0 0.0 0.0 0.0 0.0 0.0 0.0 0.0 0.0	0 0 0 0 0 0 0 0 0	0 0 0 0 0 0	0 0 0 1 0 0 0 0 1 0 0 0	0 0 13 0 0 0 0 0 0 0	0 0 0 0 0 0 0 0 0	2 1 1 1 1 1 2 0 1 2 0 1 2	0 (0 (0 (0 (0 (0 (0 (0 (0 (0 (0 (0 (0 (0			Sept 10 Sept 17 Sept 24 Oct 1 Oct 8 Oct 15 Oct 29 Nov 2 Nov 12 Nov 19 Nov 26 Dec 3 Dec 11 Dec 17 Dec 24 Dec 31 Jan 6/7	@ NO LAC @ Cle Cin @ Ind Bal Atl @ Pit @ TB @ Jax Car Ind @ Mia Hou Sea @ Hou	WL	IA S	9	7	2	0.0	0.0	0	0	0	0	0	0	0	0	0	0
Date Sept 12 Sept 19 Sept 26 Oct 3 Oct 10 Oct 18 Oct 24 Oct 31 Nov 7 Nov 14 Nov 21 Nov 28 Dec 12 Dec 19 Dec 23 Jan 2 Jan 9 Totals	Opp Ari @ Sea Ind @ NY, @ Jax Buf KC @ Ind @ LAF NO Hou @ NE Jax @ Pit SF Mia @ Hou	W/L L W W W W W W W W W W W W W W W W W	<b>P/S</b> S S S S S IR IR IR IR S S S S S S S S S	3 1 4 3 5 5 2 3 4 4 4 3 2 3 3 3 3 3 3 3 3 3 3 3 3 3	3 1 2 3 4 1 1 3 3 3 3 3 1 3 2	0 0 2 0 1 1 2 1 1 0 1 0	0.0 0.0 0.0 0.0 0.0 0.0 0.0 0.0 0.0 0.0	0.0 0.0 0.0 0.0 0.0 0.0 0.0 0.0 0.0 0.0	0 0 0 0 0 0 0 0 0	0 0 0 0 0 0	0 0 0 1 0 0 0 0 1 0 0 0	0 0 13 0 0 0 0 0 0 0	0 0 0 0 0 0 0 0 0	2 1 1 1 1 1 2 0 1 2 0 1 2	0 (0 (0 (0 (0 (0 (0 (0 (0 (0 (0 (0 (0 (0		0 0 0 0 0 0 0 0 0 0 0 0 0 0 0 0 0 0 0 0	Sept 10 Sept 17 Sept 24 Oct 1 Oct 8 Oct 15 Oct 29 Nov 2 Nov 12 Nov 19 Nov 26 Dec 3 Dec 11 Dec 17 Dec 24 Dec 31 Jan 6/7	@ NO LAC @ Cle Cin @ Ind Bal Atl @ Pit @ TB @ Jax Car Ind @ Mia Hou Sea @ Hou	WL	IA S	9	7	2	0.0	0.0	0	0	0	0	0	0	0	0	0	0
Date Sept 12 Sept 19 Sept 26 Oct 3 Oct 10 Oct 18 Oct 24 Oct 31 Nov 7 Nov 14 Nov 28 Dec 12 Dec 19 Dec 23 Jan 2 Jan 9 Totals Playoffs	Opp Ari @ Sea Ind @ NY @ Jax Buf KC @ Ind @ LAF NO Hou @ NE Jax @ Pit SF Mia @ Hou	W/L W W W W W W W W W W W W W W W W W W	P/S S S S S S S S S S S S S S S S S S S	3 1 4 3 5 5 2 3 4 4 4 3 2 3 3 4 4 4 4 3 4 4 4 4 4 4	3 1 2 3 4 1 1 1 3 3 3 1 3 3 2 30	0 0 2 0 1 1 1 2 1 1 0 1 0 1	0.0 0.0 0.0 0.0 0.0 0.0 0.0 0.0 0.0 0.0	0.0 0.0 0.0 0.0 0.0 0.0 0.0 0.0 0.0 0.0	0 0 0 0 0 0 0 0 0 0 0 0 0 0 0 0 0 0 0	0 0 0 0 0 0 0 0 0 0 0 0 0 0 0 0 0 0 0	0 0 0 1 0 0 0 0 0 0 0 0 0 0 0	0 0 13 0 0 0 0 0 0 0	0 0 0 0 0 0 0 0 0 0	2 1 1 1 1 1 2 0 1 2 0 1 2 0 1 2	0 (0 (0 (0 (0 (0 (0 (0 (0 (0 (0 (0 (0 (0		0 0 0 0 0 0 0 0 0 0 0 0 0 0 0 0 0 0 0 0	Sept 10 Sept 17 Sept 24 Oct 1 Oct 8 Oct 15 Oct 29 Nov 2 Nov 12 Nov 19 Nov 26 Dec 3 Dec 11 Dec 17 Dec 24 Dec 31 Jan 6/7	@ NO LAC @ Cle Cin @ Ind Bal Atl @ Pit @ TB @ Jax Car Ind @ Mia Hou Sea @ Hou	WL	IA S	9	7	2	0.0	0.0	0	0	0	0	0	0	0	0	0	0

				ľ	(RIS	TIAN	I FU	LTO	N'S I	NFL:	STA	TIST	ICS						
REGU	LAR SEASON	l		TAC	KLES						INT	ERCE	PTIOI	NS		FUN	/IBLE	S	
Year	Team	GP	GS	Tot	Solo	Asst	Sk	Yds	QBP	TFL	No	Yds	Lg	TD	PD	FF	FR	Yds	SpT
2020	Tennessee	6	2	16	14	2	1.0	7.0	2	1	1	44	44	0	1	0	0	0	0
2021	Tennessee	13	13	40	30	10	0.0	0.0	0	0	2	13	13	0	14	0	0	0	0
2022	Tennessee	11	11	48	35	13	0.0	0.0	0	3	1	0	0	0	5	1	1	0	0
2023	Tennessee	2	2	11	9	2	0.0	0.0	0	1	0	0	0	0	0	0	0	0	0
NFL T	otals	32	28	115	88	27	1.0	7.0	1	5	4	57	44	0	20	1	1	0	0
PLAY	OFFS			TAC	KLES	i					INT	ERCE	PTIOI	NS		FUN	/IBLE	S	
<u>Year</u>	Team	GP	GS	Tot	Solo	Asst	Sk	Yds	QBP	TFL	No	Yds	Lg	TD	PD	FF	FR	Yds	SpT
2020	Tennessee	1	0	0	0	0	0.0	0.0	0	0	0	0	0	0	0	0	0	0	0
2021	Tennessee	1	1	6	4	2	0.0	0.0	0	0	0	0	0	0	0	0	0	0	0
NFL T	otals	2	1	6	4	2	0.0	0.0	0	0	0	0	0	0	0	0	0	0	0

### Single-Game Highs

Tackles - 9 at Cleveland (9/24/23)

Interceptions - 1 (Four times, last at Houston 10/30/22)

Interception Long - 44 vs. Jacksonville (9/20/20)

Passes Defensed - 2 (Six times, last at Kansas City 11/6/22)

Sacks - 1 at Minnesota (9/27/20)


Tackles for Loss - 2 vs. Las Vegas (9/25/22)

Forced Fumbles - 1 vs. N.Y. Giants (9/11/22)

Fumble Recoveries - 1 at Indianapolis (10/2/22)

Tackles - 6 vs. Cincinnati (1/22/22)

**Playoff Single-Game Highs** 



# 50 JACK GIBBENS

LINEBACKER • 6'3" • 242 LBS • COLLEGE: MINNESOTA

ACQUIRED: FREE AGENT - 2022 • NFL EXPERIENCE (NFL/TITANS): 2/2

**HOMETOWN: BULVERDE, TEXAS** 

GAMES PLAYED/GAMES STARTED: 8/5 (PLAYOFFS: 0/0)

PRO: The Titans signed Jack Gibbens as an undrafted free agent following the 2022 NFL Draft. The 6-foot-3-inch, 242-pounder was waived during roster cuts and rejoined the practice squad in Week 2. He would eventually appear in five games with two starts. Prior to entering the NFL, he appeared in 13 games with 13 starts in one season at Minnesota and tallied 92 tackles, 4.5 tackles for loss, three passes defensed and one forced fumble. The Bulverde, Texas, transferred to Minnesota after four seasons at Abilene Christian (2017-20) where he saw action in 39 games and recorded 257 tackles, 22 tackles for loss, seven sacks, five interceptions, 11 passes defensed, one forced fumble, three fumble recoveries and one blocked kick.

#### TITANS TIDBITS:

- As a rookie, he was nicknamed 'Dr. Gibby' by Head Coach Mike Vrabel.
   When asked how quickly the nickname came about and why it did, Vrabel said, 'Quickly. He's smart. He answered all the questions and said, 'Coach, I wasn't in pre-med.' I said, 'I know it's a joke."
- Gibbens spent time working as a financial analysis intern and served as a teaching and research assistant during college.
- While in college, Gibbens volunteered with two organizations: New Horizons, which helps children through counseling, foster care, and adoption; and Palm House, which provides neighborhood resources.

#### **CAREER TRANSACTIONS:**

- The Bulverde, Texas, native was signed by the Titans as a rookie free agent on May 13, 2022.
- Waived by the Titans on Aug. 30, 2022.
- Signed by the Titans to the team's practice squad on Sept. 12, 2022.
- Signed by the Titans to the team's active roster off of the practice squad on Dec. 10, 2022.

#### **SEASON RECAPS:**

2023 (3/3): Ranks third on the team with 18 tackles.

- At New Orleans (9/10), started at linebacker and notched six tackles, including a stop for loss. Registered a special teams tackle on coverage units. Teamed with Azeez Al-Shaair to stuff Jamaal Williams for a one-yard loss on a rush off right tackle in the third quarter.
- Against L.A. Chargers (9/17), started at linebacker and collected five tackles.
- At Cleveland (9/24), tallied seven tackles to go along with his first two career quarterback pressures. Registered a special teams stop.

**2022** (5/2): Appeared in five games with two starts at linebacker as a rookie and registered 27 tackles, an interception and a special teams stop. Spent 11 games on the team's practice squad before being elevated to the active roster on Dec. 10. Saw action is his first career NFL contest against Jacksonville (12/11/22).

- Against Jacksonville (12/11), made his NFL debut as a reserve at linebacker and on special teams.
- At L.A. Chargers (12/18), played as a reserve at linebacker and recorded six tackles.
- Against Houston (12/24), saw significant action as a reserve at linebacker and notched seven tackles with his first career interception. Posted a special teams tackle on coverage units. Combined with Denico Autry to stonewall Royce Freeman for a three-yard loss on a rush off left tackle in the third stanza. Intercepted a Davis Mills pass that was deflected by Tre Avery in the third quarter.
- Against Dallas (12/29), made his first career NFL start at linebacker and

collected a career-high 10 tackles. Teamed with Teair Tart to stuff Ezekiel Elliott for no gain on a rush off left guard in the opening stanza. Forced a Cowboys' field goal by combining with Tarell Basham to stonewall Elliott for a three-yard loss on a rush up the middle late in the first quarter. Stopped Elliott for no gain on a rush off left end early in the third period.

• At Jacksonville (1/7), started at middle linebacker and totaled four tackles.

#### **COLLEGE:**

- Appeared in 13 games with 13 starts in one season at Minnesota (2021) and tallied 92 tackles, 4.5 tackles for loss, three passes defensed and one forced fumble. Earned All-Big Ten honorable mention recognition. Transferred to Minnesota after playing four seasons at Abilene Christian (2017-20) where he saw action in 39 games and recorded 257 tackles, 22 tackles for loss, seven sacks, five interceptions, 11 passes defensed, one forced fumble, three fumble recoveries and one blocked kick.
- As a redshirt senior (2021), started all 13 games in his lone season at Minnesota and amassed 92 tackles, 4.5 tackles for loss, three passes defensed and one forced fumble. Earned All-Big Ten honorable mention recognition. Transferred to Minnesota from Abilene Christian.
- As a senior (2020), saw action in six contests and notched 49 tackles, 4.5 tackles for loss, two sacks, one interception, one forced fumble, two fumble recoveries and one blocked kick.
- As a junior (2019), appeared in 12 games and tallied a career-high 104 tackles. Added 8.5 tackles for loss, 2.5 sacks, a career-best two interceptions, six passes defensed and one fumble recovery.
- As a sophomore (2018), played in 11 games and amassed 77 tackles, 8.5 tackles for loss, 2.5 sacks, one interception and one pass defensed. Earned Southland Conference honorable mention accolades.
- As a freshman (2017), saw action in 10 contests and notched 27 tackles,
   0.5 tackle for loss and one interception.
- Graduated from Abilene Christian in August 2020 with a degree in accounting and finance.
- Graduated from Minnesota in December 2021 with a master's in accounting.

- Attended Smithson Valley (Texas) High School where he was named first team all-district as a senior.
- His combined stats during his junior and senior seasons included 228 tackles, 28 tackles for loss and seven sacks.
- Married to Colleen.
- · Has two brothers, Will and Brad, and two sisters, Victoria and Kristin.
- Son of Dan and Jeri Gibbens.
- Follow Gibbens on Twitter at @johngibbens18 and on Instagram at @iack.gibbens.
- Born John Wyatt Gibbens on Nov. 24, 1998 in Bulverde, Texas.

2022 Tel	nnessee '	Titans																	1 2023 To	nnessee 1	Titane																
Date	Орр		P/S	Tot S	olo A	leet	Sk -	Yds	ORP	TFI	Int -	Yde.	TD	PD	FF	FR.	/ds 9	SnT	Date	Opp	W/L		Tot S	Solo As	ect.	Sr.	- Yds	QBP	TFL	Int -	Vdc -	TD E	ם חכ	:C CI	2 - V4	۰ ۹،	nТ
Sept 19	@ Buf	L		1010	010 7	1331	OK	ius	QD!		IIIC	ius	10				ius (	JP I	Sept 10	@ NO	VV/L	S	100 3	DUIU AS	1	0.0	0.0	QDF ∩	1	Πιι-	ius -	ו טו	Λ .	0	∖-iu ∩	o o¦ ∩	1
Sept 25	LV	W																			L VA/	-	0	2	1	0.0		0	0	0	0	0	0	0	0	0	١
Oct 2	@ Ind	W																	Sept 17	LAC	VV	S	5	3	2	0.0	0.0	0	0	0	0	0	0	0	0	U	0
																			Sept 24	@ Cle	L	S	1	4	3	0.0	0.0	2	0	U	U	U	U	U	U	U	1
Oct 9	@ Was																		Oct 1	Cin																	
Oct 23	Ind	W																	Oct 8	@ Ind																	
Oct 30	@ Hou	W																	Oct 15	Bal																	
Nov 6	@ KC	L																	Oct 29	Atl																	
Nov 13	Den	W																	Nov 2	@ Pit																	
Nov 17	@ GB	W	PS																Nov 12	@ TB																	
Nov 27	Cin	L	PS																Nov 19	@ Jax																	
Dec 4	@ Phi	L	PS																Nov 26	Car																	
Dec 11	Jax	L	р	0	0	0	0.0	0.0	0	0	0	0	0	0	0	0	0	0	Dec 3	Ind																	
Dec 18	@ LAC	L	D	6	3	3	0.0	0.0	0	0	0	0	0	0	0	0	0	0	Dec 11	@ Mia																	
Dec 24	Hou	ī	n	7	4	3	0.0	0.0	0	0	1	7	0	1	0	0	0	1	Dec 17	Hou																	
Dec 29	Dal	ī	Ś	10	5	5	0.0	0.0	0	0	0	0	0	0	0	0	0	0	Dec 24	Sea																	
Jan 7	@ Jax	ī	S	4	4	0	0.0	0.0	n	0	n	0	n	n	n	n	n	0	Dec 24	@Hou																	
Totals	e Jax	7-9	5/2	27	16	11	0.0	0.0	0	0	1	7	n	1	0	0	0	1																			
iviais		1-3	JIZ	41	10	11	0.0	0.0	U	U	1	,	U	1	U	v	U	'	Jan 6/7 Totals	Jax	1-2	3/3	18	12	6	0.0	0.0	2	_	•	•	_	_	0	_	_	2

					JAC	CK G	IBB	ENS	' NFI	L ST	ATIS	TIC	5						
REGU	LAR SEASON	l		TAC	KLES						INT	ERCE	PTIO	NS		FUN	/IBLES	S	
Year	Team	GP	GS	Tot	Solo	Asst	Sk	Yds	QBP	TFL	No	Yds	Lg	TD	PD	FF	FR	Yds	SpT
2022	Tennessee	5	2	27	16	11	0.0	0.0	0	0	1	7	7	0	1	0	0	0	1
2023	Tennessee	3	3	18	12	6	0.0	0.0	2	1	0	0	0	0	0	0	0	0	2
NFL T	otals	8	5	45	28	17	0.0	0.0	2	1	1	7	7	0	1	0	0	0	3

Special Teams Tackles - 1 (Three times, last at Cleveland 9/10/23)

Single-Game Highs
Tackles - 10 vs. Dallas (12/29/22)
Interceptions - 1 vs. Houston (12/24/22)
Quarterback Pressures - 2 at Cleveland (9/24/23)

Passes Defensed - 1 vs. Houston (12/24/22)



# LUKE GIFFORD

LINEBACKER • 6'3" • 243 LBS • COLLEGE: NEBRASKA ACQUIRED: UNRESTRICTED FREE AGENT - 2023 (DAL) NFL EXPERIENCE (NFL/TITANS): 5/1 • HOMETOWN: LINCOLN, NEB. GAMES PLAYED/GAMES STARTED: 49/1 (PLAYOFFS: 3/0)

PRO: Luke Gifford is a rangy linebacker that has excelled on special teams coverage units during his NFL career. The 6-foot-3-inch, 243-pounder joined the Titans as an unrestricted free agent in 2023 after spending his first four seasons with the Dallas Cowboys. Gifford, a former rookie free agent, will look to make his biggest impact as a core member of the Titans' special teams units having collected 30 special teams stops in 46 career games, as well as provide veteran depth in the linebacking corps.

#### **CAREER HIGHLIGHTS:**

 Gifford has either led or finished second on his team in special teams tackles in three of his first four NFL campaigns. He ranked first on the Cowboys with a career-best 12 special teams stops in 2022.

#### **TITANS TIDBITS:**

• Gifford was the recipient of Nebraska's prestigious Sam Foltz Hero 27 Award in 2018 for exceptional leadership, consistent and dedicated community service, and positive influence on the team.

#### **CAREER TRANSACTIONS:**

- The Lincoln, Neb., native was originally signed by the Dallas Cowboys as a rookie free agent on May 1, 2019.
- Signed by the Cowboys as an unrestricted free agent on March 21, 2022.
- Signed by the Titans as an unrestricted free agent on March 20, 2023.

#### **SEASON RECAPS:**

**2023 (3/1 - Tennessee):** Tied for second on the squad with three special teams stops. Has led the team in special teams tackles once in 2023 (at CLF)

- At New Orleans (9/10), made his Titans debut as a reserve on special teams.
- Against L.A. Chargers (9/17), registered a special teams tackle on coverage units.
- At Cleveland (9/24), recorded his first career start, opening the game at outside linebacker. Led the team with two special teams tackles on coverage units.

**2022 (16/0, 2/0 - Dallas):** Appeared in 16 games as a reserve and led the team with a career-high 12 special teams stops and a forced fumble. Posted five tackles on defense. Was inactive for one contest.

- At Green Bay (11/13), posted a career-best five special teams tackles on coverage units.
- At Minnesota (11/20), notched two special team stops and a forced fumble on coverage units.
- At Washington (1/8), registered two tackles as a reserve linebacker.

**2021 (16/0, 1/0 - Dallas):** Saw action in 16 games as a reserve linebacker and posted six tackles, including a stop for loss. Tied for second on the team with five special teams tackles with a blocked punt. Was inactive for the regular season opener. Played as a reserve in the postseason contest and notched a pair of special teams stops.

- At New England (10/17), blocked his first career punt on a Jake Bailey attempt, recovered it and returned it to the Patriots' 17-yard line.
- At Philadelphia (1/8), posted a career-best three defensive tackles in the

regular season finale.

 Against San Francisco (1/16), posted two special teams stops in his playoff debut.

**2020 (8/0 - Dallas):** Played in eight games and finished second on the team with seven special teams tackles. Was inactive for six contests and missed two games because of a league-mandated suspension.

- Against Cleveland (10/4), tallied two special teams stops.
- Against Philadelphia (12/27), registered two special teams tackles on coverage units.

**2019 (6/0 - Dallas):** Played as a reserve in six games as a rookie and tied for fourth on the team with six special teams tackles. Was inactive for eight contests, including the first five games of the season. Placed on injured reserve on Dec. 17 and missed the final two games.

- At N.Y. Jets (10/13), made his NFL debut as a reserve on special teams.
- At N.Y. Giants (11/4), saw action as a reserve and posted three special teams stops on coverage units.

#### **COLLEGE:**

- During a four-year career at Nebraska, played in 29 games with 19 starts and totaled 109 tackles, seven sacks, 19 tackles for loss and three interceptions. Earned honorable-mention All-Big Ten recognition as a senior.
- Received in the Pat Clare Award in 2018 as he best exemplified the commitment and courage to overcome injury.
- As a senior (2018), started all 12 games while serving as a team captain for the Cornhuskers. Set career-highs in tackles (62), sacks (5.5), tackles for loss (13), interceptions (two) and forced a fumble. His 5.5 sacks were the most by a Nebraska linebacker since 2005.
- As a junior (2017), started each of the first seven games at outside linebacker before missing the final five contests because of injury. Totaled 39 tackles with five stops for loss and 1.5 sacks, while recording his first pass breakup and interception.
- As a sophomore (2016), saw limited action as a reserve linebacker in four games, recording an assisted tackle.
- As a redshirt freshman (2015), played in each of the first six games and had seven tackles, including a tackle for a loss before being sidelined for the second half of the season with an injury.
- Redshirted as a freshman in 2014.
- Earned his degree in business management from Nebraska.

- Attended Southeast (Lincoln, Neb.) High School, playing linebacker while also seeing action on offense.
- As a senior, passed for 970 yards and five touchdowns, while rushing for an additional 742 yards and eight touchdowns, leading Southeast to the Class A state playoffs. Also starred in the secondary, making 50 tackles with two interceptions and five pass breakups.
- Was a first-team All-Nebraska defensive back selection by the Omaha World-Herald as a senior and also earned Super State accolades from the Lincoln Journal Star.
- As a junior, helped Southeast to a 9-2 record and a trip to the state quarterfinals. Caught seven passes for 125 yards, while also starring in

the secondary.

- Was a first-team Super State selection as a junior, and earned second-team All-Nebraska honors in 2012. Gifford was also a member of the Knights' 2011 state championship team
- Was a multi-sport athlete, competing on the Southeast basketball team.
- Son of Sam and Shannon Gifford.
- Follow Gifford on Twitter at @luke\_gifford.
- Follow Gifford on Instagram at @luke\_gifford.
- Born Luke Gifford on Aug. 28, 1995 in Lincoln, Neb.

2023 Ter	nessee	Titans																	Dec 3	Ind																
Date	Opp	W/L	P/S	Tot S	olo A	sst	Sk ·	- Yds	QBP	TFL	Int-\	/ds -	TD F	D F	FF F	R - 1	ds S	βpT	Dec 11	@ Mia																
Sept 10	@ NO	L	р	0	0	0	0.0	0.0	0	0	0	0	0	0	0	0	0	0	Dec 17	Hou																
Sept 17	LAC	W	p	0	0	0	0.0	0.0	0	0	0	0	0	0	0	0	0	1	Dec 24	Sea																
Sept 24	@ Cle	L	Š	0	0	0	0.0	0.0	0	0	0	0	0	0	0	0	0	2	Dec 31	@Hou																
Oct 1	Cin																		Jan 6/7	Jax																
Oct 8	@ Ind																		Totals		1-2	3/1	0	0	0	0.0	0.0	0	0	0	0	0	0 (	0 0	0	
Oct 15	Bal																																			
Oct 29	Atl																																			
Nov 2	@ Pit																																			
Nov 12	@ TB																																			
Nov 19	@ Jax																																			
Nov 26	Car																																			

					LUK	(E GI	FFC	RD'	S NI	FL S	TATI	STIC	CS						
REGU	LAR SEASON			TAC	KLES						INT	ERCE	PTIOI	NS		FUN	/IBLE	S	
Year	Team	GP	GS	Tot	Solo	Asst	Sk	Yds	QBP	TFL	No	Yds	Lg	TD	PD	FF	FR	Yds	SpT
2019	Dallas	6	0	0	0	0	0.0	0.0	0	0	0	0	0	0	0	0	0	0	6
2020	Dallas	8	0	0	0	0	0.0	0.0	0	0	0	0	0	0	0	0	0	0	7
2021	Dallas	16	0	6	5	1	0.0	0.0	0	1	0	0	0	0	0	0	0	0	5
2022	Dallas	16	0	5	3	2	0.0	0.0	0	0	0	0	0	0	0	1	0	0	12
2023	Tennessee	3	1	0	0	0	0.0	0.0	0	0	0	0	0	0	0	0	0	0	3
NFL T	otals	49	1	11	8	3	0.0	0.0	0	1	0	0	0	0	0	1	0	0	33
PLAYO	OFFS			TAC	KLES						INT	ERCE	PTIOI	NS		FUN	/IBLE	S	
Year	Team	GP	GS	Tot	Solo	Asst	Sk	Yds	QBP	TFL	No	Yds	Lg	TD	PD	FF	FR	Yds	SpT
2021	Dallas	1	0	0	0	0	0.0	0.0	0	0	0	0	0	0	0	0	0	0	2
2022	Dallas	2	0	0	0	0	0.0	0.0	0	0	0	0	0	0	0	0	0	0	3
NFL T	otals	3	0	0	0	0	0.0	0.0	0	0	0	0	0	0	0	0	0	0	5

#### Single-Game Highs

Tackles - 3 at Philadelphia (1/8/22)

Tackle for Loss - 1 vs. Philadelphia (9/27/21)

Special Teams Tackles - 5 at Green Bay (11/13/22)


#### **Additional Statistics**

Blocked Punt - 1 at New England (10/17/21)

Special Teams Forced Fumble - 1 at Minnesota (11/20/22)

#### **Playoff Single-Game Highs**

Special Teams Tackles - 2 (Twice, last at Tampa Bay (1/16/23)



### TREVIS GIPSON

OUTSIDE LINEBACKER • 6'4" • 263 LBS • COLLEGE: TULSA

**ACQUIRED: FREE AGENT - 2023** 

NFL EXPERIENCE (NFL/TITANS): 4/1 • HOMETOWN: CEDAR HILL, TEXAS

GAMES PLAYED/GAMES STARTED: 41/19 (PLAYOFFS: 0/0)

PRO: The Titans signed Trevis Gipson as a free agent at the start of the 2023 season. Prior to his arrival in Tennessee, the 6-foot-5-inch, 263-pounder spent three seasons with the Chicago Bears where he amassed 72 tackles, 10 sacks, five forced fumbles and a fumble recovery in 40 games with 19 starts.

#### **CAREER HIGHLIGHTS:**

 In 2021, Gipson collected 37 tackles and ranked second on the team with a career-best seven sacks. He led the team with five forced fumbles to go along with one fumble recovery and two passes defensed.

#### **TITANS TIDBITS:**

- Coming out of Cedar Hills (Texas) High School, Gipson only had one Division I offer from Tulsa. He made the most of the opportunity, adding 50 pounds of muscle during his redshirt season and becoming a starting defensive end by his junior year. Gipson is the highest-ever draft pick from Cedar Hills High School and along with Tulsa teammate Reggie Robinson, they became the first players to be drafted since 2011 and the first duo to be drafted in the same year since 1994.
- During the 2023 preseason while Gipson was a member of the Chicago Bears, he was able to put up one sack and eight pressures against the Titans, catching the eye of General Manager Ran Carthon. "I think Trevis (Gipson) had two sacks. One of them kind of pissed me off. I won't go into it, but it pissed me off. So when the opportunity came we saw him as someone that fit our scheme, which was a cool thing."

#### **CAREER TRANSACTIONS:**

- The Cedar Hills, Texas, native was selected by the Chicago Bears in the fifth round (155th overall) of the 2020 NFL Draft.
- · Released by the Bears on Aug. 29, 2023.
- · Signed by the Titans as a free agent on Aug. 31, 2023.

#### **SEASON RECAPS:**

#### 2023 (1/0 - Tennessee):

- At New Orleans (9/10), made his Titans debut as a reserve at outside linebacker and notched a quarterback pressure.
- Against L.A. Chargers (9/17), was inactive.
- At Cleveland (9/24), was inactive.

**2022 (17/10 - Chicago):** Played in all 17 games with 10 starts and posted 31 tackles, three sacks, a career-high 27 quarterback pressures, four tackles for loss and three passes defensed.

- Against San Francisco (9/11), played on both defense and special teams in the victory, finishing with three tackles and a pass defensed.
- Against Green Bay (9/18), matched a game-high with two sacks while also logging four total tackles. It marked his second-career multi-sack performance.
- At Minnesota (10/9), finished with a pair of combined tackles, one of which was for a loss. Also had a pass defensed.
- At Dallas (10/30), earned his first start of the season and recorded two tackles.
- At Detroit (1/1), recorded his 10th sack of his career for a loss of nine yards.

2021 (16/9 - Chicago): Played in 16 games with nine starts and tallied career-highs with 37 tackles, seven sacks and five forced fumbles. Also

- notched 24 quarterback pressures, seven tackles for loss, a fumble recovery and two passes defensed.
- Against Detroit (10/3), had three tackles, two tackles for loss, a pass defensed and a forced fumble. Recorded his first career sack dropping Jared Goff for a loss of 10 yards in the fourth quarter.
- At Las Vegas (10/10), logged a sack for the second straight week when he dropped Derek Carr for a loss of eight yards. Also had two tackles.
- At Tampa Bay (10/24), recorded his first career start and recorded a tackle.
- Against Baltimore (11/21), recorded a career-high five tackles, including two tackles for loss and one sack for a loss of 12 yards.
- At Detroit (11/25), forced and recovered a fumble, knocking a loose ball from Jared Goff's hands late in the second quarter. Also tallied two tackles.
- At Green Bay (12/12), recorded his fourth sack of the season late in the third guarter dropping Aaron Rodgers for a one-yard loss.
- At Seattle (12/26), logged half a sack on Russell Wilson and three tackles.
- Against N.Y. Giants (1/2), had two strip-sacks on Mike Glennon, marking the first multi-sack game of his career. Recorded three tackles.
- At Minnesota (1/9), tallied four tackles, a stop for loss, half a sack and his fifth forced fumble of the season.

**2020** (7/0, 0/0 - Chicago): Saw action in seven games his rookie season, recording four tackles and two quarterback pressures. Was inactive for nine regular season games and the Wild Card playoff game.

- At Detroit (9/13), made his NFL debut in the season opener seeing limited snaps on defense.
- At Minnesota (12/20), posted two tackles.

#### **COLLEGE:**

- Played in 49 games with 24 starts at Tulsa and recorded 114 tackles, 25.5 tackles for loss, 13 sacks and eight forced fumbles.
- As a senior (2019), played in 12 games with 11 starts. Earned first-team all-conference honors. Registered 49 tackles, 15 tackles for loss, eight sacks, six quarterback hurries and two forced fumbles.
- As a junior (2018), started all 12 games. Ranked second in the nation with five forced fumbles. Also tallied 46 tackles, nine tackles for loss, four sacks, three quarterback hurries and a pass break-up.
- As a sophomore (2017), played in 12 games with one start. Recorded 11 tackles, a pass break-up and a forced fumble.
- As a freshman (2016), played in all 13 games and recorded eight tackles.
- Graduated with a degree in organizational studies with minors in business management and coaching from Tulsa in December 2019.

- Attended Cedar Hill (Texas) High School for his senior season and Richardson Berkner High School his junior and sophomore seasons. Was a three-year defensive starter.
- Helped lead his prep team to the Class 6A state title.
- Named to the Dallas Morning News top-100 for the Dallas-area, coming in rated No. 91, as a senior.
- Coached by Joey McGuire at Cedar Hill.
- Has three siblings and his brother, Thomas, plays professional basketball in Finland.
- Son of Thomas and Cassundra Gipson. Mother ran track at North Texas

and father played basketball at Texas.

- Follow Gipson on Instagram and on Twitter at @trevisgipson.
- Born Trevis Gipson on June 13, 1997 in Cedar Hill, Texas.

ME-BY-GAME
-2 1/0 0 0 0 0.0 0.0 1 0 0 0 0 0 0 0 0

	TREVIS GIPSON'S NFL STATISTICS																		
REGU	LAR SEASON	l		TAC	KLES				INTERCEPTIONS FUMB					/BLE	BLES				
Year	Team	GP	GS	Tot	Solo	Asst	Sk	Yds	QBP	TFL	No	Yds	Lg	TD	PD	FF	FR	Yds	SpT
2020	Chicago	7	0	4	1	3	0.0	0.0	2	0	0	0	Ō	0	0	0	0	0	1
2021	Chicago	16	9	37	23	14	7.0	53.5	24	7	0	0	0	0	2	5	1	0	2
2022	Chicago	17	10	31	17	14	3.0	21.0	27	4	0	0	0	0	3	0	0	0	0
2023	Tennessee	1	0	0	0	0	0.0	0.0	1	0	0	0	0	0	0	0	0	0	0_
NFL Totals 41 19				72	41	31	10.0	74.5	54	11	0	0	0	0	5	5	1	0	3

### **Single-Game Highs**

Tackles - 5 vs. Baltimore (11/21/21)

Sacks - 2 (Twice, last at Green Bay 9/18/22)

Quarterback Pressures - 4 (Three times, last at Dallas 10/30/22)

Forced Fumbles - 2 vs. N.Y. Giants (1/2/22)


Fumble Recovery - 1 at Detroit (11/25/21)

Pass Defensed - 1 (Three times, last vs. San Francisco 9/11/22)

Tackles for Loss - 2 (Three times, last at Green Bay 9/18/22)

### **Additional Career Statistics**

Special Teams Tackles - 1 (Three times, last at Las Vegas 10/10/22)



### **22** DERRICK **HENRY**

RUNNING BACK • 6'3" • 247 LBS • COLLEGE: ALABAMA

ACQUIRED: 2ND ROUND - 2016 • NFL EXPERIENCE (NFL/TITANS): 8/8

**HOMETOWN: YULEE, FLA.** 

GAMES PLAYED/GAMES STARTED: 105/74 (PLAYOFFS: 7/7)



Pro Bowl: 2019, 2020, 2022



Captain: 2020, 2021, 2022, 2023



Community Man of the Year: 2021, 2022

PRO: The Titans selected Heisman Trophy winner Derrick Henry in the second round of the 2016 NFL Draft out of the University of Alabama. The 6-foot-3-inch, 247-pounder is a powerful, downhill runner who displays tremendous speed and balance. The Yulee, Fla., native led the NFL from 2017 to 2022 in rushing yards (7,845), rushing touchdowns (73), rushing yards per game (90.2) and rushing attempts of 10-plus yards (197). Following a foot injury that sidelined him for half the 2021 season, Henry returned to form in 2022, ranking second in the NFL with 1,538 rushing yards and tied for fourth in the league with 13 total touchdowns. In 2021, he led the NFL with 937 rushing yards and 10 rushing touchdowns in the first eight weeks of the season before missing the final nine games of the regular season. In 2020, Henry secured the NFL's rushing title for the second consecutive year after recording 2,027 rushing yards and 17 rushing touchdowns, becoming the eighth player in NFL history to eclipse 2,000 rushing yards in a season. In 2019, Henry was the NFL's leading rusher with 1,540 yards and 16 rushing scores. He racked up 5,860 rushing yards and scored 55 rushing touchdowns during his first five NFL seasons, including consecutive 1,000-yard seasons each year from 2018-20. At Alabama, the Heisman Trophy winner set numerous school and SEC records while leading his team to a National Championship in 2015.

#### **CAREER HIGHLIGHTS:**

- In 2022, Henry was selected to his third career Pro Bowl after finishing second in the NFL with a team-best 1,538 rushing yards and 1,936 yards from scrimmage. He tied for fourth in the NFL with 13 total touchdowns.
- Henry recorded the sixth 200-yard rushing performance of his career during the 2022 campaign tying O.J. Simpson and Adrian Peterson for the most in NFL history.
- With his 13 rushing touchdowns in 2022, he joined LaDainian Tomlinson (nine), Adrian Peterson (seven), Shaun Alexander (five) and Michael Turner (five) as the only players in NFL history to rush for at least 10 touchdowns in five consecutive seasons.
- Henry holds the franchise records for most career touchdowns and most career rushing scores.
- He became the franchise's second player (Earl Campbell) and the 16th NFL player to reach 70 total touchdowns and 7,000 rushing yards within his first seven NFL seasons.
- From 2017-2022, Henry led the NFL in rushing yards (7,845), rushing touchdowns (73), rushing yards per game (90.2) and rushing attempts of 10-plus yards (197).
- Entering 2023, his 8,335 career rushing yards ranked third in franchise annals behind Eddie George (10,009) and Earl Campbell (8,574).
- Henry ranks second in franchise postseason history for career rushing attempts (156), rushing yards (732), and tied for third in rushing touchdowns (four).
- In 2021, Henry led the NFL with 937 rushing yards and 10 rushing touchdowns in the first eight weeks of the season before missing the final nine games of the regular season with a foot injury. He returned to start in the team's divisional playoff contest and rushed for 62 yards and one score.
- In 2020, Henry was named the NFL Offensive Player of the Year, Associated Press first-team All-Pro, and FedEx Ground Player of the Year for the second consecutive season after leading the NFL with a franchise-record 2,027 rushing yards, becoming the eighth player in NFL history to eclipse 2,000 rushing yards in a season. His 2,027 rushing yards gave him the fifth-highest total in NFL history behind Eric Dickerson's 2,105 (1984), Adrian Peterson's 2,097 (2012), Jamal Lewis' 2,066 (2003) and Barry Sanders' 2,053 (1997). Henry broke Chris Johnson's franchise mark of 2,006 rushing yards in 2009.

- Additionally, in 2020 he earned first-team All-Pro honors from Pro Football Focus, Pro Football Writers of America and Sporting News and was the 101 Awards AFC Offensive Player of the Year.
- Henry became the first player to lead the NFL in rushing yards in consecutive seasons (2019-20) since LaDainian Tomlinson (2006-07).
- In 2020, Henry became the fifth all-time NFL player to lead the NFL in rushing yards, attempts and rushing touchdowns in consecutive seasons. The last to do so prior to Henry was Cleveland's Leroy Kelly from 1967 to 1968. The only other players to achieve it are Jim Brown (1958-59), Steve Van Buren (1947-49) and Bill Paschal (1943-44).
- In 2020, Henry recorded three 200-yard rushing games in a season, becoming the fifth player in NFL history to do so, joining Earl Campbell (four in 1980), O.J. Simpson (1973), Tiki Barber (2005) and Jay Ajayi (2016). He became the first player in NFL history with five career games with at least 200 rushing yards and two rushing touchdowns.
- In the 2020 regular season finale at Houston (1/3/21), set the franchise record with 250 rushing yards, breaking his own club record of 238 rushing yards (12/6/18 vs. Jacksonville). Henry's 250 rushing yards tied for the 13th-best single-game total in the NFL since 1948.
- Henry set a career high with 17 rushing touchdowns in 2020, finishing with the second-best total in franchise history behind Earl Campbell's 19 rushing touchdowns in 1979.
- In 2020, Henry totaled 1,221 rushing yards in road games, the most by any NFL running back since 1948. The previous high was held by Eric Dickerson (1,087 in 1984). Dating back to 2019, he had a streak of nine consecutive road games with at least 100 rushing yards, passing Chris Johnson (eight games from 2009-10) for the second-longest such streak in NFL history behind only Barry Sanders' 10-game road streak (from 1996-97).
- Henry totaled 2,141 scrimmage yards (2,027 rushing and 114 receiving) in 2020 to finish second in franchise history behind Chris Johnson's 2,509 scrimmage yards in 2009.
- Recorded 10 total 100-yard rushing games in 2020 to tie Earl Campbell (1980) for the third-most in franchise history. Only Campbell in 1979 (11) and Chris Johnson in 2009 (12) had more.
- Henry became the NFL's first player to rush for at least 175 and two touchdowns four times in a season in 2020.
- In 2020, Henry joined Terrell Davis (1997-98), Shaun Alexander (2004-05) and Larry Johnson (2005-06) as the only players in NFL history to rush for 1,500 yards and 15 touchdowns in two consecutive seasons.
- From 2019-20, Henry established a streak of 20 consecutive games in the regular season and playoffs with at least 18 rushing attempts, the secondlongest streak of its kind in the NFL since 1948. The only player with more consecutive 18-carry games in the regular season and postseason was Emmitt Smith, whose streak was 23 games with the Dallas Cowboys from 1995 to 1996.
- In 2020, he became the first player in NFL history to produce more than one overtime touchdown run in a season. He joined LaDainian Tomlinson as the NFL's only players with multiple career touchdown runs in overtime. Tomlinson had three during his career.
- In 2020, Henry joined Bo Jackson, Ahman Green, Chris Johnson and Lamar Miller as the only NFL players to record two career rushing touchdowns of at least 90 yards. Henry joined Miller (two 97-yard touchdown runs) as the only players to ever record multiple touchdown runs of at least 94 yards.
- In 2019, Henry was the NFL's leading rusher with a then career-best 1,540 rushing yards on a career-high 303 carries for a career-high 16

rushing touchdowns.

- In 2019, Henry received numerous awards and recognition, including the NFL's FedEx Ground Player of the Year, second-team All-Pro by the Associated Press and his first career Pro Bowl selection.
- In 2019, led the AFC, ranked third in the NFL, and led the team with a career-high 18 total touchdowns.
- Ranked second in the AFC and fourth in the NFL with a career-high 1,746 yards from scrimmage in 2019.
- In 2019, Henry recorded eight 100-yard rushing performances including the postseason.
- In 2019, moved into fifth place on the franchise's all-time rushing touchdowns list after passing Lorenzo White (29) against Kansas City (11/10/19). In the same game, Henry also became the ninth player in franchise history to reach 3,000 career rushing yards.
- In Week 17 of the 2019 season, he was named AFC Offensive Player of the Week after his performance at Houston (12/29/19), where he rushed a season-high 32 times for a season-best 211 yards with three touchdowns to secure the NFL's rushing title.
- In 2019, became the sixth player in franchise history with at least 12 touchdowns in two or more consecutive seasons.
- In 2019, joined Napoleon Kaufman (1997-99) and Robert Smith (1997-2000) as the only players in NFL history to record a rushing touchdown of at least 70 yards in three consecutive seasons.
- Passed Steve McNair (3,439 career rushing yards) for sixth place on the team's all-time rushing list, and later passed Hoyle Granger (3,514) for fifth place on the team's all-time rushing list in 2019.
- In 2019, Henry started all three of the team's playoff games and finished the postseason with 83 carries for a league-best 446 yards and two touchdowns, all of which set career-highs. His 446 rushing yards in the postseason ranked second in franchise playoff history behind Eddie George's 449 rushing yards during the 1999 playoffs.
- In 2019, during Wild Card Weekend at New England (1/4/20), Henry set a then-franchise playoff record with 182 rushing yards on 34 carries and a touchdown, which marked the second-most yards on the road in an NFL playoff game since 1950. The following week during the Divisional Round at Baltimore (1/11/20), set a franchise playoff record with 195 rushing yards on 30 carries.
- In 2018, Henry was named to the PFWA All-AFC team after setting then single-season career highs in carries (215), rushing yards (1,059), rushing long (99t), and touchdowns (12).
- 2018 marked Henry's first career 1,000-yard season. He finished sixth in the NFL in rushing yards.
- In 2018, named AFC Offensive Player of the Week for Week 13 after collecting a franchise-best 238 rushing yards with a franchise-tying four rushing touchdowns against Jacksonville on Thursday Night Football (12/6). In the same game, he scored four rushing touchdowns to tie the franchise's single-game record (Earl Campbell, Lorenzo White).
- In Week 13 of the 2018 season, recorded the second 99-yard touchdown run in NFL history (Tony Dorsett). The run also set the mark for the longest touchdown run in franchise history and tied for the longest scrimmage play in NFL history. He also became the second player in NFL history with a rushing touchdown of at least 90 yards and a rushing touchdown of at least 50 yards in the same game (Chris Johnson).
- In 2018, named AFC Offensive Player of the Month for December after registering 97 carries for 625 yards and eight touchdowns.
- In 2018, became the seventh NFL player since the 1970 AFL-NFL merger with at least four rushing touchdowns and at least 200 rushing yards in a game (Clinton Portis, Barry Sanders, Doug Martin, Jonas Gray, Mike Anderson and Corey Dillon). Henry became the first to accomplish the feat in fewer than 20 carries (17).
- In 2017, Henry led the Titans with 744 rushing yards on 176 carries, and he rushed for five touchdowns for the second consecutive season.
- In the team's Wild Card playoff victory at Kansas City on Jan. 6, 2018, Henry recorded a franchise postseason record of 191 scrimmage yards (156 rushing, 35 receiving), breaking a 57-year-old postseason record set on Jan. 1, 1961, when Billy Cannon had 178 scrimmage yards against the Los Angeles Chargers. Henry's 156 rushing yards ranked second in franchise postseason history (162 by Eddie George on Jan. 16, 2000).
- In 2016, Henry rushed for 490 yards and five touchdowns to become the third rookie for the franchise in the "Titans era" to score at least five touchdowns in a season, joining Vince Young (seven rushing touchdowns in 2006) and Chris Johnson (nine rushing and one receiving in 2008).

- Despite playing just three seasons and not seeing extensive action in his first campaign at Alabama, Henry finished his career as the school's all-time rushing leader with 3,591 yards.
- As a senior in 2015, Henry claimed the Heisman Trophy and led his team to the College Football Playoff National Championship. He also won the Doak Walker and Maxwell Award and was selected as the Walter Camp Player of the Year after rushing for an Alabama and Southeastern Conference record 2,219 yards.

#### **TITANS TIDBITS:**

- In high school, Henry broke the 51-year-old national high school rushing record with 12,124 yards after compiling 4,261 rushing yards as a senior.
- Henry sealed an Iron Bowl victory with an epic, career-best 271 rushing yards against the Tigers in 2015. He put the Crimson Tide on his back by carrying the ball a school-record 46 times. His 271 rushing yards were 11 more yards than Auburn had in total offense (260). He ended the game with 14 consecutive rushes to run out the clock.
- His late grandmother, Gladys Henry, helped raise him and played a key inspirational role in his development. In 2018, he fulfilled a promise to her and graduated from Alabama with his bachelor's degree. He has a portrait tattoo of her on his chest.
- Gladys Henry nicknamed him "Shocka" as a baby because he "shocked the whole family" when he was born.
- Henry has been growing out his hair since he was in elementary school.
- In 2021 and 2022, Henry was named the Titans nominee for the Walter Payton Man of the Year. Henry is the founder of the Two All Foundation, which exists to level the playing field for today's youth by giving back to both the Nashville community and Henry's hometown of Yulee, Fla.
- Henry is a minority owner of Nashville SC. He became only the fourth NFL player in history to serve as an owner of an MLS team.

#### **CAREER TRANSACTIONS:**

• The Yulee, Fla., native was selected by the Titans in the second round (45th overall) the 2016 NFL Draft.

#### **SEASON RECAPS:**

**2023** (3/3): Leads the team with 163 rushing yards. Has 37 career 100-yard rushing performances (including the playoffs). Has led the team in rushing yards three times in 2023 (at NO, vs. LAC, at CLE). Selected as a captain by his teammates.

- At New Orleans (9/10), started at running back and led the team with 63 rushing yards on 15 carries. Snared two receptions for 56 yards. Kickstarted the Titans' second scoring drive with an 18-yard rumble in the first quarter. Set up the Titans' third field goal with a 46-yard gain on a screen pass in the second stanza.
- Against L.A. Chargers (9/17), led the team with 80 rushing yards on 25 carries, including his first rushing touchdown of the campaign. Snared three receptions for 15 yards. Cut the Chargers' lead to 11-7 with a one-yard touchdown plunge in the second quarter. Fueled the Titans' second scoring drive with a 23-yard jaunt in the second stanza. Extended the Titans' game-winning scoring drive with a two-yard rumble on third-and-two in overtime.
- At Cleveland (9/24), rushed 11 times for 20 yards.

2022 (16/16): Named to his third career Pro Bowl. Ranked second in the NFL with a team-best 1,538 rushing yards and 1,936 yards from scrimmage. Tied for fourth in the NFL with 13 total touchdowns. Tied for third on the team with a career-high 33 receptions for a career-best 398 receiving yards. Completed both of his pass attempts for four yards with a touchdown. Selected as a captain by his teammates. Has 37 career 100yard rushing performances (including the playoffs), including nine in 2022 (at IND, at WAS, vs. IND, at HOU, at KC, vs. JAX, at LAC, vs. HOU, at JAX). Led the team in rushing yards 14 times in 2022 (vs. NYG, vs. LV, at IND, at WAS, vs. IND, at HOU, at KC, vs. DEN, at GB, vs. CIN, vs. JAX, at LAC, vs. HOU, at JAX). Led or tied for the team lead in receptions three times in 2022 (vs. LV, vs. IND, at LAC). Led the team lead in receiving yards twice in 2022 (vs. CIN, at LAC). Became the franchise's second player (Earl Campbell) and the 16th NFL player to reach 70 total touchdowns and 7,000 rushing yards within his first seven NFL seasons. Set the franchise's alltime career touchdown record (75) with a pair of rushing scores at Houston (10/30/22). Recorded the sixth 200-yard rushing performance of his career at Houston (10/30/22) to tie O.J. Simpson and Adrian Peterson for the most in NFL history. Named AFC Offensive Player of the Month for October after rushing for 563 yards with five rushing touchdowns in four Titans' victories. With his 10th touchdown of the season at Green Bay (11/17/22), he joined LaDainian Tomlinson (nine), Adrian Peterson (seven), Shaun Alexander (five) and Michael Turner (five) as the only players in NFL history to rush for at least 10 touchdowns in five consecutive seasons.

- Against Las Vegas (9/25), led the team with 85 rushing yards on 20 carries with a touchdown. Led the team with five receptions for 58 yards.
   Recorded his 18th career game with at least 140 scrimmage yards.
   Increased the Titans' lead to 14-3 with a one-yard touchdown plunge early in the second quarter. Scored his 70th career touchdown (67th rushing touchdown) becoming the third Titans/Oilers player to reach the end zone 70 times with the franchise.
- At Indianapolis (10/2), carried the ball 22 times for 114 yards with a touchdown. Hauled in three receptions for 33 yards out of the backfield. Gave the Titans a 14-0 advantage with a 19-yard touchdown sprint off right end in the first quarter. On a 12-yard run in the first quarter, he became the fourth player in franchise history to reach 7,000 career rushing yards.
- At Washington (10/9), rushed 28 times for 102 yards with a pair of touchdown runs. Hauled in two receptions for 30 yards. Gave the Titans a 14-10 halftime lead with a one-yard touchdown rumble late in the second quarter. Scored the game-winning touchdown on a one-yard plunge late in the third stanza. Joined Earl Campbell as the franchise's only players to reach 70 career rushing touchdowns.
- Against Indianapolis (10/23), carried the ball 30 times for 128 yards.
   Logged his third consecutive 100-yard rushing game and his 31st career 100-yard rushing game. Tied for the team lead with three catches for 10 yards. Helped seal the victory with a pair of first downs late in the fourth quarter—first on an 11-yard carry and then a 21-yarder.
- At Houston (10/30), named AFC Offensive Player of the Week after rushing for 219 yards and two touchdowns on a season-high 32 carries. Set the franchise's all-time career touchdown record with a pair of rushing scores. Recorded the sixth 200-yard rushing performance of his career to tie O.J. Simpson and Adrian Peterson for the most in NFL history. He logged his fourth consecutive 200-yard rushing game against the Texans. Registered his sixth career game with at least 200 rushing yards and at least two rushing touchdowns, the most in the NFL since 1950. Kickstarted his big day on the ground with a 41-yard jaunt up the middle on the second play from scrimmage. Gave the Titans a 7-3 lead with a 29-yard touchdown run in the second quarter. On fourth-and-goal in the third quarter he reached the end zone on a one-yard run to score his 75th career touchdown (72 rushing and three receiving), breaking Eddie George's franchise touchdown mark (74). Helped seal the victory with seven carries for 64 rushing yards on the Titans' final field goal drive, including a 17-yard rumble on third-and-two in the fourth guarter.
- At Kansas City (11/6), led the team with 115 rushing yards on 17 carries with two rushing scores. Scored his 73rd career rushing touchdown on a four-yard carry in the second quarter and his 74th career rushing touchdown on a one-yard run in the second quarter. In doing so, he passed Earl Campbell (73) for the most rushing touchdowns in franchise history. Cut the Chiefs' lead to 9-7 with a four-yard touchdown plunge out the KingCat in the second stanza. Jumpstarted the Titans' second touchdown drive with a 56-yard sprint off right tackle in the second quarter. Gave the Titans a 14-9 lead with a one-yard touchdown run in the second quarter. Hit the 100-yard rushing mark on the final play of the third quarter to tally his fifth consecutive 100-yard rushing game, which tied for the best streak of his career (five games in 2021).
- At Green Bay (11/17), carried the ball 28 times for 87 yards with a touchdown. Completed both of his passes for four yards with a touchdown. Hauled in two catches for 45 yards. Increased the Titans' lead to 14-6 with a four-yard touchdown rumble late in the second quarter. Set up the Titans' third touchdown with a 42-yard gain on a screen pass in third quarter. Gave the Titans a 20-9 lead with a three-yard touchdown pass to Austin Hooper in the third quarter.
- Against Jacksonville (12/11), rushed 21 times for 121 yards with a touchdown. Hauled in three passes for 34 yards. Passed Chris Johnson (7,965) for third place on the franchise's all-time career rushing list. His 96 rushing yards in the first quarter set a career high for rushing yards in the opening quarter. Gave the Titans an early 7-0 lead with a three-yard touchdown rumble in the opening quarter. Set up the Titans' second touchdown with a 50-yard scamper down the right sideline in the first quarter.
- At L.A. Chargers (12/18), played in his 100th career regular season game

and carried the ball 21 times for 104 yards with a touchdown. Tied for the team lead with four catches for a team-best 59 receiving yards. Became the seventh player in NFL history to record 8,000 rushing yards and 75 rushing touchdowns (77) within his first 100 NFL games. Evened the score at 7-7 with a four-yard touchdown run on a direct snap in the first stanza.

- Against Houston (12/24), rushed 23 times for 126 yards with a touchdown. Caught two passes out of the backfield. Gave the Titans an early 7-0 lead with a 48-yard touchdown jaunt off right guard in the first quarter.
- At Jacksonville (1/7), carried the ball 30 times for 109 yards and hauled in one reception for 19 yards.

2021 (8/8, 1/1): Honored as the team's Walter Payton Man of the Year nominee. Started the first eight games of the season and led the NFL with 937 rushing yards, 1,091 yards from scrimmage, 10 touchdowns and 56 total first downs before being placed on injured reserve on Nov. 1. Hauled in 18 receptions for 154 yards. Missed the final nine regular season games before returning as a starter for the postseason contest and rushing for 62 yards on 20 carries with a touchdown. Selected as a captain by his teammates. Has 28 career 100-yard rushing performances (including the playoffs), including five in 2021 (at SEA, vs. IND, at NYJ, at JAX, vs. BUF). Henry joined Eddie George (10,009), Earl Campbell (8,574) and Chris Johnson (7,965) as the only players in franchise history to reach 6,000 career rushing yards. Led the team in rushing yards eight times in 2021 (vs. ARI, at SEA, vs. IND, at NYJ, at JAX, vs. BUF, vs. KC, at IND). Tied for the team lead in receptions once in 2021 (at SEA). Ranks second in franchise history with 65 career rushing touchdowns.

- Against Arizona (9/12), carried the ball 17 times for 58 yards and hauled in three passes for 19 yards.
- At Seattle (9/19), named AFC Offensive Player of the Week after leading the team with 182 rushing yards on a career-high 35 carries with three touchdowns. Snared a career-best six receptions for 55 yards. Kept the Titans' first touchdown drive alive with a four-yard run on third-and-one in the third quarter. Became the fourth player in NFL history with 10 career games with at least 150 rushing yards and two rushing touchdowns, joining Jim Brown (13), LaDainian Tomlinson (12) and Barry Sanders (10). Cut the Seahawks' lead to 24-16 with a nine-yard touchdown run in the third stanza. On his first touchdown of the day, he passed Chris Johnson (58) for third place on the team's all-time touchdowns list. Rumbled for a 60-yard touchdown run down the left sideline early in the fourth quarter. Converted a key third-and-one late in the fourth quarter with a four-yard run down to the Seahawks' one-yard line. Tied the score at 30-30 with a one-yard touchdown plunge with 29 seconds remaining in regulation. Rushed four times for 21 yards during the game-winning scoring drive in overtime.
- Against Indianapolis (9/26), led the team with 113 rushing yards on 28 carries. Snared three receptions for 31 yards. Extended the Titans' second touchdown drive with an eight-yard run on third-and-one in the second quarter. Made it a two-possession game at 22-13 with a two-point conversion run in the fourth quarter.
- At N.Y. Jets (10/3), led the team with 157 rushing yards on 33 carries with a score. Became the third player in NFL history with at least 150 rushing yards in three consecutive road games, joining Earl Campbell and O.J. Simpson. Hauled in two passes for 20 yards out of the backfield. Rushed four times for 50 yards during the Titans' initial touchdown drive. Gave the Titans a 17-10 lead with a one-yard touchdown plunge early in the fourth quarter.
- At Jacksonville (10/10), led the team with 130 rushing yards on 29 carries with three rushing scores. Increased the Titans' lead to 14-6 with a one-yard touchdown plunge on the first play of the second quarter. Made the score 31-13 with a nine-yard touchdown run in the third stanza. Sealed the victory with a 10-yard touchdown jaunt late in the fourth quarter. With his first rushing touchdown of the day, he became the third player in franchise history to reach 60 rushing touchdowns, joining Earl Campbell (73) and Eddie George (64).
- Against Buffalo (10/18), named AFC Offensive Player of the Week for the second time in 2021. Carried the ball 20 times for a team-best 143 rushing yards with three rushing scores, while setting a career-best with his fifth consecutive 100-yard rushing performance. Joined Eric Dickerson as the NFL's only players since 1960 with 750 rushing yards and 10 rushing touchdowns in the first six games of a season. Hauled in two passes for 13 yards. Gave the Titans a 7-6 lead with a 76-yard touchdown run up the middle in the second quarter. It was the third-longest touchdown run of his career. The run was his fourth career rushing touchdown of at least 75 yards and his fifth overall touchdown of at least 75 yards (one receiving). Helped the Titans re-gain the lead with a three-yard touchdown rumble

off left tackle in the third quarter. Scored the eventual game-winning touchdown on a 13-yard blast off left tackle in the fourth quarter. Passed Eddie George (64) for second place on the franchise rushing touchdowns list.

- Against Kansas City (10/24), led the team with 86 rushing yards on 29 carries. Threw his first career regular season touchdown pass. Hauled in two receptions for 16 yards. Gave the Titans an early 7-0 lead with a five-yard touchdown pass to MyCole Pruitt in the first quarter. Extended the Titans' final scoring drive with a four-yard run on third-and-one late in the second quarter.
- At Indianapolis (10/31), led the team with 68 rushing yards on 28 carries.
   Of all players in NFL history with a 2,000-yard rushing season, his 937 rushing yards in 2021 are the most of any player in their first eight games in the season after hitting the 2,000-yard mark. Kept a Titans' fourth-quarter scoring drive alive with a three-yard run on third-and-one early in the final quarter.
- Against Cincinnati (1/22), returned to the lineup for the first time since Oct. 31 and rushed 20 times for 62 yards with a touchdown. Ranks second in franchise postseason history with 732 career rushing yards. Evened the score at 6-6 by taking a direct snap and rumbling for a three-yard touchdown run in the second quarter.

2020 (16/16, 1/1): Named NFL Offensive Player of the Year, selected Associated Press first-team All-Pro and named to his second career Pro Bowl. Name NFL's FedEx Ground Player of the Year for the second consecutive season. Started all 16 games and led the NFL with a franchise-record 2,027 rushing yards becoming the eighth player in NFL history to eclipse 2,000 rushing yards in a season. Became the first player since LaDainian Tomlinson (2006-07) to lead the NFL in rushing yards in consecutive seasons. Became the fifth all-time NFL player to lead the NFL in rushing yards, attempts and rushing touchdowns in consecutive seasons and the first since 1967-68. Led the NFL with 2,141 yards from scrimmage which ranks second in franchise history. Led the NFL with a career-high 17 rushing touchdowns. Started the postseason contest and rushed 18 times for 40 yards with three receptions for 11 yards. Selected as a captain by his teammates. Led the team in rushing yards 17 times in 2020 (at DEN, vs. JAX, at MIN, vs. BUF, vs. HOU, vs. PIT, at CIN, vs. CHI, vs. IND, at BAL, at IND, vs. CLE, at JAX, vs. DET, at GB, at HOU, vs. BAL). Named AFC Offensive Player of the Month for October after averaging a leaguehigh 114.7 rushing yards per game, totaling an AFC-high 344 yards on 61 attempts and scoring an NFL-best five rushing touchdowns. Became the third player in franchise history to rush for 1,200 yards and 10 touchdowns in at least two consecutive seasons. Passed Lorenzo White (4.079 career rushing yards) for fourth place on the franchise's all-time rushing list at Minnesota (9/27/20). Became the fourth player in franchise history to hit 40 career rushing touchdowns at Minnesota (9/27/20). Registered his 50th career touchdown (rushing and receiving) at Baltimore (11/22/20), becoming the fifth player in franchise history to score at least 50 career touchdowns of any kind. Became the first player in NFL history with multiple game-winning overtime touchdowns in a single season (vs. HOU, at BAL). Went over the 5,000-yard career rushing mark and became the fourth player in franchise history to reach the plateau at Indianapolis (11/29/20). Logged his fourth career game with at least 200 rushing yards and two touchdowns at Jacksonville (12/13/20), becoming the NFL's first player to record four such performances, breaking Jim Brown's NFL record of three games that was later matched by Barry Sanders and LaDainian Tomlinson. Became the NFL's fifth player to rush for at least 175 and two touchdowns three times in a season, joining Baltimore's Jamal Lewis (2003), the New York Giants' Joe Morris (1986), San Diego's LaDainian Tomlinson (2006) and Miami's Ricky Williams (2002).

- At Denver (9/14), led the team with 116 rushing yards on 31 carries.
   Caught three passes for 15 yards out of the backfield. Became the third player in franchise history to record 10 consecutive regular season games with at least 80 scrimmage yards. Extended the Titans' initial scoring drive with an 11-yard rush on third-and-one in the second quarter.
- Against Jacksonville (9/20), rushed 25 times for 84 yards. Became the second player in franchise history to record 11 consecutive regular season games with at least 80 scrimmage yards. Extended the Titans' third touchdown drive with a seven-yard run on third-and-three in the second quarter.
- At Minnesota (9/27), rushed 26 times for 119 yards with two touchdowns. Snared two passes for 11 yards. Extended the Titans' scoring drive in the second quarter with a one-yard rush on fourth-and-one. Cut the Vikings' lead to 24-19 with a one-yard touchdown plunge in the third quarter. Gave the Titans a 25-24 lead with a one-yard touchdown rumble late in the third

stanza.

- Against Buffalo (10/13), started at running back and carried the ball 19 times for 57 yards with two touchdowns. It was his 10th career game with at least two rushing touchdowns. Caught one pass for six yards. Gave the Titans a 14-7 advantage with a one-yard touchdown plunge on the third play of the second quarter. Increased the Titans lead to 35-16 with a nine-yard touchdown jaunt off right end in the final quarter.
- Against Houston (10/18), named AFC Offensive Player of the Week after recording 22 carries for a team-best 212 yards and two touchdowns, recording his third career 200-yard rushing game. His 212 rushing yards rank fifth in franchise history, and he now owns three of the top six single-game rushing performances in team annals. Kickstarted the Titans' second touchdown drive with a 34-yard run up the middle in the first quarter. Extended the Titans' second touchdown drive with a two-yard rumble on third-and-one in the opening quarter. Allowed the Titans to regain the lead with a 94-yard touchdown run in the fourth quarter. Became the fifth NFL player to record two career rushing touchdowns of 90 or more yards. Kickstarted the Titans' game-winning drive with a 53-yard catch-and-run down the right sideline in overtime. Sealed the 42-36 victory with a game-winning five-yard touchdown run out the Wildcat formation in overtime.
- Against Pittsburgh (10/25), started at running back and rushed 20 times for 75 yards with a score. Caught two passes out of the backfield. Cut the Steelers lead to 27-24 with a one-yard touchdown plunge in the fourth quarter.
- At Cincinnati (11/1), led the team with 112 rushing yards on 18 carries with a score. Rushed seven times for 46 yards during the Titans' initial scoring drive in the second quarter. Extended the Titans initial touchdown drive with a four-yard run on third-and-one. Cut the Bengals' lead to 10-7 with a three-yard touchdown jaunt off right guard in the second quarter. Kept the Titans' second touchdown drive alive with a seven-yard run on third-and-one in the fourth quarter.
- Against Chicago (11/8), rushed 21 times for a team-high 68 yards. Extended the Titans' first touchdown drive with a two-yard run on third-and-two in the second quarter. Kickstarted the Titans' final touchdown drive with a 26-yard jaunt off right end in the fourth quarter.
- Against Indianapolis (11/12), led the team with 103 rushing yards on 19 carries. Hauled in one pass for six yards.
- At Baltimore (11/22), carried the ball 28 times for 133 yards with the gamewinning score, his 50th career touchdown. Extended a Titans' scoring drive with a three-yard run on third-and-one late in the second quarter. Ran for a 24-yard gain in the fourth quarter, which put him over the 1,000-yard rushing mark for the third consecutive season. Gave the Titans a 30-24 victory with a 29-yard game-winning, walkoff touchdown run in overtime.
- At Indianapolis (11/29), led the team with 178 rushing yards on 27 carries with three rushing scores. Extended his streak to eight consecutive regular season road games with at least 100 rushing yards. Registered his third career game with at least three rushing touchdowns. Caught two passes for seven yards. Gave the Titans an early 7-0 lead by taking a sweep lateral and sprinting 12 yards for the opening touchdown. Increased the Titans lead to 21-14 with a one-yard touchdown run off right end in the second quarter. On his second touchdown of the day, he passed Charlie Hennigan (51) for fourth place on the franchise's all-time touchdowns list. Kickstarted the Titans' fourth touchdown drive with a 31-yard jaunt off right tackle in the second stanza. Slashed his way to an 11-yard touchdown run and a 28-14 lead with less than two minutes remaining in the first half.
- At Jacksonville (12/13), carried the ball 26 times for 215 yards (8.3 avg.) with two touchdowns. Logged his fourth career game with at least 200 rushing yards and two touchdowns, becoming the NFL's first player to record four such performances, breaking Jim Brown's NFL record of three games that was later matched by Barry Sanders and LaDainian Tomlinson. Registered his ninth consecutive road game with at least 100 rushing yards. Caught two passes for seven yards out of the backfield. Increased the Titans lead to 14-3 with a 36-yard touchdown run up the middle late in the second quarter. Set up the Titans third touchdown of the day with a 47-yard scamper down to the Jaguars' five-yard line early in the third stanza. Gave the Titans a commanding 31-3 advantage with a one-yard touchdown plunge in the third quarter.
- Against Detroit (12/20), rushed 24 times for 147 yards with a touchdown. Caught two passes for five yards. Gave the Titans an early 7-0 lead with a three-yard score off left end for his 15th rushing touchdown of the season. With the touchdown, he joined Terrell Davis (1997-98), Shaun Alexander (2004-05) and Larry Johnson (2005-06) as the only players in NFL history to rush for 1,500 yards and 15 touchdowns in two consecutive seasons. Set up a Titans' touchdown with a 33-yard run down to the Lions' three-yard line on third-and-one on the first play of the fourth quarter. Increased

fourth quarter.

- At Green Bay (12/27), rushed 23 times for 98 yards.
- At Houston (1/3), named AFC Offensive Player of the Week after carrying the ball 34 times for a franchise-record 250 rushing yards with two touchdowns in the Titans' division-clinching victory and in the process became the eighth player in NFL history to eclipse 2,000 rushing yards in a season. Became the first player in NFL history with five career games with at least 200 rushing yards and two rushing touchdowns. Gave the Titans a 10-3 lead with a 52-yard touchdown jaunt off right tackle on the first play of the second quarter. Set up the Titans' second touchdown of the afternoon with a 28-vard run to the Texans' one-vard line in the second stanza. Extended the Titans' lead to 24-9 with a six-yard touchdown run off left end in the third quarter. Set up a Titans' touchdown in the third quarter with a 45-yard rumble down the right sideline to the Houston five-yard line in the third quarter.
- Against Baltimore (1/10) in the Wild Card game, rushed 18 times for 40 yards and caught three passes for 11 yards.

2019 (15/15, 3/3): Named the NFL's FedEx Ground Player of the Year. Named second-team All-Pro by the Associated Press. Selected to his first career Pro Bowl. Started 15 games at running back and led the NFL with a career-best 1,540 rushing yards. Led the AFC, ranked third in NFL and led the squad with a career-high 18 total touchdowns. Hauled in 18 receptions for 206 yards with two receiving touchdowns. Ranked second in the AFC and fourth in the NFL with a career-best 1,746 yards from scrimmage. Has posted 24 rushing touchdowns in his past 20 regular season games, which leads the NFL in that time period. Finished with the fourth-best rushing yardage total in franchise history and second in franchise history with 16 rushing touchdowns. Was inactive for one contest. Started all three playoff contests and finished the postseason with 83 rushing attempts for a league-best 446 yards and two touchdowns. His rushing yardage total ranked second in franchise postseason history behind Eddie George's 449 rushing yards during the 1999 playoffs. Hauled in five passes for 21 yards and threw a three-yard touchdown pass. Led the team in rushing yards 17 times in 2019 (at CLE, vs. IND, at ATL, vs. BUF, at DEN, vs. LAC, vs. TB, at CAR, vs. KC, vs. JAX, at IND, at OAK, vs. HOU, at HOU, at NE, at BAL, at KC). Tied for the team lead in receptions once in 2019 (at BAL). With two rushing touchdowns against Kansas City (11/10/19), passed Lorenzo White (29) for fifth place on the franchise's all-time rushing touchdowns list. Became the sixth player in franchise history with at least 12 touchdowns in two or more consecutive seasons. With his 74-yard touchdown run against Jacksonville (11/24/19), he joined Napoleon Kaufman (1997-1999) and Robert Smith (1997-2000) as the only players in NFL history to record a rushing touchdown of at least 70 yards in three consecutive seasons. Passed Steve McNair (3,439 career rushing yards) for sixth place on the team's all-time rushing list and later passed Hoyle Granger (3,514) for fifth place on the team's all-time rushing list at Oakland (12/8/19). Set a franchise playoff record with 182 rushing yards at New England (1/4/20) and then reset it with 195 rushing yards at Baltimore (1/11/20).

- At Cleveland (9/8), started at running back and rushed a game-high 19 times for a team-best 84 yards with a touchdown. Snared one reception for a career-best 75-yard touchdown. It was his first career performance with a rushing touchdown and receiving touchdown in a game. Gave the Titans a 10-6 lead with a one-yard touchdown plunge in the second quarter. Answered a Browns touchdown with a 75-yard touchdown reception on a screen to give the Titans a 22-13 lead late in the third quarter.
- Against Indianapolis (9/15), started at running back and led the team with 82 rushing yards on 15 carries with a touchdown. Caught two passes for 12 yards. Gave the Titans a 14-13 lead with a one-yard touchdown plunge in the third stanza.
- At Atlanta (9/29), started at running back and led the team with 100 rushing yards on 27 carries. Hauled in one reception for eight yards out of the backfield.
- Against Buffalo (10/6), started at running back and led the team with 78 rushing yards on 20 carries with a touchdown. Rumbled for 24 yards on a rush off right end late in the first quarter. Evened the score at 7-7 with a one-yard touchdown plunge on third-and-one in the third quarter.
- Against L.A. Chargers (10/20), started at running back and led the team with 90 rushing yards on 22 rushes with a touchdown. Snagged one reception for 18 yards. Extended the Titans' lead to 23-13 with an 11-yard touchdown rumble off left end in the fourth quarter. On an eight-yard run in the fourth quarter, he passed Ronnie Coleman (2,769 career rushing yards) for ninth place on the franchise's all-time rushing list.
- At Carolina (11/3), started at running back and carried the ball 13 times

- the Titans' lead to 32-18 with a two-point conversion plunge early in the for 63 yards with a touchdown. Snared three passes for 36 yards with a receiving score. During the Titans' initial touchdown drive in the third quarter, rushed seven times for 47 yards and finished the march with an eight-yard touchdown run up the middle. Cut the Panthers' lead to 24-14 with a 23-yard touchdown reception on a screen early in the final quarter.
  - Against Kansas City (11/10), started at running back and rushed 23 times for a then-season-best 188 rushing yards with two touchdowns. Caught two passes for three yards. Gave the Titans a 20-19 with a 68-yard touchdown run up the middle in the third quarter. On his 68-yard touchdown, became the ninth player in franchise history to reach 3,000 career rushing yards. Cut the Chiefs' lead to 29-27 with a one-yard touchdown plunge midway through the fourth quarter.
  - Against Jacksonville (11/24), started at running back and rushed 19 times for 159 yards with two touchdowns. Caught one pass for 16 yards. Set up the Titans' second touchdown with a pass to Jonnu Smith which drew a 16-yard pass interference penalty in the end zone in the third quarter. Broke the game open with a 74-yard touchdown run down the left sideline in the third quarter. Less than 30 seconds later after a Titans' fumble recovery on the ensuing kickoff, gave the team a commnading 28-3 lead with a seven-yard touchdown plunge.
  - At Indianapolis (12/1), started at running back and carried the ball 26 times for 149 yards with a touchdown. Tied for the team lead with three receptions for 17 yards. Posted his third consecutive 100-yard+ rushing performance. Kept the Titans' opening touchdown drive alive with a threeyard run on third-and-one in the first quarter. Kickstarted the Titans' second touchdown march with a 34-yard run off right end in the third stanza. Cut the Colts lead to 17-14 with a 13-yard touchdown jaunt on fourth-and-one in the third quarter.
  - At Oakland (12/8), started at running back and posted his fourth consecutive 100-yard rushing performance with a team-best 103 yards on the ground on 18 carries with two rushing scores. Caught one pass for six yards. Extended the Titans' first touchdown drive with a 12-yard rumble on third-and-one in the opening quarter. Evened the score at 7-7 with a 12-yard touchdown run off left end in the opening quarter. Gave the Titans a 28-21 lead with a 10-yard touchdown jaunt up the middle in the third stanza.
  - At Houston (12/29), named AFC Offensive Player of the Week. Rushed a season-high 32 times for a season-best 211 yards with three touchdowns to become the NFL's leading rusher in 2019. Carried the ball seven times for 46 yards during the Titans' touchdown march to start the second half. Increased the Titans lead to 21-7 with a three-yard touchdown plunge in the third quarter. Gave the Titans a 28-14 advantage with a one-yard touchdown run early in the final stanza. Sealed the victory and captured the 2019 NFL rushing title with a 53-yard touchdown jaunt late in the fourth
  - At New England (1/4), started at running back and led the team with a then franchise playoff record 182 rushing yards on 34 carries with a touchdown. Snared a 22-yard reception out of the backfield. Rushed for the second-most yards on the road in an NFL playoff game since 1950. Fueled the Titans' opening touchdown march with seven carries for 49 yards. Kickstarted the Titans' second touchdown drive with a 29-yard jaunt off right tackle in the second quarter. Set up the Titans' second touchdown with a 22-yard catch on a screen down to the Patriots' one-yard line late in the second quarter. Gave the Titans a 14-13 lead with a one-yard touchdown plunge late in the second stanza. Accounted for all 75 yards during the Titans' second touchdown drive.
  - At Baltimore (1/11), started at running back. Collected a franchise postseason record 195 rushing yards on 30 carries and threw his first career touchdown pass. Tied for the team lead with two catches for seven yards. Set up the Titans' third touchdown of the afternoon with a 66-yard jaunt up the middle to the Ravens' six-yard line in the third quarter. Extended the Titans lead to 21-6 with a three-yard touchdown pass to Corey Davis out of the wildcat formation midway through the third stanza.
  - At Kansas City (1/19), started at running back and rushed 19 times for 69 yards with a touchdown. Hauled in two passes for minus-eight yards. Gave the Titans a 10-0 lead with a four-yard touchdown run on a direct snap in the first quarter. Extended the Titans' second touchdown drive with a three-yard run on third-and-one in the second stanza.

2018 (16/12): Named to the PFWA's All-AFC team. Played in all 16 games with 12 starts at running back. Led the team and tied for the AFC lead with a then career-best 12 rushing touchdowns. Led the team and ranked second in the AFC with a then career-high 1,059 rushing yards on 215 carries. Hauled in 15 receptions for 99 yards. Completed two of three passes for 14 yards. Set a franchise record with 238 rushing yards and tied

- a franchise mark with four rushing touchdowns, including an NFL-record-tying 99-yard rushing score against Jacksonville (12/6/18). Led the team in rushing yards eight times in 2018 (vs. HOU, at JAX, at BUF, vs. NE, at IND, vs. JAX, at NYG, vs. WAS). Named AFC Offensive Player of the Week after collecting a franchise-best 238 rushing yards with a franchise-tying four rushing touchdowns against Jacksonville (12/6/18). Named AFC Offensive Player of the Month for December 2018 after registering 97 carries for 625 yards and eight touchdowns. Henry authored one of only four calendar months for the franchise since 1970 in which a player rushed for at least 600 yards.
- Against Houston (9/16), started at running back and led the team with 18 carries and 56 rushing yards. Posted his first career completion with a toss to Taywan Taylor for eight yards on a play out of the Wildcat formation. Extended the Titans' second scoring drive with a five-yard jaunt out of the Wildcat on third-and-one in the first guarter.
- At Los Angeles Chargers in London (10/21), started at running back and carried the ball 12 times for 33 yards with a touchdown. Snared two receptions for 32 yards out of the backfield. Ignited the Titans' second scoring drive with a 21-yard catch in the second stanza. Cut the Chargers' lead to 17-13 with a one-yard touchdown plunge with 9:43 left to play in the third quarter. Kept the Titans' final touchdown drive alive with a three-yard run on third-and-one in the fourth quarter.
- Against New England (11/11), started at running back and led the team with 58 rushing yards on 11 carries with a then career-high-tying two rushing scores. Extended the Titans lead to 24-10 with a one-yard touchdown plunge late in the second quarter. Sealed the Titans' victory with a 10-yard touchdown run out of the Wildcat to make the score 34-10 in the fourth quarter.
- Against Jacksonville (12/6), named AFC Offensive Player of the Week after rushing 17 times for a franchise-best 238 rushing yards with a franchise-tying four rushing touchdowns. His 238 rushing yards set a new franchise record, breaking Chris Johnson's mark of 228 yards against the Jaguars on Nov. 1, 2009. Became the seventh NFL player since the 1970 AFL-NFL merger with at least four rushing touchdowns and at least 200 rushing yards in a game. Matched Johnson as the only players in NFL history with a rushing touchdown of at least 90 yards and a rushing touchdown of at least 50 yards in the same game. Gave the Titans an early 7-0 lead with a three-yard touchdown plunge in the first quarter. Gave the Titans a commading 13-2 lead with an NFL record-tying long 99-yard touchdown jaunt that featured multiple stiff arms in the second quarter. Notched his third rushing touchdown of the evening with a 16-yard rumble up the middle in the third quarter. Tied the franchise record with his fourth rushing score on a 54-yard sprint down the right sideline in the third stanza. With his four touchdowns in the game, he set a new career high with nine rushing touchdowns on the season.
- At N.Y. Giants (12/16), started at running back and posted a career-high 33 rushes for 170 yards and two touchdowns. Grabbed one reception out of the backfield. Recorded a team-best 10 first downs. Gave the Titans an early 7-0 lead with a one-yard touchdown plunge on fourth-and-goal in the first stanza. On a 22-yard run in the second quarter, surpassed 2,000 career rushing yards. Increased the Titans lead to 14-0 with his second one-yard touchdown run of the afternoon with 2:20 left to play in the third quarter.
- Against Washington (12/22), started at running back and rushed 21 times for 84 yards with a touchdown. Caught one pass for eight yards. Gave the Titans an early 6-3 lead with a one-yard touchdown plunge in the first quarter. Set up the Titans' game-winning touchdown with an 18-yard rumble down to the Redskins' two-yard line in the final stanza.
- Against Indianapolis (12/30), started at running back and led the team with 93 rushing yards on 16 carries. Hauled in one reception for 13 yards. Set up a Titans' touchdown by rumbling 33 yards to the Colts' 22-yard line late in the third quarter.

2017 (16/2, 2/2): Saw action in all 16 games with two starts at running back and led the team with a career-best 744 rushing yards on 176 carries. Tied for second on the squad with five rushing touchdowns. Caught 11 passes for 136 yards with a touchdown. Started his first two career postseason contests and led the squad with 184 rushing yards on 35 carries with a touchdown. Recorded five catches for 56 yards. Led the team in rushing yards eight times in 2017 (at JAX, vs. IND, vs. BAL, vs. CIN, at PIT, at IND, vs. HOU, at KC). Had three 100-yard rushing performances (including the playoffs) in 2017 (vs. IND, vs. HOU, at KC). Collected a career-best 131 rushing yards against Indianapolis (10/16/17). Set a new single-game postseason franchise record with 191 scrimmage yards at Kansas City (1/6/18), breaking a 57-year-old record.

- At Jacksonville (9/17), saw action as a reserve at running back and led the team with a then career-best 92 rushing yards on 14 carries with a touchdown. Posted 87 of his rushing yards in the second half. Kept the Titans' second scoring drive alive with a two-yard run on third-and-one in the second quarter. Gave the Titans a 16-3 lead with a punishing 17-yard touchdown run up the middle with 6:36 left to play in the third quarter. Extended the Titans' final touchdown drive with a three-yard plunge on third-and-one in the final quarter.
- Against Indianapolis (10/16), saw action as a reserve at running back and led the team with a career-best 131 rushing yards on a career-high 19 rushes with a touchdown. Caught one pass for 14 yards out of the backfield. Sealed the Titans' win with a 72-yard touchdown rumble down the left sideline on third-and-five with 47 second left to play in the game.
- Against Baltimore (11/5), played as a reserve at running back and led the team with 26 rushing yards on eight carries including a touchdown. Caught two passes for 10 yards. Increased the Titans lead to 16-6 with a one-yard touchdown run on third-and-one in the second quarter. Extended the Titans' game-winning touchdown drive with a six-yard catch on third-and-three in the fourth quarter.
- At Indianapolis (11/26), saw action as a reserve at running back and led the team with 79 rushing yards on 13 carries. Hauled in one reception for 10 yards out of the backfield. During the team's game-winning drive in the fourth quarter, posted five carries for 42 yards and one reception for 10 yards. Helped seal the game with a 16-yard run on the first play after the two-minute warning.
- Against Houston (12/3), played as a reserve at running back and led the team with 109 rushing yards on 11 carries with a score. Set up the Titans' first touchdown with a 24-yard rumble down to the Texans' nine-yard line. Extended the Titans' second touchdown drive with a three-yard run on fourth-and-one late in the third quarter. Clinched the victory with a 75-yard touchdown run on third-and-five late in the fourth quarter.
- At Arizona (12/10), started at running back as the team opened in a two-back set and rushed eight times for 20 yards with a touchdown. Gave the Titans a 7-0 lead with a six-yard touchdown run off left end with 7:16 remaining in the first half.
- Against Jacksonville (12/31), started at running back and carried the ball a career-high 28 times for 51 yards. Led the team with 66 receiving yards and a touchdown. Gave the Titans a 6-0 lead with a 66-yard touchdown catch on a screen pass early in the second quarter.
- At Kansas City (1/6), started at running back and led the team with 156 rushing yards on 23 carries with a touchdown in his first career postseason game. Caught two passes for 35 yards out of the backfield. His 191 scrimmage yards set a new single-game postseason record for the franchise, breaking a 57-year-old record. Cut the Chiefs' lead to 21-16 with a 35-yard touchdown jaunt with 14:08 left to play in the game. Sealed the victory with a 22-yard rumble for a first down on third-and-10 with 1:53 remaining in the game.
- 2016 (15/2): Played in 15 games with two starts at running back as a rookie and ranked second on the team with 490 rushing yards on 110 carries with five touchdowns. Became the third rookie for the franchise in the "Titans era" to score at least five touchdowns in a season. Hauled in 13 receptions for 137 yards. Did not play in one contest after suffering an injury in pregame warmups. Led the team in rushing yards twice (at CHI, vs. HOU). Tied for the team lead in receptions once (vs. JAX). Appeared in his first career NFL game and started at running back against Minnesota (9/11/16). Posted his first career touchdown against Jacksonville (10/27/16).
- Against Minnesota (9/11), made his NFL debut and started in a tworunning back set. Carried the ball five times for three yards and caught two passes for 41 yards. Set up the Titans' opening field goal by hauling in his first career catch and reversing field for a 29-yard gain in the first quarter.
- At Detroit (9/18), played as a reserve at running back and rushed nine times for 40 yards. Caught one pass for nine yards. Extended the Titans' first scoring drive with a five-yard jaunt on third-and-one late in the opening stanza.
- At Miami (10/9), started at running back as the team opened the game in a two-running back set. Rushed seven times for 54 yards with a long rush of 22 yards. Set up the Titans' second touchdown with a 22-yard dash up the middle in the second quarter.
- Against Jacksonville (10/27), played significant snaps as a reserve at running back and rushed 16 times for 60 yards with his first career touchdown. Tied for the team lead with four receptions for 37 yards. Increased the Titans lead to 17-0 with his first career rushing touchdown on a six-yard run off right end in the second quarter. Kept the Titans' final scoring drive alive with a two-yard rumble on third-and-one on the first play

of the fourth quarter.

- At San Diego (11/6), did not play after being injured in pregame warmups.
  At Chicago (11/27), played as a reserve at running back and led the team
- with 60 rushing yards on eight carries with a touchdown. Evened the score at 7-7 with an 11-yard touchdown run off left tackle with four seconds left to play in the first quarter.
- At Kansas City (12/18), played as a reserve at running back and carried the ball nine times for 58 yards with two touchdowns. Carried the ball five times for 41 yards during the Titans' initial touchdown drive that was punctuated by his four-yard touchdown run with 11:58 left to play in the second quarter. Cut the Chiefs' lead to 17-16 with his second touchdown of the afternoon, a one-yard jaunt, with 3:12 left to play in the fourth quarter.
- Against Houston (1/1), played as a reserve at running back and led the team with a career-best 65 rushing yards on 15 carries with a touchdown.
   Caught one pass for three yards. Kept the Titans' final touchdown drive alive with a 14-yard run on third-and-one in the third quarter. Gave the Titans a 21-7 advantage with a two-yard touchdown jaunt with 4:44 left to play in the third stanza.

#### **COLLEGE:**

- In three seasons at Alabama (2013-15), Henry played in 39 games and totaled 602 carries for a school-record 3,591 yards and 42 rushing touchdowns and added 285 yards on 17 career receptions with three receiving scores. Henry won numerous awards including the Heisman Trophy, the Doak Walker Award, Walter Camp Award, and Maxwell Award. During Alabama's victory over Clemson in the 2016 College Football Playoff National Championship, he broke Shaun Alexander's record for most career rushing yards in Alabama history.
- · As a junior (2015), claimed the Crimson Tide's second Heisman Trophy and led his team to the College Football Playoff National Championship. Also won the Doak Walker and Maxwell Award and was selected as the Walter Camp Player of the Year. Named a unanimous first team All-American and first team All-SEC by the league's coaches and the Associated Press. Selected as the SEC Offensive Player of the Year by both outlets. Rushed for a school- and Southeastern Conference record 2,219 yards, which led the nation and was the fifth most in a single-season by an FBS player in college football history. Averaged 147.9 yards per game, which was second in the country. His 28 rushing touchdowns were a national best and an SEC record, snapping Tim Tebow and Tre Mason's old mark of 23. Led the SEC in rushing in conference games with a 179.2 yards per game average, including 13 touchdowns. Had multiple rushing touchdowns in nine games and set the Alabama single-season record with 10 100-yard rushing games and four 200-yard games, which broke Bobby Humphrey's school record (3) set in 1986. Only the third running back in SEC history (Herschel Walker and Bo Jackson) to have four 200yard games in a single season. Set the school record with 11 consecutive games with a rushing touchdown and finished his career 20 straight, which was the most in the SEC history. Caught 11 passes for 91 yards. Accounted for a team-high 109 first down rushes on a school-record 395 carries. Was a five-time SEC Offensive Player of the Week (Wisconsin, Georgia, Texas A&M, Mississippi State and Auburn).
- At Auburn (11/28/15), produced a Heisman-worthy performance as he rushed his way past the Tigers on the Plains to the tune of a careerhigh 271 yards on the ground on a school-record 46 carries. Scored a touchdown on his 46th and final carry on a 25-yard jaunt that capped 14 straight rushes to end the game. Earned Walter Camp National Player of the Week honors and SEC Player of the Week accolades.
- Against Clemson (1/11/16), rushed for 158 yards and three touchdowns as the Crimson Tide claimed a 45-40 victory to win the national championship. Carried 36 times, including a 50-yard touchdown scamper in the first quarter and then sealed the win with a one-yard plunge with 1:07 remaining in the game.
- As a sophomore (2014), finished the year with 990 rushing yards on 172 carries with 11 rushing touchdowns. Had five receptions for 133 yards and two receiving touchdowns. Played in all 14 games with two starts and had 21 explosive rushes of 12 yards or more while converting 47 first downs, including four on third down. Three of his five receptions were explosive, taking screen passes 29, 41 and 52 yards.
- As a freshman (2013), as a true freshman saw action in 12 games and totaled 382 rushing yards on 35 carries for a 10.9 yards per carry average. Rushed 10 times (28.6 percent) for 12 yards or more while converting 17 first downs. Took his one pass reception to the end zone for a 61-yard catch and run in the Sugar Bowl. Contributed three tackles on special teams. Registered two 100-yard game (111 vs. Arkansas and 100 vs.

Oklahoma).

• Graduated from Alabama in May 2018 with a degree in communications.

#### PERSONAL .

- Attended Yulee (Fla.) High School, where he was five-star prospect that was listed as the nation's No. 1 athlete and No. 4 running back prospect.
- Was a member of the 2012 All-USA Football Team, chosen by USA Today and also was named the 2012 Maxwell Football Club National High School Player of the Year.
- Broke Ken Hall's 51-year-old national high school rushing record with 12,124 yards after rushing for 4,261 yards as a senior in 2012. Was a Parade Magazine All-American and the publication's National Player of the Year.
- Played for the East squad in the U.S. Army All-American Bowl, rushing for 53 yards with a touchdown and a two-point conversion.
- Named MaxPreps National Player of the Year and first-team All-American after finishing his high school career with 153 rushing touchdowns, which ranks fifth all time, including 55 scores in 2012.
- Set the Florida high school record with a 510-yard performance against Jacksonville Jackson and averaged 9.2 yards per carry and 327.8 yards per game as a senior.
- Named 2012 first-team All-State selection by the Associated Press and was the Player of the Year on the All-First Coast team.
- Named the 2012 Columbus (Ohio) Touchdown Club National High School Player of the Year as a senior.
- As a junior (2011), rushed for 2,610 yards and 34 scores to earn first-team All-Coast honors from the Florida Times-Union.
- As a sophomore (2010) was named first-team All-Coast running back after rushing for 2,788 yards and 38 touchdowns while averaging 8.9 yards per attempt.
- As a freshman (2009), rushed for 2,465 yards and 26 scores.
- Also played basketball and ran track (100, 400, 4x100, 4x400) in high school.
- As a standout track & field athlete, he competed as a sprinter and posted a personal-best time of 11.11 seconds in the 100-meter dash at the 2011 FHSAA 2A District 3 Championships, where he placed seventh.
- List of favorites: (movie) "Remember the Titans"; (musician) Kevin Gates; (place to get away) anywhere with his family; (food) wings; (athletes as a child) LaDainian Tomlinson and Eddie George; (sports teams as a child) New York Yankees, Los Angeles Lakers.
- Follow Henry on Twitter at @kinghenry\_2.
- Follow Henry on Instagram at @last\_king\_2.
- Born Derrick Lamar Henry, Jr. on Jan. 4, 1994 in Yulee, Fla.

DERRICK HENRY'S GAME-BY-GAME												
2016 Tennessee Titans RUSHING	RECEIVING 2019 Tennessee Titans RUSHING	RECEIVING										
Date         Opp         W/L         P/S         Att         Yds         Avg         Lg         TD           Sept 11         Min         L         S         5         3         0.6         5         0	1	Lg TD No Yds Avg Lg TD										
Sept 11         Min         L         S         5         3         0.6         5         0           Sept 18         @         Det         W         p         9         40         4.4         9         0	'	18 1 1 75 75.0 75t 1 18 1 2 12 6.0 9 0										
Sept 25 Oak L p 10 45 4.5 13 0		11 1 1 2 2.0 2 0										
Oct 2 @ Hou L p 3 9 3.0 6 0	'	16 0 1 8 8.0 8 0										
Oct 9 @ Mia W S 7 54 7.7 22 0 Oct 16 Cle W p 2 7 3.5 4 0	0 0 - 0 0 Oct 6 Buf L S 20 78 3.9 2 2 20 10.0 12 0 Oct 13 @ Den L S 15 28 1.9	24 1 0 0 - 0 0 6 0 1 5 5.0 5 0										
Oct 23 Ind L p 1 3 3.0 3 0		12 1 1 18 18.0 18 0										
Oct 27 Jax W p 16 60 3.8 15 1		34 0 1 8 8.0 8 0										
Nov 6 @ SD L DNP Nov 13 GB W p 9 31 3.4 19 0		12 1 3 36 12.0 23t 1 68t 2 2 3 1.5 6 0										
Nov 20 @ Ind L p 0 0 - 0 0		74t 2 1 16 16.0 16 0										
Nov 27 @ Chi W p 8 60 7.5 17 1		34 1 3 17 5.7 9 0										
Dec 11 Den W p 12 42 3.5 6 0 Dec 18 @ KC W p 9 58 6.4 15 2		24 2 1 6 6.0 6 0 23 0 0 0 - 0 0										
Dec 24 @ Jax L p 4 13 3.3 10 0		23 0 0 0 - 0 0										
<u>Jan 1 Hou W p 15 65 4.3 14 1</u>		53t 3 0 0 - 0 0										
Totals 9-7 15/2 110 490 4.5 22 5	13 137 10.5 29 0 Totals 9-7 15/15 303 1,540 5.1 7	74t 16   18 206 11.4 75t 2										
2017 Tennessee Titans RUSHING	RECEIVING Jan 4 @ NE W S 34 182 5.4 2	29 1 1 22 22.0 22 0										
Date         Opp         W/L         P/S         Att         Yds         Avg         Lg         TD           Sept 10         Oak         L         p         6         25         4.2         8         0		66 0 2 7 3.5 8 0 13 1 2 -8 -4.0 -2 0										
Sept 17 @ Jax W p 14 92 6.6 17t 1		66 2 5 21 4.2 22 0										
Sept 24 Sea W p 13 54 4.2 25 0	1 10 10.0 10 0	BEAGUNA										
Oct 1 @ Hou L p 6 7 1.2 3 0 Oct 8 @ Mia L p 4 9 2.3 11 0	0 0 - 0 0 2020 Tennessee Titans RUSHING 0 0 - 0 0 Date Opp W/L P/S Att Yds Avg L	RECEIVING Lg TD No Yds Avg Lg TD										
Oct 16 Ind W p 19 131 6.9 72t 1	5 5 5 5 5 5 5 5 5 5 5 5 5 5 5 5 5 5 5	13 0 3 15 5.0 6 0										
Oct 22 @ Cle W p 13 13 1.0 9 0		14 0 0 0 - 0 0										
Nov 5 Bal W p 8 26 3.3 10 1 Nov 12 Cin W p 11 52 4.7 23 0	'	16 2 2 11 5.5 6 0 12 2 1 6 6.0 6 0										
Nov 16 @ Pit L p 7 32 4.6 16 0		94t 2 2 52 26.0 53 0										
Nov 26 @ Ind W p 13 79 6.1 16 0		17 1 2 -3 -1.5 -1 0										
Dec 3 Hou W p 11 109 9.9 75t 1 Dec 10 @ Ari L S 8 20 2.5 9 1		21 1 0 0 - 0 0 26 0 0 0 - 0 0										
Dec 17 @ SF L p 7 19 2.7 10 0		20 0 1 6 6.0 6 0										
Dec 24 LAR L p 8 25 3.1 10 0		29t 1 1 -1 -1.0 -1 0										
Dec 31         Jax         W         S         28         51         1.8         13         0           Totals         9-7         16/2         176         744         4.2         75t         5		31 3 2 7 3.5 4 0 10 0 1 9 9.0 9 0										
Playoffs		47 2 2 7 3.5 6 0										
Jan 6 @ KC W S 23 156 6.8 35t 1		33 1 2 5 2.5 6 0										
Jan 13 @ NE L S 12 28 2.3 4 0  Totals 1-1 2/2 35 184 5.3 35t 1		10 0 0 0 - 0 0 52t 2 0 0 - 0 0										
	Totals 11-5 16/16 378 2,027 5.4 9	94t 17 19 114 6.0 53 0										
2018 Tennessee Titans RUSHING Date Opp W/L P/S Att Yds Avg Lg TD	RECEIVING   Playoffs   Jan 10   Bal   L   S   18   40   2.2	8 0 3 11 3.7 7 0										
Sept 9 @ Mia L S 10 26 2.6 5 0		8 0 3 11 3.7 7 0										
Sept 16 Hou W S 18 56 3.1 9 0 Sept 23 @ Jax W S 18 57 3.2 14 0	0 0 - 0 0 0 0 - 0 0 2021 Tennessee Titans RUSHING	RECEIVING										
Sept 30 Phi W S 8 24 3.0 14 0	2 7 3.5 13 0 Date Opp W/L P/S Att Yds Avg L	1										
Oct 7 @ Buf L S 11 56 5.1 14 0	0 0 - 0 0 Sept 12 Ari L S 17 58 3.4 1	19 0 3 19 6.3 8 0										
Oct 14 Bal L S 7 21 3.0 6 0 Oct 21 @ LAC L S 12 33 2.8 7 1	l '	60t 3 6 55 9.2 15 0										
Oct 21 @ LAC L S 12 33 2.8 7 1 Nov 5 @ Dal W S 6 27 4.5 13 1		19 0 3 31 10.3 14 0 22 1 2 20 10.0 16 0										
Nov 11 NE W S 11 58 5.3 14 2	0 0 - 0 0 Oct 10 @ Jax W S 29 130 4.5 1	15 3 0 0 - 0 0										
Nov 18 @ Ind L p 9 46 5.1 16 0												
Nov 26 @ Hou L p 8 30 3.8 8 0 Dec 2 NYJ W p 10 40 4.0 12 1	2 19 9.5 11 0 Oct 24 KC W S 29 86 3.0 1 2 5 2.5 4 0 Oct 31 @ Ind W S 28 68 2.4	11 0 2 16 8.0 13 0 9 0 0 0 - 0 0										
Dec 6 Jax W p 17 238 14.0 99t 4	0 0 - 0 0 Nov 7 @ LAR W IR											
Dec 16 @ NYG W S 33 170 5.2 22 2 Dec 22 Was W S 21 84 4.0 18 1												
Dec 30 Ind L S 16 93 5.8 33 0												
Totals 9-7 16/12 215 1,059 4.9 99t 12	15 99 6.6 21 0 Dec 12 Jax W IR											
	Dec 19 @ Pit L IR Dec 23 SF W IR											
	Jan 2 Mia W IR											
	Jan 9 @ Hou W IR	704 40 40 454 00 40 0										
	Totals 12-5 8/8 219 937 4.3 7 Playoffs	76t 10 18 154 8.6 16 0										
	Jan 22 Cin L S 20 62 3.1	9 1 0 0 - 0 0 9 1 0 0 - 0 0										
	Totals 0-1 1/1 20 62 3.1	9 1   0 0 - 0 0										

							D	ER	RI	CK	HE	ENF	RY'	<b>'S</b> (	G/	AME	-B	Y-C	AR	ΛE	CO	NT	
2022 Te	nnes	ssee Tit	ans			RU	SHING			RECEIVING						2023 Tennessee Titans						RUS	SH
Date		Орр	W/L	P/S	Att	Yds	Avg	Lg	TD	No	Yds	Avg	Lg	TD		Date		Орр	W/L	P/S	Att	Yds	Α
Sept 11		NYG	L	S	21	82	3.9	18	0	0	0	-	0	0	-	Sept 10	@	NO	L	S	15	63	
Sept 19	@	Buf	L	S	13	25	1.9	9	1	0	0	-	0	0		Sept 17		LAC	W	S	25	80	;
Sept 25		LV	W	S	20	85	4.3	24	1	5	58	11.6	23	0		Sept 24	@	Cle	L	S	11	20	
Oct 2	@	Ind	W	S	22	114	5.2	19t	1	3	33	11.0	22	0	-	Oct 1		Cin					
Oct 9	@	Was	W	S	28	102	3.6	15	2	2	30	15.0	24	0		Oct 8	@	Ind					
Oct 23		Ind	W	S	30	128	4.3	23	0	3	10	3.3	9	0	-	Oct 15		Bal					
Oct 30	@	Hou	W	S	32	219	6.8	41	2	1	9	9.0	9	0	-	Oct 29		Atl					
Nov 6	@	KC	L	S	17	115	6.8	56	2	0	0	-	0	0	-	Nov 2	@	Pit					
Nov 13		Den	W	S	19	53	2.8	10	0	2	14	7.0	7	0	-	Nov 12	@	TB					
Nov 17	@	GB	W	S	28	87	3.1	9	1	2	45	22.5	42	0		Nov 19	@	Jax					
Nov 27		Cin	L	S	17	38	2.2	9	0	3	79	26.3	69	0		Nov 26		Car					
Dec 4	@	Phi	L	S	11	30	2.7	6	0	2	8	4.0	6	0	-	Dec 3		Ind					
Dec 11		Jax	L	S	17	121	7.1	50	1	3	34	11.3	16	0	-	Dec 11	@	Mia					
Dec 18	@	LAC	L	S	21	104	5.0	13	1	4	59	14.8	37	0		Dec 17		Hou					
Dec 24		Hou	L	S	23	126	5.5	48t	1	2	0	0.0	5	0	-	Dec 24		Sea					
Dec 29		Dal	L	IA											-	Dec 31	@	Hou					
Jan 7	@	Jax	L	S	30	109	3.6	14	0	1	19	19.0	19	0		Jan 6/7		Jax					
Totals			7-10	16/16	349	1,538	4.4	56	13	33	398	12.1	69	0		Totals			1-2	3/3	51	163	,

2023 Ter	nes	see Tit	ans			RUS	SHING		RECEIVING					
Date		Орр	W/L	P/S	Att	Yds	Avg	No	Yds	Avg	Lg	TD		
Sept 10	@	NO	L	S	15	63	4.2	<b>Lg</b> 18	0	2	56	28.0	46	0
Sept 17		LAC	W	S	25	80	3.2	23	1	3	15	5.0	9	0
Sept 24	@	Cle	L	S	11	20	1.8	9	0	0	0	-	0	0
Oct 1		Cin												
Oct 8	@	Ind												
Oct 15		Bal												
Oct 29		Atl												
Nov 2	@	Pit												
Nov 12	@	TB												
Nov 19	@	Jax												
Nov 26		Car												
Dec 3		Ind												
Dec 11	@	Mia												
Dec 17		Hou												
Dec 24		Sea												
Dec 31	@	Hou												
Jan 6/7		Jax												
Totals			1-2	3/3	51	163	3.2	23	1	5	71	14.2	46	0

	DERRICK HENRY'S NFL STATISTICS													
REGU	LAR SEASON				RUSI	HING				RECE	IVING			
Year	Team	GP	GS	Att	Yds	Avg	Lg	TD	No	Yds	Avg	Lg	TD	
2016	Tennessee	15	2	110	490	4.5	22	5	13	137	10.5	29	0	
2017	Tennessee	16	2	176	744	4.2	75t	5	11	136	12.4	66t	1	
2018	Tennessee	16	12	215	1,059	4.9	99t	12	15	99	6.6	21	0	
2019	Tennessee	15	15	303	1,540	5.1	74t	16	18	206	11.4	75t	2	
2020	Tennessee	16	16	378	2,027	5.4	94t	17	19	114	6.0	53	0	
2021	Tennessee	8	8	219	937	4.3	76t	10	18	154	8.6	16	0	
2022	Tennessee	16	16	349	1,538	4.4	56	13	33	398	12.1	69	0	
2023	Tennessee	3	3	51	163	3.2	23	1	5	71	14.2	46	0	
NFL T	otals	105	74	1,801	8,498	4.7	99t	79	132	1,315	10.0	75t	3	
PLAY	OFFS				RUSI	HING	RECEIVING							
Year	Team	GP	GS	Att	Yds	Avg	Lg	TD	No	Yds	Avg	Lg	TD	
2017	Tennessee	2	2	35	184	5.3	35t	1	5	56	11.2	29	0	
2010	Tannassaa	3	3	83	116	5.4	66	2	5	21	12	22	Ο	

LFVI	JI I 3			KUSI	IIIVG			KLCLIVING						
Year	Team	GP	GS	Att	Yds	Avg	Lg	TD	No	Yds	Avg	Lg	TD	
2017	Tennessee	2	2	35	184	5.3	35t	1	5	56	11.2	29	0	
2019	Tennessee	3	3	83	446	5.4	66	2	5	21	4.2	22	0	
2020	Tennessee	1	1	18	40	2.2	8	0	3	11	3.7	7	0	
2021	Tennessee	1	1	20	62	3.1	9	1	0	0	-	0	0	
NFL Totals		7	7	156	732	4.7	66	4	13	88	6.8	29	0	

#### Single-Game Highs

Rushes - 35 at Seattle (9/19/21)

Rushing Yards - 250 at Houston (1/3/21)

Long Rush - 99t vs. Jacksonville (12/6/18)

Touchdowns - 4 vs. Jacksonville (12/6/18)

Receptions - 6 at Seattle (9/19/21)

Receiving Yards - 79 vs. Cincinnati (11/27/22)

Long Reception - 75t at Cleveland (9/8/19)

Touchdowns - 1 (Three times, last at Carolina 11/3/19)

#### **Additional Statistics**

Pass Attempts - 2 for 3 for 14 yards (2018); 1 for 1 for 5-yard touchdown (2021); 2 for 2 for 4 yards with touchdown (2022)

Tackles - 4 (2018), 1 (2019)

Two-Point Conversions - 1 run (2020), 1 run (2021)

Fumble Recoveries - 1 (2020), 1 (2021), 1 (2023)

#### **Playoff Single-Game Highs**

Rushes - 34 at New England (1/4/20)

Rushing Yards - 195 at Baltimore (1/11/20)

Long Rush - 66 at Baltimore (1/11/20)

Touchdowns - 1 (Four times, last vs. Cincinnati 1/22/22)

Receptions - 3 (Twice, last vs. Baltimore 1/10/21)


Receiving Yards - 35 at Kansas City (1/6/18)

Long Reception - 29 at Kansas City (1/6/18)

#### **Additional Playoff Statistics**

Pass Attempts - 1 for 1 for 3-yard touchdown at Baltimore (1/11/20)

Fumble Recoveries - 1 (2019)



### 37 AMANI HOOKER

**DEFENSIVE BACK • 5'11" • 210 LBS • COLLEGE: IOWA** 

ACQUIRED: 4TH ROUND - 2019 • NFL EXPERIENCE (NFL/TITANS): 5/5

**HOMETOWN: MINNEAPOLIS, MINN.** 

GAMES PLAYED/GAMES STARTED: 55/26 (PLAYOFFS: 5/1)

PRO: The Titans traded up to select Amani Hooker with the 116th overall pick in the fourth round of the 2019 NFL Draft. The 5-foot-11-inch, 210-pound defender was coveted for his versatility, having played safety, and a hybrid linebacker/cornerback position at Iowa. Hooker made a huge impact for the Titans secondary in his second pro campaign in 2020, appearing in all 16 games and tying for the team lead with four interceptions. In his third pro season, he ranked fourth on the team with a career-high 62 tackles.

#### **CAREER HIGHLIGHTS:**

- In 2022, appeared in nine games and collected 46 tackles, an interception, four quarterback pressures, a stop for loss, three passes defensed, a forced fumble and a fumble recovery.
- In 2021, Hooker collected a career-best 62 tackles.
- In 2020, Hooker tied for the team lead with four interceptions while posting 44 tackles and eight passes defensed.
- In 2019, Hooker played as a reserve safety in all 16 games as a rookie and collected 13 tackles while ranking third on the team with eight special teams tackles.
- As a junior in 2018, Hooker received the Tatum-Woodson award given to the best defensive back in the Big Ten.

#### **TITANS TIDBITS:**

- Hooker was named a finalist for Minnesota's Mr. Football in 2015. Yet he
  had just two FBS scholarship offers. When the in-state university showed
  hesitancy after multiple workouts, Hooker knew he belonged at lowa
  saying, "love who loves me."
- In February 2019, Hooker helped crowdfund about \$1,200 for the Park Center high school football program through a Pledge-It campaign raising a dollar amount for every inch of his vertical jump at the NFL Scouting Combine. His 37-inch jump ranked fifth among safeties and equaled money for better equipment at his alma mater.
- Amani's brother, Quinton, played basketball for North Dakota and helped take the team to the NCAA tournament his senior year. Quinton was Minnesota's Mr. Basketball in high school and currently plays basketball professionally in France.

#### **CAREER TRANSACTIONS:**

• The Minneapolis, Minn., native was selected by the Titans in the fourth round (116th overall) of the 2019 NFL Draft.

#### **SEASON RECAPS:**

**2023 (2/2):** Has led the team in tackles once in 2023 (at CLE). Has led the team in passes defensed once in 2023 (at NO).

- At New Orleans (9/10), started at safety and notched four tackles, an interception, another pass defensed and a stop for loss. Registered a special teams tackle, forced fumble and fumble recovery on coverage units. Gave the Titans ideal field position by forcing a Rashid Shaheed fumble and recovering the loose ball at the Saints' 24-yard line on the opening kickoff of the contest. Stuffed Shaheed for a one-yard loss on a short pass late in the first quarter. Intercepted a Derek Carr pass intended for Juwan Johnson on third-and-eight late in the opening stanza. Broke up a third-and-seven pass intended for Johnson in the third quarter.
- Against L.A. Chargers (9/17), was inactive.
- At Cleveland (9/24), started at safety and led the team with 11 tackles to go along with a quarterback pressure. Combined with Azeez Al-Shaair to drop Kareem Hunt for a one-yard loss on a rush off left tackle in the fourth quarter.

2022 (9/9): Started nine games at safety and registered 46 tackles, an interception, four quarterback pressures, a stop for loss, three passes defensed, a forced fumble and a fumble recovery. Was inactive for eight games. Led or tied for the team lead in tackles twice in 2022 (vs. IND, vs. CIN). Tied for the team lead in passes defensed twice in 2022 (vs. NYG, at BUF). Tied for the team lead in quarterback pressures once in 2022 (vs. JAX).

- Against N.Y. Giants (9/11), posted four tackles and an interception. Halted a Giants' scoring drive by intercepting a Daniel Jones pass intended for Saquon Barkley in the end zone in the fourth quarter.
- Against Las Vegas (9/25), notched six tackles and a forced fumble. Forced a Josh Jacobs fumble that rolled out of bounds at the Titans' two-yard line early in the fourth quarter.
- Against Indianapolis (10/23), returned to the lineup as a starter at safety and tied for the team lead with 10 tackles, including a stop for loss and a fumble recovery. Stuffed Deon Jackson for a one-yard loss on a rush off right end in the second quarter. Sealed the victory by recovering a Michael Pittman fumble that was forced by Terrance Mitchell late in the fourth quarter.
- At Houston (10/30), started at safety and notched a tackle before leaving the game late in the second quarter with an injury.
- Against Cincinnati (11/27), returned to the lineup and started at safety in his 50th career regular season game. Led the team with eight tackles.
- Against Jacksonville (12/11), posted four tackles and a pass defensed. Tied for the team lead with three quarterback pressures. Broke up a pass intended for Christian Kirk late in the third quarter.
- At Jacksonville (1/7), returned to the lineup as a starter at safety and totaled five tackles.

**2021 (12/12, 1/1):** Started 12 games at safety and ranked fourth on the team with a career-best 62 tackles. Posted an interception, four passes defensed, a stop for loss and a forced fumble. Placed on injured reserve on Sept. 15 and missed four games before being activated from injured reserve designated to return on Oct. 18. Was inactive for one contest. Started the postseason contest and registered seven tackles, an interception, another pass defensed and a special teams stop. Led or tied for the team lead in tackles twice in 2021 (at LAR, vs. MIA). Led or tied for the team lead in passes defensed twice in 2021 (vs. SF, vs. CIN). Tied for the team lead in special teams tackles once in 2021 (vs. CIN).

- Against Arizona (9/12), started at safety and collected six tackles before leving the game late in the second quarter with an injury. Hauled in a six-yard pass from Matthias Farley on a fake punt late in the first quarter.
- Against Buffalo (10/18), returned to the lineup as a starter at safety and registered nine tackles with a forced fumble. Forced a Zack Moss fumble that landed out of bounds in the opening quarter.
- At Indianapolis (10/31), started at safety and posted four tackles with a pass defensed. Defended a deep pass intended for Mo Alie-Cox late in the second quarter.
- At L.A. Rams (11/7), started at safety and led the team with a career-best 12 tackles. Stopped Darrell Henderson Jr. short of the first down with a diving tackle on a short third-and-three pass in the fourth quarter.
- Against Jacksonville (12/12), started at safety and posted two tackles with a pass defensed. Broke up a pass intended for James O'Shaughnessy late in the third quarter.
- Against San Francisco (12/23), started at safety and tallied six tackles with an interception while helping limit All-Pro tight end George Kittle to just two receptions for 21 yards. Set up the Titans first touchdown of the evening by intercepting a Jimmy Garoppolo pass intended for Deebo Samuel and returning it 21 yards to the San Francisco 18-yard line in the

third quarter.

- Against Miami (1/2), started at safety and tied for the team lead with six tackles to go along with a pass defensed. Stopped Jaylen Waddle for no gain on a short pass in the first quarter. Defended a pass intended for DeVante Parker in the fourth quarter.
- Against Cincinnati (1/22), made his first career postseason start at safety and registered seven tackles, an interception, another pass defensed and a special teams stop. Halted a Bengals' drive by breaking up a third-andfive pass intended for Tee Higgins in the third quarter. Made a diving interception of a Joe Burrow tipped pass that set up the Titans' tyingtouchdown late in the third quarter.

**2020 (16/3, 1/0):** Played in all 16 games with three starts at safety and tied for the team lead with four interceptions. Collected 44 tackles, a stop for loss and eight passes defensed. Ranked fourth on the team with seven special teams tackles. Played as a reserve in the postseason contest. Tied for the team lead in passes defensed twice at 2020 (at BAL, at HOU). Tied for the team lead in special teams tackles once in 2020 (at HOU). Collected his first career interception at Minnesota (9/27/20). Made his first career NFL start at Baltimore (11/22/20).

- Against Jacksonville (9/20), played as a reserve at safety and posted two tackles and a pass defensed. Broke up a deep pass intended for Collin Johnson in the end zone late in the second quarter.
- At Minnesota (9/27), saw action as a reserve at safety and registered a tackle and his first career interception. Sealed the victory by intercepting a deep pass intended for Adam Thielen that was originally deflected by Kevin Byard late in the fourth quarter.
- Against Pittsburgh (10/25), played as a reserve at safety and registered three tackles and two passes defensed, including an interception. Notched a special teams tackle on coverage units. Broke up a pass intended for James Conner in the second quarter. Intercepted a Ben Roethlisberger pass in the end zone that was initially deflected by Jayon Brown late in the final quarter.
- Against Chicago (11/8), played as a reserve at safety and tallied a career-high seven tackles. Registered two special teams tackles on coverage units. Sealed the victory by recovering an onside kick late in the fourth quarter.
- At Baltimore (11/22), made his first career start at safety and totaled six tackles with an interception and another pass defensed. Defended a deep pass intended for Marquise Brown in the end zone in the second quarter. Intercepted Lamar Jackson's deep pass intended for Devin Duvernay late in the third quarter.
- At Jacksonville (12/13), started at safety and notched seven tackles, including a stop for loss. Rushed for a first down on a four-yard carry on a fake punt. Stuffed James Robinson for a one-yard loss on a rush up the middle early in the first quarter.
- At Houston (1/3), saw action as a reserve at safety and notched two tackles and an interception in the Titans' division-clinching victory. Collected a special teams tackle on coverage units. Intercepted a Deshaun Watson pass intended for Brandin Cooks in the first quarter.

2019 (16/0, 3/0): Played as a reserve safety in all 16 games as a rookie and collected 13 tackles. Ranked third on the team with eight special teams tackles. Saw action as a reserve in all three postseason contests and notched three tackles on defense and a special teams stop on coverage units. Caught one pass for 28 yards on a fake punt. Tied for the team lead in special teams tackles five times in 2019 (at JAX, vs. BUF, vs. TB, at IND, at HOU). Appeared in his first career NFL contest at Cleveland (9/8/19).

- At Cleveland (9/8), made his NFL debut as a reserve at safety and on special teams. Notched a stop on special teams coverage units.
- At Jacksonville (9/19), saw action as a reserve at safety and on special teams. Tied for the team lead with a special teams stop.
- At Atlanta (9/29), played as a reserve at safety and registered four tackles.
- Against Tampa Bay (10/27), saw action as a reserve at safety and tallied a tackle. Notched a special teams tackle on coverage units.
- Against Kansas City (11/10), saw action as a reserve at safety and registered two tackles.
- Against Jacksonville (11/24), played as a reserve at safety and on special teams. Notched two tackles on special teams coverage units.
- At Indianapolis (12/1), saw action as a reserve at safety and posted two tackles. Tied for the team lead with a special teams tackle on coverage units.
- At Oakland (12/8), saw significant action as a reserve at safety and amassed three tackles.

- Against Houston (12/15), played as a reserve at safety and on special teams
- At Houston (12/29), played as a reserve at safety and on special teams. Tied for the team lead with a special teams stop on coverage units.
- At New England (1/4), saw action as a reserve safety in his postseason debut and posted two tackles.
- At Kansas City (1/19), saw action as a reserve at safety and on special teams. Posted a special teams tackle on coverage units and hauled in his first career reception on a fake punt. Extended the Titans' final touchdown drive with a 28-yard reception from Brett Kern on a fake punt in the fourth quarter.

#### **COLLEGE:**

- During a three-year career at Iowa, played in 36 games with 19 starts and totaled 125 tackles, six interceptions, a sack, 3.5 tackles for loss and nine passes defensed. Declared for the NFL Draft following his junior campaign.
- As a junior (2018), named Tatum-Woodson Defensive Back of the Year in the Big Ten. Selected second team All-America by The Associated Press and USA Today and All-Big Ten by league coaches and media. Selected as Roy Carver Most Valuable Player for the Iowa defense. Started all 13 games and shared the team lead with four interceptions and seven pass break-ups, while ranking second with 65 tackles.
- As a sophomore (2017), saw action in 10 games with six starts and recorded 56 tackles, two interceptions with a touchdown return, and two passes defensed. Named to Associated Press All-Bowl team following his performance in Pinstripe Bowl win over Boston College.
- As a freshman (2016), saw action in all 13 games, primarily on special teams, recording three solo tackles and one assist.
- Majored in sports and recreation management with a minor in entrepreneurship at lowa.

- Attended Parker Center (Brooklyn Park, Minn.), High School where he played primarily safety and wide receiver, but also lined up as cornerback, running back, guarterback and linebacker.
- As a senior, was selected Conference MVP, named first team All-State and was a finalist for "Mr. Football."
- In his final high school campaign, the team captain set the school record for interceptions in a season (11) and helped team post a 9-3 record, while reaching state playoffs.
- Named second team All-State as a junior and third-team All-State as a sophomore and was selected first team All-Conference for three straight seasons.
- · Also played basketball.
- List of favorites: (TV show) "Naruto"; (movies) "Transformers" series; (musician) Drake; (meal) My mom's chicken and rice; (dessert) My mom's brownies or her scotcheroos; (childhood sports team) Miami Heat because of Dwyane Wade and LeBron James; and (hidden talent) Fortnite.
- Follow Hooker on Twitter at @amaniball.
- Follow Hooker on Instagram at @amanihooker27.
- Born Amani Corvelle Hooker on June 14, 1998 in Minneapolis, Minn.

										Al	MA	۱N		HC	0	K	ER	S GA	ME		BY-	G/	<b>N</b>	ΙΞ												
2019 Ter	nessee	Titan	s															Nov 28	@ NE	L	S	5	3	2	0.0	0.0	0	0	0	0	0	0	0 0	0	0	Т
Date Sont 9	Opp	W/L W		Tot S	Solo 0		<b>Sk</b> 0.0	- Yds	QBP 0	TFL 0	Int - '	Yds -	<b>TD F</b>				_	Dec 12	Jax	W	S	2	2	0	0.0	0.0	0	0	0	0	0	1	0 0	0	0	
Sept 8 Sept 15	@ Cle Ind	L	p p	0	0	0	0.0	0.0	0	0	0	0	0	-	0 0			Dec 19 Dec 23	@ Pit SF	L W	S S	2 6	1	1	0.0	0.0	0	0	0 1	0 21	0	0	0 0	0	0	
Sept 19	@ Jax	L	р	0	0		0.0	0.0	0	0	0	0	0	0		-		Jan 2	Mia	W	S	6	3	3	0.0	0.0	0	0	0	0	0	1	0 0	0	0	
Sept 29 Oct 6	@ Atl Buf	W	p p	4	3 0		0.0	0.0	0	0	0	0	0	0	0 0	-		Jan 9 Totals	@ Hou		S 12/12	2 2 <b>62</b>	2 38	0 <b>24</b>	0.0	0.0	0 0	1_	0 1	0 <b>21</b>	0		0 0 1 0		0 0	-
Oct 13	@ Den	_	р	0	0		0.0	0.0	0	0	0	0	0	-	0			Playoffs		12-3	14/14	. 02	30	24	0.0	0.0	U	'	'	21	U	•		U	U	
Oct 20	LAC	W	р	1	1	0	0.0	0.0	0	0	0	0	0	0				Jan 22	Cin	L	S	7	4	3	0.0	0.0	0	0	1	15	0		0 0			-
Oct 27 Nov 3	TB @ Car	W	p p	0	0	1	0.0	0.0	0	0	0	0	0	0	0 0			Totals		0-1	1/1	7	4	3	0.0	0.0	0	0	1	15	0	2	0 0	0	1	
Nov 10	KC	W	p	2	1	1	0.0	0.0	0	0	0	0	0	0	0	-		2022 Te	nnessee	Titans	S															
Nov 24 Dec 1	Jax @ Ind	W	p p	0	0 2		0.0	0.0	0	0	0	0	0	0				Date Cont 11	Opp		P/S						QBP									-
Dec 8	@ Oak		р	3	1		0.0	0.0	0	0	0	0	0	0				Sept 11 Sept 19		L	S S	4	3 2	1	0.0	0.0	0	0	1	0	0		0 0			
Dec 15	Hou	L	р	0	0		0.0	0.0	0	0	0	0	0		0 0			Sept 25	LV	W	S	6	5	1	0.0	0.0	0	0	0	0	0		1 0		0	
Dec 22 Dec 29	NO @ Hou	L W	p p	0	0		0.0	0.0	0	0	0	0	0		0 0			Oct 2 Oct 9	@ Ind @ Was	W	IA IA															
Totals	© 1100		16/0	13	8		0.0	0.0	0	0	0	0	0		0			Oct 23	lnd	W	S	10	9	1	0.0	0.0	0	1	0	0	0	0	0 1	0	0	
Playoffs	@ NIE	14/	_	^	_	•	0.0	0.0	^	^	0	^	0	٥	۰ ۰		_	Oct 30	@ Hou	W	S	1	1	0	0.0	0.0	0	0	0	0	0	0	0 0	0	0	
Jan 4 Jan 11	@ NE @ Bal	W	p p	2	0		0.0	0.0	0	0	0	0	0		0 0			Nov 6 Nov 13	@ KC Den	L W	IA IA															
Jan 19	@ KC	L	p p	0	0	0	0.0	0.0	0	0	0	0	0	0	0 (	0	1_	Nov 17	@ GB	W	IA															
Totals		2-1	3/0	3	0	3	0.0	0.0	0	0	0	0	0	0	0 0	0	1	Nov 27	Cin	Ļ	S	8	6	2	0.0	0.0	0	0	0	0	0		0 0	0	0	
2020 Ter	nessee	Titan	s															Dec 4 Dec 11	@ Phi Jax	L	S S	6 4	4	2	0.0	0.0	1	0	0	0	0		0 0			
Date	Орр	W/L	P/S	Tot S	Solo					TFL	Int-	Yds -		D F	FR	- Yds	SpT	Dec 18	@ LAC		IA	·	·	·	0.0	0.0	Ü	Ü	·	·	Ŭ			·	Ü	
Sept 14 Sept 20	@ Den Jax	W	p p	0 2	0 2	0	0.0	0.0	0	0	0	0	0	0 1	0 0			Dec 24	Hou	L	IA															
Sept 27	@ Min	W	р	1	1	0	0.0	0.0	0	0	1	3	0		0 0			Dec 29 Jan 7	Dal @ Jax	L L	IA S	5	5	0	0.0	0.0	0	0	0	0	0	0	0 0	0	0	
Oct 13	Buf	W	p	2	2		0.0	0.0	0	0	0	0	0		0 0	-		Totals			9/9	46	39	7	0.0	0.0	4	1	1	0	0		1 1			_
Oct 18 Oct 25	Hou Pit	W	p p	1	1	0	0.0	0.0	0	0	0	0	0	0 2	0 0			2023 To	nnessee	Titano																
Nov 1	@ Cin	Ĺ	p	1	0	1	0.0	0.0	0	0	0	0	0	0				Date	Орр		P/S	Tot	Solo A	Asst	Sk	- Yds	QBP	TFL	Int-	Yds -	TD I	PD F	F FR	- Yds	SpT	
Nov 8	Chi	W	р	7	5	2	0.0	0.0	0	0	0	0	0	0		-			@ NO	L	S	4	2	2	0.0	0.0	0	1	1	10	0	2	0 0	0	1	
Nov 12 Nov 22	Ind	L W	p S	6	1	0	0.0	0.0	0	0	1	6	0	0 2	0 0	-		Sept 17 Sept 24	@ Cle	W L	IA S	11	9	2	0.0	0.0	1	0	0	0	0	0	0 0	0	0	
Nov 29	@ Ind	W	р	0	0		0.0	0.0	0	0	0	0	0	1	0	0	0	Oct 1	Cin	-	Ü		Ů	-	0.0	0.0		·	Ů	·	Ü	•	0 0	·	•	
Dec 6 Dec 13	Cle @ Jax	L W	p S	2 7	1 5	1	0.0	0.0	0	0	0	0	0	0				Oct 8	@ Ind																	
Dec 13	Det	W	S	7	5		0.0	0.0	0	0	0	0	0		0 0			Oct 15 Oct 29	Bal Atl																	
Dec 27	@ GB	L	р	2	1	1	0.0	0.0	0	0	0	0	0		0 0			Nov 2	@ Pit																	
Jan 3 Totals	@ Hou		p 16/3	2 44	30		0.0	0.0	0 <b>0</b>	0 1	4	2 11	0 <b>0</b>		0 <b>0</b>			Nov 12 Nov 19	@ TB @ Jax																	
Playoffs				-17	50	17	J.0	3.0	v		7		•	•	. 0		,	Nov 19	@ Jax Car																	
Jan 10	Bal	L	p	0	0		0.0	0.0	0	0	0	0			0			Dec 3	Ind																	
Totals		0-1	1/0	0	0	0	0.0	0.0	0	0	0	0	0	0	0 0	0	0	Dec 11 Dec 17	@ Mia Hou																	
2021 Ter																		Dec 24	Sea																	
Date Sept 12	Opp ∆ri		. <b>P/S</b>		<b>Solo</b> 6			- Yds 0.0	<b>QBP</b> 0					<b>D F</b>			_	Dec 31	@Hou																	
Sept 12 Sept 19				U	Ü	U	U.U	0.0	U	U	U	U	U	U	, U		U	Jan 6/7 Totals	Jax	1-2	2/2	15	11	4	0.0	0.0	1	1	1	10	0	2	0 0	0	1	- [
Sept 26	Ind	W	IR																	_						,	•		-	-	•		. •	,		
Oct 3 Oct 10	@ NYJ @ Jax		IR IR																																	
Oct 18	Buf	W		9	6	3	0.0	0.0	0	0	0	0	0	0	1 0	0	0																			
Oct 24	KC	W			_	•	0.0	0.0	^	^	0	^	0	4	۰ ۰		^																			
Oct 31 Nov 7	@ Ind @ LAR		S S	4 12	2 8		0.0	0.0	0	0	0	0	0	1 0	) () ) (		0																			
Nov 14	NO	W	S	4	2	2	0.0	0.0	0	0	0	0	0	0	0	0	0																			
Nov 21	Hou	L	S	4	1	3	0.0	0.0	0	0	0	0	0	0	0 0	0	0																			

	AMANI HOOKER'S NFL STATISTICS																		
REGU	LAR SEASON			TAC	KLES						INT	ERCE	PTIOI	NS		FUN	/BLE	S	
Year	Team	GP	GS	Tot	Solo	Asst	Sk	Yds	QBP	TFL	No	Yds	Lg	TD	PD	FF	FR	Yds	SpT
2019	Tennessee	16	0	13	8	5	0.0	0.0	1	0	0	0	0	0	0	0	0	0	8
2020	Tennessee	16	3	44	30	14	0.0	0.0	0	1	4	11	6	0	8	0	0	0	7
2021	Tennessee	12	12	62	38	24	0.0	0.0	0	1	1	21	21	0	4	1	0	0	0
2022	Tennessee	9	9	46	39	7	0.0	0.0	4	1	1	0	0	0	3	1	1	0	0
2023	Tennessee	2	2	15	11	4	0.0	0.0	1	1	1	10	10	0	2	0	0	0	1
NFL T	otals	55	26	180	126	54	0.0	0.0	5	4	7	42	21	0	17	2	1	0	16

PLAY	OFFS			TAC	KLES						INT	ERCE	PTIO	NS		FUN	IBLE:	S	
Year	Team	GP	GS	Tot	Solo	Asst	Sk	Yds	QBP	TFL	No	Yds	Lg	TD	PD	FF	FR	Yds	SpT
2019	Tennessee	3	0	3	0	3	0.0	0.0	0	0	0	0	Ō	0	0	0	0	0	0
2020	Tennessee	1	0	0	0	0	0.0	0.0	0	0	0	0	0	0	0	0	0	0	0
2021	Tennessee	1	1	7	4	3	0.0	0.0	0	0	1	15	15	0	2	0	0	0	1
NFL T	otals	5	1	10	4	6	0.0	0.0	0	0	1	15	15	0	2	0	0	0	1

Tackles - 12 at L.A. Rams (11/7/21)

Interceptions - 1 (Seven times, last at New Orleans 9/10/23)

Passes Defensed - 2 (Three times, last at New Orleans 9/10/23)

Quarterback Pressures - 3 vs. Jacksonville (12/11/22)

Forced Fumble - 1 (Twice, last vs. Las Vegas 9/25/22)

Fumble Recovery - 1 vs. Indianapolis (10/23/22)

Special Teams Tackles - 2 (Twice, last vs. Chicago 11/8/20)

#### **Additional Statistics**

Rushes - 1 for 4 yards at Jacksonville (12/13/20)

Receptions - 1 for 6 yards vs. Arizona (9/12/21)

Special Teams Forced Fumble - 1 at New Orleans (9/10/23)

Special Teams Fumble Recovery - 1 at New Orleans (9/10/23)

### **Playoff Single-Game Highs**

Tackles - 7 vs. Cincinnati (1/22/22)

Interceptions - 1 vs. Cincinnati (1/22/22)

Passes Defensed - 2 vs. Cincinnati (1/22/22)

Special Teams Tackles - 1 vs. Cincinnati (1/22/22)

#### **Additional Playoff Statistics**

Receptions - 1 for 28 yards at Kansas City (1/19/20); 1 for 6 yards vs. Arizona (9/12/21)



# DeANDRE HOPKINS

WIDE RECEIVER • 6'1" • 212 LBS • COLLEGE: CLEMSON

**ACQUIRED: FREE AGENT - 2023** 

NFL EXPERIENCE (NFL/TITANS): 11/1 • HOMETOWN: CENTRAL, S.C.

GAMES PLAYED/GAMES STARTED: 148/148 (PLAYOFFS: 6/6)



Pro Bowl: 2015, 2017, 2018, 2019, 2020

PRO: The Titans signed DeAndre Hopkins as a free agent in the 2023 offseason. The 6-foot-1-inch, 212 pounder brings a veteran presence to a young receiving room and possesses an impressive combination of size, catch radius, a talent to win contested catches and an ability to read defenses. Entering 2023, the four-time All-Pro (first-team 2017-19, second team 2020) and five-time Pro Bowl selection ranks first in receptions (853), first in first down receptions (594), second in receiving yards (11,298) and fourth in receiving touchdowns (71) since entering the league in 2013. Hopkins entered the league as the 27th overall pick in the 2013 NFL Draft out of Clemson and spent his first seven seasons with the Houston Texans before being traded to the Arizona Cardinals in 2020.

#### **CAREER HIGHLIGHTS:**

- In his first 10 seasons, Hopkins established himself as one of the premier receivers in NFL history with 853 receptions for 11,298 yards and 71 touchdowns while starting in 145 games.
- Hopkins is a five-time Pro Bowl selection (2015, 2017-20) and four-time All-Pro selection. Named first team All-Pro in three straight seasons (2017-19) and second team All-Pro in 2020.
- Has surpassed 100 receptions four times in his career, has six seasons
  of 1,000+ receiving yards, three seasons with 10+ touchdowns and has
  posted 100+ receiving yards in a game 40 times.
- From 2013 to 2022, ranked first in receptions (853), first in first down receptions (594), second in receiving yards (11,298) and fourth in receiving touchdowns (71) during the regular season.
- Enters 2023 with at least one reception in all 145 career games played during the regular season. That represents the longest active streak in the NFL and is the fourth-longest in the Super Bowl era to begin a career.
- Was the only NFL player to have 100+ receptions every season between 2018-20.
- Hopkins (two) joins Devante Adams (two) as the only active NFL players with at least 100 receptions, 1,500 receiving yards and 11 touchdown receptions in multiple seasons (2015, 2018).
- In Week 10 of the 2020 season Hopkins hauled in a 43-yard pass from Kyle Murray over three Buffalo Bills defenders in the end zone with two seconds remaining for the game-winning touchdown. The play was dubbed "Hail Murray" and won the 2021 ESPY for "Best Play."
- In 2019, finished the season with 104 receptions for 1,165 yards and seven touchdowns and was named first-team AP NFL All-Pro for the third consecutive year.
- In 2018, named to his second consecutive AP NFL All-Pro first team and Pro Bowl after posting 115 receptions for 1,572 yards and 11 touchdowns.
- In 2017, Hopkins posted 96 receptions for 1,378 yards and 13 touchdowns earning him first-team AP NFL All-Pro and Pro Bowl honors. His 13 receiving touchdowns led the league. Became one of two players in 2017 to score a receiving touchdown in five consecutive games.
- In 2015, named to his first Pro Bowl and selected second-team AP NFL All-Pro after finishing the year with 111 receptions for 1,521 yards and 11 touchdowns. Became the first player in NFL history with at least nine catches and 145 receiving yards in three consecutive games (Weeks 4-6).
- In 2014, recorded 76 receptions for 1,210 yards and six touchdowns. He became the 25th player in NFL history to amass 2,000 yards receiving through his first two seasons. Recorded a career-high 238 receiving yards on nine receptions in Week 13 against the Titans.
- In 2013, Hopkins started all 16 games and finished the season with 52 receptions for 802 yards. Earned a spot on the PFWA All-Rookie Team and was voted the Texans Rookie of the Year by teammates. Was named NFL

Offensive Rookie of the Month in September after recording 20 receptions for 270 yards and a touchdown.

#### **TITANS TIDBITS:**

- Hopkins reunites with head coach Mike Vrabel, offensive coordinator Tim Kelly, pass game coordinator and quarterbacks coach Charles London and passing game analyst Pat O'Hara after spending time with all three coaches in Houston during their time as Texans.
- Started his annual NFL FLAG Football League in 2021, a program that teaches the fundamentals of football through a no-contact rule and teamoriented environment.
- Hopkins' mother, Sabrina Greenlee, established the SMOOOTH Foundation to assist survivors of domestic violence. In addition to providing financial assistance to the foundation, Hopkins also spends time meeting with women his mother mentors and speaking to high school students about his past experiences.
- Following his freshman season at Clemson, Hopkins briefly joined the basketball team. He appeared in seven games for the Tigers, recording a rebound, steal, block and an assist.

#### **CAREER TRANSACTIONS:**

- The Central, S.C., native was selected by the Houston Texans in the first round (27th overall) of the 2013 NFL Draft.
- Traded by the Texans to the Arizona Cardinals on March 13, 2020.
- Released by the Cardinals on May 26, 2023.
- Signed by the Titans as a free agent on July 24, 2023.

### **SEASON RECAPS:**

- **2023 (3/3 Tennessee):** Leads the team with 14 receptions and 153 receiving yards. Has caught at least one pass in all 148 career games played, the longest active streak in the NFL. Has 40 career 100-yard receving performances (including the playoffs). Has led or tied for the team lead in receptions twice in 2023 (at NO, vs. LAC). Has led the team in receiving yards twice in 2023 (at NO, at CLE).
- At New Orleans (9/10), started at wide receiver in his Titans debut and led the team with seven receptions and 65 receiving yards. Extended the Titans' fourth scoring drive with a 16-yard catch on third-and-10 in the final quarter.
- Against L.A. Chargers (9/17), tied for the team lead with four catches for 40 yards. Kept the Titans' second scoring drive alive with a nine-yard grab on third-and-four in the third quarter. Extended the Titans' final touchdown drive with a 14-yard catch on third-and-four in the fourth stanza. Set up the Titans' game-winning field goal with a 14-yard reception to the Chargers' 23-yard line in overtime.
- At Cleveland (9/24), led the team with 48 receiving yards on three catches. Hauled in a 26-yard pass down the left sideline late in the second quarter.
- **2022** (9/9 Arizona) Started nine games and finished with 64 receptions for 717 yards and three touchdowns. Led the Cardinals in receiving yards and ranked second in receptions. Registered three games of 10+ receptions, only Larry Fitzgerald (four in 2017) had more games with 10+ receptions in a season in franchise history. Was suspended for the first six games of the season. Was inactive the last two games of the season due to injury.
- Against New Orleans (10/20), made his first start of the season and led the team with 10 receptions and 103 receiving yards.
- At Minnesota (10/30), recorded 12 receptions for 159 yards and one touchdown. His first catch of the game was the 800th of his career. Only

two players in NFL reached 800 receptions at a younger age than Hopkins (30 years, 146 days)—Larry Fitzgerald (30 years, 57 days) and Antonio Brown (30 years, 138 days). The game was the 138th of his career. Only four players in NFL history reached 800 career receptions in fewer games; Antonio Brown (126), Julio Jones (127), Marvin Harrison (131) and Andre Johnson (137). The 159 receiving yards marked the 39th time he registered 100-yards receiving in a game, among active players only Julio Jones (50) has more 100-yard receiving games.

- Against Seattle (11/6), had four receptions for 36 yards and one touchdown.
- Against L.A. Rams (11/13), finished the game with 10 receptions for 98 yards. Marked the 15th time in his career, he registered 10+ receptions in a game and the third of the season.
- Against San Francisco (11/21), hauled in nine passes for 91 yards. Surpassed 11,000 receiving yards for his career. Hopkins joined Julio Jones and DeSean Jackson as the only active players with 11,000+receiving yards in their career at the conclusion of the 2022 season. At 30 years, 168 days old, he became the fourth-youngest player in NFL history to reach the 11,000 receiving yards milestone.
- Against L.A. Chargers (11/27), led the team with 87 receiving yards on four receptions with one touchdown. The touchdown marked the 71st of his career. Among active players, only Davante Adams (83) and Mike Evans (78) have more receiving touchdowns.
- Against New England (12/12), led the team with seven receptions for 79 yards.
- At Denver (12/18), led the team with seven receptions for 60 yards.

**2021 (10/10 - Arizona):** Started all 10 games he was active for and recorded a team-high eight touchdown receptions on 42 catches for 572 yards. Was named a Cardinals team captain for the first time. Was inactive for three games. Placed on injured reserve on Dec. 18, 2021 and missed the rest of the season.

- At Tennessee (9/12), led the team with 83 receiving yards on six receptions and added two touchdowns, marking his 11th-career multipletouchdown game and first with the Cardinals.
- Against Minnesota (9/19), recorded four receptions for 54 yards and one touchdown. Recorded a receiving touchdown in the first two games to open the season for the first time since 2016 and his three touchdown catches marked the highest total of his career through the first two games of a season.
- Against San Francisco (10/10), tallied team highs in receptions (nine), and yards (87). Also added a touchdown. Reached 770 receptions for his career, the most in NFL history prior to a player's 30th birthday (he did not turn 30 until 6/6/22). On the Cardinals final touchdown drive, he registered two receptions on back-to-back players to give Arizona a 17-7 lead. With the Cardinals leading 17-10 and facing a second-and-eight with 3:25 left, he hauled in an 11-yard reception for a first down to seal the game.
- At Cleveland (10/17), caught three passes for 55 yards and two touchdowns. Matched his previous season's touchdown total (six) and trailed only two players in franchise history for the most touchdown catches through the first six games of a season.
- Against Houston (10/24), totaled a team-high seven receptions for 53 yards and one touchdown.
- Against Green Bay (10/28), led the team with 66 receiving yards on just two receptions.
- At Chicago (12/5), caught two passes for 32 yards and one touchdown for an offense that became just the fifth team in NFL history to go at least five straight games without a turnover.
- Against L.A. Rams (12/13), had five receptions for 54 yards.

2020 (16/16 - Arizona): Started 16 games and recorded 115 receptions for 1,407 yards and six touchdowns. His receptions tied for second in the NFL, his receiving yards ranked third and he was tied for second in 100-yard games (seven) during his first season with the Cardinals. Named second-team All-Pro and was selected to his fifth Pro Bowl, joining Davante Adams, Keenan Allen and Tyreek Hill as the four wide receivers selected to the Pro Bowl in each of the last four seasons. Named the Lloyd Herberg team MVP by the local PFWA chapter. Established a franchise record for the most receiving yards in a season and ranked eighth in team history for the most receiving yards in a season. Posted his fourth-career 100-catch season, tied for the third most in NFL history through a player's first eight seasons.

• At San Francisco (9/13), established a franchise record for the most receptions in a season-opener with a career-high 14 catches (tied for the second-highest single-game total in franchise history). Posted 151 receiving yards for an offense that gained 404 total net yards against the

49ers.

- Against Washington (9/20) had a game-high eight receptions for 68 yards and a touchdown.
- Against Detroit (9/27), gained 137 yards on a game-high 10 receptions.
- At N.Y. Jets (10/11), had six receptions for 131 yards and a touchdown, becoming the fourth-youngest player in NFL history to reach 9,000 career receiving yards (Randy Moss, Calvin Johnson and Larry Fitzgerald) with his first catch of the day. Secured an acrobatic 45-yard catch while falling out of bounds at the Jets 44-yard line before a grabbing a 37-yard touchdown reception on the Cardinals fourth quarter scoring drive.
- At Dallas (10/19), had two receptions for 73 yards and a pair of first downs that extended touchdown drives on Monday Night Football. Helped the Cardinals score a season-high 38 points and gain 438 total yards.
- Against Seattle (10/25), caught 10 passes for 103 yards and a 35-yard touchdown on Sunday Night Football. Helped the Cardinals gain 519 total yards against the Seahawks.
- Against Miami (11/8), caught three passes for 30 yards, breaking an NFL record for most receptions in a player's first eight games with a team and tying a franchise record for the most catches through the first eight games of a season (60).
- Against Buffalo (11/15), caught seven passes for 127 yards including a 43-yard game-winning Hail Mary touchdown with just two seconds remaining in regulation. Earned Bridgestone Clutch Performance Play of the Year and the "Best Play" award at the 2021 ESPYS for the "Hail Murray." Marked his fourth-career game-winning touchdown catch in the fourth quarter/overtime and the first to come with under a minute left on the clock. Earned NFC Offensive Player of the Week honors for his performance.
- At Seattle (11/19), had five receptions for 51 yards on Thursday Night Football, becoming the youngest player in NFL history to reach 700 career receptions (28 years, 166 days).
- Against Los Angeles Rams (12/6), gained 52 yards and scored one touchdown on a team-high eight receptions, eclipsing the 1,000-yard mark for the sixth time in his career and fourth consecutive season.
- At N.Y. Giants (12/13), caught nine passes for a game-high 136 yards, marking his sixth 100-yard outing of the season and fourth such performance at MetLife Stadium in four career games at the venue.
- Against Philadelphia (12/20), totaled nine receptions for a season-high 169 yards and what would turn out to be the game-winning touchdown on a 20-yard catch in the fourth quarter. Had receptions of 45 and 44 yards for an offense that gained a season-high 526 total net yards against the Eagles. Became just the fourth different player in franchise history to reach 100 receptions in a season.
- Against San Francisco (12/26), posted a game-high eight receptions, establishing a new franchise record for receptions in a season (111). Tallied 48 receiving yards on the eight receptions.
- At L.A. Rams (1/3), recorded four receptions for 35 yards. Surpassed 10,000 receiving yards for his career. At 28 years, 211 days old he became the youngest player in NFL history to reach the milestone. Became just the seventh player in NFL history with 10,000+ receiving yards in his first eight seasons.

2019 (15/15, 2/2 - Houston): Started 15 games and had 104 receptions for 1,165 yards and seven touchdowns. Was his third consecutive season with at least 1,00 receiving yards. Named first-team All-Pro and voted to his fourth Pro Bowl. Marked his third consecutive season being named first-team All-Pro. Started both playoff contests and recorded postseason career highs in receptions (15) and receiving yards (208). Marked his third season with more than 100 receptions, which is tied for the NFL's second most since 2013 (Antonio Brown). Tied for the AFC lead with five games of 100+ receiving yards during the regular season. Registered at least five receptions in each game he played, extending his streak to 18 consecutive games with five-or-more catches, the longest active streak in the NFL.

- At New Orleans (9/9), led the team with 111 receiving yards and two touchdowns on eight catches. Had at least 100 receiving yards for a fourth consecutive game for the first time since Weeks 3-6 of the 2015 season, which tied the longest streak of games with 100+ receiving yards in his career.
- Against Atlanta (10/6), registered seven receptions for 88 yards while appearing in his 100th-career game. Became the 14th player in Texans history to play in at least 100 games with the team.
- At Indianapolis (10/20), finished with a team-high 106 receiving yards and a touchdown on nine receptions, notching his second 100-yard performance of the season and the 27th of his career. Marked his 10th consecutive game with at least five receptions.

- Against Oakland (10/27), totaled 109 receiving yards on a season-high 11 receptions, his second-consecutive 100-yard performance and the 28th of his career. Surpassed 8,000 career receiving yards at 27 years, 4 months, 22 days old, becoming the third-youngest player in NFL history to reach the milestone behind Randy Moss (26 years, 9 months, 25 days) and Larry Fitzgerald (27 years, 3 months, 20 days).
- At Jacksonville (11/3), recorded 48 yards and a touchdown on eight receptions in the win at Wembley Stadium in London. Marked his 12th-consecutive game with at least five receptions, tying his own franchise record (12 straight in 2015).
- At Baltimore (11/17), finished with a game-high 80 yards on seven receptions. At 27 years, 5 months, 12 days old, reached 600 receptions for his career, becoming the second-youngest player in NFL history to reach the milestone (Larry Fitzgerald; 27 years, 3 months, 20 days). Became the first player in Texans history to record at least seven catches in six-straight games and joined Michael Thomas (active) and Adam Thielen (2018) as the only players in the last four seasons (2016-19) to accomplish the feat.
- Against Indianapolis (11/21), posted 94 yards and two touchdowns on six receptions, marking his second game during the season with multiple touchdown receptions. Was his 10th career game with multiple touchdown catches, tying Andre Johnson (10) for the most such games in franchise history.
- Against New England (12/1), recorded a team-high 64 receiving yards on five receptions and threw his first career touchdown pass. Threw a six-yard touchdown pass to Deshaun Watson in the fourth quarter. Extended his streak to 15 consecutive games with at least five receptions, the longest streak in team history.
- Against Denver (12/8), led the team with 120 receiving yards and a touchdown on seven receptions. Registered his AFC leading fourth 100yard performance of the season and his 29th career game with at least 100 receiving yards.
- At Tennessee (12/15), finished with 119 receiving yards on six receptions, including 98 receiving yards on four catches in the fourth quarter. Marks the second-most fourth quarter receiving yards in a game in franchise history, trailing his own record in Week 8 of 2017 at Seattle (106). It was his second-consecutive game with 100 receiving yards and fifth 100-yard outing of the season.
- Against Buffalo (1/4), totaled six receptions for 90 yards and converted a two-point conversion in Wild Card win. Hauled in the then-longest reception in Texans postseason history with a 41-yard grab and passed Andre Johnson (25) for the most career postseason receptions in franchise history with 28.
- At Kansas City (1/12), established postseason career highs for receptions (nine) and receiving yards (118) in the Divisional Round matchup. His 118 receiving yards set a Texans postseason record and his nine catches tied for the second-most in team history in a playoff contest. Became the third player in team history to record 100+ receiving yards in a playoff game, joining Andre Johnson (2011) and Keke Coutee (2018). Extended his streak to six consecutive postseason games with at least five receptions, the longest active streak in the NFL, the longest streak in franchise history and tied for the fifth longest playoff streak in NFL history, trailing only Julian Edelman (13 games from 2013-2018), Wes Welker (10, 2007-13), Jerry Rice (10, 1988-92) and Antonio Brown (seven, 2011-17).
- **2018** (16/16, 1/1 Houston): Started all 16 games and set career highs in receptions (115) and receiving yards (1,572) and finished with the second-most touchdowns in a season (11). Earned AP All-Pro First Team honors for a second-consecutive season. Selected to his third-career and second-consecutive Pro Bowl. Tied Andre Johnson for the most receptions (115) in a single season in franchise history. Started in the postseason contest and recorded five receptions for 37 yards.
- At New England (9/9), finished with a team-high 78 yards receiving on eight catches extending his streak to 10 consecutive games with 60+ scrimmage yards, dating back to Week 8 of 2017.
- At Tennessee (9/16) recorded 110 yards receiving and one touchdown on six receptions (18.3 avg.). At 26 years, three months and 10 days, became the third youngest player in NFL history to reach 6,000 receiving yards behind only Randy Moss (25 years, eight months, 27 days) and Larry Fitzgerald (26 years, 0 months, 13 days).
- Against N.Y. Giants (9/23), finished second on the team with 86 receiving yards on four receptions. Extended his streak to 12 consecutive games with 60-or-more yards from scrimmage, dating back to Week 8 of the 2017 season, which is the longest active streak in the NFL.
- At Indianapolis (9/30), led the team with 169 yards on 10 receptions and one touchdown. His 24-yard reception in overtime set up a game-winning

- 37-yard field goal by Ka'imi Fairbairn.
- Against Dallas (10/7), recorded a team-high 151 receiving yards on nine receptions and notched his first career pass defensed on the Cowboys' Hail Mary play as time expired in regulation. Tied Andre Johnson (six) for the most receptions of 25-plus yards through Week 5 of a season in franchise history.
- Against Buffalo (10/14), registered a team-high 63 yards receiving on five receptions and one touchdown.
- At Jacksonville (10/21), recorded three receptions for 50 yards and one touchdown. Caught his 40th career touchdown, becoming the fastest player in franchise history to reach 40 career touchdowns in his 86th career game, passing Andre Johnson (99 games).
- Against Miami (10/25), finished with a team-high six receptions for 82 yards and two touchdowns. Has tallied 13 touchdown receptions in 15 games played with Deshaun Watson.
- At Denver (11/4), tallied 10 receptions for 105 yards and one touchdown. Extended his streak to 18 consecutive games with at least 50 yards receiving, which is the longest streak in franchise history and tied Jerry Rice and Warren Wells (18) for the fourth-longest streak in NFL history. Broke his own franchise record for the most receiving yards (870 in 2015) through the first nine games of a season in franchise history.
- At Washington (11/18), caught five passes for 56 yards and one touchdown. Tied his own franchise record for the most consecutive games with one touchdown (five).
- Against Indianapolis (12/9), finished with four receptions for 36 yards and one touchdown. Recorded the 29th receiving touchdown at home in his career, which is the second-most in the NFL over that span behind only Antonio Brown.
- At N.Y. Jets (12/15), recorded 10 receptions for a season-high 170 yards and two touchdowns. At 26 years, six months and three days, became the second-youngest player in NFL history to reach 7,000 career receiving yards behind only Larry Fitzgerald (26 years, three months, 20 days).
- At Philadelphia (12/23), finished with nine receptions for 104 yards.
   Eclipsed 100 receptions in a season for the second time in his career (111 in 2015).
- Against Jacksonville (12/30), caught a single-game career-high 12 passes for 147 receiving yards. Recorded at least 100 yards in three consecutive games for the first time since Weeks 4-6 of the 2015 season. Joined Jerry Rice, Marvin Harrison and Brandon Marshall as the only receivers to record at least 100 receptions, 1,500 yards and 11 touchdowns in multiple seasons in NFL history.
- Against Indianapolis (1/5), notched five receptions for 37 yards in the Wild Card Round.
- 2017 (15/15 Houston): Started 15 games and finished the season with 96 receptions for 1,378 yards and 13 touchdowns. Earned AP NFL All-Pro First Team, PFWA All-NFL Team and Pro Football Focus First Team Offense honors. Named a starter in his second Pro Bowl appearance. Led the NFL in receiving touchdowns with a single-season franchise-record and single-season career-high 13. Caught a touchdown in an NFL-high and franchise-record 10 different games and tied for the second-most games with two or more receiving touchdowns in the NFL (two). Ranked first in the NFL among wide receivers and third among all non-kickers in points scored with a single-season career-high 78. Scored a receiving touchdown in five straight games, becoming the first player in franchise history to do so and one of two players (Robbie Anderson) in the NFL to do so in 2017. Became the first player in team history with a touchdown reception in eight straight home games and the only player in the NFL to score a rushing or receiving touchdown in every home game in 2017.
- Against Jacksonville (9/10), recorded seven receptions for 55 yards and a touchdown in the home opener.
- At New England (9/24), caught seven passes for the third straight game and tallied 76 yards.
- Against Kansas City (10/8), posted four receptions for 52 yards and a career-best three touchdown receptions. He became the second player in team history with three-or-more touchdown receptions in a single game and passed Kevin Walter (25) for the fifth most touchdowns in franchise history.
- At Seattle (10/29), caught eight passes for 224 yards and one touchdown The 224 receiving yards was the second-most in the NFL and secondmost in his career. Became the only player in team history to catch six touchdowns in a four-game span. The 10th player in NFL history to notch 224+ yards and a touchdown in a game on two separate occasions and topped 5,000 receiving yards for his career.
- At Baltimore (11/27), finished with a game-high seven receptions for a game-high 125 yards (17.9 yards per reception average). With the

performance, became the fourth NFL player to top 1,000 receiving yards on the season, tied Andre Johnson (2003-07) for the most 100-yard games through a player's first five seasons in team history (17), passed Owen Daniels (385) for the second most receptions in team history.

- Against San Francisco (12/10), registered a season-high 11 receptions for 149 yards and two touchdowns. Recorded his 11th receiving touchdown of the year. Posted his 18th career game with 100+ receiving yards, the most in a player's first five seasons in franchise history, and continued his streak of scoring in every home game (seven).
- Against Pittsburgh (12/25), recorded four receptions for 65 yards and one touchdown increasing his NFL lead and franchise records to 13 receiving touchdowns and 10 games with one-or-more receiving touchdowns.
   Became the first player in franchise history to produce a touchdown reception in eight straight home games and has produced 55+ scrimmage yards in nine straight games to become the only receiver to string together such a streak in the NFL

**2016 (16/16, 2/2 - Houston):** Started all 16 games and compiled 954 yards on 78 receptions and four touchdowns. Finished tied for second in the NFL in third-down receptions (28), tied for 24th in receptions (78) and 29th in receiving yards (954). Led the team in receptions, receiving yards and tied for the lead in touchdowns. Started in both postseason contests and recorded 11 receptions for 132 yards and one touchdown.

- Against Detroit (10/30), recorded four receptions for 44 yards. This
  marked 3,967 career receiving yards and passed Andre Johnson (3,953
  from 2003-06) for the most receiving yards by a Texans player in the first
  four seasons of his career.
- At Jacksonville (11/13), surpassed 4,000 receiving yards for his career with a team-high five receptions for 48 yards.
- At Tennessee (1/1), recorded seven receptions for 123 yards for his 13th career 100-yard receiving game.
- Against Oakland (1/7), led the team with five receptions for 67 yards and his first career postseason touchdown in the AFC Wild Card round.
- At New England (1/14), posted team highs of six receptions for 65 yards in the AFC Divisional round.

2015 (16/16, 1/1 - Houston): Started all 16 games and recorded 111 receptions for 1,521 yards, six 100-yard receiving games and 11 touchdowns. Earned Pro Bowl and Associated Press NFL All-Pro second team. Ranked third in the NFL in receptions and yards and tied for seventh in receiving touchdowns. Passed Andre Johnson for the most receptions (239), receiving yards (3,533), receiving touchdowns (19) and 100-yard receiving games (11) in a player's first three seasons in franchise history. Started his first career postseason game against Kansas City (1/9). and led the team with six receptions for 69 yards.

- Against Kansas City (9/13), led both teams with 98 receiving yards and two touchdowns on nine receptions. Scored 14 total points (two receiving touchdowns, one two-point conversion), which was the second-highest single-game total by a wide receiver in team history.
- At Atlanta (10/4), recorded 157 receiving yards with nine receptions.
   Posted back-to-back 100-yard receiving games for the first time in his career.
- Against Indianapolis (10/8), led the team with a career-high 11 catches for 169 yards and posted his first career game with 10+ receptions.
- At Jacksonville (10/18), caught 10 passes for 148 yards and two touchdowns. Recorded his fourth consecutive 100-yard receiving game, which tied the franchise record (Andre Johnson, 2008). Became the first player in NFL history with at least nine catches and 145 receiving yards in three consecutive games (Weeks 4-6). Had the second-most receptions (52) and fourth-most yards (726) through six games in NFL history. Second player in team history with back-to-back games with 10 catches.
- Passed Andre Johnson (35 in 2006) for the second-most receptions in a single October in Texans history. Finished the month with 36 receptions for 524 yards and two touchdowns. His receiving yards totals also ranked as the second-most in October in team history.
- Against N.Y. Jets (11/22), recorded five receptions for 118 yards and two touchdowns which put him at 204 career receptions and 3,057 career receiving yards. At 23 years, 169 days old, became the third-youngest player in NFL history to reach 200 career receptions and 3,000 career receiving yards, behind only Larry Fitzgerald (23 years, 108 days) and David Boston (23 years, 126 days). Became the fastest player in team history to reach 200 receptions and 3,000 receiving yards, doing so in his 42nd career game. The previous records were held by Andre Johnson (43 and 48 games respectively). Became the first player in team history to accumulate 1,000 receiving yards in the first 10 games of a season.

Notched his 10th career 100-yard receiving game, passing Andre Johnson (nine) for the most 100-yard receiving games in a player's first three seasons in team history Tied Owen Daniels (four) for the second-most career multiple-touchdown games in Texans history. Tied Andre Johnson (three in 2009) for the most multiple touchdown games in a single season in team history.

- Against New England (12/13), caught three passes for 52 yards (17.3 avg.), including a long of 40 yards. Set a single-season career high in receiving yards, surpassing his previous high of 1,210 receiving yards in 2014
- At Tennessee (12/27), had seven receptions for 117 yards and one touchdown. Became just the third wide receiver in NFL history at age 23-or younger with 1,400 receiving yards and 11 receiving touchdowns in a season (Isaac Bruce, Randy Moss).
- Against Kansas City (1/9), in his first career playoff start led the team with six receptions for 69 yards in the AFC Wild Card game. His receiving yardage total ranked as the sixth-highest mark in a postseason game in Texans history, while his reception total ranked seventh.

**2014 (16/16 - Houston):** Started all 16 games and recorded 76 receptions for 1,210 yards and six touchdowns. Named a Pro Bowl alternate after becoming the second player in franchise history to eclipse the 1,000-yard mark

- Against Washington (9/7), hauled in a career long 76-yard touchdown in the second quarter. Finished the game with four receptions for 89 yards.
- At Oakland (9/14), recorded three receptions for 22 yards and a 12-yard touchdown.
- At N.Y. Giants (9/21), registered a six-catch, 116-yard performance and went over the 1,000-yard mark for his career. It was the second 100-yard game of his career.
- Against Buffalo (9/28), set a career high for touchdowns in a season (3) when he caught a 35-yard touchdown in the second quarter. Finished the game with five catches for 64 yards.
- At Dallas (10/5), led the team with six receptions for 63 yards.
- At Pittsburgh (10/20), caught six passes for 108 yards for his third career game with 100 yards receiving.
- At Tennessee (10/16), recorded five receptions for 95 yards to move into eighth place on the franchise's yards receiving list. Entered the game with 1,276 yards receiving and pass Domanick Williams (1,276) and Joel Dreessen (1,323).
- Against Philadelphia (11/2), caught six passes for 115 yards and a touchdown for his third 100-yard receiving game of the season and fourth of his career. Tied Owen Daniels for the second-most 100-yard receiving games in franchise history with four.
- Against Cincinnati (11/23), recorded five receptions for 39 yards and caught his 100th career pass and passed his single-season career high (802 yards).
- Against Tennessee (11/3), had career-highs of 238 yards receiving, two touchdowns receiving and nine receptions. It was the fourth 200-yard receiving game and second highest total in franchise history. Averaged 26.4 yards per reception, the highest single-game average for a player with at least five receptions in franchise history. Tied a franchise single-game record with four receptions of 25+ yards. Became the second player in franchise history to eclipse the 1,000-yard mark in franchise history. Had 117 yards receiving in the first half and 121 in the second half, the first time in his career he had over 100 yards in a single half.
- At Jacksonville (12/7), had four catches for 49 yards. Also recovered an offensive fumble to keep a drive alive.
- At Indianapolis (12/14), led all receivers with five receptions for 77 yards.
- Against Baltimore (12/21), recorded five receptions for 38 yards to become the fifth player in franchise history with more than 2,000 receiving yards and the second youngest (22 years,198 days) player in NFL history to reach 2,000 yards receiving. Became the 25th player in NFL history with 2,000 yards receiving through his first two seasons.

**2013** (16/16 - Houston): Started all 16 games at wide receiver and finished the season with 52 receptions for 802 yards and two touchdowns. Earned a spot on the PFWA All-Rookie Team and was voted the Texans Rookie of the Year by teammates. Caught at least one pass in all 16 games. Named NFL Offensive Rookie of the Month in September after finishing the month with 20 receptions for 270 yards and a touchdown. Appeared in his first NFL game and started at wide receiver at San Diego (9/9). Posted his first career touchdown against Tennessee (9/15).

• At San Diego (9/9), made his first career start in his NFL debut and recorded five receptions for 66 yards.

- Against Tennessee (9/15), had seven receptions for 117 yards and the game-winning touchdown in overtime to become the youngest player in NFL history to score the game-winning touchdown in overtime at 21 years and 101 days. His seven receptions tied the second-most receptions and the 117 yards was the second-most receiving yards by a Texans rookie in franchise history.
- At Baltimore (9/22), recorded a game-high six receptions for 60 yards at Baltimore.
- At Kansas City (10/20), recorded three receptions for 76 yards and a touchdown.
- At Arizona (11/10), tallied a game-high six receptions for 69 yards.
- Against New England (12/1), caught two passes for 77 yards, including a career-long and franchise-long reception by a rookie 66-yarder.

#### **COLLEGE:**

- Played in 39 games with 32 starts over three seasons (2010-12) at Clemson and recorded 206 receptions for 3,020 yards and 27 touchdowns.
   Also added 32 yards on a pair of kickoff returns and 82 yards on 12 punt returns to amass 3,134 all-purpose yards. Left Clemson ranked first in school history in receiving yards, first in receiving touchdowns, first in 100yard receiving games (12) and second in receptions.
- Became the second player in ACC history to total at least 50 receptions as both a freshman and sophomore. Had at least one reception in each of his last 36 games, tied for a school record.
- Only player in school history with multiple 100-yard receiving performances in bowl games as he tallied 32 receptions for 403 yards and three touchdowns in three postseason appearances.
- As a junior (2012), started all 13 games and led the team with 82 receptions for 1,405 yards and 18 touchdowns. Was a semi-finalist for the Biletnikoff Award, given to the nation's top receiver, Hopkins was also a Maxwell Award Watch List member, earning second-team All-American honors from The NFL Draft Report, Athlon, CBSSports.com, Lindy's, Phil Steele, and Scout.com, in addition to being named third-team by the Associated Press and honorable mention from Sports Illustrated. Was an unanimous All-ACC first-team pick.
- His 82 grabs tied Sammy Watson (2011) for second on the school and eighth on the ACC season-record list. His 1,405 receiving yards set a school record and is the second-best season total in ACC annals. His 18 touchdown catches set both school and conference annual records.
- As a sophomore (2011), played in 14 games with 11 starts and finished with 72 receptions for 978 yards and five touchdowns. Received All-American honorable mention and All-ACC first-team honors from The NFL Draft Report.
- As a freshman (2010), appeared in 12 games with eight starts and led the team in receptions with 52 for 637 yards and four touchdowns. His receptions and yards gained set new school freshman records. Also had kickoff returns for 32 yards and two punt returns for 33 yards. Earned Freshman All-American third-team accolades from Phil Steele and The NFL Draft Report, Freshman All-ACC honors and was Clemson's Rookie of the Year. Gained at least 100 yards in his final four appearances. Following the football season, had a brief stint on the basketball team, appearing in seven games and recording a block, rebound, steal and assist.
- Majored in community recreation, sport and camp management at Clemson.

#### **PERSONAL:**

- Attended D.W. Daniel (Central, S.C.) where he had 57 receptions for 1,266 yards and 18 touchdowns on offense and 28 interceptions, including five returned for touchdowns during his prep career. Also returned 11 punts for 289 yards and three touchdowns, along with two kickoff returns for 119 yards and one touchdown as a senior. Led D.W. Daniel High to a 37-4 record during his career.
- Rated the 12th-best wide receiver in the nation and the state's eighth-best overall prospect by Rivals.com and was the 14th-ranked cornerback by Scout.com.
- Super Prep's sixth-ranked athlete in the state, he received All-State first-team honors from the Charlotte Observer and The State, adding All-Southern honors from the Orlando Sentinel. Was a finalist for state's "Mr. Football" accolade, he was twice named All-State (defense) by the AP.
- Participated in the Offense-Defense All American game and the Shrine Bowl.
- Two-time Seneca Daily Journal Player of the Year and Anderson Independent Player of the Year choice, in addition to receiving Class AAA All-State honors form the High School Sports Report as a junior and senior.
- Added co-region player of the year recognition as a senior and was a

three-time all-region pick.

- Also a four-year starter for the school's basketball team, he earned All-State honors three times and tallied more than 1,300 points, 400 rebounds, 600 assists and 200 steals in his prep career. Led the team to a state title as a senior, the school's first title since 1967.
- His uncle, the late Terry Smith, had 162 receptions as a Clemson Tiger from 1990-93.
- Follow Hopkins on Twitter at @DeAndreHopkins and on Instagram at @deandrehopkins
- Born DeAndre Rashaun Hopkins on June 6, 1992 in Clemson, S.C.

						DeAN	IDRE	S' GA	M	E-B	Y-G	AME							
2013 Hou	ston '	Texans			RI	ECEIVING				Oct 30		Det	W	S	4	44	11.0	14	0
Date		Орр.	W/L	P/S	No	Yds	Avg	Lg	TD	Nov 13	@	Jax	W	S	5	48	9.6	16	0
Sept 9	@	SD	W	S	5	66	13.2	30	0	Nov 21	@	Oak	L	S	5	58	11.6	24	0
Sept 15		Ten	W	S	7	117	16.7	28	1	Nov 27	@	SD	L	S	5	70 50	14.0	19	0
Sept 22 Sept 29	@	Bal Sea	L L	S S	6 2	60 27	10.0 13.5	18 16	0 0	Dec 4 Dec 11	@ @	GB Ind	L W	S S	3 2	58 33	19.3 16.5	44t 22	1 0
Oct 6	@	SF	Ī	S	2	23	11.5	18	0	Dec 11	w	Jax	W	S	8	87	10.5	16	0
Oct 13	0	StL	L	S	3	47	15.7	22	0	Dec 24		Cin	W	S	3	43	14.3	21	0
Oct 20	@	KC	L	S	3	76	25.3	35	1	Jan 1	@	Ten	L	S	7	123	17.6	51	0
Nov 3	0	Ind	L	S	3	54	18.0	31	0	Totals			9-7	16/16	78	954	12.2	51	4
Nov 10 Nov 17	@	Ari Oak	L	S S	6 1	69 7	11.5 7.0	22 7	0 0	Playoffs Jan 7		Oak	W	S	5	67	13.4	38	1
Nov 17		Jax	L I	S	1	8	8.0	8	0	Jan 9	@	NE	VV I	S	6	65	10.8	19	0
Dec 1		NE	Ĺ	S	2	77	38.5	66	0	Totals			1-1	2/2	11	132	12.0	38	1
Dec 5	@	Jax	L	S	3	76	25.3	46	0										
Dec 15	@	Ind	L	S	3	52	17.3	39	0	2017 Hou	iston .		14//	D/C		ECEIVING	A	1	TD
Dec 22 Dec 29	@	Den Ten	L	S S	1 4	8 35	8.0 8.8	9 19	0 0	Date Sept 10		Opp. Jax	W/L L	<b>P/S</b> S	No 7	<b>Yds</b> 55	<b>Avg</b> 7.9	<b>Lg</b> 12	<u>TD</u> 1
Totals	w	1611	2-14	16/16	52	802	15.4	66	2	Sept 10	@	Cin	W	S	7	73	10.4	25	0
					<b>V</b> -	***		••	_	Sept 24	@	NE	L	S	7	76	10.9	21	0
2014 Hou	ston '					ECEIVING				Oct 1		Ten	W	S	10	107	10.7	21	1
Date Cont 7		Opp.	W/L	P/S	No	Yds	Avg	Lg	TD	Oct 8		KC	L	S	4	52	13.0	34t	3
Sept 7 Sept 14	@	Was Oak	W	S S	4 3	89 22	22.3 7.3	76t 12t	1	Oct 15 Oct 29	@	Cle Sea	W	S S	2 8	19 224	9.5 28.0	16 72t	1 1
Sept 14 Sept 21	@	NYG	VV L	S	3 6	116	7.3 19.3	12t 49	0	Nov 5	٣	Ind	L	S	6	86	14.3	34t	1
Sept 28	_	Buf	W	S	5	64	12.8	35t	1	Nov 12	@	LAR	Ĺ	S	7	111	15.9	36	0
Oct 5	@	Dal	L	S	6	63	10.5	19	0	Nov 19		Ari	W	S	4	76	19.0	34	1
Oct 9		Ind	L	S	1	12	12.0	12	0	Nov 27	@	Bal	L	S	7	125	17.9	39	0
Oct 20	@	Pit	L	S	6	108	18.0	32	0	Dec 3	@	Ten SF	L	S S	8	80 149	10.0 13.5	17 20+	0
Oct 26 Nov 2	@	Ten Phi	W	S S	5 6	95 115	19.0 19.2	23 45	0 1	Dec 10 Dec 17	@	Jax	L	S	11 4	80	20.0	29t 40	2 1
Nov 16	@	Cle	W	S	4	80	20.0	41	0	Dec 17	•	Pit	Ĺ	S	4	65	16.3	38	1
Nov 23	•	Cin	L	S	5	39	7.8	13	0	Dec 31	@	Ind	L	DNP					
Nov 30		Ten	W	S	9	238	26.4	58t	2	Totals			4-12	16/16	96	1378	14.4	72t	13
Dec 7	@	Jax	W	S	4	49	12.3	28	0										
										2040 11		T							
Dec 14	@	Ind Rai	L	S	5 5	77 38	15.4 7.6	35 o	0	2018 Hou Date	iston '		W/I	P/S		ECEIVING Yds	Δva	Ια	TD
Dec 21	@	Bal	W W	\$ \$ \$	5	77 38 5	7.6	35 9 7	0	Date	ston @	Texans Opp. NE	W/L L	P/S S	No 8	ECEIVING Yds 78	<b>Avg</b> 9.8	<b>Lg</b> 17	<b>TD</b> 0
	@		W	S	-	38		9		ı		Орр.	W/L L L	S S	No	Yds	_		
Dec 21 Dec 28 Totals		Bal Jax	W W	S S	5 2 <b>76</b>	38 5 <b>1210</b>	7.6 2.5	9 7	0	Date Sept 9 Sept 16 Sept 23	@	Opp. NE Ten NYG	L L L	\$ \$ \$	8 6 6	78 110 86	9.8 18.3 14.3	17 31 24	0 1 0
Dec 21 Dec 28 Totals 2015 Hou		Bal Jax Texans	W W 9-7	S S 16/16	5 2 76	38 5 1210 ECEIVING	7.6 2.5 <b>15.9</b>	9 7 <b>76t</b>	0 0 6	Date Sept 9 Sept 16 Sept 23 Sept 30	@	NE Ten NYG Ind	L L W	\$ \$ \$ \$	8 6 6 10	78 110 86 169	9.8 18.3 14.3 16.9	17 31 24 30	0 1 0 1
Dec 21 Dec 28 Totals  2015 Hou Date		Bal Jax Texans Opp.	W W	S S 16/16	5 2 76 Ri No	38 5 1210 ECEIVING Yds	7.6 2.5 <b>15.9</b> Avg	9 7 <b>76t</b> <b>Lg</b>	0 0 6	Date Sept 9 Sept 16 Sept 23 Sept 30 Oct 7	@	Opp.  NE Ten NYG Ind Dal	L L W W	S S S S S	8 6 6 10 9	78 110 86 169 151	9.8 18.3 14.3 16.9 16.8	17 31 24 30 49	0 1 0 1 0
Dec 21 Dec 28 Totals  2015 Hou Date Sept 13		Bal Jax Texans	W W 9-7	S S 16/16	5 2 76	38 5 1210 ECEIVING	7.6 2.5 <b>15.9</b>	9 7 <b>76t</b>	0 0 6	Date Sept 9 Sept 16 Sept 23 Sept 30	@	NE Ten NYG Ind	L L W	\$ \$ \$ \$	8 6 6 10	78 110 86 169	9.8 18.3 14.3 16.9	17 31 24 30	0 1 0 1
Dec 21 Dec 28 Totals  2015 Hou Date Sept 13 Sept 20 Sept 27	ston '	Bal Jax Texans Opp. KC	W W 9-7 W/L	S S 16/16 P/S S S	76 RI No 9 5 8	38 5 1210 ECEIVING Yds 98	7.6 2.5 <b>15.9</b> <b>Avg</b> 10.9	9 7 <b>76t</b> Lg	0 0 6	Date Sept 9 Sept 16 Sept 23 Sept 30 Oct 7 Oct 14	@ @ @	Opp.  NE Ten NYG Ind Dal Buf	L L W W W	555555555555555555555555555555555555555	8 6 6 10 9 5 3 6	78 110 86 169 151 63	9.8 18.3 14.3 16.9 16.8 12.6 16.7	17 31 24 30 49 24	0 1 0 1 0
Dec 21 Dec 28 Totals  2015 Hou Date Sept 13 Sept 20 Sept 27 Oct 4	ston '	Bal Jax Texans Opp. KC Car TB Atl	W W 9-7 W/L L W L	S S 16/16 P/S S S S	76 RI No 9 5 8 9	38 5 1210 ECEIVING Yds 98 53 101 157	7.6 2.5 15.9 Avg 10.9 10.6 12.6 17.4	9 7 76t Lg 17 16 29 28	0 0 6 TD 2 0 1	Date Sept 9 Sept 16 Sept 23 Sept 30 Oct 7 Oct 14 Oct 21 Oct 25 Nov 4	@ @ @	NE Ten NYG Ind Dal Buf Jax Mia Den	L L W W W W	555555555555555555555555555555555555555	8 6 6 10 9 5 3 6	7ds 78 110 86 169 151 63 50 82 105	9.8 18.3 14.3 16.9 16.8 12.6 16.7 13.7	17 31 24 30 49 24 31 49t 16t	0 1 0 1 0 1 1 1 2
Dec 21 Dec 28 Totals  2015 Hou Date Sept 13 Sept 20 Sept 27 Oct 4 Oct 8	ston ·	Bal Jax Texans Opp. KC Car TB Atl Ind	W W 9-7  W/L  L  W L  L	S S S S S S S S	5 2 76 RI No 9 5 8 9	38 5 1210 ECEIVING Yds 98 53 101 157 169	7.6 2.5 15.9 Avg 10.9 10.6 12.6 17.4 15.4	9 7 76t Lg 17 16 29 28 34	0 0 6 TD 2 0 1 0	Date Sept 9 Sept 16 Sept 23 Sept 30 Oct 7 Oct 14 Oct 21 Oct 25 Nov 4 Nov 18	@ @ @	NE Ten NYG Ind Dal Buf Jax Mia Den Was	L L W W W W W	00000000000	8 6 6 10 9 5 3 6 10 5	78 110 86 169 151 63 50 82 105 56	9.8 18.3 14.3 16.9 16.8 12.6 16.7 13.7 10.5	17 31 24 30 49 24 31 49t 16t	0 1 0 1 0 1 1 1 2
Dec 21 Dec 28 Totals  2015 Hou Date Sept 13 Sept 20 Sept 27 Oct 4 Oct 8 Oct 18	@ @ @	Bal Jax Texans Opp. KC Car TB Atl Ind Jax	W W 9-7  W/L  L  W  L  W  W	S S S S S S S S S S S S S S S S S S S	5 2 76 RI No 9 5 8 9 11	38 5 1210 ECEIVING Yds 98 53 101 157 169 148	7.6 2.5 15.9 10.9 10.6 12.6 17.4 15.4 14.8	9 7 76t Lg 17 16 29 28 34 29	0 0 6 TD 2 0 1 0 0 2	Date Sept 9 Sept 16 Sept 23 Sept 30 Oct 7 Oct 14 Oct 21 Oct 25 Nov 4 Nov 18 Nov 26	@ @ @	NE Ten NYG Ind Dal Buf Jax Mia Den Was Ten	L L W W W W W W	99999999999	8 6 6 10 9 5 3 6	7ds 78 110 86 169 151 63 50 82 105	9.8 18.3 14.3 16.9 16.8 12.6 16.7 13.7 10.5 11.2	17 31 24 30 49 24 31 49t 16t 16t 28	0 1 0 1 0 1 1 1 2 1 1
Dec 21 Dec 28 Totals  2015 Hou Date Sept 13 Sept 20 Sept 27 Oct 4 Oct 8	ston ·	Bal Jax Texans Opp. KC Car TB Atl Ind	W W 9-7  W/L  L  W L  L	S S S S S S S S	5 2 76 RI No 9 5 8 9	38 5 1210 ECEIVING Yds 98 53 101 157 169	7.6 2.5 15.9 Avg 10.9 10.6 12.6 17.4 15.4	9 7 76t Lg 17 16 29 28 34	0 0 6 TD 2 0 1 0	Date Sept 9 Sept 16 Sept 23 Sept 30 Oct 7 Oct 14 Oct 21 Oct 25 Nov 4 Nov 18	@ @ @	NE Ten NYG Ind Dal Buf Jax Mia Den Was	L L W W W W W	00000000000	No 8 6 6 10 9 5 3 6 10 5	78 110 86 169 151 63 50 82 105 56 74	9.8 18.3 14.3 16.9 16.8 12.6 16.7 13.7 10.5	17 31 24 30 49 24 31 49t 16t	0 1 0 1 0 1 1 1 2
Dec 21 Dec 28 Totals  2015 Hou Date Sept 13 Sept 20 Sept 27 Oct 4 Oct 8 Oct 18 Oct 25 Nov 1 Nov 16	@ @ @	Bal Jax Texans Opp. KC Car TB Atl Ind Jax Mia Ten Cin	W W W P-7  W/L  L  W  L  W  L  W  W  W  W  W	S S S S S S S S S S S S S S S S S S S	5 2 76 RI No 9 5 8 9 11 10 6 8 5	38 5 1210 ECEIVING Yds 98 53 101 157 169 148 50 94 57	7.6 2.5 15.9 10.9 10.6 12.6 17.4 15.4 14.8 8.3 11.8 11.4	9 7 76t Lg 17 16 29 28 34 29 11 21t 22t	0 0 6 TD 2 0 1 0 0 2 0 0 1	Date Sept 9 Sept 16 Sept 23 Sept 30 Oct 7 Oct 14 Oct 21 Oct 25 Nov 4 Nov 18 Nov 26 Dec 2 Dec 9 Dec 15	0 0 0 0 0 0	NE Ten NYG Ind Dal Buf Jax Mia Den Was Ten Cle Ind NYJ	L L W W W W W W W W	9999999999999999	8 6 6 10 9 5 3 6 10 5 7 4 10	7ds 78 110 86 169 151 63 50 82 105 56 74 91 36 170	9.8 18.3 14.3 16.9 16.8 12.6 16.7 13.7 10.5 11.2 14.8 13.0 9.0 17.0	17 31 24 30 49 24 31 49t 16t 16t 28 29 13 45t	0 1 0 1 0 1 1 1 2 1 1 0 0 1 1 0 1 2
Dec 21 Dec 28 Totals  2015 Hou Date Sept 13 Sept 20 Sept 27 Oct 4 Oct 8 Oct 18 Oct 25 Nov 1 Nov 16 Nov 22	@ @ @ @ @	Bal Jax Texans Opp. KC Car TB Atl Ind Jax Mia Ten Cin NYJ	W W W W W W W	S S S S S S S S S S S S S S S S S S S	5 2 76 RI No 9 5 8 9 11 10 6 8 5 5	38 5 1210 ECEIVING Yds 98 53 101 157 169 148 50 94 57 118	7.6 2.5 15.9 10.9 10.6 12.6 17.4 15.4 14.8 8.3 11.8 11.4 23.6	9 7 76t Lg 17 16 29 28 34 29 11 21t 22t 61t	0 0 6 TD 2 0 1 0 0 2 0 0 1 1 1 2	Date Sept 9 Sept 16 Sept 23 Sept 30 Oct 7 Oct 14 Oct 21 Oct 25 Nov 4 Nov 18 Nov 26 Dec 2 Dec 9 Dec 15 Dec 23	0 0 0 0 0	NE Ten NYG Ind Dal Buf Jax Mia Den Was Ten Cle Ind NYJ Phi	L L W W W W W W W L W	99999999999999999	8 6 6 10 9 5 3 6 10 5 5 7 4 10 9	7ds 78 110 86 169 151 63 50 82 105 56 74 91 36 170 104	9.8 18.3 14.3 16.9 16.8 12.6 16.7 13.7 10.5 11.2 14.8 13.0 9.0 17.0 11.6	17 31 24 30 49 24 31 49t 16t 16t 28 29 13 45t 18	0 1 0 1 0 1 1 1 2 1 1 0 0 1 1 0 1 1 0 0 1
Dec 21 Dec 28 Totals  2015 Hou Date Sept 13 Sept 20 Sept 27 Oct 4 Oct 8 Oct 18 Oct 25 Nov 1 Nov 16 Nov 22 Nov 29	@ @ @ @ @ @	Bal Jax Opp. KC Car TB Atl Ind Jax Mia Ten Cin NYJ NO	W/L L W L W W W W W W W W	S S S S S S S S S S S S S S S S S S S	5 2 76 RI No 9 5 8 9 11 10 6 8 5 5 5	38 5 1210 ECEIVING Yds 98 53 101 157 169 148 50 94 57 118 36	7.6 2.5 15.9 10.9 10.6 12.6 17.4 14.8 8.3 11.8 11.4 23.6 7.2	9 7 76t Lg 17 16 29 28 34 29 11 21t 22t 61t 13	0 0 6 TD 2 0 1 0 0 2 0 1 1 2	Date Sept 9 Sept 16 Sept 23 Sept 30 Oct 7 Oct 14 Oct 21 Oct 25 Nov 4 Nov 18 Nov 26 Dec 2 Dec 9 Dec 15 Dec 23 Dec 30	0 0 0 0 0 0	NE Ten NYG Ind Dal Buf Jax Mia Den Was Ten Cle Ind NYJ	L L W W W W W W W L W	999999999999999999	8 6 6 10 9 5 3 6 10 5 5 7 4 10 9	7ds 78 110 86 169 151 63 50 82 105 56 74 91 36 170 104 147	9.8 18.3 14.3 16.9 16.8 12.6 16.7 13.7 10.5 11.2 14.8 13.0 9.0 17.0 11.6 12.3	17 31 24 30 49 24 31 49t 16t 16t 28 29 13 45t 18 43	0 1 0 1 0 1 1 1 2 1 1 0 0 1 1 2 0 1 1 0 0 0 0
Dec 21 Dec 28 Totals  2015 Hou Date Sept 13 Sept 20 Sept 27 Oct 4 Oct 8 Oct 18 Oct 25 Nov 1 Nov 16 Nov 22 Nov 29 Dec 6	@ @ @ @ @	Bal Jax  Texans Opp. KC Car TB Atl Ind Jax Mia Ten Cin NYJ NO Buf	W W W W W W L	S S S S S S S S S S S S S S S S S S S	5 2 76 RI No 9 5 8 9 11 10 6 8 5 5	38 5 1210 ECEIVING Yds 98 53 101 157 169 148 50 94 57 118 36 88	7.6 2.5 15.9 10.9 10.6 12.6 17.4 15.4 14.8 8.3 11.8 11.4 23.6 7.2 17.6	9 7 76t Lg 17 16 29 28 34 29 11 21t 22t 61t 13 29	0 0 0 6 TD 2 0 1 0 0 2 0 1 1 2 0 1 1 2 0 1 1 1 2 0 1 1 1 1	Date Sept 9 Sept 16 Sept 23 Sept 30 Oct 7 Oct 14 Oct 21 Oct 25 Nov 4 Nov 18 Nov 26 Dec 2 Dec 9 Dec 15 Dec 23 Dec 30 Totals	0 0 0 0 0 0	NE Ten NYG Ind Dal Buf Jax Mia Den Was Ten Cle Ind NYJ Phi	L L W W W W W W W L W	99999999999999999	8 6 6 10 9 5 3 6 10 5 5 7 4 10 9	7ds 78 110 86 169 151 63 50 82 105 56 74 91 36 170 104	9.8 18.3 14.3 16.9 16.8 12.6 16.7 13.7 10.5 11.2 14.8 13.0 9.0 17.0 11.6	17 31 24 30 49 24 31 49t 16t 16t 28 29 13 45t 18	0 1 0 1 0 1 1 1 2 1 1 0 0 1 1 0 1 1 0 0 1
Dec 21 Dec 28 Totals  2015 Hou Date Sept 13 Sept 20 Sept 27 Oct 4 Oct 8 Oct 18 Oct 25 Nov 1 Nov 16 Nov 22 Nov 29	@ @ @ @ @ @	Bal Jax Opp. KC Car TB Atl Ind Jax Mia Ten Cin NYJ NO	W/L L W L W W W W W W W W	S S S S S S S S S S S S S S S S S S S	5 2 76 RI No 9 5 8 9 11 10 6 8 5 5 5	38 5 1210 ECEIVING Yds 98 53 101 157 169 148 50 94 57 118 36	7.6 2.5 15.9 10.9 10.6 12.6 17.4 14.8 8.3 11.8 11.4 23.6 7.2	9 7 76t Lg 17 16 29 28 34 29 11 21t 22t 61t 13	0 0 6 TD 2 0 1 0 0 2 0 1 1 2	Date Sept 9 Sept 16 Sept 23 Sept 30 Oct 7 Oct 14 Oct 21 Oct 25 Nov 4 Nov 18 Nov 26 Dec 2 Dec 9 Dec 15 Dec 23 Dec 30	0 0 0 0 0 0	NE Ten NYG Ind Dal Buf Jax Mia Den Was Ten Cle Ind NYJ Phi	L L W W W W W W W L W	999999999999999999	8 6 6 10 9 5 3 6 10 5 5 7 4 10 9	7ds 78 110 86 169 151 63 50 82 105 56 74 91 36 170 104 147	9.8 18.3 14.3 16.9 16.8 12.6 16.7 13.7 10.5 11.2 14.8 13.0 9.0 17.0 11.6 12.3	17 31 24 30 49 24 31 49t 16t 16t 28 29 13 45t 18 43	0 1 0 1 0 1 1 1 2 1 1 0 0 1 1 2 0 1 1 0 0 0 0
Dec 21 Dec 28 Totals  2015 Hou Date Sept 13 Sept 20 Sept 27 Oct 4 Oct 8 Oct 18 Oct 25 Nov 1 Nov 16 Nov 22 Nov 29 Dec 6 Dec 13 Dec 20 Dec 27	@ @ @ @ @ @ @	Bal Jax  Texans Opp. KC Car TB Atl Ind Jax Mia Ten Cin NYJ NO Buf NE	W W W W W W W W W W W W W W W W W W W	S S S S S S S S S S S S S S S S S S S	5 2 76 No 9 5 8 9 11 10 6 8 5 5 5 5 5 5	38 5 1210 ECEIVING Yds 98 53 101 157 169 148 50 94 57 118 36 88 88 52 94 117	7.6 2.5 15.9 10.9 10.6 12.6 17.4 15.4 14.8 8.3 11.8 11.4 23.6 7.2 17.6 17.3 11.8 16.7	9 7 76t Lg 17 16 29 28 34 29 11 21t 22t 61t 13 29 40 28 44	0 0 0 6 TD 2 0 1 0 0 2 0 1 1 2 0 1 1 0 0 1 1 0 0 1 1 1 0 0 1 1 1 0 0 1 1 0 0 1 1 0 0 0 1 1 0 0 0 1 1 0 0 0 1 1 0 0 0 1 1 0 0 0 1 1	Date Sept 9 Sept 16 Sept 23 Sept 30 Oct 7 Oct 14 Oct 21 Oct 25 Nov 4 Nov 18 Nov 26 Dec 2 Dec 9 Dec 15 Dec 23 Dec 30 Totals Playoffs	0 0 0 0 0 0	NE Ten NYG Ind Dal Buf Jax Mia Den Was Ten Cle Ind NYJ Phi Jax	L L W W W W W W W L W 11-5	S S S S S S S S S S S S S S S S S S S	8 6 6 10 9 5 3 6 10 5 5 7 4 10 9 12 115	7ds 78 110 86 169 151 63 50 82 105 56 74 91 36 170 104 147	9.8 18.3 14.3 16.9 16.8 12.6 16.7 13.7 10.5 11.2 14.8 13.0 9.0 17.0 11.6 12.3	17 31 24 30 49 24 31 49t 16t 16t 28 29 13 45t 18 43 49t	0 1 0 1 0 1 1 1 2 1 1 0 0 1 1 2 0 1 1 0 0 0 1 1
Dec 21 Dec 28 Totals  2015 Hou Date Sept 13 Sept 20 Sept 27 Oct 4 Oct 8 Oct 18 Oct 25 Nov 1 Nov 16 Nov 22 Nov 29 Dec 6 Dec 13 Dec 20 Dec 27 Jan 3	@ @ @ @ @ @ @ @ @ @ @	Bal Jax  Texans Opp. KC Car TB Atl Ind Jax Mia Ten Cin NYJ NO Buf NE Ind	W W W W W W W W W W W W W W W W W W W	S S S S S S S S S S S S S S S S S S S	5 2 76 No 9 5 8 9 11 10 6 8 5 5 5 5 5 5 7 7	38 5 1210 ECEIVING Yds 98 53 101 157 169 148 50 94 57 118 36 88 52 94 117 89	7.6 2.5 15.9 10.9 10.6 12.6 17.4 15.4 14.8 8.3 11.8 11.4 23.6 7.2 17.6 17.3 11.8 16.7	9 7 76t Lg 17 16 29 28 34 29 11 21t 22t 61t 13 29 40 28 44 20	0 0 0 6 TD 2 0 1 0 0 2 0 1 1 2 0 1 1 0 0 1 1 0 0 1 1 0 0 1 1 0 0 1 0 0 0 0 1 0	Date Sept 9 Sept 16 Sept 23 Sept 30 Oct 7 Oct 14 Oct 21 Oct 25 Nov 4 Nov 18 Nov 26 Dec 2 Dec 9 Dec 15 Dec 23 Dec 30 Totals Playoffs Jan 5 Totals		NE Ten NYG Ind Dal Buf Jax Mia Den Was Ten Cle Ind NYJ Phi Jax	L L W W W W W W L W L W	\$ \$ \$ \$ \$ \$ \$ \$ \$ \$ \$ \$ \$ \$ \$ \$ \$ \$ \$	No  8 6 6 10 9 5 3 6 10 5 7 4 10 9 12 115 5 5	7ds 78 110 86 169 151 63 50 82 105 56 74 91 36 170 104 147 1572	9.8 18.3 14.3 16.9 16.8 12.6 16.7 13.7 10.5 11.2 14.8 13.0 9.0 17.0 11.6 12.3 13.7	17 31 24 30 49 24 31 49t 16t 16t 28 29 13 45t 18 43 49t	0 1 0 1 0 1 1 1 2 1 1 0 0 1 1 2 1 2 0 1
Dec 21 Dec 28 Totals  2015 Hou Date Sept 13 Sept 20 Sept 27 Oct 4 Oct 8 Oct 18 Oct 25 Nov 1 Nov 16 Nov 22 Nov 29 Dec 6 Dec 13 Dec 20 Dec 27 Jan 3 Totals	@ @ @ @ @ @ @ @ @ @ @	Bal Jax  Texans Opp.  KC Car TB Atl Ind Jax Mia Ten Cin NYJ NO Buf NE Ind Ten	W W W W W W W W W W W W W W W W W W W	S S S S S S S S S S S S S S S S S S S	5 2 76 No 9 5 8 9 11 10 6 8 5 5 5 5 5 5	38 5 1210 ECEIVING Yds 98 53 101 157 169 148 50 94 57 118 36 88 88 52 94 117	7.6 2.5 15.9 10.9 10.6 12.6 17.4 15.4 14.8 8.3 11.8 11.4 23.6 7.2 17.6 17.3 11.8 16.7	9 7 76t Lg 17 16 29 28 34 29 11 21t 22t 61t 13 29 40 28 44	0 0 0 6 TD 2 0 1 0 0 2 0 1 1 2 0 1 1 0 0 1 1 0 0 1 1 1 0 0 1 1 1 0 0 1 1 0 0 1 1 0 0 0 1 1 0 0 0 1 1 0 0 0 1 1 0 0 0 1 1 0 0 0 1 1	Date Sept 9 Sept 16 Sept 23 Sept 30 Oct 7 Oct 14 Oct 21 Oct 25 Nov 4 Nov 18 Nov 26 Dec 2 Dec 9 Dec 15 Dec 23 Dec 30 Totals Playoffs Jan 5 Totals		NE Ten NYG Ind Dal Buf Jax Mia Den Was Ten Cle Ind NYJ Phi Jax	L L W W W W W W L W 11-5	S S S S S S S S S S S S S S S S S S S	No 8 6 6 10 9 5 3 6 10 5 7 4 10 9 12 115 5 RE	7ds 78 110 86 169 151 63 50 82 105 56 74 91 36 170 104 147 1572 37 37	9.8 18.3 14.3 16.9 16.8 12.6 16.7 13.7 10.5 11.2 14.8 13.0 9.0 17.0 11.6 12.3 13.7	17 31 24 30 49 24 31 49t 16t 16t 28 29 13 45t 18 43 49t 13 13	0 1 0 1 0 1 1 1 2 1 1 0 0 0 1 1 2 0 1 1 0 0 1 1 0 0 0 0
Dec 21 Dec 28 Totals  2015 Hou Date Sept 13 Sept 20 Sept 27 Oct 4 Oct 8 Oct 18 Oct 25 Nov 1 Nov 16 Nov 22 Nov 29 Dec 6 Dec 13 Dec 20 Dec 27 Jan 3 Totals Playoffs	@ @ @ @ @ @ @ @ @ @ @	Bal Jax  Texans Opp.  KC Car TB Atl Ind Jax Mia Ten Cin NYJ NO Buf NE Ind Ten Jax	W W W W W W W W W W W W W W W W W W W	S S S S S S S S S S S S S S S S S S S	5 2 76 No 9 5 8 9 11 10 6 8 5 5 5 5 5 5 7 7	38 5 1210 ECEIVING Yds 98 53 101 157 169 148 50 94 57 118 36 88 52 94 117 89	7.6 2.5 15.9 10.9 10.6 12.6 17.4 15.4 14.8 8.3 11.8 11.4 23.6 7.2 17.6 17.3 11.8 16.7 12.7	9 7 76t Lg 17 16 29 28 34 29 11 21t 22t 61t 13 29 40 28 44 20 61t	0 0 0 6 TD 2 0 1 0 0 2 0 1 1 2 0 1 1 0 0 1 1 0 0 1 1 0 0 1 1 0 0 1 0 0 0 0 1 0	Date Sept 9 Sept 16 Sept 23 Sept 30 Oct 7 Oct 14 Oct 21 Oct 25 Nov 4 Nov 18 Nov 26 Dec 2 Dec 9 Dec 15 Dec 23 Dec 30 Totals Playoffs Jan 5 Totals  2019 Hou	@ @ @ @ @ @ @ @ @ @ @ @ @ @ @ @ @ @ @	NE Ten NYG Ind Dal Buf Jax Mia Den Was Ten Cle Ind NYJ Phi Jax Ind	L L W W W W W W L W L W	\$ \$ \$ \$ \$ \$ \$ \$ \$ \$ \$ \$ \$ \$ \$ \$ \$ \$ \$	No  8 6 6 10 9 5 3 6 10 5 7 4 10 9 12 115 5 5	7ds 78 110 86 169 151 63 50 82 105 56 74 91 36 170 104 147 1572	9.8 18.3 14.3 16.9 16.8 12.6 16.7 13.7 10.5 11.2 14.8 13.0 9.0 17.0 11.6 12.3 13.7	17 31 24 30 49 24 31 49t 16t 16t 28 29 13 45t 18 43 49t	0 1 0 1 0 1 1 1 2 1 1 0 0 0 1 1 2 0 1 1 0 0 1 1 0 0 0 0
Dec 21 Dec 28 Totals  2015 Hou Date Sept 13 Sept 20 Sept 27 Oct 4 Oct 8 Oct 18 Oct 25 Nov 1 Nov 16 Nov 22 Nov 29 Dec 6 Dec 13 Dec 20 Dec 27 Jan 3 Totals	@ @ @ @ @ @ @ @ @ @ @	Bal Jax  Texans Opp.  KC Car TB Atl Ind Jax Mia Ten Cin NYJ NO Buf NE Ind Ten	W W W W W W W W W W W W W W W W W W W	F/S  S S S S S S S S S S S S S S S S S S	5 2 76 No 9 5 8 9 11 10 6 8 5 5 5 5 5 5 7 7	38 5 1210 ECEIVING Yds 98 53 101 157 169 148 50 94 57 118 36 88 52 94 117 89 1521	7.6 2.5 15.9 10.9 10.6 12.6 17.4 15.4 14.8 8.3 11.8 11.4 23.6 7.2 17.6 17.3 11.8 16.7	9 7 76t Lg 17 16 29 28 34 29 11 21t 22t 61t 13 29 40 28 44 20	0 0 0 6 TD 2 0 1 0 0 2 0 1 1 2 0 1 1 0 0 1 1 0 0 1 1 0 0 1 1 1 0 0 1 1 1 0 0 1 1 0 0 1 1 0 0 1 1 0 1 0 1 1 0 1 1 0 1 1 0 1	Date Sept 9 Sept 16 Sept 23 Sept 30 Oct 7 Oct 14 Oct 21 Oct 25 Nov 4 Nov 18 Nov 26 Dec 2 Dec 9 Dec 15 Dec 23 Dec 30 Totals Playoffs Jan 5 Totals		NE Ten NYG Ind Dal Buf Jax Mia Den Was Ten Cle Ind NYJ Phi Jax Ind	L L W W W W W W L W 11-5	\$ \$ \$ \$ \$ \$ \$ \$ \$ \$ \$ \$ \$ \$ \$ \$ \$ \$ \$	No 8 6 6 10 9 5 3 6 10 5 5 7 4 4 10 9 12 115 5 5 8 RE	7ds 78 110 86 169 151 63 50 82 105 56 74 91 36 170 104 147 1572 37 37	9.8 18.3 14.3 16.9 16.8 12.6 16.7 13.7 10.5 11.2 14.8 13.0 9.0 17.0 11.6 12.3 13.7 7.4 7.4 Avg	17 31 24 30 49 24 31 49t 16t 16t 28 29 13 45t 18 43 49t 13 13	0 1 0 1 0 1 1 1 2 1 1 0 0 0 1 1 2 0 1 1 0 0 1 1 0 0 0 0
Dec 21 Dec 28 Totals  2015 Hou Date Sept 13 Sept 20 Sept 27 Oct 4 Oct 8 Oct 18 Oct 25 Nov 1 Nov 16 Nov 22 Nov 29 Dec 6 Dec 13 Dec 20 Dec 27 Jan 3 Totals Playoffs Jan 9 Totals	@ @ @ @ @ @ @ @ @	Bal Jax  Texans Opp. KC Car TB Atl Ind Jax Mia Ten Cin NYJ NO Buf NE Ind Ten Jax	W W W L L W W W W W W W W W W W W W W W	S S S S S S S S S S S S S S S S S S S	5 2 76 No 9 5 8 9 11 10 6 8 5 5 5 5 5 7 7 111	38 5 1210 ECEIVING Yds 98 53 101 157 169 148 50 94 57 118 36 88 52 94 117 89 1521	7.6 2.5 15.9 10.9 10.6 12.6 17.4 15.4 14.8 8.3 11.8 11.4 23.6 7.2 17.6 17.3 11.8 16.7 12.7	9 7 76t Lg 17 16 29 28 34 29 11 21t 22t 61t 13 29 40 28 44 20 61t	0 0 0 6 TD 2 0 1 0 0 2 0 1 1 2 0 0 1 1 0 0 1 1 0 0 1 1 0 0 1 1 0 0 1 1 0 0 0 0 1 1 0 0 0 0 1 0 0 0 0 1 0 0 0 0 0 1 0	Date Sept 9 Sept 16 Sept 23 Sept 30 Oct 7 Oct 14 Oct 21 Oct 25 Nov 4 Nov 18 Nov 26 Dec 2 Dec 9 Dec 15 Dec 23 Dec 30 Totals Playoffs Jan 5 Totals  2019 Hou Date Sept 9 Sept 15 Sept 22	@ @ @ @ @ @ @ @ @ @ @ @ @ @ @ @ @ @ @	NE Ten NYG Ind Dal Buf Jax Mia Den Was Ten Cle Ind NYJ Phi Jax Ind  Texans Opp. NO Jax LAC	L L W W W W W W L W 11-5 L 0-1	\$ \$ \$ \$ \$ \$ \$ \$ \$ \$ \$ \$ \$ \$ \$ \$ \$ \$ \$	No 8 6 6 10 9 5 3 6 10 5 7 4 10 9 12 115 5 5 RE No 8 5 6	7ds 78 110 86 169 151 63 50 82 105 56 74 91 36 170 104 147 1572 37 37 ECEIVING Yds 111 40 67	9.8 18.3 14.3 16.9 16.8 12.6 16.7 13.7 10.5 11.2 14.8 13.0 9.0 17.0 11.6 12.3 13.7 7.4 7.4 Avg 13.9 8.0 11.2	17 31 24 30 49 24 31 49t 16t 16t 28 29 13 45t 18 43 49t 13 13 13	0 1 0 1 0 1 1 1 2 1 1 1 0 0 0 1 1 2 0 0 1 1 0 0 0 0
Dec 21 Dec 28 Totals  2015 Hou Date Sept 13 Sept 20 Sept 27 Oct 4 Oct 8 Oct 18 Oct 25 Nov 1 Nov 16 Nov 22 Nov 29 Dec 6 Dec 13 Dec 20 Dec 27 Jan 3 Totals Playoffs Jan 9 Totals	@ @ @ @ @ @ @ @ @	Bal Jax  Texans Opp. KC Car TB Atl Ind Jax Mia Ten Cin NYJ NO Buf NE Ind Ten Jax KC	W W W L L W W W W W W W W W W W C-1	S S S S S S S S S S S S S S S S S S S	5 2 76 No 9 5 8 9 11 10 6 8 5 5 5 5 5 5 7 7 111	38 5 1210 ECEIVING Yds 98 53 101 157 169 148 50 94 57 118 36 88 52 94 117 89 1521	7.6 2.5 15.9 10.9 10.6 12.6 17.4 15.4 14.8 8.3 11.8 11.4 23.6 7.2 17.6 17.3 11.8 16.7 12.7 13.7	9 7 76t 17 16 29 28 34 29 11 21t 22t 61t 13 29 40 28 44 20 61t	0 0 0 6 TD 2 0 1 0 0 2 0 0 1 1 2 0 0 1 1 0 0 1 1 0 0 1 1 0 0 1 0 0 1 0 0 1 0 0 0 0 0 0	Date Sept 9 Sept 16 Sept 23 Sept 30 Oct 7 Oct 14 Oct 21 Oct 25 Nov 4 Nov 18 Nov 26 Dec 2 Dec 9 Dec 15 Dec 23 Dec 30 Totals Playoffs Jan 5 Totals  2019 Hou Date Sept 9 Sept 15 Sept 22 Sept 29	@ @ @ @ @ @ @ @ @ @ @ @ @ @ @ @ @ @ @	NE Ten NYG Ind Dal Buf Jax Mia Den Was Ten Cle Ind NYJ Phi Jax Ind  Texans Opp. NO Jax LAC Car	L L W W W W W W L W 11-5 L 0-1	\$ \$ \$ \$ \$ \$ \$ \$ \$ \$ \$ \$ \$ \$ \$ \$ \$ \$ \$	No 8 6 6 10 9 5 3 6 10 5 7 4 10 9 12 115 5 5 RE No 8 5 6 5	7ds 78 110 86 169 151 63 50 82 105 56 74 91 36 170 104 147 1572 37 ECEIVING Yds 111 40 67 41	9.8 18.3 14.3 16.9 16.8 12.6 16.7 13.7 10.5 11.2 14.8 13.0 9.0 17.0 11.6 12.3 13.7 7.4 7.4 Avg 13.9 8.0 11.2 8.2	17 31 24 30 49 24 31 49t 16t 16t 28 29 13 45t 18 43 49t 13 13 13	0 1 0 1 0 1 1 2 1 1 1 0 0 0 1 1 2 0 0 0 1 1 0 0 0 0
Dec 21 Dec 28 Totals  2015 Hou Date Sept 13 Sept 20 Sept 27 Oct 4 Oct 8 Oct 18 Oct 25 Nov 1 Nov 16 Nov 22 Nov 29 Dec 6 Dec 13 Dec 20 Dec 27 Jan 3 Totals Playoffs Jan 9 Totals  2016 Hou Date	@ @ @ @ @ @ @ @ @	Bal Jax  Texans Opp.  KC Car TB Atl Ind Jax Mia Ten Cin NYJ NO Buf NE Ind Ten Jax KC  Texans Opp.	W W W L L W W W W W W W W W W W W W W W	S S S S S S S S S S S S S S S S S S S	5 2 76 RI No 9 5 8 9 11 10 6 8 5 5 5 5 5 7 7 111 6 6	38 5 1210 ECEIVING Yds 98 53 101 157 169 148 50 94 57 118 36 88 52 94 117 89 1521 69 69 69	7.6 2.5 15.9 10.9 10.6 12.6 17.4 15.4 14.8 8.3 11.8 11.4 23.6 7.2 17.6 17.3 11.8 16.7 12.7 13.7	9 7 76t  Lg 17 16 29 28 34 29 11 21t 22t 61t 13 29 40 28 44 20 61t 17	0 0 0 6 TD 2 0 1 0 0 2 0 1 1 2 0 0 1 1 0 0 1 1 0 0 1 1 0 0 1 0 0 1 0 0 0 1 0 0 0 0 0 0 0 0 0 0 0 0 0 0 0 0 0 0 0	Date Sept 9 Sept 16 Sept 23 Sept 30 Oct 7 Oct 14 Oct 21 Oct 25 Nov 4 Nov 18 Nov 26 Dec 2 Dec 9 Dec 15 Dec 23 Dec 30 Totals Playoffs Jan 5 Totals  2019 Hou Date Sept 9 Sept 15 Sept 22 Sept 29 Oct 6	@ @ @ @ @ @ @ @ @ @ @ @ @ @ @ @ @ @ @	NE Ten NYG Ind Dal Buf Jax Mia Den Was Ten Cle Ind NYJ Phi Jax Ind  Texans Opp. NO Jax LAC Car Atl	L L W W W W W W L W 11-5 L 0-1	\$ \$ \$ \$ \$ \$ \$ \$ \$ \$ \$ \$ \$ \$ \$ \$ \$ \$ \$	No 8 6 6 10 9 5 3 6 10 9 5 7 4 10 9 12 115 5 5 RE No 8 5 6 5 7	7ds 78 110 86 169 151 63 50 82 105 56 74 91 36 170 104 147 1572 37 37 ECEIVING Yds 111 40 67 41 88	9.8 18.3 14.3 16.9 16.8 12.6 16.7 13.7 10.5 11.2 14.8 13.0 9.0 17.0 11.6 12.3 13.7 7.4 7.4 Avg 13.9 8.0 11.2 8.2 12.6	17 31 24 30 49 24 31 49t 16t 16t 28 29 13 45t 18 43 49t 13 13 13	0 1 0 1 0 1 1 1 2 1 1 1 0 0 0 1 1 2 0 0 0 1 1 0 0 0 0
Dec 21 Dec 28 Totals  2015 Hou Date Sept 13 Sept 20 Sept 27 Oct 4 Oct 8 Oct 18 Oct 25 Nov 1 Nov 16 Nov 22 Nov 29 Dec 6 Dec 13 Dec 20 Dec 27 Jan 3 Totals Playoffs Jan 9 Totals  2016 Hou Date Sept 11	@ @ @ @ @ @ @ @ @	Bal Jax  Texans Opp. KC Car TB Atl Ind Jax Mia Ten Cin NYJ NO Buf NE Ind Ten Jax KC  Texans Opp. Chi	W W W L L W W W W W W W W W W W W W W W	S S S S S S S S S S S S S S S S S S S	5 2 76 No 9 5 8 9 11 10 6 8 5 5 5 5 5 5 7 7 111	38 5 1210 ECEIVING Yds 98 53 101 157 169 148 50 94 57 118 36 88 52 94 117 89 1521 69 69 69 ECEIVING Yds	7.6 2.5 15.9 10.9 10.6 12.6 17.4 15.4 14.8 8.3 11.8 11.4 23.6 7.2 17.6 17.3 11.8 16.7 12.7 13.7 11.5	9 7 76t  Lg 17 16 29 28 34 29 11 21t 22t 61t 13 29 40 28 44 20 61t 17 17	0 0 0 6 TD 2 0 1 0 0 2 0 0 1 1 2 0 0 1 1 0 0 1 1 0 0 1 1 0 0 1 0 0 1 0 0 1 0 0 0 0 0 0	Date Sept 9 Sept 16 Sept 23 Sept 30 Oct 7 Oct 14 Oct 21 Oct 25 Nov 4 Nov 18 Nov 26 Dec 2 Dec 9 Dec 15 Dec 23 Dec 30 Totals Playoffs Jan 5 Totals  2019 Hou Date Sept 9 Sept 15 Sept 22 Sept 29	@ @ @ @ @ @ @ @ @ @ @ @ @ @ @ @ @ @ @	NE Ten NYG Ind Dal Buf Jax Mia Den Was Ten Cle Ind NYJ Phi Jax Ind  Texans Opp. NO Jax LAC Car	L L W W W W W W L W 11-5 L 0-1	\$ \$ \$ \$ \$ \$ \$ \$ \$ \$ \$ \$ \$ \$ \$ \$ \$ \$ \$	No 8 6 6 10 9 5 3 6 10 5 7 4 10 9 12 115 5 5 RE No 8 5 6 5	7ds 78 110 86 169 151 63 50 82 105 56 74 91 36 170 104 147 1572 37 ECEIVING Yds 111 40 67 41	9.8 18.3 14.3 16.9 16.8 12.6 16.7 13.7 10.5 11.2 14.8 13.0 9.0 17.0 11.6 12.3 13.7 7.4 7.4 Avg 13.9 8.0 11.2 8.2	17 31 24 30 49 24 31 49t 16t 16t 28 29 13 45t 18 43 49t 13 13 13	0 1 0 1 0 1 1 2 1 1 1 0 0 0 1 1 2 0 0 0 1 1 0 0 0 0
Dec 21 Dec 28 Totals  2015 Hou Date Sept 13 Sept 20 Sept 27 Oct 4 Oct 8 Oct 18 Oct 25 Nov 1 Nov 16 Nov 22 Nov 29 Dec 6 Dec 13 Dec 20 Dec 27 Jan 3 Totals Playoffs Jan 9 Totals  2016 Hou Date	@ @ @ @ @ @ @ @ @	Bal Jax  Texans Opp.  KC Car TB Atl Ind Jax Mia Ten Cin NYJ NO Buf NE Ind Ten Jax KC  Texans Opp.	W W W L L W W W W W W W W W W W W W W W	S S S S S S S S S S S S S S S S S S S	5 2 76 RI No 9 5 8 9 11 10 6 8 8 5 5 5 5 3 8 8 7 7 7 111 6 6 6 RI No 5	38 5 1210 ECEIVING Yds 98 53 101 157 169 148 50 94 57 118 36 88 52 94 117 89 1521 69 69 69	7.6 2.5 15.9 10.9 10.6 12.6 17.4 15.4 14.8 8.3 11.8 11.4 23.6 7.2 17.6 17.3 11.8 16.7 12.7 13.7	9 7 76t  Lg 17 16 29 28 34 29 11 21t 22t 61t 13 29 40 28 44 20 61t 17	0 0 0 6 TD 2 0 1 0 0 2 0 0 1 1 2 0 0 1 1 0 0 0 1 0 0 1 0 0 0 1 0 0 0 0	Date Sept 9 Sept 16 Sept 23 Sept 30 Oct 7 Oct 14 Oct 21 Oct 25 Nov 4 Nov 18 Nov 26 Dec 2 Dec 9 Dec 15 Dec 23 Dec 30 Totals Playoffs Jan 5 Totals  2019 Hou Date Sept 9 Sept 15 Sept 22 Sept 29 Oct 6 Oct 13	@ @ @ @ @ @ @ @ @ @ @ @ @ @ @ @ @ @ @	NE Ten NYG Ind Dal Buf Jax Mia Den Was Ten Cle Ind NYJ Phi Jax Ind  Texans Opp. NO Jax LAC Car Atl KC	L L W W W W W W L W 11-5 L 0-1	\$ \$ \$ \$ \$ \$ \$ \$ \$ \$ \$ \$ \$ \$ \$ \$ \$ \$ \$	No 8 6 6 10 9 5 3 6 10 9 12 115 5 5 No 8 5 6 5 7 9	7ds 78 110 86 169 151 63 50 82 105 56 74 91 36 170 104 147 1572 37 37 ECEIVING Yds 111 40 67 41 88 55	9.8 18.3 14.3 16.9 16.8 12.6 16.7 13.7 10.5 11.2 14.8 13.0 9.0 17.0 11.6 12.3 13.7 7.4 7.4 Avg 13.9 8.0 11.2 8.2 12.6 6.1	17 31 24 30 49 24 31 49t 16t 16t 28 29 13 45t 18 43 49t 13 13 13	0 1 0 1 0 1 1 1 2 1 1 1 0 0 0 1 1 2 0 0 0 1 1 0 0 0 0
Dec 21 Dec 28 Totals  2015 Hou Date Sept 13 Sept 20 Sept 27 Oct 4 Oct 8 Oct 18 Oct 25 Nov 1 Nov 16 Nov 22 Nov 29 Dec 6 Dec 13 Dec 20 Dec 27 Jan 3 Totals Playoffs Jan 9 Totals  2016 Hou Date Sept 11 Sept 18 Sept 22 Oct 2	© @ @ @ @ @ @ @ @ @ @ @ @ @ @ @ @ @ @ @	Bal Jax  Texans Opp.  KC Car TB Atl Ind Jax Mia Ten Cin NYJ NO Buf NE Ind Ten Jax KC  Texans Opp.  KC	W/L L W L W W W W W W W W W W W W W W W	S S S S S S S S S S S S S S S S S S S	5 2 76 RI No 9 5 8 9 11 10 6 8 8 5 5 5 5 3 8 7 7 7 111 6 6 RI No 5 7 4 1 1	38 5 1210 ECEIVING Yds 98 53 101 157 169 148 50 94 57 118 36 88 52 94 117 89 1521 69 69 ECEIVING Yds 54 113 56 4	7.6 2.5 15.9 10.9 10.6 12.6 17.4 15.4 18.8 8.3 11.8 11.4 23.6 7.2 17.6 17.3 11.8 16.7 12.7 13.7 11.5 10.8 16.1 14.0 4.0	9 7 76t  Lg 17 16 29 28 34 29 11 21t 22t 61t 13 29 40 28 44 20 61t 17 17  Lg 23t 35 16 4	0 0 0 6 TD 2 0 1 0 0 2 0 0 1 1 2 0 0 1 1 0 0 0 1 0 0 1 0 0 0 1 0 0 0 1 0 0 0 0 0 0 0 0 0 0 0	Date Sept 9 Sept 16 Sept 23 Sept 30 Oct 7 Oct 14 Oct 21 Oct 25 Nov 4 Nov 18 Nov 26 Dec 2 Dec 9 Dec 15 Dec 23 Dec 30 Totals Playoffs Jan 5 Totals  2019 Hou Date Sept 9 Sept 15 Sept 22 Sept 29 Oct 6 Oct 13 Oct 20 Oct 27 Nov 3	@ @ @ @ @ @ @ @ @ @ @ @ @ @ @ @ @ @ @	NE Ten NYG Ind Dal Buf Jax Mia Den Was Ten Cle Ind NYJ Phi Jax Ind  Texans Opp. NO Jax LAC Car Atl KC Ind Oak Jax	L L W W W W W W L W 11-5 L 0-1 W/L W W L W W W W W W W W W W W W W W W	\$ \$ \$ \$ \$ \$ \$ \$ \$ \$ \$ \$ \$ \$ \$ \$ \$ \$ \$	No 8 6 6 10 9 5 3 6 10 5 5 7 7 4 10 9 12 115 5 5 8 8 5 6 6 5 5 7 9 9 9 11 8	7ds 78 110 86 169 151 63 50 82 105 56 74 91 36 170 104 147 1572 37 37 ECEIVING Yds 111 40 67 41 88 55 106 109 48	9.8 18.3 14.3 16.9 16.8 12.6 16.7 13.7 10.5 11.2 14.8 13.0 9.0 17.0 11.6 12.3 13.7 7.4 7.4  Avg 13.9 8.0 11.2 8.2 12.6 6.1 11.8 9.9 6.0	17 31 24 30 49 24 31 49t 16t 16t 28 29 13 45t 18 43 49t  13 13  Lg 38 14 34 14 29 18 21 21	0 1 0 1 0 1 1 1 2 1 1 1 0 0 0 1 1 2 0 0 0 1 1 0 0 0 0
Dec 21 Dec 28 Totals  2015 Hou Date Sept 13 Sept 20 Sept 27 Oct 4 Oct 8 Oct 18 Oct 25 Nov 1 Nov 16 Nov 22 Nov 29 Dec 6 Dec 13 Dec 20 Dec 27 Jan 3 Totals Playoffs Jan 9 Totals  2016 Hou Date Sept 11 Sept 18 Sept 22 Oct 2 Oct 9	ston ·	Bal Jax  Texans Opp.  KC Car TB Atl Ind Jax Mia Ten Cin NYJ NO Buf NE Ind Ten Jax  KC  Texans Opp.  Chi KC NE Ten Min	W/L L L W L L W W L W W W W W W W W W W	S S S S S S S S S S S S S S S S S S S	5 2 76 RI No 9 5 8 9 11 10 6 8 8 5 5 5 5 3 8 7 7 111 6 6 RI No 5 7 4 1 5	38 5 1210 ECEIVING Yds 98 53 101 157 169 148 50 94 57 118 36 88 52 94 117 89 1521 69 69 ECEIVING Yds 54 113 56 4 56	7.6 2.5 15.9 10.9 10.6 12.6 17.4 15.4 14.8 8.3 11.8 11.4 23.6 7.2 17.6 17.3 11.8 16.7 12.7 13.7 11.5  Avg 10.8 16.1 14.0 4.0 11.2	9 7 76t  Lg 17 16 29 28 34 29 11 21t 22t 61t 13 29 40 28 44 20 61t 17 17  Lg 23t 35 16 4 25	0 0 0 6 TD 2 0 1 0 0 2 0 0 1 1 2 0 0 1 1 0 0 0 1 0 0 1 0 0 0 1 0 0 0 1 0 0 0 0 0 0 0 0 0 0 1	Date Sept 9 Sept 16 Sept 23 Sept 30 Oct 7 Oct 14 Oct 21 Oct 25 Nov 4 Nov 18 Nov 26 Dec 2 Dec 9 Dec 15 Dec 23 Dec 30 Totals Playoffs Jan 5 Totals  2019 Hou Date Sept 9 Sept 15 Sept 22 Sept 29 Oct 6 Oct 13 Oct 20 Oct 27 Nov 3 Nov 17	@ @ @ @ @ @ @ @ @ @ @ @ @ @ @ @ @ @ @	NETEN NYG Ind Dal Buf Jax Mia Den Cle Ind NYJ Phi Jax Ind Texans Opp. NO Jax LAC Car Atl KC Ind Oak Jax Bal	L L W W W W W W L W 11-5 L 0-1 W/L W W L W W L W W L W W L W W L W W L W W L W W L L W W L L W W H H H H	\$ \$ \$ \$ \$ \$ \$ \$ \$ \$ \$ \$ \$ \$ \$ \$ \$ \$ \$	No 8 6 6 10 9 5 3 6 10 5 5 7 7 4 10 9 12 115 5 5 8 8 5 6 6 5 5 7 7 9 9 9 11 8 7 7	7ds 78 110 86 169 151 63 50 82 105 56 74 91 36 170 104 147 1572 37 37 ECEIVING Yds 111 40 67 41 88 85 51 106 109 48 80	9.8 18.3 14.3 16.9 16.8 12.6 16.7 13.7 10.5 11.2 14.8 13.0 9.0 17.0 11.6 12.3 13.7 7.4 7.4  Avg 13.9 8.0 11.2 8.2 12.6 6.1 11.8 9.9 6.0 11.4	17 31 24 30 49 24 31 49t 16t 16t 28 29 13 45t 18 43 49t  13 13  Lg 38 14 34 14 29 18 21 21 20	0 1 0 1 0 1 1 1 2 1 1 0 0 0 1 1 2 0 0 0 0
Dec 21 Dec 28 Totals  2015 Hou Date Sept 13 Sept 20 Sept 27 Oct 4 Oct 8 Oct 18 Oct 25 Nov 1 Nov 16 Nov 22 Nov 29 Dec 6 Dec 13 Dec 20 Dec 27 Jan 3 Totals Playoffs Jan 9 Totals  2016 Hou Date Sept 11 Sept 18 Sept 22 Oct 2	© @ @ @ @ @ @ @ @ @ @ @ @ @ @ @ @ @ @ @	Bal Jax  Texans Opp.  KC Car TB Atl Ind Jax Mia Ten Cin NYJ NO Buf NE Ind Ten Jax KC  Texans Opp.  KC	W/L L W L W W W W W W W W W W W W W W W	S S S S S S S S S S S S S S S S S S S	5 2 76 RI No 9 5 8 9 11 10 6 8 8 5 5 5 5 3 8 7 7 7 111 6 6 RI No 5 7 4 1 1	38 5 1210 ECEIVING Yds 98 53 101 157 169 148 50 94 57 118 36 88 52 94 117 89 1521 69 69 ECEIVING Yds 54 113 56 4	7.6 2.5 15.9 10.9 10.6 12.6 17.4 15.4 18.8 8.3 11.8 11.4 23.6 7.2 17.6 17.3 11.8 16.7 12.7 13.7 11.5 10.8 16.1 14.0 4.0	9 7 76t  Lg 17 16 29 28 34 29 11 21t 22t 61t 13 29 40 28 44 20 61t 17 17  Lg 23t 35 16 4	0 0 0 6 TD 2 0 1 0 0 2 0 0 1 1 2 0 0 1 1 0 0 0 1 0 0 1 0 0 0 1 0 0 0 1 0 0 0 0 0 0 0 0 0 0 0	Date Sept 9 Sept 16 Sept 23 Sept 30 Oct 7 Oct 14 Oct 21 Oct 25 Nov 4 Nov 18 Nov 26 Dec 2 Dec 9 Dec 15 Dec 23 Dec 30 Totals Playoffs Jan 5 Totals  2019 Hou Date Sept 9 Sept 15 Sept 22 Sept 29 Oct 6 Oct 13 Oct 20 Oct 27 Nov 3	@ @ @ @ @ @ @ @ @ @ @ @ @ @ @ @ @ @ @	NE Ten NYG Ind Dal Buf Jax Mia Den Was Ten Cle Ind NYJ Phi Jax Ind  Texans Opp. NO Jax LAC Car Atl KC Ind Oak Jax	L L W W W W W W L W 11-5 L 0-1 W/L W W L W W W W W W W W W W W W W W W	\$ \$ \$ \$ \$ \$ \$ \$ \$ \$ \$ \$ \$ \$ \$ \$ \$ \$ \$	No 8 6 6 10 9 5 3 6 10 5 5 7 7 4 10 9 12 115 5 5 8 8 5 6 6 5 5 7 9 9 9 11 8	7ds 78 110 86 169 151 63 50 82 105 56 74 91 36 170 104 147 1572 37 37 ECEIVING Yds 111 40 67 41 88 55 106 109 48	9.8 18.3 14.3 16.9 16.8 12.6 16.7 13.7 10.5 11.2 14.8 13.0 9.0 17.0 11.6 12.3 13.7 7.4 7.4  Avg 13.9 8.0 11.2 8.2 12.6 6.1 11.8 9.9 6.0	17 31 24 30 49 24 31 49t 16t 16t 28 29 13 45t 18 43 49t  13 13  Lg 38 14 34 14 29 18 21 21	0 1 0 1 0 1 1 1 2 1 1 1 0 0 0 1 1 2 0 0 0 1 1 0 0 0 0

Dec     Dec     Dec     Dec     S   From   W   S   6   119						. De	ANDE	E U	NDK	NC'		. D	V.C.	A BALE	. CO	NIT
Dec   1														AIVII	CU	NI.
Dec 21												nesse		VAL/II	D/C	Ma
Dec 29												@				
Totals		w				5	23	4.0	1	U		w				
Playoffs			1611			104	1165	11.2	13+	7		<b>@</b>				
Jan   4				10-0	13/13	104	1103	11.2	431	,		w		_	3	J
			Ruf	\\/	S	6	۵٥	15.0	//1	٥		<b>@</b>				
Totals		<b>⋒</b>										w.				
Date		w	NO													
March   Marc	TOTALS			1-1	212	13	200	13.3	41	U	1	@				
Date   Copp.   WIL   PIS	2020 Ariz	zona (	Cardinals	3		R	ECEIVING									
Sept 13					P/S			Ava	La	TD						
Sept 27	Sept 13	@					151	_	_		Nov 26		Car			
Sept 27		_	Was	W						1			Ind			
Oct				L							Dec 11	@	Mia			
Cot 11		@	Car	L					13		Dec 17		Hou			
Cot 19																
Date												@				
Nov 8		0										Ŭ				
Nov 15													- Cart	1-2	3/3	14
Nov 19											Totalo				0,0	
Nov 29		@														
Dec 13																
Dec 13		w														
Dec 20		<b>@</b>														
Dec 26		<u>w</u>														
Totals		@														
Date   Opp.   W/L   P/S   No   Yds   Avg   Lg   TD		w	LAR													
Date	TOLAIS			0-0	10/10	113	1407	12.2	00	U						
Date	2021 Ariz	zona (	Cardinals	;		R	ECEIVING									
Sept 12					P/S			Ava	lα	TD						
Sept 19		@							_							
Sept 16																
Oct 3         @         LAR         W         S         4         67         16.8         25         0           Oct 10         SF         W         S         6         87         14.5         30         1           Oct 124         Hou         W         S         7         53         7.6         15         1           Oct 28         GB         L         S         2         66         33.0         55         0           Nov 74         Car         L         IA         No         14         No         No         15         0           Dec 5         @         Chi         W         S         2         32         16.0         20t         1         0         0         1         0         0         1         0         0         1         0         0         0         0         0         1         0         0         0         0         0         1         IR         0         0         0         0         0         0         0         0         0         0         0         0         0         0         0         0         0         0         0		@														
Oct 10																
Oct 17         @ Cle         W         S         3         55         18.3         33         2           Oct 24         Hou         W         S         7         53         7.6         15         1           Oct 28         GB         L         S         2         66         33.0         55         0           Nov 71         @ SF         W         IA         No         No         14         No         No         14         No         No         14         No		0														
Oct 24         Hou         W         S         7         53         7.6         15         1           Oct 28         GB         L         S         2         66         33.0         55         0           Nov 14         Car         L         IA         Nov 21         @ Sea         W         IA           Dec 5         @         Chi         W         S         2         32         16.0         20t         1           Dec 13         LAR         L         S         5         54         10.8         15         0           Dec 19         @         Det         L         IR         IR <td></td> <td>@</td> <td></td>		@														
Oct 28		•														
Nov 7																
Nov 14		@				_	00	00.0	00	O						
Nov 21         @ Sea         W IA         IA           Dec 5         @ Chi         W S         2         32         16.0         20t         1           Dec 19         @ Det         L IR         S         5         54         10.8         15         0           Dec 25         Ind         L IR         IR         II		•														
Dec 1		<b>@</b>														
Dec 13		_				2	32	16.0	20t	1						
Dec 19		۳								0						
Dec 25		<b>@</b>				0	77	10.0	10	U						
Jan 2		•														
Jan 9		<b>⋒</b>														
Totals		w														
Date   Opp.   W/L   P/S   No   Yds   Avg   Lg   TD			Jea			42	572	13.6	55	8						
Date         Opp.         W/L         P/S         No         Yds         Avg         Lg         TD           Sept 11         KC         L         SUS	Totals				10/10	72	0.2	10.0	00	·						
Date         Opp.         W/L         P/S         No         Yds         Avg         Lg         TD           Sept 11         KC         L         SUS	2022 Ariz	zona (	Cardinals	6		R	ECEIVING									
Sept 11       KC       L       SUS         Sept 18       @       LV       W       SUS         Sept 25       LAR       L       SUS         Oct 2       @       Car       W       SUS         Oct 9       Phi       L       SUS         Oct 16       @       Sea       L       SUS         Oct 20       NO       W       S       10       103       10.3       18       0         Oct 30       @       Min       L       S       12       159       13.3       33       1         Nov 6       Sea       L       S       4       36       9.0       22t       1         Nov 13       @       LAR       W       S       10       98       9.8       25       0         Nov 27       LAC       L       S       4       87       21.8       33t       1         Dec 12       NE       L       S       7       79       11.3       23       0         Dec 18       @       Den       L       S       7       60       8.6       18       0         Jan 1       Q       Atl			Орр.		P/S			Avg	Lg	TD						
Sept 18       @       LV       W       SUS         Sept 25       LAR       L       SUS         Oct 2       @       Car       W       SUS         Oct 9       Phi       L       SUS         Oct 16       @       Sea       L       SUS         Oct 20       NO       W       S       10       103       10.3       18       0         Oct 30       @       Min       L       S       12       159       13.3       33       1         Nov 6       Sea       L       S       4       36       9.0       22t       1         Nov 13       @       LAR       W       S       10       98       9.8       25       0         Nov 21       SF       L       S       9       91       10.1       17       0         Nov 27       LAC       L       S       7       79       11.3       23       0         Dec 12       NE       L       S       7       60       8.6       18       0         Dec 25       TB       L       S       1       4       4.0       4       0								-	-							
Sept 25         LAR         L         SUS           Oct 2         @         Car         W         SUS           Oct 9         Phi         L         SUS           Oct 16         @         Sea         L         SUS           Oct 20         NO         W         S         10         103         10.3         18         0           Oct 30         @         Min         L         S         12         159         13.3         33         1           Nov 6         Sea         L         S         4         36         9.0         22t         1           Nov 13         @         LAR         W         S         10         98         9.8         25         0           Nov 21         SF         L         S         9         91         10.1         17         0           Nov 27         LAC         L         S         4         87         21.8         33t         1           Dec 12         NE         L         S         7         79         11.3         23         0           Dec 25         TB         L         S         7         60		@														
Oct 2         @ Car         W SUS           Oct 9         Phi         L SUS           Oct 16         @ Sea         L SUS           Oct 20         NO         W S 10         103         10.3         18         0           Oct 30         @ Min         L S 12         159         13.3         33         1           Nov 6         Sea         L S 4         36         9.0         22t         1           Nov 13         @ LAR         W S 10         98         9.8         25         0           Nov 21         SF         L S 9         91         10.1         17         0           Nov 27         LAC         L S 4         87         21.8         33t         1           Dec 12         NE         L S 7         79         11.3         23         0           Dec 18         @ Den         L S 7         60         8.6         18         0           Dec 25         TB         L S 7         60         8.6         18         0           Jan 1         @ Atl         L IA         IA         4.0         4         0																
Oct 9         Phi         L         SUS           Oct 16         @         Sea         L         SUS           Oct 20         NO         W         S         10         103         10.3         18         0           Oct 30         @         Min         L         S         12         159         13.3         33         1           Nov 6         Sea         L         S         4         36         9.0         22t         1           Nov 13         @         LAR         W         S         10         98         9.8         25         0           Nov 21         SF         L         S         9         91         10.1         17         0           Nov 27         LAC         L         S         4         87         21.8         33t         1           Dec 12         NE         L         S         7         79         11.3         23         0           Dec 18         @         Den         L         S         7         60         8.6         18         0           Dec 25         TB         L         S         1         4         4.0<		@														
Oct 16         @ Sea         L         SUS           Oct 20         NO         W         S         10         103         10.3         18         0           Oct 30         @ Min         L         S         12         159         13.3         33         1           Nov 6         Sea         L         S         4         36         9.0         22t         1           Nov 13         @ LAR         W         S         10         98         9.8         25         0           Nov 21         SF         L         S         9         91         10.1         17         0           Nov 27         LAC         L         S         4         87         21.8         33t         1           Dec 12         NE         L         S         7         79         11.3         23         0           Dec 18         @         Den         L         S         7         60         8.6         18         0           Dec 25         TB         L         S         1         4         4.0         4         0           Jan 1         @         Atl         L <t< td=""><td></td><td>-</td><td></td><td></td><td></td><td></td><td></td><td></td><td></td><td></td><td></td><td></td><td></td><td></td><td></td><td></td></t<>		-														
Oct 20         NO         W         S         10         103         10.3         18         0           Oct 30         @         Min         L         S         12         159         13.3         33         1           Nov 6         Sea         L         S         4         36         9.0         22t         1           Nov 13         @         LAR         W         S         10         98         9.8         25         0           Nov 21         SF         L         S         9         91         10.1         17         0           Nov 27         LAC         L         S         4         87         21.8         33t         1           Dec 12         NE         L         S         7         79         11.3         23         0           Dec 18         @         Den         L         S         7         60         8.6         18         0           Dec 25         TB         L         S         1         4         4.0         4         0           Jan 1         @         Atl         L         IA         IA         IA         IA		@														
Oct 30         @ Min         L         S         12         159         13.3         33         1           Nov 6         Sea         L         S         4         36         9.0         22t         1           Nov 13         @ LAR         W         S         10         98         9.8         25         0           Nov 21         SF         L         S         9         91         10.1         17         0           Nov 27         LAC         L         S         4         87         21.8         33t         1           Dec 12         NE         L         S         7         79         11.3         23         0           Dec 18         @         Den         L         S         7         60         8.6         18         0           Dec 25         TB         L         S         1         4         4.0         4         0           Jan 1         @         Atl         L         IA         IA         IA         IA		_				10	103	10.3	18	0						
Nov 6       Sea       L       S       4       36       9.0       22t       1         Nov 13       @       LAR       W       S       10       98       9.8       25       0         Nov 21       SF       L       S       9       91       10.1       17       0         Nov 27       LAC       L       S       4       87       21.8       33t       1         Dec 12       NE       L       S       7       79       11.3       23       0         Dec 18       @       Den       L       S       7       60       8.6       18       0         Dec 25       TB       L       S       1       4       4.0       4       0         Jan 1       @       Atl       L       IA		@														
Nov 13 @ LAR W S 10 98 9.8 25 0 Nov 21 SF L S 9 91 10.1 17 0 Nov 27 LAC L S 4 87 21.8 33t 1 Dec 12 NE L S 7 79 11.3 23 0 Dec 18 @ Den L S 7 60 8.6 18 0 Dec 25 TB L S 1 4 4.0 4 0 Jan 1 @ Atl L IA Jan 8 @ SF L IA		_														
Nov 21 SF L S 9 91 10.1 17 0 Nov 27 LAC L S 4 87 21.8 33t 1 Dec 12 NE L S 7 79 11.3 23 0 Dec 18 @ Den L S 7 60 8.6 18 0 Dec 25 TB L S 1 4 4.0 4 0 Jan 1 @ Atl L IA Jan 8 @ SF L IA		@														
Nov 27 LAC L S 4 87 21.8 33t 1 Dec 12 NE L S 7 79 11.3 23 0 Dec 18 @ Den L S 7 60 8.6 18 0 Dec 25 TB L S 1 4 4.0 4 0 Jan 1 @ Atl L IA Jan 8 @ SF L IA		٣			9											
Dec 12         NE         L         S         7         79         11.3         23         0           Dec 18         @         Den         L         S         7         60         8.6         18         0           Dec 25         TB         L         S         1         4         4.0         4         0           Jan 1         @         Atl         L         IA           Jan 8         @         SF         L         IA																
Dec 18       @ Den       L       S       7       60       8.6       18       0         Dec 25       TB       L       S       1       4       4.0       4       0         Jan 1       @       Atl       L       IA         Jan 8       @       SF       L       IA																
Dec 25 TB L S 1 4 4.0 4 0 Jan 1 @ Atl L IA Jan 8 @ SF L IA		<b>@</b>														
Jan 1 @ Atl L IA Jan 8 @ SF L IA		w														
Jan 8 @ SF L IA		<b>⋒</b>				1	4	4.0	4	U						
THE OWN OF THE THE OWN O		હ	JI			64	717	11.2	33t	3						
	· Juis			, 10	0/0	VŦ		2	oot	Ū						

2023 Ten	nesse	e Titans			RE	CEIVING			
Date		Opp.	W/L	P/S	No	Yds	Avg	Lg	TD
Sept 10	@	NO	L	S	7	65	9.3	16	0
Sept 17		LAC	W	S	4	40	10.0	14	0
Sept 24	@	Cle	L	S	3	48	16.0	26	0
Oct 1		Cin							
Oct 8	@	Ind							
Oct 15		Bal							
Oct 29		Atl							
Nov 2	@	Pit							
Nov 12	@	TB							
Nov 19	@	Jax							
Nov 26		Car							
Dec 3		Ind							
Dec 11	@	Mia							
Dec 17		Hou							
Dec 24		Sea							
Dec 31	@	Hou							
Jan 6/7		Jax							
Totals			1-2	3/3	14	153	10.9	26	0

			I	DeAl	NDRE H	10PKI	INS' N	IFL STA	TISTIC	CS				
REGU	LAR SEASON				REC	EIVING				RUSH	IING			
Year	Team	GP	GS	No	Yds	Avg	Lg	TD	Att	Yds	Avg	Lg	TD	
2013	Houston	16	16	52	802	15.4	66	2	0	0	-	Ō	0	
2014	Houston	16	16	76	1210	15.9	76t	6	0	0	-	0	0	
2015	Houston	16	16	111	1521	13.7	61t	11	0	0	-	0	0	
2016	Houston	16	16	78	954	12.2	51	4	0	0	-	0	0	
2017	Houston	15	15	96	1378	14.4	72t	13	0	0	-	0	0	
2018	Houston	16	16	115	1572	13.7	49t	11	1	-7	-7.0	-7	0	
2019	Houston	15	15	104	1165	11.2	43t	7	2	18	9.0	12	0	
2020	Arizona	16	16	115	1407	12.2	60	6	1	1	1.0	1	0	
2021	Arizona	10	10	42	572	13.6	55	8	0	0	-	0	0	
2022	Arizona	9	9	64	717	11.2	33t	3	0	0	-	0	0	
2023	Tennessee	3	3	14	153	10.9	26	0	0	0	-	0	0	
NFL T	otals	148	148	867	11,451	13.2	76t	71	4	12	3.0	12	0	
PLAY	OFFS				REC	EIVING				RUSH	IING			
Year	Team	GP	GS	No	Yds	Avg	Lg	TD	Att	Yds	Avg	Lg	TD	
2015	Houston	1	1	6	69	11.5	17	0	0	0	-	0	0	
2016	Houston	2	2	11	132	12.0	38	1	0	0	-	0	0	
2018	Houston	1	1	5	37	7.4	13	0	0	0	-	0	0	
2019	Houston	2	2	15	208	13.9	41	0	0	0	-	0	0	
NFL T	otals	6	6	37	446	12.1	41	1	0	0	-	0	0	

Receptions - 14 at San Francisco (9/13/20)
Receiving Yards - 238 vs. Tennessee (11/30/14)
Long Reception - 76t vs. Washington (9/7/14)
Truckdowns - 2 vs. Kanasa City (10/9/17)

Touchdowns - 3 vs. Kansas City (10/8/17)

Rushes - 1 (Four times, last vs. Philadelphia 12/20/20)

Rushing Yards - 12 vs. Denver (12/8/19) Longest Rush - 12 vs. Denver (12/8/19)

# **Additional Statistics**

Misc. Tackles - 2 (2016), 2 (2023)

Pass Attempts - 0 for 1 (2018); 1 for 2 for 6-yard touchdown and

one interception (2019)

Fumble Recoveries - 2 (2014); 1 (2022)

Two-Point Conversions - 1 reception (2015); 1 reception (2019)

# **Playoff Single-Game Highs**

Receptions - 9 at Kansas City (1/12/20) Receiving Yards - 118 at Kansas City (1/12/20) Long Reception - 41 vs. Buffalo (1/4/20) Touchdowns - 1 vs. Oakland (1/7/17)

### **Additional Playoff Statistics**

Misc. Tackles - 1 (2015); 1 (2016)

Two-Point Conversions - 1 reception (2019)



# 66 CHRIS HUBBARD

OFFENSIVE LINEMAN • 6'4" • 295 LBS • COLLEGE: ALABAMA-BIRMINGHAM ACQUIRED: FREE AGENT - 2023 • NFL EXPERIENCE (NFL/TITANS): 10/1 HOMETOWN: COLUMBUS, GA.

GAMES PLAYED/GAMES STARTED: 88/52 (PLAYOFFS: 6/0)

PRO: The Titans signed Chris Hubbard early in training camp in 2023 to bring veteran experience and competition to the offensive line group. The 6-foot-4-inch, 295-pounder was originally signed as a rookie free agent by the Pittsburgh Steelers in 2013 and has played the last five seasons with the Cleveland Browns. The Columbus, Ga., native has started games at right tackle, right guard and as an extra offensive lineman/tight end.

#### **CAREER HIGHLIGHTS:**

 In 2018, Hubbard started all 16 games at right tackle for the Cleveland Browns, playing every single offensive snap. Was a key part of the Browns offensive line unit to not allow a sack in five of the last seven games of the season. He protected Baker Mayfield who set an NFL rookie record with 27 touchdown passes.

#### **TITANS TIDBITS:**

- Advocate for mental health resources and awareness, particularly after receiving personal assistance. Prominently supports the National Alliance on Mental Illness (NAMI),representing the organization during My Cause, My Cleats in 2021.
- Founded the Overcoming Together Foundation, whose vision has been to inspire others to push beyond any limitation creating a path toward a promising and healthy future.
- His uncle, Brentson Buckner, is a former defensive lineman for the Steelers (1994-96), Cincinnati Bengals (1997), San Francisco 49ers (1998-2000) and Carolina Panthers (2001-05) and is the current defensive line coach for the Jacksonville Jaguars.

### **CAREER TRANSACTIONS:**

- The Columbus, Ga., native was originally signed by the Pittsburgh Steelers as a rookie free agent on April 27, 2013.
- Waived by the Steelers on Aug. 31, 2013 and signed to the team's practice squad a day later.
- Signed by the Steelers on Dec. 31, 2013.
- Signed by the Cleveland Browns as an unrestricted free agent on March 15, 2018
- Signed by the Titans as a free agent on July 28, 2023.

#### **SEASON RECAPS:**

#### 2023 (3/3 - Tennessee):

- At New Orleans (9/10), made his Titans debut as the starter at right tackle, which was his 50th career regular season start.
- Against L.A. Chargers (9/17), started at right tackle and was a part of an offensive front that blocked for a unit that amassed 341 total yards, including 141 yards on the ground.
- At Cleveland (9/24), started at right tackle.

**2022 (4/1 - Cleveland):** Played in four games with one start. Was inactive for 12 games and did not play in another contest.

**2021 (1/0 - Cleveland):** Played in the season opener. Was inactive for the next four games before being placed on injured reserve on Oct. 12.

**2020 (11/5 - Cleveland):** Appeared in 11 games with five starts, one at right tackle and four at right guard. Also saw snaps at left tackle during the year. Was inactive for one contest and missed two games on the reserve/COVID-19 list. Helped Browns run game finish third in NFL for rush yards (2,374) and fifth in yards per carry (4.80, third in AFC). Helped Browns record four games with at least 200 rushing yards, their most in a season

since 1978. Helped Nick Chubb (1,067) and Kareem Hunt (841) become the only pair of teammates to each record 840-plus rushing yards in 2020.

**2019 (14/13 - Cleveland):** Appeared in 14 games with 13 starts at right tackle. Opened holes for Nick Chubb, who finished second in the NFL with 1,494 rushing yards, the fourth most by a Brown in a season. Was inactive for two games.

- At Baltimore (9/29), started at right tackle and helped open holes for a rushing attack that gained 193 yards and four touchdowns. It was the most rushing touchdowns scored in a game by the Browns since 2010.
- Against Seattle (10/13), started at right tackle and was part of an offensive line that did not give a single sack. Helped the rushing attack gain 157 yards and three touchdowns.

**2018** (16/16 - Cleveland): Started all 16 games at right tackle for the first time in his career. Played every offensive snap and contributed on field goal protect. Key part of Browns unit that did not allow a sack in five of team's final seven games. Protected Baker Mayfield, who set an NFL rookie record with 27 touchdown passes.

- Against Pittsburgh (9/9), started at right tackle and helped the team to rush for 177 yards which ranked first in AFC and second in NFL during Week 1.
- At Cincinnati (11/25), started at right tackle and helped Browns go backto-back weeks with zero sacks allowed for first time since 2007. Powered David Njoku into end zone from the five-yard line after leaping toward the goal line.
- At Houston (12/2), started at right tackle. Member of offensive line that did not surrender a sack in three consecutive games for first time since 1988.

**2017 (16/10, 1/0 - Pittsburgh):** Played in 16 games with 10 starts. Was inactive for one contest. Part of an offensive line that tied for the NFL's third-fewest sacks allowed with 24. Helped Ben Roethlisberger throw for the NFL's fourth-most completions (36) and fifth-most passing yards (4,251). Also tied for the league's fifth-most passing touchdowns (28). Assisted Le'Veon Bell in registering an NFL-best 321 carries for the third-most yards (1,291).

**2016 (15/4, 3/0 - Pittsburgh):** Played in 15 games with four starts. Made his first career NFL start against N.Y. Jets (10/9/16) at right tackle. Started as an extra tight end/offensive lineman at Cleveland (11/20). Saw action as a reserve in all three postseason contests.

**2015** (7/0, 2/0 - Pittsburgh): Appeared in seven games during the regular season and both postseason contests. Was inactive for five contests and did not play in four other games.

**2014** (1/0 - Pittsburgh): Saw action in one game. Was inactive for 10 weeks of the season and the lone post season contest. Dressed but did not see action in five games.

• Made his NFL debut at Carolina (9/21/14).

2013 (0/0 - Pittsburgh): Spent the entire season on the Steelers' practice squad.

#### **COLLEGE:**

- Appeared in 40 games with 29 starts over four seasons at University of Alabama-Birmingham (2009-12). Started all 24 games in his final two seasons.
- As a senior (2012), started all 12 games at right tackle as the only senior

on the offensive line. Named second-team All-Conference USA.

- As a junior (2011), started all 12 games at right tackle.
- As a sophomore (2010), appeared in eight games with four starts for the Blazers. Helped the offense to its second-highest yardage total in school history (5,074 yards).
- As a freshman (2009), appeared in eight games as a true freshman.
   Started the season opener. Was tabbed to Conference USA All-Freshman team by league head coaches.
- Majored in communications management at Alabama-Birmingham.

#### PERSONAL:

- Married to Tamara and has a son, Creed Eason.
- Attended George Washington Carver (Columbus, Ga.) High School. His team went 27-3 during his junior and senior seasons and captured the 2007 Georgia High School Association Class AAA state title.
- Registered 77 pancake blocks and was a Colubmus Leger-Enquirer allcity selection and an Associated Press first-team all-state honoree.
- Competed in the annual offense/defense All-American game.
- Son of Angela Jones and Edward Hubbard.
- $\bullet$  Follow Hubbard on Twitter at @C\_Hubbard74 and Instagram at @chubb74
- Born Christopher E. Hubbard on April 23, 1991 in Columbus, Ga.

### **CHRIS HUBBARD'S NFL STATISTICS**

REGUL	AR SEASON			
Year	Team	GP	GS	
2013	Pittsburgh	PS		
2014	Pittsburgh	1	0	
2015	Pittsburgh	7	0	
2016	Pittsburgh	15	4	
2017	Pittsburgh	16	10	
2018	Cleveland	16	16	
2019	Cleveland	14	13	
2020	Cleveland	11	5	
2021	Cleveland	1	0	
2022	Tennessee	4	1	
2023	Tennessee	3	3	
NFL To	tals	88	52	

### **PLAYOFFS**

Year	Team	GP	GS	
2015	Pittsburgh	2	0	
2016	Pittsburgh	3	0	
2017	Pittsburgh	1	0	
NFL T	otals	6	0	

#### **Starts Breakdown:**

2016 - RT 3, OL 1; 2017 - RT 9, TE 1; 2018 - RT 16; 2019 - RT 13; 2020 - RT 1, RG 4; 2022 - OL 1; 2023 - RT 3



# 39 MATTHEW JACKSON

SAFETY • 6'1" • 209 LBS • COLLEGE: EASTERN KENTUCKY ACOUIRED: FREE AGENT - 2023

NFL EXPERIENCE (NFL/TITANS): ROOKIE • HOMETOWN: NASHVILLE, TENN.

GAMES PLAYED/GAMES STARTED: 3/0 (PLAYOFFS: 0/0)

PRO: The Titans signed Matthew Jackson as a rookie free agent after the 2023 NFL Draft. The 6-foot-1-inch, 209-pounder made the 53-man roster out of training camp and possesses a strong work ethic with a proven ability to contribute on special teams. The Nashville, Tenn., native played five seasons at Eastern Kentucky (2018-22) where he saw action in 50 games with 27 starts, recording 294 tackles, 27.5 tackles for loss, eight sacks, two interceptions, 14 passes defensed, three forced fumbles and five fumble recoveries.

#### **TITANS TIDBITS:**

- Growing up in Nashville, Tenn., Jackson was invited to the Titans' local pro day prior to the 2023 NFL Draft. Both him and fellow rookie Colton Dowell were in attendance and trained together during the pre-draft process.
- Although he played outside linebacker during his five-year college career, Jackson entered the NFL Draft as a safety.

#### **CAREER TRANSACTIONS:**

• The Nashville, Tenn., native was signed by the Titans as an undrafted free agent on May 12, 2023.

#### **SEASON RECAPS:**

2023 (3/0): Made his NFL debut at New Orleans (9/10/23).

- At New Orleans (9/10), saw action as a reserve on special teams in his first career NFL contest.
- Against L.A. Chargers (9/17), played as a reserve on special teams.
- At Cleveland (9/24), tallied his first career tackle in reserve duty at safety late in the fourth quarter.

#### **COLLEGE:**

- During five seasons at Eastern Kentucky, Jackson appeared in 50 games with 27 starts and recorded 294 tackles, 27.5 tackles for loss, eight sacks, two interceptions, 14 passes defensed, three forced fumbles and five fumble recoveries.
- As a graduate (2022), started in 10 games and led the team with 87 tackles. Also recorded 7.5 tackles for loss, two sacks, four passes defensed, a forced fumble and two fumble recoveries. Was named a third-team Stats Perform All-American, fourth-team Phil Steele/DraftScout All-American, Phil Steele first-team All-ASUN and an ASUN All-Conference selection.
- As a senior (2021), started all 11 games and tied for the team high with 102 tackles. Led team with 11 tackles for loss. Also recorded 3.5 sacks, eight passes defensed, two interceptions and two forced fumbles. Was named a Buck Buchanan Award finalist, Phil Steele ASUN Defensive Player of the Year, Phil Steele first-team All-ASUN and ASUN All-Conference selection.
- As a junior (2020), played in eight games and started at linebacker in six contests. Led the team with 79 tackles, including eight tackles for loss and 2.5 sacks. Also had two fumble recoveries and two passes defensed. Led the nation in the fall in fumbles recovered, ranked ninth in tackles per game (9.9) and was 15th in tackles for loss per game (1.0).
- As a sophomore (2019), appeared in 10 games. Totaled 15 tackles, including a stop for a loss. Regularly played on special teams.
- As a redshirt freshman (2018), played in all 11 games, primarily on special teams. Finished the season with 11 tackles and a fumble recovery.
   Selected as the Ohio Valley Conference Co-Specialist of the Week after recovering a kickoff against Tennessee-Martin (Oct. 13) at the Skyhawks' 23-yard line, setting up what proved to be the winning touchdown.

- As a freshman (2018), redshirted and saw no game action.
- Graduated with a degree in sports management from Eastern Kentucky in December of 2022.

- Attended Hillsboro (Tenn.) High School and was the leading tackler in 2016. Finished with 64 tackles and two interceptions. Returned an interception 100 yards for a score.
- Was a team captain.
- Also a member of the track team, winning the city championship in the long jump and competing in the state tournament.
- · Has two daughters, Summer and Winter.
- Son of Brian Jackson and Andrea Clark.
- Follow Jackson on Instagram at @mattajack12 and on Twitter at @mattajack12
- Born Matthew Alexander Jackson on Nov. 9, 1998 in Chicago, III.

									M	AT	T		W	J	A	Cł	(5	<b>50</b>	N'S (	GAN	1=	- <b>B</b>	<b>Y-</b> (	G A	N.	ΙE											
2023 Ter	nessee	Titans																	Dec 3	Ind																	
Date	Opp	W/L	P/S	Tot S	olo A	sst	Sk	· Yds	QBP	TFL	Int-	Yds -	TD I	PD F	FF	R - Y	ds S	SpT	Dec 11	@ Mia																	
Sept 10	@ NO	L	р	0	0	0	0.0	0.0	0	0	0	0	0	0	0	0	0	0	Dec 17	Hou																	
Sept 17	LAC	W	р	0	0	0	0.0	0.0	0	0	0	0	0	0	0	0	0	0	Dec 24	Sea																	
Sept 24	@ Cle	L	р	1	0	1	0.0	0.0	0	0	0	0	0	0	0	0	0	0	Dec 31	@Hou																	
Oct 1	Cin																		Jan 6/7	Jax																	
Oct 8	@ Ind																		Totals		1-2	3/0	1	0	1	0.0	0.0	0	0	0	0	0	0	0	0	0	0
Oct 15	Bal																																				
Oct 29	Atl																																				
Nov 2	@ Pit																																				
Nov 12	@ TB																																				
Nov 19	@ Jax																																				
Nov 26	Car																																				
																			I																		

				M	ATTH	IEW	JAC	KSO	N'S	NFL	ST	ATIS	TIC	S					
REGU	LAR SEASON			TAC	KLES						INT	ERCE	PTIO	NS		FUN	1BLE	S	
Year	Team	GP	GS	Tot	Solo	Asst	Sk	Yds	QBP	TFL	No	Yds	Lg	TD	PD	FF	FR	Yds	SpT
2023	Tennessee	3	0	1	0	1	0.0	0.0	0	0	0	0	0	0	0	0	0	0	0
NFL T	otals	3	0	1	0	1	0.0	0.0	0	0	0	0	0	0	0	0	0	0	0
	-Game Highs s - 1 at Clevel	and (	9/24/2	23)															



# 94 JALEEL JOHNSON

**DEFENSIVE TACKLE • 6'3" • 316 LBS • COLLEGE: IOWA** 

ACQUIRED: FREE AGENT - 2023 • NFL EXPERIENCE (NFL/TITANS): 7/1

HOMETOWN: BROOKLYN, N.Y.

GAMES PLAYED/GAMES STARTED: 75/21 (PLAYOFFS: 4/0)

PRO: The Titans signed Jaleel Johnson as a free agent during the 2023 offseason. The University of Iowa product was originally a fourth-round selection (109th overall) of the Minnesota Vikings in the 2017 NFL Draft. The 6-foot-3, 316-pounder has played in 74 games with 21 starts for three different franchises over his six-year career.

#### **CAREER TRANSACTIONS:**

- The Brooklyn, N.Y. native was originally selected by the Minnesota Vikings in the fourth round (109th overall) of the 2017 NFL Draft.
- Signed by the Houston Texans as an unrestricted free agent on April 8, 2021.
- Released by the Texans on Aug. 31, 2021.
- Signed to the New Orleans Saints practice squad on Sept. 6, 2021.
- Signed by the Texans from the Saints practice squad on Sept. 15, 2021.
- Signed by the New Orleans Saints as an unrestricted free agent on April 4, 2022.
- Released by the Saints on Aug. 11, 2022.
- Signed by the Saints on Aug. 15, 2022.
- Waived by the Saints on Aug. 23, 2022.
- Signed by the Atlanta Falcons to the practice squad on Oct. 5, 2022.
- Signed by the Houston Texans from the Falcons practice squad on Oct. 26, 2022.
- Waived by the Texans on Nov. 19, 2022.
- Claimed off waivers by the Falcons on Nov. 21, 2022.
- Signed by the Titans as a free agent on May 30, 2023.
- Waived by the Titans on Aug. 29, 2023.
- Signed by the Titans to the practice squad on Sept. 20, 2023.
- Activated from the practice squad to the active roster standard elevation on Sept. 23, 2023.

# **SEASON RECAPS:**

#### 2023 (1/0 - Tennessee):

• At Cleveland (9/24), played as a reserve on the defensive front and tallied two tackles in his Titans debut. Teamed with Denico Autry to stuff Jerome Ford for a two-yard loss on a rush off left tackle late in the third quarter.

**2022** (6/0 - Atlanta, 3/1 - Houston): Signed by the Atlanta Falcons to the practice squad on Oct. 5. Signed by the Texans off the Falcons practice squad and appeared in three games recording four tackles and one sack before being waived. Claimed off waivers by the Falcons on Nov. 21 and appeared in the last six games of the season, notching seven tackles and one quarterback hit.

- Against Tennessee (10/30), appeared in his first game of the season for the Texans and recorded one sack and three tackles.
- At Washington (11/27), made his Falcons debut and notched two tackles.
- At New Orleans (12/18), recorded three solo tackles.
- Against Tampa Bay (1/8), had a season-high five tackles.

**2021 (12/0 - Houston):** Appeared in 12 games as a Texan, recording 23 tackles and one fumble recovery.

- At Cleveland (9/19), appeared in his first game for Houston.
- Against New England (10/10), tallied three solo tackles and first career fumble recovery.
- At Tennessee (11/21), recorded three tackles and his first quarterback hit of the season.
- Against N.Y. Jets (11/28), notched season-high four tackles.

2020 (16/16 - Minnesota): Started all 16 games for the first time and

notched a career-high 44 tackles, adding 1.5 sacks.

- At Indianapolis (9/20), recorded six tackles, including one tackle for loss.
- Against Atlanta (10/18), tallied three tackles and a split sack.
- Against Dallas (12/8), logged season-high seven tackles and first full sack of the year.

**2019** (16/3, 2/0 - Minnesota): Played in all 16 games with three starts and recorded 44 tackles, five tackles for loss and set a single season career high in sacks with 3.5. Appeared in both playoff games and recorded two tackles including one tackle for a loss.

- Against Denver (11/17), made his second start of the season and contributed a season-best six total tackles while also adding one sack.
- Against Detroit (12/8), post one sack in the second quarter. Also added three tackles.
- At L.A. Chargers (12/15), sacked Philip Rivers for a nine-yard loss which marked consecutive games with a sack for the first time in his career.

**2018 (16/1 - Minnesota):** Saw action in all 16 games with one start and logged 13 tackles, half a sack and a forced fumble.

- At N.Y. Jets (10/21), started the game and recorded a season-high four tackles and half a sack
- At Chicago (11/18), forced his first career fumble on Tarik Cohen in the fourth quarter.

**2017** (5/0, 2/0 - Minnesota): Played in five regular season games and two postseason games. Recorded one assisted sack in the regular season and two in the postseason.

- At Chicago (10/9), made NFL debut.
- Against Green Bay (10/15), contributed one assisted tackle.
- $\bullet$  At Philadelphia (1/21), posted two tackles in the NFC Championship Game.

#### **COLLEGE:**

- Appeared in 47 games with 27 starts at lowa and recorded 112 tackles, 18.5 tackles for loss, and 11 sacks.
- As a senior (2016), started all 13 games to finish his career with 27 consecutive starts. Tallied 55 tackles, with 10 tackles for loss and eight sacks. Also had one safety, two pass break-ups and five quarterback pressures. Was named first team All-Big Ten by league coaches, the Associated Press and Athlon Sports. Was awarded the team hustle award.
- As a junior (2015), started all 14 games and recorded 45 tackles, including 5.5 tackles for loss and four sacks. Was named honorable mention All-Big Ten by the league coaches and media.
- As a sophomore (2014), saw action in all 13 games and notched 11 total tackles with 2.5 tackles for loss and one sack.
- As a redshirt freshman (2013), appeared in seven games and recorded one assisted tackle.
- As a freshman (2012), redshirted.
- Graduated with a bachelor's degree in sociology from lowa.

- Attended Montini Catholic (Lombard, III.) High School for his senior year after spending his first three years at St. Joseph's (Westchester, III.).
- Earned prep All-American honors and first-team All-State recognition his senior year.
- Was a team captain and played both offensive and defensive line as his team went 12-2 en route to winning the state championship.
- Also wrestled at St. Joseph's, earning two varisty letter.

- Parents are Tina and Ralph Johnson.
  Follow Jaleel on Twitter at @leellxvii and Instagram at @leel.lxvii
  Born Jaleel Johnson on July 12, 1994 in Brookklyn, N.Y.

JALEEL JOHNSON'S GAME-BY-GAME																																						
2017 Minnesota Vikings Date Opp W/L P/S Tot Solo Asst Sk - Yds QBP TFL Int - Yds - TD PD FF FR - Yds SpT Date													innesota	a Viki	nas																							
Date	Орр	W/L	P/S	Tot S	Solo A	sst	Sk	- Yds	QBP	TFL	Int-	Yds -	TD I	PD	FF I	FR-	/ds {	SpT	Date	Орр		•		Tot So	olo Ass	st	Sk	- Yds	QBP	TFL	Int-	Yds -	TD F	D F	F FR	- Yds	SpT	
Sept 11	NO	W	DNP																Sept 8	Atl	٧	V	р	1	1	0	0.0	0.0	2	0	0	0	0	0	0 0	0	0 (	_
Sept 17	@ Pit	L	DNP																Sept 1	@ GE	3 L	L	p	1	1	0	0.0	0.0	0	0	0	0	0	0	0 0	0	0 (	
Sept 24	TB		DNP																Sept 22	Oak	٧	V	р	0	0	0	0.0	0.0	1	0	0	0	0	0	0 0	0	0 (	
Oct 1	Det	L	DNP																Sept 29	@ Ch	ni L	L	р	1	1	0	0.0	0.0	0	1	0	0	0	0	0 0	0	0 (	
Oct 9	@ Chi	W	p	0	0	0	0.0	0.0	0	0	0	0	0	0	0	0	0	0	Oct 6	@ N\	/G V	V	р	0	0	0	0.0	0.0	1	0	0	0	0	0	0 0	0	0 (	
Oct 15	GB	W	p	1	0	1	0.0	0.0	0	0	0	0	0	0	0	0	0	0	Oct 13	Phi	V	V	р	2	0	2	0.0	0.0	1	0	0	0	0	0	0 0	0	0 (	
Oct 22	Bal	W	DNP																Oct 20	@ De	et V	V	p	1	1	0	0.0	0.0	0	0	0	0	0	0	0 0	0	0 (	
Oct 29	@ Cle	W	DNP																Oct 24	Was	V	V	p	0	0	0	0.0	0.0	0	0	0	0	0	0	0 0	0	0 (	
Nov 12	@ Was		р	0	0	0	0.0	0.0	0	0	0	0	0	0	0	0	0	0	Nov 3	@ K0		_	p	3	0	3	0.5	3.5	1	0	0	0	0	0	0 0	0	0 (	
Nov 19	LAR	W	p	0	0	0	0.0	0.0	0	0	0	0	0	0	0	0	0	0	Nov 10	@ Da	al V	V	S	2	2	0	0.0	0.0	0	0	0	0	0	0	0 0	0	0 (	
Nov 23	@ Det	W	DNP																Nov 17	Den	٧	V	S	6	3	3	1.0	3.0	1	2	0	0	0	0	0 0	0	0 (	
Dec 3	@ Atl		DNP																Dec 2	@ Se	a L	L	p	2	1	1	0.0	0.0	0	0	0	0	0	0	0 0	0	0 (	
Dec 10	@ Car	L	DNP																Dec 8	Det	٧		p	3	2	1	1.0	4.0	3	1	0	0	0	0	0 0	0	0 (	
Dec 17																			Dec 15	@ LA	C V	V	p	2	2	0	1.0	9.0	2	1	0	0	0	0	0 0	0	0 (	
Dec 23			DNP																Dec 23	GB	L	L	р	1	1	0	0.0	0.0	0	0	0	0	0	0	0 0	0	0 (	
Dec 31	Chi		р	0	0	0	0.0	0.0	0	0	0	0	0	0	0	0	0	0_	Dec 29	Chi	L	L	S	4	0	4	0.0	0.0	1	0	0	0	0	0	0 0	0	0	_
Totals		13-3	5/0	1	0	1	0.0	0.0	0	0	0	0	0	0	0	0	0	0	Totals		10	)-6 1	16/3	29	15 1	4	3.5	19.5	13	5	0	0	0	0	0 0	0	0 (	
Playoffs																			Playof	S																		
Jan 14			р						-	0	0	•	0	0	•	•		-	Jan 5	@ N(		V	p	1	1	0	0.0	0.0	0	0	1	0	0	0	0 0	0	0 (	
Jan 21	@ Phi		р								_		_	-	-	_	_	_	Jan 11	@ SF	. [	L	р	1	0	1	0.0	0.0	0	0	0	0	0	0	0 0	0	0 (	_
Totals		1-1	2/0	2	1	1	0.0	0.0	0	0	0	0	0	0	0	0	0	0	Totals		1-	-1	2/0	2	1	1	0.0	0.0	0	0	1	0	0	0	0 0	0	0	
2019 Mir	Cin W DNP @ GB W DNP Chi W p 0 0 0 0.0 0.0 0 0 0 0 0 0 0 0 0 0 0 0															!	- V!!.!.																					
Date	Opp			Tot S	ala A	eet	Sk	- Yds	QBP	TFL	Int-	Vde.	ו חד.	חפ	FF I	FD - 1	/ds :	SnT	2020 N Date	innesota Opp				Tot C	olo Ass	.4	CI.	- Yds	QBP	TFL	ln4	Yds -	TD I	ם כ	C CD	Vda	SpT	
Sept 9	SF	W	n	0	0	()	0.0	0.0	0	0	Λ	0	0	0	١١	Λ-	nus v	0	Sept 13	- 1.1.	VV.		S	4	3		0.0	0.0	()	11.	IIIL-	1 <b>us -</b>	יו עוי	ר ר	r <b>rr</b>	- rus		-
Sept 16	@ GB	T	D D	1	1	0	0.0	0.0	0	0	0	0	0	٥	0	0	0	0	Sept 10		1 1	-	S	6	•		0.0	0.0	0	1	0	0	0	0	0 U	0		
Sept 10	Buf	i	n P	0	0	0	0.0	0.0	0	0	٥	0	٥	n	0	n	0	0	Sept 2		, L		S	4			0.0	0.0	0	1	0	0	٥	0	O O	(		
Sept 27	@ LAR	ī	D D	0	0	0	0.0	0.0	0	0	0	0	n	n	n	n	n	0	Oct 4	@ Ho	u V	_	S	2	4	_	0.0	0.0	1	0	0	0	٥	0	0 U	0	, ,	
Oct 7	@ Phi	W	n n	0	0	0	0.0	0.0	1	0	٥	0	٥	٥	n	٥	0	0	Oct 11	@ Se			S	2	1		0.0	0.0	0	0	0	0	0	0	0 0	(	, ,	
Oct 14	Ari	W	p D	1	0	1	0.0	0.0	0	0	0	٥	٥	٥	n	٥	0	0	Oct 18	Atl	a L	_	S	3			0.0	1.5	1	0	0	0	0	0	0 0	(	, ,	
Oct 14	@ NYJ		S	4	2	2	0.5	0.5	2	0	n	0	٥	n	0	n	0	0	Nov 1	@ GE	3 V	-	S	J	•	•	0.0	0.0	0	0	0	0	0	0	o o	(	, ,	
Oct 28	NO NO	1	n	1	0	1	0.0	0.0	0	0	0	0	n	n	0	n	0	0	Nov 8	@ Gr		-	S S	4			0.0	0.0	0	4	0	0	U N	0	υ U n n	(	, ,	
Nov 4	Det	W	p n	0	0	0	0.0	0.0	1	0	0	0	0	0	0	0	0	0		@ Ch			S S	0		-	0.0		0	0	0	0	U N	0	u U n n	(	, ,	
Nov 18	@ Chi	J	p n	1	1	0	0.0	0.0	1	٥	U	n	U	0	1	0	U	0	Nov 16	@ Cr Dal	II V		S S	7				0.0	4	4	U A	0	U	U N	υ U n n	(		
Nov 25	GB	W	p n	1	1	0	0.0	0.0	0	0	٥	0	0	n	١	n	0	0	Nov 22		L		S S	1	-		1.0	7.0	0	1	0	0	U	0	u U	(	, ,	
Dec 2	@ NE	V V	p n	2	0	2	0.0	0.0	0	0	٥	0	0	٥	٥	٥	0	0	Nov 29	Car			S S	1	-		0.0	0.0	•	0	0	0	U	0	υ U	(	, ,	
Dec 2 Dec 10	@ Sea	L	p n	1	0	1	0.0	0.0	0	0	0	0	0	0	0	0	0	0	Dec 6	Jax		-	S	2	•	-	0.0	0.0	0	U	U	U	U	U	υ 0 0	(	, ,	
Dec 10	₩ Sea Mia	W	p n	0	0	0	0.0	0.0	0	0	0	0	0	0	0	0	0	0	Dec 13	@ TE	) L		-	1	0		0.0	0.0	0	U	U	U	U	U	0 0		, ,	
		W	۲		1	-			1	1	0	•	٠	0	•	•	•	0	Dec 20	Chi	, L		S	4			0.0	0.0	0	0	U	0	0		0 0	0		
Dec 23	@ Det	VV	p	1		0	0.0	0.0			0	0	0	•	0	0	0		Dec 25	@ N(			S	3	-		0.0	0.0	0	0	0	0	0		0 0	0		
Dec 30	Chi	L 074	p 16/1	0	0	0	0.0	0.0	0	0	0	_	0	0	0	0	0	0_	Jan 3	@ De			S	0			0.0	0.0	1	0	0	0	0		0 0	0		_
Totals		8-7-1	16/1	13	6	7	0.5	0.5	6	1	U	0	U	0	1	0	0	0	Totals		7-	-9 1	16/16	44	22 2	2	1.5	8.5	4	3	0	0	0	0	0 0	0	0	

2021 Nev	w Orlean	s Sair	its																2022 Atl	anta Falc	ons						
Date	aaO			Tot S	olo /	Asst	Sk	- Yds	QBP	TFL	Int-	Yds	-TD	PD	FF	FR-	Yds	SpT	Date	Орр		P/S	Tot S	olo A	Asst	Sk	- Y
Sept 12	GB	W																	Nov 27	@ Was		р	2	1	1	0.0	
Totals		1-0	0/0																Dec 4	Pit	L	p	0	0	0	0.0	
2021 ⊔ог	uston Te	vanc																	Dec 18 Dec 24	@ NO @ Bal	L	р	3	3	0	0.0	
Zozi no Date	Opp	W/L	P/S	Tot S	ala i	Acct	٩٧	- Yds	ORD	TEI	Int -	Yds	.TD	חם		ED.	Vde	CnT	Jan 1	⊕ bai Ari	W	p p	0	0	0	0.0	
Sept 19	@ Cle	L	D D	0	0	0	0.0	0.0	0	0	0	0	0	0	0	0	0	0 0	Jan 8	TB	W	p	5	3	2	0.0	
	Car	Ĺ	р	1	0	1	0.0	0.0	1	0	0	0	0	0	0	0	0	0	Totals	ID	2-4	6/0	10	7	3	0.0	
Oct 3	@ Buf	Ĺ	D	3	1	2	0.0	0.0	0	0	0	0	0	0	0	0	0	0	101415		2-4	0/0	10	1	J	0.0	
Oct 10	NE	Ĺ	D	3	3	0	0.0	0.0	0	0	0	0	0	0	0	1	0	0	2023 Tei	noccoo '	Titana						
Oct 17	@ Ind	Ĺ	D	0	0	0	0.0	0.0	0	0	0	0	0	0	0	0	0	0	Date	Opp		-	Tot S	ala /	1004	CI,	,
Oct 24	@ Ari	Ĺ	ΙÄ	U	U	U	0.0	0.0	U	U	U	U	U	U	U	U	U	U	Sept 10	@ NO		PS	1013	OIO	1551	OK	-
Oct 31	LAR	Ĺ	IA																Sept 10	LAC		PS					
Nov 7	@ Mia	Ĺ	D	2	1	1	0.0	0.0	3	1	0	٥	0	0	0	0	0	0	Sept 17	@ Cle	L	D	2	1	1	0.0	
Nov 21	@ Ten	W	р	3	0	3	0.0	0.0	2	0	0	0	0	0	0	0	0	0	Oct 1	Cin	L	Р	2	'	'	0.0	
Nov 28	NYJ	Ľ	D	4	2	2	0.0	0.0	0	0	0	0	0	0	0	0	0	0	Oct 8	@ Ind							
Dec 5	Ind	Ĺ	D	2	2	0	0.0	0.0	0	0	0	0	0	0	0	0	0	0	Oct 15	Bal							
Dec 12	Sea	Ĺ	D	2	0	2	0.0	0.0	0	0	0	0	0	0	0	0	0	0	Oct 29	Atl							
Dec 19	@ Jax	W	D	1	1	0	0.0	0.0	2	1	0	0	0	0	0	0	0	0	Nov 2	@ Pit							
Dec 26	LAC	W	R/C			•	0.0	0.0	-		•	•	٠	٠	٠	•	•	·	Nov 12	@ TB							
Jan 2	@ SF	ï.	D	2	1	1	0.0	0.0	1	0	0	0	0	0	0	0	0	0	Nov 12	@ Jax							
Jan 9	Ten	Ĺ	ΙÄ	-			0.0	0.0			•	•	٠	٠	٠	•	•	·	Nov 26	Car							
Totals	1011	3-13		23	11	12	0.0	0.0	9	2	0	0	0	0	0	1	0	0	Dec 3	Ind							
							•••	***		_	-	•	-	•	•	-	•		Dec 11	@ Mia							
2022 Atla	anta Falo	ons																	Dec 17	Hou							
Date	Opp	W/L	P/S	Tot S	olo /	Asst	Sk	- Yds	QBP	TFL	Int-	Yds	-TD	PD	FF	FR-	Yds	SpT	Dec 24	Sea							
Oct 9	@ TB	Ĺ	PS															-	Dec 31	@Hou							
Oct 16	SF	W	PS																Jan 6/7	Jax							
Oct 23	@ Cin	L	PS																Totals	oun	1-2	1/0	2	1	1	0.0	
Totals		1-2	0/0																101410			.,•	-	·	·	0.0	
ากาา และ	uston Te																										
			P/S	Tot S	ala i	A 4	OI.	- Yds	ODD	TEI	lm4	Yds	TD	DD.		гр	۰۵۰	ст									
Date Oct 30	Opp Ten	W/L				<b>ASST</b> ()	1.0	- Yas 0.0			0						ras O	<b>SP1</b>									
	ren Phi	L	p S	3 1	3	1	0.0	0.0	1	0	0	0	0	0	0	0	0	0									
	<b>7111</b>	L	0	I	U	I					-	-		0			-	-									
Nov 3 Nov 13	@ NYG		D	1	1	0	0.0	0.0	0	0	0	0	0	0	0	0	0	0									

Date	Opp	W/L	P/S	Tot S	olo A	sst	Sk	- Yds	QBP	TFL	Int-	Yds ·	-TD	PD	FF	FR-	Yds	SpT
Nov 27	@ Was	L	р	2	1	1	0.0	0.0	0	0	0	0	0	0	0	0	0	0
Dec 4	Pit	L	p	0	0	0	0.0	0.0	1	0	0	0	0	0	0	0	0	0
Dec 18	@ NO	L	p	3	3	0	0.0	0.0	0	0	0	0	0	0	0	0	0	0
Dec 24	@ Bal	L	р	0	0	0	0.0	0.0	0	0	0	0	0	0	0	0	0	0
Jan 1	Ari	W	р	0	0	0	0.0	0.0	0	0	0	0	0	0	0	0	0	1
Jan 8	TB	W	p	5	3	2	0.0	0.0	0	0	0	0	0	0	0	0	0	0
Totals		2-4	6/0	10	7	3	0.0	0.0	1	0	0	0	0	0	0	0	0	0
2023 Ter	nessee 1	Titans	6															
Date	Opp	W/L	P/S	Tot S	olo A	sst	Sk	- Yds	QBP	TFL	Int-	Yds ·	-TD	PD	FF	FR-	Yds	SpT
Sept 10	@ NO	L	PS															
Sept 17	LAC	W	PS															
Sept 24	@ Cle	L	p	2	1	1	0.0	0.0	0	0	0	0	0	0	0	0	0	0
Oct 1	Cin																	
Oct 8	@ Ind																	
Oct 15	Bal																	
Oct 29	Atl																	
Nov 2	@ Pit																	
Nov 12	@ TB																	
Nov 19	@ Jax																	
Nov 26	Car																	
Dec 3	Ind																	
Dec 11	@ Mia																	
Dec 17	Hou																	
Dec 24	Sea																	
Dec 31	@Hou																	
Jan 6/7	Jax																	
Totals		1-2	1/0	2	1	1	0.0	0.0	0	0	0	0	0	0	0	0	0	0

				J	ALE	EL J(	OHN	102	1'S N	IFL S	STAT	[IST	ICS						
REGU	LAR SEASON			TAC	KLES						INT	ERCE	PTIOI	NS		FUN	/IBLE	S	
Year	Team	GP	GS	Tot	Solo	Asst	Sk	Yds	QBP	TFL	No	Yds	Lg	TD	PD	FF	FR	Yds	SpT
2017	Minnesota	5	0	1	0	1	0.0	0.0	0	0	0	0	0	0	0	0	0	0	0
2018	Minnesota	16	1	13	6	7	0.5	0.5	6	1	0	0	0	0	0	1	0	0	0
2019	Minnesota	16	3	29	15	14	3.5	19.5	2	5	0	0	0	0	0	0	0	0	0
2020	Minnesota	16	16	44	22	22	1.5	8.5	3	3	0	0	0	0	0	0	0	0	0
2021	Houston	12	0	23	11	12	0.0	0.0	2	2	0	0	0	0	0	0	1	0	0
2022	ATL/HOU	9	1	15	11	4	1.0	0.0	2	0	0	0	0	0	0	0	1	0	0
2023	Tennessee	1	0	2	1	1	0.0	0.0	0	0	0	0	0	0	0	0	0	0	0
NFL T	otals	75	21	127	66	61	6.5	28.5	15	11	0	0	0	0	0	1	2	0	0
PLAYO	PLAYOFFS				KLES						INT	ERCE	PTIOI	NS		FUN	/IBLE	S	
Year	Team	GP	GS	Tot	Solo	Asst	Sk	Yds	QBP	TFL	No	Yds	Lg	TD	PD	FF	FR	Yds	SpT
2017	Minnesota	2	0	2	1	1	0.0	0.0	0	0	0	0	0	0	0	0	0	0	0
2019	Minnesota	2	0	2	1	1	0.0	0.0	0	0	0	0	0	0	0	0	0	0	0
NFL T	otals	4	0	4	2	2	0.0	0.0	0	0	0	0	0	0	0	0	0	0	0

Tackles - 7 vs. Dallas (11/22/20)

Sacks - 1 (Five times, last vs. Tennessee 10/30/22)

Forced Fumbles - 1 at Chicago (11/18/18)

Fumble Recoveries - 1 (Two times, last vs. Philadelphia (11/3/22)

# **Playoff Single-Game Highs**

Tackles - 2 at Philadelphia (1/21/18)

Tackles For Loss - 1 at New Orleans (1/5/20)



# 90 NAQUAN JONES

DEFENSIVE TACKLE • 6'3" • 313 LBS • COLLEGE: MICHIGAN STATE ACQUIRED: FREE AGENT - 2021 • NFL EXPERIENCE (NFL/TITANS): 3/3

**HOMETOWN: EVANSTON, ILL.** 

**GAMES PLAYED/GAMES STARTED: 27/6 (PLAYOFFS: 1/1)** 

PRO: The Titans signed Naquan Jones as a rookie free agent following the 2021 NFL Draft. The 6-foot-3-inch, 313-pounder has appeared in 24 games with six starts during his first two seasons. He has collected 45 tackles, including 3.5 sacks, six stops for loss, seven quarterback pressures and two passes defensed. The Evanston, Ill., native appeared in 46 games over four seasons at Michigan State (2017-20) and posted 78 tackles, 12.5 tackles for loss and three sacks during his collegiate career.

#### **TITANS TIDBITS:**

• In June 2019, Jones' mother, Germaine Thomas, died unexpectedly at the age of 37 after a lengthy battle with depression and alcoholism. At the time, Jones was a rising junior at Michigan State and just 21 years old himself. Jones wears a special necklace to honor his family with a picture of his grandmother and younger sisters on one side of a pendant and an image of his late mother on the other side.

#### **CAREER TRANSACTIONS:**

- The Evanston, Ill., native was signed by the Titans as an undrafted free agent on May 14, 2021.
- Waived by the Titans on Aug. 31 and signed to the team's practice squad a day later.
- Signed by the Titans to their active roster from the practice squad on Sept. 22, 2021.

#### **SEASON RECAPS:**

#### 2023 (3/0):

- At New Orleans (9/10), played as a reserve on the defensive front and notched a tackle.
- Against L.A. Chargers (9/17), saw action as a reserve at defensive end and collected a tackle and a quarterback pressure.
- At Cleveland (9/24), played as a reserve on the defensive front and tallied a tackle and two quarterback pressures.

**2022 (11/1):** Played in 11 games with one start on the defensive front and registered 16 tackles, a sack, three quarterback pressures, and two stops for loss. Was inactive for six contests.

- At Buffalo (9/19), played as a reserve on the defensive front and collected four tackles.
- Against Las Vegas (9/25), saw action as a reserve at nose tackle and notched a tackle.
- At Washington (10/9), saw limited action as a reserve on the defensive line and recorded a tackle.
- At Kansas City (11/6), played as a reserve on the defensive front and produced two tackles.
- Against Denver (11/13), saw action as a reserve on the defensive front and posted three tackles, including a sack, a quarterback pressure and two tackles for loss. Dropped Russell Wilson for a one-yard sack midway through the third quarter. Teamed with David Long Jr. to stuff Chase Edmonds for a one-yard loss on a rush off left guard in the third stanza.
- Against Jacksonville (12/11), returned to the lineup as a reserve at nose tackle and posted three tackles. Teamed with Bud Dupree to stonewall Travis Etienne Jr. for a one-yard loss of a rush off left tackle in the third stanza.
- At L.A. Chargers (12/18), started at nose tackle and recorded two tackles with two quarterback pressures.

2021 (13/5, 1/1): Played in 13 games with five starts during his rookie campaign and collected 29 tackles, including 2.5 sacks, four stops for loss,

four quarterback pressures and two passes defensed. Spent the first two weeks of the season on the Titans' practice squad before being signed to the team's active roster on Sept. 22. Was inactive for two games. Started the postseason contest and registered two tackles, including a half sack and two quarterback pressures. Tied for the team lead in sacks once in 2021 (at PIT). Tied for the team lead in passes defensed once in 2021 (vs. SF). Made his NFL debut at N.Y. Jets (10/3/21). Made his first career start and registered his first career sack against New Orleans (11/14/21).

- At N.Y. Jets (10/3), saw action in his first NFL contest as a reserve on the defensive front.
- Against Buffalo (10/18), saw action as a reserve on the defensive front and registered three tackles. Teamed with Harold Landry III to stuff Josh Allen for no gain on a rush up the middle in the third quarter.
- At L.A. Rams (11/7), played as a reserve on the defensive line and tallied two tackles. Stuffed Darrell Henderson Jr. for no gain on a rush up the middle in the third quarter.
- Against New Orleans (11/14), made his first career NFL start at defensive tackle and collected his first career sack to go along with a quarterback pressure. Dropped Trevor Siemian for a seven-yard loss in the first quarter for his first career NFL sack.
- Against Houston (11/21), saw action as a reserve on the defensive front and totaled three tackles, including a stop for loss. Stonewalled David Johnson for a one-yard loss on a rush up the middle in the third quarter.
- At New England (11/28), played as a reserve on the defensive front and recorded a half sack. Combined with Derick Roberson to sack Mac Jones for a 10-yard loss in the final stanza.
- At Pittsburgh (12/19), started at nose tackle and notched four tackles, including a sack, another stop for loss and a quarterback pressure.
   Dropped Ben Roethlisberger for a five-yard sack in the opening stanza.
   Stuffed Najee Harris for a three-yard loss on a rush up the middle in the fourth quarter.
- Against San Francisco (12/23), started at nose tackle and tallied five tackles with a pass defensed and a quarterback pressure. Deflected a pass intended for Deebo Samuel in the second stanza. Combined with Harold Landry III to stuff Jeff Wilson Jr. for no gain on a rush up the middle in the third quarter.
- Against Miami (1/2), started at nose tackle and notched two tackles with a pass defensed. Batted down a pass intended for Isaiah Ford in the third quarter
- Against Cincinnati (1/22), started at nose tackle in his postseason debut and registered two tackles, including a half sack and two quarterback pressures. Combined with Denico Autry to drop Joe Burrow for a threeyard sack on the Bengals' first play from scrimmage.

#### COLLEGE

- Appeared in 46 games with five starts on the defensive line over four seasons at Michigan State (2017-20) and totaled 78 tackles, 12.5 tackles for loss, three sacks, three passes defensed, one forced fumble and one fumble recovery over his career.
- As a senior (2020), saw action in all seven games and made four starts.
   Recorded 24 tackles, a career-high five stops for loss, one pass defensed and one fumble recovery.
- As a junior (2019), played in all 13 games and made one start. Tallied 15 tackles, one tackle for loss and and one sack.
- As a sophomore (2018), appeared in 13 games and notched a careerbest 26 tackles, 4.5 tackles for loss, two sacks, one pass defensed and one forced fumble.
- As a redshirt freshman (2017), saw action in all 13 games and posted 13 tackles, two tackles for loss and one pass defensed.

- As a freshman (2016), redshirted.
- Graduated from Michigan State with a degree in advertising management.

- Attended Evanston Township (III.) High School where he was named to USA Today's All-USA Illinois first team and selected to the Pioneer Press all-area second team in 2015.
- Rated as the No. 22 defensive tackle by Scout, No. 23 by 247Sports, No. 24 by Rivals and No. 31 by ESPN.
- Also lettered in basketball.
- Son of Emil Jones and the late Germaine Thomas and has two sisters, Skye and Lauryn.
- Follow Jones on Twitter at @thealmightynay and on Instagram at @almighty93\_\_ .
- Born Naquan Jones on Feb. 5, 1998 in Evanston, III.

										N	A	Ql	JA	N	J	0	N	ES	' GA	ME	-B	<b>Y-</b> (	A£	M	Ε												
2021 Ter							•					.,.							Nov 6	@ KC	L	р	2	1	1	0.0	0.0	0	0	0	0	0	0	0	0	0	0
Date	Opp		P/S	lot S	olo A	Asst	Sk	- Yds	QBP	IFL	Int-	Yds -	ו טו	ו טי	+ +	K - Y	ds 8	iρΙ	Nov 13		W	р	3	2	1	1.0	1.0	1	2	0	0	0	0	0	0	0	0
Sept 12			PS																Nov 17	@ GB	W																
	@ Sea	W																	Nov 27	Cin	L	IA															
Sept 26	Ind	W	IA																Dec 4	@ Phi	L	IA															
Oct 3	@ NYJ	L	p	0	0	0	0.0	0.0	0	0	0	0	0	0	0	0	0	0	Dec 11	Jax	L	р	3	0	3	0.0	0.0	0	0	0	0	0	0	0	0	0	0
Oct 10	@ Jax	W	p	0	0	0	0.0	0.0	0	0	0	0	0	0	0	0	0	0	Dec 18	_	C L	S	2	1	1	0.0	0.0	2	0	0	0	0	0	0	0	0	0
Oct 18	Buf	W	p	3	3	0	0.0	0.0	0	0	0	0	0	0	0	0	0	0	Dec 24		L	р	0	0	0	0.0	0.0	0	0	0	0	0	0	0	0	0	0
Oct 24	KC	W	р	3	0	3	0.0	0.0	0	0	0	0	0	0	0	0	0	0	Dec 29		L	р	0	0	0	0.0	0.0	0	0	0	0	0	0	0	0	0	0
Oct 31	@ Ind	W	p	3	3	0	0.0	0.0	0	0	0	0	0	0	0	0	0	0	Jan 7	@ Jax		IA															
Nov 7	@ LAR	W	p	2	1	1	0.0	0.0	0	0	0	0	0	0	0	0	0	0	Totals		7-1	0 11/1	16	6	10	1.0	1.0	3	2	0	0	0	0	0	0	0	0
Nov 14	NO	W	S	1	1	0	1.0	7.0	1	1	0	0	0	0	0	0	0	0	1																		
Nov 21	Hou	L	p	3	2	1	0.0	0.0	0	1	0	0	0	0	0	0	0	0	2023 T	ennessee	: Titar	ıs															
Nov 28	@ NE	L	p	1	0	1	0.5	5.0	1	0	0	0	0	0	0	0	0	0	Date	Орр	W/I	_ P/S	Tot S	Solo	Asst	Sk	- Yds	QBP	TFL	Int-	Yds -	TD	PD	FF I	R - Yo	ds S	pΤ
Dec 12	Jax	W	S	2	0	2	0.0	0.0	0	0	0	0	0	0	0	0	0	0	Sept 10	@ NO	L	р	1	0	1	0.0	0.0	0	0	0	0	0	0	0	0	0	0
Dec 19	@ Pit	L	S	4	3	1	1.0	5.0	1	2	0	0	0	0	0	0	0	0	Sept 17		W	р	1	0	1	0.0	0.0	1	0	0	0	0	0	0	0	0	0
Dec 23	SF	W	S	5	3	2	0.0	0.0	1	0	0	0	0	1	0	0	0	0	Sept 24		L	р	1	0	1	0.0	0.0	2	0	0	0	0	0	0	0	0	0
Jan 2	Mia	W	S	2	2	0	0.0	0.0	0	0	0	0	0	1	0	0	0	0	Oct 1	Cin																	
Jan 9	@ Hou																		Oct 8	@ Ind																	
Totals		12-5	13/5	29	18	11	2.5	17.0	4	4	0	0	0	2	0	0	0	0	Oct 15	Bal																	
Playoffs																			Oct 29	Atl																	
Jan 22	Cin	L	S	2	0	2	0.5	1.5	2	0	0	0	0	0	0	0	0	0	Nov 2	@ Pit																	
Totals		0-1	1/1	2	0	2	0.5	1.5	2	0	0	0	0	0	0	0	0	0	Nov 12	@ TB																	
																			Nov 19																		
2022 Ten																			Nov 26	Car																	
Date	Орр	W/L	P/S	Tot S	Solo A	Asst	Sk	- Yds	QBP	TFL	Int-	Yds -	TD I	ו סי	F F	R - Y	ds S	SpT	Dec 3	Ind																	
Sept 11		L	IA																Dec 11		i																
	@ Buf	L	p	4	2	2	0.0	0.0	0	0	0	0	0	0	0	0	0	0	Dec 17																		
Sept 25	LV	W	p	1	0	1	0.0	0.0	0	0	0	0	0	0	0	0	0	0	Dec 24																		
Oct 2	@ Ind	W	p	0	0	0	0.0	0.0	0	0	0	0	0	0	0	0	0	0	Dec 31																		
Oct 9	@ Was	W	p	1	0	1	0.0	0.0	0	0	0	0	0	0	0	0	0	0	Jan 6/7	Jax																	
Oct 23	Ind	W	p	0	0	0	0.0	0.0	0	0	0	0	0	0	0	0	0	0	Totals		1-2	3/0	3	0	3	0.0	0.0	3	0	0	0	0	0	0	0	0	0
Oct 30	@ Hou	W	IA																1																		

					NAC	1AU	0L <i>l</i>	NES	' NF	L SI	ATI	STIC	S						
REGU	LAR SEASON			TAC	KLES						INT	ERCE	PTIOI	NS		FUN	/IBLE	S	
Year	Team	GP	GS	Tot	Solo	Asst	Sk	Yds	QBP	TFL	No	Yds	Lg	TD	PD	FF	FR	Yds	SpT
2021	Tennessee	13	5	29	18	11	2.5	17.0	4	4	0	0	0	0	2	0	0	0	0
2022	Tennessee	11	1	16	6	10	1.0	1.0	3	2	0	0	0	0	0	0	0	0	0
2023	Tennessee	3	0	3	0	3	0.0	0.0	3	0	0	0	0	0	0	0	0	0	0
NFL T	otals	27	6	48	24	24	3.5	18.0	10	6	0	0	0	0	2	0	0	0	0
PLAY	DFFS			TAC	CKLES						INT	ERCE	PTIOI	NS		FUN	/IBLE	S	
Year	Team	GP	GS	Tot	Solo	Asst	Sk	Yds	QBP	TFL	No	Yds	Lg	TD	PD	FF	FR	Yds	SpT
2021	Tennessee	1	1	2	0	2	0.5	1.5	2	0	0	0	0	0	0	0	0	0	0
NFL T	otals	1	1	2	0	2	0.5	1.5	2	0	0	0	0	0	0	0	0	0	0

Tackles - 5 vs. San Francisco (12/23/21)

Sacks - 1 (Three times, last vs. Denver 11/13/22)

Tackles For Loss - 2 (Twice, last vs. Denver 11/13/22)

Quarterback Pressures - 2 (Twice, last at Cleveland (9/24/23)


Passes Defensed - 1 (Twice, last vs. Miami 1/2/22)

# **Playoff Single-Game Highs**

Tackles - 2 vs. Cincinnati (1/22/22)

Sacks - 0.5 vs. Cincinnati (1/22/22)

Quarterback Pressures - 2 vs. Cincinnati (1/22/22)



# 40 ANTHONY KENDALL

CORNERBACK • 5'10" • 177 LBS • COLLEGE: BALDWIN WALLACE ACQUIRED: FREE AGENT - 2023 • NFL EXPERIENCE (NFL/TITANS): ROOKIE

**HOMETOWN: PORT RICHEY, FLA.** 

GAMES PLAYED/GAMES STARTED: 3/0 (PLAYOFFS: 0/0)

PRO: The Titans signed Anthony Kendall as a rookie free agent after the 2023 NFL Draft. The 5-foot-10-inch, 177-pounder made the 53-man roster out of training camp after a stellar career at Division III Baldwin Wallace. The Port Richey, Fla., native played five seasons for the Yellow Jackets(2018-22) where he saw action in 31 games and recorded 127 tackles, 20 pass breakups, six interceptions, a forced fumble and a sack.

#### **TITANS TIDBITS:**

- Kendall had zero Division I offers coming out of high school so he
  decided to go to Baldwin Wallace, a Division III school in the Ohio Athletic
  Conference. He went to multiple regional tryouts after not getting an invite
  to the NFL Combine.
- Kendall was the first Baldwin Wallace alum to sign with an NFL team since linebacker Keith Darbut in 2011.

#### **CAREER TRANSACTIONS:**

• The Port Richey, Fla., native was signed by the Titans as an undrafted free agent on May 12, 2023.

#### **SEASON RECAPS:**

**2023 (3/0):** Tied for second on the squad with three special teams tackles. Has led the team in special teams tackles once in 2023 (at NO). Made his NFL debut at New Orleans (9/10/23).

- At New Orleans (9/10), saw action as a reserve on special teams and led the team with three special teams tackles in his first career NFL contest.
   Stuffed Rashid Shaheed at the Saints' 13-yard line on a kickoff return in the fourth quarter.
- Against L.A. Chargers (9/17), played as a reserve on special teams.
- At Cleveland (9/24), saw action as a reserve on special teams.

#### COLLEGE:

- During five seasons at Baldwin Wallace, Kendall appeared in 31 games and recorded 127 tackles, 20 pass breakups, six interceptions, a forced fumble and a sack.
- As a graduate (2022), started in 10 games and recorded a career-high 56 tackles, four tackles for loss, his first career forced fumble and first career sack. Led the Yellow Jackets and the OAC with a career-high 12 pass breakups. Also had a career-high three interceptions. Named the 2022 Lee J. Tressel Ohio Athletic Conference Defensive Back of the Year and was selected as an American Football Coaches Association, Associated Press, D3football.com second-team All-American and an All-OAC first-team selection.
- As a senior (2021), appeared in seven games and recorded 11 tackles, two tackles for loss and a pass breakup.
- As a junior (2020), appeared in two games. Was third on the team with 13 tackles, added one pass breakup and one blocked kick. Tallied one tackle for loss. Was named All-Ohio Athletic Conference honorable mention.
- As a sophomore (2019), appeared in five games. Recorded 23 tackles, including two stops for loss, a pass breakup and two interceptions.
- As a redshirt freshman (2018), appeared in seven games and recorded 23 tackles, including a stop for loss, five pass breakups and one interception.
- Graduated with a degree in business in healthcare from Baldwin Wallace in December 2022.

#### **PERSONAL:**

- Played three years of football at Aclote (Fla.) High School before transferring to River Ridge High School for his senior season.
- Was the recipient of the Knights Award in football and participated in the

All-Star Football game.

- Competed two years in basketball and three years of weightlifting and track and field. Placed fifth in the 300-meter hurdles at the Florida High School Athletic Association State Championships.
- Graduated with a 4.1 cumulative grade point average and was the recipient of the Alumni Award as well as a member of the Chi Alpha Sigma Honor Society.
- · Son of Andre and Cerstin Marshall.
- Follow Kendall on Instagram at @anthonykendall\_
- Born Anthony D.C. Kendall on Dec. 17, 1999 in El Paso, Texas.

2023 Ten	nessee '	Titans																	Dec 3	Ind																
Date	Орр			Tot S	olo A	sst	Sk ·	· Yds	QBP	TFL	Int-	Yds -	TD I	ו סי	FF	R - \	/ds S	TaS	Dec 11	@ Mia																
Sept 10	@ NO	Ĺ	D	0	0	0	0.0	0.0	0	0	0	0	0	0	0	0	0	3	Dec 17	Hou																
Sept 17	LAC	W	p	0	0	0	0.0	0.0	0	0	0	0	0	0	0	0	0	0	Dec 24	Sea																
Sept 24	@ Cle	L	p	0	0	0	0.0	0.0	0	0	0	0	0	0	0	0	0	0	Dec 31	@Hou																
Oct 1	Cin																		Jan 6/7	Jax																
Oct 8	@ Ind																		Totals		1-2	3/0	0	0	0	0.0	0.0	0	0	0	0	0	0	0 0	0	3
Oct 15	Bal																																			
Oct 29	Atl																																			
Nov 2	@ Pit																																			
Nov 12	@ TB																																			
Nov 19	@ Jax																																			
Nov 26	Car																																			

				Al	NTH	YNC	KEN	IDAI	LĽS	NFL	STA	\TIS	rics	•					
REGUI	LAR SEASON			TAC	KLES						INT	ERCE	PTIO	NS		FUN	/IBLE	S	
Year	Team	GP	GS	Tot	Solo	Asst	Sk	Yds	QBP	TFL	No	Yds	Lg	TD	PD	FF	FR	Yds	SpT
2023	Tennessee	3	0	0	0	0	0.0	0.0	0	0	0	0	0	0	0	0	0	0	3
NFL To	otals	3	0	0	0	0	0.0	0.0	0	0	0	0	0	0	0	0	0	0	3
Single-	-Game Highs																		
Tackles	s <b>-</b>																		
Specia	l Teams Tackl	es - <mark>3</mark>	at Ne	w Orl	eans (	9/10/23	3)												



# 49 ARDEN KEY

OUTSIDE LINEBACKER • 6'5" • 240 LBS • COLLEGE: LOUISIANA STATE ACQUIRED: UNRESTRICTED FREE AGENT - 2023 (JAX)
NFL EXPERIENCE (NFL/TITANS): 6/1 • HOMETOWN: ATLANTA, GA.
GAMES PLAYED/GAMES STARTED: 74/14 (PLAYOFFS: 5/0)

PRO: The Titans signed Arden Key early in the 2023 offseason to add experience and bolster the defensive front. The Louisiana State product possesses a unique ability to come off the edge as a pass rusher and use his speed, athleticism and long arms to get to the quarterback. The 6-foot5-inch, 240-pound defender originally entered the NFL as a third-round pick of the Oakland Raiders in 2018 and spent his first three campaigns with the organization. Over the next two seasons with the San Francisco 49ers (2021) and Jacksonville Jaguars (2022), Key saw action in all 34 contests and amassed 49 tackles, 11 sacks, 10 stops for loss and 63 quarterback pressures.

#### **CAREER HIGHLIGHTS:**

- In 2022, Key recorded 27 tackles, 4.5 sacks, five stops for loss and a career-high 38 quarterback pressures in his first season with the Jaguars.
- In 2021, Key notched a career-best 6.5 sacks to go along with 22 tackles and 25 quarterback pressures in his lone season with the 49ers.

#### TITANS TIDBITS:

- While preparing for the 2018 NFL Draft, Key decided to capitalize on his
  opportunities in the spotlight to help others. Key utilized his long jump at
  the Louisiana State Pro Day to support the organization "No Kid Hungry"
  to raise money for food insecure children and their famillies, raising more
  funds with each inch he jumped.
- His father, Arden Key Sr., played point guard and shooting guard at Jacksonville State and also coached Arden Jr. in football.
- Key comes from a large family that includes four sets of twins, all who share in his athleticism on the basketball court. Arden's twin, Angel, was a cheerleader for her brother's football team.

#### **CAREER TRANSACTIONS:**

- The Atlanta, Ga., native was selected by the Oakland Raiders in the third round (87th overall) of the 2018 NFL Draft.
- Released by the Raiders on April 15, 2021.
- Signed by the San Francisco 49ers as a free agent on April 23, 2021.
- Signed by the Jacksonville Jaguars as an unrestricted free agent on March 30, 2022.
- Signed by the Titans as an unrestricted free agent on March 20, 2023.

#### **SEASON RECAPS:**

**2023 (3/1 - Tennessee):** Leads the team with 18 quarterback pressures. Has led or tied for the team lead in quarterback pressures twice in 2023 (at NO, vs. LAC). Has tied for the team lead in sacks once in 2023 (at NO). Posted a career-best 11 quarterback pressures at New Orleans (9/10/23).

- At New Orleans (9/10), made his Titans debut and notched four tackles,
   1.5 sacks and a pass defensed to go along with a team-best and career-high 11 quarterback pressures. Dropped Derek Carr for a six-yard sack early in the second quarter. Deflected a ball intended for Michael Thomas on third-and-10 in the second stanza. Teamed with Denico Autry to sack Derek Carr for a seven-yard sack in the second quarter.
- Against L.A. Chargers (9/17), played as a reserve at outside linebacker and tied for the team lead with four quarterback pressures.
- At Cleveland (9/24), started at outside linebacker and tallied three tackles and three quarterback pressures.

**2022** (17/3, 2/0 - Jacksonville): Played in all 17 games with three starts and compiled 27 tackles, 4.5 sacks, five stops for loss, a fumble recovery and two passes defensed. Saw action as a reserve in both postseason contests and posted two tackles and a pass defensed.

- Against Denver (10/30), registered two tackles, including a sack. Dropped Russell Wilson for a seven-yard sack on third-and-six.
- At Tennessee (12/11), tied a career-high with four tackles to go along with a sack and a fumble recovery. Dropped Ryan Tannehill for a six-yard sack in the third quarter. Recovered a fumble by Derrick Henry early in the final stanza.
- Against Dallas (12/18), posted three tackles and a career-best 1.5 sacks.
   Teamed with Foley Fatukasi to sack Dak Prescott for a three-yard loss in the opening stanza. Dropped Prescott for an eight-yard loss in the third quarter.
- Against Tennessee (1/7), notched three tackles and a career-best nine quarterback pressures.

**2021 (17/0, 3/0 - San Francisco):** Saw action as a reserve in all 17 games and totaled 22 tackles, a career-best 6.5 sacks and one pass defensed. Played in his first three postseason games and collected two tackles.

- Against L.A. Rams (11/15), registered two tackles and a sack. Sacked Matthew Stafford for an eight-yard loss in the final stanza.
- Against Atlanta (12/19), posted an 11-yard sack of Matt Ryan on thirdand-eight in the second quarter.
- Against Houston (1/2), notched a nine-yard sack of Davis Mills in the fourth quarter.

2020 (14/0 - Las Vegas): Appeared as a reserve in 14 games and registered 15 tackles, two tackles for loss and two passes defensed. Was inactive for two contests.

 Against Kansas City (11/22), notched two tackles, including a stop for loss

**2019** (7/0 - Oakland): Appeared in seven games and recorded a careerhigh two sacks. Placed on injured reserve on Nov. 7 and missed the final eight games of the season. Was inactive for one contest.

- At Houston (10/27), totaled two tackles and one sack. Dropped Deshaun Watson for a 10-yard sack on third-and-11 in the third quarter.
- Against Detroit (11/3), registered a sack by taking down Matthew Stafford for a loss of 13 yards in his final game of the season because of injury.

**2018 (16/10 - Oakland):** Appeared in all 16 games as rookie with 10 starts at defensive end. Posted 30 tackles, a sack and a blocked extra point on special teams.

- Against L.A. Rams (9/10), totaled three tackles in his NFL debut.
- Against Seattle (10/14), made his first career start and registered his first career sack when he took down Russell Wilson for an eight-yard loss. Also recorded a career-high four tackles.
- Against Kansas City (12/2), collected the team's first blocked kick of the season on Harrison Butker's extra-point attempt in the second quarter.

#### **COLLEGE:**

- Played three seasons at Louisiana State (2015-17), appearing in 31 games with 28 starts and posting 130 tackles, 21 sacks and 26.5 tackles for loss
- Was named Associated Press All-SEC first team in both 2017 and 2016. Earned second-team All-SEC honors from coaches in 2016.
- When he left LSU, his 21 career sacks were tied for third-most in school history with Gabe Northern.
- As a junior (2017), started eight contests and racked up 33 tackles, 5.5 for loss, four sacks and one forced fumble en route to first-team All-SEC honors
- As a sophomore (2016), named first-team All-SEC after setting the school

record with 12 sacks, while also leading the team with 14.5 tackles for loss. | • As a junior (2013), accounted for over 100 tackles and eight sacks. Collected 56 total stops and added three forced fumbles, a fumble recovery and three passes defensed.

- As a freshman (2015), appeared in all 12 games, starting the final nine, totaling 41 tackles, five sacks, a pass defensed and a fumble recovery. Earned Freshman All-American honors and was named to the SEC All-
- Majored in interdisciplinary studies at Louisiana State.

- Attended Hapeville Charter Academy in Atlanta, Ga. and was unanimously rated as a four-star prospect by Rivals, 247Sports, Scout and ESPN.
- · Was invited to play in the Under Armour All-American Game and was a Class 2A first-team All-State selection. Was a member of Rivals 250, Scout 300, 247Sports Top 247 and ESPN 300.
- As a senior (2014), tallied 15.5 sacks.

- As a sophomore (2012), notched 12 sacks.
- Son of Nicole Spencer and Arden Key Sr.
- Follow Key on Instagram at @ardenkey.
- Follow Key on Twitter at @ArdenKeyEl.
- Born Arden Key Jr. on May 3, 1996 in Lithonia, Ga.

ARDEN KEY'S G	AME-BY-GAME
2018 Oakland Raiders	
Date Opp W/L P/S Tot Solo Asst Sk - Yds QBP TFL Int- Yds -TD PD FF FR - Yds SpT	Nov 15 LAR W p 2 2 0 1.0 8.0 1 1 0 0 0 0 0 0 0 0 Nov 21 @ Jax W p 2 1 1 1.0 6.0 1 1 0 0 0 0 0 0 0 0
Sept 10 LAR L p 3 1 2 0.0 0.0 0 0 0 0 0 0 0 0 0	Nov 28 Min W p 2 0 2 0.0 0.0 0 0 0 0 0 0 0 0 0
Sept 16 @ Den L p 2 2 0 0.0 0.0 2 1 0 0 0 0 0 0 0	Dec 5 @ Sea L p 3 0 3 0.5 4.0 1 0 0 0 0 0 0 0 0
Sept 23 @ Mia L p 2 1 1 0.0 0.0 2 0 0 0 0 0 0 0 0	Dec 12 @ Cin W p 1 0 1 0.5 4.5 3 0 0 0 0 0 0 0 0
Sept 30 Cle W p 1 1 0 0.0 0.0 0 1 0 0 0 0 0 0 0	Dec 19 Atl W p 1 1 0 1.0 11.0 3 1 0 0 0 0 0 0 0
Oct 7 @ LAC L p 1 1 0 0.0 0.0 0 0 0 0 0 0 0 0 0	Dec 23 @ Ten L p 1 0 1 0.0 0.0 1 0 0 0 0 0 0 0 0
Oct 14 Sea L S 4 4 0 0.0 0.0 2 1 0 0 0 0 0 0 0 0 O O O O O O O O O O O	Jan 2 Hou W p 1 0 1 1.0 9.0 6 1 0 0 0 0 0 0 0
Nov1 @ SF L p 0 0 0 0.0 0.0 0 0 0 0 0 0 0 0 0	Jan 9 @ LAR W p 1 0 1 0.5 5.0 2 0 0 0 0 0 0 0 0 0 0 0 0 0 0 0 0 0 0
Nov 11 LAC L S 4 3 1 0.0 0.0 1 0 0 0 0 0 0 0 0	Totals 10-7 17/0 22 11 11 6.5 51.5 25 5 0 0 0 1 0 0 0 Playoffs
Nov 18 @ Ari W S 0 0 0 0.0 0.0 0 0 0 0 0 0 0 0 0	Jan 16 @ Dal W p 1 1 0 0.0 0.0 1 0 0 0 0 0 0 0
Nov 25 @ Bal L S 3 2 1 0.0 0.0 0 0 0 0 0 0 0 0 0	Jan 22 @ GB W p 1 0 1 0.0 0.0 1 0 0 0 0 0 0 0 0
Dec 2 KC L S 0 0 0.0 0.0 1 0 0 0 0 0 0 0	Jan 30 @ LA L p 0 0 0 0.0 0.0 1 0 0 0 0 0 0 0
Dec 9 @ Pit W S 2 2 0 0.0 0.0 1 0 0 0 0 0 0 0	Totals 2-1 3/0 2 1 1 0.0 0.0 3 0 0 0 0 0 0 0 0
Dec 16 @ Cin L S 3 1 2 0.0 0.0 1 0 0 0 0 0 0 0 0	
Dec 24 Den W p 2 2 0 0.0 0.0 1 1 0 0 0 0 0 0 0 0 0 0 0 0 0	2022 Jacksonville Jaguars
Dec 30         @ KC         L         S         1         1         0         0.0         0.0         2         0         <	Date
10tais 4-14 10/10 30 41 3 1.0 0.0 13 4 0 0 0 0 0 0 0	
2019 Oakland Raiders	Sept 18 Ind W p 1 1 0 1.0 8.0 1 1 0 0 0 0 0 0 0 0 Sept 25 @ LAC W p 1 1 0 0.0 0.0 2 1 0 0 0 0 0 0 0
Date Opp W/L P/S Tot Solo Asst Sk - Yds QBP TFL Int- Yds -TD PD FF FR- Yds SpT	Oct 2 @ Phi L p 1 1 0 0.0 0.0 0 0 0 0 0 0 0 0 0
Sept 9 Den W p 1 0 1 0.0 0.0 3 0 0 0 0 0 0 0 0	Oct 9 Hou L p 0 0 0 0.0 0.0 2 0 0 0 0 0 0 0 0
Sept 15 KC L p 0 0 0 0.0 0.0 1 0 0 0 0 0 0 0	Oct 16 @ Ind L p 1 1 0 0.0 0.0 1 0 0 0 0 0 0 0
Sept 22 @ Min L p 0 0 0 0.0 0.0 0 0 0 0 0 0 0 0 0	Oct 23 NYG L p 2 2 0 0.0 0.0 0 0 0 0 0 0 0 0 0
Sept 29 @ Ind W p 0 0 0 0.0 0.0 2 0 0 0 0 0 0 0	Oct 30 Den L p 2 1 1 1.0 7.0 3 1 0 0 0 1 0 0 0
Oct 6 Chi W p 0 0 0 0.0 0.0 4 0 0 0 0 0 0 0	Nov 6 LV W p 1 0 1 0.0 0.0 0 0 0 0 0 0 0 0 0
Oct 20 @ GB L IA	Nov 13 @ KC L p 2 2 0 0.0 0.0 1 0 0 0 0 0 0 0 0
Oct 27 @ Hou L p 2 2 0 1.0 10.0 2 1 0 0 0 0 0 0 0	Nov 27 Bal W p 0 0 0 0.0 0.0 2 0 0 0 1 0 0 0 0
Nov 3 Det W p 1 1 0 1.0 13.0 2 1 0 0 0 0 0 0 0 Nov 7 LAC Placed on injured reserve on Nov. 7, 2019	Dec 4 @ Det L p 3 2 1 0.0 0.0 1 0 0 0 0 0 0 0 0 0 0 0 0 0 0
Totals 4-4 7/0 4 3 1 2.0 23.0 14 2 0 0 0 0 0 0 0 0	Dec11 @ Ten W p 4 2 2 1.0 6.0 6 1 0 0 0 0 0 1 0 0 Dec18 Dal W S 3 1 2 1.5 9.5 4 1 0 0 0 0 0 0 0
10talo 44 170 4 0 1 210 2010 14 2 0 0 0 0 0 0	Dec 22 @ NYJ W S 1 0 1 0.0 0.0 2 0 0 0 0 0 0 0 0
2020 Las Vegas Raiders	Jan 1 @ Hou W S 2 1 1 0.0 0.0 4 0 0 0 0 0 0 0 0
Date Opp W/L P/S Tot Solo Asst Sk - Yds QBP TFL Int - Yds -TD PD FF FR - Yds SpT	Jan 7 Ten W p 3 1 2 0.0 0.0 9 0 0 0 0 0 0 0 0
Sept 13 @ Car W p 0 0 0 0.0 0.0 0 0 0 0 0 0 0 0 0	Totals 9-8 17/3 27 16 11 4.5 30.5 38 5 0 0 0 2 0 1 0 0
Sept 21 NO W p 0 0 0 0.0 0.0 6 0 0 0 0 0 0 0 0	Playoffs
Sept 27 @ NE L p 0 0 0 0.0 0.0 1 0 0 0 1 0 0 0 0	Jan 14 LAC W p 1 0 1 0.0 0.0 1 0 0 0 1 0 0 0 0
Oct 4 Buf L p 1 0 1 0.0 0.0 4 0 0 0 0 1 0 0 0 0	Jan 21 @ KC L p 1 1 0 0.0 0.0 1 0 0 0 0 0 0 0 0
Oct 11 @ KC W p 2 2 0 0.0 0.0 2 1 0 0 0 0 0 0 0 O O O O O O O O O O O O	Totals 1-1 2/0 2 1 1 0.0 0.0 2 0 0 0 1 0 0 0 0
Oct 25 TB L p 0 0 0 0.0 0.0 0 0 0 0 0 0 0 0 0 0 0 0	2023 Tennessee Titans
Nov 8 @ LAC W IA	Date Opp W/L P/S Tot Solo Asst Sk - Yds QBP TFL Int - Yds -TD PD FF FR - Yds SpT
Nov 15 Den W p 2 2 0 0.0 0.0 2 0 0 0 0 0 0 0	Sept 10 @ NO L p 4 1 3 1.5 9.5 11 1 0 0 0 1 0 0 0 0
Nov 22 KC L p 2 1 1 0.0 0.0 0 1 0 0 0 0 0 0 0	Sept 17 LAC W p 0 0 0 0.0 0.0 4 0 0 0 0 0 0 0 0
Nov 29 @ Atl L p 0 0 0 0.0 0.0 4 0 0 0 0 0 0 0	Sept 24 @ Cle L S 3 1 2 0.0 0.0 3 0 0 0 0 0 0 0 0
Dec 6 @ NYJ W p 2 2 0 0.0 0.0 1 0 0 0 0 0 0 0 0	Oct 1 Cin
	Oct 8 @ Ind
Dec 13 Ind L p 1 1 0 0.0 0.0 4 0 0 0 0 0 0 0 0	
Dec 17 LAC L p 1 1 0 0.0 0.0 0 0 0 0 0 0 0 0 0	Oct 15 Bal
Dec 17 LAC L p 1 1 0 0.0 0.0 0 0 0 0 0 0 0 0 0 0 0 0 Dec 26 Mia L p 2 1 1 0.0 0.0 3 0 0 0 0 0 0 0 0 0	Oct 15 Bal Oct 29 Atl
Dec 17         LAC         L         p         1         1         0         0.0         0.0         0 <t< th=""><th>Oct 15 Bal Oct 29 Atl Nov 2 @ Pit</th></t<>	Oct 15 Bal Oct 29 Atl Nov 2 @ Pit
Dec 17         LAC         L         p         1         1         0         0.0         0.0         0 <t< th=""><th>Oct 15 Bal Oct 29 Atl Nov 2 @ Pit Nov 12 @ TB</th></t<>	Oct 15 Bal Oct 29 Atl Nov 2 @ Pit Nov 12 @ TB
Dec 17         LAC         L         p         1         1         0         0.0         0.0         0 <t< th=""><th>Oct 15 Bal Oct 29 Atl Nov 2 @ Pit Nov 12 @ TB Nov 19 @ Jax</th></t<>	Oct 15 Bal Oct 29 Atl Nov 2 @ Pit Nov 12 @ TB Nov 19 @ Jax
Dec 17       LAC       L       p       1       1       0       0.0       0.0       0 <t< th=""><th>Oct 15 Bal Oct 29 Atl Nov 2 @ Pit Nov 12 @ TB</th></t<>	Oct 15 Bal Oct 29 Atl Nov 2 @ Pit Nov 12 @ TB
Dec 17	Oct 15 Bal Oct 29 Atl Nov 2 @ Pit Nov 12 @ TB Nov 19 @ Jax Nov 26 Car Dec 3 Ind Dec 11 @ Mia
Dec 17	Oct 15 Bal Oct 29 Atl Nov 2 @ Pit Nov 12 @ TB Nov 19 @ Jax Nov 26 Car Dec 3 Ind Dec 11 @ Mia Dec 17 Hou
Dec 17	Oct 15 Bal Oct 29 Atl Nov 2 @ Pit Nov 12 @ TB Nov 19 @ Jax Nov 26 Car Dec 31 Ind Dec 11 @ Mia Dec 17 Hou Dec 24 Sea
Dec 17	Oct 15 Bal Oct 29 Atl Nov 2 @ Pit Nov 12 @ TB Nov 19 @ Jax Nov 26 Car Dec 31 Ind Dec 11 @ Mia Dec 17 Hou Dec 24 Sea Dec 31 @Hou
Dec 17	Oct 15 Bal Oct 29 Atl Nov 2 @ Pit Nov 12 @ TB Nov 19 @ Jax Nov 26 Car Dec 3 Ind Dec 11 @ Mia Dec 17 Hou Dec 24 Sea Dec 31 @Hou Jan 6/7 Jax
Dec 17	Oct 15 Bal Oct 29 Atl Nov 2 @ Pit Nov 12 @ TB Nov 19 @ Jax Nov 26 Car Dec 31 Ind Dec 11 @ Mia Dec 17 Hou Dec 24 Sea Dec 31 @Hou
Dec 17	Oct 15 Bal Oct 29 Atl Nov 2 @ Pit Nov 12 @ TB Nov 19 @ Jax Nov 26 Car Dec 3 Ind Dec 11 @ Mia Dec 17 Hou Dec 24 Sea Dec 31 @Hou Jan 6/7 Jax

					A	RDE	N KI	EY'S	NFL	. STA	TIS	TICS	•						
REGUI	LAR SEASON			TAC	KLES						INT	ERCE	PTIOI	NS		FUN	/BLES	S	
Year	Team	GP	GS	Tot	Solo	Asst	Sk	Yds	QBP	TFL	No	Yds	Lg	TD	PD	FF	FR	Yds	SpT
2018	Oakland	16	10	30	21	9	1.0	8.0	13	4	0	0	Ō	0	0	0	0	0	0
2019	Oakland	7	0	4	3	1	2.0	23.0	14	2	0	0	0	0	0	0	0	0	0
2020	Las Vegas	14	0	15	10	5	0.0	0.0	28	2	0	0	0	0	2	0	0	0	0
2021	San Francisc	o 17	0	22	11	11	6.5	51.5	25	5	0	0	0	0	1	0	0	0	0
2022	Jacksonville	17	3	27	16	11	4.5	30.5	38	5	0	0	0	0	2	0	1	0	0
2023	Tennessee	3	1	7	2	5	1.5	9.5	18	1	0	0	0	0	1	0	0	0	0
NFL To	otals	74	14	105	63	42	15.5	122.5	136	19	0	0	0	0	6	0	1	0	0

PLAY	OFFS			TAC	KLES						INT	ERCE	PTIO	NS		FUN	/IBLE	S	
Year	Team	GP	GS	Tot	Solo	Asst	Sk	Yds	QBP	TFL	No	Yds	Lg	TD	PD	FF	FR	Yds	SpT
2021	San Francisc	o 3	0	2	1	1	0.0	0.0	3	0	0	0	0	0	0	0	0	0	0
2022	Jacksonville	2	0	2	1	1	0.0	0.0	2	0	0	0	0	0	1	0	0	0	0
NFL T	otals	5	0	4	2	2	0.0	0.0	5	0	0	0	0	0	1	0	0	0	0

Tackles - 4 (Four times, last at New Orleans 9/10/23)

Sacks - 1.5 (Twice, last at New Orleans 9/10/23)

Quarterback Pressures - 11 at New Orleans (9/10/23)

Fumble Recovery - 1 at Tennessee 12/11/22)
Passes Defensed - 1 (Six times, last at New Orleans 9/10/23)

# **Additional Career Statistics**


Blocked PAT - 1 (2018)

# **Playoff Single-Game Highs**

Tackles - 1 (Four times, last at Kansas City 1/21/23)

Quarterback Pressures - 1 (Five times, last at Kansas City 1/21/23)

Passes Defensed - 1 vs. L.A. Chargers (1/14/23)



# **12** MASON KINSEY

WIDE RECEIVER • 5'11" • 200 LBS • COLLEGE: BERRY COLLEGE ACQUIRED: FREE AGENT - 2021 • NFL EXPERIENCE (NFL/TITANS): 1/1

**HOMETOWN: DEMOREST, GA.** 

GAMES PLAYED/GAMES STARTED: 4/0 (PLAYOFFS: 0/0)

PRO: The Titans brought back Mason Kinsey during the 2021 offseason to add depth to the receiving corps and return experience. The 5-foot-11-inch, 200-pounder originally signed with the Titans as a rookie free agent following the 2020 NFL Draft but was waived following training camp. The Demorest, Ga., native has also spent time on the New England Patriots' practice squad. Kinsey appeared in 43 games with 35 starts over four seasons at Berry College (2016-19), and totaled 203 receptions for 3,343 yards and 50 touchdowns, all of which rank first in program history.

#### **CAREER HIGHLIGHTS:**

- In 2022, Kinsey appeared as a reserve in two contests and recorded his first career NFL reception.
- In 2021, Kinsey made his NFL debut as a reserve at punt returner.

#### TITANS TIDBITS:

 At Berry College, Kinsey's career receptions (203), receiving yardage (3,343) and receiving touchdowns (50) all rank first in school history, and his career receiving yardage and touchdowns set Southern Athletic Association records.

#### **CAREER TRANSACTIONS:**

- The Demorest, Ga., native originally signed with the Titans as a rookie free agent following the 2020 NFL Draft.
- · Waived by the Titans on Sept. 5, 2020.
- Signed by the New England Patriots to the team's practice squad on Sept. 8, 2020.
- Waived by the Patriots on Oct. 1, 2020.
- Signed by the Patriots to the team's practice squad on Oct. 19, 2020.
- Waived by the Patriots on Nov. 18, 2020.
- Signed by the Titans on Jan. 21, 2021.
- Waived by the Titans on Aug. 31, 2021 and signed to the team's practice squad a day later.
- Activated from the practice squad to the active roster standard elevation on Oct. 23, 2021.
- Waived by the Titans on Aug. 30, 2022 and signed to the team's practice squad a day later.
- Activated from the practice squad to the active roster standard elevation on Oct. 22, 2022.
- Activated from the practice squad to the active roster standard elevation on Dec. 17, 2022.
- Waived by the Titans on Aug. 29, 2023 and signed to the team's practice squad a day later.
- Signed by the Titans to their active roster from the practice squad on Sept. 22, 2023.

#### **SEASON RECAPS:**

#### 2023 (1/0 - Tennessee):

 At Cleveland (9/24), made his season debut as a reserve and returned a punt for 13 yards.

**2022 (2/0 - Tennessee):** Played as a reserve in two games and caught one pass for three yards. Returned two punts for zero yards. Spent 15 weeks on the Titans' practice squad.

- Against Indianapolis (10/23), made his season debut as a reserve at wide receiver and hauled in his first career reception for three yards.
- At L.A. Chargers (12/18), returned two punts with three fair catches.

2021 (1/0, 0/0 - Tennessee): Saw action as a reserve in one contest.

Spent the remaining 16 regular season games and the postseason contest on the team's practice squad. Made his NFL debut against Kansas City (10/24/21).

• Against Kansas City (10/24), saw action in his first NFL contest as a reserve at punt returner and registered a fair catch.

**2020 (0/0 - New England):** Spent a portion of the season on the Patriots' practice squad.

#### **COLLEGE:**

- Appeared in 43 games with 35 starts over four seasons at Berry College (2016-19). Totaled 203 receptions for 3,343 yards and 50 touchdowns, all of which rank first in program history. His career receiving yardage and touchdowns set Southern Athletic Association records. Added 16 kick returns for 406 yards with one score and 17 punt returns for 181 yards.
- As a senior (2019), started all 11 games and caught 65 passes for 1,221 yards and 16 touchdowns. Returned 13 kicks for 375 yards and one touchdown and returned 17 punts for 181 yards. Earned All-SAA first team recognition.
- As a junior (2018), started all 12 games and made 52 catches for 776 yards and 16 touchdowns. Earned All-SAA first-team honors.
- As a sophomore (2017), started all 12 games and totaled 77 receptions for 1,245 yards and 17 touchdowns, all of which were career highs and school records. Averaged 103.8 yards per game. Earned All-SAA first-team recognition and All-Region honors.
- As a freshman (2016), saw action in eight games and caught nine passes for 101 yards and a score.
- · Majored in communications at Berry College.

- Attended Habersham Central (Ga.) where he was a two-time All-Region selection and the second all-time leading receiver in school history.
- · Son of Janet and Shane Kinsey.
- Follow Kinsey on Instagram at @masonkinsey12 and on Twitter at @masonkinsey87.
- Born Mason Shane Kinsey on Aug. 29, 1998 in Demorest, Ga.

					MAS	ON K	INSE	Y'S	OFFE	ENSIV	E	GAN	ΛE-E	BY-G	AME				
2022 Ten	nesse	e Titans			REC	EIVING				2023 Ten	nesse	e Titans			RE	CEIVING			
Date		Opp.	W/L	P/S	No	Yds	Avg	Lg	TD	Date		Орр.	W/L	P/S	No	Yds	Avg	Lg	TD
Sept 11		NYG	L	PS						Sept 10	@	NO	L	PS					
Sept 19	@	Buf	L	PS						Sept 17		LAC	W	PS					
Sept 25		LV	W	PS						Sept 24	@	Cle	L	р	0	0	-	0	0
Oct 2	@	Ind	W	PS						Oct 1		Cin							
Oct 9	@	Was	W	PS						Oct 8	@	Ind							
Oct 23		Ind	W	р	1	3	3.0	3	0	Oct 15		Bal							
Oct 30	@	Hou	W	PS						Oct 29		Atl							
Nov 6	@	KC	L	PS						Nov 2	@	Pit							
Nov 13		Den	W	PS						Nov 12	@	TB							
Nov 17	@	GB	W	PS						Nov 19	@	Jax							
Nov 27		Cin	L	PS						Nov 26		Car							
Dec 4	@	Phi	L	PS						Dec 3		Ind							
Dec 11		Jax	L	PS						Dec 11	@	Mia							
Dec 18	@	LAC	L	р	0	0	-	0	0	Dec 17		Hou							
Dec 24		Hou	L	PS						Dec 24		Sea							
Dec 29		Dal	L	PS						Dec 31	@	Hou							
Jan 7	@	Jax	L	PS						Jan 6/7		Jax							
Totals			7-10	2/0	1	3	3.0	3	0	Totals			1-2	1/0	0	0	-	0	0
										•									

				MAS	ON KI	NSEY	'S NF	L STAT	ISTICS	•				
REGU	LAR SEASON				RECE	EIVING				RUSH	ING			
Year	Team	GP	GS	No	Yds	Avg	Lg	TD	Att	Yds	Avg	Lg	TD	
2020	New England				Pr	actice So	quad							
2021	Tennessee	1	0	0	0	-	0	0	0	0	-	0	0	
2022	Tennessee	2	0	1	3	3.0	3	0	0	0	-	0	0	
2023	Tennessee	1	0	0	0	-	0	0	0	0	-	0	0	
NFL T	otals	4	0	1	3	3.0	3	0	0	0	-	0	0	
REGU	LAR SEASON		Pl	UNT RET	URNS			KIC	KOFF RE	TURNS				
Year	Team	No	FC	Yds	Avg	Lg	TD	No	Yds	Avg	Lg	TD		
2020	New England				Pr	actice So	quad							
2021	Tennessee	0	1	0	-	0	0	0	0	-	0	0		
2022	Tennessee	2	3	0	0.0	0	0	0	0	-	0	0		
2023	Tennessee	1	1	13	13	13	0	0	0	-	0	0		
NFL T	otals	3	5	13	4.3	13	0	0	0	-	0	0		_

<u>Single-Game Highs</u> Receptions - 1 vs. Indianapolis (10/23/22)

Receiving Yards - 3 vs. Indianapolis (10/23/22) Long Reception - 3 vs. Indianapolis (10/23/22)

Punt Returns - 2 at L.A. Chargers (12/18/22)

Punt Return Yards - 13 at Cleveland (9/24/23)

Punt Return Long - 13 at Cleveland (9/24/23)

# **Additional Statistics**

Special Teams Fumble Recovery - 1 (2022)



# 58 HAROLD LANDRY III

OUTSIDE LINEBACKER • 6'2" • 252 LBS • COLLEGE: BOSTON COLLEGE ACQUIRED: 2ND ROUND - 2018 • NFL EXPERIENCE (NFL/TITANS): 6/6

**HOMETOWN: SPRING LAKE, N.C.** 

GAMES PLAYED/GAMES STARTED: 67/54 (PLAYOFFS: 5/5)



Pro Bowl: 2021

PRO: The Titans traded up to select outside linebacker Harold Landry III with the 41st overall pick in the second round of the 2018 NFL Draft. From the start of his rookie season through 2022, Landry's 31 total sacks led the Titans. He participated in 64 consecutive contests before missing the entire 2022 campaign due to injury. Other than Jevon Kearse (38.0), Landry produced the highest sack total (31.0) by a Titans/Oilers player in his first four NFL seasons since individual sacks became an official NFL statistic in 1982. The Boston College product possesses a unique ability to bend the edge as a pass rusher and use his speed, athleticism and long arms to get to the quarterback. The 6-foot-2-inch, 252-pound defender signed a multi-year contract extension during the 2022 offseason and will be a key contributor to the Titans defense for years to come.

#### **CAREER HIGHLIGHTS:**

- In 2021, Landry was named to his first career Pro Bowl after ranking 10th in the NFL and leading the team with career-high 12 sacks. He also led the team with 14 tackles for loss and ranked second on the squad with a career-best 49 quarterback pressures.
- In 2021, Landry posted eight consecutive game with at least a half sack, the longest such streak of his career, joining Jevon Kearse (12 consecutive games from 1999 to 2000) as the franchise's only players to accomplish the feat since individual sacks became an official statistic in 1982.
- In 2020, Landry recorded 16 starts for the second consecutive season. He led the team with 5.5 sacks, a career-high 32 quarterback pressures and a career-high 10 tackles for loss.
- In 2019, Landry started all 16 games and led the team with a career-high nine sacks. He started all three postseason games in 2019 and tallied a team-best eight quarterback pressures.
- In 2018, made his NFL debut and appeared in 15 games on the season.
   His 4.5 sacks tied for third on the team and his 18 quarterback pressures tied for second.

#### **TITANS TIDBITS:**

- Landry could have entered the NFL Draft following his 16.5-sack junior season at Boston College. However, he chose to stay in school and received his degree in communications in December 2017.
- Landry enjoys traveling. One of his favorite getaways is Destin, Fla.
- · He and his son, Greyson, share the same June 5 birthday.
- Landry's 26 career sacks at Boston College were exceeded in school history by only Mathias Kiwanuka (37.5 from 2002-05).
- In 2016, he set a Boston College record and led the nation with 16.5 sacks. His seven forced fumbles also ranked first nationally.

#### **CAREER TRANSACTIONS:**

 The Spring Lake, N.C., native was selected by the Titans in the second round (41st overall) of the 2018 NFL Draft.

#### **SEASON RECAPS:**

2023 (3/2): Has tied for the team lead in sacks once in 2023 (vs. LAC).

- At New Orleans (9/10), returned to the lineup as a starter at outside linebacker after missing the entire 2022 campaign and notched a tackle and four quarterback pressures.
- Against L.A. Chargers (9/17), collected three tackles, including a sack and three quarterback pressures. Forced the Chargers' to settle for the gametying field goal attempt by dropping Justin Herbert for an eight-yard sack on third-and-three with 20 seconds remaining in regulation.
- At Cleveland (9/24), played as a reserve at outside linebacker and tallied two tackles. Teamed with Azeez Al-Shaair to stop Jerome Ford for no gain

on a rush off right guard in the third quarter.

**2022 (0/0):** Placed on injured reserve on Sept. 2 after suffering an injury in the preseason and missed the entire season.

2021 (17/17, 1/1): Named to his first career Pro Bowl. Started all 17 games at outside linebacker and ranked 10th in the NFL and led the team with career-high 12 sacks. Led the team with 14 tackles for loss. Ranked second on the squad with a career-best 49 quarterback pressures and tied for second on the club with 75 tackles. Added a forced fumble. Started the postseason contest and registered six tackles, including 1.5 sacks, five quarterback pressures and a stop for loss. Led the team in tackles twice (at SEA, at NYJ). Led or tied for the team lead in sacks seven times (vs. ARI, at NYJ, at JAX, vs. BUF, at IND, vs. JAX, vs. MIA). Led or tied for the team lead in quarterback pressures five times (vs. ARI, vs. IND, at NYJ, vs. MIA, vs. CIN).

- Against Arizona (9/12), started at outside linebacker and collected three tackles, including a sack and team-best five quarterback pressures.
   Chased down Kyler Murray for a two-yard sack in the first quarter.
- At Seattle (9/19), started at outside linebacker and led the team with seven tackles to go along with a quarterback pressure.
- Against Indianapolis (9/26), started at outside linebacker in his 50th career game and tallied four tackles, including a half sack and a careerhigh and team-best 12 quarterback pressures. Combined with Ola Adeniyi to sack Carson Wentz for a 10-yard loss on third-and-10 late in the third quarter.
- At N.Y. Jets (10/3), started at outside linebacker and led the team with seven tackles, including a sack, a team-best five quarterback pressures and two more tackles for loss. Stuffed Michael Carter for a four-yard loss on a short pass in the first quarter. Shot through the line and stonewalled Carter for a two-yard loss on a rush off right guard in the second quarter. Halted a Jets' drive by sacking Zach Wilson for an eight-yard loss on third-and-six late in the second quarter.
- At Jacksonville (10/10), started at outside linebacker and compiled seven tackles, including a team-high two sacks with three quarterback pressures.
   Stuffed James Robinson for no gain on a third-and-goal rush from the oneyard line in the second quarter. Dropped Trevor Lawrence for a four-yard sack just before halftime. Ended a Jaguars' drive by sacking Lawrence for a 13-yard loss on third-and-one in the third quarter.
- Against Buffalo (10/18), tied career-highs with eight tackles and two sacks, to go along with another stop for loss and two quarterback pressures. Became Tennessee's first player since Kyle Vanden Bosch in 2005 with two or more sacks in consecutive games. Halted a Bills' drive by sacking Josh Allen for an eight-yard loss on third-and-10 in the first quarter. Dropped Allen for a three-yard sack in the second stanza. Teamed with Naquan Jones to stuff Josh Allen for no gain on a rush up the middle in the third quarter.
- Against Kansas City (10/24), started at outside linebacker and collected a sack for the fourth straight contest. Registered three quarterback pressures. Dropped Patrick Mahomes for an eight-yard sack in the fourth quarter. With 7.5 sacks, he tied William Fuller (1991) and Kyle Vanden Bosch (2005) for most sacks by a Titans player through a season's first seven games since individual sacks became an official statistic in 1982.
- At Indianapolis (10/31), started at outside linebacker and posted five tackles, including a sack in his fifth consecutive contest. Added four quarterback pressures and a forced fumble. Ended a Colts' drive by sacking Carson Wentz for a seven-yard loss on third-and-six in the second quarter. His 8.5 sacks in 2021 are the most by a Titans/Oiler player In the first eight games of a season since individual sacks became an official

statistic in 1982. Tracked down a scrambling Carson Wentz and forced a | from scrimmage in overtime to help force a three-and-out, which preceded fumble that was recovered by the Colts late in the second quarter.

- At L.A. Rams (11/7), tallied five tackles, including a half sack and four quarterback pressures. Teamed with Denico Autry to sack Matthew Stafford for a six-yard loss on third-and-six late in the third quarter.
- · Against New Orleans (11/14), collected five tackles, including a sack and a quarterback pressure. Sacked Trevor Siemian for a three-yard loss late in the second quarter. Registered his eighth consecutive game with at least a half sack, which extended the longest such streak of his career, joining Jevon Kearse (12 consecutive games from 1999 to 2000) as the franchise's only players to accomplish the feat since individual sacks became an official statistic in 1982.
- Against Jacksonville (12/12), posted three tackles, including a sack and two quarterback pressures in the shutout victory. Halted the Jaguars' opening drive by dropping Trevor Lawrence for an eight-yard sack on thirdand-11 in the first quarter. With 11 sacks in 2021, became the first Titans player with 11 sacks in a season since Jason Babin had 12.5 sacks in his 2010 Pro Bowl campaign.
- Against Miami (1/2), notched three tackles, a sack and tied for the team lead with two quarterback pressures. Combined with Zach Cunningham to stuff Phillip Lindsay for no gain on a rush up the middle in the first stanza. Forced a long field goal attempt that was no good by dropping Tua Tagovailoa for an eight-yard sack in the third guarter.
- · Against Cincinnati (1/22), started at outside linebacker and posted six tackles, including 1.5 sacks and a team-high-tying five quarterback pressures. With 4.5 career postseason sacks in five games, he became the organization's first player with at least four career postseason sacks since individual sacks became an official statistic in 1982. Sacked Joe Burrow for an eight-yard loss in the first quarter. Teamed with Kyle Peko to sack Burrow for a seven-yard loss in the fourth quarter.

2020 (16/16, 1/1): Started all 16 games at outside linebacker and led the team with 5.5 sacks, 32 quarterback pressures and 10 tackles for loss. Notched 69 tackles, an interception and five passes defensed. Started the postseason contest at outside linebacker and led the team with 10 tackles, including a team-high two sacks and four quarterback pressures. Led or tied for the team lead in sacks six times in 2020 (vs. BUF, vs. CHI, at BAL, at IND, at HOU, vs. BAL). Led or tied for the team lead in quarterback pressures 11 times in 2020 (at DEN, vs. JAX, vs. BUF, vs. CHI, at BAL, at IND, vs. CLE, at JAX, vs. DET, at HOU, vs. BAL). Led the team in tackles once in 2020 (vs. BAL). Tied for the team lead in passes defensed twice in 2020 (vs. JAX, at CIN).

- At Denver (9/14), started at outside linebacker and collected four tackles, including a stop for loss and a team-best three quarterback pressures. Stopped Jerry Jeudy for a two-yard loss on a short pass in the fourth quarter.
- · Against Jacksonville (9/20), started at outside linebacker and posted five tackles, an interception, three quarterback pressures and two passes defensed. Came off the edge and deflected a pass intended for Collin Johnson in the second quarter. Sealed the victory by intercepting a Gardner Minshew II pass that was deflected by Jeffrey Simmons with 47 seconds remaining in the game.
- Against Buffalo (10/13), started at outside linebacker and tallied three tackles, including a sack. Dipped through the middle and dropped Josh Allen for a 10-yard sack in the second quarter.
- Against Houston (10/18), started at outside linebacker and produced six tackles, including a half sack, a stop for loss and two quarterback pressures. Combined with DaQuan Jones to drop Deshaun Watson for a three-yard sack early in the first quarter. Shot through the line and dropped Duke Johnson for a two-yard loss on a rush up the middle early in the second quarter.
- · Against Chicago (11/8), started at outside linebacker and tallied four tackles, including a sack, a team-best four quarterback pressures and a pass defensed. Sacked Nick Foles for a nine-yard loss in the third quarter. Drew an intentional grounding call with a pass rush on Foles in the third quarter. Broke up a third-and-four pass intended for Darnell Mooney in the final quarter.
- · Against Indianapolis (11/12), started at outside linebacker and collected five tackles, including a stop for loss. Stuffed Jonathan Taylor for no gain on a rush up the middle in the first stanza. Dropped Jordan Wilkins for a two-yard loss on a rush off right tackle in the fourth quarter.
- At Baltimore (11/22), started at outside linebacker and totaled seven tackles, including a sack and a quarterback pressure. Combined with Rashaan Evans to stuff Lamar Jackson for no gain on a rush early in the fourth quarter. Dropped Jackson for a nine-yard sack on the second play

- the Titans' game-winning drive.
- At Indianapolis (11/29), started at outside linebacker and recorded a sack and two quarterback pressures. Dropped Jacoby Brissett for a nine-yard sack late in the fourth quarter.
- At Green Bay (12/27), started at outside linebacker and tied a career-high with eight tackles, including a stop for loss. Stuffed Aaron Jones for a oneyard loss on a rush off right end in the third quarter.
- At Houston (1/3), started at outside linebacker and notched four tackles, including a sack and a team-best five quarterback pressures in the Titans' division-clinching victory. Forced the Texans to settle for a field goal by dropping Deshaun Watson for a seven-yard sack on third-and-10 in the second quarter.
- Against Baltimore (1/10), started at outside linebacker and led the team with 10 tackles, including a team-high two sacks and four guarterback pressures. His two sacks tied the franchise postseason record, as he became the fourth player in team annals to achieve the feat. Teamed with David Long Jr. to stop J.K. Dobbins for no gain on a rush off left tackle early in the second quarter. Sacked Lamar Jackson during the Ravens final drive of the first half. Dropped Jackson for a two-yard loss on a thirdand-three rush up the middle in the third quarter. Sacked Jackson for no gain in the final stanza.

2019 (16/16, 3/3): Started all 16 games at outside linebacker and led the team with a career-high nine sacks. Ranked second on the squad with a career-best 28 quarterback pressures. Also notched a career-high 81 tackles, four stops for loss, an interception, a forced fumble and two fumble recoveries. Started all three postseason contests and recorded eight tackles, a sack, a team-best eight quarterback pressures, a stop for loss and a pass defensed. Led or tied for the team lead in sacks eight times in 2019 (vs. IND, at ATL, vs. BUF, vs. TB, at CAR, vs. KC, vs. JAX, at IND). Led or tied for the team lead in quarterback pressures nine times in 2019 (vs. LAC, at CAR, vs. KC, vs. JAX, at IND, vs. HOU, at NE, at BAL, at KC).

- · Against Indianapolis (9/15), started at outside linebacker and tallied six tackles, including a sack, a tackle for loss and a fumble recovery. Recovered a Jacoby Brissett fumble midway through the third quarter. Dropped Marlon Mack for no gain on a rush off left end in the final quarter. Ended a Colts' drive by sacking Brissett on third-and-five in the fourth quarter. Stonewalled Mack for a three-yard loss on a rush off left guard in
- At Atlanta (9/29), started at outside linebacker and registered five tackles, including a team-best and career-high two sacks. Sacked Matt Ryan for a six-yard loss in the third quarter. Ended a Falcons' drive by dropping Ryan for a nine-yard sack on fourth-and-one in the third stanza.
- Against Buffalo (10/6), started at outside linebacker and notched seven tackles, including a sack, a stop for loss and a quarterback pressure. Ended a Bills' drive by coming off the edge and sacking Josh Allen for a sixyard loss on third-and-four early in the third quarter. Teamed with Reggie Gilbert to stuff Frank Gore for a one-yard loss on a rush off left end late in the fourth quarter.
- Against L.A. Chargers (10/20), started at outside linebacker and posted three tackles, while tying for the team lead with four quarterback pressures. Teamed with Jeffery Simmons to stonewall Melvin Gordon for a one-yard loss on a rush off right tackle in the opening quarter.
- · Against Tampa Bay (10/27), started at outside linebacker and tallied five tackles, including a sack, a forced fumble and a fumble recovery. Combined with Kevin Byard to stuff Ronald Jones for a two-yard loss on a rush up the middle in the first quarter. Came off the edge and sacked Jameis Winston while forcing a fumble that he recovered at the Buccaneers' 36-yard line in the final stanza.
- At Carolina (11/3), started at outside linebacker and produced seven tackles, a sack, an interception, two quarterback pressures and a stop for loss. Collected his first career interception by picking off a Kyle Allen pass that was initially tipped by Kenny Vaccaro on third-and-nine in the opening stanza. Dropped Kyle Allen for an eight-yard sack early in the second quarter. Stonewalled Kyle Allen for a two-yard loss on a bootleg run late in the game.
- Against Kansas City (11/10), started at outside linebacker and registered three tackles, including a sack and a team-high three quarterback pressures. Registered a sack in his third consecutive game. Came off the edge and sacked Patrick Mahomes for an eight-yard loss late in the second quarter.
- Against Jacksonville (11/24), started at outside linebacker and notched eight tackles, including a sack and a team-high three quarterback pressures. Knocked the Jaguars out of field goal range by dropping

Nick Foles for an eight-yard sack on third-and-15 in the opening stanza. Recorded his fourth consecutive game with at least one sack.

- At Indianapolis (12/1), started at outside linebacker and posted seven tackles, a sack and a team-best four quarterback pressures. Combined with Austin Johnson to stuff Jonathan Williams for a two-yard loss on a rush off right end late in the first quarter. Dropped Jacoby Brissett for a two-yard sack early in the third quarter. Extended his streak of consecutive games with a sack to five. Stonewalled Jordan Wilkins for no gain on a rush off left end late in the third quarter.
- At Oakland (12/8), started at outside linebacker and amassed five tackles and two quarterback pressures. Dropped Jalen Richard for no gain on a rush off left tackle in the second stanza.
- At Houston (12/29), started at outside linebacker and recorded three tackles and two quarterback pressures. Teamed with Kenny Vaccaro to stuff Taiwan Jones for no gain on a rush off right end in the third quarter.
- At New England (1/4), started at outside linebacker in his postseason debut and posted a tackle, a pass defensed and a team-high three quarterback pressures. Halted a Patriots' drive by stuffing Elandon Roberts for no gain on a third-and-one rush in the second stanza. Broke up a pass intended for Mohamed Sanu Jr. late in the third quarter.
- At Baltimore (1/11), started at outside linebacker and recorded five tackles, including a sack, a stop for loss and three quarterback pressures.
   Ended a Ravens' drive by stuffing Lamar Jackson for no gain on a fourthand-one quarterback sneak in the third quarter. Sacked Lamar Jackson for a one-yard loss on a scramble play late in the fourth quarter.

2018 (15/3): Played in 15 games (inactive at Miami 9/9) with three starts at outside linebacker as a rookie. Tied for third on the team with 4.5 sacks and tied for second on the squad with 18 quarterback pressures. Collected 46 tackles, two stops for loss, two passes defensed and a forced fumble. Notched four special teams tackles on coverage units. Was inactive for the regular season opener. Led or tied for the team lead in sacks four times (vs. PHI, at DAL, vs. WAS, vs. IND). Led or tied for the team lead in quarterback pressures three times (at IND, at NYG, vs. IND). Tied for the team lead in special teams tackles once (at BUF). Saw action in his first career NFL game against Houston (9/16/18). Registered his first career sack against Philadelphia (9/30/18). Made his first career start at N.Y. Giants (12/16/18).

- Against Houston (9/16), made his NFL debut as a reserve at outside linebacker and tallied a tackle and two quarterback pressures.
- At Jacksonville (9/23), played as a reserve at outside linebacker and posted three tackles and a quarterback pressure. Halted a Jaguars' drive by stonewalling T.J. Yeldon for no gain on a short pass on third-and-10 late in the second quarter.
- Against Philadelphia (9/30), played as a reserve at outside linebacker and notched four tackles, including a sack, a stop for loss, a forced fumble and a quarterback pressure. Dropped Jay Ajayi for a two-yard loss on a short pass in the first quarter. Came off the edge and strip-sacked Carson Wentz and the fumble was recovered by Derrick Morgan at the Eagles' 35-yard line early in the fourth quarter.
- At Dallas (11/5), played as a reserve at outside linebacker and posted four tackles, including a sack, a stop for loss and a quarterback pressure.
   Stuffed Ezekiel Elliott for a two-yard loss on a rush off left tackle in the first stanza. Halted a Cowboys' drive by dropping Dak Prescott for an eightyard sack in the fourth quarter.
- At Houston (11/26), saw action as a reserve at outside linebacker and recorded a career-best six tackles, including a half sack. Teamed with Bennie Logan to drop Alfred Blue for a two-yard loss on a rush off right tackle late in the third quarter. Ended a Texans' drive by combining with Brian Orakpo to sack Deshaun Watson for an eight-yard loss on third-and-three late in the third quarter.
- Against N.Y. Jets (12/2), played as a reserve at outside linebacker and tied a career-high with six tackles.
- At N.Y. Giants (12/16), made his first career NFL start at outside linebacker and posted two tackles and a team-best nine quarterback pressures in the Titans' first shutout win since 2000. Stuffed Saquon Barkley for no gain on a rush up the middle in the second quarter.
- Against Washington (12/22), started at outside linebacker and totaled five tackles, including a sack. Came off the edge and dropped Josh Johnson for a 10-yard sack on third-and-nine in the fourth quarter.
- Against Indianapolis (12/30), started at outside linebacker and registered four tackles, including a sack and a quarterback pressure. Halted a Colts' drive by coming off the edge and dropping Andrew Luck for a seven-yard sack on third-and-three early in the fourth quarter.

#### **COLLEGE:**

- In 46 career games playing defensive end for Boston College, he totaled 160 tackles, 26 sacks, 47.5 tackles for loss, seven passes defensed, 10 forced fumbles, one fumble recovery and one interception. His sack total and tackles for loss total ranked second in Eagles history.
- As a senior (2017), played and started eight games before a seasonending ankle injury ended his year. Finished second on the team with five sacks and totaled 38 tackles, 8.5 tackles for loss and two passes defensed.
   Named third-team All-ACC and SBNation honorable mention All-American.
- As a junior (2016), played in all 13 games and recorded 12 starts. Set the school's single-season record with 16.5 sacks, which led the nation. Recorded seven forced fumbles, which also led the country, while his 22 tackles for loss ranked fifth nationally and ranked second all-time for the Eagles. His numerous honors included Walter Camp second-team All-America, AP second-team All-America, Phil Steele fourth-team All-America, second-team All-ACC (Atlantic Coast Sports Media Association and head coaches), AP and Phil Steele first-team All-ACC, the Division I Gold Helmet of the Year and the George "Bulger" Lowe awards.
- As a sophomore (2015), appeared in all 12 games with 11 starts, including the final nine games of the season. Recorded 60 tackles, 15.5 tackles for a loss, 4.5 sacks, three forced fumbles and one fumble recovery. Earned honorable mention All-ACC honors from the league's coaches. He was a member of a defense that was ranked first nationally in total defense (254.3 yards per game). In the ACC, tied for fourth in forced fumbles and tied for eighth in tackles for loss.
- As a freshman (2014), appeared in all 13 games and recorded 11 tackles and 1.5 tackles for a loss.
- Graduated from Boston College with a degree in communications in December 2017.

- He and his wife, Danielle, have two sons, Greyson and Ollie.
- At Pine Forest (Fayetteville, N.C.) High School, earned Semper Fi All-America honors as a senior in 2013. Also garnered Associated Press All-State and first-team All-Conference honors in 2013. Ranked seventh among all high school players in North Carolina by Rivals.com. Named the 2013 Mid-South Defensive Player of the Year. Finished the 2013 campaign with 96 tackles (78 solo), 15 tackles for a loss and 17 sacks.
- Tallied second-team All-Conference honors in 2012.
- List of favorites: (TV show) "Suits"; (movie) "Transformers"; (musicians) 21 Savage and Drake; (song on his pregame playlist) "Dreams and Nightmares" by Meek Mill; (meal) Honeycomb cereal; (dessert) vanilla ice cream; and (throwback jersey) Dwyane Wade's Marquette jersey.
- He is the son of Doreen and Harold Landry.
- Follow Landry on Twitter and Instagram at @haroldlandry.
- Born Harold Antonio Landry III on June 5, 1996 in Spring Lake, N.C.

HAROLD LANDRY III'S GAME-BY-GAME											
2018 Tennessee Titans	2021 Tennessee Titans										
Date   Opp   W/L   P/S   Tot Solo Asst   Sk - Yds   QBP   TFL   Int-Yds-TD   PD   FF   FR-Yds   Sept 9   @ Mia   L   L	Sept 12										
Dec 16 @ NYG W S 2 1 1 0.0 0.0 9 0 0 0 0 0 0 0 0 0 0 0 0 0 0 0	0 Dec 19 @ Pit L S 2 2 0 0.0 0.0 1 0 0 0 0 0 0 0 0 0 0 0 0 0 0										
Sept 19         @ Jax         L         S         4         2         2         0.0         0.0         0         1         0	Date										
Totals	SpT										

	HAROLD LANDRY III'S NFL STATISTICS																		
REGU	TAC	KLES						INT	ERCE	PTIOI	NS		FUN	/BLES	3				
Year	Team	GP	GS	Tot	Solo	Asst	Sk	Yds	QBP	TFL	No	Yds	Lg	TD	PD	FF	FR	Yds	SpT
2018	Tennessee	15	3	46	26	20	4.5	34.0	18	2	0	0	0	0	2	1	0	0	4
2019	Tennessee	16	16	81	56	25	9.0	53.0	28	4	1	0	0	0	1	1	2	0	0
2020	Tennessee	16	16	69	46	23	5.5	45.5	32	10	1	0	0	0	5	0	0	0	0
2021	Tennessee	17	17	75	52	23	12.0	80.0	49	14	0	0	0	0	0	1	0	0	0
2022	Tennessee	0	0	0	0	0	0.0	0.0	0	0	0	0	0	0	0	0	0	0	0
2023	Tennessee	3	2	6	3	3	1.0	8.0	7	1	0	0	0	0	0	0	0	0	0
NFL T	otals	67	54	277	183	94	32.0	220.5	134	31	2	0	0	0	8	3	2	0	4

PLAY	OFFS	TACKLES INTERCEPTIONS FU						FUN	/IBLE	S									
Year	Team	GP	GS	Tot	Solo	Asst	Sk	Yds	QBP	TFL	No	Yds	Lg	TD	PD	FF	FR	Yds	SpT
2019	Tennessee	3	3	8	6	2	1.0	1.0	8	1	0	0	0	0	1	0	0	0	0
2020	Tennessee	1	1	10	8	2	2.0	0.0	4	1	0	0	0	0	0	0	0	0	0
2021	Tennessee	1	1	6	3	3	1.5	11.5	5	1	0	0	0	0	0	0	0	0	0
NFL Totals 5 5		24	17	7	4.5	12.5	17	3	0	0	0	0	1	0	0	0	0		

Tackles - 8 (Three times, last vs. Buffalo 10/18/21) Sacks - 2 (Three times, last vs. Buffalo 10/18/21)

Quarterback Pressures - 12 vs. Indianapolis (9/26/21)

Interceptions - 1 (Twice, last vs. Jacksonville 9/20/20)

Forced Fumbles - 1 (Three times, last at Indianapolis 10/31/21)

Fumble Recovery - 1 (Twice, last vs. Tampa Bay 10/27/19)

Passes Defensed - 2 vs. Jacksonville (9/20/20)

# **Playoff Single-Game Highs**

Tackles - 10 vs. Baltimore (1/10/21)

Sacks - 2 vs. Baltimore (1/10/21)

Quarterback Pressures - 5 vs. Cincinnati (1/22/22)

Passes Defensed - 1 at New England (1/4/20)



# 62 COREY LEVIN

CENTER/GUARD • 6'4" • 307 LBS • COLLEGE: CHATTANOOGA ACQUIRED: FREE AGENT - 2021 • NFL EXPERIENCE (NFL/TITANS): 5/5 HOMETOWN: DACULA, GA.

GAMES PLAYED/GAMES STARTED: 47/4 (PLAYOFFS: 1/0)

PRO: The Titans originally selected Corey Levin in the sixth round (217th overall) of the 2017 NFL Draft. He re-joined the Titans in 2021 after being claimed off waivers from the N.Y. Jets. The 6-foot-4-inch, 307-pounder has the versatility to play along the offensive line at both guard and center. A native of Dacula, Ga., Levin has also spent time with the Denver Broncos, Chicago Bears and New England Patriots.

#### **CAREER HIGHLIGHTS:**

• In 2022, Levin appeared in all 17 games for the first time in his career and started the final three contests at center.

#### **TITANS TIDBITS:**

- · Levin is the first member of his immediate family to graduate from college.
- A multi-sport athlete in high school, Levin also competed in baseball as a pitcher and third baseman.
- A four-year starter at Chattanooga, Levin first began playing football at age five.

#### **CAREER TRANSACTIONS:**

- The Dacula, Ga., native was selected by the Titans in the sixth round (217th overall) of the 2017 NFL Draft.
- Waived by the Titans on Aug. 31, 2019.
- Claimed off waivers by the Denver Broncos on Sept. 1, 2019.
- Waived by the Broncos on Sept. 14, 2019 and signed to the team's practice squad three days later.
- Signed by the Chicago Bears to their active roster from the Broncos' practice squad on Nov. 30, 2019.
- · Released by the Bears on Sept. 9, 2020.
- Signed by the New England Patriots to their practice squad on Sept. 9, 2020.
- Released by the Patriots from their practice squad on Sept. 11, 2020.
- Signed by the N.Y. Jets as a free agent on April 8, 2021.
- Released by the Jets on Aug. 30, 2021.
- · Claimed off waivers by the Titans on Sept. 1, 2021.
- Released by the Titans on Sept. 6, 2021 and signed to the team's practice squad two days later.
- Signed by the Titans to their active roster from the practice squad on Oct. 8, 2021.

### **SEASON RECAPS:**

### 2023 (2/0 - Tennessee):

- At New Orleans (9/10), dressed but did not see action.
- Against L.A. Chargers (9/17), made his season debut as a reserve on special teams.
- At Cleveland (9/24), saw limited action as a reserve on special teams.

2022 (17/3 - Tennessee): Saw action in all 17 games while starting the final three contests at center.

- At Buffalo (9/19), saw significant action as a reserve at center in the second half.
- At L.A. Chargers (12/18), saw action as a reserve at right guard after Nate Davis left the game with an injury.
- Against Houston (12/24), started at center for the first time in his career and blocked for Derrick Henry to rush for 126 yards on 23 carries with a touchdown.
- · Against Dallas (12/29), started at center.
- At Jacksonville (1/7), started at center and helped open holes for Derrick Henry to amass 109 rushing yards.

**2021 (12/0, 1/0 - Tennessee):** Saw action as a reserve in 12 games. Spent the first four weeks of the season on the team's practice squad. Dressed but did not play in one game. Played as a reserve in the postseason contest.

- At Jacksonville (10/10), entered the game at left guard in the third quarter after Rodger Saffold left the contest with an injury.
- Against Houston (11/21), saw limited action as a reserve on special teams and one snap as an extra tight end.
- At New England (11/28), played as a reserve at center for the final series.
- Against Cincinnati (1/22), made his postseason debut as a reserve on special teams.

2020 (0/0 - New England): Spent two days on the Patriots' practice squad.

**2019 (0/0 - Denver; 0/0 - Chicago):** Was inactive for the regular season opener with the Broncos and then spent the next 10 weeks on the team's practice squad. Signed by the Bears to their active roster from the Broncos' practice squad. Was inactive for three contests and did not play in the regular season finale for the Bears.

**2018 (16/1 - Tennessee):** Played in all 16 games with a start at left guard. Saw action in his first career NFL game at Miami (9/9/18). Made his first career NFL start at L.A. Chargers in London (10/21/18).

- At Miami (9/9), made his NFL debut as a reserve on special teams.
- At Jacksonville (9/23), saw action as a reserve for two snaps at left guard when Quinton Spain left the game briefly.
- Against Baltimore (10/14), entered the game as a reserve at left guard after Quinton Spain left the contest in the third quarter with an injury.
- At Los Angeles Chargers in London (10/21), made his first career NFL start at left guard and helped block for Titans' ball carriers to gain 164 yards on the ground.
- Against N.Y. Jets (12/2), entered the game at the start of the third quarter at center.
- Against Jacksonville (12/6), played limited snaps as a reserve at center.
- Against Washington (12/22), played limited snaps as an extra offensive lineman and on special teams.
- Against Indianapolis (12/30), entered the game late in the fourth quarter at left guard after Quinton Spain left the contest with an injury.

**2017 (0/0, 0/0 - Tennessee):** Did not play in two games and was inactive for 14 contests. Was inactive for both postseason games.

- Against Baltimore (11/5), suited up but did not play.
- Against Cincinnati (11/12), did not play.

#### **COLLEGE:**

- In four seasons at Chattanooga (2013-16), Levin appeared in 52 career games with 51 starts, 45 of which were consecutive. A three-year starter on the offensive line, Levin proved his versatility making starts at left guard and at both left and right tackle. Three of Chattanooga's top five rushing totals in school history came with Levin starting on the offensive line, and he is one of only five three-time All-Americans in school history.
- As a senior (2016), started all 13 games with 12 coming at left guard and one at right tackle. Named first-team All-American by the American Football Coaches Association and earned second-team All-American honors from the Associated Press. Also named first team All-SoCon by the league's coaches and media for the second consecutive year.
- As a junior (2015), started all 13 games with seven starts at left tackle and six at left guard. Named first-team All-American by the AFCA and second-

team All-American by the Associated Press. Earned the Jacobs Blocking Award for the second consecutive year and became the first player in Chattanooga history to win that honor twice.

- As a sophomore (2014), started all 14 games with three starts at left tackle and 11 at left guard. Earned the Jacobs Blocking Award given to the top offensive lineman in the Southern Conference and was the first Moc to win the award since 1983. Named first-team All-SoCon by the league's coaches and media and earned third-team All-American honors by Sports Network.
- As a redshirt freshman (2013), appeared in all 12 games with 11 starts at left tackle. Named to the Southern Conference All-Freshman Team as well as the College Sports Journal FCS National All-Freshman Second Team.
- · As a freshman (2012), redshirted.
- Graduated from Chattanooga in December 2016 with a degree in exercise science.

#### PERSONAL:

- Attended Dacula (Ga.) High School where he was named team captain and made the Gwinnett County All-Star team.
- · Son of Grant and Linda Levin.
- Has three older sisters, Jennifer, Heather and Tiffany.
- His late father, Grant, played golf at Florida International.
- List of favorites: (TV shows) "Shameless" and "True Detective: Season 1"; (movie) "Varsity Blues"; (musician) Travis Scott; (athlete as a child) Ed Reed; and (food) pizza.
- Follow Levin on Twitter and Instagram at @Coreylevin62.
- Born Corey Michael Levin on Aug. 12, 1994 in Dacula, Ga.

# **COREY LEVIN'S NFL STATISTICS**

REGULAR SEASON												
Year	Team	GP	GS									
2017	Tennessee	0	0									
2018	Tennessee	16	1									
2019	DEN/CHI	0	0									
2020	New England	Prac	Squad									
2021	Tennessee	12	0									
2022	Tennessee	17	3									
2023	Tennessee	2	0									
NFL T	NFL Totals 47 4											

#### **PLAYOFFS**

Year	Team	GP	GS	
2017	Tennessee	0	0	
2021	Tennessee	1	0	
NFL T	otals	1	0	


#### **Starts Breakdown:**

DECILIAD SEASON

2018 - LG 1; 2022 - C 3

#### **Additional Career Statistics**

Misc. Tackles - 1 (2018), 1 (2022)



# H WILL LEVIS

QUARTERBACK • 6'4" • 229 LBS • COLLEGE: KENTUCKY

**ACQUIRED: 2ND ROUND - 2023** 

NFL EXPERIENCE (NFL/TITANS): ROOKIE • HOMETOWN: MADISON, CONN

GAMES PLAYED/GAMES STARTED: 1/0 (PLAYOFFS: 0/0)

PRO: The Titans selected Will Levis in the second round (33rd overall) of the 2023 NFL Draft. The 6-foot-4-inch, 229-pounder is a strong-armed signal caller that displays leadership under center, accuracy from the pocket and grit as a runner. A native of Madison, Conn., he spent two seasons at Kentucky, after transferring from Penn State. During his two seasons as the Wildcats' starting signal caller, he directed the program to 17 victories and a pair of bowl appearances. He was the fourth quarterback drafted in 2023 after the Titans traded up in the second round to select him.

#### **CAREER HIGHLIGHTS:**

- Levis finished his career with a 17-7 record as a starter at Kentucky, tying Terry Wilson for the second-most quarterback wins since 1993.
- In two seasons at Kentucky, Levis completed 418 of 636 passes for 5,233 yards with 43 passing touchdowns and 11 rushing scores.
- Levis, a two-time team captain for the Wildcats, notched six 300-yard passing games at Kentucky, the fourth-most in school history.

#### TITANS TIDBITS:

- Levis comes from a family of athletes. His great grandfather, Alva Kelley, was an All-America football player at Cornell University and won a National Championship in 1939. His mother, Beth Kelley Levis, was two-time All-America soccer player at Yale and has been inducted into the Connecticut Girls' Soccer Association Hall of Fame. His father, Mike, was a tight end at Denison University. His uncle, David Kelley, also was an Academic All-America football player at Yale.
- Levis has used his platform to make a difference in the community. He set up a Cameo campaign to raise money for flood victims in eastern Kentucky in 2022 and organized an autograph signing with fellow teammates to gather funds for tornado victims in western Kentucky in 2021. He has also volunteered with Amachi, an organization that aims to assist children affected by incarceration.
- The best advice Levis has ever received is "never give up." His grandfather used to end every sentence he ever had with him with those words and it took him a while to realize how meaningful they are, but he now uses it as his personal mantra. It is the impetus behind the tattoo on his arm "2nd Chronicles 15:7." The verse says, "But as for you, stay strong and do not give up, for your effort will be rewarded."
- Levis grew up a fan of all the Boston-area sports teams and considers himself a diehard Red Sox supporter. As a Patriots fan growing up, he went to training camp and got an autograph from his current head coach and Patriots Hall of Famer Mike Vrabel.

#### **CAREER TRANSACTIONS:**

• The Madison, Conn., native was selected by the Titans in the second round (33rd overall) of the 2023 NFL Draft.

#### **SEASON RECAPS:**

### 2023 (1/0):

- At New Orleans (9/10), was inactive as the third quarterback.
- Against L.A. Chargers (9/17), was inactive as the third quarterback.
- At Cleveland (9/24), was inactive as the third quarterback.

#### **COLLEGE:**

 Played two seasons at Kentucky after spending his first three collegiate seasons at Penn State. In four total seasons on the field, he appeared in 39 games with 26 starts, completing 479 of 738 passes for 5,876 yards with 46 passing touchdowns. Totaled 312 rushes for 742 yards with 17

rushing scores. Levis finished his career with a 17-7 record as a starter at Kentucky, tying Terry Wilson for the second-most quarterback wins since 1993. Accounted for 54 total touchdowns at Kentucky (43 passing and 11 rushing) and tallied 5,233 passing yards for the Wildcats, finishing sixth on the program's all-time list.

**AS A SENIOR (2022),** started 11 games at quarterback and connected on 185 of 283 passes for 2,406 yards with 19 passing scores, while ranking fourth in the SEC in pass efficiency (151.9). Finished fifth in the SEC with 19 passing scores.

- Against Miami (Ohio) (9/3), completed 21 of 32 passes for 303 yards and three touchdowns in the season opener. Became the second quarterback in UK history with 300-yard passing games in consecutive season openers.
- At Florida (9/10), helped lead a come-from-behind 26-16 victory after completing 13 of 24 passes for 202 yards and one touchdown, while also rushing for a score.
- Against Youngstown State (9/17), completed 27 of 35 passes for a season-high 377 yards with two touchdowns and a rushing score.
- Against Northern Illinois (9/24), connected on 18 of 26 passes for 303 yards and four touchdowns. Became the first Kentucky quarterback with at least three passing touchdowns of 40 or more yards in the same game since 2016.
- At Missouri (11/5), completed 13 of 19 passes for 170 yards and all three Kentucky touchdowns in the Wildcats' 21-17 come-from-behind win. Trailing 17-14 with 8:04 to go, he led Kentucky on a 58-yard game-winning touchdown drive. Completed all three passes for 51 yards on the winning march, including the 22-yard touchdown on a 3rd-and-11 play.
- Against Louisville (11/26), completed 11 of his 19 passes for 188 yards and two touchdowns in the win, becoming the third UK starting quarterback to defeat Louisville in back-to-back games.

AS A JUNIOR (2021), transferred from Penn State to Kentucky and was elected a team captain for his initial campaign with the Wildcats. Started in all 13 games and helped lead UK to 10 wins for the fourth time in school history. Totaled 3,203 yards total offense, the seventh player in school history to reach 3,000 yards of total offense in a season. Completed 233 of 353 passes for 2,826 yards and 24 passing scores. Registered 107 rushes for 376 yards and a team-high tying nine rushing touchdowns. Ranked in the top 10 in several statistical categories in the SEC, including fourth in offense touchdowns (33), fifth in pass completions (233) and sixth in total offensive yards (3,203), total passing yards (2,827), pass attempts (353) and passing touchdowns (24).

- Registered two games (against Louisiana State and Tennessee) with three passing touchdowns and two rushing touchdowns in the same game, the only Wildcat ever to do so.
- Against Louisiana-Monroe (9/4), completed 18 of 26 passes for 367 yards and four touchdowns in the season opener, notching career-highs for completions, yards and touchdowns, in his first career start at Kentucky. Marked the most passing yards for a Kentucky player in his first game as a Wildcat.
- Against Louisiana State (10/9), named the FBS National Offensive Player of the Week by the Walter Camp Football Foundation, selected to the Davey O'Brien Award's Great 8 list and earned College Football Performance Awards National Performer of the Week honorable mention after accounting for Kentucky's first five touchdowns in the Wildcats' 42-21 win over the Tigers. Connected on 14 of 17 passes (82.4 percent) for 145 yards with three touchdowns. Rushed 11 times for a net 75 yards and two scores.
- Against Tennessee (11/6), accounted for 419 yards total offense and five

touchdowns. Completed 31 of 49 passes for a then career-high 372 yards and three touchdowns. Rushed 15 times for a net 47 yards and two scores.

- Against New Mexico State (11/20), completed 21 of 31 passes for a career-high 419 yards and a career-high-tying four passing touchdowns.
   His 79-yard pass to Wan'Dale Robinson marked the longest completion of his career and longest for UK since 2014.
- At Louisville (11/27), received The Manning Award Quarterback of the Week, the Howard Schnellenberger Award as the Most Valuable Player of the Governor's Cup game and was named College Football Performance Awards National Performer of the Week honorable mention for the second time after completing 14 of 18 passes for 149 yards and rushing 14 times for a career-high 113 yards with a career-best four rushing scores.
- **AS A SOPHOMORE (2020)**, played in eight games with one start at quarterback for Penn State and connected on 33 of 55 passes for 421 yards with a score. Rushed 82 times for 260 yards with three touchdowns.
- Against lowa (11/21), earned his first starting assignment and completed 14 of 31 passes for 219 yards, including a 74-yard completion.
- At Michigan (11/28), rushed for 25 yards on six carries with a two-yard rushing touchdown, helping the Nittany Lions win 27-17 in "The Big House."
- **AS A REDSHIRT FRESHMAN (2019),** appeared in seven games with one start at quarterback for Penn State. Completed 28 of 47 passes for 223 yards with two touchdowns and two interceptions. Totaled 213 rushing yards on 51 carries with three scores.
- Earned the team's High Academic Average (cumulative GPA), along with teammate Black Gillikin.

#### AS A FRESHMAN (2018), redshirted at Penn State.

 Graduated in May of 2021 from Penn State's Smeal College of Business in three years with a degree in finance. Graduated with a master's degree in finance from Kentucky's Gatton School of Business and Economics in December of 2022.

#### PERSONAL:

- Was a three-year letter winner at Xavier (Middletown, Conn.) High School.
- As a senior captain (2017), earned second-team Walter Camp All-Connecticut honors after breaking Xavier's records for passing yards (2,793), passing touchdowns (27) and completions in a season.
- Named the Hartford Courant's Offensive Player of the Year and an All-Courant first-team selection.
- As a junior (2016), registered 1,972 passing yards with 19 passing touchdowns and six rushing touchdowns.
- Carried a 4.0 grade-point average during his prep career, winning the

Brother Celestine Academic Award, while also being chosen as an All-SCC Tier 1 academic athlete in 2017.

- Member of the National Honor Society and was a Ryken Scholar.
- · Also lettered in baseball at Xavier.
- Son of Beth and Michael Levis and has three younger sisters: Kelley, Jilllian and Claire.
- Follow Levis on Twitter, Instagram and TikTok at @will\_levis.
- Born Will Donovan Levis on June 27, 1999 in Newton, Mass.

	WILL LEVIS' COLLEGE STATISTICS														
PASSING												R	USHING		
Year	Team	GP/GS	Att	Cmp	Pct	Yds	Yd/Att	TD	INT	Lg	Att	Yds	Avg.	Lg	TD
2019	Penn State	7/1	47	28	59.6	223	4.74	2	2	44t	51	213	4.2	49	3
2020	Penn State	8/1	55	33	60.0	421	7.65	1	0	74	82	260	3.2	14	3
2021	Kentucky	13/13	353	233	66.0	2,826	8.01	24	13	79	107	376	3.5	33	9
2022	Kentucky	11/11	283	185	65.4	2,406	8.50	19	10	70t	72	-107	-1.5	24	2
Colleg	ge Totals	39/26	738	479	64.9	5,876	7.96	46	25	79	312	742	2.4	49	17

#### Single-Game Highs

Attempts - 49 vs. Tennessee (11/6/21)

Completions - 32 at Georgia (10/16/21)

Passing Yards - 419 vs. New Mexico State (11/20/21)

Touchdown Passes - 4 (Three times, last vs. Northern Illinois 9/24/22)

Long Completion - 79 vs. New Mexico State (11/20/21)

Rushing Attempts - 18 (Twice, last at Nebraska 11/14/20)


Rushing Yards - 113 at Louisville (11/27/21)

Rushing Touchdowns - 4 at Louisville (11/27/21)

Rushing Long - 49 vs. Rutgers (11/30/19)

2023 Tennesser  Date  Sept 10 @  Sept 17  Sept 24 @  Oct 1  Oct 8 @  Oct 15	Opp NO LAC Cle	W/L L W	P/S IA	Att	Cmp		SSING												
Sept 10 @ Sept 17 Sept 24 @ Oct 1 Oct 8 @ Oct 15	NO LAC Cle	L	IA	Att	Cmp	D-4								ı	RI	JSHING			COMBINED RUSH + PASS
Sept 17 Sept 24 @ Oct 1 Oct 8 @ Oct 15	LAC Cle	L W				Pct	Yds Yds/Att	TD	Int	Lg	Sk	Lst	Rating	Att	Yds	Avg	Lg	TD	Yards Touchdowns
Sept 24 @ Oct 1 Oct 8 @ Oct 15	Cle	W																	
Oct 1 Oct 8 @ Oct 15			IA																
Oct 8 @ Oct 15	0.	L	IA																1
Oct 15	Cin																		1
	Ind																		
	Bal																		
Oct 29	Atl																		
Nov 2 @	Pit																		1
Nov 12 @	TB																		
Nov 19 @	Jax																		
Nov 26	Car																		
Dec 3	Ind																		1
Dec 11 @	Mia																		1
Dec 17	Hou																		1
Dec 24	Sea																		ĺ
Dec 31 @	Hou																		ĺ
Jan 6/7	Jax																		
Totals		1-2	0/0	0	0	-	0 -	0	0	0	0	0	-	0	0		0	0	0
												-		•	•		•	•	l *

			W	ILL L	EVIS'	NFL	ST/	ATIS	TICS	•						
REGULAR SEASON				PASSI	NG								RUS	HING		
Year Team GP/GS	Att	Cmp	Pct	Yds	Yd/Att	TD	INT	Lg	Sk	Yds	Rat	Att	Yds	Avg	Lg	TD
2023 TEN 0/0	0	0	-	0	-	0	0	0	0	0	-	0	0	-	0	0
NFL Totals 0/0	0	0	-	0	-	0	0	0	0	0	-	0	0	-	0	0
Regular Season Career	reco	rd as sta	arter: 0	-0 (.000	))											
Single-Game Highs Attempts - Completions - Passing Yards - Touchdown Passes - Long Completion - Completion Percentage -	-					Ri Lo Ri M	ushes ushing ong Ru ushing dditior isc. Ta umble	Yards sh - Touch nal Sta	ndown atistic	<u>s</u>						



# POGER McCREARY

CORNERBACK • 5'11" • 190 LBS • COLLEGE: AUBURN

ACQUIRED: 2ND ROUND - 2022 • NFL EXPERIENCE (NFL/TITANS): 2/2

**HOMETOWN: MOBILE, ALA.** 

GAMES PLAYED/GAMES STARTED: 20/18 (PLAYOFFS: 0/0)

PRO: The Titans selected Roger McCreary in the second round (35th overall) of the 2022 NFL Draft. The 5-foot-11-inch, 190-pounder is a physical, athletic cornerback that is known for always being around the ball. As a rookie in 2022, McCreary was one of three players on the team to start all 17 games, and he became the first Titans rookie cornerback since 2017 to start every game. He finished third on the Titans defense with 85 tackles, ranked second with eight passes defensed, and added one interception, two tackles for loss and one quarterback pressure. The Mobile, Ala., native was a two-year starter at Auburn and notched an impressive 22 passes defensed, including four interceptions, during his final two collegiate campaigns.

### **CAREER HIGHLIGHTS:**

 In 2022, McCreary was one of only three rookie cornerbacks in the NFL to start all 17 games. He finished third on the team with 85 tackles, and ranked second on the squad with eight passes defensed, which included an interception.

### **TITANS TIDBITS:**

- McCreary's pregame ritual in college was eating two plates of baked beans with sugar the night before a game. The tradition started when he got to Auburn and he says Bush's baked beans are his favorite.
- His uncle, Angelo James, was a defensive back for the Philadelphia Eagles.

## **CAREER TRANSACTIONS:**

• The Mobile, Ala., native was selected by the Titans in the second round (35th overall) of the 2022 NFL Draft.

### **SEASON RECAPS:**

2023 (3/1): Has tied for the team lead in sacks once in 2023 (at CLE).

- At New Orleans (9/10), saw significant action as a reserve at cornerback.
- Against L.A. Chargers (9/17), started at cornerback and collected six tackles, including a stop for loss. Teamed with Azeez Al-Shaair to stuff Joshua Kelley for a two-yard loss on a rush off right tackle in the opening stanza.
- At Cleveland (9/24), played as a reserve at cornerback and finished second on the team with 10 tackles, including his first career sack and two quarterback pressures. Combined with Azeez Al-Shaair to stonewall Jerome Ford for no gain on a rush off left guard in the opening stanza. Posted his first career sack by dropping Deshaun Watson for an eight-yard loss in the third stanza.

2022 (17/17): Started all 17 games at cornerback as a rookie and ranked third on the team with 85 tackles. Finished second on the squad with eight passes defensed. Registered an interception, two stops for loss and a quarterback pressure. Was one of three players on the team to start all 17 games, and he became the first Titans rookie cornerback since 2017 to start every game. Led or tied for the team lead in tackles three times in 2022 (at BUF, vs. LV, at IND). Led or tied for the team lead in passes defensed three times in 2022 (vs. LV, at LAC, at JAX).

- Against N.Y. Giants (9/11), made his NFL debut as a starter at cornerback and posted two tackles.
- At Buffalo (9/19), started at cornerback and led the team with a careerbest 11 tackles. Stuffed Zach Moss for no gain on a rush off right end in the opening stanza.

- Against Las Vegas (9/25), started at cornerback and led the team with 10 tackles to go along with his first career pass defensed. Defended a pass intended for Keelan Cole in the end zone on third-and-10 late in the fourth quarter.
- At Indianapolis (10/2), tied for the team lead with seven tackles, including a stop for loss. Teamed with Kevin Byard to stop Parris Campbell for a two-yard loss on a short pass in the third quarter. Stuffed Nyheim Hines for a three-yard loss on a short pass in the final stanza.
- At Kansas City (11/6), produced eight tackles and collected his first career interception. Teamed with Jeffery Simmons to stuff Clyde Edwards-Helaire for no gain on a rush off right tackle late in the first quarter. Notched his first career interception by picking off a Patrick Mahomes pass intended for Travis Kelce in the third quarter.
- At Green Bay (11/17), registered six tackles, including a stop for loss. Combined with Sam Okuayinonu to stuff Aaron Jones for a four-yard loss on a rush off right end in the third quarter.
- Against Cincinnati (11/27), collected two tackles with a pass defensed. Halted a Bengals' drive by breaking up a third-and-six pass intended for Hayden Hurst in the second stanza.
- At L.A. Chargers (12/18), recorded three tackles and a team-high two passes defensed. Ended a potential Chargers' scoring drive by catching a Justin Herbert pass and lateraling it to Joshua Kalu before landing out of bounds which resulted in an interception in the end zone right before halftime. Forced a Chargers' punt by breaking up a third-and-eight pass intended for Mike Williams in the third quarter.
- At Jacksonville (1/7), totaled a tackle and a pass defensed. Forced the Jaguars to settle for a field goal by breaking up a third-and-three pass intended for Christian Kirk in the end zone on the first play of the fourth quarter.

## **COLLEGE:**

- During four seasons at Auburn, McCreary appeared in 43 games with 23 starts and posted 135 tackles, six interceptions, 35 passes defensed, 10 stops for loss, a forced fumble and two fumble recoveries.
- As a senior (2021), started 12 games at cornerback and collected 49 tackles, two interceptions, a sack, two stops for loss and a team-best 16 passes defensed. Named a first-team All-America by The Athletic, Associated Press, ESPN and Reese's Senior Bowl. Was a Bednarik Award semifinalist
- As a junior (2020), started 10 games at cornerback and amassed 45 tackles, three interceptions, seven stops for loss, six passes defensed and a forced fumble. Named SEC Academic Honor Roll.
- As a sophomore (2019), played in 13 games with a start at cornerback and posted 36 tackles, an interception, 12 passes defensed, a stop for loss and a fumble recovery.
- As a true freshman (2018), saw action in seven games and registered five tackles and a pass defensed.
- Graduated with a degree in interdisciplinary studies in August 2021 from Auburn.

- Attended Williamson (Mobile, Ala.) High School.
- As a senior (2017), named first-team Class 5A All-State after collecting eight interceptions and more than 100 tackles. Also had more than 2,100

offensive yards and was named Optimist Club Player of the Year.

- Also participated in track and field, basketball and baseball.
- Enjoys bowling and playing golf.
- Has two dogs Trouble (Boxer) and Ash (Yorkie/Shih Tzu mix).
  Follow McCreary on Twitter at @RogerJamez and on Instagram at @rod\_james251.
- Son of Felicia James and has a sister, Tadaisha.
- Born Roger Lee McCreary on Feb. 10, 1999 in Mobile, Ala.

2022 Ter	nnessee '	Titans	;																2023 Te	nessee 1	Titans	;														
Date	Opp	W/L	P/S	Tot S	olo A	sst	Sk ·	- Yds	QBP	TFL	Int-	/ds -	TD F	D	FF I	FR - Y	ds S	pT	Date	Opp	W/L	P/S	Tot S	olo As	st	Sk	- Yds	QBP	TFL	Int-	Yds ·	TD I	PD I	FF FI	R - Yd	s S
Sept 11	NYG	L	S	2	1	1	0.0	0.0	0	0	0	0	0	0	0	0	0	0	Sept 10	@ NO	L	р	0	0	0	0.0	0.0	0	0	0	0	0	0	0	0	0
Sept 19	@ Buf	L	S	11	11	0	0.0	0.0	0	0	0	0	0	0	0	0	0	0	Sept 17	LAC	W	S	6	4	2	0.0	0.0	0	1	0	0	0	0	0	0	0
Sept 25	LV	W	S	10	9	1	0.0	0.0	0	0	0	0	0	1	0	0	0	0	Sept 24	@ Cle	L	р	10	5	5	1.0	8.0	2	1	0	0	0	0	0	0	0
Oct 2	@ Ind	W	S	7	5	2	0.0	0.0	0	1	0	0	0	0	0	0	0	0	Oct 1	Cin																
Oct 9	@ Was	W	S	2	2	0	0.0	0.0	1	0	0	0	0	0	0	0	0	0	Oct 8	@ Ind																
Oct 23	Ind	W	S	5	5	0	0.0	0.0	0	0	0	0	0	1	0	0	0	0	Oct 15	Bal																
Oct 30	@ Hou	W	S	6	4	2	0.0	0.0	0	0	0	0	0	0	0	0	0	0	Oct 29	Atl																
Nov 6	@ KC	L	S	8	6	2	0.0	0.0	0	0	1	4	0	1	0	0	0	0	Nov 2	@ Pit																
Nov 13	Den	W	S	5	3	2	0.0	0.0	0	0	0	0	0	0	0	0	0	0	Nov 12	@ TB																
Nov 17	@ GB	W	S	6	4	2	0.0	0.0	0	1	0	0	0	0	0	0	0	0	Nov 19	@ Jax																
Nov 27	Cin	L	S	2	2	0	0.0	0.0	0	0	0	0	0	1	0	0	0	0	Nov 26	Car																
Dec 4	@ Phi	L	S	4	4	0	0.0	0.0	0	0	0	0	0	0	0	0	0	0	Dec 3	Ind																
Dec 11	Jax	L	S	5	4	1	0.0	0.0	0	0	0	0	0	0	0	0	0	0	Dec 11	@ Mia																
Dec 18	@ LAC	L	S	3	2	1	0.0	0.0	0	0	0	0	0	2	0	0	0	0	Dec 17	Hou																
Dec 24	Hou	L	S	5	4	1	0.0	0.0	0	0	0	0	0	0	0	0	0	0	Dec 24	Sea																
Dec 29	Dal	L	S	3	3	0	0.0	0.0	0	0	0	0	0	1	0	0	0	0	Dec 31	@Hou																
Jan 7	@ Jax	L	S	1	1	0	0.0	0.0	0	0	0	0	0	1	0	0	0	0	Jan 6/7	Jax																
Totals		7-10	17/17	85	70	15	0.0	0.0	1	2	1	4	0	8	0	0	0	0	Totals		1-2	3/1	16	9	7	1.0	8.0	2	2	0	0	0	0	0	0	0

				R	OGE	R M	cCR	EAR	Y'S	NFL	STA	TIST	rics	;					
REGUI	LAR SEASON	l		TAC	KLES						INT	ERCE	PTIOI	NS		FUN	/IBLES	S	
Year	Team	GP	GS	Tot	Solo	Asst	Sk	Yds	QBP	TFL	No	Yds	Lg	TD	PD	FF	FR	Yds	SpT
2022	Tennessee	17	17	85	70	15	0.0	0.0	1	2	1	4	4	0	8	0	0	0	0
2023	Tennessee	3	1	16	9	7	1.0	8.0	2	2	0	0	0	0	0	0	0	0	0
NFL To	otals	20	18	101	79	22	1.0	8.0	3	4	1	4	4	0	8	0	0	0	0

## **Single-Game Highs**


Tackles - 11 at Buffalo (9/19/22)

Interceptions - 1 at Kansas City (11/6/22)

Quarterback Pressures - 1 at Cleveland (9/24/23)

Tackles for Loss - 1 (Four times, last at Cleveland 9/24/23)

Passes Defensed - 2 at L.A. Chargers (12/18/22)



# 24 ELIJAH MOLDEN

CORNERBACK • 5'10" • 192 LBS • COLLEGE: WASHINGTON

**ACQUIRED: 3RD ROUND - 2021** 

NFL EXPERIENCE (NFL/TITANS): 3/3 • HOMETOWN: WEST LINN, ORE.

GAMES PLAYED/GAMES STARTED: 21/9 (PLAYOFFS: 1/1)

PRO: The Titans selected Elijah Molden in the third round (100th overall) of the 2021 NFL Draft. As a rookie, he appeared in 16 games with seven starts in the nickel defense. He was limited to two games because of injury in 2022. The 5-foot-10 inch, 192-pounder is a savvy and physical defender capable of playing multiple spots on defense. An instinctive player with a nose for the football, he totaled 153 tackles, five interceptions, 25 passes defensed, four forced fumbles and two fumble recoveries in 44 games at the University of Washington.

#### **CAREER HIGHLIGHTS:**

- As a rookie in 2021, Molden ranked fifth on the team and first among Titans rookies with 60 tackles and registered one interception for a touchdown. He was one of six NFL rookie defensive backs with at least 60 tackles and one interception.
- In 2020, Washington's football season was limited to four games due to the COVID-19 pandemic. Molden started all four contests and finished third on the squad with 26 tackles to go with one interception and two passes defensed.
- In June 2021, Molden was named by the Pac-12 as a Tom Hansen Conference Medal recipient. The prestigious honor is awarded annually to each Pac-12 member institution's outstanding senior male and female student-athlete based on the combination of performance and achievement in scholarship, athletics and leadership. This followed Molden winning the Washington football team's Guy Flaherty Award, which is given to the team's most inspirational player as voted by the players.
- In 2019, Molden set career highs with a team-high 79 tackles, four interceptions and three forced fumbles.

## TITANS TIDBITS:

- Molden comes from a football family. His father, Alex Molden, was inducted to the University of Oregon Hall of Fame and was an eight-year NFL cornerback with the Saints, Chargers and Lions after being selected by the Saints with the 11th overall draft pick in 1996. Elijah's older brother, Isaiah, played defensive line at Western Oregon.
- Molden is the second-oldest of eight children in his family. He has four brothers and three sisters.
- He is an avid reader and lists "Shoe Dog" by Phil Knight, "Tattoos on the Heart" by Greg Boyle, and "The Alchemist" by Paulo Coelho as three of his favorite books. He prefers hard copies of books as opposed to digital versions so that he can make notes and keep them in the books.

## **CAREER TRANSACTIONS:**

 The West Linn, Ore., native was selected by the Titans in the third round (100th overall) of the 2021 NFL Draft.

## **SEASON RECAPS:**

### 2023 (3/1):

- At New Orleans (9/10), played as a reserve at defensive back and tied fir the team lead with eight tackles to go along with a pass defensed. Defended a deep pass intended for Chris Olave on third-and-nine in the fourth quarter.
- Against L.A. Chargers (9/17), made his first career start as a saferty and collected four tackles. Registered a special teams tackle on coverage units.
- At Cleveland (9/24), played as a reserve at safety and tallied four tackles, including a stop for loss. Teamed with Kristian Fulton to stuff Deshaun Watson for no gain on a rush off left end in the first quarter.

2022 (2/1): Saw action in two games with a start at cornerback and

registered five tackles, a quarterback pressure and a stop for loss. Was inactive for two contests. Placed on injured reserve on Sept. 9, 2022 and missed the first eight games before being designated to return on Nov. 12, 2022. Placed on injured reserve on Dec. 7 and missed the final five contests

- Against Denver (11/13), made his season debut as a starter at cornerback and posted three tackles, including a stop for loss and a quarterback pressure.
- Against Cincinnati (11/27), played as a reserve at cornerback and collected two tackles.

2021 (16/7, 1/1): Saw action in 16 games with seven starts at cornerback and registered 60 tackles, including three stops for loss, six quarterback pressures, an interception returned for a touchdown, four passes defensed, a forced fumble, a fumble recovery and two special teams tackles. Missed one contest on the reserve/COVID-19 list. Started the postseason contest and collected two tackles. Tied for the team lead in tackles once in 2021 (vs. KC). Led the team in quarterback pressures twice (vs. HOU, at PIT). Tied for the team lead in passes defensed once (vs. HOU). Tied for the team lead in special teams tackles once (vs. BUF). Made his NFL debut against Arizona (9/12/21). Made his first career start against Buffalo (10/18/21).

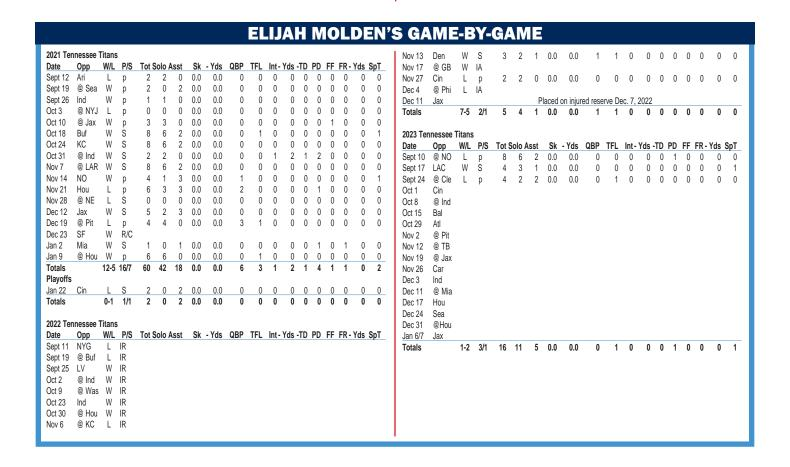
- Against Arizona (9/12), saw action in his first NFL contest as a reserve at nickelback and collected two tackles.
- At Seattle (9/19), played as a reserve at cornerback and posted two tackles. Teamed with Rashaan Evans to stuff Chris Carson for no gain on a rush off right end in the first quarter.
- At Jacksonville (10/10), saw action as a reserve at cornerback and compiled three tackles and a forced fumble. Forced a Dan Arnold fumble that was recovered by Kevin Byard and returned 30 yards for a touchdown early in the first quarter.
- Against Buffalo (10/18), made his first career start at cornerback and notched eight tackles, including a stop for loss. Registered a special teams tackle on coverage units. Stuffed Zack Moss for a three-yard loss on a rush off left end in the first quarter.
- Against Kansas City (10/24), started at cornerback and tied for the team lead with eight tackles.
- At Indianapolis (10/31), started at cornerback and posted two tackles and two passes defensed, including an interception return for a touchdown. Broke up a pass intended for Nyheim Hines in the fourth quarter. Gave the Titans a 31-24 lead with two-yard interception return for a touchdown off of Carson Wentz late in the fourth quarter.
- Against Houston (11/21), saw action as a reserve at cornerback and totaled six tackles, a team-best two quarterback pressures and a pass defensed. Ended a Texans' drive by breaking up a third-and-nine pass intended for Brevin Jordan along the sideline in the third quarter. Combined with Jayon Brown to stop Rex Burkhead for a two-yard loss on a rush up the middle in the third stanza.
- At Pittsburgh (12/19), saw significant action as a reserve at cornerback and notched four tackles, including a stop for loss and a team-high three quarterback pressures. Stonewalled Najee Harris for a five-yard loss on a rush off right tackle in the final stanza.
- Against San Francisco (12/23), missed the game on the reserve/COVID-10 list
- Against Miami (1/2), started at cornerback and notched a tackle, a pass defensed and his first career fumble recovery. Recovered a Tua Tagovailoa fumble at the Dolphins' 14-yard line in the first quarter. Deflected a pass intended for DeVante Parker in the second quarter.
- Against Cincinnati (1/22), started at nickelback in his postseason debut

and registered two tackles.

#### COLLEGE:

- In four seasons at the University of Washington, Molden appeared in 44 games with 20 starts. His totals included 153 tackles, seven tackles for loss, five interceptions, 25 passes defensed, four forced fumbles and two fumble recoveries. He earned first team All-Pac-12 honors on defense as a junior and senior and was named second team All-Pac-12 as an all-purpose/special teams player as a sophomore.
- As a senior (2020), started all four of the team's games in a shortened season due to the COVID-19 pandemic. Ranked third on the squad with 26 tackles and added one interception and two passes defensed. Earned first team All-Pac-12 honors for the second consecutive season. Named the university's male recipient of the Pac-12's Tom Hansen Conference Medal as well as the football team's defensive MVP and Guy Flaherty Award recipient as the team's most inspirational player. Honors also included second team All-American by Pro Football Focus, which also named him Pac-12 Player of the Year. He was a semifinalist for the Lott IMPACT Trophy.
- As a junior (2019), started all 13 games and led the team with 79 tackles, four interceptions, 17 passes defensed and three forced fumbles (tied). Added 5.5 tackles for loss and a fumble recovery. Honors included first team All-Pac-12, CoSIDA Academic All-District 8 team, second team Pro Football Focus All-America, first team Pro Football Focus All-Pac-12, first team Associated Press All-Pac-12 and Pac-12 Academic Honor Roll. Won the Husky Excellence Award and the 101 Club Academic Award. Named the MVP of the Las Vegas Bowl against Boise State (12/21) after totaling nine tackles, a half tackle for loss, a forced fumble and an interception in the win.
- As a sophomore (2018), played in all 14 games with three starts and totaled 29 tackles, five passes defensed, one forced fumble and one fumble recovery. Won the team's Most Outstanding Special Teams Player award and earned second team All-Pac-12 honors as an all-purpose/special teams player. Also named first team Academic All-Pac-12.
- As a true freshman (2017), played in all 13 games and registered 19 tackles, 0.5 tackles for loss and one pass defensed.
- Graduated from Washington in December 2020 with a degree in communications.

- · Married to Danelle.
- Attended West Linn (Ore.) High School, where he was named first team 6A All-State at cornerback and second team at running back as a senior in 2016. Also first team All-Three Rivers League at both positions and first team USA Today All-Oregon at defensive back, he helped lead the Lions to a 14-0 record, including five wins in the 6A state playoffs. Rushed for 702 yards and 10 touchdowns, caught 19 passes for 249 yards and six touchdowns, and added three interceptions.
- Listed by ESPN.com as the No. 213 overall prospect and as the No. 19 cornerback in the country, and as the No. 2 prospect in Oregon. Ranked the No. 151 overall recruit and No. 17 cornerback in the country by Scout.com, while 247sports.com listed him at No. 2 in Oregon, No. 25 in the nation at cornerback and No. 193 overall.
- As a junior in 2015, earned first team All-Three Rivers League on both sides of the ball.
- Follow Molden on Twitter and on Instagram at @elijahmolden24.
- Son of Christin and Alex Molden.
- Born Elijah Monroe Molden on Jan. 30, 1999 in New Orleans, La.



					ELIJ	AH N	IOL	DEN	'S N	FL S	TAT	ISTI	CS						
REGU	LAR SEASON			TAC	KLES						INT	ERCE	PTIO	NS		FUN	/IBLE	S	
Year	Team	GP	GS	Tot	Solo	Asst	Sk	Yds	QBP	TFL	No	Yds	Lg	TD	PD	FF	FR	Yds	SpT
2021	Tennessee	16	7	60	42	18	0.0	0.0	6	3	1	2	2t	1	4	1	1	0	2
2022	Tennessee	2	1	5	4	1	0.0	0.0	1	1	0	0	0	0	0	0	0	0	0
2023	Tennessee	3	1	16	11	5	0.0	0.0	0	1	0	0	0	0	1	0	0	0	1
NFL T	otals	21	9	81	57	24	0.0	0.0	7	5	1	2	2t	1	5	1	1	0	3

PLAY	OFFS			TAC	KLES						INT	ERCE	PTIO	NS		FUN	/IBLES	S	
Year	Team	GP	GS	Tot	Solo	Asst	Sk	Yds	QBP	TFL	No	Yds	Lg	TD	PD	FF	FR	Yds	SpT
2021	Tennessee	1	1	2	0	2	0.0	0.0	0	0	0	0	0	0	0	0	0	0	0
NFL T	otals	1	1	2	0	2	0.0	0.0	0	0	0	0	0	0	0	0	0	0	0

## Single-Game Highs

Tackles - 8 (Four times, last at New Orleans 9/10/23)

Interceptions - 1 at Indianapolis (10/31/21)

Passes Defensed - 2 at Indianapolis (10/31/21)

Tackles For Loss - 1 (Five times, last at Cleveland 9/24/23)

Forced Fumbles - 1 at Jacksonville (10/10/21)

Fumble Recoveries - 1 vs. Miami (1/2/22)

Quarterback Pressures - 3 at Pittsburgh (12/19/21)


Special Teams Tackles - 1 (Three times, last vs. L.A. Chargers 9/17/23)

## **Additional Statistics**

Touchdowns - 1 (2-yard interception return at Indianapolis, 10/31/21)

## **Playoff Single-Game Highs**

Tackles - 2 vs. Cincinnati (1/22/22)



# CHRIS MOORE

WIDE RECEIVER • 6'1" • 200 LBS • COLLEGE: CINCINNATI ACQUIRED: UNRESTRICTED FREE AGENT - 2023 (HOU) NFL EXPERIENCE (NFL/TITANS): 8/1 • HOMETOWN: TAMPA, FLA. GAMES PLAYED/GAMES STARTED: 92/13 (PLAYOFFS: 3/0)

PRO: The Titans signed free agent Chris Moore during the 2023 offseason to add experience and depth to the wide receiving corps. The 6-foot-1-inch, 200-pounder entered the NFL as a fourth-round draft pick of the Baltimore Ravens in 2016 and spent his first five seasons with the club amassing 47 receptions for 511 yards with four touchdowns. The University of Cincinnati product joined the Houston Texans as a free agent in 2021 and notched 69 catches for 775 yards with four receiving scores in two campaigns (2021-22). The Tampa, Fla., native has also excelled on special teams during his career having posted 21 career tackles and returned 46 kickoffs for 1,080 yards.

### **CAREER HIGHLIGHTS:**

- In 2022, Moore enjoyed one of his most successful seasons tallying career highs with 48 receptions and 548 receiving yards to go along with two receiving scores for the Texans.
- In his first season with the Texans in 2021, Moore registered a then career-high 21 catches for 227 receiving yards with two touchdowns.
- In 2018, Moore served as a key contributor on the Ravens' special teams, registering 22 kickoff returns for 491 yards. He also recorded a then career-high 19 catches for 196 yards and a score, helping Baltimore produce a then-single-season team-record 5,999 total net yards.

## **TITANS TIDBITS:**

- Moore has eight career receiving touchdowns during his NFL career, but he has also found the end zone in some unique ways. He has scored two touchdowns on the punt coverage unit, returning a blocked punt for a score and recovering a muffed punt snap in the end zone for a touchdown, both in 2016. He also recovered a teammate's fumble in the end zone for a touchdown in 2017.
- Moore owns an impressive sneaker collection. His favorites are the Jordan Playoff 12s. He has three pairs a golfing pair, a lawn work pair and a pair to go out in.

## **CAREER TRANSACTIONS:**

- The Tampa, Fla., native was originally selected by the Baltimore Ravens in the fourth round (107th overall) of the 2016 NFL Draft.
- Signed by the Ravens as an unrestricted free agent on March 24, 2020.
- Signed by the Houston Texans as an unrestricted free agent on March 24, 2021.
- Released by the Texans on Aug. 31, 2021 and signed to the team's practice squad a day later.
- Activated from the Texans' practice squad to the active roster standard elevation on Sept. 23, 2021.
- Activated from the Texans' practice squad to the active roster standard elevation on Oct. 9, 2021.
- Signed by the Texans to their active roster from the practice squad on Oct. 12, 2021.
- Signed by the Texans as an unrestricted free agent on March 24, 2022.
- Signed by the Titans as an unrestricted free agent on April 19, 2023.

### **SEASON RECAPS:**

## 2023 (3/0 - Tennessee):

- At New Orleans (9/10), made his Titans debut as a reserve at wide receiver and on special teams.
- Against L.A. Chargers (9/17), played as a reserve at wide receiver and hauled in a 49-yard reception. Got the Titans' final touchdown drive started with a 49-yard grab to the Chargers' 33-yard line in the fourth quarter.
- At Cleveland (9/24), saw action as a reserve at wide receiver and hauled

in two receptions for 41 yards. Hauled in a 33-yard bomb down the right sideline on fourth-and-five late in the second quarter.

**2022 (16/7 - Houston):** Played in 16 games with seven starts at wide receiver and tallied career highs in receptions (48) and receiving yards (548) to go along with two receiving scores. His 321 receiving differential from 2022 to 2021 was the 18th-highest among all NFL wide receivers. Was inactive for one contest.

- Against Philadelphia (11/3), started at wide receiver and snared four passes for 43 yards with a 13-yard touchdown reception from Davis Mills.
- At N.Y. Giants (11/13), posted three receptions for 70 yards.
- At Dallas (12/11), hauled in a career-high 10 passes for a career-best 124 yards, and led the team in both categories.

**2021 (12/1 - Houston):** Played in 12 games with one start in his first season with the Texans, posting a then career-high 21 catches for 227 receiving yards with two touchdowns. Posted five special teams stops. Spent the first two weeks on the Texans' practice squad. Was inactive for one contest and missed one game on the reserve/COVID-19 list.

- Against New England (10/10), recorded five receptions for a season-high 109 yards, which were both career highs. Caught a 67-yard touchdown pass from Davis Mills, the longest reception of his career and his first score as a member of the Texans.
- Against L.A. Chargers (12/26), caught four passes for 40 yards, his second-highest receiving yardage total of the season.
- Against Tennessee (1/9), tallied three receptions for 38 yards with a 28-yard touchdown pass from Davis Mills.

**2020 (3/0, 1/0 - Baltimore):** Appeared as a reserve in three regular season games and totaled two special teams tackles. Was inactive for the first six games of the season. Placed on injured reserve on Nov. 7 and missed seven games before being designated to return on Dec. 21. Saw action as a reserve in one postseason contest and was inactive for another.

**2019** (14/1, 1/0 - Baltimore): Played in 14 games with one start at wide receiver and caught three passes for 21 yards. Also returned four kickoffs for 81 yards and posted four special teams tackles on coverage units. Was inactive for two games. Played as a reserve in the postseason matchup and collected a special teams tackle.

**2018 (16/0, 1/0 - Baltimore):** Saw action in all 16 games for the first time and recorded a then career-high 19 catches for 196 yards with a touchdown. Served as a key contributor on special teams registering 22 kickoff returns for 491 yards and notching four special teams stops. Played in a reserve role in his first postseason contest and collected two special teams stops.

- Against Atlanta (12/2), caught a 21-yard pass from Sam Koch on a fake punt to help the Ravens convert on fourth down in the 26-16 win.
- Against Tampa Bay (12/16), caught a five-yard touchdown pass and logged a season-high 92 kickoff return yards.

**2017 (13/4 - Baltimore):** Appeared in 13 games with four starts at wide receiver and tallied 18 catches for 248 yards with three touchdowns, all of which set then career-high marks. Was also a key special teamer in which he returned 13 kickoffs for 346 yards (26.6 avg.) and posted a special teams stop. Was inactive for three contests.

- At Minnesota (10/22), caught his first career receiving touchdown on a 13-yard pass from Joe Flacco in the fourth quarter.
- Against Miami (10/26), recovered a Ryan Mallett fumble in the end zone

for a touchdown in a 40-0 win.

 At Pittsburgh (12/10), registered three catches for 48 yards with a touchdown. Hauled in a 30-yard touchdown from Joe Flacco in the second stanza.

**2016 (15/0 - Baltimore):** Saw action as a reserve in 15 games as a rookie and totaled seven receptions for 46 yards. Added seven kickoff returns for 162 yards (23.1 avg.) and four special teams tackles. Was inactive for one contest.

- Against Buffalo (9/11), made his NFL debut in Week 1 and caught one pass for 13 yards.
- At N.Y. Jets (10/23), scored his first-career touchdown, recovering a muffed snap in the end zone.
- Against Pittsburgh (11/6), scored a touchdown in his second-straight game, returning a blocked punt 14 yards for a score in the 21-14 victory.

### **COLLEGE:**

- Appeared in 50 games with 34 starts for the University of Cincinnati and totaled 119 receptions for 2,301 yards and 26 touchdowns over four seasons (2012-15). He left the school as the Bearcats' all-time leader in touchdown receptions and ranked sixth in receiving yards in program history.
- As a senior (2015), appeared in 12 games and caught 40 passes for 870 yards with seven touchdowns, while amassing a 21.8-yard per reception

average which was good for eighth-best nationally.

- As a junior (2014), played in 13 games and amassed 30 receptions for 673 yards and eight touchdowns. Set the NCAA FBS record for yards per reception average (73.7) when he totaled three receptions for 221 yards and three touchdowns (60, 83, 78 yards) against Ohio State (9/27).
- As a sophomore (2013), saw action in 13 games and made 45 receptions with nine touchdowns, both college career bests.
- As a redshirt freshman (2012), totaled four receptions for 113 yards and two touchdowns to go along with a special teams tackle.
- Redshirted during the 2011 season.
- Graduated with a criminal justice degree from Cincinnati.

- Attended Thomas Jefferson (Fla.) High School, where he led the team to an undefeated season and a Class 3A State Championship in 2010.
- As a senior (2010), tallied 49 receptions for 1,500 yards and 21 touchdowns, and led 3A District 8 in receiving yards, touchdowns and yards per catch
- Son of Jennifer Moore.
- Follow Moore on Instagram at @chris.moore.
- Born Christopher Moore on June 16, 1993, in Tampa, Fla.

						CH	RIS I	OON	RE'S	GAM	E-	BY-(	GAN	1E					
2016 Balt	imore	Ravens			RE	CEIVING				2018 Balt	imore	Pavons			DE	CEIVING			
Date		Орр.	W/L	P/S	No	Yds	Avg	Lg	TD	Date	iiiioi	Opp.	W/L	P/S	No	Yds	Avq	Lg	TD
Sept 11		Buf	W	р	1	13	13.0	13	0	Sept 9		Buf	W	р	1	5	5.0	- <b>5</b>	0
Sept 18	@	Cle	W	р	1	9	9.0	9	0	Sept 13	@	Cin	L	p	2	9	4.5	5	0
Sept 25	@	Jax	W	р	1	2	2.0	2	0	Sept 23	•	Den	W	p	0	0	0.0	0	0
Oct 2		Oak	L	р	1	6	6.0	6	0	Sept 30	@	Pit	W	p	1	19	19.0	19	0
Oct 9		Was	L	IA						Oct 7	@	Cle	L	p	1	20	20.0	20	0
Oct 16	@	NYG	L	р	0	0	0.0	0	0	Oct 14	@	Ten	W	p	3	12	4.0	6	0
Oct 23	@	NYJ	L	р	2	11	5.5	8	0	Oct 21		NO	L	p	1	14	14.0	14	0
Nov 6		Pit	W	р	0	0	0.0	0	0	Oct 28	@	Car	L	p	2	19	9.5	12	0
Nov 10		Cle	W	р	0	0	0.0	0	0	Nov 4		Pit	L	p	1	30	30.0	30	0
Nov 20	@	Dal	L	р	0	0	0.0	0	0	Nov 18		Cin	W	p	1	14	14.0	14	0
Nov 27		Cin	W	р	0	0	0.0	0	0	Nov 25		Oak	W	p	1	1	1.0	1	0
Dec 4		Mia	W	р	0	0	0.0	0	0	Dec 2	@	Atl	W	p	1	21	21.0	21	0
Dec 12	@	NE	L	р	1	5	5.0	5	0	Dec 9	@	KC	L	p	0	0	0.0	0	0
Dec 18		Phi	W	р	0	0	0.0	0	0	Dec 16		TB	W	p p	1	5	5.0	5t	1
Dec 25	@	Pit	L	р	0	0	0.0	0	0	Dec 22	@	LAC	W	p	1	8	8.0	8	0
Jan 01	@	Cin	L	р	0	0	0.0	0	0	Dec 30		Cle	W	p	2	19	9.5	10	0
Totals			8-8	15/0	7	46	6.6	13	0	Totals			10-6	16/0	19	196	10.3	30	1
										Playoffs									
2017 Balt	imore					CEIVING				Jan 6		LAC	L	р	0	0	0.0	0	0
Date		Орр.	W/L	P/S	No	Yds	Avg	Lg	TD	Totals			0-1	1/0	0	0	0.0	0	0
Sept 10	@	Cin	W	р	0	0	0.0	0	0										
Sept 17	_	Cle	W	IA						2019 Balt	imore	Ravens			RE	CEIVING			
Sept 24	@	Jax																	
Oct 1			L	р	0	0	0.0	0	0	Date		Орр.	W/L	P/S	No	Yds	Avg	Lg	TD
	_	Pit	L	ΙÀ	1	0 12	0.0 12.0	0 12	0	Date Sept 8	@	Opp. Mia	W/L W	<b>P/S</b>	<b>No</b>		<b>Avg</b> 0.0	<b>Lg</b> 0	<b>TD</b> 0
Oct 8	@	Oak	L W	IA IA	1	12	12.0	12	0							Yds			
Oct 15		Oak Chi	L W L	IA IA p	1	12 44	12.0 14.7	12 17	0	Sept 8 Sept 15 Sept 22	@	Mia	W	р	0	Yds 0	0.0	0	0 0 0
Oct 15 Oct 22	@	Oak Chi Min	L W L L	IA IA P S	1 3 2	12 44 36	12.0 14.7 18.0	12 17 23	0 0 1	Sept 8 Sept 15		Mia Ari	W W	p p	0	<b>Yds</b> 0 0	0.0 0.0	0	0
Oct 15 Oct 22 Oct 26	@	Oak Chi Min Mia	L W L L	IA IA P S	1 3 2 0	12 44 36 0	12.0 14.7 18.0 0.0	12 17 23 0	0 0 1 0	Sept 8 Sept 15 Sept 22		Mia Ari KC	W W L	р р р	0 0 0	9 0 0 0 0 0 0 0 0 0 0 0 0 0 0 0 0 0 0 0	0.0 0.0 0.0	0 0 0	0 0 0
Oct 15 Oct 22 Oct 26 Nov 5	@	Oak Chi Min Mia Ten	L W L L W	IA IA P S P	1 3 2 0 1	12 44 36 0 16	12.0 14.7 18.0 0.0 16.0	12 17 23 0 16	0 0 1 0	Sept 8 Sept 15 Sept 22 Sept 29	@	Mia Ari KC Cle	W W L L	р р р	0 0 0	7ds 0 0 0 0	0.0 0.0 0.0 0.0	0 0 0 0	0 0 0 0
Oct 15 Oct 22 Oct 26 Nov 5 Nov 19	@	Oak Chi Min Mia Ten GB	L W L W L	IA IA P S P P	1 3 2 0 1 0	12 44 36 0 16 0	12.0 14.7 18.0 0.0 16.0 0.0	12 17 23 0 16 0	0 0 1 0 0	Sept 8 Sept 15 Sept 22 Sept 29 Oct 6	@	Mia Ari KC Cle Pit Cin Sea	W W L L W W	р р р р	0 0 0 0 0 2 1	Yds 0 0 0 0 0 18 3	0.0 0.0 0.0 0.0 0.0	0 0 0 0 0 0 13 3	0 0 0 0 0 0
Oct 15 Oct 22 Oct 26 Nov 5 Nov 19 Nov 27	@	Oak Chi Min Mia Ten GB Hou	L W L W L W	IA IA P S P P S	1 3 2 0 1 0 3	12 44 36 0 16 0 37	12.0 14.7 18.0 0.0 16.0 0.0 12.3	12 17 23 0 16 0 22	0 1 0 0 0	Sept 8 Sept 15 Sept 22 Sept 29 Oct 6 Oct 13	@ @ @	Mia Ari KC Cle Pit Cin	W W L L W	p p p p p	0 0 0 0 0 2	Yds 0 0 0 0 0 18	0.0 0.0 0.0 0.0 0.0 9.0	0 0 0 0 0 0	0 0 0 0 0
Oct 15 Oct 22 Oct 26 Nov 5 Nov 19 Nov 27 Dec 3	@ @	Oak Chi Min Mia Ten GB Hou Det	L W L W L W	IA IA P S P P S P	1 3 2 0 1 0 3 3	12 44 36 0 16 0 37 32	12.0 14.7 18.0 0.0 16.0 0.0 12.3 10.7	12 17 23 0 16 0 22 23	0 0 1 0 0	Sept 8 Sept 15 Sept 22 Sept 29 Oct 6 Oct 13 Oct 20	@	Mia Ari KC Cle Pit Cin Sea NE Cin	W W L L W W W	p p p p s p	0 0 0 0 0 2 1	Yds 0 0 0 0 0 18 3	0.0 0.0 0.0 0.0 0.0 9.0 3.0	0 0 0 0 0 0 13 3	0 0 0 0 0 0
Oct 15 Oct 22 Oct 26 Nov 5 Nov 19 Nov 27 Dec 3 Dec 10	@ @ @	Oak Chi Min Mia Ten GB Hou Det	L W L W L W W	IA IA P S P P S P P	1 3 2 0 1 0 3 3 3	12 44 36 0 16 0 37 32 48	12.0 14.7 18.0 0.0 16.0 0.0 12.3 10.7 16.0	12 17 23 0 16 0 22 23 30t	0 0 1 0 0 0 0 0	Sept 8 Sept 15 Sept 22 Sept 29 Oct 6 Oct 13 Oct 20 Nov 3	@ @ @	Mia Ari KC Cle Pit Cin Sea NE	W W L W W W	p p p p p S	0 0 0 0 0 2 1	Yds 0 0 0 0 0 18 3	0.0 0.0 0.0 0.0 0.0 9.0 3.0	0 0 0 0 0 0 13 3	0 0 0 0 0
Oct 15 Oct 22 Oct 26 Nov 5 Nov 19 Nov 27 Dec 3 Dec 10 Dec 17	@ @	Oak Chi Min Mia Ten GB Hou Det Pit Cle	L W L W L W W	IA IA P S P P P P	1 3 2 0 1 0 3 3 3 0	12 44 36 0 16 0 37 32 48 0	12.0 14.7 18.0 0.0 16.0 0.0 12.3 10.7 16.0 0.0	12 17 23 0 16 0 22 23 30t 0	0 0 1 0 0 0 0 0	Sept 8 Sept 15 Sept 22 Sept 29 Oct 6 Oct 13 Oct 20 Nov 3 Nov 10	@ @ @	Mia Ari KC Cle Pit Cin Sea NE Cin Hou LAR	W W L L W W W	p p p p s p	0 0 0 0 0 0 2 1 0	Yds 0 0 0 0 0 18 3 0	0.0 0.0 0.0 0.0 0.0 9.0 3.0	0 0 0 0 0 0 13 3	0 0 0 0 0 0 0
Oct 15 Oct 22 Oct 26 Nov 5 Nov 19 Nov 27 Dec 3 Dec 10 Dec 17 Dec 23	@ @ @	Oak Chi Min Mia Ten GB Hou Det Pit Cle Ind	L W L W L W W W W	IA IA PS PP S PP S	1 3 2 0 1 0 3 3 3 3 0 2	12 44 36 0 16 0 37 32 48 0 29	12.0 14.7 18.0 0.0 16.0 0.0 12.3 10.7 16.0 0.0 14.5	12 17 23 0 16 0 22 23 30t 0 20	0 1 0 0 0 0 0 0 0	Sept 8 Sept 15 Sept 22 Sept 29 Oct 6 Oct 13 Oct 20 Nov 3 Nov 10 Nov 17	0 0 0 0	Mia Ari KC Cle Pit Cin Sea NE Cin Hou	W W L L W W W W W	p p p p S p p IA	0 0 0 0 0 2 1	Yds 0 0 0 0 0 18 3 0	0.0 0.0 0.0 0.0 0.0 9.0 3.0	0 0 0 0 0 13 3 0	0 0 0 0 0 0 0
Oct 15 Oct 22 Oct 26 Nov 5 Nov 19 Nov 27 Dec 3 Dec 10 Dec 17 Dec 23 Dec 31	@ @ @	Oak Chi Min Mia Ten GB Hou Det Pit Cle	L W L W W W W L W	IA IA P S P P S P P S S	1 3 2 0 1 0 3 3 3 3 0 2 1	12 44 36 0 16 0 37 32 48 0 29 6	12.0 14.7 18.0 0.0 16.0 0.0 12.3 10.7 16.0 0.0 14.5 6.0	12 17 23 0 16 0 22 23 30t 0 20 6t	0 1 0 0 0 0 0 0 1	Sept 8 Sept 15 Sept 22 Sept 29 Oct 6 Oct 13 Oct 20 Nov 3 Nov 10 Nov 17 Nov 25	@ @ @	Mia Ari KC Cle Pit Cin Sea NE Cin Hou LAR SF Buf	W W L L W W W W W W	P P P P S P IA IA	0 0 0 0 0 2 1 0	Yds 0 0 0 0 0 18 3 0 0 0 0 0 0 0 0 0 0 0 0 0 0 0 0 0 0	0.0 0.0 0.0 0.0 0.0 9.0 3.0 0.0	0 0 0 0 0 0 13 3 0	0 0 0 0 0 0 0
Oct 15 Oct 22 Oct 26 Nov 5 Nov 19 Nov 27 Dec 3 Dec 10 Dec 17 Dec 23	@ @ @	Oak Chi Min Mia Ten GB Hou Det Pit Cle Ind	L W L W L W W W W	IA IA PS PP S PP S	1 3 2 0 1 0 3 3 3 3 0 2	12 44 36 0 16 0 37 32 48 0 29	12.0 14.7 18.0 0.0 16.0 0.0 12.3 10.7 16.0 0.0 14.5	12 17 23 0 16 0 22 23 30t 0 20	0 1 0 0 0 0 0 0 0	Sept 8 Sept 15 Sept 22 Sept 29 Oct 6 Oct 13 Oct 20 Nov 3 Nov 10 Nov 17 Nov 25 Dec 1		Mia Ari KC Cle Pit Cin Sea NE Cin Hou LAR SF	W W L L W W W W W W W W	P P P P S P P IA IA P	0 0 0 0 0 2 1 0	Yds 0 0 0 0 0 18 3 0 0 0 0 0 0 0 0 0 0 0 0 0 0 0 0 0 0	0.0 0.0 0.0 0.0 0.0 9.0 3.0 0.0	0 0 0 0 0 0 13 3 0	0 0 0 0 0 0 0
Oct 15 Oct 22 Oct 26 Nov 5 Nov 19 Nov 27 Dec 3 Dec 10 Dec 17 Dec 23 Dec 31	@ @ @	Oak Chi Min Mia Ten GB Hou Det Pit Cle Ind	L W L W W W W L W	IA IA P S P P S P P S S	1 3 2 0 1 0 3 3 3 3 0 2 1	12 44 36 0 16 0 37 32 48 0 29 6	12.0 14.7 18.0 0.0 16.0 0.0 12.3 10.7 16.0 0.0 14.5 6.0	12 17 23 0 16 0 22 23 30t 0 20 6t	0 1 0 0 0 0 0 0 1	Sept 8 Sept 15 Sept 22 Sept 29 Oct 6 Oct 13 Oct 20 Nov 3 Nov 10 Nov 17 Nov 25 Dec 1 Dec 8	0 0 0 0	Mia Ari KC Cle Pit Cin Sea NE Cin Hou LAR SF Buf NYJ Cle	W W L L W W W W W W W W W W W W W W W	P P P P P S P P I A P P	0 0 0 0 0 0 2 1 0	Yds 0 0 0 0 0 18 3 0 0 0 0 0 0 0 0 0 0 0 0 0 0 0 0 0 0	0.0 0.0 0.0 0.0 0.0 9.0 3.0 0.0	0 0 0 0 0 13 3 0	0 0 0 0 0 0 0
Oct 15 Oct 22 Oct 26 Nov 5 Nov 19 Nov 27 Dec 3 Dec 10 Dec 17 Dec 23 Dec 31	@ @ @	Oak Chi Min Mia Ten GB Hou Det Pit Cle Ind	L W L W W W W L W	IA IA P S P P S P P S S	1 3 2 0 1 0 3 3 3 3 0 2 1	12 44 36 0 16 0 37 32 48 0 29 6	12.0 14.7 18.0 0.0 16.0 0.0 12.3 10.7 16.0 0.0 14.5 6.0	12 17 23 0 16 0 22 23 30t 0 20 6t	0 1 0 0 0 0 0 0 1	Sept 8 Sept 15 Sept 22 Sept 29 Oct 6 Oct 13 Oct 20 Nov 3 Nov 10 Nov 17 Nov 25 Dec 1 Dec 8 Dec 12 Dec 22 Dec 29		Mia Ari KC Cle Pit Cin Sea NE Cin Hou LAR SF Buf NYJ	W W L L W W W W W W W W W W W W W W W	P P P P P P P P P P P	0 0 0 0 0 2 1 0	Yds 0 0 0 0 18 3 0 0 0 0 0 0 0 0 0 0 0 0 0 0 0 0 0 0	0.0 0.0 0.0 0.0 0.0 9.0 3.0 0.0 0.0 0.0 0.0 0.0	0 0 0 0 0 13 3 0	0 0 0 0 0 0 0
Oct 15 Oct 22 Oct 26 Nov 5 Nov 19 Nov 27 Dec 3 Dec 10 Dec 17 Dec 23 Dec 31	@ @ @	Oak Chi Min Mia Ten GB Hou Det Pit Cle Ind	L W L W W W W L W	IA IA P S P P S P P S S	1 3 2 0 1 0 3 3 3 3 0 2 1	12 44 36 0 16 0 37 32 48 0 29 6	12.0 14.7 18.0 0.0 16.0 0.0 12.3 10.7 16.0 0.0 14.5 6.0	12 17 23 0 16 0 22 23 30t 0 20 6t	0 1 0 0 0 0 0 0 1	Sept 8 Sept 15 Sept 22 Sept 29 Oct 6 Oct 13 Oct 20 Nov 3 Nov 10 Nov 17 Nov 25 Dec 1 Dec 8 Dec 12 Dec 22 Dec 29 Totals		Mia Ari KC Cle Pit Cin Sea NE Cin Hou LAR SF Buf NYJ Cle	W W L L W W W W W W W W W W W W W W W	P P P P S P P IA IA P P P	0 0 0 0 0 0 2 1 0	Yds 0 0 0 0 0 18 3 0 0 0 0 0 0 0 0 0 0 0 0 0 0 0 0 0 0	0.0 0.0 0.0 0.0 0.0 9.0 3.0 0.0 0.0 0.0 0.0	0 0 0 0 0 13 3 0	0 0 0 0 0 0 0
Oct 15 Oct 22 Oct 26 Nov 5 Nov 19 Nov 27 Dec 3 Dec 10 Dec 17 Dec 23 Dec 31	@ @ @	Oak Chi Min Mia Ten GB Hou Det Pit Cle Ind	L W L W W W W L W	IA IA P S P P S P P S S	1 3 2 0 1 0 3 3 3 3 0 2 1	12 44 36 0 16 0 37 32 48 0 29 6	12.0 14.7 18.0 0.0 16.0 0.0 12.3 10.7 16.0 0.0 14.5 6.0	12 17 23 0 16 0 22 23 30t 0 20 6t	0 1 0 0 0 0 0 0 1	Sept 8 Sept 15 Sept 22 Sept 29 Oct 6 Oct 13 Oct 20 Nov 3 Nov 10 Nov 17 Nov 25 Dec 1 Dec 8 Dec 12 Dec 22 Dec 29 Totals Playoffs		Mia Ari KC Cle Pit Cin Sea NE Cin Hou LAR SF Buf NYJ Cle Pit	W W L L W W W W W W W W W W W W W W W	P P P P P P P P P P P	0 0 0 0 0 2 1 0 0 0 0 0 0 0 0 0 0 0 0 0	Yds 0 0 0 0 18 3 0 0 0 0 21	0.0 0.0 0.0 0.0 0.0 9.0 3.0 0.0 0.0 0.0 0.0 0.0 7.0	0 0 0 0 0 13 3 0 0 0 0 0 0 0 0 13 0 0 0 0	0 0 0 0 0 0 0 0
Oct 15 Oct 22 Oct 26 Nov 5 Nov 19 Nov 27 Dec 3 Dec 10 Dec 17 Dec 23 Dec 31	@ @ @	Oak Chi Min Mia Ten GB Hou Det Pit Cle Ind	L W L W W W W L W	IA IA P S P P S P P S S	1 3 2 0 1 0 3 3 3 3 0 2 1	12 44 36 0 16 0 37 32 48 0 29 6	12.0 14.7 18.0 0.0 16.0 0.0 12.3 10.7 16.0 0.0 14.5 6.0	12 17 23 0 16 0 22 23 30t 0 20 6t	0 1 0 0 0 0 0 0 1	Sept 8 Sept 15 Sept 22 Sept 29 Oct 6 Oct 13 Oct 20 Nov 3 Nov 10 Nov 17 Nov 25 Dec 1 Dec 8 Dec 12 Dec 22 Dec 29 Totals Playoffs Jan 11		Mia Ari KC Cle Pit Cin Sea NE Cin Hou LAR SF Buf NYJ Cle	W W L L W W W W W W W W W T4-2	P P P S P P IA IA P P P P P P P P P P P P P P P	0 0 0 0 0 2 1 0 0 0 0 0 0 0 0 0 3 0 0 0 0 0 0 0 0 0	9 Yds 0 0 0 0 0 18 3 0 0 0 0 0 0 0 0 0 0 0 0 0 0 0 0 0 0	0.0 0.0 0.0 0.0 0.0 9.0 3.0 0.0 0.0 0.0 0.0 0.0 7.0	0 0 0 0 0 13 3 0 0 0 0 0 0 0 0 13 0 0 0 0	0 0 0 0 0 0 0 0
Oct 15 Oct 22 Oct 26 Nov 5 Nov 19 Nov 27 Dec 3 Dec 10 Dec 17 Dec 23 Dec 31	@ @ @	Oak Chi Min Mia Ten GB Hou Det Pit Cle Ind	L W L W W W W L W	IA IA P S P P S P P S S	1 3 2 0 1 0 3 3 3 3 0 2 1	12 44 36 0 16 0 37 32 48 0 29 6	12.0 14.7 18.0 0.0 16.0 0.0 12.3 10.7 16.0 0.0 14.5 6.0	12 17 23 0 16 0 22 23 30t 0 20 6t	0 1 0 0 0 0 0 0 1	Sept 8 Sept 15 Sept 22 Sept 29 Oct 6 Oct 13 Oct 20 Nov 3 Nov 10 Nov 17 Nov 25 Dec 1 Dec 8 Dec 12 Dec 22 Dec 29 Totals Playoffs		Mia Ari KC Cle Pit Cin Sea NE Cin Hou LAR SF Buf NYJ Cle Pit	W W L L W W W W W W W W W W W W W W W	P P P P S IA IA P P P P P P P P P P P P P P P P P	0 0 0 0 0 0 2 1 0 0 0 0 0 0 0 0 0 0 0 0	Yds 0 0 0 0 18 3 0 0 0 0 21	0.0 0.0 0.0 0.0 0.0 9.0 3.0 0.0 0.0 0.0 0.0 0.0 7.0	0 0 0 0 0 13 3 0 0 0 0 0 0 0 0 13 0 0 0 0	0 0 0 0 0 0 0 0

					(	CHRIS	<b>МО</b>	ORE	'S G/	ME-I	3 <b>Y</b> .	-GA	ME	CON	T.				
2020 Balt	imor	e Ravens			RE	CEIVING				2022 Hou	ston	Texans			RI	ECEIVING			
Date		Орр.	W/L	P/S	No	Yds	Avg	Lg	TD	Date		Opp.	W/L	P/S	No	Yds	Avg	Lg	TD
Sept 13		Cle	W	IA						Sept 11		Ind	Т	р	3	31	10.3	11	0
Sept 20	@	Hou	W	IA						Sept 18	@	Den	L	p	2	14	7.0	9	0
Sept 28		KC	L	IA						Sept 25	@	Chi	L	p	3	63	21.0	52	0
Oct 4	@	Was	W	IA						Oct 2		LAC	L	Ś	0	0	0.0	0	0
Oct 11		Cin	W	IA						Oct 9	@	Jax	W	IA					
Oct 18	@	Phi	W	IA						Oct 23	@	LV	L	р	2	20	10.0	13t	1
Nov 1		Pit	L	р	0	0	0.0	0	0	Oct 30		Ten	L	p	0	0	0.0	0	0
Nov 8	@	Ind	W	IR						Nov 3		Phi	L	Š	4	43	10.8	25	1
Nov 15	@	NE	L	IR						Nov 13	@	NYG	L	р	3	70	23.3	25	0
Nov 22		Ten	L	IR						Nov 20		Was	L	p	5	20	4.0	11	0
Dec 2	@	Pit	L	IR						Nov 27	@	Mia	L	p	2	7	3.5	4	0
Dec 8	_	Dal	W	IR						Dec 4	_	Cle	L	p	3	46	15.3	39	0
Dec 14	@	Cle	W	IR						Dec 11	@	Dal	L	Ś	10	124	12.4	36	0
Dec 20		Jax	W	IR						Dec 18		KC	L	S	4	42	10.5	34	0
Dec 27		NYG	W	р	0	0	0.0	0	0	Dec 24	@	Ten	W	S	2	25	12.5	13	0
Jan 3	@	Cin	W	p	0	0	0.0	0	0	Jan 1		Jax	L	S	3	21	7.0	12	0
Totals		-	11-5	3/0	0	0	0.0	0	0	Jan 8	@	Ind	W	S	2	22	11.0	12	0
Playoffs										Totals			2-13-1	16/7	48	548	11.4	52	2
Jan 10	@	Ten	W	IA															
Jan 16	@	Buf	L	р	0	0	0.0	0	0	2023 Ten	nesse	e Titans	<b>i</b>		RI	ECEIVING			
Totals			1-1	1/0	0	0	0.0	0	0	Date		Орр.	W/L	P/S	No	Yds	Avg	Lg	TD
										040	@	NO	L	р	0	0	0.0		0
2021 Hou										Sept 10	@	110		Ρ	U	U	0.0	0	0
20211100	ıston	Texans			RE	CEIVING				Sept 10 Sept 17	w	LAC	W	р	1	49	0.0 49.0	0 49	0
Date	iston	Texans Opp.	W/L	P/S	RE No	CEIVING Yds	Avg	Lg	TD		@				•				-
	iston		W/L W	P/S PS			Avg	Lg	TD	Sept 17		LAC	W	p	1	49	49.0	49	0
Date	e (a)	Орр.					Avg	Lg	TD	Sept 17 Sept 24		LAC Cle	W	p	1	49	49.0	49	0
Date Sept 12		Opp. Jax	W	PS			<b>Avg</b> 0.0	<b>Lg</b> 0	<b>TD</b> 0	Sept 17 Sept 24 Oct 1	@	LAC Cle Cin	W	p	1	49	49.0	49	0
Date Sept 12 Sept 19		Opp. Jax Cle	W L	PS PS	No	Yds		J		Sept 17 Sept 24 Oct 1 Oct 8	@	LAC Cle Cin Ind	W	p	1	49	49.0	49	0
Date Sept 12 Sept 19 Sept 23	@	Opp. Jax Cle Car	W L L	PS PS p	No	Yds		J		Sept 17 Sept 24 Oct 1 Oct 8 Oct 15	@	LAC Cle Cin Ind Bal	W	p	1	49	49.0	49	0
Date Sept 12 Sept 19 Sept 23 Oct 3	@	Jax Cle Car Buf	W L L L	PS PS P PS	<b>No</b>	Yds 0	0.0	0	0	Sept 17 Sept 24 Oct 1 Oct 8 Oct 15 Oct 29	@	LAC Cle Cin Ind Bal Atl	W	p	1	49	49.0	49	0
Date Sept 12 Sept 19 Sept 23 Oct 3 Oct 10	0	Opp.  Jax Cle Car Buf NE	W L L L	PS PS P PS	<b>No</b> 0 5	<b>Yds</b> 0 109	0.0	0 67t	0	Sept 17 Sept 24 Oct 1 Oct 8 Oct 15 Oct 29 Nov 2	@ @ @	LAC Cle Cin Ind Bal Atl Pit	W	p	1	49	49.0	49	0
Sept 12 Sept 19 Sept 23 Oct 3 Oct 10 Oct 17	@ @	Opp.  Jax Cle Car Buf NE Ind	W L L L L	PS PS P PS P	0 5 4	Yds 0 109 14	0.0 21.8 3.5	0 67t 11	0 1 0	Sept 17 Sept 24 Oct 1 Oct 8 Oct 15 Oct 29 Nov 2 Nov 12	@ @ @ @	LAC Cle Cin Ind Bal Atl Pit TB	W	p	1	49	49.0	49	0
Sept 12 Sept 19 Sept 23 Oct 3 Oct 10 Oct 17 Oct 24	@ @	Opp.  Jax Cle Car Buf NE Ind Ari	W L L L L	PS PS P PS P	0 5 4 0	7ds 0 109 14 0	0.0 21.8 3.5 0.0	0 67t 11 0	0 1 0 0	Sept 17 Sept 24 Oct 1 Oct 8 Oct 15 Oct 29 Nov 2 Nov 12 Nov 19	@ @ @ @	LAC Cle Cin Ind Bal Atl Pit TB Jax	W	p	1	49	49.0	49	0
Date Sept 12 Sept 19 Sept 23 Oct 3 Oct 10 Oct 17 Oct 24 Oct 31	0 0 0	Opp.  Jax Cle Car Buf NE Ind Ari LAR	W L L L L	PS PS PS PS P	0 5 4 0 2	7ds 0 109 14 0 16	0.0 21.8 3.5 0.0 8.0	0 67t 11 0 8	0 1 0 0	Sept 17 Sept 24 Oct 1 Oct 8 Oct 15 Oct 29 Nov 2 Nov 12 Nov 19 Nov 26	@ @ @ @	LAC Cle Cin Ind Bal Atl Pit TB Jax Car	W	p	1	49	49.0	49	0
Date Sept 12 Sept 19 Sept 23 Oct 3 Oct 10 Oct 17 Oct 24 Oct 31 Nov 7	@ @ @ @	Opp.  Jax Cle Car Buf NE Ind Ari LAR Mia	W L L L L L	PS PS PS PS P PS	0 5 4 0 2	7ds  0  109 14 0 16 4	0.0 21.8 3.5 0.0 8.0 4.0	0 67t 11 0 8 4	0 1 0 0 0	Sept 17 Sept 24 Oct 1 Oct 8 Oct 15 Oct 29 Nov 2 Nov 12 Nov 19 Nov 26 Dec 3	@ @ @ @	LAC Cle Cin Ind Bal Atl Pit TB Jax Car Ind	W	p	1	49	49.0	49	0
Date Sept 12 Sept 19 Sept 23 Oct 3 Oct 10 Oct 17 Oct 24 Oct 31 Nov 7 Nov 21	@ @ @ @	Opp.  Jax Cle Car Buf NE Ind Ari LAR Mia Ten	W L L L L	PS PS PS PS PS PPS PPS	0 5 4 0 2 1	7ds  0  109 14 0 16 4 10	0.0 21.8 3.5 0.0 8.0 4.0 10.0	0 67t 11 0 8 4	0 1 0 0 0 0	Sept 17 Sept 24 Oct 1 Oct 8 Oct 15 Oct 29 Nov 2 Nov 12 Nov 19 Nov 26 Dec 3 Dec 11	@ @ @ @	LAC Cle Cin Ind Bal Atl Pit TB Jax Car Ind Mia	W	p	1	49	49.0	49	0
Date Sept 12 Sept 19 Sept 23 Oct 3 Oct 10 Oct 17 Oct 24 Oct 31 Nov 7 Nov 21 Nov 28	@ @ @ @	Opp.  Jax Cle Car Buf NE Ind Ari LAR Mia Ten NYJ	W L L L L W L	PS PS PS PS PS PS PS PP PS	0 5 4 0 2 1 1	7ds  0  109 14 0 16 4 10 -4	0.0 21.8 3.5 0.0 8.0 4.0 10.0 -4.0	0 67t 11 0 8 4 10 0	0 1 0 0 0 0 0	Sept 17 Sept 24 Oct 1 Oct 8 Oct 15 Oct 29 Nov 2 Nov 12 Nov 19 Nov 26 Dec 3 Dec 11 Dec 17	@ @ @ @	LAC Cle Cin Ind Bal Atl Pit TB Jax Car Ind Mia Hou	W	p	1	49	49.0	49	0
Date Sept 12 Sept 19 Sept 23 Oct 3 Oct 10 Oct 17 Oct 24 Oct 31 Nov 7 Nov 21 Nov 28 Dec 5	@ @ @ @	Opp.  Jax Cle Car Buf NE Ind Ari LAR Mia Ten NYJ Ind	W L L L L W L	PS PS PS PS PS PP PP	0 5 4 0 2 1 1 1	7ds  0  109 14 0 16 4 10 -4 0	0.0 21.8 3.5 0.0 8.0 4.0 10.0 -4.0 0.0	0 67t 11 0 8 4 10 0	0 1 0 0 0 0 0	Sept 17 Sept 24 Oct 1 Oct 8 Oct 15 Oct 29 Nov 2 Nov 12 Nov 19 Nov 26 Dec 3 Dec 11 Dec 17 Dec 24	0 0 0 0	LAC Cle Cin Ind Bal Atl Pit TB Jax Car Ind Mia Hou Sea	W	p	1	49	49.0	49	0
Date Sept 12 Sept 19 Sept 23 Oct 3 Oct 10 Oct 17 Oct 24 Oct 31 Nov 7 Nov 21 Nov 28 Dec 5 Dec 12	0 0 0 0 0 0	Opp.  Jax Cle Car Buf NE Ind Ari LAR Mia Ten NYJ Ind Sea	W L L L L W L	PS PS PS PS PS PP PS PP PP PP	0 5 4 0 2 1 1 1 0 0	7ds  0  109 14 0 16 4 10 -4 0 0	0.0 21.8 3.5 0.0 8.0 4.0 10.0 -4.0 0.0	0 67t 11 0 8 4 10 0	0 1 0 0 0 0 0 0	Sept 17 Sept 24 Oct 1 Oct 8 Oct 15 Oct 29 Nov 2 Nov 19 Nov 26 Dec 3 Dec 11 Dec 17 Dec 24 Dec 31	0 0 0 0	LAC Cle Cin Ind Bal Atl Pit TB Jax Car Ind Mia Hou Sea Hou	W	p	1	49	49.0	49	0
Date Sept 12 Sept 19 Sept 23 Oct 3 Oct 10 Oct 17 Oct 24 Oct 31 Nov 7 Nov 21 Nov 28 Dec 5 Dec 12 Dec 19	0 0 0 0 0 0	Opp.  Jax Cle Car Buf NE Ind Ari LAR Mia Ten NYJ Ind Sea Jax	W L L L L W L L	PS PS PS P P P P P P P P P P P P P P P P	0 5 4 0 2 1 1 1 0 0	Yds  0  109 14 0 16 4 10 -4 0 0 0	0.0 21.8 3.5 0.0 8.0 4.0 10.0 -4.0 0.0 0.0	0 67t 11 0 8 4 10 0 0	0 1 0 0 0 0 0 0 0	Sept 17 Sept 24 Oct 1 Oct 8 Oct 15 Oct 29 Nov 2 Nov 19 Nov 26 Dec 3 Dec 11 Dec 17 Dec 24 Dec 31 Jan 6/7	0 0 0 0	LAC Cle Cin Ind Bal Atl Pit TB Jax Car Ind Mia Hou Sea Hou	W L	PP	1 2	49 41	49.0 20.5	49 33	0
Date Sept 12 Sept 19 Sept 23 Oct 3 Oct 10 Oct 17 Oct 24 Oct 31 Nov 7 Nov 21 Nov 28 Dec 5 Dec 12 Dec 19 Dec 26	0 0 0 0 0 0 0	Opp.  Jax Cle Car Buf NE Ind Ari LAR Mia Ten NYJ Ind Sea Jax LAC	W L L L L W L W W	PS PS PS PS PP PP PP IA PP	0 5 4 0 2 1 1 1 0 0	Yds  0  109 14 0 16 4 10 -4 0 0 0	0.0 21.8 3.5 0.0 8.0 4.0 10.0 -4.0 0.0 0.0	0 67t 11 0 8 4 10 0 0	0 1 0 0 0 0 0 0 0	Sept 17 Sept 24 Oct 1 Oct 8 Oct 15 Oct 29 Nov 2 Nov 19 Nov 26 Dec 3 Dec 11 Dec 17 Dec 24 Dec 31 Jan 6/7	0 0 0 0	LAC Cle Cin Ind Bal Atl Pit TB Jax Car Ind Mia Hou Sea Hou	W L	PP	1 2	49 41	49.0 20.5	49 33	0
Date Sept 12 Sept 19 Sept 23 Oct 3 Oct 10 Oct 17 Oct 24 Oct 31 Nov 7 Nov 21 Nov 28 Dec 5 Dec 12 Dec 19 Dec 26 Jan 2	0 0 0 0 0 0 0	Opp.  Jax Cle Car Buf NE Ind Ari LAR Mia Ten NYJ Ind Sea Jax LAC SF	W L L L L W L W W	PS PS PS PS PP PP PP IA PP R	0 5 4 0 2 1 1 1 0 0 0 4	Yds  0  109 14 0 16 4 10 -4 0 0 40	0.0 21.8 3.5 0.0 8.0 4.0 10.0 -4.0 0.0 0.0 10.0	0 67t 11 0 8 4 10 0 0 0 0	0 1 0 0 0 0 0 0 0 0	Sept 17 Sept 24 Oct 1 Oct 8 Oct 15 Oct 29 Nov 2 Nov 19 Nov 26 Dec 3 Dec 11 Dec 17 Dec 24 Dec 31 Jan 6/7	0 0 0 0	LAC Cle Cin Ind Bal Atl Pit TB Jax Car Ind Mia Hou Sea Hou	W L	PP	1 2	49 41	49.0 20.5	49 33	0
Date Sept 12 Sept 19 Sept 23 Oct 3 Oct 10 Oct 17 Oct 24 Oct 31 Nov 7 Nov 21 Nov 28 Dec 5 Dec 12 Dec 19 Dec 26 Jan 2 Jan 9	0 0 0 0 0 0 0	Opp.  Jax Cle Car Buf NE Ind Ari LAR Mia Ten NYJ Ind Sea Jax LAC SF	W L L L L W L L W W	PS PS PS PPS PPPA PPR	0 5 4 0 2 1 1 1 0 0 0 4	Yds  0  109 14 0 16 4 10 -4 0 0 40 38	0.0 21.8 3.5 0.0 8.0 4.0 10.0 -4.0 0.0 0.0 10.0	0 67t 11 0 8 4 10 0 0 0 0 23	0 1 0 0 0 0 0 0 0 0	Sept 17 Sept 24 Oct 1 Oct 8 Oct 15 Oct 29 Nov 2 Nov 19 Nov 26 Dec 3 Dec 11 Dec 17 Dec 24 Dec 31 Jan 6/7	0 0 0 0	LAC Cle Cin Ind Bal Atl Pit TB Jax Car Ind Mia Hou Sea Hou	W L	PP	1 2	49 41	49.0 20.5	49 33	0

				CHI		JUKE	<b>3</b> MFI	L SIAII	31163	1				
REGU	LAR SEASON				REC	EIVING				RUSH	IING			
Year	Team	GP	GS	No	Yds	Avg	Lg	TD	Att	Yds	Avg	Lg	TD	
2016	Baltimore	15	0	7	46	6.6	13	0	3	19	6.3	10	0	
2017	Baltimore	13	4	18	248	13.8	30t	3	2	-9	-4.5	-4	0	
2018	Baltimore	16	0	19	196	10.3	30	1	5	17	3.4	9	0	
2019	Baltimore	14	1	3	21	7.0	13	0	1	0	0.0	0	0	
2020	Baltimore	3	0	0	0	-	0	0	0	0	-	0	0	
2021	Houston	12	1	21	227	10.8	67t	2	0	0	-	0	0	
2022	Houston	16	7	48	548	11.4	52	2	3	3	1.0	3	0	
2023	Tennessee	3	0	3	90	30.0	49	0	0	0	-	0	0	
NFL T	otals	92	13	119	1,376	11.6	67t	8	14	30	2.1	10	0	
REGU	I AR SEASON		PI	INT REI	TURNS			KIC	KOFF RF	TURNS				

CUDIC MAADE'S NEI STATISTICS

REGU	LAR SEASON		Pl	JNT RET	URNS			KI	CKOFF RE	ETURNS			
Year	Team	No	FC	Yds	Avg	Lg	TD	No	Yds	Avg	Lg	TD	
2016	Baltimore	0	0	0	-	0	0	7	162	23.1	34	0	
2017	Baltimore	0	0	0	-	0	0	13	346	26.6	87	0	
2018	Baltimore	0	0	0	-	0	0	22	491	22.3	39	0	
2019	Baltimore	0	0	0	-	0	0	4	81	20.3	26	0	
NFL T	otals	0	0	0	-	0	0	46	1.080	23.5	87	0	

PLAY	OFFS				RECI	EIVING				RUSH	IING			
Year	Team	GP	GS	No	Yds	Avg	Lg	TD	Att	Yds	Avg	Lg	TD	
2018	Baltimore	1	0	0	0	-	0	0	0	0	-	0	0	
2019	Baltimore	1	0	0	0	-	0	0	0	0	-	0	0	
2020	Baltimore	1	0	0	0	-	0	0	0	0	-	0	0	
NFI T	otals	3	0	0	0	-	0	0	0	0	-	0	0	

## Single-Game Highs

Receptions - 10 at Dallas (12/11/22)

Receiving Yards - 124 at Dallas (12/11/22)

Long Reception - 67t vs. New England (10/10/21)

Touchdowns - 1 (Eight times, last vs. Philadelphia 11/3/22)

Rushes - 1 (14 times, last at Indianapolis 1/8/23)

Rushing Yards - 10 vs. Cleveland (11/10/16)

Long Rush - 10 vs. Cleveland (11/10/16)

Kickoff Returns - 5 at Pittsburgh (12/10/17)

Kickoff Return Yards - 124 vs. Cincinnati (12/31/17)

Kickoff Return Long - 87 vs. Cincinnati (12/31/17)

## **Additional Statistics**

Special Teams Tackles - 4 (2016), 1 (2017), 4 (2018), 4 (2019), 2 (2020), 5 (2021), 1 (2022)

Miscellaneous Tackles - 1 (2016), 1 (2023)

Fumble Recoveries - 1 (2016), 2 (2017)


Special Teams Fumble Recoveries - 1 (2016)

Miscellaneous Touchdowns - 3 (0-yard muffed snap in the end zone at N.Y. Jets, 10/23/16; 14-yard return of blocked punt vs. Pittsburgh, 11/6/16; 0-yard fumble recovery in the end zone vs. Miami, 10/26/17)

## **Additional Playoff Statistics**

Special Teams Tackles - 2 (2018), 1 (2019)

Miscellaneous Tackles - 1 (2018)



# 42 CALEB MURPHY

OUTSIDE LINEBACKER • 6'3" • 254 LBS • COLLEGE: FERRIS STATE ACQUIRED: FREE AGENT - 2023 • NFL EXPERIENCE (NFL/TITANS): ROOKIE

HOMETOWN: DOWAGIAC, MICH.

GAMES PLAYED/GAMES STARTED: 0/0 (PLAYOFFS: 0/0)

PRO: The Titans signed Caleb Murphy as a rookie free agent after the 2023 NFL Draft. The 6-foot-3-inch, 254-pounder made the 53-man roster out of training camp and posseses a strong pass-rushing abillity, setting the NCAA single-season record with 25.5 sacks his senior season. The Dowagiac, Mich., native played three seasons (2020-22) at Ferris State and tallied 156 tackles, 40 sacks, 60.5 tackles for loss and eight forced fumbles. Following the 2019 season, he transferred to Ferris State from Grand Valley State where he played in eight games, recording 13 tackles and one sack.

### **CAREER HIGHLIGHTS:**

 Murphy set an NCAA single-season record with 25.5 sacks his senior year. He also tied the NCAA record with 39 tackles for loss.

### **TITANS TIDBITS:**

- Murphy became the first DII player ever to win the Ted Hendricks Award, given to the nation's top defensive end.
- · Murphy was a two-time National Champion with the Ferris State Bulldogs.

#### **CAREER TRANSACTIONS:**

• The Dowagiac, Mich., native was signed by the Titans as an undrafted free agent on May 12, 2023.

### **SEASON RECAPS:**

## 2023 (0/0):

- At New Orleans (9/10), was inactive.
- Against L.A. Chargers (9/17), was inactive.
- · At Cleveland (9/24), was inactive.

## **COLLEGE:**

- Murphy played in 29 games over three seasons at Ferris State and tallied 156 tackles, 40 sacks, 60.5 tackles for loss and eight forced fumbles.
   Following the 2019 season, he transferred to Ferris State from Grand Valley State where he played in eight games, recording 13 tackles and one sack
- As a senior (2022), started in 15 games at Ferris State and recorded 93 tackles, 25.5 sacks, 39 tackles for loss and three forced fumbles. His 25.5 sacks set an NCAA single-season record. He also tied the NCAA record with 39 tackles for loss while helping Ferris State to repeat as DII national champions. He became the first DII player ever to win the Ted Hendricks Award, given to the nation's top defensive end. Murphy was named GLIAC Player of the Year, won the Gene Upshaw Award, given to the best DII lineman and received the Cliff Harris award as the nation's small college defensive player of the year.
- As a junior (2021), appeared in 14 games and recorded 63 tackles, 14.5 sacks, 21.5 tackles for loss, five forced fumbles and one interception while helping lead his team to the DII championship. He was named the GLIAC Defensive Lineman of the Year.
- As a sophomore (2020), his season was cancelled due to COVID-19.
   Transferred to Ferris State from Grand Valley State following the 2019 season.
- As a redshirt freshman (2019), appeared in eight games recording 13 tackles and one sack for Grand Valley State.
- Redshirted in 2018.
- Graduated with a degree in criminal justice from Ferris State in December of 2022.

- Attended Dowagiac Union (Mich.) High School under coach Mike Stanger. Recorded 97 tackles with 27 tackles for loss and 13 quarterback sacks with six fumble recoveries as a senior.
- As a junior, posted 86 tackles with 17 tackles for loss, 15 sacks and four fumble recoveries.
- Scored a touchdown six different ways during his final season (receiving, rushing, passing, interception, fumble recovery, punt return).
- Garnered all-region, all-league and all-state recognition each of his final two seasons. Was a three-year letterwinner.
- · Active in football, basketball, wrestling, baseball and tack and field.
- His brother, Cailyn, was a fellow Ferris State football player.
- · Son of Tamantha Murphy.
- Follow Murphy on Instagram at @calebamurphy.
- Born Caleb Andrew LaVon Murphy on Dec. 15, 1999 in Niles, Mich.

CALEB MURPHY	'S GAME-BY-GAME
Date   Opp   WI   P/S   Tot Solo Asst   Sk - Yds   OBP   TFL   Int - Yds - TD   PD   FF   FR - Yds   SpT	Dec 3

	CALEB MURPHY'S NFL STATISTICS																		
REGUI	REGULAR SEASON TACKLES INTERCEPTIONS FUMBLES																		
Year	Team	GP	GS	Tot	Solo	Asst	Sk	Yds	QBP	TFL	No	Yds	Lg	TD	PD	FF	FR	Yds	SpT
2023	Tennessee	0	0	0	0	0	0.0	0.0	0	0	0	0	Ō	0	0	0	0	0	0
NFL To	otals	0	0	0	0	0	0.0	0.0	0	0	0	0	0	0	0	0	0	0	0
Tackles	Single-Game Highs Tackles - Special Teams Tackles -																		



# **SEAN MURPHY-BUNTING**

CORNERBACK • 6'0" • 195 LBS • COLLEGE: CENTRAL MICHIGAN **ACQUIRED: UNRESTRICTED FREE AGENT - 2023 (TB)** NFL EXPERIENCE (NFL/TITANS): 5/1 •HOMETOWN: MACOMB, MICH.

GAMES PLAYED/GAMES STARTED: 56/39 (PLAYOFFS: 6/5)

Super Bowl: 2020

PRO: The Titans entered the 2023 offseason looking to add an experienced piece to their secondary. The club found just that when it signed Super Bowl Champion Sean Murphy-Bunting as an unrestricted free agent on March 21, 2023. The 6-foot, 195-pounder arrived in Tennessee having collected nine total interceptions, including three in the postseason, and 21 passes defensed in four seasons (2019-22) with the Tampa Bay Buccaneers. Murphy-Bunting originally entered the league as a secondround pick of the Buccaneers out of Central Michigan.

### **CAREER HIGHLIGHTS:**

- In 2020, Murphy-Bunting won Super Bowl LV after starting all four postseason contests and collecting 19 tackles and a team-high three interceptions. He also set a career-high with 66 tackles in the regular season.
- · Murphy-Bunting recorded an interception in each of his first three career playoff contests, joining Hall of Famers Aeneas Williams (four-consecutive games) and Ed Reed, as well as Jason Sehorn as the only four players in the Super Bowl era with an interception in each of their first three career postseason games.
- In 2019, Murphy-Bunting was selected to the PFWA All-Rookie team after tying for the lead among NFL rookies with three interceptions.

## **TITANS TIDBITS:**

- In 2022, Murphy-Bunting hosted his SMB Champ Camp back home at Chippewa Valley High School. When greeting campers at midfield, Scott Merchant, the head coach at Chippewa Valley, surprised him by retiring his No. 1 jersey. It was the first number to be retired in the school's history.
- · Murphy-Bunting attended Central Michigan on a grayshirt offer after receiving zero Division I offers. He made that offer pay off by shining on the field and being named All-Mid-American Conference first team and Central Michigan's Defensive Player of the Year in 2018.
- · Murphy-Bunting teamed up with his mother, Kim Murphy, to found Successful Jocks, a non-profit organization dedicated to making a difference in the lives of student-athletes. In 2020, the organization donated \$20,000 in scholarships to two recipients in Michigan and two in the Tampa area. Murphy-Bunting also pledged to donate money back to Successful Jocks for every interception and pass deflection during the 2020 season, and the Buccaneers matched his donation.

### **CAREER TRANSACTIONS:**

- The Macomb, Mich., native was selected by the Tampa Bay Buccaneers in the second round (39th overall) of the 2019 NFL Draft.
- Signed by the Titans as an unrestricted free agent on March 21, 2023.

## SEASON RECAPS:

2023 (3/3 - Tennessee): Leads the team with three passes defensed. Has led the team in passes defensed once in 2023 (vs. LAC). Posted a careerhigh three passes defensed against the L.A. Chargers (9/17/23).

- At New Orleans (9/10), started at cornerback and notched six tackles and a forced fumble in his Titans debut. Forced a Jamaal Williams fumble that was recovered by the running back late in the fourth quarter.
- Against L.A. Chargers (9/17), started at cornerback and collected five tackles. Led the team with a career-best three passes defensed. Broke up a pass intended for Keenan Allen in the end zone in the first quarter. Defended a pass intended for Mike Williams in the fourth stanza. Batted down a pass intended for Mike Williams on the first play of overtime.
- At Cleveland (9/24), tallied six tackles, a forced fumble and a fumble recovery. Forced an Elijah Moore fumble, recovered it and returned it five

yards to the Browns' 17-yard line late in the first quarter.

2022 (12/5, 1/1 - Tampa Bay): Saw action in 12 games with five starts at cornerback and posted 27 tackles, two interceptions, a forced fumble and seven passes defensed. Was inactive for five contests. Started the postseason contest and recorded six tackles.

- Against Kansas City (10/2), intercepted a Patrick Mahomes pass intended for JuJu Smith-Schuster and returned it 33 yards in the fourth quarter.
- Against L.A. Rams (11/6), produced a season-high six tackles, including a stop for loss.
- Against Carolina (1/1), posted three tackles and intercepted a Sam Darnold pass in the third stanza.
- Against Dallas (1/16), tied a career-best with six tackles in the Wild Card matchup.

2021 (9/8, 1/0 - Tampa Bay): Played in nine games with eight starts at cornerback and notched 42 tackles, three passes defensed and a forced fumble. Placed on injured reserve on Sept. 13 and missed eight games before being designated to return on Nov. 22. Played as a reserve in a Divisional postseason contest and posted four tackles and a fumble recovery. Was inactive for the Wild Card round.

- Against N.Y. Giants (11/22), returned to the lineup and registered seven tackles and a forced fumble.
- At Indianapolis (11/28), notched five tackles and two passes defensed.
- Against Buffalo (12/12), tallied eight tackles in overtime win.
- Against L.A. Rams (1/23), returned to action in Divisional Round matchup, notching four tackles and recovering a fumble to help set up a Buccaneers' touchdown.

2020 (16/13, 4/4 - Tampa Bay): Saw action in all 16 games with 13 starts at cornerback and recorded 66 tackles, three passes defensed, an interception, three stops for loss, a forced fumble and a fumble recovery. Started his first four postseason contests and notched 19 tackles, a teambest three interceptions, a stop for loss and five passes defensed.

- Against Green Bay (10/18), recorded four tackles and a quarterback hit. Was a part of a defense that limited the Packers to just 201 net yards, the fewest allowed by a Buccaneers defense since 2010. Aaron Rodgers posted a quarterback rating of 35.4, the third-lowest single-game mark of his career.
- At N.Y. Giants (11/2), posted his first interception of the season, intercepting a pass from Daniel Jones to help set up a Buccaneers' scoring drive. Also had four tackles and two special teams tackles on Monday Night Football.
- Against L.A. Rams (11/23), tallied a career-high 10 tackles, including a career-best two for loss.
- Against Atlanta (1/3), in the fourth quarter, forced a Calvin Ridley fumble and recovered it, helping set up a Buccaneers' touchdown. Also added six tackles and a pass defensed.
- At Washington (1/9), recorded two tackles and intercepted a pass that was deflected by Kevin Minter, helping set up a Buccaneers' touchdown drive in the Wild Card matchup.
- At New Orleans (1/17), intercepted a pass from Drew Brees in the second quarter, returning it to the New Orleans' three-yard line, helping set up Tampa Bay's first touchdown of the day. Finished Divisional playoff game with five tackles, including a stop for loss and two passes defensed. Joined Ronde Barber as the only players in Bucs franchise history to record postseason interceptions in consecutive contests.
- At Green Bay (1/24/21), intercepted a pass from Aaron Rodgers with 34

seconds remaining in the first half, helping set up Tom Brady's touchdown pass to Scotty Miller. Finished the NFC Championship Game with six tackles

 Against Kansas City in Super Bowl LV (2/7), recorded six tackles and one pass defensed. Part of a defense that forced Patrick Mahomes into a 52.3 passer rating - the lowest of any game in his career (regular season or postseason) - while holding the Chiefs to just nine points.

**2019 (16/10 - Tampa Bay):** Named to the Pro Football Writers of America All-Rookie team. Played in all 16 games with 10 starts as a rookie and recorded 43 tackles, including a stop for loss, a sack, a team-leading three interceptions (one returned for touchdown), eight passes defensed and a forced fumble. Also added a tackle on special teams. His three interceptions tied for the most among NFL rookies.

- At New Orleans (10/6), registered his first career interception by picking off Teddy Bridgewater. Added four tackles.
- Against New Orleans (11/17), recorded five tackles and one pass defensed
- At Atlanta (11/24), led the team with nine tackles.
- At Jacksonville (12/1), ended a fourth-quarter Jaguars' drive by intercepting Gardner Minshew II in the end zone to help preserve win.
- At Detroit (12/15), led the team with eight tackles and recorded his first career touchdown when he returned an interception 70 yards for a score in the fourth quarter.
- Against Houston (12/21), recorded his first career sack by dropping Deshaun Watson for a seven-yard loss and his first career forced fumble to go along with four tackles and a pass defensed.

### COLLEGE:

- Played in 38 career games with 25 starts at Central Michigan (2016-18), totaling 104 tackles, 15 passes defensed, nine interceptions, four forced fumbles, 3.5 stops for loss and a fumble recovery.
- As a junior (2018), named first-team All-Mid-American Conference and Chippewas' Defensive Player of the Year after starting 11 of 12 games and recording 37 tackles, five passes defensed, three stops for loss, two forced fumbles and a team-leading two interceptions.
- As a sophomore (2017), started all 13 games and registered 49 tackles, five passes defensed, five interceptions, two forced fumbles and a fumble

recovery. His five interceptions tied for the second-most in the MAC, trailing only teammate Josh Cox.

 As a true freshman (2016), played in all 13 games with one start, notching 18 tackles, five passes defensed and two interceptions.

- Attended Chippewa Valley (Macomb, Mich.) High School.
- As a senior at Chippewa Valley, he became a two-way football standout as a receiver and defensive back.
- Also played basketball and baseball. Murphy-Bunting initially thought his future as a college athlete would be in baseball.
- · Murphy-Bunting grew up in a home with five brothers.
- Follow Murphy-Bunting on Twitter at @seanbunting\_.
- · Follow Murphy-Bunting on Instagram at @seanmurphybunting.
- Born Sean Bunting on June 19, 1997 in Macomb Township, Mich.

SEAN MURPHY-BUNT	ING'S GAME-BY-GAME
2019 Tampa Bay Buccaneers	2022 Tampa Bay Buccaneers
Date         Opp         W/L         P/S         Tot Solo Asst         Sk         -Yds         QBP         TFL         Int-Yds -TD         PD         FF         FR-Yds         SPT           Sept 8         SF         L         p         0	Date   Opp   W/L   P/S   Tot Solo Asst   Sk - Yds   QBP   TFL   Int- Yds -TD   PD   FF   FR- Yds   SpT
Oct 27         @ Ten         L         p         2         2         0         0.0         0.0         0	Oct 23
Dec 15	Dec 18   Cin   L   S   2   0   2   0   0   0   0   0   0   0
Sept 13 @NO L S 5 4 1 0 0 0 1 0 0 0 0 0 0 0	Totals 0-1 1/1 6 4 2 0.0 0.0 0 0 0 0 0 0 0 0 0
Sept 20	Date
Date   Opp   W/L   P/S   Tot Solo Asst   Sk - Yds   QBP   TFL   Int- Yds - TD   PD   FF   FR - Yds   SPT	

SEAN MURPHY-BUNTING'S NFL STATISTICS																			
REGUI	LAR SEASON			TAC	KLES						INT	ERCE	PTIOI	NS		FUN	IBLE:	S	
Year	Team	GP	GS	Tot	Solo	Asst	Sk	Yds	QBP	TFL	No	Yds	Lg	TD	PD	FF	FR	Yds	SpT
2019	Tampa Bay	16	10	43	36	7	1.0	7.0	1	1	3	88	70t	1	8	1	0	0	1
2020	Tampa Bay	16	13	66	51	15	0.0	0.0	5	3	1	0	0	0	3	1	1	3	4
2021	Tampa Bay	9	8	42	29	13	0.0	0.0	0	1	0	0	0	0	3	1	0	0	1
2022	Tampa Bay	12	5	27	17	10	0.0	0.0	1	1	2	33	33	0	7	1	0	0	4
2023	Tennessee	3	3	17	12	5	0.0	0.0	0	0	0	0	0	0	3	2	1	5	0
NFL To	otals	56	39	195	145	50	1.0	7.0	7	6	6	121	70t	1	24	6	2	8	10
PLAYO	DFFS			TAC	KLES						INT	ERCE	PTIOI	NS		FUN	IBLE:	S	
<u>Year</u>	Team	GP	GS	Tot	Solo	Asst	Sk	Yds	QBP	TFL	No	Yds	Lg	TD	PD	FF	FR	Yds	SpT
2020	Tampa Bay	4	4	19	15	4	0.0	0.0	0	1	3	36	36	0	5	0	0	0	0
2021	Tampa Bay	1	0	4	2	2	0.0	0.0	0	0	0	0	0	0	0	0	1	0	0
2022	Tampa Bay	1	1	6	4	2	0.0	0.0	0	0	0	0	0	0	0	0	0	0	0
NFL To	otals	6	5	29	21	8	0.0	0.0	0	1	3	36	36	0	5	0	1	0	0

## Single-Game Highs

Tackles - 10 vs. L.A. Rams (11/23/20)

Interceptions - 1 (Six times, last vs. Carolina 1/1/23)

Passes Defensed - 3 vs. L.A. Chargers (9/17/23)

Quarterback Pressures - 2 at Las Vegas (10/25/20)

Forced Fumble - 1 (Six times, last at Cleveland 9/24/23)


Fumble Recovery - 1 (Twice, last at Cleveland 9/24/23)

## **Playoff Single-Game Highs**

Tackles - 6 (Three times, last vs. Dallas 1/16/23) Interceptions - 1 (Three times, last at Green Bay 1/24/21) Passes Defensed - 2 at New Orleans (1/17/21)

## **Additional Statistics**

Touchdowns - 1 (70-yard interception return at Detroit, 12/15/19)



# 73 JUSTIN MURRAY

OFFENSIVE LINEMAN • 6'5" • 315 LBS • COLLEGE: CINCINNATI ACQUIRED: FREE AGENT - 2023 • NFL EXPERIENCE (NFL/TITANS): 6/1 HOMETOWN: CINCINNATI, OH.

GAMES PLAYED/GAMES STARTED: 39/20 (PLAYOFFS: 6/0)



PRO: The Titans signed Justin Murray during training camp in 2023 to further bolster the depth and experience of the offensive line. The 6-foot-5-inch, 315-pound tackle was originally signed as a rookie free agent by the Denver Broncos in 2016. Prior to his arrival in Tennessee, the Cincinnati, Ohio, native has played in 37 games with 20 starts for the Oakland Raiders, Arizona Cardinals and Buffalo Bills during his five NFL seasons. He has versatility having started games at guard and tackle. The University of Cincinnati product has also spent time with the Tampa Bay Buccaneers, New Orleans Saints and Cincinnati Bengals.

### **CAREER HIGHLIGHTS:**

• From 2019-21, Murray started 20 games for the Arizona Cardinals, fortifying an offensive line that helped the Cardinals reach the playoffs for the first time since 2015.

### **TITANS TIDBITS:**

- Murray was inducted into his alma mater Sycamore High School Sports Athletics Hall of Fame in 2022. In June 2020, he helped host a virtual football camp for the school during the COVID-19 pandemic.
- His cousin, Rico Murray, played defensive back for the Cincinnati Bengals from 2009-2011.

### **CAREER TRANSACTIONS:**

- The Cincinnati, Ohio, native originally signed with the Denver Broncos as a rookie free agent on May 3, 2016.
- Waived by the Broncos on Sept. 3, 2016 and signed to the team's practice squad a day later.
- Signed by the Broncos to a future's contract on Jan. 2, 2017.
- Waived by the Broncos on Sept. 2, 2017.
- Signed by the Tampa Bay Buccaneers to their practice squad on Sept. 6, 2017
- Released by the Buccaneers from their practice squad on Nov. 21, 2017.
- Signed by the New Orleans Saints to their practice squad on Dec. 4, 2017.
- Signed by the Cincinnati Bengals to their active roster from the Saints practice squad on Dec. 20, 2017.
- Waived by the Bengals on Sept. 1, 2018.
- Claimed off waivers by Oakland Raiders on Sept. 2, 2018.
- Released by the Raiders on Aug. 31, 2019.
- Claimed off waivers by Arizona Cardinals on Sept. 1, 2019.
- Released by the Cardinals on Aug. 30, 2022.
- Signed by the Buffalo Bills as a free agent on Sept. 27, 2022.
- Released by the Bills on Jan. 12, 2023 and signed to the team's practice squad two days later.
- Released by the Bills from their practice squad on Jan. 30, 2023.
- Signed by Raiders as a free agent on Feb. 3, 2023.
- Released by Raiders on Aug. 1, 2023.
- Signed by the Titans as a free agent on Aug. 5, 2023.
- Released by the Titans on Aug. 31, 2023 and signed to the team's practice squad a day later.
- Activated from the practice squad to the active roster standard elevation on Sept. 9, 2023.
- Activated from the practice squad to the active roster standard elevation on Sept. 23, 2023.

## SEASON RECAPS:

2023 (2/0 - Tennessee):

- At New Orleans (9/10), made his Titans debut as a reserve on special teams
- At Cleveland (9/24), saw limited action as a reserve on special teams.

**2022 (5/0 - Buffalo):** Played in five games as a reserve with the Bills. Was inactive for 12 games and did not play in another contest.

**2021 (3/1 - Arizona):** Played in three games with one start at right guard for the Cardinals. Was inactive for one game before being placed on injured reserve and missing the final 13 contests.

**2020 (13/7 - Arizona):** Played 13 games with seven starts at right guard for the NFL's sixth-ranked offense and seventh-ranked rushing attack, helping Arizona gain the third-most total net yards (6,153) and score the fifth-most points (410) in franchise history. Was inactive for three contests.

- Against Detroit (9/27), rotated at guard.
- At Dallas (10/19), started at right guard and played every snap in a Monday Night rout that saw the Cardinals put up a season-high 38 points and 261 rushing yards.
- Against Seattle (10/25), started at right guard for the Cardinals in a Sunday Night win that saw the Arizona offense gain 519 total yards and did now allow a sack or QB hit on 48 pass plays.
- Against Philadelphia (12/20), started at right guard during a win where quarterback Kyler Murray passed for a career-high 406 yards and three touchdowns and the Cardinals offensive gained a season-high 526 total net yards.

**2019 (14/12 - Arizona):** Played 14 games with 12 starts at right tackle for the NFL's 10th-ranked rushing offense (1,990 yards) in 2019 that averaged a single-season franchise-record 5.03 yards per carry (second in the NFL). Was inactive for two contests.

- Against Detroit (9/8), seven days after being claimed off waivers, started at right tackle and played every offensive snap in his Cardinals debut.
- At Cincinnati (10/6), started for a group that produced the first trio of Cardinals to each rush for 60+ yards since 1975 (Murray 93, David Johnson 91, Chase Edmonds 68).

2018 (2/0 - Oakland): Saw action in two games as a reserve with the Raiders. Was inactive for 14 contests.

2017 (0/0 - Tampa Bay; 0/0 - New Orleans; 0/0 - Cincinnati): Spent the first 10 weeks of the season on the Buccaneers' practice squad before being released on Nov. 21. Signed by the Sainst to their practice squad on Dec. 4 and spent two contests in that capacity before being signed to the Cincinnati Bengals' active roster on Dec. 20. Was inactive for two games with the Bengals.

2016 (0/0 - Denver): Spent the entire season on the Broncos' practice squad.

## **COLLEGE:**

- Played in 33 games with 13 starts at the University of Cincinnati.
- As a senior (2015), started all 12 games for an offense that ranked fifth nationally in total offense (559.4 yards per game), fourth nationally in passing offense (373.1 yards per game) and fourth in the AAC in rushing offense (186.2 yards per game).
- As a junior (2014), played in 13 games and was apart of an offense that gained the second highest yardage total in school history (5,982). The Bearcats offensive line surrendered only 16 sacks, second in the AAC.

- Appeared in seven total games between his sophomore and freshman seasons after redshirting as a true freshman.
- Majored in criminal justice at Cincinnati.

## PERSONAL:

- Attended Sycamore (Montgomery, Ohio) High School.
- Participated in football and track & field in high school. Holds the school and conference shot put record.
- Son of Vikki Murray.
- Born Justin Murray on April 19, 1993 in Cincinnati, Ohio.

## **JUSTIN MURRAY'S NFL STATISTICS**

REGU	LAR SEASON			
Year	Team	GP	GS	
2017	Cincinnati	0	0	
2018	Oakland	2	0	
2019	Arizona	14	12	
2020	Arizona	13	7	
2021	Arizona	3	1	
2022	Buffalo	5	0	
2023	Tennessee	2	0	_
NFL T	otals	39	20	

## **Starts Breakdown:**

2019 - RT 12; 2020 - RG 7; 2021 - RG 1



# 67 XAVIER NEWMAN

CENTER/GUARD • 6'2" • 297 LBS • COLLEGE: BAYLOR

ACQUIRED: FREE AGENT - 2022 • NFL EXPERIENCE (NFL/TITANS): 1/1

**HOMETOWN: DESOTO, TEXAS** 

GAMES PLAYED/GAMES STARTED: 3/1 (PLAYOFFS: 0/0)

PRO: The Titans signed offensive lineman Xavier Newman as an undrafted free agent following the 2022 NFL Draft. He spent the majority of his rookie campaign on the practice squad and appeared in one game as a reserve. The 6-foot-2-inch, 297-pounder appeared in 47 games with 37 starts over five seasons at Baylor (2017-21). The Desoto, Texas, native possesses versatility, having made 28 starts at left guard, eight at right guard, and one contest at center. Newman earned Big 12 honorable mention recognition as a senior.

### **TITANS TIDBITS:**

- While at Baylor, Newman served on mission trips to Puerto Rico (May 2018), and South Africa (May 2019). "Those two mission trips to Puerto Rico and South Africa changed my life," Newman said. "Those were the first times for me to be out of the country. Knowing we have it real good here compared to other people in other countries, it doesn't faze them that they don't have as much. We take for granted what we have, so that was a real big eye opener for me."
- A versatile lineman, Newman played left guard, center, and right guard while in college. "Honestly for me, it's really not that hard," Newman said. "I just take the approach to learn all three positions from the beginning, no matter what spot I'm at. Once the coaches tell me 'Hey I need you to go there,' I'm like 'I got you coach, it's cool.' I've already taken the time out to learn all three different positions.""
- In the future, Newman wants to coach high school football in his home state of Texas and impact younger players the way past coaches have impacted him.

## **CAREER TRANSACTIONS:**

- The Desoto, Texas, native originally signed with the Titans as a rookie free agent following the 2022 NFL Draft.
- Waived by the Titans on Aug. 30, 2022 and signed to the team's practice squad a day later.
- Signed by the Titans to the active roster from their practice squad on Dec. 23, 2022.

## **SEASON RECAPS:**

**2023 (2/1):** Registered his first career NFL start against the L.A. Chargers (9/17/23).

- At New Orleans (9/10), dressed but did not see action.
- Against L.A. Chargers (9/17), made his first career start at left guard.
- At Cleveland (9/24), saw limited action as a reserve on special teams.

**2022 (1/0):** Saw action as a reserve in one contest as a rookie. Did not play in two games. Spent the first 14 games on the Titans' practice squad.

- Against Houston (12/24), dressed but did not play.
- Against Dallas (12/29), made his NFL debut as a reserve at guard late in the fourth quarter.
- At Jacksonville (1/7), dressed but did not play.

### COLLEGE:

- Appeared in 47 games with 37 starts over five seasons at Baylor (2017-21) and made 28 starts at left guard, eight at right guard, and started one contest at center.
- As a graduate (2021), started all 14 games at left guard and helped pave the way for Baylor to average 219.3 rushing yards per game, ranking 10th nationally. Earned Big 12 honorable mention recognition.
- As a senior (2020), played in five games with four starts. Made three starts at left guard and one start at center.

- As a junior (2019), saw action in 10 games and made eight starts at right quard.
- As a sophomore (2018), appeared in seven games with three starts at left guard.
- As a freshman (2017), played in 11 games with eight starts at left guard.
- Graduated from Baylor in May 2021 with a degree in health, kinesiology and leisure studies.

### **PERSONAL:**

- Attended Desoto (Texas) High School where he earned first team Class 6A all-state recognition as a senior after leading his team to a 16-0 record and a DII state championship.
- Ranked as the No. 37 prospect by ESPN, No. 49 by 247Sports, and No. 64 by Scout prospect in the state of Texas.
- Son of Michelle and Leon Brigham and the late Roderick Newman.
- Follow Newman on Twitter at @xaviernewman55 and on Instagram at @xaviernewman .
- · Born Xavier Newman on Aug. 4, 1999 in Desoto, Texas.

## **XAVIER NEWMAN'S NFL STATISTICS**

## **REGULAR SEASON**

Year	Team	GP	GS	
2022	Tennessee	1	0	
2023	Tennessee	2	1	_
NFL T	otals	3	1	

## **Starts Breakdown:**

2023 - LG 1



# 85 CHIG OKONKWO

TIGHT END • 6'3" • 238 LBS • COLLEGE: MARYLAND

ACQUIRED: 4TH ROUND - 2022 • NFL EXPERIENCE (NFL/TITANS): 2/2

**HOMETOWN: POWDER SPRINGS, GA.** 

GAMES PLAYED/GAMES STARTED: 20/11 (PLAYOFFS: 0/0)

PRO: The Titans selected Chig Okonkwo ("CHIGG oh-KAHN-kwoh") in the fourth round (143rd overall) of the 2022 NFL Draft to bring both receiving athleticism and blocking ability to the tight ends unit. During his rookie season, the 6-foot-3-inch, 238-pounder appeared in all 17 games with eight starts and totaled 32 receptions for 450 yards and three touchdowns. His yardage total ranked second on the team and established a new record for franchise rookie tight ends. He was named to the Pro Football Writers of America All-Rookie team. The Powder Springs, Ga., native appeared in 37 games with 20 starts over four seasons (2018-21) at Maryland and caught 77 passes for 717 yards and eight touchdowns. Okonkwo also added three carries for 72 yards and three touchdowns, including a career-long rush of 54 yards.

### **CAREER HIGHLIGHTS:**

- As a rookie in 2022, Okwonko was named to the Pro Football Writers of America All-Rookie team. He saw action in all 17 games and totaled 32 receptions for 450 yards with three touchdowns. His yardage total ranked second on the team and established a new record for franchise rookie tight ends.
- In 2021, Okonkwo's 52 receptions ranked second-most by a tight end in a single season in Maryland history, behind only Frank Wycheck (58; 1990).
   Okonkwo's 447 receiving yards were the most by a Terps tight end since Vernon Davis (871; 2005).

### **TITANS TIDBITS:**

- Okonkwo's father, Charlton, passed away of a heart attack when Okonkwo was 15. According to his mother, Isioma, who emigrated from Nigeria, "In our culture, the boys, even if they're young or not, they're always considered more important. When my husband passed, the people who came let him know that he's the man and now he has the responsibility to take care of his mom and his sisters." According to Okonkwo, "In our culture, [being] the man in the house is a really big deal. As the only male, I was the one giving my mom support."
- Okonkwo sat out the 2020 season with myocarditis due to COVID.
- · Okonkwo is a cat lover and has a feline named Sage.
- Okonkwo and his two sisters played tennis growing up at the encouragement of their father. Okonkwo played from the time he was five or six until he was 12.
- He was a member of the Big Ten's Anti-Hate and Anti-Racism Coalition.
- In his free time, Okonkwo enjoys watching anime.

### **CAREER TRANSACTIONS:**

• The Powder Springs, Ga., native was selected by the Titans in the fourth round (143rd overall) of the 2022 NFL Draft.

### **SEASON RECAPS:**

2023 (3/3): Has tied for the team lead in receptions once in 2023 (vs. LAC).

- At New Orleans (9/10), started at tight end.
- Against L.A. Chargers (9/17), tied for the team lead with four catches for 35 yards. Snared a 20-yard reception during the Titans' second touchdown drive in the third quarter.
- At Cleveland (9/24), started at tight end and caught three passes for seven yards.

**2022 (17/8):** Named to the Pro Football Writers of America All-Rookie team. Played in all 17 games with eight starts and set a franchise rookie tight end record and ranked second on the team with 450 receiving yards. Ranked fifth on the squad with 32 receptions. Added three receiving

touchdowns. Tied for fifth on the team with seven special teams tackles. Rushed three times for two yards. Okonkwo was one of the NFL's most productive tight ends during the second half of his rookie season. From Week 9 through the end of the season, his 398 receiving yards ranked fifth in the NFL. Led or tied for the team lead in receptions three times in 2022 (at PHI, vs. JAX, at LAC). Led the team in receiving yards four times in 2022 (at IND, at KC, at PHI, at JAX). Led or tied for the team lead in special teams tackles twice in 2022 (at PHI, vs. HOU).

- Against N.Y. Giants (9/11), made his NFL debut as a reserve at tight end and registered his first career reception for 11 yards in the fourth quarter.
- At Indianapolis (10/2), made his first career start at tight end and led the team with 38 receiving yards on three catches, including his first career touchdown grab. Set up the Titans' second touchdown with a 23-yard grab down the left sideline. Increased the Titans' lead to 24-3 with an eight-yard touchdown grab over the middle in the second quarter. Sealed the victory with a seven-yard grab on third-and-four late in the fourth quarter allowing the Titans to run out the clock.
- At Kansas City (11/6), started at tight end and led the team with 48 receiving yards. Snared a reception on a tight end screen and raced 48 yards on the Titans' first play from scrimmage. Helped flip field position by keeping a 57-yard punt out of the end zone that was then downed at the Kansas City three-yard line late in the second quarter.
- Against Denver (11/13), started at tight end and snared a 41-yard reception. Extended the Titans' final scoring drive with a 41-yard catchand-run reception to the Broncos' 20-yard line on third-and-four in the fourth quarter.
- At Philadelphia (12/4), led the team with four receptions and 68 receiving yards. Tied for the team lead with two special teams tackles on coverage units. Set up a Titans' field goal with a 41-yard catch-and-run reception in the second quarter.
- Against Jacksonville (12/11), played as a reserve at tight end and led the team with six catches for 45 yards with a touchdown. Gave the Titans' a 14-7 lead with a 10-yard touchdown reception late in the first quarter. Snared a two-point conversion in the fourth quarter.
- At L.A. Chargers (12/18), started at tight end and tied for the team lead with four receptions for 54 yards. Registered a special teams tackle. Set up the Titans' final touchdown with a 28-yard reception down to the Chargers' 21-yard line in the fourth quarter.
- At Jacksonville (1/7), started at tight end and tied for the team lead with four catches for a team-best 42 receiving yards with a touchdown. Extended the Titans' opening scoring drive with a 10-yard grab on third-and-two in the first stanza. Gave the Titans a 10-0 advantage with a 21-yard touchdown with an over-the-shoulder grab in the end zone in the second quarter.

### **COLLEGE:**

- In four seasons at Maryland (2018-21), Okonkwo appeared in 37 games with 20 starts and tallied 77 receptions for 717 yards and eight touchdowns, and added three carries for 72 yards and three scores, including a careerlong rush of 54 yards. Did not play during the 2020 season because of myocarditis due to COVID.
- As a senior (2021), started all 13 games and posted career-high marks with 52 catches for 447 yards and a team-leading five touchdowns. His 52 receptions ranked second-most by a tight end in a single season in Maryland history behind only Frank Wycheck (58; 1990), and his 447 receiving yards were the most by a Terps tight end since Vernon Davis (871; 2005).
- As a junior (2020), sat out the season with myocarditis due to COVID.

- As a sophomore (2019), appeared in all 12 games with three starts and tallied 19 catches for 201 yards and two touchdowns. Ranked second on the squad in receptions and third on the team in receiving yards.
- As a freshman (2018), saw action in 12 contests and made four starts.
   Amassed six catches for 69 yards and a score, and rushed three times for 72 yards and three touchdowns, including a career-long rush of 54 yards.
- Graduated from Maryland in May 2021 with a degree in kinesiology and also pursued a graduate degree in technology entrepreneurship.

#### PERSONAL

- Attended Hillgrove (Ga.) High School where he was a consensus threestar recruit.
- Also competed in basketball and track and field (triple jump).
- He has two older sisters.
- · Son of the late Charlton and Isioma Okonkwo.
- Follow Okonkwo on Instagram at @Chig and on Twitter at @ChigTweets.
- Born Chigoziem Charlton Okonkwo on Sept. 8, 1999 in Powder Springs,

2022 Ten	nesse	e Titans			RE	CEIVING				2023 Ten	nesse	e Titans			RE	CEIVING			
Date		Орр.	W/L	P/S	No	Yds	Avg	Lg	TD	Date		Орр.	W/L	P/S	No	Yds	Avg	Lg	TD
Sept 11		NYG	L	р	1	11	11.0	11	0	Sept 10	@	NO	L	S	0	0	-	0	0
Sept 19	@	Buf	L	p	0	0	-	0	0	Sept 17		LAC	W	S	4	35	8.8	20	0
Sept 25		LV	W	p	0	0	-	0	0	Sept 24	@	Cle	L	S	3	7	2.3	6	0
Oct 2	@	Ind	W	S	3	38	12.7	23	1	Oct 1		Cin							
Oct 9	@	Was	W	р	0	0	-	0	0	Oct 8	@	Ind							
Oct 23		Ind	W	Š	0	0	-	0	0	Oct 15		Bal							
Oct 30	@	Hou	W	р	1	3	3.0	3	0	Oct 29		Atl							
Nov 6	@	KC	L	Š	1	48	48.0	48	0	Nov 2	@	Pit							
Nov 13		Den	W	S	1	41	41.0	41	0	Nov 12	@	TB							
Nov 17	@	GB	W	S	1	31	31.0	31	0	Nov 19	@	Jax							
Nov 27		Cin	L	р	3	35	11.7	17	0	Nov 26		Car							
Dec 4	@	Phi	L	p	4	68	17.0	41	0	Dec 3		Ind							
Dec 11		Jax	L	p	6	45	7.5	15	1	Dec 11	@	Mia							
Dec 18	@	LAC	L	S	4	54	13.5	28	0	Dec 17		Hou							
Dec 24		Hou	L	р	1	10	10.0	10	0	Dec 24		Sea							
Dec 29		Dal	L	Š	3	24	8.0	12	0	Dec 31	@	Hou							
Jan 7	@	Jax	L	S	3	42	14.0	21t	1	Jan 6/7		Jax							
Totals			7-10	17/8	32	450	14.1	48	3	Totals			1-2	3/3	7	42	6.0	20	0

	CHIG OKONKWO'S NFL STATISTICS													
REGU	REGULAR SEASON RECEIVING RUSHING													
Year	Team	GP	GS	No	Yds	Avg	Lg	TD	Att	Yds	Avg	Lg	TD	
2022	Tennessee	17	8	32	450	14.1	48	3	3	2	0.7	6	0	
2023	Tennessee	3	3	7	42	6.0	20	0	0	0	-	0	0	
NFL T	otals	11	39	492	12.6	48	3	3	2	0.7	6	0		

## Single-Game Highs

Receptions - 6 vs. Jacksonville (12/11/22)

Receiving Yards - 68 at Philadelphia (12/4/22)

Long Reception - 48 at Kansas City (11/6/22)

Receiving Touchdowns - 1 (Three times, last at Jacksonville (1/7/23)

## **Additional Statistics**

Special Teams Tackles - 7 (2022)



# 95 KYLE PEKO

DEFENSIVE TACKLE • 6'1" • 305 LBS • COLLEGE: OREGON STATE

**ACQUIRED: FREE AGENT - 2023** 

NFL EXPERIENCE (NFL/TITANS): 5/2 • HOMETOWN: LA HABRA, CALIF.

GAMES PLAYED/GAMES STARTED: 32/6 (PLAYOFFS: 1/0)

PRO: Kyle Peko rejoined the Titans during the 2023 training camp to add depth to the defensive line rotation after spending last season with the Las Vegas Raiders. The 6-foot-1-inch, 305-pounder has appeared in 29 regular season games with three starts and amassed 34 tackles during five NFL seasons (2016-22). In addition to Tennessee and Las Vegas, Peko has spent time with the Denver Broncos, Buffalo Bills and Indianapolis Colts. The La Habra, Calif., native originally signed with the Broncos as an undrafted free agent following the 2016 NFL Draft.

#### **CAREER HIGHLIGHTS:**

 In 2021, Peko appeared in eight games and started a career-high three contests for the Titans and registered 10 tackles, two sacks, five quarterback pressures, two stops of loss and a forced fumble.

#### **TITANS TIDBITS:**

- · Peko is athletic for his size and is able to do a backflip.
- Peko is the younger cousin of nose tackle Domata Peko, who was drafted by the Cincinnati Bengals in 2006 and the two became teammates on the Denver Broncos in 2017.
- In his spare time, Peko enjoys playing cards with his friends and spending time with his family, including his son, Kai, and daughter, Evangeline.

## **CAREER TRANSACTIONS:**

- The La Habra, Calif., native originally signed with the Denver Broncos as a college free agent following the 2016 NFL Draft.
- Waived by the Broncos on Sept. 20, 2016 and signed to the team's practice squad two days later.
- Signed by the Broncos to the team's active roster off of the practice squad on Dec. 28, 2016.
- Waived by the Broncos on Sept. 2, 2017.
- Signed by the Broncos on Sept. 3, 2017.
- Waived by the Broncos on Sept. 9, 2017.
- Signed by the Broncos to their practice squad on Sept. 12, 2017.
- Signed by the Broncos to the team's active roster off of the practice squad Sept. 16, 2017.
- Waived by the Broncos on Oct. 21, 2017.
- Signed by the Broncos to the team's practice squad on Oct. 24, 2017.
- Signed by the Broncos to the team's active roster off of the practice squad on Nov. 25, 2017.
- Waived by the Broncos on Sept.1, 2018 and added to the practice squad a day later.
- Waived by the Broncos on Sept. 11, 2018.
- Signed by the Buffalo Bills to the team's practice squad on Sept. 12, 2018
- Signed by the Bills to the team's active roster off of the practice squad on Dec. 31, 2018.
- Waived by the Bills on Aug. 31, 2019.
- Signed by the Bills to the team's practice squad on Sept. 1, 2019.
- Signed by the Bills to the team's active roster off of the practice squad Sept. 24, 2019.
- Waived by the Bills on Nov. 2, 2019.
- Claimed by the Indianapolis Colts off waivers from the Bills on Nov. 4, 2019
- Waived by the Colts on Nov. 9, 2019.
- Signed by the Colts to the team's practice squad on Nov. 11, 2019.
- Signed to the Broncos active roster off of the Colts practice squad on Dec. 14, 2019.
- Waived by the Broncos on Feb. 18, 2021.
- Signed by the Titans on July 26, 2021.

- Waived injured by the Titans on Sept. 4, 2021
- Signed by the Titans to the team's practice squad on Oct. 13, 2021.
- Activated from the practice squad to the active roster standard elevation on Nov. 13, 2021.
- Signed by the Titans to their active roster from the practice squad on Nov.
   17 2021
- Signed by the Las Vegas Raiders as an unrestricted free agent on March 23, 2022.
- Waived by the Raiders on Aug. 30, 2022.
- Signed by the Raiders to the team's practice squad on Sept. 5, 2022.
- Waived by the Raiders on Sept. 13, 2022.
- Signed by the Raiders to the team's practice squad on Oct. 26, 2022.
- Activated from the practice squad to the active roster standard elevation Nov. 12, 2022.
- Activated from the practice squad to the active roster standard elevation Nov. 26, 2022.
- Activated from the practice squad to the active roster standard elevation Dec. 3, 2022.
- Signed by the Raiders to their active roster from the practice squad on Dec. 6, 2022.
- Waived by the Raiders on Aug. 13, 2023.
- Signed by the Titans on Aug. 14, 2023.
- Waived by the Titans on Aug. 29, 2023 and added to the practice squad a day later.
- Activated from the practice squad to the active roster standard elevation on Sept. 9, 2023.
- Activated from the practice squad to the active roster standard elevation on Sept. 16, 2023.
- Signed by the Titans to their active roster from the practice squad on Sept. 19, 2023.

## **SEASON RECAPS:**

## 2023 (3/3 - Tennessee):

- At New Orleans (9/10), started on the defensive front and notched two tackles.
- Against L.A. Chargers (9/17), started at defensive end and collected two tackles. Teamed with Teair Tart to stonewall Joshua Kelley for no gain on a rush up the middle late in the third quarter.
- At Cleveland (9/24), started at defensive end and tallied a tackle. Halted a Browns' drive by combining with Chance Campbell to stuff Pierre Strong Jr. for no gain on a third-and-one rush late in the final stanza.
- **2022 (8/0 Las Vegas):** Saw action in eight games and registered 11 tackles and one pass defensed. Spent seven weeks on the practice squad but was elevated for three games during that time. Signed to the active roster from the practice squad on Dec. 6, 2022.
- At Seattle (11/27), was activated from the practice squad and recorded two tackles in the overtime victory.
- Against New England (12/18), tallied a career-high four tackles.
- **2021** (8/3, 1/0 Tennessee): Saw action in eight games with three starts and registered 10 tackles, two sacks, five quarterback pressures, two stops for loss and a forced fumble. Spent four weeks on the team's practice squad after being signed as a free agent on Oct. 13. Played as a reserve in the postseason contest and posted two tackles, including a half sack and a quarterback pressure. Tied for the team lead in sacks twice in 2021 (vs. MIA, at HOU). Made his first career NFL start at New England (11/28/21).
- Against New Orleans (11/14), made his Titans debut as a reserve on the

defensive front and collected a career-high three tackles with a quarterback pressure.

- Against Houston (11/21), saw action as a reserve on the defensive front.
- At New England (11/28), made his first career NFL start at nose tackle.
- Against Jacksonville (12/12), saw action as a reserve on the defensive front and posted a quarterback pressure in the shutout victory.
- At Pittsburgh (12/19), started on the defensive front and notched a tackle and a quarterback pressure. Stonewalled Ben Roethlisberger for no gain on a second-and-goal sneak from the one-yard line in the third quarter.
- Against San Francisco (12/23), played as a reserve at nose tackle and tallied two tackles.
- Against Miami (1/2), saw action as a reserve on the defensive front and notched two tackles, including his first career sack, his first career forced fumble and a quarterback pressure. Strip-sacked Tua Tagovailoa for a six-yard loss but the fumble was recovered by the Dolphins in the fourth quarter.
- At Houston (1/9), started at nose tackle and compiled two tackles, including a sack, another stop for loss and a quarterback pressure.
   Dropped Davis Mills for a three-yard sack on the final play of the opening quarter. Combined with David Long Jr. to stop Rex Burkhead for a oneyard loss on a rush off right guard in the second stanza.
- Against Cincinnati (1/22), made his postseason debut as a reserve on the defensive front and registered two tackles, including a half sack and a quarterback pressure. Combined with Zach Cunningham to drop Joe Mixon for a one-yard loss on a rush off left guard in the final stanza. Teamed with Harold Landry III to sack Joe Burrow for a seven-yard loss in the fourth quarter.

2020: Opted out of the season during the COVID-19 pandemic.

2019 (4/0 - Buffalo; 2/0 Denver): Played in four games as a reserve with the Bills and notched four tackles. Spent the first three games of the season on the Bills' practice squad. Waived by the Bills on Nov. 2 and claimed by the Indianapolis Colts off waivers on Nov. 4. Was inactive for one game with the Colts and spent four weeks on the team's practice squad. Signed to the Broncos active roster off of the Colts practice squad on Dec. 14. Appeared in two games with the Bills and registered a tackle. Was inactive for the regular season finale.

**2018 (0/0 - Denver; 0/0 - Buffalo):** Spent time on the practice squads of the Denver Broncos (first week) and Buffalo Bills (final 15 weeks).

**2017** (6/0 - Denver): Saw action in six games with the Broncos tallying six tackles. Was inactive for four games and spent five weeks on the team's practice squad.

• Against N.Y. Jets (12/10), tallied two tackles, which tied his career high.

**2016 (1/0 - Denver):** Appeared in one game and recorded two tackles with the Broncos. Was inactive for the first two games of the season. Spent weeks 3-15 on the practice squad.

• Made his NFL debut vs. Oakland on Jan. 1, 2017 and finished with two

tackles.

#### **COLLEGE:**

- Started 12 games during his lone season at Oregon State and posted 45 tackles, two sacks, 4.5 tackles-for-loss, and two blocked kicks.
- Transferred to Oregon State before the 2015 season from Cerritos Community College where he recorded 85 tackles, 11 sacks, and 11.5 tackles for loss over two seasons (2012-2013).
- As a senior (2015), started in 12 games at nose tackle and totaled 45 tackles, two sacks and 4.5 tackles for loss.
- Sat out his junior year (2014) after transferring to Oregon State in September of 2014 from Cerritos Community College.
- As a sophomore (2013), recorded 46 tackles, three sacks and 11.5 tackles for loss at Cerritos Community College.
- As a freshman (2012), tallied 39 tackles and eight sacks
- Majored in human development and family sciences while at Oregon State.

- Attended La Habra (Calif.) High School where he earned the League's Lineman of the Year award two years in a row.
- Was listed as the No. 52 top junior college prospect in the nation by Rivals
- Son of Puna and Michelle Peko.
- Married his wife, Giuliana, in December of 2014 and they have two children, a son, Kai, and a daughter, Evangeline.
- Follow Peko on Instagram at @kyle\_peko90.
- Born Kyle Peko on July 23, 1993 in La Habra, Calif.

KYLE PEKO'S GAME-BY-GAME										
2016 Denver Broncos           Date         Opp         W/L         P/S         Tot Solo Asst         Sk - Yds         QBP         TFL         Int- Yds -TD         PD         FF         FR- Yds         SpT           Sept 9         Car         W         IA           Sept 18         IND         W         IA           Sept 25         @ Cin         W         PS           Oct 2         @ TB         W         PS	Date   Opp   W/L   P/S   Tot Solo Asst   Sk - Yds   QBP   TFL   Int- Yds -TD   PD   FF   FR- Yds   SpT									
Oct 9 Atl L PS Oct 13 @ SD L PS Oct 24 Hou W PS Oct 30 SD W PS Nov 6 @ Oak L PS Nov 13 @ NO W PS Nov 27 KC L PS	2021 Tennessee Titans         Date         Opp         W/L         P/S         Tot Solo Asst         Sk - Yds         QBP         TFL         Int- Yds -TD         PD         FF         FR - Yds         SpT           Oct 18         Buf         W         PS           Oct 24         KC         W         PS           Oct 31         @ Ind         W         PS									
Dec 4 @ Jax W PS Dec 11 @ Ten L PS Dec 18 NE L PS Jan 1 Oak W p 2 2 0 0.0 0.0 0 0 0 0 0 0 0 0 0  Totals 9-7 1/0 2 2 0 0.0 0.0 0 0 0 0 0 0 0 0 0 0	Nov 7 @ LAR W PS Nov 14 NO W p 3 1 2 0.0 0.0 1 0 0 0 0 0 0 0 0 0 0 Nov 21 Hou L p 0 0 0 0.0 0 0 0 0 0 0 0 0 0 0 0 Nov 28 @ NE L S 0 0 0 0.0 0 0 0 0 0 0 0 0 0 0 0 0 Dec 12 Jax W p 0 0 0 0.0 0.0 1 0 0 0 0 0 0 0 0 0 0 Dec 19 @ Pit L S 1 1 0 0.0 0.0 1 0 0 0 0 0 0 0 0 0 0 Dec 23 SF W p 2 2 0 0.0 0.0 0 0 0 0 0 0 0 0 0 0 0 0									
2017 Denver Broncos  Date Opp W/L P/S Tot Solo Asst Sk - Yds QBP TFL Int - Yds -TD PD FF FR - Yds SpT  Sept. 11 Lac W PS	Jan 2 Mia W p 2 1 1 1.0 2.0 1 0 0 0 0 1 0 0 0 0 0 0 0 0 0 0 0 0 0									
Sept. 17 Dal W p 0 0 0 0.0 0 0 0 0 0 0 0 0 0 0 0 0 0 0	Playoffs           Jan 22         Cin         L         p         2         0         2         0.5         3.5         1         0         <									
Oct 15 NYG L IA Oct 22 @ Lac L PS Oct 30 @ KC L PS Nov. 5 @ Phi L PS Nov. 12 NE L PS Nov. 26 @ Oak L PS	2022 Las Vegas Raiders  Date Opp W/L P/S Tot Solo Asst Sk - Yds QBP TFL Int- Yds -TD PD FF FR- Yds SpT  Sept. 11 @LAC L PS  Waived by the Raiders on Sept. 13, 2022 and re-signed by the club on Oct. 26, 2022  Oct. 30 @NO L PS									
Nov. 26 Oak L IA  Dec. 3 @ Mia L p 2 1 1 0.0 0 0 0 0 0 0 0 0 0 0 0 0  Dec. 10 NYJ W p 2 2 0 0.0 0 0 0 0 0 0 0 0 0 0 0  Dec. 14 @ Ind W p 0 0 0 0.0 0 0 0 0 0 0 0 0 0 0  Dec. 24 @ Was L p 1 0 1 0.0 0 0 0 0 0 0 0 0 0 0 0	Nov. 6 @Jax L PS  Nov. 11 Ind L p 1 0 1 0.0 0.0 0 0 0 0 0 0 0 0 0 0  Nov. 20 @Den W PS  Nov. 27 @Sea W p 2 1 1 0 0 0 0 0 0 0 0 0 0 0  Dec. 4 LAC W p 0 0 0 0 0 0 0 0 0 0 0 0 0									
Dec. 31 KC L p 1 1 0 0.0 0.0 0 0 0 0 0 0 0 0 0 0 0 0 0	Dec. 8         @LAR         L         p         1         1         0									
2018 Denver Broncos, Buffalo Bills  Date Opp W/L P/S Tot Solo Asst Sk - Yds QBP TFL Int- Yds -TD PD FF FR- Yds SpT  Sept. 9 Sea W PS  Waived by the Broncos on Sept. 11, 2018 and signed to the Bills practice squad on Sept. 12, 2018	Jan. 1     SF     L     p     3     0     3     0 <t< td=""></t<>									
Sept. 16 LAC L PS Sept. 23 @ Min W PS Sept. 30 @ GB L PS	2023 Tennessee Titans           Date         Opp         W/L         P/S         Tot Solo Asst         Sk         - Yds         QBP         TFL         Int - Yds -TD         PD         FF         FR - Yds         SpT           Sept 10         @ NO         L         S         2         0         2         0.0         0									
Oct 7 Ten W PS Oct.14 @ Hou L PS Oct.21 @ Ind L PS Oct.29 NE L PS Nov.4 Chi L PS Nov.11 @ NYJ W PS Nov.26 Oak L PS	Sept 17     LAC     W     S     2     0     2     0.0     0.0     0									
Nov. 25 Jax W PS Dec. 2 @ Mia L PS Dec. 9 NYJ L PS Dec. 16 Det W PS Dec. 23 @ NE L PS Totals 6-10 0/0 0 0 0 0.0 0.0 0 0 0 0 0 0 0 0	Nov 12 @ TB Nov 19 @ Jax Nov 26 Car Dec 3 Ind Dec 11 @ Mia Dec 17 Hou									
2019 Buffalo Bills Date Opp W/L P/S Tot Solo Asst Sk - Yds QBP TFL Int- Yds -TD PD FF FR- Yds SpT	Dec 24 Sea Dec 31 @Hou Jan 6/7 Jax									
Sept. 29         NE         L         p         1         1         0         0.0         0.0         <	Totals 1-2 3/3 5 0 5 0.0 0.0 0 0 0 0 0 0 0 0 0 0									

KYLE PEKO'S NFL STATISTICS																			
REGU	LAR SEASON			TAC	KLES						INT	ERCE	PTIO	NS		FUN	/IBLE	S	
Year	Team	GP	GS	Tot	Solo	Asst	Sk	Yds	QBP	TFL	No	Yds	Lg	TD	PD	FF	FR	Yds	SpT
2016	Denver	1	0	2	2	0	0.0	0.0	0	0	0	0	0	0	0	0	0	0	0
2017	Denver	6	0	6	4	2	0.0	0.0	0	0	0	0	0	0	0	0	0	0	0
2018	DEN/BUF	0	0				P	ractice	e Squa	d									
2019	<b>BUF/DEN</b>	6	0	5	1	4	0.0	0.0	0	0	0	0	0	0	0	0	0	0	0
2020	Denver						Opt	Out -	COVID	-19									
2021	Tennessee	8	3	10	7	3	2.0	5.0	5	2	0	0	0	0	0	1	0	0	0
2022	Las Vegas	8	0	11	5	6	0.0	0.0	0	0	0	0	0	0	1	0	0	0	0
2023	Tennessee	3	3	5	0	5	0.0	0.0	0	0	0	0	0	0	0	0	0	0	0
NFL T	otals	32	6	39	19	20	2.0	5.0	5	2	0	0	0	0	1	1	0	0	0
																•			
PLAY	OFFS			TAC	KLES	i					INT	ERCE	PTIO	NS		FUN	/IBLE	S	
V	T		00	Tat	Cala	A 4	CI.	Vala		TEL	NI.	V-I-	1	TD			ED	Vala	O T

PLAY	OFFS			TAC	KLES						INT	ERCE	PTIO	NS		FUN	/IBLES	S	
Year	Team	GP	GS	Tot	Solo	Asst	Sk	Yds	QBP	TFL	No	Yds	Lg	TD	PD	FF	FR	Yds	SpT
2021	Tennessee	1	0	2	0	2	0.5	3.5	1	0	0	0	0	0	0	0	0	0	0
NFL T	otals	1	0	2	0	2	0.5	3.5	1	0	0	0	0	0	0	0	0	0	0

## **Single-Game Highs**

Tackles - 4 vs. New England (12/18/22) Sacks - 1 (Twice, last at Houston (1/9/22) Forced Fumbles - 1 vs. Miami (1/2/22)

## Playoff Single-Game Highs

Tackles - 2 vs. Cincinnati (1/22/22) Sacks - 0.5 vs. Cincinnati (1/22/22) Quarterback Pressures - 1 vs. Cincinnati (1/22/22)



# 75 DILLON RADUNZ

OFFENSIVE LINEMAN • 6'6" • 301 LBS • COLLEGE: NORTH DAKOTA STATE ACQUIRED: 2ND ROUND - 2021 • NFL EXPERIENCE (NFL/TITANS): 3/3

**HOMETOWN: BECKER, MINN.** 

GAMES PLAYED/GAMES STARTED: 25/6 (PLAYOFFS: 0/0)

PRO: The Titans used their second-round selection in the 2021 NFL Draft on offensive lineman Dillon Radunz (pronounced "RAY-dinz"), who brings athleticism and versatility to the position group. During his first two seasons, the 6-foot-6-inch, 301-pounder appeared in 23 games with five starts. A native of Becker, Minn., Radunz declared for the NFL Draft after North Dakota State's lone fall game his senior season, choosing to forego the Bisons' spring football schedule. He started 32 collegiate games at NDSU and was a member of four Missouri Valley Football Conference championship teams and three NCAA Division I football national championships.

### **CAREER HIGHLIGHTS:**

- In 2022, Radunz set a career high with four starts, including two starts at right guard and two starts at left guard.
- In 2021, Radunz logged his first career NFL start at left tackle on Thursday Night Football against San Francisco (12/23).

#### TITANS TIDBITS:

- Radunz has a long history with the jersey number 75. At Becker (Minn.) High School, No. 75 was passed down from the previous player of the year to him. After he won the player of the year award, he passed it on to the next winner. Then he was issued the number at North Dakota State and later passed it on to his younger brother, Nick.
- The community fellowship program Alcoholics Anonymous has a special place in Radunz's life due to his father's struggles with alcoholism. His father, Jeff, passed away at the age of 45 in an alcohol-related incident when Dillon was 12.
- During the COVID-19 pandemic in 2020-21, Radunz took up golfing and went hog hunting for the first time in Oklahoma. He is also trying to learn how to play the guitar.

## **CAREER TRANSACTIONS:**

• The Becker, Minn., native was selected by the Titans in the second round (53rd overall) of the 2021 NFL Draft.

### **SEASON RECAPS:**

## 2023 (2/1):

- At New Orleans (9/10), was inactive.
- Against L.A. Chargers (9/17), returned to the lineup and saw significant action as a reserve at left guard and was a part of an offensive front that blocked for a unit that amassed 341 total yards, including 141 yards on the ground.
- At Cleveland (9/24), started at left guard.

**2022 (11/4):** Saw action in 11 games with four starts, two at left guard and two at right guard. Also saw action as a reserve at left tackle. Did not play in three games. Placed on injured reserve on Dec. 21 and missed the final three contests.

- At Washington (10/9), made his first start of the season at right guard and helped create running lanes for Derrick Henry to post 102 yards on the ground with two rushing scores.
- Against Indianapolis (10/23), started at right guard and blocked for Derrick Henry to collect 128 yards on the ground.
- At Green Bay (11/17), made his first career start at left guard and blocked for an offense that amassed 408 total yards with four touchdowns.
- Against Cincinnati (11/27), started at left guard.
- At Philadelphia (12/4), played as a reserve at right guard late in the fourth quarter.

 At L.A. Chargers (12/18), played as a reserve at left tackle before leaving the game in the second quarter with an injury.

**2021 (12/1, 0/0):** Played in 12 games with one start at left tackle during his rookie campaign. Was inactive for five regular season games and the postseason contest. Made his NFL debut at Seattle (9/19/21). Made his first career NFL start against San Francisco (12/23/21).

- At Seattle (9/19), saw action in his first NFL contest on special teams.
- Against Kansas City (10/24), saw significant action at left guard after Rodger Saffold III left the game with an injury. Played limited snaps at right guard after Nate Davis left the game briefly with an injury. Helped block for an offense that registered 369 total yards while only allowing one sack on 28 pass attempts.
- At Indianapolis (10/31), entered the game at right guard late in the third quarter after Nate Davis left with an injury.
- At L.A. Rams (11/7), saw action on special teams and as an extra tight end in jumbo sets.
- At New England (11/28), played as a reserve at left guard for the final series
- Against San Francisco (12/23), made his first career NFL start at left tackle. Helped the Titans convert a season-high nine third downs on 16 attempts in the game, while scoring on four of its five possessions in the second half.
- Against Miami (1/2), played as a reserve at left guard late in the fourth quarter.

### COLLEGE:

- Played parts of four seasons at North Dakota State and saw action in 33 career games with 32 starts. Was a member of four Missouri Valley Football Conference championship teams and three NCAA Division I football national championships. Selected as a two-time FCS All-American and 2019 consensus first-team pick.
- As a senior (2020), made his 32nd consecutive and final start at left tackle for the Bison in the Oct. 3 season opener. Participated in the 2021 Reese's Senior Bowl
- As a junior (2019), was a consensus first team All-American by the Associated Press, AFCA, STATS, HERO Sports, FCS Athletic Directors Association, Walter Camp Football Foundation, Phil Steele and Athlon Sports. Named All-Missouri Valley Football Conference first team after starting all 16 games at left tackle. NDSU rushed for a school-record 4,601 yards and ranked fourth in the FCS with 287.6 rushing yards per game.
- As a sophomore (2018), named All-Missouri Valley Football Conference second team after starting all 15 games at left tackle. Selected HERO Sports FCS sophomore All-American.
- As a redshirt freshman (2017), suffered a season-ending injury in the season opener.
- As a true freshman (2016), redshirted.
- Graduated in December 2020 with a bachelor's degree in industrial engineering and management from North Dakota State.

- · Married to Abbi.
- Attended Becker (Minn.) High School and was a two-year starting left tackle for the back-to-back Minnesota Class 4A state champions in 2014 and 2015. His team went 25-1 over the two title-winning seasons.
- As a senior (2015), was a Top 10 finalist for Mr. Football in Minnesota while helping pave the way for a team that rushed for 3,091 yards and passed for 2,251 yards with 77 touchdowns.

- In 2015, was a team captain and district MVP who earned all-state recognition from the Associated Press, KARE-11 TV and Minnesota Vikings along with all-conference and all-metro honors.
- As a defensive lineman, finished his high school career with 99 solo tackles and 64 assisted tackles, including 14 quarterback sacks.
- Was named all-conference in basketball, where he was a three-year starter.
- Also competed in track and field and was a sixth-place finisher in the shot put at the 2015 Class 2A state meet.
- Has an older sister, Danielle, and a younger brother, Nick, who is an offensive lineman who joined the North Dakota State football program in spring 2020.
- Last name is pronounced RAY-dinz.
- Follow Radunz on Twitter at @DillonRadunz.
- Follow Radunz on Instagram at @dillon.radunz.
- Born Dillon Jeffrey Radunz on March 28, 1998 in St. Cloud, Minn.

# **DILLON RADUNZ'S NFL STATISTICS**

REGU	REGULAR SEASON													
Year	Team	GP	GS											
2021	Tennessee	12	1											
2022	Tennessee	11	4											
2023	Tennessee	2	1	_										
NFI T	otals	25	6											

## **PLAYOFFS**


Year	Team	GP	GS	
2021	Tennessee	0	0	
NFI T	otals	0	0	

### **Starts Breakdown:**

2021 - LT 1; 2022 - RG - 2, LG - 2; 2023 - LG 1

## **Additional Career Statistics**

Misc. Tackles - 1 (2021)



# **56** MONTY **RICE**

LINEBACKER • 6'0" • 233 LBS • COLLEGE: GEORGIA

**ACQUIRED: 3RD ROUND - 2021** 

NFL EXPERIENCE (NFL/TITANS): 3/3 • HOMETOWN: HUNTSVILLE, ALA.

GAMES PLAYED/GAMES STARTED: 26/10 (PLAYOFFS: 0/0)

PRO: The Titans selected Monty Rice in the third round of the 2021 NFL Draft. In his first two NFL seasons, he saw action in 23 games with 10 starts at inside linebacker. The 6-foot, 233-pound defender possesses excellent speed, physicality and the instincts required to run and cover successfully at the linebacking position. The Huntsville, Ala., native appeared in 47 games with 28 starts during a four-year career (2017-20) at Georgia, where he tallied 219 tackles, 10.5 tackles for loss, two sacks, 21 quarterback pressures, five passes defensed, three forced fumbles and one fumble recovery returned for a touchdown. As a senior in 2020, Rice was a finalist for the Butkus Award and earned Associated Press All-SEC first-team honors.

#### **CAREER HIGHLIGHTS:**

- In 2022, Rice returned from an injury that ended his rookie campaign and played in 13 games with six starts. He ranked fourth on the team with 63 total tackles.
- Rice appeared in 10 games with four starts as a rookie in 2021, registering 30 tackles, one pass defensed and six tackles on special teams.
- In his final season at Georgia in 2020, he was named a finalist for the Butkus Award, which recognizes the nation's best linebacker, after amassing 49 tackles, four tackles for loss, one sack, one pass defensed, two forced fumbles and one fumble recovery returned for a score.

### **TITANS TIDBITS:**

- A Huntsville, Ala., native, Rice grew up about two hours outside of Nashville. As a child, Rice attended about 10 Titans games, including the memorable Titans-Cardinals game on Nov. 29, 2009 (Titans 20, Cardinals 17). His favorite Titans players were Chris Johnson, Keith Bulluck and Kyle Vanden Bosch.
- Rice has a tattoo on his right forearm of his cousin's name, Haraesheo Rice. Haraesheo, who suffered from mental illness, was shot and killed by police in Huntsville in September 2017. 'I think about my cousin a lot. I know he's looking down on me smiling, watching what I'm doing,' Rice said. 'We used to live together. We were real close.'
- · He has a black lab named Shadow.

### **CAREER TRANSACTIONS:**

• The Huntsville, Ala., native was selected by the Titans in the third round (92nd overall) of the 2021 NFL Draft.

### **SEASON RECAPS:**

2023 (3/0): Leads the team with four special teams tackles.

- At New Orleans (9/10), saw action as a reserve on special teams and notched two tackles on coverage units.
- Against L.A. Chargers (9/17), posted a special teams tackle on coverage units.
- At Cleveland (9/24), tallied a special teams tackle on coverage units.

**2022 (13/6):** Played in 13 games with six starts at linebacker and ranked fourth on the team with 63 tackles. Posted three quarterback pressures, four stops for loss, a pass defensed and three special teams stops. Spent the first four weeks of the season on the reserve/physically unable to perform list before being activated on Oct. 8. Led the team in tackles four times (vs. JAX, vs. HOU, vs. DAL, at JAX).

- At Washington (10/9), made his season debut as a reserve on special teams.
- Against Denver (11/13), made his first start of the season at linebacker and posted seven tackles, including a stop for loss. Combined with Roger

McCreary to stonewall Melvin Gordon for one-yard loss on a rush off right tackle in the first quarter. Teamed with Dylan Cole to stuff Latavius Murray for a one-yard loss on a rush off right guard in the second quarter.

- At Green Bay (11/17), started at linebacker and registered three tackles.
- At Philadelphia (12/4), saw action as a reserve at linebacker and produced six tackles, including a stop for loss. Collected a special teams stop on coverage units. Stuffed Boston Scott for a two-yard loss on a rush off left end in the final stanza.
- Against Jacksonville (12/11), started at linebacker and led the team with a career-best 12 tackles, including a stop for loss. Combined with Bud Dupree to stuff Travis Etienne Jr. for a one-yard loss on a rush up the middle in the second quarter. Stonewalled Etienne Jr. for no gain on a rush off left guard in the second stanza. Stopped Etienne Jr. for no gain on a rush off right guard in the fourth quarter.
- At L.A. Chargers (12/18), started at linebacker and recorded five tackles, a quarterback pressure and a pass defensed. Halted a Chargers' drive by breaking up a deep pass intended for Keenan Allen on third-and-three in the second quarter.
- Against Houston (12/24), started at linebacker and led the team with nine tackles.
- Against Dallas (12/29), started at linebacker and led the team with a career-best 13 tackles, including a stop for loss and two quarterback pressures. Shot through the line and stopped Malik Davis for a one-yard loss on a rush up the middle in the first quarter. Stuffed Davis for no gain on a rush off left tackle late in the third stanza.
- At Jacksonville (1/7), played as a reserve at linebacker and led the team with eight tackles.

**2021 (10/4, 0/0):** Played in 10 games with four starts at linebacker during his rookie campaign and registered 30 tackles, a pass defensed and six special teams stops. Was inactive for two games. Placed on injured reserve on Nov. 30 and missed the final five regular season games and the postseason contest. Led the team in tackles once (vs. NO). Led or tied for the team lead in special teams tackles three times (at NYJ, at LAR, vs. HOU). Made his NFL debut against Arizona (9/12/21). Made his first career NFL start at Indianapolis (10/31/21).

- Against Arizona (9/12), saw action in his first NFL contest and collected two tackles.
- At Jacksonville (10/10), saw action as a reserve at linebacker and on special teams before leaving the game in second quarter with an injury.
- At Indianapolis (10/31), made his first career NFL start at linebacker and posted a career-high seven tackles with a pass defensed. Stuffed Kylen Granson for no gain on a short pass in the opening quarter. Broke up a pass intended for Jonathan Taylor in overtime.
- At L.A. Rams (11/7), led the team with two special teams tackles on coverage units.
- Against New Orleans (11/14), started at linebacker and led the team with 10 tackles. Notched a special teams tackle on coverage units. Stuffed Mark Ingram for no gain on a rush up the middle in the second quarter.
- Against Houston (11/21), started at linebacker and totaled seven tackles.
   Notched a special teams stop on coverage units. Teamed with Harold Landry III to stuff David Johnson for a one-yard loss in the fourth quarter.
   Stopped Rex Burkhead for no gain on a rush up the middle late in the fourth quarter.
- At New England (11/28), started at linebacker and recorded four tackles and a special teams stop before leaving the game in the second quarter with an injury. Teamed with Kevin Byard to stuff Damien Harris for no gain on a rush up the middle in the first quarter.

### COLLEGE:

- In four seasons at Georgia (2017-20), Rice appeared in 47 games with 28 starts. He tallied 219 tackles, 10.5 tackles for loss, two sacks, 21 quarterback pressures, five passes defensed, three forced fumbles and one fumble recovery returned for a touchdown.
- As a senior (2020), appeared in nine games and made eight starts.
   Posted 49 tackles, four tackles for loss, one sack, one pass defensed, five quarterback pressures, two forced fumbles and one fumble recovery returned for a score. Was a finalist for the Butkus Award, given to the nation's best linebacker. Earned All-SEC first-team honors by the Associated Press and All-America second-team recognition by The Athletic.
- As a junior (2019), started all 14 games and notched a team-leading 89 tackles, three tackles for loss, 14 quarterback pressures and three passes defensed. Earned Associated Press All-SEC second-team recognition. Co-winner of Georgia's Vince Dooley Defensive MVP award.
- As a sophomore (2018), played in nine games and made five starts.
   Finished as Georgia's third-leading tackler with 59 stops. Also posted 1.5 tackles for loss, one sack, two quarterback pressures, one pass defensed and one forced fumble.
- As a freshman (2017), saw action in 14 games and made one start.
   Tallied 22 tackles and two tackles for loss.
- · Majored in sociology at Georgia.

### PERSONAL:

- Attended James Clemens (Ala.) High School where he earned Alabama Sports Writers Association Class 7A first team defense recognition after posting 137 tackles, one sack, four interceptions, one blocked punt for a touchdown, and four total touchdowns as a senior in 2016.
- Tabbed as a four-star prospect by PrepStar, ESPN, and Scout.com, and a three-star prospect by 247Sports and Rivals. Ranked as the No. 9 inside

linebacker nationally by Scout, No. 11 by ESPN, No. 33 by 247Sports, and No. 34 by Rivals.

- As a junior, totaled 79 tackles, 11.0 tackles for loss, three quarterback hurries, three interceptions, five passes defensed, three forced fumbles and three fumble recoveries.
- Also participated in track, competing in the shotput and 60-meter dash.
- · Has one older brother and one younger brother.
- Son of Shavita Rice.
- Follow Rice on Twitter at @ricemonty and on Instagram at @mrice\_32.
- Born Montavian Lamar Rice-Jordan on Jan. 8, 1999 in Huntsville, Ala.

2021 Ten	nessee 1	Titans	6																Nov 17	@ GB	W	S	3	1	2	0.0	0.0	0	0	0	0	0	0	0	0	0	0
Date	Opp	W/L	P/S	Tot S	olo A	sst	Sk	- Yds	QBP	TFL	Int-	/ds -	TD I	PD I	FF I	FR - Y	ds S	βpT	Nov 27	Cin	L	D	0	0	0	0.0	0.0	0	0	0	0	0	0	0	0	0	0
Sept 12	Ari	L	р	2	1	1	0.0	0.0	0	0	0	0	0	0	0	0	0	0	Dec 4	@ Phi	L	p	6	3	3	0.0	0.0	0	1	0	0	0	0	0	0	0	1
Sept 19	@ Sea	W	p	0	0	0	0.0	0.0	0	0	0	0	0	0	0	0	0	0	Dec 11	Jax	L	s	12	7	5	0.0	0.0	0	1	0	0	0	0	0	0	0	0
Sept 26	Ind	W	р	0	0	0	0.0	0.0	0	0	0	0	0	0	0	0	0	0	Dec 18	@ LAC	L	S	5	2	3	0.0	0.0	1	0	0	0	0	1	0	0	0	0
Oct 3	@ NYJ	L	p	0	0	0	0.0	0.0	0	0	0	0	0	0	0	0	0	1	Dec 24	Hou	L	S	9	7	2	0.0	0.0	0	0	0	0	0	0	0	0	0	0
Oct 10	@ Jax	W	p	0	0	0	0.0	0.0	0	0	0	0	0	0	0	0	0	0	Dec 29	Dal	L	S	13	8	5	0.0	0.0	2	1	0	0	0	0	0	0	0	0
Oct 18	Buf	W	IA																Jan 7	@ Jax	L	р	8	4	4	0.0	0.0	0	0	0	0	0	0	0	0	0	0
Oct 24	KC	W	IA																Totals		7-10	13/6	63	36	27	0.0	0.0	3	4	0	0	0	1	0	0	0	3
Oct 31	@ Ind	W	S	7	4	3	0.0	0.0	0	0	0	0	0	1	0	0	0	0																			
Nov 7	@ LAR	W	р	0	0	0	0.0	0.0	0	0	0	0	0	0	0	0	0	2	2023 Te	nnessee	Titans	5															
Nov 14	NO	W	S	10	6	4	0.0	0.0	1	0	0	0	0	0	0	0	0	1	Date	Opp	W/L	P/S	Tot S	olo A	sst	Sk	- Yds	QBP	TFL	Int-	Yds ·	TD I	PD	FF I	FR - Y	ds S	βpΤ
Nov 21	Hou	L	S	7	3	4	0.0	0.0	0	0	0	0	0	0	0	0	0	1	Sept 10	@ NO	L	р	0	0	0	0.0	0.0	0	0	0	0	0	0	0	0	0	2
Nov 28	@ NE	L	S	4	1	3	0.0	0.0	0	0	0	0	0	0	0	0	0	1	Sept 17	LAC	W	p	0	0	0	0.0	0.0	0	0	0	0	0	0	0	0	0	1
Dec 12	Jax					Р	laced o	on injur	ed rese	rve on	Nov.	30, 20	)21						Sept 24	@ Cle	L	p	0	0	0	0.0	0.0	0	0	0	0	0	0	0	0	0	1
Dec 19	@ Pit																		Oct 1	Cin																	
Dec 23	SF																		Oct 8	@ Ind																	
Jan 2	Mia																		Oct 15	Bal																	
Jan 9	@ Hou																		Oct 29	Atl																	
Totals		8-4	10/4	30	15	15	0.0	0.0	1	0	0	0	0	1	0	0	0	6	Nov 2	@ Pit																	
																			Nov 12	@ TB																	
2022 Ten	nessee																		Nov 19	@ Jax																	
Date	Орр		P/S	Tot S	iolo A	sst	Sk	- Yds	QBP	TFL	Int -	/ds -	TD I	PD I	FF I	FR - \	/ds S	βpT	Nov 26	Car																	
	NYG		PUP																Dec 3	Ind																	
	@ Buf		PUP																Dec 11	@ Mia																	
Sept 25	LV	W																	Dec 17	Hou																	
Oct 2	@ Ind	W	PUP																Dec 24	Sea																	
Oct 9	@ Was	W	р	0	0	0	0.0	0.0	0	0	0	0	0	0	0	0	0	0	Dec 31	@Hou																	
Oct 23	Ind	W	р	0	0	0	0.0	0.0	0	0	0	0	0	0	0	0	0	1	Jan 6/7	Jax																	
Oct 30	@ Hou	W	р	0	0	0	0.0	0.0	0	0	0	0	0	0	0	0	0	0	Totals		1-2	3/0	0	0	0	0.0	0.0	0	0	0	0	0	0	0	0	0	4
Nov 6	@ KC	L	D	0	0	0	0.0	0.0	0		^	^	Λ	Λ	Λ	Λ	0	1	ı																		

	MUNIT RICE'S NFL STATISTICS																		
REGU	LAR SEASON			TAC	KLES						INT	ERCE	PTIO	NS		FUN	/BLES	S	
Year	Team	GP	GS	Tot	Solo	Asst	Sk	Yds	QBP	TFL	No	Yds	Lg	TD	PD	FF	FR	Yds	SpT
2021	Tennessee	10	4	30	15	15	0.0	0.0	1	0	0	0	0	0	1	0	0	0	6
2022	Tennessee	13	6	63	36	27	0.0	0.0	3	4	0	0	0	0	1	0	0	0	3
2023	Tennessee	3	0	0	0	0	0.0	0.0	0	0	0	0	0	0	0	0	0	0	4
NFL T	26	10	93	51	42	0.0	0.0	3	4	0	0	0	0	2	0	0	0	13	

## **Single-Game Highs**

Special Teams Tackles - 2 (Twice, last at New Orleans 9/10/23)

Tackles - 13 vs. Dallas (12/29/22)
Tackle For Loss - 1 (Four times, last vs. Dallas 12/29/22)

Quarterback Pressures - 2 vs. Dallas (12/29/22)

Passes Defensed - 1 (Twice, last at L.A. Chargers 12/18/22)



# 98 JEFFERY SIMMONS

DEFENSIVE TACKLE • 6'4" • 305 LBS
COLLEGE: MISSISSIPPI STATE • ACQUIRED: 1ST ROUND - 2019
NFL EXPERIENCE (NFL/TITANS): 5/5 • HOMETOWN: MACON, MISS.

GAMES PLAYED/GAMES STARTED: 59/57 (PLAYOFFS: 5/2)

Captain: 2021, 2022, 2023



Pro Bowl: 2021, 2022

PRO: The Titans selected Jeffery Simmons with the 19th overall pick in the 2019 NFL Draft. By the end of his fourth season, he was a two-time team captain, a two-time Pro Bowl selection and a two-time second-team All-Pro honoree. From 2019 to 2022, he appeared in 56 total games with 54 starts, and his 21 sacks ranked second on the Titans defense behind only Harold Landry III (26.5). He was rewarded with a multi-year contract extension during the 2023 offseason. The 6-foot-4, 305-pound defensive lineman provides a rare blend of size, power and quickness, making him a disruptive force in the middle of the defense. He was a first-team All-SEC selection as a sophomore and junior at Mississippi State, adding second-team All-American honors as a junior. Following his junior season, he declared for the NFL Draft.

#### **CAREER HIGHLIGHTS:**

- In 2022, he earned Pro Bowl and second-team All-Pro honors for the second consecutive campaign, anchoring a unit that ranked first in the NFL in rushing defense (76.9 opponent rushing yards per game). Simmons posted 7.5 sacks and 43 quarterback pressures and added a career-high seven passes defensed, which tied for the fourth-best mark among all NFL defensive linemen. Simmons and Arizona's J.J. Watt were the NFL's only players in 2022 with at least seven sacks and seven passes defensed.
- In 2021, Simmons was named a team captain for the first time in his career, and he went on to become one of six players on the roster to start all 17 games. He was named to his first career Pro Bowl and added Associated Press second-team All-Pro honors after setting career highs in several categories, including sacks (8.5), tackles (54), quarterback pressures (58), tackles for loss (12) and passes defensed (six). Among all defensive tackles in the NFL, his 8.5 sacks ranked sixth.
- Simmons was one of only five NFL players to produce at least 50 tackles, eight sacks and six passes defensed in 2021, joining Maxx Crosby, Cameron Jordan, Cameron Heyward and T.J. Watt. Simmons and Heyward were the only interior defensive linemen in the league to accomplish the feat.
- In a divisional playoff game against Cincinnati on Jan. 22, 2022, he set a franchise postseason record with three sacks.
- In 2020, Simmons started 15 games at defensive tackle for the Titans and tied for the NFL lead with three defensive fumble recoveries. He also ranked second on the team with three sacks and 20 quarterback pressures.
- As a rookie in 2019, Simmons totaled 40 tackles, two sacks, two tackles for loss, 14 quarterback pressures and one pass defensed in nine games (seven starts). He added four tackles, three quarterback pressures and a fumble recovery in three playoff contests.
- As a junior in 2018, Simmons was named first team All-SEC and second team All-American after totaling 63 tackles, 17 tackles for loss and two sacks. His 17 tackles for loss led the team, ranked fourth in the SEC and were the third-most in single-season school history.

### TITANS TIDBITS:

- In July 2023, Simmons paid homage to his hometown of Macon, Miss., with his first 'Community Fun Day,' which included local food vendors, games, inflatables and fireworks. He was then honored by city officials with a key to the city.
- In July 2022, the official ribbon cutting was held at the Jeffery B. Simmons Field House at Noxubee County High School in Macon, Miss. Simmons donated more than \$50,000 to upgrade his former high school's athletic facilities. During the same week, he donated \$75,000 to Starkville (Miss.) Parks and Recreation to be used for a new turf field at the Starkville

Sportsplex. The field was also named in his honor.

- During college, Simmons was a two-time member of the SEC Academic Honor Roll.
- Simmons' brother, Dylan Bradley, played football at Southern Miss and then spent time with the Minnesota Vikings. His uncle, Jason Hatcher, played 10 total seasons with the Dallas Cowboys and Washington Commanders.
- · Away from football, Simmons enjoys fishing and spending time outdoors.
- Simmons holds an annual youth football camp in Mississippi.

### **CAREER TRANSACTIONS:**

• The Macon, Miss., native was selected by the Titans in the first round (19th overall) of the 2019 NFL Draft.

### **SEASON RECAPS:**

2023 (3/3): Ranks second on the team with two sacks and tied for second on the squad with 11 quarterback pressures. Has tied for the team lead in sacks once in 2023 (vs. LAC). Has led or tied for the team lead in quarterback pressures twice in 2023 (vs. LAC, at CLE). Selected as a team captain by his teammates.

- At New Orleans (9/10), started at defensive tackle and notched five tackles, a sack, another stop for loss and three quarterback pressures. Halted a Saints' drive by dropping Derek Carr for a three-yard sack on third-and-15 in the second quarter. Stonewalled Tayson Hill for a four-yard loss on a rush in the final period. Combined with Azeez Al-Shaair to stop Jamaal Williams for no gain on a rush late in the final period.
- Against L.A. Chargers (9/17), collected five tackles, including a sack and tied for the team lead with four quarterback pressures. Stuffed Justin Herbert for no gain on a third-and-one rush in the second quarter. Halted a Chargers' drive by sacking Justin Herbert for a nine-yard loss on thirdand-six in the third stanza.
- At Cleveland (9/24), tallied two tackles and a team-high four quarterback pressures.

2022 (15/15): Named to his second consecutive Pro Bowl and selected second-team Associated Press All-Pro. Ranked second on the team with 7.5 sacks, nine tackles for loss and 43 quarterback pressures. Finished third on the squad with seven passes defensed. Registered 53 tackles and a forced fumble. Was inactive for two contests. Selected as a team captain by his teammates. Led or tied for the team lead in sacks five times (vs. NYG, at WAS, vs. IND, at HOU, at GB). Led or tied for the team lead in quarterback pressures five times (vs. NYG, vs. LV, at WAS, at HOU, vs. JAX). Tied for the team lead in passes defensed three times (at BUF, vs. LV, vs. JAX).

- Against N.Y. Giants (9/11), posted six tackles, two sacks, two additional stops for loss, a forced fumble while tying for the team lead with six quarterback pressures. Sacked Daniel Jones for a five-yard loss in the opening quarter. Strip-sacked Daniel Jones for a seven-yard loss and the fumble was recovered by Bud Dupree at the Giants' 44-yard line in the second stanza. Combined with David Long Jr. to stuff Saquon Barkley for a one-yard loss on a rush off right tackle in the third quarter. Bursted through the line and dropped Barkley for a six-yard loss on a rush off right end in the final quarter.
- Against Las Vegas (9/25), notched two tackles, a team-high five quarterback pressures and a pass defensed. Batted down a pass intended for Foster Moreau on third-and-nine in the third quarter. Teamed with David Long Jr. to stonewall Brandon Bolden for a two-yard loss on a screen pass late in the third stanza.
- At Indianapolis (10/2), tallied five tackles. Helped limit Jonathan Taylor

to just 42 rushing yards on 20 carries in the victory. Combined with David Long Jr. to stuff Jonathan Taylor for a two-yard loss on a rush off right tackle early in the first quarter.

- At Washington (10/9), recorded five tackles, 1.5 sacks, a pass defensed and a team-best seven quarterback pressures. Dropped Carson Wentz for a sack midway through the second quarter. Deflected a pass intended for Dyami Brown on third-and-four in the third quarter. Combined with Sam Okuayinonu to sack Wentz for an eight-yard loss in the fourth quarter.
- Against Indianapolis (10/23), registered six tackles, including a sack, four quarterback pressures and two stops for loss. Stuffed Nyheim Hines for a two-yard loss on a rush up the middle in the second quarter. Ended a Colts' drive by sacking Matt Ryan for a nine-yard loss on third-and-10 late in the second quarter.
- At Houston (10/30), notched two tackles, including a sack, an additional stop for loss and a team-high five quarterback pressures. Produced a streak of three consecutive games with at least one sack for the first time in his career. Stonewalled Dameon Pierce for a three-yard loss on a rush off right guard in the opening quarter. Ended a Texans' drive by dropping Davis Mills for a 12-yard sack on third-and-five in the third stanza.
- At Kansas City (11/6), produced four tackles, two quarterback pressures and a pass defensed. Teamed with Roger McCreary to stuff Clyde Edwards-Helaire for no gain on a rush off right tackle late in the first quarter. Stonewalled Isiah Pacheco for no gain on a rush off left tackle in the third quarter. Batted down a third-and-10 pass intended for Mecole Hardman late in the fourth quarter.
- At Green Bay (11/17), started at defensive tackle in his 50th career regular season game and registered five tackles, including a sack and a quarterback pressure. Dropped Aaron Rodgers for a 12-yard sack late in the fourth quarter. Joined Jevon Kearse (35) and Harold Landry III (20.5) as the franchise's only players since 1982, when individual sacks became an official statistic, to reach the 20-sack mark within their first 50 NFL games. Simmons is the club's first interior lineman to do so.
- Against Cincinnati (11/27), collected five tackles with a stop for loss.
   Stonewalled Samaje Perine for a five-yard loss on a short pass in the second quarter. Teamed with David Long Jr. to stuff Perine for no gain on a rush up the middle in the final stanza. Stopped Joe Burrow for no gain on a quarterback draw late in the fourth quarter.
- Against Jacksonville (12/11), tied for the team lead with three quarterback pressures and two passes defensed. Ended a Jaguars' drive by batting down a pass intended for Evan Engram on third-and-five in the first quarter. Knocked down a pass intended for Dan Arnold in the third stanza.
- At L.A. Chargers (12/18), recorded seven tackles, including a sack and three quarterback pressures. Dropped Justin Herbert for a nine-yard sack in the first quarter. Teamed with DeMarcus Walker to stuff Austin Ekeler for no gain on a rush up the middle in the fourth quarter.
- Against Houston (12/24), notched four tackles and three quarterback pressures. Teamed with Teair Tart to stuff Royce Freeman for a one-yard loss on a rush up the middle in the fourth quarter.

2021 (17/17, 1/1): Named Associated Press second-team All-Pro and named to his first career Pro Bowl. Started all 17 games at defensive tackle and led the team with 58 quarterback pressures. Ranked second on the squad with 12 tackles for loss and third on the club with a career-best 8.5 sacks. Added 54 tackles and six passes defensed. Started the postseason contest and registered eight tackles, including a team-high and franchise-postseason-record three sacks to go along with three quarterback pressures. Led or tied for the team lead in sacks five times (vs. ARI, at LAR, vs. NO, at HOU, vs. CIN). Led or tied for the team lead in quarterback pressures eight times (at SEA, vs. BUF, at IND, at LAR, vs. NO, vs. SF, vs. MIA, at HOU). Tied for the team lead in passes defensed twice (vs. HOU, at PIT). Registered a career-high three sacks at L.A. Rams (11/7/21).

- Against Arizona (9/12), started at defensive tackle and collected five tackles, including a sack and two quarterback pressures. Stuffed Chase Edmonds for no gain on a rush up the middle early in the first stanza. Halted a Cardinals' drive by sacking Kyler Murray for a seven-yard loss on third-and-10 in the third quarter.
- At Seattle (9/19), started at defensive tackle and posted a half sack and a team-high four quarterback pressures. Halted a Seahawks' drive by combining with Denico Autry for a seven-yard sack of Russell Wilson on third-and-14 in the second quarter.
- Against Indianapolis (9/26), started at defensive tackle and tallied three tackles, three quarterback pressures and a pass defensed. Batted down a pass at the line of scrimmage that was intended for Michael Pittman Jr.

- At Jacksonville (10/10), started at defensive tackle and compiled three tackles, including a stop for loss, three quarterback pressures and a pass defensed. Stuffed James Robinson for a one-yard loss on a rush up the middle in the second quarter. Deflected a pass intended for Jamal Agnew in the second stanza.
- Against Buffalo (10/18), started at defensive tackle and registered five tackles, a sack and led the team with seven quarterback pressures. Dropped Josh Allen for a seven-yard sack midway through the fourth quarter. Sealed the victory by stonewalling Allen for no gain on a fourth-and-one quarterback sneak inside the Titans' five-yard line with less than 30 seconds remaining in the game.
- At L.A. Rams (11/7), tallied six tackles, including a career-best three sacks, to go along with a career-high and team-best 10 quarterback pressures. Became the first Titans player with three sacks in a game since Dec. 21, 2008 (3.5, Jason Jones). Became the only Titans/Oilers players with three sacks in the first half of a game since individual sacks became an official NFL statistic in 1982. Sacked Matthew Stafford for a seven-yard loss on the Rams' opening drive. Pressured Stafford in the end zone resulting in an interception by David Long Jr. which was returned to the Rams' two-yard line in the second quarter. Halted a Rams' drive by dropping Stafford for a 10-yard sack on third-and-five in the second quarter. Notched his third sack of the evening by bringing down Stafford for a nine-yard loss late in the second stanza. Combined with Chris Jackson to stop Sony Michel for no gain on a rush off left tackle late in the third quarter.
- Against New Orleans (11/14), collected four tackles, including a teamhigh two sacks, a team-best three quarterback pressures to go along with a pass defensed. Recorded multiple sacks in consecutive games for the first time in his career. Sacked Trevor Siemian for an eight-yard loss in the opening quarter. Registered his second consecutive multiple-sack game by dropping Siemian for four-yard loss late in the second quarter. Batted down a pass intended for Mark Ingram in the third stanza. Stuffed Ingram for no gain on a rush off right tackle in the fourth quarter.
- Against Jacksonville (12/12), posted three tackles, including a stop for loss, three quarterback pressures and a pass defensed in the shutout victory. Stuffed James Robinson for a one-yard loss on a rush up the middle early in the third quarter. Combined with Rashaan Evans to stonewall Robinson for no gain on a rush off left tackle in the third stanza. Batted down a pass intended for Carlos Hyde in the final quarter.
- At Houston (1/9), compiled two tackles, including a sack and a team-best four quarterback pressures. Dropped Davis Mills for a nine-yard sack in the third quarter.
- Against Cincinnati (1/22), started at defensive tackle and posted eight tackles, including a team-best and franchise single-game postseason record three sacks to go along with three quarterback pressures. Sacked Joe Burrow for a 12-yard loss on third-and-14 late in the second quarter. Dropped Burrow for a six-yard sack early in the third quarter. Registered his third sack of the day and ended a Bengals' drive by dropping Burrow for a 10-yard loss on third-and-eight in the fourth quarter.

2020 (15/15, 1/1): Started 15 games at defensive tackle and finished second on the club with three sacks and 20 quarterback pressures. Tied for the NFL lead with three defensive fumble recoveries in 2020. Registered 49 tackles, including three stops for loss, five passes defensed and a forced fumble. Missed one game on the reserve/COVID-19 list. Started the postseason contest at defensive tackle and collected three tackles, including a stop for loss. Led or tied for the team lead in sacks three times in 2020 (at MIN, vs. HOU, at IND). Led or tied for the team lead in quarterback pressures eight times in 2020 (at MIN, vs. HOU, vs. PIT, at CIN, at BAL, at IND, vs. CLE, at GB). Tied for the team lead in passes defensed once in 2020 (vs. IND).

- At Denver (9/14), started at defensive tackle and collected four tackles and a fumble recovery. Gave the Titans offense great field position by recovering a Melvin Gordon III fumble that was forced by Kevin Byard at the Broncos' 23-yard line early in the second quarter. Finished off the Titans' goal-line stand in the second quarter by stuffing Jake Butt for no gain on a short pass on fourth down.
- Against Jacksonville (9/20), started at defensive tackle and posted three tackles and a pass defensed. Sealed the victory by deflecting a Gardner Minshew II pass that was intercepted by Harold Landry III with 47 seconds remaining in the game.
- At Minnesota (9/27), started at defensive tackle and registered five tackles, including a sack and a team-best five quarterback pressures. Ended a Vikings' drive by dropping Kirk Cousins for a six-yard sack on third-and-eight in the first quarter.
- Against Houston (10/18), started at defensive tackle and produced six

tackles, including a sack and two quarterback pressures. Teamed with DaQuan Jones to stuff David Johnson for a one-yard loss on a rush off left tackle in the first quarter. Combined with Rashaan Evans to stuff David Johnson for no gain on a goalline rush in the second quarter. Halted a Texans' drive by dropping Deshaun Watson for a 12-yard sack on third-and-eight in the fourth quarter. Made a critical play by batting down a two-point conversion attempt intended to Randall Cobb that would have made it a two-score game late in the fourth quarter.

- Against Pittsburgh (10/25), started at defensive tackle and registered three tackles, a team-high two quarterback pressures and a pass defensed.
   Pounced on James Conner for a 10-yard loss after Ben Roethlisberger pitched him the ball in the first quarter. Stuffed Conner for no gain on a rush up the middle in the third stanza. Batted a Roethlisberger pass that was then intercepted by Jayon Brown late in the third quarter.
- Against Chicago (11/8), named AFC Defensive Player of the Week after starting at defensive tackle and tallying three tackles, a forced fumble, a fumble recovery and a pass defensed. Forced a David Montgomery fumble that was scooped up by Desmond King II and returned 63 yards for a touchdown in the third quarter. Deflected a pass intended for Anthony Miller in the final stanza. Recovered a Miller fumble that was forced by Jayon Brown in the fourth quarter.
- At Indianapolis (11/29), started at defensive tackle and recorded four tackles, a sack, two quarterback pressures and a pass defensed. Halted a Colts' drive by dropping Philip Rivers for a six-yard sack on third-and-six in the third quarter. Batted down a pass intended for T.Y. Hilton late in the third stanza. Stuffed Nyheim Hines for no gain on a rush up the middle late in the fourth quarter.
- Against Cleveland (12/6), started at defensive tackle and tallied a career-high seven tackles with a quarterback pressure. Combined with David Long Jr. to stuff Nick Chubb for no gain on a rush off left guard in the first quarter. Teamed with Rashaan Evans to stonewall Kareem Hunt for a one-yard loss on a rush up the middle in the opening stanza. Stopped Hunt for no gain on a rush off right tackle in the second quarter.
- Against Detroit (12/20), started at defensive tackle and produced two tackles, two quarterback pressures and a fumble recovery. Recovered a T.J. Hockenson fumble that was forced by Derick Roberson in the third quarter.
- Against Baltimore (1/10), started at defensive tackle and posted three tackles and a stop for a loss. Stuffed Lamar Jackson for a one-yard loss on a rush up the middle in the third quarter.

**2019 (9/7, 3/0):** Played in nine games with seven starts during his rookie campaign and collected 40 tackles, two sacks, 14 quarterback pressures, two tackles for loss and a pass defensed. Spent the first six weeks of the season on the non-football injury list. Saw action in all three postseason contests and notched four tackles, three quarterback pressures and a fumble recovery. Led or tied for the team lead in sacks twice (vs. LAC, at OAK). Tied for the team lead in quarterback pressures once (at HOU). Saw action in his first career game and registered his first career sack against the L.A. Chargers (10/20/19). Made his first career start against Tampa Bay (10/27/19).

- Against L.A. Chargers (10/20), made his NFL debut as a reserve at defensive end and posted six tackles, including a sack, a stop for loss and two quarterback pressures. Teamed with Harold Landry to stonewall Melvin Gordon for a one-yard loss on a rush off right tackle in the opening quarter. Collected his first career sack by dropping Philip Rivers for a three-yard loss in the third quarter. Combined with Rashaan Evans to stop Gordon for no gain on first-and-goal during the final goal-line stand.
- Against Tampa Bay (10/27), notched his first career NFL start at defensive end and tallied four tackles and two quarterback pressures. Stonewalled Peyton Barber for no gain on a first-and-goal rush off right guard in the first quarter.
- At Indianapolis (12/1), started at defensive end and posted five tackles and three quarterback pressures. Teamed with Kamalei Correa to stuff Jonathan Williams for a two-yard loss on a rush off left end in the opening quarter.
- At Oakland (12/8), started at defensive end and amassed five tackles, including a sack and a stop for loss. Stuffed DeAndré Washington for a two-yard loss on a rush off left end late in the first quarter. Halted a Raiders'

drive by sacking Derek Carr for a four-yard loss on third-and-two in the third quarter.

- Against Houston (12/15), started at defensive end and totaled four tackles, two quarterback pressures and a pass defensed. Halted a potential Texans' scoring drive by deflecting a Deshaun Watson pass at the line of scrimmage that was then intercepted by Jayon Brown in the end zone.
- At Houston (12/29), played as a reserve on the defensive front and recorded three tackles and three quarterback pressures.
- At New England (1/4), saw action as a reserve on the defensive front in his first career postseason contest and posted two tackles and a quarterback pressure.
- At Baltimore (1/11), played as a reserve at defensive end and recorded two tackles, a fumble recovery and two quarterback pressures. Set up the Titans' final touchdown by recovering a Lamar Jackson fumble after a Jurrell Casey strip-sack midway through the third quarter.

#### **COLLEGE:**

- During a three-year career as a defensive tackle at Mississippi State, Simmons appeared in 38 contests with 28 starts. He finished his career ranked sixth in school history with 32.5 in tackles for loss. He also tied for sixth in MSU annals with five forced fumbles and tied for fourth with three blocked kicks. His totals also included 163 tackles, seven sacks, seven passes defensed and two defensive touchdowns. He was one of two players in the nation to be named a Bednarik Award Semifinalist in both 2017 and 2018.
- As a junior (2018), appeared in 13 games with 12 starts. Led the team and ranked fourth in the SEC with 17 tackles for loss, which made up the third-highest total in school history. Tied for second in the SEC among defensive linemen with 63 total tackles and added a pair of sacks, one forced a fumble and four passes defensed. Collected two or more tackles for loss in six different games and had at least one in nine contests. Named a Bednarik Award Semifinalist and won the 2018 Conerly Trophy by the Mississippi Sports Hall of Fame and Museum as the top player in Mississippi. Also named second team All-American (AP, The Athletic) and first team All-SEC (AP, Coaches).
- As a sophomore (2017), started all 13 games and tallied 60 tackles, five sacks, 12 tackles for loss, 41 quarterback pressures, two forced fumbles, two fumble recoveries and one pass defensed. With three total blocked kicks and punts, became the first SEC player since 2004 to lead the nation in the category. Named first team All-SEC (AP, Coaches, PFF) and was a Bednarik Award Semifinalist. Added 2017 SEC Academic Honor Roll recognition.
- As a freshman (2016), played in 12 games with three starts at defensive tackle and finished with 40 tackles, 3.5 tackles for loss and four quarterback hurries. Led all SEC freshman and tied for the team lead with two forced fumbles. Became the first MSU defensive lineman to earn Freshman All-SEC honors since Chris Jones in 2013. Named to the SEC First-Year Academic Honor Roll.
- Majored in human development at Mississippi State.

- Has a son, Jeffery Jr.
- Attended Noxubee County (Macon, Miss.) High School, where he was named the nation's No. 10 overall player and the No. 2 defensive end by Scout.com. Named a five-star prospect by Rivals.com and Scout.com and a four-star prospect by 247Sports.com and ESPN.com. Named the top-rated player in Mississippi by Rivals.com and 247Sports.com.
- As a high school senior in 2015, helped Noxubee County win its second straight MHSAA Class 4A State Championship with a 12-4 overall record. Finished second on the team with 105 tackles. Led the Tigers with 20.5 tackles for loss, 18.5 sacks, 21 quarterback hurries, three blocked field goals and two blocked punts. Also forced two fumbles, recovered two fumbles, broke up five passes and recorded an interception.
- His mother is Brenda Bradley. He has one brother, Dylan, and two sisters, Brooke and Ashley.
- List of favorites: (movie) "The Blind Side"; (TV show) "Martin"; (song on your pregame playlist) "The Man" by Aloe Blacc; (meal) chicken alfredo;

(dessert) Pecan Pie; and (sports team as a child) L.A. Lakers with Kobe

- Bryant.
   Follow Simmons on Twitter at @grindsimmons94 and on Instagram at @jsimmons\_94.
- Born Jeffery Bernard Simmons Jr. on July 28, 1997, in Lasalle, La.

									J	EF	FE	R	Y	SI	M	M	ON	IS' G	AN	IE-	B)	<mark>/-G</mark>	A	VI	Ξ										
2019 Ter	nnessee	Titans	3															Nov 14	NO	W	S	4	4	0	2.0	12.0	3	2	0	0	0	1 0	0	0	0
Date	Орр			Tot S	Solo A	Asst	Sk	- Yds	QBP	TFL	Int - Y	ds -T	D PD	FF	FR-	Yds \$	SpT	Nov 21	Hou	Ľ	S	5	4	1	0.0	0.0	0	1	0	0	0	1 0	0	0	0
Sept 8	@ Cle	W	NFI															Nov 28	@ NE	L	S	6	4	2	0.0	0.0	0	0	0	0	0	0 0	0	0	0
Sept 15	Ind	L	NFI															Dec 12	Jax	W	S	3	3	0	0.0	0.0	3	1	0	0	0	1 0	0	0	0
Sept 19	@ Jax	L																Dec 19	@ Pit	L	S	1	1	0	0.0	0.0	1	0	0	0	0	1 0	0	0	0
Sept 29	@ Atl	W																Dec 23	SF	W	S	2	2	0	0.0	0.0	4	0	0	0	0	0 0	0	0	0
Oct 6	Buf	L																Jan 2	Mia	W		1	1	0	0.0	0.0	2	0	0	0		0 0		0	0
Oct 13 Oct 20	@ Den LAC	W	INFI D	6	5	1	1.0	3.0	2	1	٥	0	0 0	0	٥	0	0	Jan 9	@ Hc		S 5 17/1	7 <b>54</b>	42	1 12	1.0 <b>8.5</b>	9.0	58	12	0	0 <b>0</b>	-	0 0 <b>6 0</b>		0	0
Oct 27	TB	W	S	4	3	1	0.0	0.0	2	0	0	-	0 0	-	0	0	0	Totals Playoff		12-0	) 1//1	1 34	42	12	0.0	64.5	30	12	U	U	U	6 0	U	U	U
Nov 3	@ Car	L	S	4	1	3	0.0	0.0	1	0	0	0	0 0	0	0	0	0	Jan 22		L	S	8	7	1	3.0	28.0	3	3	0	0	0	0 0	0	0	0
Nov 10	KC	W	S	3	1	2	0.0	0.0	1	0	0	0	0 0	0	0	0	0	Totals	-	0-1				1	3.0	28.0	3	3	0	0		0 0		0	0
Nov 24	Jax	W	S	6	3	3	0.0	0.0	0	0	0	0	0 0	0	0	0	0	1																	
Dec 1	@ Ind	W	S	5	3	2	0.0	0.0	3	0	0	•	0 0	0	0	0	0	2022 Te				_													
Dec 8	@ Oak		S	5	4	1	1.0	4.0	0	1	0		0 0		0	0	0	Date	Opp		. P/S		Solo A			- Yds						D FF	FR-		-
Dec 15 Dec 22	Hou NO	L	S IA	4	3	1	0.0	0.0	2	0	U	0	0 1	0	0	0	0	Sept 11		L	S	6	4	2	2.0	19.0	6	2	0	0	0	0 1	0	0	0
Dec 22 Dec 29	@ Hou		D.	3	2	1	0.0	0.0	3	0	0	0	0 0	0	0	0	0	Sept 19 Sept 25		f L W	S S	0	0	0	0.0	0.0	2 5	0	0	0	0	1 0 1 0	0	0	0
Totals	© 110U	9-7	9/7	40	25	15	2.0	7.0	14	2	0		0 1	0	0	0	0	Oct 2	@ Inc		S	5	1	4	0.0	0.0	0	0	0	0	0	, u	0	0	0
Playoffs		٠.			-•	•	•		•••	-	-	-		٠	•	•	-	Oct 9	@ Wa		S	5	3	2	1.5	4.0	7	0	0	0	0	1 0	0	0	0
Jan 4	@ NE	W	р	2	1	1	0.0	0.0	1	0	0	0	0 0	0	1	0	0	Oct 23	Ind	W	S	6	3	3	1.0	9.0	4	2	0	0	0	0 0	0	0	0
Jan 11	@ Bal	W	р	2	2	0	0.0	0.0	2	0	0		0 0	0	1	0	0	Oct 30	@ Ho	u W	S	2	2	0	1.0	12.0	5	2	0	0	0	0 0	0	0	0
Jan 19	@ KC	L	р	0	0	0	0.0	0.0	0	0	0		0 0		0	0	0	Nov 6	@ KC		S	4	3	1	0.0	0.0	2	0	0	0	0	1 0	0	0	0
Totals		2-1	3/0	4	3	1	0.0	0.0	3	0	0	0	0 0	0	1	0	0	Nov 13	Den	W	IA	_			4.0	40.0			•		•		•	•	
2020 Ter	222222	Titon																Nov 17	@ GE	3 W	S	5	1	4	1.0	12.0	1	1	0	0	0	0 0	0	0	0
Date	Opp	W/L		Tot 9	Solo A	leet	٩k	- Yds	QBP	TEI	Int - Y	de "T	חם ח	FF	FP.	Vde (	SnT	Nov 27 Dec 4	Cin @ Ph	L i L	S S	5 1	3	2	0.0	0.0	0	1	0	0	0	0 0 1 0	0	0	0
Sept 14			S	4	3	1	0.0	0.0	0	0	0		0 0		1	0	0	Dec 4	Jax	l L	S	0	0	0	0.0	0.0	3	0	0	0	0	2 0	0	0	0
Sept 20	Jax	W	S	3	0	3	0.0	0.0	0	0	0		0 1	0	0	0	0	Dec 18	@ LA	C L	S	7	3	4	1.0	9.0	3	1	0	0	-	0 0	-	0	0
Sept 27	@ Min	W	S	5	3	2	1.0	6.0	5	1	0	0	0 0	0	0	0	0	Dec 24	Hou	Ĺ	S	4	1	3	0.0	0.0	3	0	0	0		0 0	0	0	0
Oct 13	Buf	W	R/C															Dec 29	Dal	L	IA														
Oct 18	Hou	W	S	6	4	2	1.0	12.0	2	1	0	-	0 0	0	0	0	0	Jan 7	@ Ja		S	1	1	0	0.0	0.0	2	0	0	0		0 0		0	0_
Oct 25	Pit	L	S	3	1	2	0.0	0.0	2	0	0	•	0 1	0	0	0	0	Totals		7-10	15/1	5 53	25	28	7.5	65.0	43	9	0	0	0	7 1	0	0	0
Nov 1 Nov 8	@ Cin Chi	L W	S S	4	2	2	0.0	0.0	1	0	0	0	0 0	0	0	0	0	0000 T		. T:4	_														
Nov 12	Ind	L	S	2	0	2	0.0	0.0	0	0	0	-	0 1	0	0	0	0	2023 Te	nnesse Opp		s . P/S	Tot	Solo A	cct	٥ŀ	- Yds	OPP	TFL	Int-	۲ ماد	ם חד	n EE	FR-	/dc	nТ
Nov 22	@ Bal	W	S	3	1	2	0.0	0.0	1	0	0	0	0 0	0	0	0	0		@ NO		. F/3	5	3	2	1.0	3.0	3	2	0	) ()		0 0		0	0
Nov 29	@ Ind	W	S	4	2	2	1.0	6.0	2	1	0	0	0 1	0	0	0	0	Sept 17		W	S	5	2	3	1.0	9.0	4	1	0	0		0 0		0	0
Dec 6	Cle	L	S	7	3	4	0.0	0.0	1	0	0	0	0 0	0	0	0	0	Sept 24				2	2	0	0.0	0.0	4	0	0	0		0 0		0	0
Dec 13	@ Jax	W	S	1	1	0	0.0	0.0	1	0	0	•	0 0	0	0	0	0	Oct 1	Cin																
Dec 20	Det	W	S	2	0	2	0.0	0.0	2	0	0	-	0 0	0	1	0	0	Oct 8	@ Inc	l															
Dec 27	@ GB	L	S	2	1	1	0.0	0.0	1	0	0		0 0	-	0	0	0	Oct 15	Bal																
Jan 3 Totals	@ Hou		S 15/15	0 <b>49</b>	0 <b>24</b>	0 <b>25</b>	0.0 <b>3.0</b>	0.0 <b>24.0</b>	2 20	0 3	0 <b>0</b>		0 0 <b>0 5</b>		0 3	0 <b>0</b>		Oct 29	Atl																
Playoffs		11-3	13/13	43	44	23	3.0	24.0	20	J	U	U	0 3	1	J	U	U	Nov 2 Nov 12	@ Pit @ TB																
Jan 10	Bal	L	S	3	2	1	0.0	0.0	0	1	0	0	0 0	0	0	0	0	Nov 12	@ Ja																
Totals			1/1	3	2	1	0.0	0.0	0	1	0		0 0		0	0	0	Nov 26	Car	-															
																		Dec 3	Ind																
2021 Ter				_			٠.											Dec 11	@ Mi	а															
Date Cart 10	Opp		P/S						QBP									Dec 17	Hou																
Sept 12 Sept 10		L	S S	5	5 0	1	1.0	7.0	2	1	0		0 0	0	0	0	0	Dec 24																	
Sept 19 Sept 26	@ Sea Ind	W	S	3	2	1	0.5	3.5 0.0	3	0	0	_	0 0	0	0	0	0	Jan 6/7	@Hoi	ı															
Oct 3	@ NYJ		S	4	4	0	0.0	0.0	2	1	0	0	0 0	0	0	0	0	Totals	Jax	1-2	3/3	12	7	5	2.0	12.0	11	3	0	0	0	0 0	0	0	0
Oct 10	@ Jax	W	S	3	3	0	0.0	0.0	3	1	0	0	0 1	0	0	0	0	. 51413		. 2	0,0	12	'	,	0	0		٠	•	٠	٠	- 0	ű	•	·
Oct 18	Buf	W	S	5	3	2	1.0	7.0	7	1	0	0	0 0	0	0	0	0	1																	
Oct 24	KC	W	S	2	1	1	0.0	0.0	4	0	0	0	0 0	0	0	0	0																		
Oct 31	@ Ind			1	1	0	0.0	0.0	6	0	0		0 0		0	0	0	1																	
Nov 7	@ LAR	· W	S	6	3	3	3.0	26.0	10	3	0	0	0 0	0	0	0	0	I																	

	JEFFERY SIMMONS' NFL STATISTICS																			
REGU	LAR SEASON	l		TAC	KLES					INT	ERCE	PTIO	NS		FUN	<b>FUMBLES</b>				
Year	Team	GP	GS	Tot	Solo	Asst	Sk	Yds	QBP	TFL	No	Yds	Lg	TD	PD	FF	FR	Yds	SpT	
2019	Tennessee	9	7	40	25	15	2.0	7.0	14	2	0	0	0	0	1	0	0	0	0	
2020	Tennessee	15	15	49	24	25	3.0	24.0	20	3	0	0	0	0	5	1	3	0	0	
2021	Tennessee	17	17	54	42	12	8.5	64.5	58	12	0	0	0	0	6	0	0	0	0	
2022	Tennessee	15	15	53	25	28	7.5	65.0	43	9	0	0	0	0	7	1	0	0	0	
2023	Tennessee	3	3	12	7	5	2.0	12.0	11	3	0	0	0	0	0	0	0	0	0	
NFL T	otals	59	57	208	123	85	23.0	172.5	146	29	0	0	0	0	19	2	3	0	0	
																•				
PLAY	OFFS			TAC	KLES					INTERCEPTIONS FUMBLES								S		
Voor	Toom	CD	CC	Tot	Solo	Acct	Sr.	Vdc	OPD	TEI	No	Vdc	La	TD	חם	CC	ED	Vdc	SnT	

PLAY	OFFS		TAC	KLES						INT	ERCE	PTIOI	NS		FUMBLES					
Year	Team	GP	GS	Tot	Solo	Asst	Sk	Yds	QBP	TFL	No	Yds	Lg	TD	PD	FF	FR	Yds	SpT	
2019	Tennessee	3	0	4	3	1	0.0	0.0	3	0	0	0	0	0	0	0	1	0	0	
2020	Tennessee	1	1	3	2	1	0.0	0.0	0	1	0	0	0	0	0	0	0	0	0	
2021	Tennessee	1	1	8	7	1	3.0	28.0	3	3	0	0	0	0	0	0	0	0	0	
NFL T	NFL Totals		2	15	12	3	3.0	28.0	6	4	0	0	0	0	0	0	1	0	0	

## Single-Game Highs

Tackles - 7 vs. Cleveland (12/6/20) Sacks - 3 at L.A. Rams (11/7/21)

Quarterback Pressures - 10 at L.A. Rams (11/7/21)

Tackles For Loss - 3 at L.A. Rams (11/7/21)

Fumble Recovery - 1 (Three times, last vs. Detroit 12/20/20)

Forced Fumbles - 1 (Twice , last vs. N.Y. Giants 9/11/22)

Passes Defensed - 2 vs. Jacksonville (12/11/22)

## **Playoff Single-Game Highs**

Tackles - 8 vs. Cincinnati (1/22/22) Sacks - 3 vs. Cincinnati (1/22/22)

Quarterback Pressures - 3 vs. Cincinnati (1/22/22)

Fumble Recovery - 1 at Baltimore (1/11/20)



# PETER SKORONSKI

OFFENSIVE LINEMAN • 6'4" • 313 LBS • COLLEGE: NORTHWESTERN ACQUIRED: 1ST ROUND - 2023 • NFL EXPERIENCE (NFL/TITANS): ROOKIE

**HOMETOWN: PARK RIDGE, ILL.** 

GAMES PLAYED/GAMES STARTED: 1/1 (PLAYOFFS: 0/0)

PRO: The Titans selected Northwestern's Peter Skoronski with the 11th overall pick in the 2023 NFL Draft. The 6-foot-4-inch, 313-pound offensive lineman brings outstanding technique, athleticism and physicality to his position. While he was a three-year starter at left tackle, he possesses the versatility to move inside to guard. A native of Park Ridge, Ill., Skoronski did not miss a game or a start in his three seasons at Northwestern, appearing in 33 contests at left tackle. Among all offensive linemen at the 2023 NFL Scouting Combine, he placed second in the vertical jump (34.50 inches), second in the broad jump (9 feet 7 inches), fifth in the bench press (30 reps) and ninth in the 10-yard split (1.75 seconds). He became Northwestern's highest draft selection since guard Chris Hinton went to Denver with the fourth pick in 1983, and he was the 11th player in program history to be picked in the first round.

### **CAREER HIGHLIGHTS:**

• In 2022, Skoronski's third and final season at Northwestern, he became the first unanimous first-team All-American in program history after starting all 12 games at left tackle.

### **TITANS TIDBITS:**

- His grandfather, Bob Skoronski, was a left tackle for the Green Bay Packers, playing nine total seasons with the franchise. He missed two seasons while serving in the U.S. Air Force. He was a permanent offensive captain for the Packers under Vince Lombardi from 1964 to 1968 and played on five NFL championship teams. In 1976, he was inducted into the Packers Hall of Fame.
- · Has a black lab named Slim.
- · Minored in history in college and considers himself a "history nerd."
- Enjoys country music and names Luke Combs, Tim McGraw and Darius Rucker among his favorites.
- Fan of the TV show "The Office."

### **CAREER TRANSACTIONS:**

 The Park Ridge, Ill., native was selected by the Titans in the first round (11th overall) of the 2023 NFL Draft.

## **SEASON RECAPS:**

**2023 (1/1):** Made his NFL debut and his first career start at New Orleans (9/10/23).

- At New Orleans (9/10), started at left guard in his first career NFL contest.
- Against L.A. Chargers (9/17), was inactive.
- At Cleveland (9/24), was inactive.

### COLLEGE:

• Skoronski started all 33 games at left tackle during his career at Northwestern without missing a game. He earned second-team All-Big Ten honors as a freshman and first-team recognition in each of the next two seasons. He became the first offensive lineman in program history to earn two All-Big Ten first-team awards.

AS A JUNIOR (2022), named the Rimington-Pace Big Ten Offensive Lineman of the Year—the first ever by a Northwestern lineman—after starting all 12 games at left tackle. He was the first player in school history to become a unanimous first-team All-American and was named first-team All-Big Ten by coaches and media. He finished as a finalist for the 2022 Outland Trophy, recognizing nation's best college interior lineman on both offense and defense. He finished the season with PFF's highest pass-

blocking grade in the country at 93.0 after allowing six pressures on 480 pass-blocking snaps. His 79.1 PFF run-blocking grade placed fifth among all qualifying Power 5 tackles.

**AS A SOPHOMORE (2021),** started all 12 games at left tackle and helped pave the way for Evan Hull's 1,000-yard rushing season. He was named first-team All-Big Ten by the league's coaches and second-team All-Big Ten by the media.

AS A TRUE FRESHMAN (2020), started all nine contests during a COVID-19 shortened campaign and anchored the left side of a line that helped the Wildcats make a 2020 Big Ten Championship Game appearance. He was named second-team All-Big Ten. Additionally, he earned True Freshman All-American recognition by 247Sports as the highest-graded true first-year performer in the Big Ten among all positions. He helped pave the way for 16 rushing touchdowns and a 162.8 rushing yards per game average and helped the offensive line allow only 1.29 sacks per game in the Big Ten regular season, the third fewest in the conference.

• Majored in economics at Northwestern.

- Attended Maine South (Park Ridge, III.) High School, where he was a four-star prospect, the No. 4 center nationally and the No. 2 player in Illinois, according to 247Sports. He was a three-year letter winner and 2019 team captain who recorded 173 pancakes in three seasons with the Hawks.
- Earned All-State honors in 2018 and 2019 and was a three-time All-Conference and All-Area selection.
- Led Maine South to back-to-back-to-back CSL conference championships and was a member of the 2016 state champion team.
- Lettered three times in basketball and three times in track and field (shot put and discus) and was a National Honor Society member.
- Parents are Anne and Bob.
- · Siblings are Elizabeth and Robbie.
- Follow Skoronski on Twitter at @pskoronski.
- Follow Skoronski on Instagram at @peterskoronski.
- Born Peter Joseph Skoronski on July 31, 2001 in Chicago, Ill.

## PETER SKORONSKI'S COLLEGE STATISTICS

REGU	LAR SEASON													
Year Team GP GS														
2020	Northwestern	9	9											
2021	Northwestern	12	12											
2022	Northwestern	12	12											
Collec	e Totals	33	33											

#### Starts Breakdown:

2020 - LT 9; 2021 - LT 12; 2022 - LT 12

## PETER SKORONSKI'S NFL STATISTICS

R	E	G	П	1 /	ΔI	R	S	F	Δ	S	O	N	

Year	Team	GP	GS	
2023	Tennessee	1	1	
NFL T	otals	1	1	

#### **Starts Breakdown:**

2023 - LG 1



## 32 TYJAE SPEARS

RUNNING BACK • 5'11" • 195 LBS • COLLEGE: TULANE

**ACQUIRED: 3RD ROUND - 2023 • NFL EXPERIENCE: ROOKIE** 

**HOMETOWN: PONCHATOULA, LA.** 

GAMES PLAYED/GAMES STARTED: 3/0 (PLAYOFFS: 0/0)



PRO: The Titans selected Tyjae Spears in the third round of the 2023 NFL Draft. The 5-foot-11-inch, 195-pounder is a dynamic and explosive running back with superb instincts and the ability to play on all downs on offense and contribute in the return game. The Ponchatoula, La., native spent four years at Tulane (2019-22) prior to entering the NFL. His collegiate rushing totals included 2,910 yards and 31 touchdowns, and his 6.8 yards per carry from 2019 to 2022 ranked second in the nation behind only Alabama-Birmingham's DeWayne McBride (minimum 400 attempts). Chosen by the Titans with the 81st overall draft pick, Spears became the highest pick from Tulane since running back Matt Forte in 2008 (44th overall by Chicago).

#### **CAREER HIGHLIGHTS:**

- In 2022, Spears ranked fifth in the FBS with 1,581 rushing yards, and his 21 total touchdowns (19 rushing, two receiving) tied for the most in the nation. His 19 rushing touchdowns tied for third in the country. He was named the American Athletic Conference Offensive Player of the Year.
- In Tulane's Cotton Bowl victory over Southern California on Jan. 2, 2023, Spears rushed for 205 yards and a career-high four touchdowns, winning Most Outstanding Offensive Player honors.

#### TITANS TIDBITS:

- Spears has worked with a non-profit organization in New Orleans called Son of a Saint, which provides "mentorship, education, recreation, camaraderie, cultural enrichment, emotional support and helping to fill the void for dozens of fatherless young men."
- Growing up on the New Orleans area, his favorite player was former Saints running back Reggie Bush.
- Spears is one of nine children in his family (five brothers and three sisters).
- · His first job as a teenager was working at Walmart.

#### **CAREER TRANSACTIONS:**

• The Ponchatoula, La., native was selected by the Titans in the third round (81st overall) of the 2023 NFL Draft.

#### **SEASON RECAPS:**

**2023 (3/0):** Has led the team in receptions once in 2023 (at CLE). Made his NFL debut at New Orleans (9/10/23).

- At New Orleans (9/10), played as a reserve and carried the ball three times for 27 yards in his first career NFL contest. Caught one pass for one yard.
- Against L.A. Chargers (9/17), saw action as a reserve at running back and rushed eight times for 49 yards. Caught two passes for six yards. Extended the Titans' second scoring drive with an eight-yard run on thirdand-two late in the second quarter.
- At Cleveland (9/24), played as a reserve at running back and led the iteam with four receptions for three yards. Rushed four times for six yards. Returned his first career kickoff for 21 yards.

#### COLLEGE:

• Spears appeared in 33 games with 20 starts at running back during his career at Tulane. He totaled 2,910 yards and 31 touchdowns on 427 carries and added 48 receptions for 564 yards and three scores. He ended his career as the school's all-time leader in yards per carry (6.8), tied for second in 100-yard rushing games (15), tied for third in rushing touchdowns (31), fourth in rushing yards per game (85.6) and sixth in rushing yards (2,910) and total touchdowns (34). His 6.8 yards per carry from 2019 to

2022 ranked second in the FBS behind only Alabama-Birmingham running back DeWayne McBride's 7.3-yard average (minimum 400 attempts).

AS A JUNIOR (2022), started all 14 games for the Green Wave, totaling 1,581 yards and 19 touchdowns on 229 rushing attempts and adding 22 receptions for 256 yards and two touchdowns. Named Honorable Mention All-American by Phil Steele, American Athletic Conference Offensive Player of the Year and First-Team All-AAC. Tied for the national lead with 21 total touchdowns and tied for third in the country with 19 rushing touchdowns, a total that ranked second in Tulane single-season history. His 1,581 rushing yards led the conference and made up the Green Wave's all-time second-highest single-season total. Tallied nine 100-yard rushing games, including eight consecutive such efforts to finish the season. Helped the Olive and Blue earn a 12-2 record and win an American Athletic Conference title. The team's ninth-overall ranking was the second-best finish in program history.

- Against Massachusetts (9/3), opened the season with 12 carries for 57 yards and three touchdowns and added two receptions for 32 yards.
- At South Florida (10/15), rushed for 151 yards and two touchdowns, including a career-long 75-yarder.
- At Cincinnati (11/25), set a career mark with 35 carries, rushing for 181 yards and a pair of touchdowns.
- Against Central Florida (12/3), helped deliver a 45-28 AAC Championship victory with a Yulman Stadium-record 199 rushing yards and a touchdown.
- Against Southern California in the Cotton Bowl (1/2/23), rushed 17 times for 205 yards and a career-high four touchdowns, winning Most Outstanding Offensive Player in Tulane's 46-45 victory.

**AS A SOPHOMORE (2021),** appeared in 12 games with three starts. Led the team in rushing with 129 carries for 863 yards and nine touchdowns in addition to 19 catches for 145 yards. Rushed for over 100 yards in four of the last five games of the season.

• At Memphis (11/27), closed out the season with a career-high 264 rushing yards with two touchdowns. His 264 rushing yards tied for the fifth-highest total by a player in the nation in 2021. It was the fourth most in school history and the most by any player other than Matt Forte.

**AS A REDSHIRT FRESHMAN (2020)**, saw action in three games (three starts) before he suffered a season-ending injury. Finished fourth on the team in rushing with 274 yards and averaged 7.4 yards per carry.

- Against South Alabama (9/12), opened the year with 105 yards on only 11 carries.
- Against Southern Miss (9/26), rushed for 50 yards on eight carries and had two touchdowns before exiting with a season-ending injury.

**AS A TRUE FRESHMAN (2019),** totaled 192 yards rushing, 133 yards receiving and finished with a pair of touchdowns in four games. Used a redshirt to retain eligibility.

- Against Missouri State (9/14), had a career-best 88-yard touchdown reception to go along with eight rushes for 89 yards and a score.
- Graduated from Tulane in December 2022 with a degree in health and wellness.

- Attended Ponchatoula (La.) High School, where he earned three-star ratings from 247Sports.com and Rivals.com.
- As a senior at Ponchatoula, recorded 920 rushing yards and 880 receiving yards with 18 total touchdowns.

- Also participated on the track and field team in high school.
- Follow Spears on Twitter at @tyjae22, on Instagram at @twotwo4six and on TikTok at @tyjaespears.
- Son of Margene Spears & Nicole Hart.
- Born Tyjae Armon Spears on June 15, 2001 in Hammond, La.

		,	TYJAE	SPEA	RS' C	OLLE	GE STA	ATISTIC	CS						
	RUSHING RECEIVING														
Year Team	GP	GS	Att	Yds	Avg	Lg	TD	<u>No</u>	Yds	Avg	Lg	TD			
2019 Tulane	4	0	32	192	6.0	52t	1	5	133	26.6	88t	1			
2020 Tulane	3	3	37	274	7.4	42	2	2	30	15.0	16	0			
2021 Tulane	12	3	129	863	6.7	69t	9	19	145	7.6	44	0			
2022 Tulane	14	14	229	1,581	6.9	75t	19	22	256	11.6	30	2			
College Totals	33	20	427	2 910	6.8	75t	31	48	564	11.8	88t	3			

#### Single-Game Highs

Rushes - 35 at Cincinnati (11/25/22)

Rushing Yards - 264 at Memphis (11/27/21)

Long Rush - 75t at South Florida (10/15/22)

Rushing Touchdowns - 4 vs. Southern California (1/2/23)

Receptions - 6 at Houston (9/30/22)

Receiving Yards - 88 vs. Missouri State (9/14/19)

Receiving Touchdowns - 1 (three times, last vs. Southern Methodist 11/17/22)

Long Reception - 88t vs. Missouri State (9/14/19)

#### **Additional Statistics**

Kickoff Returns - 2 for 36 yards (2021)

TYJAE	E SPEARS' GAME-BY-GAM	E
2023 Tennessee Titans RUSHING	RECEIVING           Yds         Avg         Lg         TD           1         1.0         1         0           6         3.0         4         0           3         0.8         5         0           Dec 3         Ind           Dec 11         @ Mia           Dec 17         Hou           Dec 24         Sea           Dec 31         @ Hou           Jan 6/7         Jax           Totals         1-2           3/0	15 82 5.5 17 0 7 10 1.4 5 0

				TYJ	AE SP	PEARS	' NFL	STATI	STICS					
REGU	LAR SEASON				RUSI	HING				RECE	IVING			
Year	Team	GP	GS	No	Yds	Avg	Lg	TD	Att	Yds	Avg	Lg	TD	
2023	Tennessee	3	0	15	82	5.5	17	0	7	10	1.4	5	0	
NFL T	otals	3	0	15	82	5.5	17	0	7	10	1.4	5	0	
REGU	LAR SEASON		Pl	JNT RET	URNS			KIC	KOFF RE	TURNS				
Year	Team	No	FC	Yds	Avg	Lg	TD	No	Yds	Avg	Lg	TD		
2022	Tennessee	0	0	0	-	0	0	1	21	21.0	21	0		
NFL T	otals	0	0	0	-	0	0	1	21	21.0	21	0		

#### **Single-Game Highs**

Rushes - 8 vs. L.A. Chargers (9/17/23)

Rushing Yards - 49 vs. L.A. Chargers (9/17/23)

Long Rush - 17 at New Orleans (9/10/23)

Receptions - 4 at Cleveland (9/24/23)

Receiving Yards - 6 vs. L.A. Chargers (9/17/23)

Long Reception - 5 at Cleveland (9/24/23)



## 4 RYAN STONEHOUSE

PUNTER • 5'10" • 193 LBS • COLLEGE: COLORADO STATE

ACQUIRED: FREE AGENT - 2022 • NFL EXPERIENCE (NFL/TITANS): 2/2

**HOMETOWN: LA VERNE, CALIF.** 

GAMES PLAYED/GAMES STARTED: 20/0 (PLAYOFFS: 0/0)

PRO: The Titans signed Ryan Stonehouse as an undrafted free agent following the 2022 NFL Draft to add competition to the punting position. The 5-foot-10-inch, 193-pounder put together an impressive training camp performance, unseating the incumbent Brett Kern, who had been the club's punter since 2009. Stonehouse enjoyed a record-breaking rookie campaign in 2022. He finished the season with a gross average of 53.10 yards per punt on 90 total punts (4,779 total yards). In doing so, he broke Sammy Baugh's single-season NFL record of 51.40 yards per punt, which was established in 1940 and was never matched among qualifiers (2.5 punts per team game). With a net punting average of 44.03 yards per punt in 2022, Stonehouse also established a new NFL record for the highest net average by a rookie punter.

#### **CAREER HIGHLIGHTS:**

- As a rookie in 2022, Stonehouse was selected second-team Associated Press All-Pro and set numerous NFL records. He finished the season with a gross average of 53.10 yards per punt on 90 total punts, which broke Sammy Baugh's single-season NFL record of 51.40 yards per punt that was established in 1940. Stonehouse's mark also surpassed Brett Kern's franchise record of 49.7 yards per punt in 2017. With a net punting average of 44.03 yards per punt in 2022, he also established a new NFL record for the highest net average by a rookie punter.
- Named AFC Special Teams Player of the Week after punting eight times for 432 yards (54.0 avg.) with three kicks placed inside the 20-yard line against Denver (11/13/22).
- In 2021, Stonehouse set the NCAA career punt average record by concluding his career at 47.8 average yards per attempt.

#### **TITANS TIDBITS:**

- Stonehouse comes from a lineage of punters. His father, Paul, was an All-American punter for Stanford. His uncle, John Stonehouse was an All-American punter at Southern California and was signed by the New York Giants as a rookie free agent in 1996. His uncle, Jeff Banks, was a punter at Washington State. His younger cousin, Jack, is a punter at Missouri.
- Stonehouse's father, Paul, and uncle, John, used to teach punting at their camp, The Kicking Game, and through private lessons. The camp's website houses testimonials from coaches Bill Walsh, John Robinson, Paul Pasqualoni and Mike Price.
- Uncle, Jeff Banks, is the assistant head coach/tight ends coach/special teams coordinator at Texas.
- As a craftsman, Stonehouse built an outdoor kitchen in his home, that is owned by his grandmother, and it is complete with two different cooking areas, a sink, granite countertops, it is made out of wood and brick and is even wired for lighting.
- During COVID, Stonehouse purchased an old Ford van for \$750 and is converting it into a vehicle that could potentially serve as a home, expecting to flip it and sell it for profit.
- Stonehouse is passionate about fostering dogs. Prior to the start of COVID, he had organized a camp at Colorado state with all profits intended to benefit "The Good Dog Rescue," an organization that aims to save dogs from high kill shelters and place them in foster homes.
- A native Californian, Stonehouse can surf.

#### **CAREER TRANSACTIONS:**

 The La Verne, Calif., native was signed by the Titans as a rookie free agent on May 13, 2022.

#### **SEASON RECAPS:**

**2023** (3/0): Ranks first in the AFC and third in the NFL with a 52.5 gross avg. Has registered six punts of 60 or more yards in 2023. Has registered nine punts of 50 or more yards in 2023. Posted a franchise-best and career-high 61.2 gross punt avg. against the L.A. Chargers (9/17/23).

- At New Orleans (9/10), punted three times for 107 yards (35.7 avg.), including a kick that was blocked for just a one-yard punt. Boomed a 62-yard net punt to the Saints' 13-yard line late in the first quarter.
- Against L.A. Chargers (9/17), boomed five punts for 306 yards and established a new franchise single-game record with a gross average of 61.2 yards per punt.
- At Cleveland (9/24), punted seven times for 374 yards (53.4 avg.) while tying a career-high with four kicks inside the 20-yard line. Tied his career long with a 74-yard punt to flip the field in the fourth quarter.

2022 (17/0): Selected second-team Associated Press All-Pro. Named to the Pro Football Writers of America All-Rookie team. Led the NFL with a 53.1 gross punt avg. and in the process broke Sammy Baugh's singleseason NFL record of 51.40 gross yards per punt, which was established in 1940 and never matched among qualifiers (2.5 punts per team game) until Stonehouse's rookie campaign. Ranked fourth in the NFL with a 44.0 net punt avg. With a season net punting average of 44.03 yards per punt, he established a new NFL record for the highest net average by a rookie punter. Punted 90 times for 4,779 yards with 30 punts placed inside the 20-yard line. Recorded an NFL-leading eight punts of at least 65 yards in 2022. Registered 19 punts of 60 or more yards in 2022. Registered 59 punts of 50 or more yards in 2022. Collected two special teams tackles on coverage units. Tied for the team lead in special teams tackles once in 2022 (vs. JAX). Recorded 14 games in 2022 in which he averaged 50.0 yards per punt, surpassing the most games with a 50.0-yard average in a season in NFL history. Named AFC Special Teams Player of the Month for October after averaging 51.7 yards on 20 punts, with a long of 66 yards in four Titans' victories. Selected AFC Special Teams Player of the Week after punting eight times for 432 yards (54.0 avg.) with three kicks placed inside the 20-yard line against Denver (11/13/22).

- Against N.Y. Giants (9/11), made his NFL debut and boomed six punts for 342 yards (57.0 avg.) with three punts placed inside the 20-yard line. In franchise history, his 57.0-yard gross punting average ranked fifth for a single game (minimum four punts). Pinned the Giants deep in their own territory with a 38-yard punt that was fair caught at the New York nine-yard line in the second quarter. Boomed a 62-yard punt to the Giants' seven-yard line in the third stanza. Nailed a 66-yard punt to the Giants' 13-yard line early in the fourth quarter.
- Against Las Vegas (9/25), boomed three punts for 181 yards (60.3 avg.) with two kicks placed inside the 20-yard line. Flipped field position with a 57-yard punt that was fair caught at the Las Vegas 13-yard line late in the second quarter. Nailed a career-best 70-yard punt to the Raiders' six-yard line late in the final stanza. In his first three NFL games, he became the first punter in NFL history to record three consecutive games with a punting average of at least 55.0 yards in each game and at least two punts in each contest.
- At Washington (10/9), punted eight times for 416 yards (52.0 avg.) with four kicks placed inside the 20-yard line. Flipped field position with a 66-yard punt to the Commanders' 15-yard line in the second quarter. Pinned the Commanders deep in their own territory with a 40-yard punt that rolled out of bounds at the Washington 10-yard line in the fourth quarter. Switched field position with a 59-yard punt to the Commanders' 11-yard line in the fourth quarter.
- At Kansas City (11/6), punted eight times for 390 yards (48.8 avg.) with

two kicks placed inside the 20-yard line. Flipped field position with a 57-yard punt that was downed at the Kansas City three-yard line late in the second quarter. Pinned the Chiefs deep in their own territory with a 35-yard punt to the Kansas City seven-yard line in the final quarter.

- Against Denver (11/13), named AFC Special Teams Player of the Week after punting eight times for 432 yards (54.0 avg.) with three kicks placed inside the 20-yard line. Flipped field position early in the first quarter with a booming 64-yard punt that was downed at the Broncos' four-yard line. Pinned Denver deep in their own territory with a 38-yard punt that was downed at the Broncos' six-yard line in the opening stanza. Boomed a career-long 74-yard punt in the second quarter.
- At Green Bay (11/17), punted three times for 152 yards (50.7 avg.) with one kick placed inside the 20-yard line. Registered a special teams tackle on coverage units. Flipped field position with a 59-yard punt to the Packers' six-yard line late in the fourth quarter.
- Against Cincinnati (11/27), boomed five punts for 269 yards (53.8 avg.) with two kicks placed inside the 20-yard line. Placed a 44-yard punt that was fair caught at the Bengals' seven-yard line.
- At Philadelphia (12/4), punted seven times for 401 yards for a seasonbest 57.3 gross avg. Boomed a 61-yard punt that sat at the Eagles' fouryard line in the final quarter.
- Against Jacksonville (12/11), punted three times for 150 yards (50.0 avg.). Posted a special teams tackle on coverage units. Recorded his 11th game of 2022 in which he averaged 50.0 yards per punt, surpassing the most games with a 50.0-yard average in a season in NFL history.
- At L.A. Chargers (12/18), punted seven times for 392 yards (56.0 avg.) with four kicks placed inside the 20-yard line. Flipped field position with a 66-yard punt to the Chargers' six-yard line in the third quarter. Nailed a 68-yard punt in the fourth quarter. Hammered a 61-yard punt to the Chargers' five-yard line in the final stanza.
- Against Houston (12/24), punted six times for 301 yards (50.2 avg.) with one kick placed inside the 20-yard line. Logged his seventh consecutive game with a gross punting average of at least 50.0 yards to break his own NFL record of six consecutive games, set earlier this season from Week 1-7.
- At Jacksonville (1/7), punted three times for 166 yards (55.3 avg.). Boomed a game-long 60-yard punt to the Jaguars' nine-yard line in the opening quarter.

#### **COLLEGE:**

- Appeared in 53 games over five seasons at Colorado State (2017-21) and set the NCAA career record for gross punt average (47.8). Career totals include 244 punts for 11,656 yards (47.8 avg), including a long of 81 yards, 90 punts placed inside the 20-yard line and 106 punts of 50+ yards. Became the first player in Colorado State history to log 11,000 punting yards in a career. He earned All-Mountain West honors all five seasons at Colorado State: second team (2021), first team (2018-20), and honorable mention All-Mountain West (2017).
- As a graduate (2021), set the NCAA career punt average record by concluding his career at 47.8 average yards per attempt. Appeared in 12 games and logged 58 punts for 2,953 yards (50.9 avg.) including a careerlong of 81 yards. Registered 27 punts placed inside the 20-yard line and 32 punts of 50+ yards. Was a second-team All-Mountain West selection and a Ray Guy Award semifinalist.
- As a senior (2020), saw action in four games and posted 26 punts for 1,178 yards (45.3 avg.) including a long of 58. Added eight punts placed inside the 20 and nine punts of 50+ yards. Named first team All-Mountain West for the third consecutive season.
- As a junior (2019), played in 12 games and punted 49 times for 2,274 yards (46.4 avg.) including a long of 64. Placed 13 punts inside the 20 and boomed 16 punts of 50+ yards. Named first team All-Mountain West for the second consecutive year.

- As a sophomore (2018), appeared in all 12 games and totaled 65 punts for 3,140 yards (48.3 avg.) including a long of 70 yards. Added 18 punts placed inside the 20 and 31 punts of 50+ yards. Had one punt blocked. Completed one 11-yard pass on a fake punt. Earned first-team All-Mountain West recognition.
- As a freshman (2017), played in 13 games and punted 46 times for 2,111 yards (45.9 avg.) including a long of 65 yards. Placed 24 punts inside the 20 and logged 18 punts of 50+ yards. Earned honorable mention All-Mountain West honors.
- Graduated from Colorado State in May 2021 with a degree in sociology.

- Attended Mater Dei (Calif.) High School where he was named the nation's top punter by 247Sports as a senior after averaging 45.2 yards per punt.
- Rated a three-star prospect by Scout, Rivals, and 247Sports.
- · Son of Natalie Banks and Paul Stonehouse.
- His father, Paul, was an All-American punter for Stanford. His uncle, John Stonehouse was an All-American punter at Southern California and was signed by the New York Giants as a rookie free agent in 1996. His uncle, Jeff Banks, was a punter at Washington State. His younger cousin, Jack, is a punter at Missouri.
- Follow Stonehouse on Twitter at @\_ryanstonehouse and on Instagram at @ryanstonehouse.
- Born Ryan Matthew Stonehouse on May 11, 1999 in San Dimas, Calif.

2022 Ten	nessee Tita	ans									2023 Teni	nessee Tita	ans								
Date	Орр	W/L	No	Yds	Avg	Net	TB	In 20	Lg	Blk	Date	Opp	W/L	No	Yds	Avg	Net	TB	In 20	Lg	Blk
Sept 11	NYG	L	6	342	57.0	46.7	0	3	66	0	Sept 10	@ NO	L	3	107	35.7	33.7	0	1	62	0
Sept 19	@ Buf	L	6	333	55.5	45.3	1	2	64	0	Sept 17	LAC	W	5	306	61.2	44.6	1	0	63	0
Sept 25	LV	W	3	181	60.3	49.3	1	2	70	0	Sept 24	@ Cle	L	7	374	53.4	46.1	2	4	74	0
Oct 2	@ Ind	W	4	211	52.8	47.8	0	0	57	0	Oct 1	Cin									
Oct 9	@ Was	W	8	416	52.0	48.4	0	4	66	0	Oct 8	@ Ind									
Oct 23	Ind	W	3	164	54.7	39.0	0	0	58	0	Oct 15	Bal									
Oct 30	@ Hou	W	5	242	48.4	40.8	1	4	57	0	Oct 29	Atl									
Nov 6	@ KC	L	8	390	48.8	41.4	0	2	63	0	Nov 2	@ Pit									
Nov 13	Den	W	8	432	54.0	47.3	2	3	74	0	Nov 12	@ TB									
Nov 17	@ GB	W	3	152	50.7	36.7	0	1	59	0	Nov 19	@ Jax									
Nov 27	Cin	L	5	269	53.8	43.8	2	2	71	0	Nov 26	Car									
Dec 4	@ Phi	L	7	401	57.3	42.3	0	1	62	0	Dec 3	Ind									
Dec 11	Jax	L	3	150	50.0	43.3	0	0	53	0	Dec 11	@ Mia									
Dec 18	@ LAC	L	7	392	56.0	45.6	1	4	68	0	Dec 17	Hou									
Dec 24	Hou	L	6	301	50.2	43.3	0	1	61	0	Dec 24	Sea									
Dec 29	Dal	L	5	237	47.4	37.6	1	1	55	0	Dec 31	@ Hou									
Jan 7	@ Jax	L	3	166	55.3	44.3	0	0	60	0	Jan 6/7	Jax									
Totals		7-10	90	4,779	53.1	44.0	9	30	74	0	Totals		1-2	15	787	52.5	43.1	3	5	74	0

		RY	AN ST	ONEH	DUSE'	S NFL	. STATI	STICS							
REGUI	REGULAR SEASON PUNTING														
Year															
2022	Tennessee	17	90	4,779	53.1	59	636	9	30	74	0	44.0			
2023	Tennessee	3	15	787	52.5	8	80	3	5	74	0	43.1			
NFL To	otals	20	105	5,566	53.0	67	716	12	35	74	0	43.9			

#### Single-Game Highs

Punts - 8 (Three times, last vs. Denver 11/13/22)

Yards - 432 vs. Denver (11/13/22)

Gross Avg. - 61.2 vs. L.A. Chargers (9/17/23)

Net Avg. - 48.4 at Washington (10/9/22)

Long Punt - 74 vs. Denver (11/13/22)

In20 - 4 (Four times, last at Cleveland 9/24/23)

#### **Additional Statistics**

Special Teams Tackles - 2 (2022)



## RYAN TANNEHILI

QUARTERBACK • 6'4" • 217 LBS • COLLEGE: TEXAS A&M

ACQUIRED: TRADE (MIA) - 2019

NFL EXPERIENCE (NFL/TITANS): 12/5 • HOMETOWN: BIG SPRING, TEXAS

GAMES PLAYED/GAMES STARTED: 148/146 (PLAYOFFS: 5/5)

O Pi

**Pro Bowl: 2019** 



Captain: 2020, 2021, 2022, 2023

PRO: The Titans traded for Ryan Tannehill in the 2019 offseason, bringing an experienced, veteran leader to the team. He took control as the team's starting guarterback by midseason and subsequently led the Titans to the playoffs and an AFC championship game appearance. In the process, he set single-season franchise records and led the NFL with a 117.5 passer rating and a passing average of 9.6 yards per attempt. His play led to his first career Pro Bowl appearance. He was rewarded with a multi-year contract extension in March 2020. Tannehill excelled again in his second season with the club, registering a career-best 33 touchdown passes while leading the Titans to a second consecutive postseason appearance. In 2021, he passed for 3,734 yards while leading the club to the best record in the AFC and a third straight playoff berth. Tannehill spent his first seven seasons as a member of the Miami Dolphins after being selected in the first round of the 2012 NFL Draft. He started 88 games over six seasons in South Florida and accumulated 20,434 passing yards and 123 touchdown passes. The Texas A&M product has also shown mobility as a signal caller, having rushed for 1,931 career yards and 24 touchdowns through 2021.

#### **CAREER HIGHLIGHTS:**

- Entering the 2023 campaign, Tannehill ranked among the franchise career leaders in several categories: first in passer rating (100.5), first in completion percentage (66.9), sixth in passing yards (12,831), fifth in passing touchdowns (89), sixth in passing attempts (1,623) and sixth in completions (1,085).
- In 2022, Tannehill started 12 games and ranked sixth in the AFC with a 94.6 passer rating. He completed 212 of 325 passes for 2,536 yards with 13 touchdowns and six interceptions.
- In 2021, Tannehill notched 3,734 passing yards, 21 passing touchdowns and seven rushing scores while leading the Titans to their second consecutive AFC South division title.
- In 2020, Tannehill finished fifth in the NFL with a 106.5 passer rating and tied for seventh in the NFL with a career-high 33 touchdown tosses. He passed for 3,819 yards and rushed for 266 yards with a career-high seven rushing touchdowns. In the process, he set a franchise record with 40 combined touchdowns in a season.
- In his first season in Tennessee, Tannehill led the Titans to a 9-4 combined record as a starter in the regular season and playoffs and won the NFL Comeback Player of the Year Award. He earned his first Pro Bowl invitation after leading the NFL in passer rating (117.5) and passing average (9.6 yards per attempt) and ranking third in completion percentage (70.3). He set club records in all three categories.
- He was named AFC Offensive Player of the Month for December 2019 after completing 90 of 132 passes for 1,322 yards with 12 touchdowns and two interceptions. His passer rating for the calendar month was 124.6, which led the AFC.
- Tannehill made his first career playoff appearance at the conclusion of the 2019 campaign and helped lead the Titans to a wild card win at New England and a divisional round victory at Baltimore.
- During his seven seasons (2012-18) in Miami, Tannehill passed for at least 3,000 yards four times and more than 4,000 yards twice. He totaled 16 career 300-yard passing games, which is the second-most in Dolphins history.
- Tannehill engineered 17 career fourth-quarter comebacks during the first eight seasons of his career.
- In 2015, Tannehill posted 4,208 passing yards with 24 touchdowns and set a then-NFL record with 25 consecutive completions. His 4,208 passing yards was the fifth-highest single-season total in Dolphins history and most by a Dolphins quarterback other than Dan Marino.
- In 2014, Tannehill passed for 4,045 yards with 27 touchdowns for a

92.8 passer rating. He registered a career-best 311 rushing yards with a touchdown. His 392 completions were the most in Dolphins history.

#### **TITANS TIDBITS:**

- During the 2023 offseason, Tannehill received his pilot's license. He says, "it's something I have to be totally focused on, be present in the moment, but at the same time it's an escape for me. A lot of hard work went into it, but I'm thankful I was able to get that and excited to be a pilot."
- Ryan founded the Tannehill's A.C.E.S. (Achieving Community Educations Success) program with wife, Lauren, which consisted of 17 sophomores from American Senior High School and is focused on awarding scholarships to the participating students who strive for good grades and took on an active role in their community by hosting monthly events to reward the students and help them give back to the community.
- Ryan enjoys deep-sea fishing off the coast of South Florida in his free time.
- Ryan's father, Tim, played wide receiver at Texas Tech from 1985-87.

#### **CAREER TRANSACTIONS:**

- The Big Spring, Texas, native was originally selected by the Miami Dolphins in the first round (eighth overall) of the 2012 NFL Draft.
- Traded by the Dolphins to the Titans along with a 2019 sixth-round pick for a 2019 seventh-round draft pick and a 2020 fourth-round draft choice on March 15, 2019.

#### **SEASON RECAPS:**

- **2023 (3/3 Tennessee):** Has posted 51 career games with a 100.0 or better passer rating, including one in 2023 (vs. LAC). Has engineered 27 career game-winning drives (including the playoffs), defined as when the team trailed or was tied in the fourth quarter or overtime, including one in 2023 (vs. LAC). Set a single-game career high by completing 83.3 percent of his passes on 20 of 24 passing against L.A. Chargers (9/17/23).
- At New Orleans (9/10), started at quarterback and completed 16 of 34 passes for 198 yards with three interceptions. Rushed three times for five yards. Extended the Titans' fourth scoring drive with a 16-yard pass to DeAndre Hopkins on third-and-10 in the final quarter. Extended the Titans' final scoring drive with a 21-yard pass to Nick Westbrook-Ikhine on third-and-two in the fourth quarter.
- Against L.A. Chargers (9/17), completed 20 of 24 passes for 246 yards with a touchdown for a 123.3 passer rating. Set a career-high by completing 83.3 percent of his passes. Rushed for a 12-yard score. Kickstarted the Titans' opening touchdown drive with a 70-yard bomb to Treylon Burks to the Chargers' five-yard line in the second quarter. Kept the Titans' second scoring drive alive with a nine-yard connection to DeAndre Hopkins on third-and-four in the third quarter. Gave the Titans a 17-14 advantage with a 12-yard touchdown run on an option play in the third quarter. Got the Titans' final touchdown drive started with a 49-yard strike to Chris Moore in the fourth quarter. Extended the Titans' final touchdown drive with a 14-yard pass to Hopkins on third-and-four in the fourth stanza. Found Nick Westbrook-Ikhine in the end zone for a four-yard touchdown and a 24-21 lead with 2:25 remaining in regulation.
- At Cleveland (9/24), completed 13 of 25 passes for 104 yards.

**2022 (12/12 - Tennessee):** Started 12 games at quarterback and ranked sixth in the AFC with a 94.6 passer rating. Completed 212 of 325 passes for 2,536 yards with 13 touchdowns and six interceptions. Rushed 34 times for 98 yards with two touchdowns. Was inactive for three contests. Placed on injured reserve on Dec. 29 and missed the final two games. Selected as a captain by his teammates. Has posted 50 career games with a 100.0

or better passer rating, including three in 2022 (vs. NYG, at IND, at GB). Has registered 25 career games with at least 300 passing yards, including one in 2022 (at GB). Posted his 200th career touchdown pass against N.Y. Giants (9/11/22). Led the team in rushing yards once in 2022 (at PHI).

- Against N.Y. Giants (9/11), completed 20 of 33 passes for 266 yards with two touchdowns for a 106.4 passer rating. Rushed twice for seven yards. By starting his 44th consecutive game with the club, he passed Steve McNair for the most consecutive starts in Titans/Oilers history by a quarterback. Found Dontrell Hilliard for a seven-yard touchdown to give the Titans an early 7-0 lead in the opening stanza. It was the 200th touchdown pass of his career, making him the 47th player in NFL history to reach the plateau. Gave the Titans a 20-13 lead with a 23-yard touchdown pass in the third quarter. Got the Titans in field goal range with a 21-yard pass to Philips along the sideline late in the fourth quarter.
- Against Las Vegas (9/25), completed 19 of 27 passes for 264 yards with a touchdown and an interception. Rushed four times for two yards with a score. Notched his 15th NFL game and his 13th game with the Titans in which he passed for at least one touchdown and rushed for at least one touchdown. Gave the Titans an early 7-0 lead with a two-yard touchdown pass to Geoff Swaim on third-and-one. Got the Titans' second touchdown drive going with a 41-yard bomb to Robert Woods on the final play of the opening stanza. Increased the Titans' lead to 21-10 with a one-yard touchdown plunge in the second quarter.
- At Indianapolis (10/2), set a then single-game career high by completing 81 percent of his passes on 17 of 21 passing for 137 yards with two touchdowns for a 125.6 passer rating. Rushed five times for nine yards. Gave the Titans an early 7-0 lead with a seven-yard touchdown pass to Robert Woods in the first quarter. Increased the Titans' lead to 24-3 with an eight-yard touchdown dart to Chig Okonkwo in the second quarter. Sealed the victory with a seven-yard toss to Okonkwo on third-and-four late in the fourth quarter allowing the Titans to run out the clock.
- At Washington (10/9), in his 50th game as a member of the Titans, completed 15 of 25 passes for 181 yards with a touchdown for a 95.6 passer rating. Gave the Titans a 7-0 lead with a 13-yard touchdown pass to Dontrell Hilliard in the opening quarter. Set up the Titans' game-winning touchdown with a 61-yard strike to Nick Westbrook-Ikhine to the Washington 12-yard line in the third quarter. Kept the Titans' game-winning touchdown drive alive with a seven-yard toss to Austin Hooper down to the Commanders' two-yard line on third-and-seven late in the third quarter.
- At Houston (10/30), was inactive ending his streak of 49 consecutive starts. It was the longest consecutive starting streak by a quarterback in franchise history.
- Against Denver (11/13), returned to the lineup and completed 19 of 36 passes for 255 yards with two touchdowns for a 94.1 passer rating. Rushed twice for 12 yards. With the victory, he set the record for the most wins by a Titans/Oilers starting quarterback in the first four seasons of a player's career with the organization. Cut the Broncos' lead to 10-7 with a nine-yard touchdown strike to Nick Westbrook-Ikhine on third-and-goal with 12 seconds remaining in the first half. Gave the Titans a 14-10 advantage with a 63-yard touchdown toss to Nick Westbrook-Ikhine on a flea flicker in the third quarter.
- At Green Bay (11/17), set a career-high with an 81.5 percent completion percentage on 22 of 27 passing for 333 yards with a touchdown and an interception for a 127.3 passer rating. Kickstarted the Titans' opening touchdown drive with a 43-yard bomb to Treylon Burks on third-and-seven in the first quarter. Gave the Titans an early 7-0 lead with a 14-yard touchdown pass to Dontrell Hilliard in the opening stanza. Gave the Titans a 27-17 advantage with a 16-yard touchdown strike to Austin Hooper on the first play of the fourth quarter.
- Against Cincinnati (11/27), completed 22 of 34 passes for 291 yards for a 91.7 passer rating. Rushed twice for nine yards. Extended the Titans' initial scoring drive with a pair of conversions: an eight-yard pass to Austin Hooper on third-and-five and a 25-yard connection to Nick Westbrook-Ikhine on third-and-10 late in the first quarter. Set up the Titans' second field goal with a 51-yard bomb to Treylon Burks to the Bengals' 24-yard line in the third quarter. Kept the Titans' final scoring drive alive with a pair of conversions: a four-yard run on third-and-four and a 17-yard pass to Chig Okonkwo on third-and-one in the final stanza.
- Against Jacksonville (12/11), completed 25 of 38 passes for 254 yards with two touchdowns and an interception for a 91.3 passer rating. Rushed twice for 16 yards. Extended the Titans' opening touchdown drive with a 13-yard connection to Nick Westbrook-Ikhine on third-and-five in the

opening quarter. Gave the Titans' a 14-7 lead with a 10-yard touchdown toss to Chig Okonkwo late in the first quarter. Found Westbrook-Ikhine in the corner of the end zone for a two-yard touchdown in the fourth quarter. Connected with Okonkwo for the ensuing two-point conversion.

2021 (17/17, 1/1 - Tennessee): Started all 17 games at quarterback and became the only quarterback other than Warren Moon (1989-1991) to record multiple seasons with at least 3,500 passing yards with the franchise. Finished the season with 3,734 yards, 21 touchdowns and 14 interceptions, completing 357 of his 531 passes (89.6 passer rating). His passing yardage total ranked fourth in franchise history. Posted 55 carries for 270 yards with a career-high-tying seven rushing touchdowns. Started the postseason contest and completed 15 of 24 passes for 220 yards with one touchdown and three interceptions. Rushed three times for 12 yards. Selected as a captain by his teammates. Has engineered 26 career gamewinning drives (including the playoffs), defined as when the team trailed or was tied in the fourth quarter or overtime, including four in 2021 (at SEA, vs. BUF, at IND, vs. SF). Has registered 14 career games with at least one passing touchdown and at least one rushing touchdown, including four in 2021 (vs. ARI, vs. KC, at LAR, vs. NO). Eclipsed 30,000 career passing yards, becoming the 51st player in NFL history to reach the mark at Pittsburgh (12/19/21). Named AFC Offensive Player of the Week after completing 23 of 32 passes for 287 yards with a career-high-tying four touchdowns for a season-best 138.9 passer rating at Houston (1/9/22).

- At Seattle (9/19), completed 27 of 40 passes for 347 yards for a 94.5 passer rating. Rushed four times for 27 yards. Recorded his 23rd career game-winning drive. It was his 10th game-winning drive since joining the Titans in 2019, which led all NFL quarterbacks during the past three seasons. Kickstarted the Titans' second scoring drive with a 51-yard bomb to Jones to the Seattle 25-yard line in the second stanza.
- Against Indianapolis (9/26), connected on 18 of 27 passes for 197 yards with three touchdowns and two interceptions for a 94.2 passer rating. Tied a career-high with 56 rushing yards on five carries. Gave the Titans an early 7-0 lead with a six-yard touchdown strike to Chester Rogers on third-andgoal. Found Nick Westbrook-Ikhine for an 18-yard touchdown pass and a 14-7 lead in the second quarter. Increased the Titans' advantage to 22-13 with a 10-yard touchdown toss to Jeremy McNichols on third-and-goal early in the fourth quarter.
- At Jacksonville (10/10), connected on 14 of 22 passes for 197 yards with a touchdown pass for a 107.6 passer rating. Rushed three times for 21 yards. Increased the Titans' advantage to 21-13 with a 14-yard touchdown toss to MyCole Pruitt in the second quarter.
- Against Kansas City (10/24), completed 21 of 27 passes for 270 yards with a touchdown and an interception for a 105.2 passer rating. Rushed twice for six yards with a score. Registered his second game of 2021 and his 12th career game in which he had at least one passing touchdown and at least one rushing touchdown. Set up the Titans' second touchdown with a 46-yard bomb to A.J. Brown down the left sideline. Increased the Titans' lead to 14-0 with 24-yard touchdown strike to Brown on third-and-seven late in the first stanza. Gave the Titans a 24-0 advantage with a two-yard touchdown run in the second quarter.
- At Indianapolis (10/31), completed 23 of 33 passes for 265 yards with three touchdowns and two interceptions for a 98.7 passer rating. Registered his second game of 2021 with three (or more) touchdown passes and the 24th such performance of his career. Rushed twice for 26 yards. Cut the Colts' lead to 14-7 with a six-yard touchdown toss to Geoff Swaim on third-and-three in the second stanza. Evened the score at 14-14 with a 57-yard touchdown pass to A.J. Brown in the second quarter. Gave the Titans a 21-17 lead with a five-yard touchdown connection with Nick Westbrook-Ikhine on third-and-four in the third stanza.
- Against New Orleans (11/14), connected on 19 of 27 passes for 213 yards with a touchdown for a 105.9 passer rating. Posted a rushing touchdown. Posted a one-yard touchdown run on a quarterback sneak to give the Titans a 13-6 lead late in the first half. Found MyCole Pruitt for a two-yard touchdown toss and a 20-6 lead early in the third stanza.
- Against San Francisco (12/23), completed 22 of 29 passes for 209 yards with a touchdown for a 106.8 passer rating. Rushed three times for 22 yards. Credited with the 26th game-winning drive of his career, including a league-high 13 game-winning drives since joining the Titans in 2019. On third down, was 11 of 13 passing (84.6 percent) for 149 yards with a passer rating of 114.4. Converted a career-high nine third downs on passing attempts. Gave the Titans a 17-10 lead with an 18-yard touchdown strike to Brown early in the fourth quarter. Set up the game-winning field goal with a 23-yard scamper to the 49ers' 31-yard line late in the final quarter.

- Against Miami (1/2), completed 13 of 18 passes for 120 yards with two touchdowns for a 127.1 passer rating against his former team. He now has more regular season wins—29—than any other starting signal caller in franchise history over the player's first three years with the club. Gave the Titans a 7-0 lead with a one-yard touchdown toss to Geoff Swaim late in the first quarter. Found Anthony Firkser for a 15-yard touchdown and a 24-3 lead midway through the fourth quarter.
- At Houston (1/9), named AFC Offensive Player of the Week after completing 23 of 32 passes for 287 yards with a career-high-tying four touchdowns for a season-best 138.9 passer rating. Gave the Titans a 7-0 lead with a five-yard touchdown toss to Firkser on third-and-five in the second stanza. Increased the Titans lead to 14-0 with a 14-yard touchdown pass to A.J. Brown late in the second stanza. Found Nick Westbrook-lkhine for a four-yard touchdown toss with 11 seconds remaining in the first half. Somehow eluded a sack and scrambled out of the pocket to find Westbrook-lkhine for a 36-yard completion on third-and-five in the fourth quarter. Connected with Julio Jones for a three-yard touchdown and a 28-18 lead midway through the fourth stanza.
- Against Cincinnati (1/22), completed 15 of 24 passes for 220 yards with a touchdown and three interceptions. Set up a Titans' field goal with a 40-yard bomb to Brown down to the Bengals' 22-yard line in the third quarter. Evened the score at 16-16 with a 33-yard touchdown pass to Brown down the right sideline late in the third quarter. With his seventh career postseason touchdown pass with the Titans, he passed Steve McNair (six) for sole possession of second place on the franchise's postseason list.

2020 (16/16, 1/1 - Tennessee): Started all 16 games at guarterback and finished fifth in the NFL with a 106.5 passer rating and tied for seventh in the NFL with a career-high 33 touchdown passes. Completed 315 of 481 passes for 3,819 yards. Rushed 43 times for 266 yards and set a career-high with seven rushing touchdowns. Set a franchise record with 40 combined touchdowns (33 passing and seven rushing) in a season. With 3,819 passing yards in 2020, he moved into third place on the franchise single-season passing list. Started the postseason contest and completed 18 of 26 passes for 165 yards with a touchdown. Selected as a captain by his teammates. Registered five games with three or more touchdown passes in 2020 (vs. JAX, vs. BUF, vs. HOU, vs. CLE, vs. DET). Became the third player in franchise history to pass for 30 touchdowns in a season. Set a franchise record with his fifth consecutive game with a passer rating of at least 100.0 (11/22-12/20), breaking the record he established in 2019. · Against Jacksonville (9/20), made his 100th career regular season start at quarterback and completed 18 of 24 passes for 239 yards with a careerhigh tying four touchdown passes for a 145.7 passer rating. Marked his second-highest career passer rating in a game with a minimum of 20 attempts. Gave the Titans an early 7-0 lead with a 13-yard touchdown pass to Smith early in the first stanza. Increased the lead to 14-0 with a nine-yard touchdown pass to Corey Davis in the first stanza. Found Smith for a four-yard touchdown connection on third-and-four late in the second quarter. Reached 150 career touchdown passes on his third touchdown pass of the day. Stood in the pocket and took a hit to deliver an 18-yard touchdown pass to Adam Humphries on third-and-nine late in the third

- Against Buffalo (10/13), started at quarterback and completed 21 of 28 passes for 195 yards with three touchdowns for a 129.3 passer rating. Rushed four times for 42 yards with a score on the ground. Recorded the second game of his career with at least three passing touchdowns and at least one rushing touchdown. Got the Titans on the board early in the first quarter with a 16-yard touchdown strike to A.J. Brown. Gave the Titans a 21-10 halftime lead with a 10-yard touchdown run with 16 seconds left in the second quarter. Extended the Titans' lead to 28-10 with a four-yard touchdown pass to Jonnu Smith late in the third quarter. Capped the scoring with a seven-yard touchdown toss to Smith to make the score 42-16 late in the final quarter.
- Against Houston (10/18), started at quarterback and completed 30 of 41 passes for 366 yards with four touchdowns and one interception for a passer rating of 122.6. His yardage total was the fifth-highest number of his career and his second-highest figure in a Titans uniform. Registered his 20th career game-winning drive and his seventh in a Titans uniform. It was his fourth game-winning drive of 2020. Completed his final 10 passes of the game in the fourth quarter and overtime. Gave the Titans a 7-0 lead with a seven-yard touchdown pass to Anthony Firkser in the opening stanza. Increased the Titans lead to 14-0 with a six-yard touchdown toss to A.J. Brown late in the opening quarter. Found Humphries down the left sideline for a 22-yard touchdown and a 21-7 lead. Increased the Titans'

- lead to 29-23 with a two-point conversion pass to Nick Westbrook-Ikhine in the back of the end zone in the fourth quarter. Sent the game to overtime with a seven-yard touchdown pass to Brown with four seconds left to play in regulation. Kickstarted the Titans' game-winnng drive with a 53-yard catch-and-run pass to Derrick Henry down the right sideline in overtime.
- Against Pittsburgh (10/25), started at quarterback and completed 18 of 30 passes for 220 yards with two touchdowns for a 104.9 passer rating. Got the Titans on the scoreboard with a four-yard touchdown pass to Corey Davis on third-and-goal in the second quarter. Found A.J. Brown for a 73-yard catch-and-run touchdown in the third quarter.
- Against Chicago (11/8), started at quarterback and completed 10 of 21 passes for 158 yards with two touchdowns for a 104.9 passer rating. Reached the 25,000-yard career passing mark during the first quarter. Found A.J. Brown down the left sideline for a 40-yard touchdown strike and a 10-0 advantage in the second stanza. Increased the Titans lead to 24-3 with a two-yard touchdown toss to Jonnu Smith in the fourth quarter.
- At Baltimore (11/22), connected on 22 of 31 passes for 259 yards with two touchdowns and an interception for a 104.1 passer rating. Gave the Titans an early 7-0 lead with a one-yard touchdown toss to Jonnu Smith in the first quarter. Found A.J. Brown for a 14-yard touchdown on third-and-10 with 2:26 remaining in the fourth quarter. Made the Titans' lead 24-21 with a two-point conversion run.
- At Indianapolis (11/29), completed 13 of 22 passes for 221 yards with a touchdown for a 108.3 passer rating. Rushed twice for three yards with a rushing score. Extended the Titans' opening touchdown drive with an eight-yard pass to Geoff Swaim on third-and-one in the first quarter. Gave the Titans a 14-7 advantage by finding A.J. Brown over the middle for a 69-yard catch-and-run touchdown late in the opening stanza. Set up the Titans' fifth and final touchdown of the first half with a 37-yard strike to Corey Davis down to the Colts' one-yard line late in the second quarter. Extended the Titans' lead to 35-14 with a one-yard touchdown run on a zone read with 20 seconds remaining in the first half.
- Against Cleveland (12/6), completed 29 of 45 passes for 389 yards with three touchdowns and an interception for a 104.8 passer rating. Got the Titans on the scoreboard with a 17-yard touchdown toss to Corey Davis in the second stanza. Found MyCole Pruitt for a 22-yard touchdown pass early in the third quarter. Connected with Cameron Batson for an eight-yard touchdown pass with less than a minute remaining in the contest.
- At Jacksonville (12/13), completed 19 of 24 passes for 212 yards with two touchdowns for a 131.2 passer rating. On his first pass of the game, a 13-yard completion to tight end Geoff Swaim, he passed the 3,000-yard passing mark for the fifth time in his career and for the first time since 2015. Gave the Titans an early 7-0 lead with a 37-yard touchdown connection to A.J. Brown on a flea-flicker in the first quarter. Found Geoff Swaim for a five-yard touchdown toss and a 24-3 advantage early in the third quarter.
- Against Detroit (12/20), completed 21 of 27 passes for 273 yards with three touchdowns for a 145.8 passer rating. Rushed three times for 21 yards with two touchdowns on the ground. Registered the first game of his career with five combined passing and rushing touchdowns. His 145.8 passer rating was the second best of his career in a qualifying game (min. 20 attempts) and his best in a Titans uniform. Joined Michael Vick (Nov. 15, 2010) and Jack Kemp (Dec. 4, 1960) as the only players in NFL history with at least three passing touchdowns, at least two rushing touchdowns and a 145.8 or higher passer rating in a single game. Answered the Lions' opening touchdown in the first stanza with a 75-yard touchdown pass to Corey Davis on the first play from scrimmage following the Detroit score. Gave the Titans a 21-7 advantage with a 17-yard touchdown scamper in which he dove for the left pylon in the second quarter. Increased the Titans' lead to 32-18 with a three-yard touchdown run early in the fourth guarter. Found Brown for a two-yard touchdown pass and a 39-18 lead in the fourth quarter. Gave the Titans a 46-25 lead with a three-yard pass to Darrynton Evans late in the final stanza.
- At Houston (1/3), connected on 18 of 27 passes for 216 yards with a touchdown for a 103.3 passer rating in the Titans' division-clinching victory. Rushed seven times for 38 yards with two touchdowns on the ground. Increased the Titans lead to 17-6 with a four-yard touchdown toss to A.J. Brown in the second quarter. Gave the Titans a 31-15 lead with a five-yard touchdown scramble in the third quarter. Helped the Titans regain the lead at 38-35 with a five-yard touchdown run on a zone read in the fourth quarter. Set up the Titans' game-winning field goal with a 52-yard deep bomb to A.J. Brown down to the Texans' 23-yard line with 10 seconds remaining in the game.
- Against Baltimore (1/10), completed 18 of 26 passes for 165 yards with a touchdown and an interception. Rushed twice for six yards. Gave the Titans an early 7-0 lead with a 10-yard touchdown pass to A.J. Brown in

the opening quarter.

2019 (12/10, 3/3 - Tennessee): Named to his first career Pro Bowl. Named the NFL's Comeback Player of the Year. Played in 12 games with 10 starts at quarterback and led the NFL with a 117.5 passer rating and ranked third in the NFL with a 70.3 completion percentage. Established the fourth-highest single-season passer rating in NFL history. Completed 201 of 286 passes for 2,742 yards with 22 touchdowns and six interceptions. Became the third qualifying passer in NFL history to have a season with at least a 70.0 completion percentage and an average of at least 9.0 yards per attempt, joining Sammy Baugh and Joe Montana. Established new franchise singleseason records for completion percentage (70.7) and vards per attempt (9.6). Rushed 43 times for 185 yards with four rushing touchdowns. Did not play in four games. Started all three postseason contests and connected on 36 of 60 passes for 369 yards with fve touchdowns and an interception for a 98.5 passer rating. Rushed 13 times for 35 yards with a rushing score. Named the AFC Offensive Player of the Month for December, after completing 90 of 132 passes for 1,322 yards with 12 touchdowns and two interceptions. His passer rating for the calendar month was 124.6, which led the AFC.

- At Denver (10/13), entered the game in the third quarter and completed 13 of 16 passes for 144 yards with an interception. Rushed once for six yards.
  Against L.A. Chargers (10/20), started at quarterback and completed 23 of 29 passes for 312 yards with two touchdowns and an interception for a 120.1 passer rating. Rushed five times for seven yards. Set a new career-high by completing 79.3 percent of his passes. Evened the score at 10-10 with an eight-yard touchdown strike to Corey Davis late in the second quarter. Gave the Titans a 16-10 lead with a five-yard touchdown pass to Tajaé Sharpe in the back of the end zone on third-and-goal early in the fourth quarter.
- Against Tampa Bay (10/27), connected on 21 of 33 passes for 193 yards with three touchdowns for a 109.8 passer rating. Gave the Titans a 7-3 lead with a five-yard touchdown strike to Jonnu Smith in the first quarter. Increased the Titans lead to 14-3 with a six-yard touchdown pass to Tajaé Sharpe on third-and-goal late in the first stanza. Gave the Titans a 27-23 lead with an eight-yard touchdown strike to A.J. Brown on third-and-eight midway through the fourth quarter.
- At Carolina (11/3), completed 27 of 39 passes for 331 yards with a touchdown and two interceptions. Rushed four times for 38 yards with a score. Found Derrick Henry for a 23-yard touchdown reception on a screen in the fourth quarter. Cut the Panthers' lead to 30-20 with a 10-yard touchdown run with less than three minutes remaining in the game.
- Against Kansas City (11/10), completed 13 of 19 passes for 181 yards with two touchdowns for a 133.9 passer rating. Rushed three times for 37 yards. Added a two-point conversion rushing score. Found Anthony Firkser for a nine-yard touchdown pass in the second quarter. Gave the Titans the lead by finding Adam Humphries for a 23-yard touchdown strike with 23 seconds remaining in the fourth quarter. Increased the lead to 35-32 with an extra effort, two-point conversion run.
- Against Jacksonville (11/24), completed 14 of 18 passes for 259 yards with two touchdowns for a 155.8 passer rating. Rushed seven times for 40 yards with a career-best two rushing scores. Gave the Titans a 7-0 lead with a 21-yard touchdown run on a bootleg in the second stanza. Increased the Titans lead to 35-3 with a 65-yard touchdown strike to Brown in the third stanza. Collected his career-best second rushing touchdown with a three-yard score on third-and-one in the fourth quarter.
- At Indianapolis (12/1), completed 17 of 22 passes for 182 yards with two touchdowns for a 131.2 passer rating. Evened the score at 7-7 with a 13-yard touchdown pass to Adam Humphries on third-and-eight in the opening stanza. Sealed the victory with a 40-yard touchdown strike to Kalif Raymond on third-and-six late in the fourth quarter.
- At Oakland (12/8), named AFC Offensive Player of the Week after completing 21 of 27 passes for 391 yards with three touchdowns and an interception for a 140.4 passer rating. His passer rating of 140.4 was the second-best single-game mark of his career in a contest in which he attempted at least 20 passes. Gave the Titans a 14-7 advantage with a career-long 91-yard touchdown bomb to A.J. Brown early in the second quarter. Gave the Titans a 21-14 lead with a 16-yard touchdown pass to Brown on third-and-13 in the second quarter. Found Jonnu Smith in the back of the end zone for a 17-yard touchdown and a 35-21 lead early in the fourth quarter.
- Against Houston (12/15), completed 22 of 36 passes for 279 yards with two touchdowns and an interception. Rushed three times for 10 yards with a score. Connected with A.J. Brown for a 60-yard reception down the

- right sideline in the opening quarter. Cut the Texans' lead to 14-7 with a one-yard touchdown run on fourth-and-goal in the third quarter. Evened the score at 14-14 with a five-yard touchdown strike to Brown early in the fourth quarter. Found Dion Lewis for an 11-yard touchdown toss late in the final stanza.
- Against New Orleans (12/22), completed 17 of 27 passes for 272 yards with three touchdowns for a 133.6 passer rating. Gave the Titans a 7-0 lead with a 41-yard touchdown strike to Jonnu Smith in the first quarter. Cut the Saints lead to 24-21 with a 36-yard touchdown pass to Tajaé Sharpe on third-and-one in the third quarter. Found Sharpe in the back of the end zone for a seven-yard touchdown on third-and-two midway through the fourth quarter.
- At Houston (12/29), started at quarterback in his 100th career game and completed 13 of 20 passes for 198 yards with two touchdowns for a 130.8 passer rating. Registered his seventh consecutive game with at least two touchdown passes, the best streak of his career. Evened the score at 7-7 with a 51-yard touchdown toss to A.J. Brown on third-and-five in the opening quarter. Gave the Titans a 14-7 lead with a one-yard touchdown pass to MyCole Pruitt early in the second quarter. Set up the Titans' fourth touchdown with a 47-yard bomb to Brown down to the Houston one-yard line early in the fourth quarter.
- At New England (1/4), started at quarterback in his postseason debut and completed eight of 15 passes for 72 yards with a touchdown and an interception. Gave the Titans a 7-3 lead with a 12-yard touchdown strike to Anthony Firkser on third-and-10 in the first quarter. Converted a key third-and-eight with an 11-yard toss to Firkser along the sideline allowing the offense to run more clock late in the fourth quarter.
- At Baltimore (1/11), connected on seven of 14 passes for 88 yards with two touchdowns for a 109.5 passer rating. Rushed six times for 13 yards with a score. Gave the Titans a 7-0 lead with a 12-yard touchdown connection to Jonnu Smith in the corner of the end zone on third-and-12 in the first quarter. Increased the Titans lead to 14-0 with a 45-yard touchdown bomb to Kalif Raymond early in the second quarter. Found the end zone for a one-yard touchdown run on an option play in the third stanza.
- At Kansas City (1/19), started at quarterback and completed 21 of 31 passes for 209 yards with two touchdowns for a 108.1 passer rating. Kickstarted the Titans' first scoring drive with a 37-yard connection to A.J. Brown on the second play from scrimmage. Increased the Titans lead to 17-7 with a one-yard touchdown toss to Dennis Kelly in the second stanza. Cut the Chiefs' lead to 35-24 with a 22-yard scoring connection to Anthony Firkser in the final quarter.
- **2018 (10/10 Miami):** Started 10 games and completed 158 of 243 passes for 1,832 yards with 17 touchdowns. Tallied 30 carries for 136 yards. Was inactive for five games. Served as a season-long team captain.
- Against Tennessee (9/9), connected on 20 of 28 passes for 230 yards with two touchdowns. Completed a 75-yard pass to Kenny Stills in the fourth quarter to give Miami a 24-10 lead. It was the second-longest completion of his career.
- Against Oakland (9/23), completed 17 of 23 passes for 289 yards with three touchdowns for a 155.3 passer rating.
- Against New England (12/2), completed 14 of 19 passes for 265 yards with three touchdowns for a 155.2 passer rating. Eclipsed 20,000 career passing yards, becoming the third quarterback in Dolphins history to accomplish the feat. Led his 14th career fourth quarter comeback, connecting on a 69-yard pass that was double-lateraled to Kenyan Drake for a game-winning touchdown on the final play of the game known as "The Miami Miracle."

 ${\bf 2017}$  (0/0 - Miami): Missed the entire season after being placed on injured reserve on Aug. 12.

- **2016 (13/13 Miami):** Started 13 games and completed 261 of 389 passes for 2,995 yards with 19 touchdowns. Produced 39 carries for 164 yards with a touchdown. Was inactive for three games. His 67.1 completion percentage was the second-highest single-season completion percentage in franchise history.
- Against Buffalo (10/23), made good on 15 of 25 passes for 204 yards with a touchdown. Completed a 66-yard touchdown pass to Kenny Stills with 2:24 left to give Miami a two-score lead.
- At Los Angeles Rams (11/20), completed 24 of 34 passes for 172 yards with two touchdowns. Registered two carries for 19 yards. Hit DeVante Parker for a nine-yard touchdown pass to give Miami the lead with 36 seconds left. Marked the 13th come-from-behind win of his career. In

Miami's final two drives, completed 12 of 13 passes for 115 yards and two scores. Became the franchise's all-time leading rusher as a quarterback, surpassing Hall of Fame quarterback Bob Griese (994).

- Against San Francisco (11/27), connected on 20 of 30 passes for 285 yards with three touchdowns for a 130.6 passer rating.
- At Pittsburgh (1/8), was inactive for the Wild Card matchup.

2015 (16/16 - Miami): Started all 16 games and completed 363 of 586 passes for 4,208 yards with 24 touchdowns. Set a then NFL record with 25 consecutive completions on Oct. 18 (at Tennessee) and Oct. 25 (vs. Houston). His 4,208 passing yards was the fifth-highest single-season total in team history and most by a Dolphins quarterback other than Dan Marino. His 24 touchdown passes marked the third straight season he passed for 20 or more touchdowns, joining Marino as the only Dolphins quarterback to accomplish the feat.

- At Jacksonville (9/20), connected on 30 of 44 passes for 359 yards with two touchdowns for a 108.0 passer rating.
- Against Buffalo (9/27), completed 26 of 49 passes for 297 yards and two touchdowns. Set a team record with 160 consecutive passes without an interception, breaking Dan Marino's mark.
- Against Houston (10/25), named AFC Offensive Player of the Week and FedEx Air NFL Player of the Week by completing 18 of 19 passes for 282 yards with four touchdowns for a perfect 158.3 passer rating. His 94.7 completion percentage was a single-game team record. Became the first NFL quarterback since Randall Cunningham in 1998 to complete three 50-yard touchdown passes in the first half of a game.

**2014** (16/16 - Miami): Started all 16 games and completed 392 of 590 passes for 4,045 yards with 27 touchdowns for a 92.8 passer rating. Registered 56 carries for 311 yards with a touchdown. His 392 completions were the most in team history and his 590 pass attempts were the fourthmost in team history. Completed 70 percent of passes in five consecutive games (Nov. 2 to Dec. 1), setting a team record. His 27 touchdown passes were the sixth-most in team history and the most by anyone other than Dan Marino.

- Against San Diego (11/2), connected on 24 of 34 passes for 288 yards with three touchdowns for a season-high 125.6 passer rating.
- At N.Y. Jets (12/1), completed 25 of 35 passes for 235 yards. Engineered a game-winning drive that led to a 26-yard field goal with 1:57 left to give Miami the 16-13 victory.
- Against Minnesota (12/21), connected on 35 of 47 passes for 396 yards with four touchdowns for a 118.8 passer rating. His 396 passing yards marked the eighth 300-yard game of his career, moving him into second place in team history in the category.

**2013 (16/16 - Miami):** Started all 16 games and completed 355 of 588 passes for 3,913 yards with 24 touchdowns for an 81.7 passer rating. Tallied 40 carries for 238 yards with a touchdown.

- At Atlanta (9/22), completed 24 of 35 passes for 236 yards with two touchdowns. Led the team on a 13-play, 75-yard drive that culminated in a one-yard touchdown pass to Dion Sims with 38 seconds left to win the game. Completed nine of 12 passes for 69 yards with a touchdown on the game-winning drive.
- At N.Y. Jets (12/1), connected on 28 of 43 passes for 331 yards with two touchdowns. Marked his second consecutive 300-yard passing game, the first back-to-back 300-yard games of his career.
- Against New England (12/15), completed 25 of 37 passes for 312 yards with three touchdowns for a 120.6 passer rating. It was his second straight three plus touchdown performance as he became the first Dolphins quarterback since Dan Marino in 1994 to accomplish the feat. Led the team on a nine-play, 60-yard drive capped off by a 14-yard touchdown pass to Marcus Thigpen with 1:15 left to win the game.

**2012 (16/16 - Miami):** Started all 16 games as a rookie and completed 282 of 484 passes for 3,294 yards with 12 touchdowns for a 76.1 passer rating. Carried the ball 49 times for 211 yards and two touchdowns. Set franchise rookie records in completions (282), attempts (484) and passing yards (3,294). His 58.3 completion percentage was second-best among rookies in team history.

- At Houston (9/9), made his NFL debut and his first NFL start and completed 20 of 36 passes for 219 yards. Became the first rookie quarterback in team history to start a season opener.
- Against Oakland (9/16), collected his first win by completing 18 of 30 passes for 200 yards and a touchdown. Scored his first NFL rushing touchdown with a two-yard run in the first quarter. Threw his first NFL

touchdown with a 14-yard pass to Anthony Fasano in the fourth quarter.

• At Arizona (9/30), connected on 26 of 41 passes for 431 yards with a touchdown. His 26 completions were the most in team history by a rookie and his 431 passing yards was the third-highest single-game total by a rookie in NFL history, the most by a rookie in Dolphins history and tied for the sixth-most in any game in team history.

#### **COLLEGE:**

- Was a four-year letterman (2008-11) and two-year starter as a quarterback and wide receiver at Texas A&M.
- Played in 50 games with 25 starts and completed 484 of 774 passes for 5,450 yards with 42 touchdowns. Hauled in 112 receptions for 1,596 yards with 10 touchdowns. Rushed 115 times for 369 yards with five touchdowns.
- Started 19 games at quarterback and six contests at wide receiver, while playing both quarterback and wide receiver in five games.
- As a senior (2011), started all 13 games and completed 327 of 531 passes for 3,744 yards and 29 touchdowns. Notched 58 carries for 306 yards and four touchdowns.
- In his final collegiate campaign, was named honorable mention All-American, a finalist for the Johnny Unitas Golden Arm Award (nation's top quarterback), a semifinalist for the Davey O'Brien Award (nation's top quarterback) and a finalist for the William V. Campbell Trophy (nation's best scholar-athlete).
- As a junior (2010), played in all 13 games with six starts at quarterback and connected on 152 of 234 passes for 1,638 yards and 13 touchdowns. As a wide receiver registered 11 receptions for 143 yards with a touchdown. Rushed 51 times for 76 yards and a score. Saw action at wide receiver for the first seven games of the season. Took over starting quarterback duties for the final six games and posted a 5-1 record.
- As a sophomore (2009), played in all 13 games and was named honorable mention All-Big 12. Collected 46 receptions for 609 yards and four touchdowns. Completed four of eight passes for 60 yards. Notched four carries for minus five yards.
- As a redshirt freshman (2008), played in 11 games with six starts at wide receiver. Battled for the starting quarterback spot in camp but moved to receiver at the start of the season. Tallied 55 receptions for 844 yards with five touchdowns. Completed his only pass for eight yards. Notched two carries for minus eight yards. His 55 receptions, 844 receiving yards and five receiving touchdowns were school freshman records. Received honorable mention Freshman All-American honors and was voted school's offensive MVP by his teammates.
- Redshirted in 2007.
- · Majored in biology at Texas A&M.

- Married to Lauren and the couple has two children.
- Attended Big Spring (Texas) High School and played defensive back, punter, wide receiver and quarterback.
- As a senior (2006), passed for 1,258 yards and rushed for 617 yards. Hauled in three receptions for 62 yards. Posted a 39.2-yard punt return average. Received first-team All-CIF honors.
- As a junior (2005), notched 62 receptions for 1,500 yards and 17 touchdowns.
- Also lettered in basketball, baseball, golf and track and field.
- Follow Tannehill on Twitter at @ryantannehill1.
- Follow Tannehill on Instagram at @rtannehill17.
- Born Ryan Timothy Tannehill on July 27, 1988 in Lubbock, Texas.

							RY	AN	TAN	INE	н	L'S	GA	ME	-BY-	GAI	ME					
2012 Mia	ımi Do	olphins					Р	ASSING									R	USHING			COMBINI	ED RUSH + PASS
Date		Орр	W/L	P/S	Att	Cmp	Pct	Yds \	ds/Att	TD	Int	Lg	Sk	Lst	Rating	Att	Yds	Avg	Lg	TD	Yards	Touchdowns
Sept 9	@	Hou	L	S	36	20	55.6	219	6.1	0	3	34	2	20	39.0	3	-4	-1.3	0	0	215	
Sept 16		Oak	W	S	30	18	60.0	200	6.7	1	0	25	1	11	91.0	3	14	4.7	13	1	214	2r, 14
Sept 23		NYJ	L	S	36	16	44.4	196	5.4	0	1	41	0	0	50.2	3	3	1.0	5	0	199	·
Sept 30	@	Ari	L	S	41	26	63.4	431	10.5	1	2	80t	4	37	86.5	1	0	0.0	0	0	431	80
Oct 7	@	Cin	W	S	26	17	65.4	223	8.6	0	0	30	2	12	92.3	4	-4	-1.0	-1	0	219	
Oct 14		StL	W	S	29	21	72.4	185	6.4	2	0	29t	3	29	112.0	4	16	4.0	10	0	201	29, 1
Oct 28	@	NYJ	W	S	5	2	40.0	18	3.6	0	0	12	1	9	50.4	0	0	0.0	-	0	18	
Nov 4	@	Ind	L	S	38	22	57.9	290	7.6	1	0	35	2	9	90.9	1	-1	-1.0	-1	0	289	31
Nov 11		Ten	L	S	39	23	59.0	217	5.6	0	3	17	1	8	42.4	1	-1	-1.0	-1	0	216	
Nov 15	@	Buf	L	S	28	14	50.0	141	5.0	1	2	19	3	17	46.9	1	7	7.0	7	0	148	2
Nov 25		Sea	W	S	26	18	69.2	253	9.7	1	1	39	1	7	97.1	4	33	8.3	19	0	286	29
Dec 2		NE	L	S	29	13	44.8	186	6.4	0	0	28	3	10	66.2	5	19	3.8	9	1	205	2r
Dec 9	@	SF	L	S	33	17	51.5	150	4.5	1	0	28	2	17	74.1	3	25	8.3	20	0	175	3
Dec 16		Jax	W	S	28	22	78.6	220	7.9	2	0	37	1	11	123.2	8	52	6.5	30	0	272	4, 2
Dec 23		Buf	W	S	25	13	52.0	130	5.2	2	0	30	2	11	93.8	6	44	7.3	31	0	174	17, 12
Dec 30	@	NE	L	S	35	20	57.1	235	6.7	0	1	22	7	26	65.8	2	8	4.0	8	0	243	
Totals			7-9	16/16	484	282	58.3	3,294	6.8	12	13	80t	35	234	76.1	49	211	4.3	31	2	3,505	
2013 Mia	mi D	olnhins					р	ASSING									R	LISHING			COMBINI	FD RUSH ± PASS
2013 Mia Date	ımi Do	٠.	W/L	P/S	Att	Cmp		ASSING Yds \	'ds/Att	TD	Int	La	Sk	Lst	Rating	Att		USHING Ava	La	TD	COMBINI Yards	
Date		Орр	W/L	<b>P/S</b>	Att 38	Cmp 24	Pct	Yds \	'ds/Att 7.2	<b>TD</b>	Int 1	<b>Lg</b> 34t	<b>Sk</b> 4	<b>Lst</b> 17	Rating 82.3	Att 5	R Yds 3	Avg	<b>Lg</b>	<b>TD</b> 0	Yards	Touchdowns
Date Sept 8	omi Do	٠.		S	Att 38 34	24			7.2				<b>Sk</b> 4 5				Yds	<b>Avg</b> 0.6	<b>Lg</b> 3 2		Yards 275	Touchdowns 34
Date Sept 8 Sept 15	@	<b>Opp</b> Cle	W		38	-	Pct 63.2	Yds \ 272		1	1	34t	4	17	82.3	5	Yds 3	Avg	3	0	Yards	Touchdowns
Date Sept 8 Sept 15 Sept 22	@	Opp Cle Ind	W	S S	38 34	24 23	Pct 63.2 67.6	Yds Y 272 319	7.2 9.4	1	1	34t 67	4 5	17 22	82.3 107.4	5 4	<b>Yds</b> 3 1	0.6 0.3	3	0	Yards 275 320	Touchdowns 34 18
Date Sept 8 Sept 15	@	Opp Cle Ind Atl	W	S S S	38 34 35	24 23 24	Pct 63.2 67.6 68.6	Yds Y 272 319 236	7.2 9.4 6.7	1 1 2	1 0 1	34t 67 21	4 5 5	17 22 41	82.3 107.4 94.5	5 4 2	<b>Yds</b> 3 1 7	0.6 0.3 3.5	3 2 8	0 0	Yards 275 320 243	Touchdowns 34 18 18, 1
Date Sept 8 Sept 15 Sept 22 Sept 30	@	Opp Cle Ind Atl NO	W	\$ \$ \$ \$	38 34 35 35	24 23 24 22	Pct 63.2 67.6 68.6 62.9	Yds Y 272 319 236 249	7.2 9.4 6.7 7.1	1 1 2 1	1 0 1 3	34t 67 21 50	4 5 5 4	17 22 41 33	82.3 107.4 94.5 57.9	5 4 2 4	7ds 3 1 7 48	0.6 0.3 3.5 12.0	3 2 8 26	0 0 0 0	Yards 275 320 243 297	Touchdowns 34 18 18, 1 3
Date Sept 8 Sept 15 Sept 22 Sept 30 Oct 6	@	Opp Cle Ind Atl NO Bal	W	\$ \$ \$ \$ \$	38 34 35 35 40	24 23 24 22 21	9ct 63.2 67.6 68.6 62.9 52.5	Yds ) 272 319 236 249 307	7.2 9.4 6.7 7.1 7.7	1 1 2 1	1 0 1 3 0	34t 67 21 50 49	4 5 5 4 6	17 22 41 33 35	82.3 107.4 94.5 57.9 86.1	5 4 2 4 2	3 1 7 48 6	0.6 0.3 3.5 12.0 3.0	3 2 8 26 6	0 0 0 0	Yards 275 320 243 297 313	Touchdowns 34 18 18, 1 3 9
Date Sept 8 Sept 15 Sept 22 Sept 30 Oct 6 Oct 20	@ @ @	Opp Cle Ind Atl NO Bal Buf	W	\$ \$ \$ \$ \$ \$	38 34 35 35 40 37	24 23 24 22 21 19	9 Pct 63.2 67.6 68.6 62.9 52.5 51.4	Yds ) 272 319 236 249 307 194	7.2 9.4 6.7 7.1 7.7 5.2	1 1 2 1 1 3	1 0 1 3 0 2	34t 67 21 50 49 46	4 5 5 4 6 2	17 22 41 33 35 21	82.3 107.4 94.5 57.9 86.1 71.2	5 4 2 4 2 3	3 1 7 48 6 5	0.6 0.3 3.5 12.0 3.0 1.7	3 2 8 26 6 3	0 0 0 0 0	Yards 275 320 243 297 313 199	Touchdowns  34  18  18, 1  3  9  7, 13, 4
Date Sept 8 Sept 15 Sept 22 Sept 30 Oct 6 Oct 20 Oct 27	@ @ @	Opp Cle Ind Atl NO Bal Buf NE	W W W L L	\$ \$ \$ \$ \$ \$ \$ \$ \$	38 34 35 35 40 37 42	24 23 24 22 21 19 22	9 Pct 63.2 67.6 68.6 62.9 52.5 51.4 52.4	Yds Y 272 319 236 249 307 194 192	7.2 9.4 6.7 7.1 7.7 5.2 4.6	1 1 2 1 1 3 2	1 0 1 3 0 2 2	34t 67 21 50 49 46 25	4 5 5 4 6 2 6	17 22 41 33 35 21 47	82.3 107.4 94.5 57.9 86.1 71.2 60.8	5 4 2 4 2 3 1	7ds 3 1 7 48 6 5 12	0.6 0.3 3.5 12.0 3.0 1.7 12.0	3 2 8 26 6 3 12	0 0 0 0 0 0	Yards 275 320 243 297 313 199 204	Touchdowns  34  18  18, 1  3  9  7, 13, 4  4, 5
Date Sept 8 Sept 15 Sept 22 Sept 30 Oct 6 Oct 20 Oct 27 Oct 31	@ @ @	Opp Cle Ind Atl NO Bal Buf NE Cin	W W W L L	5 5 5 5 5 5 5 5 5 5	38 34 35 35 40 37 42 28	24 23 24 22 21 19 22 20	93.2 67.6 68.6 62.9 52.5 51.4 52.4 71.4	Yds Y 272 319 236 249 307 194 192 208	7.2 9.4 6.7 7.1 7.7 5.2 4.6 7.4	1 1 2 1 1 3 2 0	1 0 1 3 0 2 2	34t 67 21 50 49 46 25 40	4 5 5 4 6 2 6 3	17 22 41 33 35 21 47 20	82.3 107.4 94.5 57.9 86.1 71.2 60.8 92.6	5 4 2 4 2 3 1	Yds 3 1 7 48 6 5 12 1	Avg 0.6 0.3 3.5 12.0 3.0 1.7 12.0 1.0	3 2 8 26 6 3 12	0 0 0 0 0 0 0	Yards 275 320 243 297 313 199 204 209	Touchdowns  34  18  18, 1  3  9  7, 13, 4  4, 5  1r
Date Sept 8 Sept 15 Sept 22 Sept 30 Oct 6 Oct 20 Oct 27 Oct 31 Nov 11	@ @ @	Opp Cle Ind Atl NO Bal Buf NE Cin TB	W W W L L L	5 5 5 5 5 5 5 5 5	38 34 35 35 40 37 42 28 42	24 23 24 22 21 19 22 20 27	Pct 63.2 67.6 68.6 62.9 52.5 51.4 52.4 71.4 64.3	Yds Y 272 319 236 249 307 194 192 208 229	7.2 9.4 6.7 7.1 7.7 5.2 4.6 7.4 5.5	1 1 2 1 1 3 2 0 2	1 0 1 3 0 2 2	34t 67 21 50 49 46 25 40	4 5 5 4 6 2 6 3 2	17 22 41 33 35 21 47 20 18	82.3 107.4 94.5 57.9 86.1 71.2 60.8 92.6 84.3	5 4 2 4 2 3 1 1	Yds 3 1 7 48 6 5 12 1 2	Avg 0.6 0.3 3.5 12.0 3.0 1.7 12.0 1.0 2.0	3 2 8 26 6 3 12 1	0 0 0 0 0 0 0	Yards 275 320 243 297 313 199 204 209 231	Touchdowns  34  18  18, 1  3  9  7, 13, 4  4, 5  1r  6, 19
Date Sept 8 Sept 15 Sept 22 Sept 30 Oct 6 Oct 20 Oct 27 Oct 31 Nov 11 Nov 17	@ @ @	Opp Cle Ind Atl NO Bal Buf NE Cin TB SD	W W W L L L	5 5 5 5 5 5 5 5 5 5	38 34 35 35 40 37 42 28 42 35	24 23 24 22 21 19 22 20 27 22	Pct 63.2 67.6 68.6 62.9 52.5 51.4 52.4 71.4 64.3 62.9	Yds Y 272 319 236 249 307 194 192 208 229 268	7.2 9.4 6.7 7.1 7.7 5.2 4.6 7.4 5.5 7.7	1 1 2 1 1 3 2 0 2	1 0 1 3 0 2 2	34t 67 21 50 49 46 25 40 19t 39t	4 5 5 4 6 2 6 3 2 4	17 22 41 33 35 21 47 20 18 29	82.3 107.4 94.5 57.9 86.1 71.2 60.8 92.6 84.3 84.0	5 4 2 4 2 3 1 1 1 4	Yds 3 1 7 48 6 5 12 1 2 21	Avg 0.6 0.3 3.5 12.0 3.0 1.7 12.0 1.0 2.0 5.3	3 2 8 26 6 3 12 1 2	0 0 0 0 0 0 0 0	Yards 275 320 243 297 313 199 204 209 231 289	Touchdowns  34  18  18, 1  3  9  7, 13, 4  4, 5  1r  6, 19  39
Sept 8 Sept 15 Sept 22 Sept 30 Oct 6 Oct 20 Oct 27 Oct 31 Nov 11 Nov 17 Nov 24	@ @ @ @	Opp Cle Ind Atl NO Bal Buf NE Cin TB SD Car	W W W L L L W L	S S S S S S S S S S S S S S S S S S S	38 34 35 35 40 37 42 28 42 35 42	24 23 24 22 21 19 22 20 27 22 28	Pct 63.2 67.6 68.6 62.9 52.5 51.4 52.4 71.4 64.3 62.9 66.7	Yds Y 272 319 236 249 307 194 192 208 229 268 310	7.2 9.4 6.7 7.1 7.7 5.2 4.6 7.4 5.5 7.7 7.4	1 1 2 1 1 3 2 0 2	1 0 1 3 0 2 2 0 1 1	34t 67 21 50 49 46 25 40 19t 39t 57	4 5 5 4 6 2 6 3 2 4 3	17 22 41 33 35 21 47 20 18 29 30	82.3 107.4 94.5 57.9 86.1 71.2 60.8 92.6 84.3 84.0 86.4	5 4 2 4 2 3 1 1 1 4 4	Yds 3 1 7 48 6 5 12 1 2 21 36	Avg 0.6 0.3 3.5 12.0 3.0 1.7 12.0 1.0 2.0 5.3 9.0	3 2 8 26 6 3 12 1 2 10	0 0 0 0 0 0 0 0	Yards  275 320 243 297 313 199 204 209 231 289 346	Touchdowns  34  18  18, 1  3  9  7, 13, 4  4, 5  1r  6, 19  39  53
Sept 8 Sept 15 Sept 22 Sept 30 Oct 6 Oct 20 Oct 27 Oct 31 Nov 11 Nov 17 Nov 24 Dec 1		Opp Cle Ind Atl NO Bal Buf NE Cin TB SD Car NYJ	W W W L L L W L W		38 34 35 35 40 37 42 28 42 35 42 43	24 23 24 22 21 19 22 20 27 22 28 28	Pct 63.2 67.6 68.6 62.9 52.5 51.4 52.4 71.4 64.3 62.9 66.7 65.1	Yds Y 272 319 236 249 307 194 192 208 229 268 310 331	7.2 9.4 6.7 7.1 7.7 5.2 4.6 7.4 5.5 7.7 7.4	1 1 2 1 1 3 2 0 2 1 1 1 2	1 0 1 3 0 2 2 2 0 1 1 1	34t 67 21 50 49 46 25 40 19t 39t 57 31t	4 5 5 4 6 2 6 3 2 4 3 1	17 22 41 33 35 21 47 20 18 29 30 3	82.3 107.4 94.5 57.9 86.1 71.2 60.8 92.6 84.3 84.0 86.4 94.2	5 4 2 4 2 3 1 1 1 4 4 3	Yds 3 1 7 48 6 5 12 1 2 21 36 22	Avg 0.6 0.3 3.5 12.0 3.0 1.7 12.0 1.0 2.0 5.3 9.0 7.3	3 2 8 26 6 3 12 1 2 10 19	0 0 0 0 0 0 0 0 0	Yards  275 320 243 297 313 199 204 209 231 289 346 353	Touchdowns  34  18  18, 1  3  9  7, 13, 4  4, 5  1r  6, 19  39  53  31, 28
Date Sept 8 Sept 15 Sept 22 Sept 30 Oct 6 Oct 20 Oct 27 Oct 31 Nov 11 Nov 17 Nov 24 Dec 1 Dec 8		Opp Cle Ind Atl NO Bal Buf NE Cin TB SD Car NYJ Pit	W W W L L W L W L W	5 5 5 5 5 5 5 5 5 5 5 5 5 5	38 34 35 35 40 37 42 28 42 35 42 43 33	24 23 24 22 21 19 22 20 27 22 28 28 28	Pct 63.2 67.6 68.6 62.9 52.5 51.4 52.4 71.4 64.3 62.9 66.7 65.1 60.6	Yds ) 272 319 236 249 307 194 192 208 229 268 310 331 200	7.2 9.4 6.7 7.1 7.7 5.2 4.6 7.4 5.5 7.7 7.4 7.7 6.1	1 1 2 1 1 3 2 0 2 1 1 1 2 3 2 3	1 0 1 3 0 2 2 2 0 1 1 1	34t 67 21 50 49 46 25 40 19t 39t 57 31t 40	4 5 5 4 6 2 6 3 2 4 3 1 2	17 22 41 33 35 21 47 20 18 29 30 3	82.3 107.4 94.5 57.9 86.1 71.2 60.8 92.6 84.3 84.0 86.4 94.2 95.5	5 4 2 4 2 3 1 1 1 4 4 4 3 3	Yds 3 1 7 48 6 5 12 1 2 21 36 22 56	Avg 0.6 0.3 3.5 12.0 3.0 1.7 12.0 1.0 2.0 5.3 9.0 7.3 18.7	3 2 8 26 6 3 12 1 2 10 19 18 48	0 0 0 0 0 0 0 0 0 0	Yards  275 320 243 297 313 199 204 209 231 289 346 353 256	Touchdowns  34  18  18, 1  3  9  7, 13, 4  4, 5  1r  6, 19  39  53  31, 28  6, 4, 12
Date Sept 8 Sept 15 Sept 22 Sept 30 Oct 6 Oct 20 Oct 27 Oct 31 Nov 11 Nov 17 Nov 24 Dec 1 Dec 8 Dec 15		Opp Cle Ind Atl NO Bal Buf NE Cin TB SD Car NYJ Pit NE	W W W L L W L W L W	8 8 8 8 8 8 8 8 8 8 8 8 8 8 8	38 34 35 35 40 37 42 28 42 35 42 43 33 37	24 23 24 22 21 19 22 20 27 22 28 28 20 25 10	Pct 63.2 67.6 68.6 62.9 52.5 51.4 52.4 71.4 64.3 62.9 66.7 65.1 60.6 67.6	Yds ) 272 319 236 249 307 194 192 208 229 268 310 331 200 312	7.2 9.4 6.7 7.1 7.7 5.2 4.6 7.4 5.5 7.7 7.4 7.7 6.1 8.4 3.0 5.1	1 1 2 1 1 3 2 0 2 1 1 1 2 3 3 3 3 3 3 3 3 3 3 3 3 3 3 3	1 0 1 3 0 2 2 0 1 1 1 1 1	34t 67 21 50 49 46 25 40 19t 39t 57 31t 40 39t	4 5 5 4 6 2 6 3 2 4 3 1 2 4	17 22 41 33 35 21 47 20 18 29 30 3 14 23	82.3 107.4 94.5 57.9 86.1 71.2 60.8 92.6 84.3 84.0 86.4 94.2 95.5 120.6	5 4 2 4 2 3 1 1 1 4 4 4 3 3 1	Yds 3 1 7 48 6 5 12 1 2 21 36 22 56 -1	Avg 0.6 0.3 3.5 12.0 3.0 1.7 12.0 1.0 2.0 5.3 9.0 7.3 18.7 -1.0	3 2 8 26 6 3 12 1 2 10 19 18 48 -1	0 0 0 0 0 0 0 0 0 0 0 0	Yards  275 320 243 297 313 199 204 209 231 289 346 353 256 311	Touchdowns  34  18  18, 1  3  9  7, 13, 4  4, 5  1r  6, 19  39  53  31, 28  6, 4, 12
Sept 8 Sept 15 Sept 22 Sept 30 Oct 6 Oct 20 Oct 27 Oct 31 Nov 11 Nov 17 Nov 24 Dec 1 Dec 8 Dec 15 Dec 22		Opp Cle Ind Atl NO Bal Buf NE Cin TB SD Car NYJ Pit NE Buf	W W W L L W L W L W	555555555555555555555555555555555555555	38 34 35 35 40 37 42 28 42 35 42 43 33 37 27	24 23 24 22 21 19 22 20 27 22 28 28 20 25 10	Pct 63.2 67.6 68.6 62.9 52.5 51.4 52.4 71.4 64.3 62.9 66.7 65.1 60.6 67.6 37.0	Yds Y 272 319 236 249 307 194 192 208 229 268 310 331 200 312 82	7.2 9.4 6.7 7.1 7.7 5.2 4.6 7.4 5.5 7.7 7.4 7.7 6.1 8.4 3.0	1 1 2 1 1 3 2 0 2 1 1 1 2 3 3 3 0 2 0	1 0 1 3 0 2 2 0 1 1 1 1 1 0 0	34t 67 21 50 49 46 25 40 19t 39t 57 31t 40 39t 13	4 5 5 4 6 2 6 3 2 4 3 1 2 4 7	17 22 41 33 35 21 47 20 18 29 30 3 14 23 46	82.3 107.4 94.5 57.9 86.1 71.2 60.8 92.6 84.3 84.0 86.4 94.2 95.5 120.6 45.6	5 4 2 4 2 3 1 1 1 4 4 4 3 3 1 0	Yds 3 1 7 48 6 5 12 1 2 21 36 22 56 -1 0	Avg 0.6 0.3 3.5 12.0 3.0 1.7 12.0 1.0 2.0 5.3 9.0 7.3 18.7 -1.0 0.0	3 2 8 26 6 3 12 1 2 10 19 18 48 -1	0 0 0 0 0 0 0 0 0 0 0 0 0	Yards  275 320 243 297 313 199 204 209 231 289 346 353 256 311 82	Touchdowns  34  18  18,1  3  9  7,13,4  4,5  1r  6,19  39  53  31,28  6,4,12  39,2,14

				RY	AN	TAN	INE	HIL	L'S	GA	ME	-BY	-GAI	ИE	CO	NT.				
2014 Miami Dolphins					P	ASSING								ı	RI	USHING			COMBINED	RUSH + PASS
Date Opp	W/L	P/S	Att	Cmp	Pct		/ds/Att	TD	Int	Lg	Sk	Lst	Rating	Att	Yds	Avg	Lg	TD	Yards	Touchdowns
Sept 7 NE Sept 14 @ Buf	W L	S S	32 49	18 31	56.3 63.3	178 241	5.6 4.9	2	1	24 18	1 4	9 31	79.9 73.6	3 4	-2 11	-0.7 2.8	0 6	0	176 252	4, 14 7
Sept 21 KC	Ĺ	S	43	21	48.8	205	4.8	1	0	30	4	14	70.4	1	9	9.0	9	0	214	1
Sept 28 @ Oak	W	S	31	23	74.2	278	9.0	2	1	35	0	0	109.3	5	35	7.0	18	0	313	13, 18
Oct 12 GB	L	S	31	20	64.5	244	7.9	2	2	25	1	7	83.3	3	49	16.3	40	0	293	11, 5
Oct 19 @ Chi Oct 26 @ Jax	W	S S	32 29	25 16	78.1 55.2	277 196	8.7 6.8	2	0 1	26 50	4	21 18	123.6 73.3	6 5	48 48	8.0 9.6	30 30	0	325 244	13, 10 3
Nov 2 SD	W	S	34	24	70.6	288	8.5	3	0	38	0	0	125.6	4	47	11.8	22	0	335	6, 21, 14
Nov 9 @ Det	L	S	38	27	71.1	207	5.4	1	1	20	3	29	81.8	2	0	0.0	3	0	207	3
Nov 13 Buf	W	S S	34	26	76.5	240	7.1	2	0	32 21	5 1	35	114.8	4	16	4.0	15	0 1	256	7, 8
Nov 23 @ Den Dec 1 @ NYJ	W	S	36 35	26 25	72.2 71.4	228 235	6.3 6.7	0	1	25	2	12 18	104.9 77.7	4	15 13	3.8 3.3	8 10	0	243 248	1r, 10, 5, 1
Dec 7 Bal	Ľ	S	33	23	69.7	227	6.9	1	0	27	6	41	98.9	2	6	3.0	7	0	233	3
Dec 14 @ NE	L	S	47	29	61.7	346	7.4	1	2	50	4	38	73.5	3	21	7.0	15	0	367	32
Dec 21 Min	W	S S	47 39	35	74.5	396	8.4	4	1 0	41	1 7	13	118.8	6	-5 0	-0.8	5	0	391	14, 16, 7, 3
Dec 28 NYJ Totals	8-8	16/16	590	23 <b>392</b>	59.0 <b>66.4</b>	259 <b>4,045</b>	6.6 <b>6.9</b>	27	12	33 <b>50</b>	46	51 <b>337</b>	87.4 <b>92.8</b>	<b>56</b>	311	0.0 <b>5.6</b>	40	1	259 <b>4,356</b>	23
0045 Mi						,													,	DUOU DAGO
2015 Miami Dolphins Date Opp	W/L	P/S	Att	Cmp	P. Pct	ASSING Yds \	/ds/Att	TD	Int	Lg	Sk	Lst	Rating	Att	R! Yds	USHING Avg	Lg	TD	COMBINED Yards	RUSH + PASS Touchdowns
Sept 13 @ Was	W	S	34	22	64.7	226	6.6	1	0	27	3	44	93.5	3	7	2.3	5	0	233	3
Sept 20 @ Jax	L	S	44	30	68.2	359	8.2	2	0	48	2	15	108.0	3	17	5.7	9	0	376	10, 5
Sept 27 Buf Oct 4 NYJ	L	S S	49 44	26 19	53.1 43.2	297 198	6.1 4.5	2	3 2	46t 42	2	8 31	59.7 53.0	1 1	-1 4	-1.0 4.0	-1 4	0	296 202	21, 46 8, 10
Oct 18 @ Ten	W	S	29	22	75.9	266	9.2	2	2	38	2	12	97.8	2	14	7.0	10	0	280	2, 12
Oct 25 Hou	W	S	19	18	94.7	282	14.8	4	0	54t	4	41	158.3	1	3	3.0	3	0	285	53, 50, 10, 54
Oct 29 @ NE	L	S	44	28	63.6	300	6.8	0	2	29	5	45	64.6	2	-1	-0.5	0	0	299	
Nov 8 @ Buf Nov 15 @ Phi	L W	S S	35 36	26 21	74.3 58.3	307 217	8.8 6.0	0 2	0	46 43	2 4	27 27	100.5 94.3	2 2	3 -2	1.5 -1.0	3 -1	0	310 215	13, 4
Nov 22 Dal	L	S	24	13	54.2	188	7.8	2	1	47	3	48	90.3	3	13	4.3	7	0	201	12, 29
Nov 29 @ NYJ	L	S	58	33	56.9	351	6.1	3	1	40	3	30	84.8	0	0	0.0	-	0	351	5, 5, 33
Dec 6 Bal	W	S	19	9	47.4	86	4.5	1	0	38t	1	4	78.0	1	11	11.0	11	0	97	38
Dec 14 NYG Dec 20 @ SD	L	S S	41 34	25 20	61.0 58.8	236 216	5.8 6.4	1	0	47t 35	1	1 29	85.0 77.6	3	24 4	6.0 1.3	12 2	0 1	260 220	47 1r
Dec 27 Ind	Ĺ	S	38	26	68.4	329	8.7	0	1	49	6	50	84.2	1	28	28.0	28	0	357	"
Jan 3 NE	W	S	38	25	65.8	350	9.2	2	0	46	1	8	112.8	3	17	5.7	19	0	367	15, 2
Totals	6-10	16/16	586	363	61.9	4,208	7.2	24	12	54t	45	420	88.7	32	141	4.4	28	1	4,349	
2016 Miami Dolphins	14/0	D/0		•		ASSING							D 41	ييد ا		USHING				RUSH + PASS
Date Opp Sept 11 Sea	W/L	<b>P/S</b> S	<b>Att</b> 29	<b>Cmp</b> 16	<b>Pct</b> 55.2	186	/ds/Att 6.4	<b>TD</b> 0	Int 0	<b>Lg</b> 50	<b>Sk</b> 5	<b>Lst</b> 36	Rating 74.8	Att 5	<b>Yds</b> 17	<b>Avg</b> 3.4	<b>Lg</b> 11	<b>TD</b>	Yards 203	Touchdowns 2r
Sept 18 NE	Ĺ	S	45	32	71.1	387	8.6	2	2	33	0	0	93.5	6	35	5.8	17	0	422	24,12
Sept 25 Cle	W	S	39	25	64.1	319	8.2	3	2	42t	1	8	93.9	1	2	2.0	2	0	321	26, 42, 10
Sept 29 Cin Oct 9 Ten	L	S	25	15	60.0	189	7.6 10.6	1	1	74t	5	29	80.3	0	0	0.0	-	0	189	74
Oct 9 Ten Oct 16 Pit	W	S S	18 32	12 24	66.7 75.0	191 252	7.9	0	2	58 53	6 0	42 0	62.3 97.4	0 2	0	0.0 1.5	4	0	191 255	
Oct 23 Buf	W	S	25	15	60.0	204	8.2	1	0	66t	1	6	99.4	6	21	3.5	13	0	225	66
Nov 6 NYJ	W	S	28	17	60.7	149	5.3	1	0	24	1	12	86.8	2	-3	-1.5	-1	0	146	1
Nov 13 SD Nov 20 LAR	W	S S	24 34	17 24	70.8 70.6	240 172	10.0 5.1	2	0 1	56 15	1 4	9 30	130.6 89.3	3 2	16 19	5.3 9.5	18 10	0	256 191	39, 18
Nov 20 LAR Nov 27 SF	W	S	30	20	70.6 66.7	285	9.5	3	0	46	2	30 22	130.6	6	34	9.5 5.7	17	0	319	10, 9 16, 43, 15
Dec 4 Bal	L	S	40	29	72.5	226	5.7	1	3	26	2	11	63.1	1	0	0.0	0	0	226	8
Dec 11 Ari	W	S	20	15	75.0	195	9.8	3	1	71	1	11	124.0	5	20	4.0	12	0	215	28, 7, 3
Dec 17 @ NYJ Dec 24 @ Buf	W	IA IA																		
Jan 1 NE	L	IA																		
Totals	10-6	13/13	389	261	67.1	2,995	7.7	19	12	74t	29	216	93.5	39	164	4.2	18	1	3,159	
Playoffs Jan 8 @ Pit	L	IA																		
Totals	0-1	0/0	0	0	0.0	0	0.0	0	0	0	0	0	0.0	0	0	0.0	0	0	0	
2017 Miami Dolphins					P	ASSING									R	USHING			COMBINED	RUSH + PASS
Date Opp	W/L	P/S	Att	Cmp	Pct	Yds \	ds/Att	TD jured Re	Int	Lg	Sk	Lst	Rating	Att	Yds	Avg	Lg	TD	Yards	Touchdowns
Totals	0-0	0/0	0	0	0.0	0	0.0	0	0	0	0	0	0.0	0	0	0.0	0	0	0	

						RY	AN	TAN	INE	HIL	L'S	GA	ME	-BY	-GAI	ИΕ	CO	NT.				
2018 Mia	mi D	olphins					Р	ASSING									RI	USHING			COMBINE	D RUSH + PASS
Date		Орр	W/L	P/S	Att	Cmp	Pct		/ds/Att	TD	Int	Lg	Sk	Lst	Rating	Att	Yds	Avg	Lg	TD	Yards	Touchdowns
Sept 9		Ten	W	S	28	20	71.4	230	8.2	2	2	75t	1	8	89.9	4	4	1.0	4	0	234	10, 75
Sept 16		NYJ	W	S	23	17	73.9	168	7.3	2	0	29t	4	46	123.1	8	44	5.5	20	0	212	29, 19
Sept 23 Sept 30		Oak NE	W L	S S	23 20	17 11	73.9 55.0	289 100	12.6 5.0	3 0	0 1	74t 22	1 2	9 19	155.3 47.9	3	26 0	8.7 0.0	18 0	0	315 100	34, 18, 74
Oct 7		Cin	L	S	35	20	57.1	185	5.3	1	2	22t	3	16	57.4	3	17	5.7	9	0	202	22
Oct 14		Chi	W	IA	00		01.1	100	0.0		-		Ů	10	01.1			0.1	Ů	Ů	202	
Oct 21		Det	L	IA																		
Oct 25	@	Hou	L	IA																		
Nov 4		NYJ	W	IA																		
Nov 11 Nov 25	@	GB Ind	L L	IA S	25	17	68.0	204	8.2	2	0	74	1	3	119.4	3	14	4.7	9	0	218	33, 74
Dec 2		Buf	W	S	23	16	66.7	137	5.7	3	1	18	3	22	103.6	3	-5	-1.7	-1	0	132	18, 3, 13
Dec 9		NE	W	S	19	14	73.7	265	13.9	3	0	69	4	36	155.2	1	13	13.0	13	0	278	7, 23, 69
Dec 16		Min	L	S	24	11	45.8	108	4.5	0	0	18	9	71	59.0	1	1	1.0	1	0	109	, ,,,,,,
Dec 23		Jax	L	S	22	15	68.2	146	6.6	1	1	31	3	25	82.8	3	22	7.3	12	0	168	4
Dec 30		Buf	L	S	31	18	58.1	147	4.7	0	2	19	4	24	43.3	2	9	4.5	12	0	156	
Totals			7-9	11/11	274	176	64.2	1,979	7.2	17	9	75t	35	279	92.7	32	145	4.5	20	0	2,124	
2019 Ten	ness			D/C	Ast	C		ASSING	/do/14**	TD	lm#	۱	OI-	ام ا	Dotin	A st		USHING	٦٠	TD	1	D RUSH + PASS
Date Sept 8	@	Opp Cle	W/L W	<b>P/S</b>	Att 0	Cmp 0	Pct	Yds Y	/ds/Att	<b>TD</b> 0	Int 0	<b>Lg</b> 0	<b>Sk</b>	Lst 0	Rating	Att 2	<b>Yds</b> -2	<b>Avg</b> -1.0	<b>Lg</b> -1	<b>TD</b> 0	Yards -2	Touchdowns
Sept 15	٠	Ind	L	DNP	U	U		U		J	J	J	J	U			_	1.0	'	J	-	
Sept 19	@	Jax	L	DNP																		
Sept 29	@	Atl	W	DNP																		
Oct 6		Buf	L	DNP	40	40	04.0	444	0.0	0		0.5	,	0.5	70.4		0	0.0	•	0	450	
Oct 13 Oct 20	@	Den LAC	L W	p S	16 29	13 23	81.3 79.3	144 312	9.0 10.8	0 2	1	25 38	4	35 17	78.1 120.1	1 5	6 7	6.0 1.4	6 6	0	150 319	0 5
Oct 20		TB	W	S	33	23 21	63.6	193	5.8	3	0	36 26	3	17	109.8	4	-3	-0.8	1	0	190	8, 5 5, 6, 8
Nov 3	@	Car	Ľ	S	39	27	69.2	331	8.5	1	2	35	4	21	82.3	4	38	9.5	25	1	369	23, 10r
Nov 10	_	KC	W	S	19	13	68.4	181	9.5	2	0	52	4	35	133.9	3	37	12.3	18	0	218	9, 23
Nov 24		Jax	W	S	18	14	77.8	259	14.4	2	0	65t	1	7	155.8	7	40	5.7	21t	2	299	21r, 1, 65, 3r
Dec 1	@	Ind	W	S	22	17	77.3	182	8.3	2	0	40t	6	44	131.3	4	5	1.3	8	0	187	13, 40
Dec 8	@	Oak	W L	S S	27	21	77.8 61.1	391	14.5	3	1	91t	0 2	0	140.4	4	19	4.8	10	0	410	91, 16, 17
Dec 15 Dec 22		Hou NO	L	S	36 27	22 17	63.0	279 272	7.8 10.1	2	0	60 41t	5	10 24	92.2 133.6	3	10 8	3.3 8.0	10 8	0	289 280	1r, 5 41, 36, 7
Dec 29	@	Hou	W	S	20	13	65.0	198	9.9	2	0	51t	0	0	130.8	5	20	4.0	19	0	218	51, 1
Totals Playoffs			9-7	12/10	286	201	70.3	2,742	9.6	22	6	91t	31	212	117.5	43	185	4.3	25	4	2,927	
Jan 4	@	NE	W	S	15	8	53.3	72	4.8	1	1	22	1	5	61.0	4	11	2.8	5	0	83	12
Jan 11	@	Bal	W	S	14	7	50.0	88	6.3	2	0	45t	1	8	109.5	6	13	2.2	9	1	101	12, 45, 1r
Jan 19	@	KC	L	S	31	21	67.7	209	6.7	2	0	37	3	27	108.1	3	11	3.7	6	0	220	1, 22
Totals			2-1	3/3	60	36	60.0	369	6.2	5	1	45t	5	40	98.5	13	35	2.7	9	1	404	
2020 Ten	ness							ASSING										USHING				D RUSH + PASS
Date Sept 14	@	Opp Den	W/L W	<b>P/S</b> S	Att	<b>Cmp</b> 29	Pct 67.4	Yds \ 249	/ds/Att 5.8	<b>TD</b> 2	Int 0	<b>Lg</b> 23	<b>Sk</b>	Lst 2	Rating 97.9	Att 3	Yds 14	Avg	<b>Lg</b> 11	<b>TD</b> 0	Yards 263	Touchdowns
Sept 14 Sept 20	w	Jax	W	S	43 24	29 18	75.0	239	5.8 10.0	4	0	63	1	8	97.9 145.7	4	12	4.7 3.0	8	0	251	1, 1 13, 9, 4, 18
Sept 27	@	Min	W	S	37	23	62.2	321	8.7	0	1	61	1	11	78.8	4	9	2.3	10	0	330	10, 0, 7, 10
Oct 13		Buf	W	S	28	21	75.0	195	7.0	3	0	20	0	0	129.3	4	42	10.5	23	1	237	16, 10r, 4, 7
Oct 18		Hou	W	S	41	30	73.2	366	8.9	4	1	53	2	22	122.6	0	0	-	0	0	366	7, 6, 22, 7
Oct 25	@	Pit	L	S	30	18	60.0	220	7.3	2	0	73t	2	10	104.9	2	5	2.5	4	0	225	4,73
Nov 1 Nov 8	@	Cin Chi	L W	S S	30 21	18 10	60.0 47.6	233 158	7.8 7.5	2	1	27 40	1	10 22	92.8 104.9	2 3	20 3	10.0 1.0	15 5	0	253 161	9, 12 40, 2
Nov 6 Nov 12		Ind	L VV	S	27	15	55.6	147	7.5 5.4	1	0	21	3 1	10	83.4	2	9	4.5	5 5	0	156	40, 2 5
Nov 22	@	Bal	W	S	31	22	71.0	259	8.4	2	1	50	2	16	104.1	4	35	8.8	21	0	294	1, 14
Nov 29	@	Ind	W	S	22	13	59.1	221	10.0	1	0	69t	1	1	108.3	2	3	1.5	2	1	224	69, 1r
Dec 6	_	Cle	L	S	45	29	64.4	389	8.6	3	1	43	3	20	104.8	0	0	-	0	0	389	17, 22, 8
Dec 13	@	Jax	W	S	24	19	79.2	212	8.8	2	0	37t	1	7	131.3	0	0	7.0	17+	0	212	37, 5
Dec 20 Dec 27	@	Det GB	W L	S S	27 24	21 11	77.8 45.8	273 121	10.1 5.0	3 1	0 2	75t 19	1 2	5 17	145.8 40.5	3	21 55	7.0 18.3	17t 45t	2 1	294 176	75, 17r, 3r, 2, 3 12, 45r
Jan 3	@	Hou	W	S	24 27	18	45.6 66.7	216	5.0 8.0	1	0	52	2	12	103.3	7	38	5.4	401 11	2	254	4, 5r, 5r
Totals			11-5	16/16	481	315	65.5	3,819	7.9	33	7	75t	24	173	106.5	43	266	6.2	45t	7	4,085	.,,
Playoffs Jan 10		Bal	ı	S	26	18	69.2	165	6.3	1	1	35	1	7	83.0	2	6	3.0	4	0	171	
Totals		שמ	0-1	1/1	26	18	69.2	165	6.3	1	1	35	1	7	83.0	2	6	3.0	4	0	171	

						RY	ΆN	TAN	INE	HIL	L'S	GA	ME	-BY	-GAI	ИΕ	CO	NT.				
2021 Teni	ness	e Titans	5				Р	ASSING									R	USHING			COMBINED	RUSH + PASS
Date		Орр	W/L	P/S	Att	Cmp	Pct		/ds/Att	TD	Int	Lg	Sk	Lst	Rating	Att	Yds	Avg	Lg	TD	Yards	Touchdowns
Sept 12 Sept 19	@	Ari Sea	L W	S S	35 40	21 27	60.0 67.5	212 347	6.1 8.7	1	1	39 51	6 3	56 27	74.9 94.5	2 4	17 27	8.5 6.8	16 19	1	229 374	1r, 13
Sept 19 Sept 26	w	Ind	W	S	27	18	66.7	197	7.3	3	2	26	1	9	94.3	5	56	11.2	28	0	253	6, 18, 10
Oct 3	@	NYJ	L	S	49	30	61.2	298	6.1	1	0	27	7	45	85.2	3	9	3.0	7	0	307	2
Oct 10	@	Jax	W	S	22	14	63.6	197	9.0	1	0	26	3	13	107.6	3	21	7.0	8	0	218	14
Oct 18 Oct 24		Buf KC	W	S S	29 27	18 21	62.1 77.8	216 270	7.4 10.0	0 1	1	48 46	0 1	0 9	70.5 105.2	2 2	3 6	1.5 3.0	4t 4	1	219 276	4r 24, 2r
Oct 24	@	Ind	W	S	33	23	69.7	265	8.0	3	2	57t	3	18	98.7	2	26	13.0	13	0	291	6, 57, 5
Nov 7	@	LAR	W	S	27	19	70.4	143	5.3	1	1	16	3	18	79.7	2	3	1.5	2	1	146	2, 1r
Nov 14		NO	W	S	27	19	70.4	213	7.9	1	0	50	2	15	105.9	5	1	0.2	2	1	214	1r, 2
Nov 21 Nov 28	@	Hou NE	L	S S	52 21	35 11	67.3 52.4	323 93	6.2	1	4	46 24	2	6 8	58.4	2 5	3 24	1.5	3 11	0	326	18 1
Dec 12	w	Jax	W	S	31	20	64.5	93 191	4.4 6.2	0	0	24	4	30	60.2 81.5	4	29	4.8 7.3	17	1	117	5r
Dec 19	@	Pit	L	S	32	23	71.9	153	4.8	0	1	18	4	36	68.9	5	18	3.6	11	1	171	1r
Dec 23		SF	W	S	29	22	75.9	209	7.2	1	0	42	4	21	106.8	3	22	7.3	23	0	231	18
Jan 2	@	Mia	W	S	18	13	72.2	120	6.7	2	0	28	1	10	127.1	4	7	1.8	5	0	127	1, 15
Jan 9 Totals	@	Hou	W 12-5	S 17/17	32 <b>531</b>	23 <b>357</b>	71.9 <b>67.2</b>	287 <b>3,734</b>	9.0 <b>7.0</b>	21	0 14	36 <b>57t</b>	1 47	6 <b>327</b>	138.9 <b>89.6</b>	2 <b>55</b>	-2 <b>270</b>	-1.0 <b>4.9</b>	-1 <b>28</b>	<u>0</u> 7	285 <b>4,004</b>	5, 14, 4, 3
Playoffs				,	001	001	07.2	0,104	1.0			011	71	021	00.0		2.0	7.0	20	•	4,004	
Jan 22		Cin	L	S	24	15	62.5	220	9.2	1	3	41	1	7	66.7	3	12	4.0	8	0	232	33
Totals			0-1	1/1	24	15	62.5	220	9.2	1	3	41	1	7	66.7	3	12	4.0	8	0	232	33
2022 Teni	ness	e Titans	i				Р	ASSING									RI	USHING			COMBINED	RUSH + PASS
Date		Орр	W/L	P/S	Att	Cmp	Pct		/ds/Att	TD	Int	Lg	Sk	Lst	Rating	Att	Yds	Avg	Lg	TD	Yards	Touchdowns
Sept 11	_	NYG	L	S	33	20	60.6	266	8.1	2	0	31	1	0	106.4	2	7	3.5	9	0	273	7, 23
Sept 19	@	Buf LV	L W	S S	20	11	55.0 70.4	117 264	5.9	0 1	2	19	2	16	32.7	1 1	2	2.0	2	0 1	119	0.4=
Sept 25 Oct 2	@	Ind	W	S	27 21	19 17	81.0	137	9.8 6.5	2	0	41 23	3	12 21	98.4 125.6	4 5	9	0.5 1.8	ა 9	0	266 146	2, 1r 7, 8
Oct 9	@	Was	W	S	25	15	60.0	181	7.2	1	0	61	5	45	95.6	3	3	1.0	2	0	184	13
Oct 23		Ind	W	S	20	13	65.0	132	6.6	0	0	27	2	16	83.8	4	6	1.5	8	0	138	
Oct 30	@	Hou	W	IA																		
Nov 6 Nov 13	@	KC Den	L W	IA S	36	19	52.8	255	7.1	2	0	63t	1	11	94.1	2	12	6.0	11	0	267	9, 63
Nov 17	@	GB	W	S	27	22	81.5	333	12.3	2	1	51	3	17	127.3	3	-3	-1.0	-1	0	330	14, 16
Nov 27		Cin	L	S	34	22	64.7	291	8.6	0	0	69	1	10	91.7	2	9	4.5	5	0	300	
Dec 4	@	Phi	L	S S	22	14	63.6	141	6.4	1	0	41	6	35 27	97.0	3 2	34	11.3	17	0	175	25
Dec 11 Dec 18	@	Jax LAC	L	S	38 22	25 15	65.8 68.2	254 165	6.7 7.5	2	1	27 37	4	28	91.3 71.2	3	16 1	8.0 0.3	8 1t	0	270 166	10, 2 1r
Dec 24	_	Hou	L	IA						•	•	-	•				•			•		
Dec 29	_	Dal	L	IR																		
Jan 7 Totals	@	Jax	7-10	IR <b>12/12</b>	325	212	65.2	2,536	7.8	13	6	69	33	238	94.6	34	98	2.9	17	2	2,634	
Totals			7-10	12/12	323	212	00.2	2,000	7.0	13	Ū	03	33	200	37.0	54	30	2.5	"	-	2,004	
2023 Teni	ness							ASSING								1		USHING				RUSH + PASS
Date Sept 10	@	Opp NO	W/L	P/S	Att	Cmp	Pct 47.1		/ds/Att	TD	Int	<b>Lg</b> 46	Sk	Lst	Rating 28.8	Att	Yds	Avg	<b>Lg</b> 2	TD	Yards 203	Touchdowns
Sept 10 Sept 17	w	LAC	L W	S S	34 24	16 20	83.3	198 246	5.8 10.3	0 1	3 0	70	3 5	17 46	123.3	3	5 12	1.7 12.0	12t	0 1	258	12r, 4
Sept 24	@	Cle	Ĺ	S	25	13	52.0	104	4.2	0	0	33	5	36	62.8	0	0	-	0	0	104	121, 1
Oct 1		Cin																				
Oct 8	@	Ind																				
Oct 15 Oct 29		Bal Atl																				
Nov 2	@	Pit																				
Nov 12	@	TB																				
Nov 19	@	Jax																				
Nov 26 Dec 3		Car Ind																				
Dec 11	@	Mia																				
Dec 17		Hou																				
Dec 24	@	Sea																				
Dec 31 Jan 6/7	w	Hou Jax																				
Totals		- Jun	1-2	3/3	83	49	59.0	548	6.6	1	3	70	13	99	67.7	4	17	4.3	12t	1	565	

					RYAI	NAT N	NEHIL	L'S	NFL	STA	ATIS	TICS						
REGU	JLAR S	EASON				PASSI	NG								RUS	SHING		
Year	Team	GP/GS	Att	Cmp	Pct	Yds	Yd/Att	TD	INT	Lg	Sk	Yds	Rat	Att	Yds	Avg	Lg	TD
2012	MIA	16/16	484	282	58.3	3,294	6.8	12	13	80t	35	234	76.1	49	211	4.3	31	2
2013	MIA	16/16	588	355	60.4	3,913	6.7	24	17	67	58	399	81.7	40	238	6.0	48	1
2014	MIA	16/16	590	392	66.4	4,045	6.9	27	12	50	46	337	92.8	56	311	5.6	40	1
2015	MIA	16/16	586	363	61.9	4,208	7.2	24	12	54t	45	420	88.7	32	141	4.4	28	1
2016	MIA	13/13	389	261	67.1	2,995	7.7	19	12	74t	29	216	93.5	39	164	4.2	18	1
2017	MIA	0/0					Ir	njured	Reser	ve								
2018	MIA	11/11	274	176	64.2	1,979	7.2	17	9	75t	35	279	92.7	32	145	4.5	20	0
2019	TEN	12/10	286	201	70.3	2,742	9.6	22	6	91t	31	212	117.5	43	185	4.3	25	4
2020	TEN	16/16	481	315	65.5	3,819	7.9	33	7	75t	24	173	106.5	43	266	6.2	45t	7
2021	TEN	17/17	531	357	67.2	3,734	7.0	21	14	57t	47	327	89.6	55	270	4.9	28	7
2022	TEN	12/12	325	212	65.2	2,536	7.8	13	6	69	33	238	94.6	34	98	2.9	17	2
2023	TEN	3/3	83	49	59.0	548	6.6	1	3	70	13	99	67.7	4	17	4.3	12t	1_
	Totals	148/146	,	,		33,813	7.3	213	111	91t	396	2,934	91.4	427	2,046	4.8	48	27
Regu	lar Seas	son Care	er reco	ord as s	tarter:	79-67 (.5	(41); <b>Pla</b> y	yoffs:	2-3 (.4	100)								

PLAY	OFFS					PASSI	NG								RUS	SHING		
Year	Team	GP/GS	Att	Cmp	Pct	Yds	Yd/Att	TD	INT	Lg	Sk	Yds	Rat	Att	Yds	Avg	Lg	TD
2019	TEN	3/3	60	36	60.0	369	6.2	5	1	45t	5	40	98.5	13	35	2.7	9	1
2020	TEN	1/1	26	18	69.2	165	6.3	1	1	35	1	7	83.0	2	6	3.0	4	0
2021	TEN	1/1	24	15	62.5	220	9.2	1	3	41	1	7	66.7	3	12	4.0	8	0
NFL T	otals	5/5	110	69	62.7	754	6.9	7	5	45t	7	54	85.2	18	53	2.9	9	1

#### Single-Game Highs

Attempts - 58 at N.Y. Jets (11/29/15)

Completions - 35 (Twice, last vs. Houston 11/21/21)

Passing Yards - 431 at Arizona (9/30/12)

Touchdown Passes - 4 (Five times, last at Houston 1/9/22)

Long Completion - 91t at Oakland (12/8/19)

Completion Percentage - 83.3 vs. L.A. Chargers (9/17/23)

Passer Rating - 155.3 - vs. Oakland (9/23/18)

Rushes - 8 (Twice, last at N.Y. Jets 9/16/18)

Rushing Yards - 56 (Twice, last vs. Indianapolis 9/26/21)

Long Rush - 48 at Pittsburgh (12/8/13)

Rushing Touchdowns - 2 (Three times, last at Houston 1/3/21)

#### **Additional Statistics**

Receptions - 1 for -4 yards (2014), 1 for 9 yards (2015), 1 for 3 yards with 1 touchdown (2018), 1 for 0 yards (2020)

Misc. Tackles - 1 (2012), 2 (2013), 3 (2014), 4 (2015), 1 (2018), 2 (2019), 3 (2021), 2 (2022)

Fumble Recoveries - 1 (2012), 3 (2013), 4 (2014), 5 (2015), 3 (2016), 1 (2019), 3 (2020), 1 (2021)

Two-Point Conversions - 1 rush (2019), 1 pass, 1 rush (2020)

#### **Playoff Single-Game Highs**

Attempts - 31 at Kansas City (1/19/20)

Completions - 21 at Kansas City (1/19/20)

Passing Yards - 220 vs. Cincinnati (1/22/22)

Touchdown Passes - 2 (Twice, last at Kansas City 1/19/20)

Long Completion - 45t at Baltimore (1/11/20)

Rushes - 6 at Baltimore (1/11/20)

Rushing Yards - 13 at Baltimore (1/11/20)


Long Rush - 9 at Baltimore (1/11/20)

Rushing Touchdowns - 1 at Baltimore (1/11/20)

#### Additional Career Playoff Statistics

Fumble Recoveries - 1 (2019)

Misc. Tackles - 1 (2021)



**DEFENSIVE TACKLE • 6'2" • 304 LBS** 

COLLEGE: FLORIDA INTERNATIONAL • ACQUIRED: FREE AGENT - 2020 NFL EXPERIENCE (NFL/TITANS): 4/4 • HOMETOWN: PHILADELPHIA, PA

GAMES PLAYED/GAMES STARTED: 37/30 (PLAYOFFS: 0/0)

PRO: The Titans signed Teair Tart (first name pronounced "tee-AIR") as a rookie free agent following the 2020 NFL Draft. In his first three NFL seasons, he participated in 34 games with 27 starts, including a career-high 16 starts in 2022. Prior to entering the NFL, the 6-foot-2-inch, 304-pounder appeared in 23 games with 10 starts over two seasons at Florida International (2018-19), where he totaled 51 tackles, 19.0 tackles for loss, six sacks, one pass defensed, five quarterback pressures and two forced fumbles.

#### **CAREER HIGHLIGHTS:**

• In 2022, Tart recorded a career-high 16 starts and also established career-best totals with 34 tackles, 1.5 sacks, 22 quarterback pressures, five tackles for loss, one interception, six passes defensed and one fumble recovery.

#### **TITANS TIDBITS:**

- Tart traveled an unlikely road to the NFL. He played two years of high school basketball in his hometown of Philadelphia, Pa., at Palmer Leadership Learning Partners Charter School—a school that did not have a football program. Prior to his junior year, West Philadelphia High School's defensive coordinator, Karl Patrick, saw Tart playing in a basketball tournament and eventually convinced him to transfer and begin playing football for the first time in his life. Two years later, Tart continued his football career at ASA College in New York but left six games into his first season after an older brother, Rasheed Spencer, was tragically killed in a motorcycle accident. Time passed, and Tart headed to Valley Forge (Pa.) Military Academy, followed by stops at East Mississippi Community College and Ellsworth (Iowa) Community College before finding a home for his final two collegiate campaigns at Florida International.
- · Tart is the second youngest of 11 children in his family.

#### **CAREER TRANSACTIONS:**

- The Philadelphia, Pa., native was signed by the Titans as a rookie free agent on May 7, 2020.
- · Waived by the Titans on Sept. 5, 2020 and signed to the practice squad
- Signed by the Titans to their active roster from the practice squad on Nov. 7, 2020.

#### **SEASON RECAPS:**

#### 2023 (3/3):

- At New Orleans (9/10), started at nose tackle and notched five tackles, including a stop for loss. Shot through the line and stonewalled Jamaal Williams for a three-yard loss on a rush off left guard in the third quarter.
- · Against L.A. Chargers (9/17), collected two tackles, including a stop for loss and a quarterback pressure. Teamed with Kyle Peko to stonewall Joshua Kelley for no gain on a rush up the middle late in the third quarter. Shot through the line and stuffed Kelley for a two-yard loss on a rush up the middle in the fourth stanza.
- At Cleveland (9/24), tallied three tackles, a stop for loss and two quarterback pressures. Bursted through the line and stuffed Jerome Ford for a five-yard loss on a rush in the fourth quarter.

2022 (16/16): Started a career-high 16 games at nose tackle and registered 34 tackles, 1.5 sacks, 22 quarterback pressures, five stops for loss, an interception, six passes defensed and a fumble recovery. Was inactive for one contest. Led the team in quarterback pressures once (vs. DAL). Led or tied for the team lead in passes defensed three times (vs. LV, at IND, at WAS). Led or tied for the team lead in sacks twice (vs. DAL,

at JAX).

- Against N.Y. Giants (9/11), started at nose tackle and posted two tackles with two quarterback pressures.
- At Buffalo (9/19), started at nose tackle and collected a tackle for loss and a quarterback pressure. Stonewalled Devin Singletary for a five-yard loss on a rush off left guard in the second quarter.
- At Indianapolis (10/2), started at nose tackle and tied a then career-high with three tackles, including his first career interception, another pass defensed and a quarterback pressure. Helped limit Jonathan Taylor to just 42 rushing yards on 20 carries in the victory. Batted down a pass intended for Taylor early in the first quarter. Tipped a Matt Ryan pass and caught his own deflection for his first career interception midway through the second quarter. Became the first Titans defensive lineman with an interception since 2010. Stuffed Taylor for no gain on a rush off right tackle in the final stanza.
- At Washington (10/9), started at nose tackle and recorded three tackles, a quarterback pressure and a team-best two passes defensed. Batted down a pass intended for Cole Turner late in the first quarter. Stuffed Brian Robinson for no gain on a rush off right guard in the third quarter. Helped preserve the victory by breaking up a pass intended for J.D. McKissic at the goal-line late in the fourth quarter.
- · Against Indianapolis (10/23), started at nose tackle and registered a career-best three quarterback pressures.
- At Houston (10/30), notched a then career-high four tackles, with a stop for loss and a quarterback pressure. Chased down O.J. Howard for no gain on a tight end screen in the opening stanza. Halted a Texans' drive by stuffing Dameon Pierce for a three-yard loss on a third-and-one rush in the second quarter.
- Against Houston (12/24), notched four tackles, including a stop for loss, a pass defensed and a quarterback pressure. Batted down a pass at the line of scrimmage that was intended for Brandin Cooks in the first quarter. Teamed with Jeffery Simmons to stuff Royce Freeman for a one-yard loss on a rush up the middle in the fourth quarter.
- Against Dallas (12/29), collected a career-high six tackles, including his first career half sack, a team-best four quarterback pressures and his first career fumble recovery. Teamed with Jack Gibbens to stuff Ezekiel Elliott for no gain on a rush off left guard in the opening stanza. Recovered a Dak Prescott botched snap in the second quarter. Teamed with DeMarcus Walker to drop Dak Prescott for an eight-yard sack in the fourth quarter.
- At Jacksonville (1/7), totaled three tackles, including his first career full sack, another stop for loss and two quarterback pressures. Stuffed JaMycal Hasty for a one-yard loss on a rush up the middle in the second quarter. Dropped Trevor Lawrence for a nine-yard sack in the final stanza.

2021 (11/10, 0/0): Saw action in 11 games with 10 starts at nose tackle and registered 16 tackles, including three quarterback pressures and two stops for loss. Was inactive for six regular season games and the postseason

- At Seattle (9/19), started at nose tackle and posted two tackles. Teamed with David Long Jr. to stonewall Chris Carson for a one-yard loss on a rush off right tackle in the third quarter.
- Against Indianapolis (9/26), started at nose tackle and tallied a tackle with a quarterback pressure.
- At N.Y. Jets (10/3), started at nose tackle and notched two tackles, including a stop for loss. Stuffed Tevin Coleman for a one-yard loss on a rush off left tackle late in the second quarter.
- At Jacksonville (10/10), started at nose tackle. Shot through the line and disrupted Carlos Hyde resulting in a three-yard loss on a fourth-and-goal

rush from the one-yard line in the fourth quarter.

- At L.A. Rams (11/7), started at nose tackle and tallied two tackles. Combined with Nick Dzubnar to stuff Sony Michel for no gain on a rush up the middle late in the fourth quarter.
- Against Houston (11/21), started at nose tackle and totaled three tackles, including a stop for loss and a quarterback pressure. Stonewalled David Johnson for a three-yard loss on a rush up the middle in the second stanza. Teamed with Jayon Brown to stuff Rex Burkhead for no gain on a rush up the middle in the third quarter.
- Against San Francisco (12/23), returned to the lineup as a starter at defensive end after missing three games.

**2020 (7/1, 0/0):** Played in seven games with one start at defensive end as a rookie and registered five tackles, two quarterback pressures, a stop for loss and a pass defensed. Was suspended by the league for one contest. Missed two games, including the postseason contest while on the reserve/COVID-19 list. Spent the first seven weeks of the season on the team's practice squad. Tied for the team lead in passes defensed once in 2020 (vs. IND). Made his NFL debut against Chicago (11/8/20). Made his first career NFL start on the defensive front at Green Bay (12/27/20).

- Against Chicago (11/8), saw action in his first NFL contest as a reserve at defensive tackle and tallied a quarterback pressure.
- Against Indianapolis (11/12), played as a reserve at defensive tackle and collected a pass defensed. Tipped a pass intended for Nyheim Hines at the line of scrimmage in the second quarter.
- At Indianapolis (11/29), played as a reserve at defensive tackle and recorded a tackle and a quarterback pressure. Shot through the line and dropped Nyheim Hines for no gain on a rush off right tackle in the fourth quarter.
- Against Detroit (12/20), played as a reserve on the defensive front and produced a tackle for loss. Stuffed Matthew Stafford for a one-yard loss after a botched shotgun snap in the fourth quarter.
- At Green Bay (12/27), made his first career NFL start at defensive end and registered two tackles. Combined with Matt Dickerson to stop Aaron Jones for no gain on a rush off right guard in the third stanza.

#### **COLLEGE:**

- Appeared in 23 games with 10 starts over two seasons at Florida International and totaled 51 tackles, 19.0 tackles for loss, six sacks, one pass defensed, five quarterback pressures and two forced fumbles. Played at Ellsworth (Iowa) Community College in 2017 and ASA (N.Y.) College in 2016.
- As a senior (2019), appeared in 11 games and made eight starts. Tallied

32 tackles, a team-leading 12.0 tackles for loss, two sacks and one forced fumble.

- As a junior (2018), saw action in 12 games and made two starts. Posted 19 tackles, a team-high-tying seven tackles for loss, a team-leading four sacks, one pass defensed and one forced fumble.
- As a sophomore (2017), appeared in two games for Ellsworth (lowa)
   Community College and tallied five tackles, two tackles for loss and a sack.
- As a freshman (2016), saw action in six games for ASA (N.Y.) College and amassed 12 tackles, 7.5 tackles for loss and five sacks.
- Graduated from Florida International in December 2019 with a degree in liberal studies.

- Attended West Philadelphia (Pa.) High School where he was a first team All-Public and second team Daily News All-City Selection in 2014.
- Played offensive and defensive line and helped guide his team to its first PIAA 3A title.
- · Son of Louise and Gary Spencer.
- Follow Tart on Instagram at @teair215, on Twitter at @speedboy\_te75 and on Snapchat at @speedboy\_te75.
- Born Teair Tart on Feb. 28, 1997 in Philadelphia, Pa.

TEAIR TART'S GAME-BY-  2020 Tennessee Titans Date Opp W/L P/S Tot Solo Asst Sk - Yds QBP TFL Int- Yds -TD PD FF FR- Yds SpT Date Opp W/L P/S Tot Solo Asst Sk - Yds QBP TFL Int- Yds -TD PD FF FR- Yds SpT Date Opp W/L P/S Tot Solo Asst Sk - Yds QBP TFL Int- Yds -TD PD FF FR- Yds SpT Date Opp W/L P/S Tot Solo Asst Sk - Yds QBP TFL Int- Yds -TD PD FF FR- Yds SpT														<b>Y-</b> (	GA	M	Ξ																				
2020 Ten	nessee	Titans	6																2022 Te	nnessee '	Titans	3															
Date	Орр	W/L	P/S	Tot S	olo A	sst	Sk	- Yds	QBP	TFL	Int-	Yds	-TD	PD	FF	FR - Y	ds S	SpT	Date	Орр			Tot S	olo Ass	t S	Sk - Y	ds Q	BP .	TFL	Int-	Yds	-TD	PD	FF	FR-	Yds S	Ta
Sept 14	@ Den	W	PS																Sept 11		L	S	2	1 1	0	.0 0	.0	2	0	0	0	0	0	0	0	0	0
Sept 20	Jax	W	PS																Sept 19	@ Buf	L	S	1	1 (	0 (	.0 0	1.0	1	1	0	0	0	0	0	0	0	0
Sept 27	@ Min	W	PS																Sept 25	LV	W	S	1	0 1	0	.0 0	.0	1	0	0	0	0	1	0	0	0	0
Oct 13	Buf	W	PS																Oct 2	@ Ind	W	S	3	1 2	2 0	.0 0	.0	1	0	1	0	0	2	0	0	0	0
Oct 18	Hou	W																	Oct 9	@ Was	W	S	3	2 1	0	.0 0	.0	1	0	0	0	0	2	0	0	0	0
Oct 25	Pit	L	PS																Oct 23	Ind	W	S	0	0 (	0 (	.0 0	.0	3	0	0	0	0	0	0	0	0	0
Nov 1	@ Cin	L	PS																Oct 30	@ Hou	W	S	4	3 1	0	.0 0	0.0	1	1	0	0	0	0	0	0	0	0
Nov 8	Chi	W	р	0	0	0	0.0	0.0	1	0	0	0	0	0	0	0	0	0	Nov 6	@ KC	L	S	1	0 1	0	.0 0	0.0	1	0	0	0	0	0	0	0	0	0
Nov 12	Ind	L	p	0	0	0	0.0	0.0	0	0	0	0	0	1	0	0	0	0	Nov 13	Den	W	S	3	3 (	0 (	.0 0	1.0	2	0	0	0	0	0	0	0	0	0
Nov 22	@ Bal	W	р	1	0	1	0.0	0.0	0	0	0	0	0	0	0	0	0	0	Nov 17	@ GB	W	S	1	1 (	0 (	.0 0	0.0	0	0	0	0	0	0	0	0	0	0
Nov 29	@ Ind	W	р	1	1	0	0.0	0.0	1	0	0	0	0	0	0	0	0	0	Nov 27	Cin	L	S	1	1 (	0 (	.0 0	0.0	0	0	0	0	0	0	0	0	0	0
Dec 6	Cle	L	р	0	0	0	0.0	0.0	0	0	0	0	0	0	0	0	0	0	Dec 4	@ Phi	L	S	0	0 (	0 (	.0 0	1.0	1	0	0	0	0	0	0	0	0	0
Dec 13	@ Jax	WS	SUS																Dec 11	Jax	L	S	1	0 1	0	.0 0	1.0	1	0	0	0	0	0	0	0	0	0
Dec 20	Det	W	р	1	1	0	0.0	0.0	0	1	0	0	0	0	0	0	0	0	Dec 18	@ LAC	L	IA															
Dec 27	@ GB	L	S	2	0	2	0.0	0.0	0	0	0	0	0	0	0	0	0	0	Dec 24	Hou	L	S	4	2 2	2 0	.0 0	1.0	1	1	0	0	0	1	0	0	0	0
Jan 3	@ Hou	W	R/C																Dec 29	Dal	L	S	6	2 4	1 0	.5 4	.0	4	0	0	0	0	0	0	1	0	0
Totals		11-5	7/1	5	2	3	0.0	0.0	2	1	0	0	0	1	0	0	0	0	Jan 7	@ Jax	L	S	3	3 (	) 1		1.0	2	2	0	0	0	0	0	0	0	0
Playoffs																			Totals	0 0000	7-10	16/16		20 14				22	5	1	0	0	6	0	1	0	0
Jan 10	Bal	L	R/C																																		
Totals		0-1	0/0	0	0	0	0.0	0.0	0	0	0	0	0	0	0	0	0	0	2023 Te	nnessee 1	Γitans	6															
																			Date	Opp	W/L	P/S	Tot S	olo Ass	t 8	Sk - Y	ds Q	BP .	TFL	Int-	Yds	-TD	PD	FF	FR - Y	Yds S	βpT
2021 Ten	nessee	Titans	6																Sept 10	@ NO	L	S	5	3 2	2 0	.0 0	1.0	0	1	0	0	0	0	0	0	0	0
Date	Орр	W/L	P/S	Tot S	olo A	sst	Sk	- Yds	QBP	TFL	Int-	Yds	-TD	PD	FF	FR - Y	ds S	SpT	Sept 17	LAC	W	S	2	2 (	0 (	.0 0	0.0	1	1	0	0	0	0	0	0	0	0
Sept 12	Ari	L	S	2	1	1	0.0	0.0	0	0	0	0	0	0	0	0	0	0	Sept 24	@ Cle	L	S	3	3 (	0 (	.0 0	1.0	2	1	0	0	0	0	0	0	0	0
Sept 19	@ Sea	W	S	2	0	2	0.0	0.0	0	0	0	0	0	0	0	0	0	0	Oct 1	Cin																	
Sept 26	Ind	W	S	1	0	1	0.0	0.0	1	0	0	0	0	0	0	0	0	0	Oct 8	@ Ind																	
Oct 3	@ NYJ	L	S	2	2	0	0.0	0.0	0	1	0	0	0	0	0	0	0	0	Oct 15																		
Oct 10	@ Jax	W	S	0	0	0	0.0	0.0	0	0	0	0	0	0	0	0	0	0		Bal																	
Oct 18	Buf	W	S	1	1	0	0.0	0.0								0	0	U	Oct 29	Bai Atl																	
Oct 24	KC		_		- 1	U	0.0	0.0	1	0	0	0	0	0	0	0	0	0	Oct 29 Nov 2																		
OUL 27	NO	W	S	2	2	0	0.0	0.0	1 0	0	0	0	0	0	0	0	-	•		Atl																	
Oct 31	@ Ind	W	S IA	2					1	-	0	-	0	-	-	-	0	0	Nov 2	Atl @ Pit																	
		W		_					1 0 0	-	0 0	-	0 0	-	-	-	0	0	Nov 2 Nov 12	Atl @ Pit @ TB																	
Oct 31	@ Ind	W	IA	_	2	0	0.0	0.0		0	0 0	0	0	0	0	0	0	0	Nov 2 Nov 12 Nov 19	Atl @ Pit @ TB @ Jax																	
Oct 31 Nov 7	@ Ind @ LAR	W	IA S	_	2	0	0.0	0.0		0	0 0 0	0	Ŭ	0	0	0	0	0	Nov 2 Nov 12 Nov 19 Nov 26	Atl @ Pit @ TB @ Jax Car Ind																	
Oct 31 Nov 7 Nov 14	@ Ind @ LAR NO	W W W	IA S IA	2	1	1	0.0	0.0	0	0	Ů	0	Ŭ	0	0	0	0 0	0 0	Nov 2 Nov 12 Nov 19 Nov 26 Dec 3 Dec 11	Atl @ Pit @ TB @ Jax Car Ind @ Mia																	
Oct 31 Nov 7 Nov 14 Nov 21	@ Ind @ LAR NO Hou	W W W L	IA S IA S IA	2	1	1	0.0	0.0	0	0	Ů	0	Ŭ	0	0	0	0 0	0 0	Nov 2 Nov 12 Nov 19 Nov 26 Dec 3 Dec 11 Dec 17	Atl @ Pit @ TB @ Jax Car Ind @ Mia Hou																	
Oct 31 Nov 7 Nov 14 Nov 21 Nov 28 Dec 12	@ Ind @ LAR NO Hou @ NE	W W L L	IA S IA S IA	2	1	1	0.0	0.0	0	0	Ů	0	Ŭ	0	0	0	0 0	0 0	Nov 2 Nov 12 Nov 19 Nov 26 Dec 3 Dec 11 Dec 17	Atl @ Pit @ TB @ Jax Car Ind @ Mia Hou Sea																	
Oct 31 Nov 7 Nov 14 Nov 21 Nov 28 Dec 12 Dec 19	@ Ind @ LAR NO Hou @ NE Jax @ Pit	W W L L W	IA S IA S IA IA IA	2	1	0 1 0	0.0	0.0	0	0	Ů	0	·	0	0	0	0 0	0 0	Nov 2 Nov 12 Nov 19 Nov 26 Dec 3 Dec 11 Dec 17 Dec 24 Dec 31	Atl @ Pit @ TB @ Jax Car Ind @ Mia Hou Sea @Hou																	
Oct 31 Nov 7 Nov 14 Nov 21 Nov 28 Dec 12	@ Ind @ LAR NO Hou @ NE Jax	W W L L W L	IA S IA S IA IA IA S	2	1 3	1	0.0	0.0	0	0 0 1	0	0 0	0	0 0	0 0	0 0	0 0 0	0 0 0	Nov 2 Nov 12 Nov 19 Nov 26 Dec 3 Dec 11 Dec 17 Dec 24 Dec 31 Jan 6/7	Atl @ Pit @ TB @ Jax Car Ind @ Mia Hou Sea	1-2	3/3	10	8 2	<b>&gt;</b> 0	.o r	1.0	3	3	0		0	Λ	0	0	0	0
Oct 31 Nov 7 Nov 14 Nov 21 Nov 28 Dec 12 Dec 19 Dec 23 Jan 2	@ Ind @ LAR NO Hou @ NE Jax @ Pit SF Mia	W W L L W L	IA S IA S IA IA IA P	2 3	1 3	0 1 0	0.0 0.0 0.0	0.0 0.0 0.0	0 1	0 0 1	0	0 0	0	0 0 0	0 0 0	0 0 0	0 0 0 0	0 0 0 0	Nov 2 Nov 12 Nov 19 Nov 26 Dec 3 Dec 11 Dec 17 Dec 24 Dec 31	Atl @ Pit @ TB @ Jax Car Ind @ Mia Hou Sea @Hou	1-2	3/3	10	8 2	2 0	.0 0	1.0	3	3	0	0	0	0	0	0	0	0
Oct 31 Nov 7 Nov 14 Nov 21 Nov 28 Dec 12 Dec 19 Dec 23	@ Ind @ LAR NO Hou @ NE Jax @ Pit SF	W W L L W L W	IA S IA IA IA S P	2 3 0 1	1 3	0 1 0	0.0 0.0 0.0	0.0 0.0 0.0	0 1	0 0 1	0	0 0	0	0 0 0	0 0 0	0 0 0	0 0 0 0	0 0 0 0	Nov 2 Nov 12 Nov 19 Nov 26 Dec 3 Dec 11 Dec 17 Dec 24 Dec 31 Jan 6/7	Atl @ Pit @ TB @ Jax Car Ind @ Mia Hou Sea @Hou	1-2	3/3	10	8 2	2 0	.0 0	1.0	3	3	0	0	0	0	0	0	0	0
Oct 31 Nov 7 Nov 14 Nov 21 Nov 28 Dec 12 Dec 19 Dec 23 Jan 2 Jan 9 <b>Totals</b>	@ Ind @ LAR NO Hou @ NE Jax @ Pit SF Mia @ Hou	W W L L W L W	IA S IA S IA IA IA P	2 3 0 1	1 3 0 0	0 1 0 1	0.0 0.0 0.0 0.0	0.0 0.0 0.0 0.0	0 1 0 0	0 0 1 0 0	0 0 0	0 0 0	0 0 0	0 0 0	0 0 0 0 0	0 0 0 0 0	0 0 0 0 0 0	0 0 0 0 0 0 0	Nov 2 Nov 12 Nov 19 Nov 26 Dec 3 Dec 11 Dec 17 Dec 24 Dec 31 Jan 6/7	Atl @ Pit @ TB @ Jax Car Ind @ Mia Hou Sea @Hou	1-2	3/3	10	8 2	2 0	.0 C	.0	3	3	0	0	0	0	0	0	0	0
Oct 31 Nov 7 Nov 14 Nov 21 Nov 28 Dec 12 Dec 19 Dec 23 Jan 2 Jan 9 Totals Playoffs	@ Ind @ LAR NO Hou @ NE Jax @ Pit SF Mia @ Hou	W W W L W W W W 12-5	IA S IA S IA IA IA S P IA	2 3 0 1	1 3 0 0	0 1 0 1	0.0 0.0 0.0 0.0	0.0 0.0 0.0 0.0	0 1 0 0	0 0 1 0 0	0 0 0	0 0 0	0 0 0	0 0 0	0 0 0 0 0	0 0 0 0 0	0 0 0 0 0 0	0 0 0 0 0 0 0	Nov 2 Nov 12 Nov 19 Nov 26 Dec 3 Dec 11 Dec 17 Dec 24 Dec 31 Jan 6/7	Atl @ Pit @ TB @ Jax Car Ind @ Mia Hou Sea @Hou	1-2	3/3	10	8 2	2 0	.0 (	1.0	3	3	0	0	0	0	0	0	0	0
Oct 31 Nov 7 Nov 14 Nov 21 Nov 28 Dec 12 Dec 19 Dec 23 Jan 2 Jan 9 <b>Totals</b>	@ Ind @ LAR NO Hou @ NE Jax @ Pit SF Mia @ Hou	W W L L W L W	IA S IA IA IA S P	2 3 0 1	1 3 0 0	0 1 0 1	0.0 0.0 0.0 0.0	0.0 0.0 0.0 0.0	0 1 0 0	0 0 1 0 0	0 0 0	0 0 0	0 0 0	0 0 0	0 0 0 0 0	0 0 0 0 0	0 0 0 0 0 0	0 0 0 0 0 0 0	Nov 2 Nov 12 Nov 19 Nov 26 Dec 3 Dec 11 Dec 17 Dec 24 Dec 31 Jan 6/7	Atl @ Pit @ TB @ Jax Car Ind @ Mia Hou Sea @Hou	1-2	3/3	10	8 2	2 0	.0 С	0.0	3	3	0	0	0	0	0	0	0	0

	TEAIR TART'S NFL STATISTICS  REGULAR SEASON TACKLES INTERCEPTIONS FUMBLES																		
REGU	LAR SEASON			TAC	KLES						INT	ERCE	PTIOI	NS		FUN	/IBLE	S	
Year	Team	GP	GS	Tot	Solo	Asst	Sk	Yds	QBP	TFL	No	Yds	Lg	TD	PD	FF	FR	Yds	SpT
2020	Tennessee	7	1	5	2	3	0.0	0.0	2	1	0	0	Ō	0	1	0	0	0	0
2021	Tennessee	11	10	16	10	6	0.0	0.0	3	2	0	0	0	0	0	0	0	0	0
2022	Tennessee	16	16	34	20	14	1.5	13.0	22	5	1	0	0	0	6	0	1	0	0
2023	Tennessee	3	3	10	8	2	0.0	0.0	3	3	0	0	0	0	0	0	0	0	0
NFL T	otals	37	30	65	40	25	1.5	13.0	30	11	1	0	0	0	7	0	1	0	0
PLAY	OFFS			TAC	KLES						INT	ERCE	PTIOI	NS		FUN	/IBLE	S	
Year	Team	GP	GS	Tot	Solo	Asst	Sk	Yds	QBP	TFL	No	Yds	Lg	TD	PD	FF	FR	Yds	SpT
2020	Tennessee	0	0	0	0	0	0.0	0.0	0	0	0	0	Ō	0	0	0	0	0	0
2021	Tennessee	0	0	0	0	0	0.0	0.0	0	0	0	0	0	0	0	0	0	0	0
NFL T	otals	0	0	0	0	0	0.0	0.0	0	0	0	0	0	0	0	0	0	0	0

## Single-Game Highs


Tackles - 6 vs. Dallas (12/29/22) Sacks - 1 at Jacksonville (1/7/23)

Tackles For Loss - 2 at Jacksonville (1/7/23)

Quarterback Pressures - 4 vs. Dallas (12/29/22)

Interceptions - 1 at Indianapolis (10/2/22) Fumble Recoveries - 1 vs. Dallas (12/29/22)

Passes Defensed - 2 (Twice, last at Washington 10/9/22)



# **20** KINDLE **VILDOR**

CORNERBACK • 5'11" • 189 LBS • COLLEGE: GEORGIA SOUTHERN

**ACQUIRED: FREE AGENT - 2023** 

NFL EXPERIENCE (NFL/TITANS): 4/1 •HOMETOWN: COLLEGE PARK, GA.

GAMES PLAYED/GAMES STARTED: 45/22 (PLAYOFFS: 1/1)

PRO: The Titans claimed Kindle Vildor off waivers from the Chicago Bears prior to the first week of the 2023 season. The 5-foot-11-inch, 189-pounder arrives in Tennessee having collected 65 tackles, an interception and 10 passes defensed in three seasons with the Bears (2020-22). The Georgia Southern product originally entered the league as a Bears' 2020 fifth-round draft pick.

#### **CAREER HIGHLIGHTS:**

- In 2022, Vildor recorded his first career interception in the Week 5 matchup against the Vikings. He returned the interception 18 yards.
- In 2020, Vildor made his first playoff appearance and recorded a careerhigh seven tackles which tied for second most on the team.

#### **TITANS TIDBITS:**

 Vildor played in the orchestrated during his middle school and early high school years. After most kids wanted to play the violin, he was assigned the cello and learned to love it. He hopes to get back into playing the instrument soon

#### **CAREER TRANSACTIONS:**

- The College Park, Ga., native was drafted by the Chicago Bears in the fifth round (163rd overall pick) of the 2020 NFL Draft.
- · Released by the Bears on Aug. 29, 2023.
- · Claimed off waivers by the Titans on Aug. 30, 2023.

#### **SEASON RECAPS:**

#### 2023 (1/0 - Tennessee):

- At New Orleans (9/10), saw action as a reserve at cornerback and notched a tackle in his Titans debut.
- Against L.A. Chargers (9/17), dressed but did not see action.
- At Cleveland (9/24), was inactive.

**2022 (11/9 - Chicago):** Played in 11 games with nine starts and recorded 34 tackles, an interception, two tackles for loss and five passes defensed. Placed on injured reserve on Dec. 23 and missed the last three games of the season.

- Against San Francisco (9/11), made the start in the season opener finishing with five tackles.
- Against Houston (9/25), tallied five tackles, a stop for a loss and two
  passes defensed. Deflected a pass from David Mills that fell right into the
  hands of Eddie Jackson to stifle a goal-to-go opportunity for the Texans and
  give Chicago its first turnover of the afternoon.
- At Minnesota (10/9), recorded his first interception of his career when he picked off Kirk Cousins with 12:54 to go in the fourth quarter and returned it 18 yards. Also had a season-high six tackles.
- Against Washington (10/13), logged a pass defensed for the fourth time in his last four games, while also recording two tackles.
- At Dallas (10/30), tallied five tackles.
- At N.Y. Jets (11/27), recorded three tackles, including a stop for loss and added a pass defensed.

2021 (17/10 - Chicago): Played in all 17 games with 12 starts and finished the season with 45 tackles, four passes defensed, a sack and a stop for loss.

- Against Cincinnati (9/19), recorded his first pass defensed and four tackles in the win.
- At Cleveland (9/26), started his third game in a row and recorded four tackles.

- At Las Vegas (10/10), notched four tackles.
- Against Green Bay (10/17), had four tackles.
- At Tampa Bay (10/24), recorded a career-high two passes defensed. Also added three tackles.
- Against Baltimore (11/21), recorded his first-career sack, dropping Tyler Huntley for a loss of seven yards at the start of the second quarter. Also logged a career-high six tackles.

**2020 (16/1, 1/1 - Chicago):** Saw action in all 16 games primarily on special teams until late in the season. Finished with 15 tackles and one pass defensed on defense.

- At Detroit (9/13), made his NFL debut appearing on special teams.
- Against Houston (12/13), saw his first significant action on defense, tallying two tackles.
- At Minnesota (12/20), recorded five tackles.
- At Jacksonville (12/27), made his first career start and recorded a then career-high six tackles.
- Against Green Bay (1/3), logged his first career pass defensed and two tackles.
- Against New Orleans (1/10), started at cornerback in his first playoff game and recorded a career-high seven tackles.

#### COLLEGE

- Played in 39 career games at Georgia Southern, including 36 over his final three seasons, totaling nine interceptions, nine tackles for loss, 25 pass breakups and 95 tackles.
- As a senior (2019), played in and started 11 games. Named a second team All-American and first team All-Sun Belt Conference after recording 27 tackles, including three stops for a loss, two interceptions and six pass breakups.
- As a junior (2018), started all 13 games and led the team with four interceptions. Logged a team-high 11 pass breakups to go along with 42 tackles. Was named the Sun Belt Player of the Year by Pro Football Focus.
- As a sophomore (2017), played in all 12 games and started the final five contests. Had 21 tackles, including 1.5 for loss and a sack on the season. Also recorded three interceptions and seven pass breakups.
- As a freshman (2016), played in 12 games and recorded five tackles.

- Attended North Clayton (Ga.) High School under Coach James Soza.
- Named first-team all-region and all-county. Ranked a three-star recruit by Mac Preps and 247Sports.
- Named the Defensive MVP at the Cam Newton 7v7 Camp.
- Earned all-region honors as a sophomore and junior. Led the team with 892 all-purpose yards and three interceptions as a junior. Had 22 tackles, three interceptions, six pass breakups and two fumble recoveries that year, as well.
- Son of Merlissa Thompson.
- Follow Vildor on Instagram at @kindlevildor2 and Twitter at @ThePremier20
- Born Kindle Lee Vildor on Dec. 11, 1997 in DeKalb, Ga.

KINDLE VILDOR'S T	TTANS GAME-BY-GAME
2023   Tennessee   Titans   Date   Opp   W/L   P/S   Tot Solo Asst   Sk - Yds   QBP   TFL   Int- Yds - TD   PD   FF   FR- Yds   SpT   Sept 10   @ NO   L   p   1   1   0   0.0   0.0   0   0   0   0   0   0	Dec 3 Ind Dec 11 @ Mia Dec 17 Hou Dec 24 Sea Dec 31 @ Hou Jan 6/7 Jax  Totals 1-2 1/0 1 1 0 0.0 0.0 0 0 0 0 0 0 0 0 0 0

	KINDLE VILDOR'S NFL STATISTICS																		
REGUI	LAR SEASON	l		TAC	KLES						INT	ERCE	PTIOI	NS		FUN	/IBLE	S	
Year	Team	GP	GS	Tot	Solo	Asst	Sk	Yds	QBP	TFL	No	Yds	Lg	TD	PD	FF	FR	Yds	SpT
2020	Chicago	16	1	15	12	3	0.0	0.0	0	0	0	0	0	0	1	0	0	0	2
2021	Chicago	17	12	45	32	13	1.0	7.0	1	1	0	0	0	0	4	0	0	0	1
2022	Chicago	11	9	34	21	13	0.0	0.0	0	2	1	18	18	0	5	0	0	0	0
2023	Tennessee	1	0	1	1	0	0.0	0.0	0	0	0	0	0	0	0	0	0	0	0
NFL To	otals	45	22	95	66	29	1.0	7.0	0	3	1	18	18	0	10	0	0	0	3
PLAYO	OFFS			TAC	KLES						INT	ERCE	PTIOI	NS		FUN	/IBLE	S	
<u>Year</u>	Team	GP	GS	Tot	Solo	Asst	Sk	Yds	QBP	TFL	No	Yds	Lg	TD	PD	FF	FR	Yds	SpT
2020	Chicago	1	1	7	7	0	0.0	0.0	0	0	0	0	0	0	0	0	0	0	0
NFL To	otals	1	1	7	7	0	0.0	0.0	0	0	0	0	0	0	0	0	0	0	0

<u>Single-Game Highs</u> Tackles - 6 (Three times, last at Minnesota 10/9/22)


Interceptions - 1 at Vikings (10/9/22)

Passes Defensed - 2 (Twice, last vs. Houston 9/25/22)

Quarterback Pressures - 1 vs. Baltimore (11/21/21)

#### Playoff Single-Game Highs

Tackles - 7 vs. New Orleans (1/10/21)



# 99 RASHAD WEAVER

OUTSIDE LINEBACKER • 6'4" • 259 LBS • COLLEGE: PITTSBURGH ACQUIRED: 4TH ROUND - 2021 • NFL EXPERIENCE (NFL/TITANS): 3/3

**HOMETOWN: FORT LAUDERDALE, FLA.** 

GAMES PLAYED/GAMES STARTED: 21/4 (PLAYOFFS: 0/0)

PRO: The Titans selected Rashad Weaver in the fourth round of the 2021 NFL Draft. The 6-foot-4-inch, 259-pound defender missed the majority of his rookie campaign after suffering a season-ending injury in the third game of the season. He bounced back in 2022, playing in 16 games and ranking third on the squad with 39 quarterback pressures and fourth on the club with 5.5 sacks. The University of Pittsburgh product is capable of causing disruption in both the run and pass game, and displays a high motor and good length at the position. The Fort Lauderdale, Fla., native was a consensus All-American, a Bednarik Award semifinalist, and earned first-team All-ACC honors as a senior with the Panthers in 2020 after totaling 35 tackles, 14.5 tackles for loss, 7.5 sacks, 12 quarterback pressures, three forced fumbles and a fumble recovery in nine games.

#### **CAREER HIGHLIGHTS:**

- In 2022, Weaver appeared in 16 games with four starts. His 5.5 sacks ranked fourth on the team, while his 39 quarterback pressures ranked third.
- In 2020, Weaver was named a consensus All-American after garnering first-team All-America honors from four of the NCAA's recognized selectors: Associated Press, American Football Coaches Association, Football Writers Association of America and Walter Camp Football Foundation. He was the 52nd consensus All-American in school history and the first Pitt defensive player to earn that distinction since Aaron Donald in 2013.

#### TITANS TIDBITS:

- Weaver lists rehabbing a torn ACL during the pandemic as the biggest challenge he has had to overcome in his football career. He worked on 'staying focused even not knowing if there was going to be a season and even just finding locations to do my rehab work when everything shut down.'
- He was a member of Pitt's prestigious Blue & Gold Society, an undergraduate organization composed of top students who serve as ambassadors for the university and Pitt Alumni Association.
- Prior to the NFL Draft, Weaver trained in the martial art of Krav Maga.
- Weaver's grandmother has battled multiple sclerosis since he was in a middle school.
- While at Pitt, Weaver participated in the Leukemia & Lymphoma Society's Race to Anyplace Fundraiser with the same girl, Lili, for three consecutive years. Weaver and Lili struck up a friendship and are frequently in touch.
- Weaver and his best friend started a clothing line called Dreams to Reality which can be found on Instagram @d2r.shop.
- Weaver grew up in Indiana but moved to Florida prior to his sophomore year of high school. He wore No. 17 because he played quarterback and wanted a number right before Peyton Manning's No. 18. Weaver circled back to No. 17 in college, and 'I thought it was a cool number for an edge rusher.'

#### **CAREER TRANSACTIONS:**

• The Fort Lauderdale, Fla., native was selected by the Titans in the fourth round (135th overall) of the 2021 NFL Draft.

#### **SEASON RECAPS:**

#### 2023 (3/0):

- At New Orleans (9/10), played as a reserve at outside linebacker and notched a quarterback pressure.
- Against L.A. Chargers (9/17), saw action as a reserve at outside linebacker and collected a tackle. Registered a special teams stop on coverage units.
- At Cleveland (9/24), played as a reserve at outside linebacker and tallied two tackles.

2022 (16/4): Saw action in 16 games with four starts at outside linebacker. Ranked third on the squad with 39 quarterback pressures and fourth on the club with 5.5 sacks. Registered 27 tackles, including seven stops for loss, six passes defensed, two forced fumbles and a fumble recovery. Was inactive for one contest. Led or tied for the team lead in sacks three times in 2022 (vs. NYG, vs. LV, vs. DEN). Led or tied for the team lead in quarterback pressures four times in 2022 (at KC, vs. DEN, at GB, at LAC). Tied for the team lead in passes defensed twice in 2022 (vs. JAX, at JAX).

- Against N.Y. Giants (9/11), played as a reserve at outside linebacker and posted four tackles, including two sacks and three quarterback pressures.
   Registered his first career sack by dropping Daniel Jones for a five-yard loss in the opening stanza. Ended a Giants' drive by sacking Jones for a two-yard loss on third-and-five in the third quarter.
- Against Las Vegas (9/25), made his first career start at outside linebacker and notched two tackles, including a sack and a then career-best four quarterback pressures. Dipped around the edge and dropped Derek Carr for a seven-yard sack on third-and-four late in the second quarter.
- At Indianapolis (10/2), saw action as a reserve at outside linebacker and tallied two tackles, including a sack, another tackle for loss, a forced fumble and three quarterback pressures. Helped limit Jonathan Taylor to just 42 rushing yards on 20 carries in the victory. Pounced on Matt Ryan for a sixyard loss after a bobbled snap in the second quarter. Strip-sacked Ryan for a six-yard loss but the loose ball was recovered by the Colts late in the third quarter.
- At Kansas City (11/6), played as a reserve at outside linebacker and tied for the team lead with five quarterback pressures.
- Against Denver (11/13), saw action as a reserve at outside linebacker and posted two tackles, including 1.5 sacks and a team-best eight quarterback pressures. Batted down a pass intended for Chase Edmonds late in the third quarter. Combined with DeMarcus Walker to sack Russell Wilson for a two-yard loss late in the final stanza. Came off the edge and strip-sacked Wilson on third-and-four late in the fourth quarter.
- At Green Bay (11/17), played as a reserve at outside linebacker and led the team with three quarterback pressures.
- At Philadelphia (12/4), played as a reserve at outside linebacker and produced three tackles, including a stop for loss and a quarterback pressure. Stonewalled Miles Sanders for a two-yard loss on a rush off right tackle in the third quarter.
- At L.A. Chargers (12/18), played as a reserve at outside linebacker and recorded two tackles with a team-high five quarterback pressures.
- At Jacksonville (1/7), started at outside linebacker and totaled a quarterback pressure, a pass defensed and a fumble recovery. Pounced on a Trevor Lawrence fumble at the Titans' 33-yard line in the second quarter. Ended a Jaguars' drive by batting down a third-and-seven pass at the line of scrimmage in the final stanza.

**2021 (2/0):** Played in two games as a reserve as a rookie and collected two tackles. Placed on injured reserve on Sept. 28 and missed the final 14 regular season games and the postseason contest. Was inactive for the season opener. Made his NFL debut at Seattle (9/19/21).

- Against Arizona (9/12), was inactive.
- At Seattle (9/19), saw action in his first NFL contest as a reserve on special teams and limited snaps at outside linebacker.
- Against Indianapolis (9/26), played as a reserve at outside linebacker and tallied two tackles before leaving the game late in the third quarter with an injury. Combined with Rashaan Evans to stonewall Jonathan Taylor for a one-yard loss on a rush off left guard late in the first quarter.

#### **COLLEGE:**

- In four seasons at Pittsburgh (2017-20), Weaver appeared in 35 games with 28 starts. He tallied 110 tackles, 34.5 tackles for loss, 17.0 sacks, nine passes defensed, 28 quarterback pressures, five forced fumbles and four fumble recoveries.
- As a senior (2020), started nine games and totaled 35 tackles, 14.5 tackles for loss, 7.5 sacks, 12 quarterback pressures, two passes defensed, three forced fumbles and one fumble recovery. Named a consensus All-American after garnering first-team All-America honors from four of the NCAA's recognized selectors: Associated Press, American Football Coaches Association, Football Writers Association of America and Walter Camp Football Foundation. Also earned first-team All-America recognition by CBS Sports, ESPN, Phil Steele and Pro Football Focus. Awarded first team All-ACC honors and was a semifinalist for the Bednarik Award.
- As a junior (2019), suffered a season-ending injury during training camp.
- As a sophomore (2018), started all 14 games at defensive end and amassed 47 tackles, 14.0 tackles for loss, 6.5 sacks, 10 quarterback pressures, four passes defensed, two forced fumbles and three fumble recoveries. Led the team in tackles for loss, sacks, and fumble recoveries.
   Tied for the ACC lead and ranked sixth nationally in fumble recoveries.
- As a redshirt freshman (2017), saw action in all 12 games and made five starts. Tallied 28 tackles, six tackles for loss, three sacks, six quarterback pressures and three passes defensed.
- Redshirted in 2016.
- Graduated from Pittsburgh in 2020 with a degree in finance and business information systems.

- Attended Cooper City (Fla.) High School where he was a two-way player at defensive end and tight end and an all-county selection. Compiled 65 tackles, seven sacks, one pick-six, six passes defensed, two forced fumbles, two blocked field goals and two blocked punts.
- Selected to play in the Broward County All-Star Classic and the Florida Athletic Coaches Association North vs. South All-Star Classic.

- Also participated in basketball and was a three-year starter. He played center and power forward.
- Son of Autumn DeLaPorte and Nevin Weaver.
- Has two sisters.
- Follow Weaver on Twitter and Instagram @RashadWeaver.
- Born Rashad Capone Weaver on Nov. 10, 1997 in Marion, Ind.

2021 Ter	nessee	Titans																	2023 Te	nessee	Titans															
Date	Орр	W/L	P/S	Tot S	olo A	sst	Sk	- Yds	QBP	TFL	Int-	Yds ·	-TD	PD	FF	FR -	Yds S	SpT	Date	Opp	W/L	P/S	Tot S	olo As	st	Sk	- Yds	QBP	TFL	Int-	Yds -	TD F	PD F	FF F	R - Y	ds S
Sept 12		L	IA																Sept 10	@ NO	L	p	0	0	0	0.0	0.0	1	0	0	0	0	0	0	0	0
Sept 19	@ Sea	W	p	0	0	0	0.0	0.0	0	0	0	0	0	0	0	0	0	0	Sept 17	LAC	W	р	1	0	1	0.0	0.0	0	0	0	0	0	0	0	0	0
Sept 26	Ind	W	p	2	0	2	0.0	0.0	0	0	0	0	0	0	0	0	0	0	Sept 24	@ Cle	L	p	2	0	2	0.0	0.0	0	0	0	0	0	0	0	0	0
Oct 3	@ NYJ					Р	laced o	on injur	ed rese	rve on	Sept	. 28, 2	2021						Oct 1	Cin																
Totals		2-1	2/0	2	0	2	0.0	0.0	0	0	0	0	0	0	0	0	0	0	Oct 8	@ Ind																
																			Oct 15	Bal																
2022 Ter	nessee	Titans																	Oct 29	Atl																
Date	Орр	W/L	P/S	Tot S	olo A	sst	Sk	- Yds	QBP	TFL	Int-	Yds -	·TD	PD	FF	FR -	Yds S	SpT	Nov 2	@ Pit																
Sept 11	NYG	L	р	4	3	1	2.0	7.0	3	2	0	0	0	0	0	0	0	0	Nov 12	@ TB																
Sept 19	@ Buf	L	р	0	0	0	0.0	0.0	1	0	0	0	0	0	0	0	0	0	Nov 19	@ Jax																
Sept 25	LV	W	S	2	2	0	1.0	7.0	4	1	0	0	0	0	0	0	0	0	Nov 26	Car																
Oct 2	@ Ind	W	p	2	2	0	1.0	4.0	3	1	0	0	0	0	1	0	0	0	Dec 3	Ind																
Oct 9	@ Was	W	S	1	1	0	0.0	0.0	1	0	0	0	0	1	0	0	0	0	Dec 11	@ Mia																
Oct 23	Ind	W	р	1	0	1	0.0	0.0	1	0	0	0	0	0	0	0	0	0	Dec 17	Hou																
Oct 30	@ Hou	W	ΙÀ																Dec 24	Sea																
Nov 6	@ KC	L	р	0	0	0	0.0	0.0	5	0	0	0	0	0	0	0	0	0	Dec 31	@Hou																
Nov 13	Den	W	p	2	1	1	1.5	9.0	8	0	0	0	0	1	1	0	0	0	Jan 6/7	Jax																
Nov 17	@ GB	W	p p	0	0	0	0.0	0.0	3	0	0	0	0	0	0	0	0	0	Totals		1-2	3/0	3	0	3	0.0	0.0	1	0	0	0	0	0	0	0	0
Nov 27	Cin	L	р	3	1	2	0.0	0.0	1	0	0	0	0	0	0	0	0	0																		
Dec 4	@ Phi	L	p p	3	2	1	0.0	0.0	1	1	0	0	0	0	0	0	0	0																		
Dec 11	Jax	L	p p	1	1	0	0.0	0.0	0	1	0	0	0	2	0	0	0	0																		
Dec 18	@ LAC	L	p	2	1	1	0.0	0.0	5	0	0	0	0	0	0	0	0	0																		
Dec 24	Hou	L	p p	3	2	1	0.0	0.0	2	1	0	0	0	0	0	0	0	0																		
Dec 29	Dal	L	s	3	2	1	0.0	0.0	0	0	0	0	0	1	0	0	0	0																		
Jan 7	@ Jax	L	S	0	0	0	0.0	0.0	1	0	0	0	0	1	0	1	0	0																		
Totals		7-10	16/4	27	18	9	5.5	27.0	39	7	0	0	0	6	2	1	n	0																		

	RASHAD WEAVER'S NFL STATISTICS																		
REGUI	LAR SEASON			TAC	KLES						INT	ERCE	PTIOI	NS		FUN	/BLE	S	
Year	Team	GP	GS	Tot	Solo	Asst	Sk	Yds	QBP	TFL	No	Yds	Lg	TD	PD	FF	FR	Yds	SpT
2021	Tennessee	2	0	2	0	2	0.0	0.0	0	0	0	0	Ō	0	0	0	0	0	0
2022	Tennessee	16	4	27	18	9	5.5	27.0	39	7	0	0	0	0	6	2	1	0	0
2023	Tennessee	3	0	3	0	3	0.0	0.0	1	0	0	0	0	0	0	0	0	0	1
NFL To	otals	21	4	32	18	14	5.5	27.0	40	7	0	0	0	0	6	2	1	0	1

#### **Single-Game Highs**

Tackles - 4 vs. N.Y. Giants (9/11/22) Sacks - 2 vs. N.Y. Giants (9/11/22)

Tackles for Loss - 2 vs. N.Y. Giants (9/11/22) Quarterback Pressures - 8 vs. Denver (11/13/22) Forced Fumbles - 1 (Twice, last vs. Denver 11/13/22) Fumble Recoveries - 1 at Jacksonville (1/7/23)
Passes Defensed - 2 vs. Jacksonville (12/11/22)
Special Teams Tackles - 1 vs. L.A. Chargers (9/17/23)



# **88** TREVON WESCO

TIGHT END • 6'3" • 267 LBS • COLLEGE: WEST VIRGINIA ACQUIRED: UNRESTRICTED FREE AGENT (CHI) - 2023 NFL EXPERIENCE (NFL/TITANS): 5/1 • HOMETOWN: MARTINSBURG, W.VA. GAMES PLAYED/GAMES STARTED: 57/15 (PLAYOFFS: 0/0)

PRO: The Titans signed unrestricted free agent Trevon Wesco during the 2023 offseason to add depth and a strong blocking ability to the tight end room. Prior to his arrival in Tennessee, Wesco spent the 2022 season with the Chicago Bears. The 6-foot-3-inch, 267-pounder was originally selected by the New York Jets in the fourth round (121st overall) of the 2019 NFL Draft and spent his first three seasons with the club.

#### **TITANS TIDBITS:**

- Wesco earned a pair of awards as a senior at West Virginia. He was named by the team's coaches as the recipient of the Ed Pastilong Captain's Award, which recognizes two players who excel on the field, in the classroom and as men. He was also selected as the team's Curtis Jones Jr. Achievement Award recipient. The award is presented annually to a student-athlete that performs admirably on the field and in the classroom.
- Wesco will reunite with Titans tight ends coach Tony Dews, who coached at West Virginia for a season while Wesco was a Mountaineer.

#### **CAREER TRANSACTIONS:**

- The Martinsburgh W.Va., native was selected by the New York Jets in the fourth round (121st overall) of the 2019 NFL Draft.
- Waived by the Jets on Aug. 30, 2022.
- Claimed off waivers by the Chicago Bears on Aug. 31, 2022.
- Signed by the Titans as an unrestricted free agent on March 31, 2023.

#### **SEASON RECAPS:**

#### 2023 (3/2 - Tennessee):

- At New Orleans (9/10), started at tight end in his Titans debut.
- Against L.A. Chargers (9/17), played as a reserve at tight end and helped block for Titans' rushers gain 141 yards on the ground.
- At Cleveland (9/24), started at tight end.

**2022 (14/1 - Chicago):** Played in 14 games with one start at tight end and totaled two receptions for 26 yards. Was inactive for three contests.

• At N.Y. Giants (10/2), made his first and only start of the season and recorded one reception for 23 yards.

2021 (12/7 - N.Y. Jets): Appeared in 12 games with seven starts at tight end and collected three receptions for 35 yards. Was inactive for three games. Placed on injured reserve on Dec. 27 and missed the final two contests.

- At Indianapolis (11/4), had his first multi-reception game with two receptions for 16 yards.
- At Miami (11/21), recorded a season-long 19 yard reception.

**2020 (12/4 - N.Y. Jets):** Played in 12 games with four starts and tallied one reception for five yards. Placed on injured reserve on Nov. 9 and missed four contests before being designed to return on Dec. 12.

2019 (16/1 - N.Y. Jets): Saw action in all 16 games with one start as a rookie and notched two receptions for 47 yards.

 Against Pittsburgh (12/22), recorded one reception for a career-long 32 yards.

#### COLLEGE:

 Played in 35 games with 10 starts for West Virginia and finished his three-year Mountaineer career with 28 receptions for 373 yards and two touchdowns. Spent his first two years at Lackawanna College in Pennsylvania where he was recognized as a top 50 junior college player before an injury caused him to redshirt his sophomore year.

- As a senior (2018), played in 12 games with 10 starts and recorded 26 receptions for 366 yards with a touchdown. Was named All-Big 12 first team and was the fifth-leading receiver for the season.
- As a junior (2017), played in 13 games as a tight end recording one reception for one yard and caught a two-point conversion against Utah.
- As a redshirt sophomore (2016), appeared in 10 games while adding depth at tight end and on special teams. Had a six-yard touchdown catch at Iowa State for his first catch and touchdown for the Mountaineers.
- As a sophomore (2015), missed the season at Lackawanna College due to injury and redshirted.
- As a freshman (2014), finished the season with five receptions for 47 yards at Lackawanna College.
- Graduated in 2018 with his bachelor's degree in multidisciplinary studies.

- Attended Musselman (Inwood, W.Va.) High School and was an all-state football and basketball player.
- Finished his prep career as the Applemen's all-time leading scorer on the basketball court, while also turning in a record-breaking career as a receiver and quarterback.
- Was a three-star recruit according to ESPN, Rivals, 247Sports and PrepStar.
- Son of Christie Linaburg and is one of two children.
- Follow Trevon on Twitter @twesco12 and on Instagram @wesco88
- Born Trevon Wesco on Sept. 12, 1995 in Martinsburg, W.Va.


						TRE	VON	WE	sco'	S GAI	ИE	-BY	-GA	ME					
2019 New	/ York	Jets			RE	CEIVING				Nov 28	@	Hou	W	р	0	0	_	0	0
Date		Орр.	W/L	P/S	No	Yds	Avg	Lg	TD	Dec 5		Phi	Ľ	ΙÄ	v	Ů		v	Ŭ
Sept 8		Buf	L	р	0	0	-	0	0	Dec 12		NO	L	IA					
Sept 16		Cle	L	p	0	0	-	0	0	Dec 19	@	Mia	L	S	1	19	19.0	19	0
Sept 22	@	NE	L	p p	0	0	-	0	0	Dec 26		Jax	W	S	0	0	-	0	0
Oct 6	@	Phi	L	Š	0	0	-	0	0	Jan 2		TB	L	IR					
Oct 13		Dal	W	р	0	0	-	0	0	Jan 9	@	Buf	L	IR					
Oct 21		NE	L	p	0	0	-	0	0	Totals			13-4	12/7	3	35	11.7	19	0
Oct 27	@	Jax	L	p	0	0	-	0	0										
Nov 3	@	Mia	L	р	0	0	-	0	0	2022 Chi	cago I	Bears			RE	CEIVING			
Nov 10		NYG	W	p	1	15	15.0	15	0	Date		Орр.	W/L	P/S	No	Yds	Avg	Lg	TD
Nov 17	@	Was	W	p	0	0	-	0	0	Sept 11		SF	W	IA					
Nov 24		Oak	W	p	0	0	-	0	0	Sept 18	@	GB	L	р	0	0	-	0	0
Dec 1	@	Cin	L	р	0	0	-	0	0	Sept 25	_	Hou	W	p	0	0	-	0	0
Dec 8	_	Mia	W	р	0	0	-	0	0	Oct 2	@	NYG	L	S	1	23	23.0	23	0
Dec 12	@	Bal	L	p	0	0	-	0	0	Oct 9	@	Min	L	р	0	0	-	0	0
Dec 22	_	Pit	W	р	1	32	32	32	0	Oct 13	_	Was	L	р	0	0	-	0	0
Dec 29	@	Buf	W	p	0	0	-	0	0	Oct 24	@	NE	W	р	0	0	-	0	0
Totals			7-9	16/1	2	47	23.5	32	0	Oct 30	@	Dal	L	р	0	0	-	0	0
0000 11						050/010				Nov 6		Mia	L	р	0	0	-	0	0
2020 New	/ York		14/0	D/0		CEIVING				Nov 13		Det	L	р	0	0	-	0	0
Date	_	Opp.	W/L	P/S	No	Yds	Avg	Lg	TD	Nov 20	@	Atl	L	р	0	0	-	0	0
Sept 13	@	Buf	L	p	0	0	-	0	0	Nov 27	@	NYJ	L	p	1	3	3.0	3	0
Sept 20		SF	L	S	0	0	-	0	0	Dec 4		GB	L	р	0	0	-	0	0
Sept 27	@	Ind	L	р	0	0	-	0	0	Dec 18		Phi Buf	L	IA					
Oct 1		Den	L	p	1	0 5	- 5 0	5		Dec 24 Jan 1	@	Det	L	IA	0	٥	-	0	0
Oct 11 Oct 18	@	Ari Mia	L	р	0	0	5.0	0	0	Jan 8	w	Min	L	p p	0	0	0-	0	0
Oct 16	w	Buf	L.	р	0	0	-	0	0	Totals		IVIIII	14-3	14/1	2	26	13.0	23	0
Nov 1	@	KC	- i	p S	0	0		0	0	Totals			14-0	1-7/1	2	20	13.0	23	v
Nov 9	w.	NE	ī	IR	U	U		U	U	2023 Ten	nesse	e Titans			RF	CEIVING			
Nov 22	@	LAC	ī	IR						Date	110000	Opp.	W/L	P/S	No	Yds	Avg	Lg	TD
Nov 29	0	Mia	Ĺ	IR						Sept 10	@	NO	L	S	0	0		0	0
Dec 6		LV	Ĺ	IR						Sept 17	Ŭ	LAC	W	р	0	0	-	0	0
Dec 13	@	Sea	Ĺ	S	0	0	-	0	0	Sept 24	@	Cle	Ĺ	S	0	0	-	0	0
Dec 20	@	LAR	W	р	0	0	-	0	0	Oct 1	_	Cin							
Dec 27	_	Cle	W	p	0	0	-	0	0	Oct 8	@	Ind							
Jan 3	@	NE	L	Š	0	0	-	0	0	Oct 15		Bal							
Totals			2-14	12/4	1	5	5.0	5	0	Oct 29		Atl							
										Nov 2	@	Pit							
2021 New	/ York	( Jets			RE	CEIVING				Nov 12	@	TB							
Date		Орр.	W/L	P/S	No	Yds	Avg	Lg	TD	Nov 19	@	Jax							
Sept 12	@	Car	L	S	0	0	-	0	0	Nov 26		Car							
Sept 19		NE	L	p	0	0	-	0	0	Dec 3		Ind							
Sept 26	@	Den	L	p	0	0	-	0	0	Dec 11	@	Mia							
Oct 3	_	Ten	W	S	0	0	-	0	0	Dec 17		Hou							
Oct 10	@	Atl	L	S	0	0	-	0	0	Dec 24	_	Sea							
Oct 24	@	NE	L	S	0	0	-	0	0	Dec 31	@	Hou							
Oct 31	_	Cin	W	IA	_			,-	_	Jan 6/7		Jax	4.5	0'0					
Nov 4	@	Ind	L	р	2	16	8.0	10	0	Totals			1-2	3/2	0	0	•	0	0
Nov 14		Buf	L	p	0	0	-	0	0										
Nov 21		Mia	L	S	0	0	-	0	0	I									

				TRE	ON W	/ESCO	'S NF	L STAT	ISTIC:	5				
REGU	LAR SEASON				REC	EIVING				RUSH	IING			
Year	Team	GP	GS	No	Yds	Avg	Lg	TD	Att	Yds	Avg	Lg	TD	
2019	New York Jets	16	1	2	47	23.5	32	0	1	2	2.0	2	0	
2020	New York Jets	12	4	1	5	5.0	5	0	1	0	0.0	0	0	
2021	New York Jets	12	7	3	35	11.7	19	0	0	0	-	0	0	
2022	Chicago	14	1	2	26	13.0	23	0	0	0	-	0	0	
2023	Tennessee	3	2	0	0	-	0	0	0	0	-	0	0	
NFL T	otals	57	15	8	113	14.1	32	0	2	2	1.0	2	0	

<u>Single-Game Highs</u> Receptions - 2 at Indianapolis (11/4/21) Receiving Yards - 32 vs. Pittsburgh (12/22/19) Long Reception - 32 vs. Pittsburgh (12/22/19)

## **Additional Statistics**

Special Teams Tackles - 2 (2019), 3 (2021), 1 (2022) Fumble Recoveries - 1 (2019), 1 (2021)



## NICK WESTBROOK-IKHINE

WIDE RECEIVER • 6'2" • 211 LBS • COLLEGE: INDIANA

ACQUIRED: FREE AGENT - 2020 • NFL EXPERIENCE (NFL/TITANS): 4/4

**HOMETOWN: LAKE MARY, FLA.** 

GAMES PLAYED/GAMES STARTED: 50/22 (PLAYOFFS: 2/0)

PRO: The Titans signed Nick Westbrook-Ikhine as a rookie free agent following the 2020 NFL Draft. The 6-foot-2-inch, 211-pounder provides versatility to the passing game with his ability to line up in multiple positions, while also contributing on special teams. After a rookie season in which he participated in 14 contests primarily on special teams and as a reserve at wide receiver, he totaled 33 games and 20 starts from 2021 to 2022. During those two seasons, he led the Titans in receiving yards (873) and touchdown catches (seven), and his 63 receptions in that time tied for first place. The Lake Mary, Fla., native appeared in 52 games with 36 starts and totaled 144 receptions for 2,226 yards with 16 touchdowns over four seasons at Indiana.

#### **CAREER HIGHLIGHTS:**

- In 2022, Westbrook-Ikhine recorded a career-high 13 starts, posting 25 catches for 397 yards and three touchdowns.
- In 2021, he set career marks in receptions (38), receiving yards (476) and touchdowns (four). His receptions, receiving yards and receiving touchdowns ranked second on the team.
- In 2021, Westbrook-Ikhine registered his first career 100-yard receiving game with seven catches for 107 yards against Houston (11/21/21).
- As a rookie in 2020, Westbrook-Ikhine saw action in 14 games with one start and collected three receptions for 33 yards.

#### TITANS TIDBITS:

- As an avid dog lover, Westbrook-Ikhine took care of dogs while in college through the popular app "Rover." Westbrook-Ikhine joined Rover the summer before his senior year at Indiana, and he would set his rate \$10-15 lower than the average price to ensure he was selected as a dog-sitter. Westbrook-Ikhine would bring the dogs everywhere with him, even to Indiana's indoor field, and would let the dogs run around on the turf. He has his own rescue dog now named Winston.
- In 2021, Westbrook-Ikhine was named the team's Ed Block Courage Award recipient.

#### **CAREER TRANSACTIONS:**

- The Lake Mary, Fla., native was signed by the Titans as a rookie free agent on May 7, 2020.
- Waived by the Titans on Sept. 5, 2020 and signed to the practice squad a day later.
- Activated from the practice squad to the active roster standard elevation on Sept. 14, 2020.
- Signed by the Titans from the practice squad to the active roster on Sept. 16, 2020.

#### **SEASON RECAPS:**

#### 2023 (3/1):

- At New Orleans (9/10), played as a reserve at wide receiver and finished second on the team with four catches and 58 receiving yards. Extended the Titans' final scoring drive with a 21-yard grab on third-and-two in the fourth quarter.
- Against L.A. Chargers (9/17), started at wide receiver and caught three passes for 25 yards with a touchdown. Got open in the end zone for a four-yard touchdown reception and a 24-21 lead with 2:25 remaining in regulation.
- At Cleveland (9/24), played as a reserve at wide receiver in his 50th career regular season game.

2022 (17/13): Played in all 17 games with 13 starts at wide receiver and registered 25 receptions for 397 yards with three touchdowns. Led the

- team in receiving yards twice in 2022 (at WAS, vs. DEN). Tied for the team lead in receptions twice in 2022 (vs. DEN, vs. CIN). Has two career 100-yard receiving performances, including one in 2022 (vs. DEN). Registered a career-high two receiving touchdowns against Denver (11/13/22).
- At Buffalo (9/19), started at wide receiver and helped set up the Titans' touchdown with a 13-yard, toe-drag grab down to the Bills' two-yard line during the opening drive.
- Against Las Vegas (9/25), started at wide receiver and hauled in three passes for 40 yards. Kept the Titans' third touchdown drive alive with a 10-yard catch on third-and-three in the second quarter.
- At Washington (10/9), started at wide receiver and snared two receptions for a team-best 72 receiving yards. Set up the Titans' game-winning touchdown with a career-long 61-yard grab to the Washington 12-yard line in the third quarter.
- Against Denver (11/13), started at wide receiver and set career-highs with 119 receiving yards and two receiving touchdowns on five total catches. Cut the Broncos' lead to 10-7 with a nine-yard, toe-drag touchdown grab in the corner of the end zone on third-and-goal with 12 seconds remaining in the first half. Gave the Titans a 14-10 advantage with a 63-yard touchdown catch on a flea flicker in the third quarter.
- Against Cincinnati (11/27), started at wide receiver and tied for the team lead with four catches for 58 yards. Extended the Titans' initial scoring drive with a 25-yard grab on third-and-10 late in the first quarter.
- Against Jacksonville (12/11), started at wide receiver and caught three passes for 23 yards with a touchdown. Extended the Titans' opening touchdown drive with a 13-yard grab on third-and-five in the opening quarter. Snared a two-yard touchdown pass in the corner of the end zone in the fourth quarter.
- 2021 (16/7, 1/0): Saw action in 16 games with seven starts at wide receiver and ranked second on the team with 38 receptions, 476 receiving yards and four receiving touchdowns, establishing career highs in each category. Collected three special teams tackles on coverage units. Was inactive for one game. Played as a reserve in the postseason contest. Led or tied for the team lead in receptions three times in 2021 (vPs. IND, at NE, at PIT). Led the team in receiving yards five times in 2021 (vs. IND, vs. HOU, at NE, at PIT, at HOU). Tied for the team lead in special teams tackles once in 2021 (vs. BUF). Named the team's Ed Block Courage Award recipient.
- Against Arizona (9/12), played as a reserve at wide receiver and on special teams. Set up the Titans' first touchdown with a 10-yard catch down to the Cardinals' one-yard line on third-and-10 in the second quarter.
- Against Indianapolis (9/26), started at wide receiver and led the team with a then-career-high four catches and a then-career-best 53 receiving yards with his first career touchdown. Corralled his first career touchdown reception on an 18-yard slant to give the Titans a 14-7 lead in the second quarter. Drew a 30-yard pass interference penalty during the Titans' third touchdown drive early in the fourth quarter.
- Against Buffalo (10/18), saw action as a reserve at wide receiver and caught three passes for 27 yards. Registered a special teams stop on coverage units. Hauled in all three receptions for 27 yards, including an eight-yard grab on third-and-six during the Titans' game-winning touchdown drive in the fourth quarter.
- At Indianapolis (10/31), played as a reserve at wide receiver and caught two passes for 16 yards with a touchdown. Posted a special teams tackle on coverage units. Gave the Titans a 21-17 lead with a five-yard touchdown catch on third-and-four in the third stanza.
- At L.A. Rams (11/7), saw action as a reserve at wide receiver and caught one pass for 14 yards. Extended the Titans' second touchdown drive with a 14-yard grab on third-and-four in the second quarter.

- Against New Orleans (11/14), started at wide receiver and hauled in one reception for 10 yards. Recovered the Saints' onside kick late in the fourth quarter which sealed the victory.
- Against Houston (11/21), led the team with a career-high 107 receiving yards on a career-best seven receptions. Kept the Titans' touchdown drive alive in the third quarter with an 16-yard reception on third-and-nine.
- At New England (11/28), started at wide receiver and tied for the team lead with two receptions for a team-high 25 yards with a touchdown. Cut the Patriots lead to 7-6 with a one-yard touchdown catch from Ryan Tannehill on third-and-one early in the second quarter.
- At Pittsburgh (12/19), started at wide receiver and tied for the team lead with four catches for a team-best 32 receiving yards.
- Against San Francisco (12/23), played as a reserve at wide receiver and snared two receptions for 38 yards. Extended the Titans' first scoring drive with a 24-yard reception on third-and-15 in the third quarter.
- At Houston (1/9), played as a reserve at wide receiver and led the team with 78 receiving yards on four catches with a touchdown. Hauled in a 29-yard reception over the middle and between two defenders in the opening quarter. Snared a four-yard touchdown pass with 11 seconds remaining in the first half. Got open after Tannehill somehow eluded a sack and snagged a 36-yard completion on third-and-five in the fourth quarter.
- Against Cincinnati (1/22), saw action as a reserve at wide receiver in the divisional playoff match.

**2020 (14/1, 1/0):** Appeared in 14 games with one start at wide receiver as a rookie and caught three passes for 33 yards. Collected two special teams tackles on coverage units. Was inactive for two games. Saw action as a reserve in the postseason contest and caught two passes for 17 yards and led the team with a special teams tackle. Led or tied for the team lead in special teams tackles twice in 2020 (at HOU, vs. BAL). Made his NFL debut against Jacksonville (9/20/20). Made his first career start against Houston (10/18/20).

- Against Jacksonville (9/20), played as a reserve on special teams and at wide receiver in his first NFL contest.
- Against Buffalo (10/13), played significant snaps as a reserve at wide receiver and notched his first career NFL reception for seven yards.
- Against Houston (10/18), made his first career start at wide receiver and hauled in a two-point conversion in the fourth quarter. Increased the Titans' lead to 29-23 with a two-point conversion grab in the back of the endzone in the fourth quarter.
- At Baltimore (11/22), played as a reserve on special teams and caught one pass from Logan Woodside for seven yards on a fake punt in the second quarter.
- Against Detroit (12/20), played as a reserve on special teams. Notched a tackle on defense and a special teams stop on coverage units. Raced down the field as a gunner and stonewalled Jamal Agnew for a one-yard loss on a punt return in the third quarter. Sniffed out a fake punt and stuffed C.J. Moore one yard short of the first down in the fourth quarter.
- At Green Bay (12/27), saw action as a reserve at wide receiver and on special teams. Hauled in one pass for 19 yards.
- At Houston (1/3), played as a reserve at wide receiver and on special teams in the Titans' division-clinching victory. Notched a special teams tackle on coverage units.
- Against Baltimore (1/10), saw action as a reserve at wide receiver and caught two passes for 17 yards in his postseason debut. Registered a special teams tackle on coverage units.

#### COLLEGE:

- Appeared in 52 games with 36 starts and totaled 144 receptions for 2,226 yards with 16 touchdowns over four seasons at Indiana. Ranked sixth in school history in catches, seventh in yardage and touchdowns, and tied for seventh in 100-yard receiving games (six). Became the seventh Hoosier to reach 125 receptions and 2,000 yards.
- As a senior (2019), appeared in all 13 games and made 12 starts. Caught 42 passes for 572 yards and a team-high five touchdowns. Named as a William V. Campbell Trophy semifinalist.
- As a redshirt junior (2018), started all 12 games and made 42 catches for a team-leading 590 yards and four touchdowns. Named to the Biletnikoff Award Watch List.
- As a junior (2017), received a medical redshirt after suffering a seasonending injury in the season opener.
- As a sophomore (2016), saw action in all 13 games and made 12 starts.
   Made 54 receptions for 995 yards and six touchdowns, all of which were career-high marks. His 995 yards led the team and ranked seventh on

Indiana's single-season list.

- As a freshman (2015), appeared in all 13 games and made six receptions for 69 yards and one touchdown.
- Graduated in December 2019 with a business marketing degree from Indiana.

- Attended Lake Mary (Fla.) High School where he was named first team all-state, all-district and All-Central Florida as a senior after he recorded 84 receptions for 1,853 yards and 21 touchdowns.
- Caught 52 passes for 826 yards and 13 scores as a junior.
- · Also lettered in track and field and lacrosse.
- · Son of Amy and Jeff Nickel.
- Follow Westbrook-Ikhine on Twitter at @nick\_west15 and on Instagram at @nickwestbrook15.
- · Born Nicholas Westbrook-Ikhine on March 21, 1997 in Lake Mary, Fla.

					NIC	K WE	STBF	<b>ROO</b>	K-IKI	IINE'	<b>S</b> (	AM	E-E	Y-G	ME				
2020 Ten	nesse	e Titans			RE	CEIVING				I 2022 Ten	nesse	e Titans			RE	CEIVING			
Date		Opp.	W/L	P/S	No	Yds	Avg	Lg	TD	Date		Орр.	W/L	P/S	No	Yds	Avg	Lg	TD
Sept 14	@	Den	W	IA						Sept 11		NYG	L	S	1	13	13.0	13	0
Sept 20		Jax	W	р	0	0	-	0	0	Sept 19	@	Buf	L	S	1	13	13.0	13	0
Sept 27	@	Min	W	р	0	0	-	0	0	Sept 25		LV	W	S	3	40	13.3	15	0
Oct 13		Buf	W	р	1	7	7.0	7	0	Oct 2	@	Ind	W	р	0	0	-	0	0
Oct 18		Hou	W	S	0	0	-	0	0	Oct 9	@	Was	W	S	2	72	36.0	61	0
Oct 25		Pit	L	р	0	0	-	0	0	Oct 23		Ind	W	S	0	0	-	0	0
Nov 1	@	Cin	L	p	0	0	-	0	0	Oct 30	@	Hou	W	S	0	0	-	0	0
Nov 8		Chi	W	p	0	0	-	0	0	Nov 6	@	KC	L	р	0	0	-	0	0
Nov 12		Ind	L	p	0	0	-	0	0	Nov 13		Den	W	S	5	119	23.8	63t	2
Nov 22	@	Bal	W	p	1	7	7.0	7	0	Nov 17	@	GB	W	S	2	28	14.0	19	0
Nov 29	@	Ind	W	p	0	0	-	0	0	Nov 27		Cin	L	S	4	58	14.5	25	0
Dec 6		Cle	L	IA						Dec 4	@	Phi	L	р	1	4	4.0	4	0
Dec 13	@	Jax	W	р	0	0	-	0	0	Dec 11		Jax	L	S	3	23	7.7	13	1
Dec 20		Det	W	p	0	0	-	0	0	Dec 18	@	LAC	L	S	0	0	-	0	0
Dec 27	@	GB	L	р	1	19	19.0	19	0	Dec 24		Hou	L	S	2	23	11.5	14	0
Jan 3	@	Hou	W	p	0	0	-	0	0	Dec 29		Dal	L	S	1	4	4.0	4	0
Totals			11-5	14/1	3	33	11.0	19	0	Jan 7	@	Jax	L	р	0	0	-	0	0
Playoffs										Totals			7-10	17/13	25	397	15.9	63t	3
Jan 10		Bal	L	р	2	17	8.5	12	0										
Totals			0-1	1/0	2	17	8.5	12	0	2023 Ten	nesse				RE	ECEIVING			
										Date		Орр.	W/L	P/S	No	Yds	Avg	Lg	TD
2021 Ten	nesse					CEIVING				Sept 10	@	NO	L	р	4	58	14.5	24	0
Date		Орр.	W/L	P/S	No	Yds	Avg	Lg	TD	Sept 17		LAC	W	S	3	25	8.3	14	1
Sept 12		Ari	L	р	1	10	10.0	10	0	Sept 24	@	Cle	L	р	0	0	-	0	0
Sept 19	@	Sea	W	р	1	6	6.0	6	0	Oct 1	_	Cin							
Sept 26	_	Ind	W	S	4	53	13.3	18t	1	Oct 8	@	Ind							
Oct 3	@	NYJ	L	S	3	29	9.7	18	0	Oct 15		Bal							
Oct 10	@	Jax	W	IA						Oct 29	_	Atl							
Oct 18		Buf	W	р	3	27	9.0	14	0	Nov 2	@	Pit							
Oct 24		KC	W	р	0	0	-	0	0	Nov 12	@	TB							
Oct 31	@	Ind	W	р	2	16	8.0	11	1	Nov 19	@	Jax							
Nov 7	@	LAR	W	p	1	14	14.0	14	0	Nov 26		Car							
Nov 14		NO	W	S	1	10	10.0	10	0	Dec 3	_	Ind							
Nov 21	_	Hou	L	p	7	107	15.3	46	0	Dec 11	@	Mia							
Nov 28	@	NE	L	S	2	25	12.5	24	1	Dec 17		Hou							
Dec 12	_	Jax	W	S	3	31	10.3	15	0	Dec 24	_	Sea							
	@	Pit	L	S	4	32	8.0	12	0	Dec 31	@	Hou							
Dec 19		SF	W	p S	2	38	19.0	24	0	Jan 6/7		Jax		•"			4		
Dec 19 Dec 23				Ć.	0	0		0	0	Totals			1-2	3/1	7	83	11.9	24	1
Dec 19 Dec 23 Jan 2	0	Mia	W					36	1	I									
Dec 19 Dec 23 Jan 2 Jan 9	@		W	р	4	78	19.5												
Dec 19 Dec 23 Jan 2 Jan 9 Totals	@	Mia			38	78 <b>476</b>	12.5	46	4										
Dec 19 Dec 23 Jan 2 Jan 9 Totals Playoffs	@	Mia Hou	W	p 16/7	38	476		46	4										
Dec 19 Dec 23 Jan 2 Jan 9 Totals Playoffs Jan 22	@	Mia	W 12-5 L	р <b>16/7</b> р	<b>38</b> 0	<b>476</b> 0	12.5	<b>46</b> 0	<b>4</b> 0										
Dec 19 Dec 23 Jan 2 Jan 9 Totals Playoffs	@	Mia Hou	W	p 16/7	38	476		46	4										

			NIC	K WES	STBRO	OK-IK	HINE	'S NFL	. STATI	STICS	•			
REGU	LAR SEASON				RECI	EIVING				RUSH	IING			
Year	Team	GP	GS	No	Yds	Avg	Lg	TD	Att	Yds	Avg	Lg	TD	
2020	Tennessee	14	1	3	33	11.0	19	0	0	0	-	Ō	0	
2021	Tennessee	16	7	38	476	12.5	46	4	0	0	-	0	0	
2022	Tennessee	17	13	25	397	15.9	63t	3	0	0	-	0	0	
2023	Tennessee	3	1	7	83	11.9	24	1	0	0	-	0	0	
NFL T	otals	50	22	73	989	13.5	63t	8	0	0	-	0	0	
PLAY	OFFS				RECI	EIVING				RUSH	IING			
Year	Team	GP	GS	No	Yds	Avg	Lg	TD	Att	Yds	Avg	Lg	TD	
2020	Tennessee	1	0	2	17	8.5	12	0	0	0	-	0	0	
2021	Tennessee	1	0	0	0	-	0	0	0	0	-	0	0	
NFL T	otals	2	0	2	17	8.5	12	0	0	0	-	0	0	

#### **Single-Game Highs**

Receptions - 7 vs. Houston (11/21/21) Receiving Yards - 119 vs. Denver (11/13/22) Long Reception - 63t vs. Denver (11/13/22) Receiving Touchdowns - 2 vs. Denver (11/13/22)

#### **Additional Career Statistics**

Tackles - 1 (2020)

Special Teams Tackles - 2 (2020), 3 (2021)

Misc. Tackles - 1 (2020), 1 (2022)

Two-Point Conversions - 1 reception (2020)


Fumble Recoveries - 1 (2022)

#### **Playoff Single-Game Highs**

Receptions - 2 vs. Baltimore (1/10/21) Receiving Yards - 17 vs. Baltimore (1/10/21) Long Reception - 12 vs. Baltimore (1/10/21)

#### **Additional Career Playoff Statistics**

Special Teams Tackles - 1 (2020)



# **81** JOSH WHYLE

TIGHT END • 6'7" • 248 LBS • COLLEGE: CINCINNATI

ACQUIRED: 5TH ROUND - 2023 • NFL EXPERIENCE (NFL/TITANS): ROOKIE

**HOMETOWN: CINCINNATI, OHIO** 

GAMES PLAYED/GAMES STARTED: 3/0 (PLAYOFFS: 0/0)

PRO: The Titans selected Josh Whyle in the fifth round (147th overall) of the 2023 NFL Draft to bring youth and receiving ability to the tight end corps. The 6-foot-7-inch, 248-pounder appeared in 52 games with 20 starts over five seasons (2018-22) at Cincinnati and caught 88 passes for 1,062 yards with 15 touchdowns. In his final campaign with the Bearcats, Whyle earned first-team All-ACC honors after registering 32 receptions for 326 yards and three touchdowns.

#### **CAREER HIGHLIGHTS:**

 Whyle was a three-time All-AAC selection who set the Bearcats' school record for most career receiving touchdowns by a tight end with 15 scoring grabs.

#### **TITANS TIDBITS:**

- Whyle had the chance to meet Titans great Delanie Walker at the 2023 NFL Combine and the two tight ends enjoyed dinner together one evening.
- Whyle loves country music and his all-time favorite artists are Johnny Cash, Luke Combs and Kenny Chesney.
- In his free time, Whyle enjoys being outdoors and likes to golf and fish.
- Whyle is a cat lover and has two named Boots and Georgie.

#### **CAREER TRANSACTIONS:**

 The Cincinnati, Ohio, native was selected by the Titans in the fifth round (147th overall) of the 2023 NFL Draft.

#### **SEASON RECAPS:**

2023 (3/0): Made his NFL debut at New Orleans (9/10/23).

- At New Orleans (9/10), played as a reserve on special teams and saw limited snaps at tight end in his first career NFL contest.
- Against L.A. Chargers (9/17), saw action as a reserve at tight end and on special teams.
- At Cleveland (9/24), played as a reserve at tight end and on special teams.

#### COLLEGE:

• In five seasons at Cincinnati (2018-22), Whyle appeared in 52 games with 20 starts and tallied 88 receptions for 1,062 yards with 15 touchdowns with all but two catches coming in his final three seasons. Collected All-AAC first-team accolades as a senior in 2022, solidifying himself as one of the nation's top all-around tight ends. Set the Cincinnati school record for career touchdown receptions by a tight end (15), breaking Brent Celek's mark.

**AS A SENIOR (2022),** Appeared in 12 games with 10 starts and collected All-AAC first-team honors. Selected as a team captain and hauled in 32 receptions for 326 yards with three touchdowns.

- At Arkansas (9/3), caught five passes for 38 yards.
- At Southern Methodist (10/22), brought in four receptions for 53 yards in a 29-27 victory.
- At Temple (11/19), tallied a career-high seven receptions for 70 in a 23-3 victory.

**AS A JUNIOR (2021)**, played in 14 games with eight starts and earned All-AAC honorable mention accolades. Ranked second on the squad with six touchdowns to go along with his 332 receiving yards on 26 catches. Scored five touchdowns in four weeks from Oct. 23 to Nov. 12.

- Against Miami (Ohio) (9/4), opened the season with two catches for 32 yards with a touchdown in the win.
- Against Central Florida (10/16), named the Bearcats' Special Teams

Player of the Week after blocking his first career punt.

- At Navy (10/23), notched four catches for 60 yards and two touchdowns.
- At Tulane (10/30), named Cincinnati's Offensive Player of the Week after registering four catches for 79 yards and another two touchdowns.
- At South Florida (11/12), tied his then career-high with five catches for 61 yards in the win.

AS A SOPHOMORE (2020), played in 10 games with two starts at tight end and led the team with 353 receiving yards on 28 catches with six touchdowns. Earned third-team All-America honors from Pro Football Focus and second-team All-AAC accolades. According to Pro Football Focus, he generated a 92.9 receiving grade and 2.94 yards per route run avg., both of which trailed only Kyle Pitts for the best among NCAA FBS tight ends.

- Against Austin Peay (9/19), posted three receptions for 61 yards and his first career touchdown in the season opener.
- Against Houston (11/7), snared a season-high five catches for 38 yards with a four-yard touchdown grab.
- At Central Florida (10/29), posted a career-high 81 yards and a 29-yard receiving score in a win.

AS A REDSHIRT FRESHMAN (2019), appeared in all 12 games as a reserve and made a pair of catches for 51 yards. Named to the 2019 AAC All-Academic Team.

- Against UCLA (8/29), notched his first career reception, hauling in a 19-yard pass.
- Against Connecticut (11/9), set a then career-best with a 32-yard catch.

**AS A FRESHMAN (2018),** redshirted after suffering a preseason injury in training camp which limited his availability early in the season. Utilized a new NCAA rule which allowed him to play in four games as a true freshman.

 Graduated from Cincinnati in the Fall of 2021 with a degree in criminal justice.

- Attended La Salle (Cincinnati, Ohio) High School and helped lead the program to a 50-8 record with three Ohio High School Athletic Association Division II titles.
- As a senior (2017), led the Lancers and ranked fourth in the GCL South with 37 receptions for 442 yards and three touchdowns. Received first-Team Division II All-Ohio and first-team All-Southwest District Division II honors by the Ohio Prep Sportswriters Association. Also earned first-team All-GCL South honors.
- As a junior (2016), caught 40 passes for 546 yards and six touchdowns as he helped the Lancers capture their third-consecutive state title. Earned first-team All-GCL South honors.
- · Also competed in basketball.
- Son of Tim and Christine Whyle and has an older brother, Jacob.
- Follow Whyle on Instagram at @joshwhyle.
- Follow Whyle on Twitter at @JoshWhyle81.
- Born Joshua James Whyle on Sept. 8, 1999 in Cincinnati, Ohio.

	JOSH WHYLE'S COLLEGE STATISTICS														
REGU	LAR SEASON				RECI	EIVING									
Year	Team	GP	GS	No	Yds	Avg	Lg	TD	Att	Yds	Avg	Lg	TD		
2018	Cincinnati	4	0	0	0	-	Ō	0	0	0	-	0	0		
2019	Cincinnati	12	0	2	51	25.5	32	0	0	0	-	0	0		
2020	Cincinnati	10	2	28	353	12.6	30	6	0	0	-	0	0		
2021	Cincinnati	14	8	26	332	12.8	31t	6	0	0	-	0	0		
2022	Cincinnati	12	10	32	326	10.2	35	3	0	0	-	0	0		
NFL T	otals	52	20	88	1,062	12.1	35	15	0	0	-	0	0		

<u>Single-Game Highs</u> Receptions - 7 at Temple (11/19/22)

Receiving Yards - 81 at Central Florida (11/21/20)

Long Reception - 35 at Southern Methodist (10/22/22)

Touchdowns - 2 (Twice, last at Tulane 10/30/21)

	JOSH WHYLE'S GAME-BY-GAME																		
2023 Teni	nesse	e Titans			RE	CEIVING		Dec 3		Ind									
Date		Opp.	W/L	P/S	No	Yds	Avg	Lg	TD	Dec 11	@	Mia							
Sept 10	@	NO	L	р	0	0	-	0	0	Dec 17		Hou							
Sept 17		LAC	W	p p	0	0	-	0	0	Dec 24		Sea							
Sept 24	@	Cle	L	p p	0	0	-	0	0	Dec 31	@	Hou							
Oct 1		Cin		'						Jan 6/7		Jax							
Oct 8	@	Ind								Totals			1-2	3/0	0	0	-	0	0
Oct 15		Bal																	
Oct 29		Atl																	
Nov 2	@	Pit																	
Nov 12	@	TB																	
Nov 19	@	Jax																	
Nov 26		Car																	

	JOSH WHYLE'S NFL STATISTICS														
REGU	LAR SEASON				RECE	EIVING			RUSHING						
Year	Team	GP	GS	No	Yds	Avg	Lg	TD	Att	Yds	Avg	Lg	TD		
2023	Tennessee	3	0	0	0	-	0	0	0	0	-	0	0		
NFL T	otals	3	0	0	0	-	0	0	0	0	-	0	0		

#### **Single-Game Highs**

Receptions -


Receiving Yards -

Long Reception -

Receiving Touchdowns -

#### **Additional Statistics**

Special Teams Tackles -



## MALIK WILLIS

QUARTERBACK • 6'1" • 219 LBS • COLLEGE: LIBERTY

**ACQUIRED: 3RD ROUND - 2022** 

NFL EXPERIENCE (NFL/TITANS): 2/2 • HOMETOWN: ATLANTA, GA.

GAMES PLAYED/GAMES STARTED: 8/3 (PLAYOFFS: 0/0)

PRO: The Titans selected Malik Willis in the third round (86th overall) of the 2022 NFL Draft. During his first NFL season, he appeared in eight games with three starts at quarterback, totaling 276 passing yards, 123 rushing yards and one rushing score. The 6-foot-1-inch, 219-pound signal caller possesses a dynamic skill set that includes a strong, accurate arm and elusiveness as a runner. A native of Atlanta, Ga., he spent three total years at Liberty, including a 2019 redshirt campaign, after transferring from Auburn. During his two seasons as Liberty's starting signal caller, he directed the Flames to two bowl victories and led the FBS with 74 total passing (47) and rushing (27) touchdowns. He was the third quarterback drafted in 2022 after the Titans traded up four spots in the third round to select him.

#### **CAREER HIGHLIGHTS:**

- As a rookie in 2022, Willis saw action in eight games and recorded three starts. He won his first NFL start on Oct. 30, 2022 at Houston.
- In his final season at Liberty in 2021, Willis led the Flames to an 8-5 record and a bowl win. He completed 207 of 339 passes for 2,857 yards and 27 touchdowns to go along with 197 rushing attempts for 878 yards and 13 touchdowns.

#### TITANS TIDBITS:

- In recognition of his stellar play on the field and outstanding character off the gridiron, Willis was named the 2021 Bobby Bowden Trophy winner. The award is presented annually to "a college football player who epitomizes a student-athlete of faith and conducts himself as an exemplary model in the classroom, on the field, on the campus and in the community." The other two finalists for the 2021 award were Georgia kicker/punter Jake Camarda and Michigan defensive end Aidan Hutchinson.
- Willis' uncle James Anderson was a linebacker who played 10 seasons in the NFL, including time in 2014 with the Titans. Anderson also played with the Panthers (2006-12), Bears (2013) and Saints (2015). Willis' cousin Nigel Warrior was a defensive back at the University of Tennessee (2016-19) before playing in the NFL for the Ravens (2020) and Seahawks (2021).
- Willis says that one of his bucket list goals is to one day win the Walter Payton NFL Man of the Year Award.
- Off the field, Willis enjoys playing video games and lists Call of Duty, Madden NFL, NBA2K and FIFA as his favorites.

#### **CAREER TRANSACTIONS:**

 The Atlanta, Ga., native was selected by the Titans in the third round (86th overall) of the 2022 NFL Draft.

#### **SEASON RECAPS:**

#### 2023 (0/0):

- At New Orleans (9/10), did not play as the backup quarterback.
- Against L.A. Chargers (9/17), did not play as the backup quarterback.
- At Cleveland (9/24), did not play as the backup quarterback.

**2022 (8/3):** Saw action in eight games with three starts at quarterback during his rookie campaign. Completed 31 of 61 passes for 276 yards with three interceptions. Carried the ball 27 times for 123 yards with a rushing score. Did not play as the backup quarterback in nine contests.

- At Buffalo (9/19), entered the game at quarterback late in the third quarter and completed one of four passes for six yards. Rushed four times for 16 yards.
- Against Indianapolis (10/23), saw limited action as a reserve at quarterback.

- At Houston (10/30), made his first career start and earned his first career victory. Completed six of 10 passes for 55 yards with an interception. Rushed five times for 12 yards. Became the sixth rookie quarterback in franchise history and the first since Marcus Mariota in 2015 to win his first NFL start.
- At Kansas City (11/6), started at quarterback and completed five of 16 passes for 80 yards. Rushed eight times for 40 yards. Kickstarted the Titans' first touchdown drive with a 16-yard pass to Austin Hooper along the sideline in the second quarter. Set up the Titans' second touchdown with an 18-yard, back-shoulder throw to Hooper to the Chiefs' two-yard line in the second stanza.
- At Philadelphia (12/4), played as a reserve late in the fourth quarter and completed two of four passes for 16 yards. Rushed once for eight yards.
- At L.A. Chargers (12/18), played a series as a reserve in the second quarter after Ryan Tannehill left the game with an injury. Completed three of four passes for 20 yards. Rushed once for eight yards.
- Against Houston (12/24), started at quarterback and completed 14 of 23 passes for 99 yards with two interceptions. Rushed seven times for 43 yards with his first career rushing touchdown. Extended the Titans' first touchdown drive with a three-yard sneak on fourth-and-one in the first quarter. Gave the Titans a 14-10 lead with a 14-yard touchdown run off left tackle in the third quarter.

#### **COLLEGE:**

- Played two seasons at Liberty after spending his first two collegiate seasons at Auburn. In four total seasons, he appeared in 38 games with 23 starts, completing 388 of 618 passes for 5,186 yards and 48 touchdowns with 18 interceptions. He also rushed for 2,131 yards and 29 touchdowns on 366 career rushing attempts. His 74 total passing and rushing touchdowns from 2020 to 2021 ranked first among all FBS players. His record in 23 career starts was 17-6, all with Liberty, including two bowl victories.
- As a senior at Liberty in 2021, started all 13 games at quarterback. Completed 207 of 339 passing attempts for 2,857 yards and 27 touchdowns, and he also led Liberty in rushing with 878 yards and 13 touchdowns on 197 carries. Honors included Bobby Bowden Trophy, Davey O'Brien National Quarterback Award semifinalist, Maxwell Award semifinalist, Phil Steele Postseason All-Independent first team and 2022 Reese's Senior Bowl invitation. His 3,736 total offensive yards ranked second in program history for a single season. Broke his own single-season school record with 40 total touchdowns. Ranked eighth in the country in points responsible for (242/18.6 per game), 18th in passing touchdowns, 20th in total offense (287.7 yards per game) and 20th in passing yards per completion (13.83).
- As a junior at Liberty in 2020, started all 10 games in which he played in his first season as Liberty's quarterback after sitting out 2019 due to transfer rules. Won each of his first seven career starts. Completed 170 of 265 passes for 2,260 yards, 20 touchdowns and six interceptions. Added 141 rushing attempts for 944 yards and 14 touchdowns. Had at least one rushing touchdown in eight of his 10 games. Led all FBS quarterbacks in rushing yards and touchdowns. Other national rankings included eighth in points responsible for (204) and points responsible for per game (20.4); ninth in total offense (320.4 yards per game); 11th in total touchdowns (14); 17th in passing efficiency (156.2); and 16th in passing touchdowns.
- Redshirted under transfer rules during his first year at Liberty in 2019.
- As a sophomore in 2018, appeared in eight games at Auburn, completing five of his seven pass attempts for 24 yards. Added 12 rushing attempts for 88 yards and one touchdown.
- As a freshman in 2017, saw action in seven games at Auburn, completing

six of his seven pass attempts for 45 yards and one touchdown. Added 16 rushing attempts for 221 yards and a score.

• Graduated from Liberty in December 2020 with a degree in interdisciplinary studies with a focus in business and sports management. He entered the NFL in 2022 three classes from receiving an MBA.

- Attended Roswell (Atlanta, Ga.) High School as a senior after transferring from Westlake (Atlanta, Ga.) High School.
- Led the Roswell Hornets to the Class 7A state title game as a senior.
   Passed for 2,562 yards, rushed for 1,033 yards, and accounted for 37 total touchdowns.
   Named Class 7A AJC offensive player of the year and first-team All-State.
- Also played high school baseball as a shortstop, third baseman, catcher and pitcher.
- Son of Shastca Grier and Harold Willis with one brother and one sister.
- Follow Willis on Twitter and Instagram at @malikwillis.
- Follow Willis on Tiktok at @malikwillisQB.
- Born Malik Antonio Willis on May 25, 1999 in College Park, Ga.

MALIK WILLIS' GAME-BY-GAME																						
2022 Ter	2022 Tennessee Titans PASSING													USHING			COMBIN	ED RUSH + PASS				
Date		Орр	W/L	P/S	Att	Cmp	Pct	Yds Y	ds/Att	TD	Int	Lg	Sk	Lst	Rating	Att	Yds	Avg	Lg	TD	Yards	Touchdowns
Sept 11		NYG	L	DNP																		
Sept 19	@	Buf	L	р	4	1	25.0	6	1.5	0	0	6	0	0	39.6	4	16	4.0	8	0	22	
Sept 25		LV	W	DNP																		
Oct 2	@	Ind	W	DNP																		
Oct 9	@	Was	W	DNP																		
Oct 23	_	Ind	W	p	0	0	-	0	-	0	0	0	0	0	-	0	0	-	0	0	0	
Oct 30	@	Hou	W	S	10	6	60.0	55	5.5	0	1	16	3	15	35.4	5	12	2.4	6	0	67	
Nov 6	@	KC	L	S	16	5	31.3	80	5.0	0	0	48	3	23	49.0	8	40	5.0	17	0	120	
Nov 13		Den	W	р	0	0	-	0	-	0	0	0	0	0	-	1	-4	-4.0	-4	0	-4	
Nov 17	@	GB	W	DNP																		
Nov 27	_	Cin	L	DNP											_							
Dec 4	@	Phi	L	р	4	2	50.0	16	4.0	0	0	10	0	0	60.4	1	8	8.0	8	0	24	
Dec 11		Jax	L	DNP																		
Dec 18	@	LAC	L	p	4	3	75.0	20	5.0	0	0	7	0	0	85.4	1	8	8.0	8	0	28	
Dec 24		Hou	L	S	23	14	60.9	99	4.3	0	2	15	4	11	34.5	7	43	6.1	14t	1	142	14r
Dec 29	_	Dal	L	DNP																		
Jan 7	@	Jax	L	DNP																		
Totals			7-10	8/3	61	31	50.8	276	4.5	0	3	48	10	49	42.8	27	123	4.6	17	1	399	
2023 Ter	ness							ASSING								ı		USHING				ED RUSH + PASS
Date		Орр	W/L	P/S	Att	Стр	P/ Pct	ASSING Yds Y	ds/Att	TD	Int	Lg	Sk	Lst	Rating	Att	RI Yds	USHING Avg	Lg	TD	COMBIN Yards	ED RUSH + PASS Touchdowns
Date Sept 10	@	<b>Opp</b> NO	W/L L	DNP	Att	Стр			ds/Att	TD	Int	Lg	Sk	Lst	Rating	Att			Lg	TD		
Date Sept 10 Sept 17	@	Opp NO LAC	W/L L W	DNP DNP	Att	Стр			ds/Att	TD	Int	Lg	Sk	Lst	Rating	Att			Lg	TD		
Date Sept 10 Sept 17 Sept 24		Opp NO LAC Cle	W/L L	DNP	Att	Cmp			ds/Att	TD	Int	Lg	Sk	Lst	Rating	Att			Lg	TD		
Date Sept 10 Sept 17 Sept 24 Oct 1	@	Opp NO LAC Cle Cin	W/L L W	DNP DNP	Att	Стр			ds/Att	TD	Int	Lg	Sk	Lst	Rating	Att			Lg	TD		
Date Sept 10 Sept 17 Sept 24 Oct 1 Oct 8	@	Opp NO LAC Cle Cin Ind	W/L L W	DNP DNP	Att	Стр			ds/Att	TD	Int	Lg	Sk	Lst	Rating	Att			Lg	TD		
Date Sept 10 Sept 17 Sept 24 Oct 1 Oct 8 Oct 15	@	Opp NO LAC Cle Cin Ind Bal	W/L L W	DNP DNP	Att	Стр			ds/Att	TD	Int	Lg	Sk	Lst	Rating	Att			Lg	TD		
Date Sept 10 Sept 17 Sept 24 Oct 1 Oct 8 Oct 15 Oct 29	@ @ @	Opp NO LAC Cle Cin Ind Bal Atl	W/L L W	DNP DNP	Att	Стр			ds/Att	TD	Int	Lg	Sk	Lst	Rating	Att			Lg	TD		
Date Sept 10 Sept 17 Sept 24 Oct 1 Oct 8 Oct 15 Oct 29 Nov 2	@ @ @	Opp NO LAC Cle Cin Ind Bal Atl Pit	W/L L W	DNP DNP	Att	Стр			ds/Att	TD	Int	Lg	Sk	Lst	Rating	Att			Lg	TD		
Date Sept 10 Sept 17 Sept 24 Oct 1 Oct 8 Oct 15 Oct 29 Nov 2 Nov 12	@ @ @	Opp NO LAC Cle Cin Ind Bal Atl Pit TB	W/L L W	DNP DNP	Att	Стр			ds/Att	TD	Int	Lg	Sk	Lst	Rating	Att			Lg	TD		
Date Sept 10 Sept 17 Sept 24 Oct 1 Oct 8 Oct 15 Oct 29 Nov 2 Nov 12 Nov 19	@ @ @	Opp NO LAC Cle Cin Ind Bal Atl Pit TB Jax	W/L L W	DNP DNP	Att	Стр			ds/Att	TD	Int	Lg	Sk	Lst	Rating	Att			Lg	TD		
Sept 10 Sept 17 Sept 24 Oct 1 Oct 8 Oct 15 Oct 29 Nov 2 Nov 12 Nov 19 Nov 26	@ @ @	Opp NO LAC Cle Cin Ind Bal Atl Pit TB Jax Car	W/L L W	DNP DNP	Att	Стр			ds/Att	TD	Int	Lg	Sk	Lst	Rating	Att			Lg	TD		
Date Sept 10 Sept 17 Sept 24 Oct 1 Oct 8 Oct 15 Oct 29 Nov 2 Nov 12 Nov 19 Nov 26 Dec 3		Opp NO LAC Cle Cin Ind Bal Atl Pit TB Jax Car Ind	W/L L W	DNP DNP	Att	Стр			ds/Att	TD	Int	Lg	Sk	Lst	Rating	Att			Lg	TD		
Date Sept 10 Sept 17 Sept 24 Oct 1 Oct 8 Oct 15 Oct 29 Nov 2 Nov 12 Nov 19 Nov 26 Dec 3 Dec 11	@ @ @	Opp NO LAC Cle Cin Ind Bal Atl Pit TB Jax Car Ind Mia	W/L L W	DNP DNP	Att	Стр			ds/Att	TD	Int	Lg	Sk	Lst	Rating	Att			Lg	TD		
Date Sept 10 Sept 17 Sept 24 Oct 1 Oct 8 Oct 15 Oct 29 Nov 2 Nov 12 Nov 19 Nov 26 Dec 3 Dec 11 Dec 17		Opp NO LAC Cle Cin Ind Bal Atl Pit TB Jax Car Ind Mia Hou	W/L L W	DNP DNP	Att	Стр			ds/Att	TD	Int	Lg	Sk	Lst	Rating	Att			Lg	TD		
Date Sept 10 Sept 17 Sept 24 Oct 1 Oct 8 Oct 15 Oct 29 Nov 2 Nov 19 Nov 26 Dec 3 Dec 11 Dec 17 Dec 24	@ @ @ @ @	NO LAC Cle Cin Ind Bal Atl Pit TB Jax Car Ind Mia Hou Sea	W/L L W	DNP DNP	Att	Cmp			ds/Att	TD	Int	Lg	Sk	Lst	Rating	Att			Lg	TD		
Date Sept 10 Sept 17 Sept 24 Oct 1 Oct 8 Oct 15 Oct 29 Nov 2 Nov 19 Nov 26 Dec 3 Dec 11 Dec 17 Dec 24 Dec 31		NO LAC Cle Cin Ind Bal Atl Pit TB Jax Car Ind Mia Hou Sea Hou	W/L L W	DNP DNP	Att	Cmp			ds/Att	TD	Int	Lg	Sk	Lst	Rating	Att			Lg	TD		
Date Sept 10 Sept 17 Sept 24 Oct 1 Oct 8 Oct 15 Oct 29 Nov 2 Nov 12 Nov 19 Nov 26 Dec 3 Dec 11 Dec 17 Dec 24 Dec 31 Jan 6/7	@ @ @ @ @	NO LAC Cle Cin Ind Bal Atl Pit TB Jax Car Ind Mia Hou Sea	W/L L W L	DNP DNP DNP			Pct	Yds Y							·		Yds	Avg			Yards	
Date Sept 10 Sept 17 Sept 24 Oct 1 Oct 8 Oct 15 Oct 29 Nov 2 Nov 19 Nov 26 Dec 3 Dec 11 Dec 17 Dec 24 Dec 31	@ @ @ @ @	NO LAC Cle Cin Ind Bal Atl Pit TB Jax Car Ind Mia Hou Sea Hou	W/L L W	DNP DNP	Att	Cmp 0			ds/Att	TD 0	Int 0	Lg 0	Sk	Lst	Rating	Att			Lg	TD 0		

	MALIK WILLIS' NFL STATISTICS																	
REGULAR SEASON PASSING													RUS	SHING				
Year	Team	GP/GS	Att	Cmp	Pct	Yds	Yd/Att	TD	INT	Lg	Sk	Yds	Rat	Att	Yds	Avg	Lg	TD
2022	TEN	8/3	61	31	50.8	276	4.5	0	3	48	10	49	42.8	27	123	4.6	17	1
2023	TEN	0/0	0	0	-	0	-	0	0	0	0	0	-	0	0	-	0	0
NFL Totals 8/3			61	31	50.8	276	4.5	0	3	48	10	49	42.8	27	123	4.6	17	1

Regular Season Career record as starter: 1-2 (.333)

#### Single-Game Highs

Attempts - 23 vs. Houston (12/24/22) Completions - 14 vs. Houston (12/24/22) Passing Yards - 99 vs. Houston (12/24/22)

Touchdown Passes -

Long Completion - 48 at Kansas City (11/6/22) Completion Percentage - 60.9 vs. Houston (12/24/22) Rushes - 8 at Kansas City (11/6/22) Rushing Yards - 43 vs. Houston (12/24/22) Long Rush - 17 at Kansas City (11/6/22) Rushing Touchdowns - 1 vs. Houston (12/24/22)

#### **Additional Statistics**

Misc. Tackles - 1 (2022) Fumble Recoveries - 1 (2022)



# TENNESSEE TITANS NESSEE TITANS SECTION 1997 SECTION 199

WEEK 3 / THROUGH SUNDAY, SEPTEMBER 24, 2023

WEEK 3 / THROUGH	SUNDAY,	SEPIEMBI	SR 24, 20	123				
OFFENSE	Det.	G.B.	Atl.	Jax	Balt.	Clev.	Cin.	Tenn.
GAMES (Won-Lost)	2-1	2-1	2-1	1-2	2-1	2-1	0-2	1-2
FIRST DOWNS	62	53	56	60	64	64	25	44
Rushing	18	14	25	18	30	26	6	15
Passing	39	33	25	37	27	33	16	22
Penalty	5	6	6	5	7	5	3	7
YDS GAINED (tot)	1144 381.3	893 297.7	850 283.3	1017 339.0	1044 348.0	1099 366.3	424 212.0	720 240.0
Avg per Game RUSHING (net)	335	297.7 271	385	295	474	482	141	240.0
Avg per Game	111.7	90.3	128.3	98.3	158.0	160.7	70.5	90.3
Rushes	92	79	91	80	106	106	35	71
Yards per Rush	3.6	3.4	4.2	3.7	4.5	4.5	4.0	3.8
PASSING (net)	809	622	465	722	570	617	283	449
Avg per Game	269.7	207.3	155.0	240.7	190.0	205.7	141.5	149.7
Passes Att.	103	96	88	116	86	102	73	83
Completed	72	51 52 1	55	76	63	65 63 7	41	49
Pct Completed Yards Gained	69.9 819	53.1 655	62.5 553	65.5 744	73.3 608	63.7 678	56.2 304	59.0 548
Sacked	3	3	12	6	8	12	3	13
Yards Lost	10	33	88	22	38	61	21	99
Had intercepted	2	1	1	2	1	2	1	3
Yards Opp Ret	40	0	-2	34	0	50	36	5
Opp TDs on Int	1	0	0	0	0	1	0	0
PUNTS	12	13	14	12	14	15	13	15
Avg Yards	45.8	46.2	48.4	46.7	49.6	47.2	40.7	52.5
PUNT RETURNS	5	6	7	4	5	5	4	7
Avg Return Returned for TD	9.2	9.7 0	5.0 0	15.8 0	9.4	5.2 0	26.3 1	8.7 0
KICKOFF RETURNS	0	5	3	4	2	1	2	1
Avg Return	0.0	26.8	15.3	23.0	19.0	26.0	22.5	21.0
Returned for TD	0	0	0	0	0	0	0	0
PENALTIES	18	27	16	12	20	18	9	21
Yards Penalized	206	220	177	104	167	170	50	170
FUMBLES BY	4	3	2	7	6	9	0	1
Fumbles Lost	3	0	1	3	3	5	0	0
Opp Fumbles	1	1	2	6	2	2 1	2 1	5
Opp Fum Lost POSS. TIME (avg)	1	1 28:32	1 29:32	4 31:17	1 30:35	36:36	25:33	2 29:05
TOUCHDOWNS	9	10	5	6	8	7	3	3
Rushing	3	2	3	3	6	3	0	2
Passing	5	7	2	3	2	4	2	1
Returns	1	1	0	0	0	0	1	0
EXTRA-PT KICKS	9/9	9/9	4/5	6/6	7/7	4/4	3/3	3/3
2-PT CONVERSIONS	0/0	1/1	0/0	0/0	1/1	3/3	0/0	0/0
FIELD GOALS/FGA	3/3	3/3	7/8	5/7	4/6	7/8	2/3	8/8
POINTS SCORED	72	80	55	57	71	73	27	45
DEFENSE	Det.	G.B.	Atl.	Jax	Balt.	Clev.	Cin.	Tenn.
POINTS ALLOWED	63	62	54	75	55	32	51	67
OPP FIRST DOWNS	61	64	55	52	56	21	47	57
Rushing	16	28	18	15	15	5	23	13
Passing -	37	31	30	35	35	14	21	38
Penalty	8 892	5 1009	7 863	2	6 877	2 491	3 765	6 1034
OPP YARDS GAINED Avg per Game	297.3	336.3	287.7	1045 348.3	292.3	163.7	765 382.5	344.7
OPP RUSHING(net)	216	410	353	252	277	156	384	208
Avg per Game	72.0	136.7	117.7	84.0	92.3	52.0	192.0	69.3
Rushes	68	96	84	74	73	56	77	79
Yards per Rush	3.2	4.3	4.2	3.4	3.8	2.8	5.0	2.6
OPP PASSING(net)	676	599	510	793	600	335	381	826
Avg per Game	225.3	199.7	170.0	264.3	200.0	111.7	190.5	275.3
Passes Att.	118	103	96	110	129	87	62	107
Completed Pct Completed	74 62.7	66 64.1	56 58.3	73 66.4	82 63.6	42 48.3	40 64.5	77 72.0
Sacked	8	9	3	5	11	9	3	10
Yards Lost	79	58	30	15	91	73	10	73
INTERCEPTED BY	1	2	3	2	1	1	1	1
Yards Returned	50	35	3	0	36	0	20	10
Returned for TD	1	1	0	0	0	0	0	0
OPP PUNT RETURNS	6	5	5	5	5	5	4	8
Avg return	4.5	22.4	5.4	5.6	30.6	10.2	4.3	10.0
OPP KICKOFF RET Avg return	5 18.8	7 19.3	2 27.5	4 33.0	0	4 16.5	0	7 22.9
OPP TOUCHDOWNS	18.8	19.3	27.5 6	33.0	4	3	5	22.9 6
Rushing	2	2	1	2	0	0	2	1
Passing	4	3	5	5	3	1	3	5
Returns	1	1	0	2	1	2	0	0

WEEK 3 / THROUGH SUNDAY, SEPTEMBER 24, 2023

OFFENSE	Denv.	Chi.	LA-R	Ind.	Miami	Buff.	Minn.	Car.
GAMES (Won-Lost)	0-3	0-3	1-1	2-1	3-0	2-1	0-3	0-3
FIRST DOWNS	59	47	55	56	82	68	66	57
Rushing	17	19	17	20	23	28	9	16
Passing	32	26	34	34	54	38	49	34
Penalty	10	2	4	2	5	2	8	7
YDS GAINED (tot)	1022	750	812	960	1651	1150	1218	898
Avg per Game	340.7		406.0	320.0	550.3	383.3	406.0	299.3
RUSHING (net)	285	305	181	330	565	448	199	298
Avg per Game	95.0		90.5	110.0	188.3	149.3	66.3	99.3
Rushes	65	71	62	84	93	90	50	65
Yards per Rush	4.4		2.9	3.9	6.1	5.0	4.0	4.6
PASSING (net)	737	445	631	630	1086	702	1019	600
Avg per Game	245.7		315.5 93	210.0 116	362.0	234.0 110	339.7	200.0
Passes Att.	104 68	88 51	93 58	76	103 74	80	138 96	129 76
Completed Pct Completed	65.4	_	62.4	65.5	74.8	72.7	69.6	58.9
Yards Gained	791	526	641	677	1091	72.7	1075	660
Sacked	10	13	1	9	1	720	8	9
Yards Lost	54	81	10	47	5	26	56	60
Had intercepted	2	4	2	1	2	4	2	2
Yards Opp Ret	8	61	24	0	9	0	14	3
Opp TDs on Int	0	2	0	0	0	0	0	0
PUNTS	10	14	3	17	5	5	11	15
Avg Yards	44.8	48.1	51.0	44.3	46.0	53.0	50.8	50.1
PUNT RETURNS	1	2	2	5	5	3	6	7
Avg Return	45.0	8.0	9.0	13.6	11.4	10.3	6.2	3.7
Returned for TD	0	0	0	0	0	0	0	0
KICKOFF RETURNS	4	4	2	1	0	1	1	1
Avg Return	44.0	21.0	14.0	19.0	0.0	41.0	15.0	37.0
Returned for TD	1	0	0	0	0	0	0	0
PENALTIES	26	18	13	18	18	15	14	28
Yards Penalized	187	121	108	108	139	115	105	183
FUMBLES BY	3	4	0	4	4	2	7	3
Fumbles Lost	3	2	0	2	1	1	7	2
Opp Fumbles	3	4 0	2 0	10	3 3	3 2	5 1	1 0
Opp Fum Lost POSS. TIME (avg)	0 28:21	26:11	36:17	4 27:57	30:20	35:45	27:42	30:28
TOUCHDOWNS	8	20.11	5	8	17	10	9	30.∠o 5
Rushing	1	2	4	4	8	4	0	1
Passing	6	3	1	3	9	5	9	4
Returns	1	0	0	1	0	1	0	0
EXTRA-PT KICKS	6/7	3/3	5/5	8/8	16/17	10/10	9/9	4/4
2-PT CONVERSIONS	0/1	1/2	0/0	0/0	0/0	0/0	0/0	1/1
FIELD GOALS/FGA	5/6	4/4	6/8	6/6	4/6	7/7	2/2	6/7
POINTS SCORED	69	47	53	74	130	91	69	54
DEFENSE	Denv.	Chi.	LA-R	Ind.	Miami	Buff.	Minn.	Car.
POINTS ALLOWED	122	106	43	70	71	35	82	81
POINTS ALLOWED OPP FIRST DOWNS	122 78	106 65	43	70 64	71 69	35 41	82 64	81 63
POINTS ALLOWED OPP FIRST DOWNS Rushing	122 78 28	106 65 25	43 34 11	70 64 24	71 69 29	35 41 12	82 64 26	81 63 27
POINTS ALLOWED OPP FIRST DOWNS Rushing Passing	122 78 28 38	106 65 25 36	43 34 11 18	70 64 24 35	71 69 29 33	35 41 12 25	82 64 26 35	81 63 27 31
POINTS ALLOWED OPP FIRST DOWNS Rushing Passing Penalty	122 78 28 38 12	106 65 25 36 4	43 34 11 18 5	70 64 24 35 5	71 69 29 33 7	35 41 12 25 4	82 64 26 35 3	81 63 27 31 5
POINTS ALLOWED OPP FIRST DOWNS Rushing Passing Penalty OPP YARDS GAINED	122 78 28 38 12 1375	106 65 25 36 4 1222	43 34 11 18 5 545	70 64 24 35 5 1095	71 69 29 33 7 1084	35 41 12 25 4 759	82 64 26 35 3 1147	81 63 27 31 5
POINTS ALLOWED OPP FIRST DOWNS Rushing Passing Penalty OPP YARDS GAINED Avg per Game	122 78 28 38 12 1375 458.3	106 65 25 36 4 1222 407.3	43 34 11 18 5 545 272.5	70 64 24 35 5 1095 365.0	71 69 29 33 7 1084 361.3	35 41 12 25 4 759 253.0	82 64 26 35 3 1147 382.3	81 63 27 31 5 987 329.0
POINTS ALLOWED OPP FIRST DOWNS Rushing Passing Penalty OPP YARDS GAINED Avg per Game OPP RUSHING(net)	122 78 28 38 12 1375 458.3	106 65 25 36 4 1222 407.3 365	43 34 11 18 5 545 272.5 244	70 64 24 35 5 1095 365.0 343	71 69 29 33 7 1084 361.3 390	35 41 12 25 4 759 253.0 332	82 64 26 35 3 1147 382.3 362	81 63 27 31 5 987 329.0 410
POINTS ALLOWED OPP FIRST DOWNS Rushing Passing Penalty OPP YARDS GAINED Avg per Game OPP RUSHING(net) Avg per Game	122 78 28 38 12 1375 458.3 533 177.7	106 65 25 36 4 1222 407.3 365 121.7	43 34 11 18 5 545 272.5 244 122.0	70 64 24 35 5 1095 365.0 343 114.3	71 69 29 33 7 1084 361.3 390 130.0	35 41 12 25 4 759 253.0 332 110.7	82 64 26 35 3 1147 382.3 362 120.7	81 63 27 31 5 987 329.0 410 136.7
POINTS ALLOWED OPP FIRST DOWNS Rushing Passing Penalty OPP YARDS GAINED Avg per Game OPP RUSHING(net) Avg per Game Rushes	122 78 28 38 12 1375 458.3 533 177.7	106 65 25 36 4 1222 407.3 365 121.7	43 34 11 18 5 545 272.5 244	70 64 24 35 5 1095 365.0 343	71 69 29 33 7 1084 361.3 390	35 41 12 25 4 759 253.0 332 110.7 56	82 64 26 35 3 1147 382.3 362	81 63 27 31 5 987 329.0 410 136.7 92
POINTS ALLOWED OPP FIRST DOWNS Rushing Passing Penalty OPP YARDS GAINED Avg per Game OPP RUSHING(net) Avg per Game	122 78 28 38 12 1375 458.3 533 177.7	106 65 25 36 4 1222 407.3 365 121.7	43 34 11 18 5 545 272.5 244 122.0 46	70 64 24 35 5 1095 365.0 343 114.3 98	71 69 29 33 7 1084 361.3 390 130.0 85	35 41 12 25 4 759 253.0 332 110.7	82 64 26 35 3 1147 382.3 362 120.7 96	81 63 27 31 5 987 329.0 410 136.7
POINTS ALLOWED OPP FIRST DOWNS Rushing Passing Penalty OPP YARDS GAINED Avg per Game OPP RUSHING(net) Avg per Game Rushes Yards per Rush	122 78 28 38 12 1375 458.3 533 177.7 95 5.6	106 65 25 36 4 1222 407.3 365 121.7 103 3.5 857	43 34 11 18 5 545 272.5 244 122.0 46 5.3	70 64 24 35 5 1095 365.0 343 114.3 98 3.5	71 69 29 33 7 1084 361.3 390 130.0 85 4.6	35 41 12 25 4 759 253.0 332 110.7 56 5.9	82 64 26 35 3 1147 382.3 362 120.7 96 3.8	81 63 27 31 5 987 329.0 410 136.7 92 4.5
POINTS ALLOWED OPP FIRST DOWNS Rushing Passing Penalty OPP YARDS GAINED Avg per Game OPP RUSHING(net) Avg per Game Rushes Yards per Rush OPP PASSING(net)	122 78 28 38 12 1375 458.3 533 177.7 95 5.6 842	106 65 25 36 4 1222 407.3 365 121.7 103 3.5 857	43 34 11 18 5 545 272.5 244 122.0 46 5.3 301	70 64 24 35 5 1095 365.0 343 114.3 98 3.5 752	71 69 29 33 7 1084 361.3 390 130.0 85 4.6	35 41 12 25 4 759 253.0 332 110.7 56 5.9 427	82 64 26 35 3 1147 382.3 362 120.7 96 3.8 785	81 63 27 31 5 987 329.0 410 136.7 92 4.5 577
POINTS ALLOWED OPP FIRST DOWNS Rushing Passing Penalty OPP YARDS GAINED Avg per Game OPP RUSHING(net) Avg per Game Rushes Yards per Rush OPP PASSING(net) Avg per Game	122 78 28 38 12 1375 458.3 177.7 95 5.6 842 280.7 93 72	106 65 25 36 4 1222 407.3 365 121.7 103 3.5 857 285.7 99 68	43 34 11 18 5 545 272.5 244 122.0 46 5.3 301 150.5	70 64 24 35 5 1095 365.0 343 114.3 98 3.5 752 250.7 110 76	71 69 29 33 7 1084 361.3 390 130.0 85 4.6 694 231.3 113 77	35 41 12 25 4 759 253.0 332 110.7 56 5.9 427 142.3	82 64 26 35 3 1147 382.3 362 120.7 96 3.8 785 261.7 105 80	81 63 27 31 5 987 329.0 410 136.7 92 4.5 577 192.3 91 60
POINTS ALLOWED OPP FIRST DOWNS Rushing Passing Penalty OPP YARDS GAINED Avg per Game OPP RUSHING(net) Avg per Game Rushes Yards per Rush OPP PASSING(net) Avg per Game Passes Att. Completed Pct Completed	122 78 28 38 12 1375 458.3 177.7 95 5.6 842 280.7 93 72 77.4	106 65 25 36 4 1222 407.3 365 121.7 103 3.5 857 285.7 99 68 68.7	43 34 11 18 5 545 272.5 244 122.0 46 5.3 301 150.5 51 33 64.7	70 64 24 35 5 1095 365.0 343 114.3 98 3.5 752 250.7 110 76 69.1	71 69 29 33 7 1084 361.3 390 130.0 85 4.6 694 231.3 113 77 68.1	35 41 12 25 4 759 253.0 332 110.7 56 5.9 427 142.3 75 49 65.3	82 64 26 35 3 1147 382.3 362 120.7 96 3.8 785 261.7 105 80 76.2	81 63 27 31 5 987 329.0 410 136.7 92 4.5 577 192.3 91 60 65.9
POINTS ALLOWED OPP FIRST DOWNS Rushing Passing Penalty OPP YARDS GAINED Avg per Game OPP RUSHING(net) Avg per Game Rushes Yards per Rush OPP PASSING(net) Avg per Game Passes Att. Completed Pct Completed Sacked	122 78 28 38 12 1375 458.3 177.7 95 5.6 842 280.7 93 72 77.4	106 65 25 36 4 1222 407.3 365 121.7 103 3.5 857 285.7 99 68 68.7	43 34 11 18 5 545 272.5 244 122.0 46 5.3 301 150.5 51 33 64.7	70 64 24 35 5 1095 365.0 343 114.3 98 3.5 752 250.7 110 76 69.1 12	71 69 29 33 7 1084 361.3 390 130.0 85 4.6 694 231.3 113 77 68.1	35 41 12 25 4 759 253.0 332 110.7 56 5.9 427 142.3 75 49 65.3 12	82 64 26 35 3 1147 382.3 362 120.7 96 3.8 785 261.7 105 80 76.2 6	81 63 27 31 5 987 329.0 410 136.7 92 4.5 577 192.3 91 60 65.9
POINTS ALLOWED OPP FIRST DOWNS Rushing Passing Penalty OPP YARDS GAINED Avg per Game OPP RUSHING(net) Avg per Game Rushes Yards per Rush OPP PASSING(net) Avg per Game Passes Att. Completed Pct Completed Sacked Yards Lost	122 78 28 38 12 1375 458.3 533 177.7 95 5.6 842 280.7 93 72 77.4 4 33	106 65 25 36 4 1222 407.3 365 121.7 103 3.5 857 285.7 99 68 68.7	43 34 11 18 5 545 272.5 244 122.0 46 5.3 301 150.5 51 33 64.7 3	70 64 24 35 5 1095 365.0 343 114.3 98 3.5 752 250.7 110 76 69.1 12 75	71 69 29 33 7 1084 361.3 390 130.0 85 4.6 694 231.3 113 77 68.1 8	35 41 12 25 4 759 253.0 332 110.7 56 5.9 427 142.3 75 49 65.3 12 68	82 64 26 35 3 1147 382.3 362 120.7 96 3.8 785 261.7 105 80 76.2 6	81 63 27 31 5 987 329.0 410 136.7 92 4.5 577 192.3 91 60 65.9 10 70
POINTS ALLOWED OPP FIRST DOWNS Rushing Passing Penalty OPP YARDS GAINED Avg per Game OPP RUSHING(net) Avg per Game Rushes Yards per Rush OPP PASSING(net) Avg per Game Passes Att. Completed Pct Completed Sacked Yards Lost INTERCEPTED BY	122 78 28 38 12 1375 458.3 177.7 95 5.6 842 280.7 93 77.4 4 33 1	106 65 25 36 4 1222 407.3 365 121.7 103 3.5 857 285.7 99 68 68.7 1	43 34 11 18 5 545 272.5 244 122.0 46 5.3 301 150.5 51 33 64.7 3	70 64 24 35 5 1095 365.0 343 114.3 98 3.5 752 250.7 110 76 69.1 12 75	71 69 29 33 7 1084 361.3 390 130.0 85 4.6 694 231.3 113 77 68.1 8	35 41 12 25 4 759 253.0 332 110.7 56 5.9 427 142.3 75 49 65.3 12 68 7	82 64 26 35 3 1147 382.3 362 120.7 96 3.8 785 261.7 105 80 76.2 6 35	81 63 27 31 5 987 329.0 410 136.7 92 4.5 577 192.3 91 60 65.9 10 70 2
POINTS ALLOWED OPP FIRST DOWNS Rushing Passing Penalty OPP YARDS GAINED Avg per Game OPP RUSHING(net) Avg per Game Rushes Yards per Rush OPP PASSING(net) Avg per Game Passes Att. Completed Pct Completed Sacked Yards Lost INTERCEPTED BY Yards Returned	122 78 28 38 12 1375 458.3 533 177.7 95 5.6 842 280.7 93 72 77.4 4 33 1	106 65 25 36 4 1222 407.3 365 121.7 103 3.5 857 285.7 99 68 68.7 1	43 34 11 18 5 545 272.5 244 122.0 46 5.3 301 150.5 51 33 64.7 3 17 0	70 64 24 35 5 1095 365.0 343 114.3 98 3.5 752 250.7 110 76 69.1 12 75 1	71 69 29 33 7 1084 361.3 390 130.0 85 4.6 694 231.3 113 77 68.1 8 72 2	35 41 12 25 4 759 253.0 332 110.7 56 5.9 427 142.3 75 49 65.3 12 68 7	82 64 26 35 3 1147 382.3 362 120.7 96 3.8 785 261.7 105 80 76.2 6 35 1	81 63 27 31 5 987 329.0 410 136.7 92 4.5 577 192.3 91 60 65.9 10 70 2
POINTS ALLOWED OPP FIRST DOWNS Rushing Passing Penalty OPP YARDS GAINED Avg per Game OPP RUSHING(net) Avg per Game Rushes Yards per Rush OPP PASSING(net) Avg per Game Passes Att. Completed Pct Completed Sacked Yards Lost INTERCEPTED BY Yards Returned Returned for TD	122 78 28 38 12 1375 458.3 177.7 95 5.6 842 280.7 93 72 77.4 4 33 1 0 0	106 65 25 36 4 1222 407.3 365 121.7 103 3.5 857 285.7 99 68 68.7 1 8 2 42 0	43 34 11 18 5 545 272.5 244 122.0 46 5.3 301 150.5 51 33 64.7 3 17 0 0 0	70 64 24 35 5 1095 365.0 343 114.3 98 3.5 752 250.7 110 76 69.1 12 75 1 34 0	71 69 29 33 7 1084 361.3 390 130.0 85 4.6 694 231.3 113 77 68.1 8 72 2 5	35 41 12 25 4 759 253.0 332 110.7 56 5.9 427 142.3 75 49 65.3 12 68 7 51	82 64 26 35 3 1147 382.3 362 120.7 96 3.8 785 261.7 105 80 76.2 6 35 1	81 63 27 31 5 987 329.0 410 136.7 92 4.5 577 192.3 91 60 65.9 10 70 2
POINTS ALLOWED OPP FIRST DOWNS Rushing Passing Penalty OPP YARDS GAINED Avg per Game OPP RUSHING(net) Avg per Game Rushes Yards per Rush OPP PASSING(net) Avg per Game Passes Att. Completed Pct Completed Sacked Yards Lost INTERCEPTED BY Yards Returned Returned for TD OPP PUNT RETURNS	122 78 28 38 12 1375 458.3 177.7 95 5.6 842 280.7 93 72 77.4 4 33 1 0 0 5	106 65 25 36 4 1222 407.3 365 121.7 103 3.5 857 285.7 99 68 68.7 1 8 2 42 0 8	43 34 11 18 5 545 272.5 244 122.0 46 5.3 301 150.5 51 33 64.7 3 17 0 0 0 0 2	70 64 24 35 5 1095 365.0 343 114.3 98 3.5 752 250.7 110 76 69.1 12 75 1 34 0 8	71 69 29 33 7 1084 361.3 390 130.0 85 4.6 694 231.3 113 77 68.1 8 72 2 5 0 3	35 41 12 25 4 759 253.0 332 110.7 56 5.9 427 142.3 75 49 65.3 12 68 7 51	82 64 26 35 3 1147 382.3 362 120.7 96 3.8 785 261.7 105 80 76.2 6 35 1 0	81 63 27 31 5 987 329.0 410 136.7 92 4.5 577 192.3 91 60 65.9 10 70 2 11 0 6
POINTS ALLOWED OPP FIRST DOWNS Rushing Passing Penalty OPP YARDS GAINED Avg per Game OPP RUSHING(net) Avg per Game Rushes Yards per Rush OPP PASSING(net) Avg per Game Passes Att. Completed Pct Completed Sacked Yards Lost INTERCEPTED BY Yards Returned Returned for TD OPP PUNT RETURNS Avg return	122 78 28 38 12 1375 458.3 177.7 95 5.6 842 280.7 93 72 77.4 4 33 1 0 0 5 7.8	106 65 25 36 4 1222 407.3 365 121.7 103 3.5 857 285.7 99 68 68.7 1 8 2 42 0 8	43 34 11 18 5 545 272.5 244 122.0 46 5.3 301 150.5 51 33 64.7 3 17 0 0 0 2 15.5	70 64 24 35 5 1095 365.0 343 114.3 98 3.5 752 250.7 110 76 69.1 12 75 1 34 0 8 15.4	71 69 29 33 7 1084 361.3 390 130.0 85 4.6 694 231.3 113 77 68.1 8 72 2 5 0 3 5.0	35 41 12 25 4 759 253.0 332 110.7 56 5.9 427 142.3 75 49 65.3 12 68 7 51 1 2	82 64 26 35 3 1147 382.3 362 120.7 96 3.8 785 261.7 105 80 76.2 6 35 1 0	81 63 27 31 5 987 329.0 410 136.7 92 4.5 577 192.3 91 60 65.9 10 70 2 11 0 6
POINTS ALLOWED OPP FIRST DOWNS Rushing Passing Penalty OPP YARDS GAINED Avg per Game OPP RUSHING(net) Avg per Game Rushes Yards per Rush OPP PASSING(net) Avg per Game Passes Att. Completed Pct Completed Sacked Yards Lost INTERCEPTED BY Yards Returned Returned for TD OPP PUNT RETURNS Avg return OPP KICKOFF RET	122 78 28 38 12 1375 458.3 177.7 95 5.6 842 280.7 93 72 77.4 4 33 1 0 0 5 7.8	106 65 25 36 4 1222 407.3 365 121.7 103 3.5 857 285.7 99 68 68.7 1 8 2 42 0 8	43 34 11 18 5 545 272.5 244 122.0 46 5.3 301 150.5 51 33 64.7 3 17 0 0 0 2 15.5 2	70 64 24 35 5 1095 365.0 343 114.3 98 3.5 752 250.7 110 76 69.1 12 75 1 34 0 8	71 69 29 33 7 1084 361.3 390 130.0 85 4.6 694 231.3 113 77 68.1 8 72 2 5 0 3 5.0 2	35 41 12 25 4 759 253.0 332 110.7 56 5.9 427 142.3 75 49 65.3 12 68 7 51 1 2 33.0	82 64 26 35 3 1147 382.3 362 120.7 96 3.8 785 261.7 105 80 76.2 6 35 1 0	81 63 27 31 5 987 329.0 410 136.7 92 4.5 577 192.3 91 60 65.9 10 70 2 11 0 6
POINTS ALLOWED OPP FIRST DOWNS Rushing Passing Penalty OPP YARDS GAINED Avg per Game OPP RUSHING(net) Avg per Game Rushes Yards per Rush OPP PASSING(net) Avg per Game Passes Att. Completed Pct Completed Sacked Yards Lost INTERCEPTED BY Yards Returned Returned for TD OPP PUNT RETURNS Avg return OPP KICKOFF RET Avg return	122 78 28 38 12 1375 458.3 177.7 95 5.6 842 280.7 93 72 77.4 4 33 1 0 0 5 7.8 0 0	106 65 25 36 4 1222 407.3 365 121.7 103 3.5 857 285.7 99 68 68.7 1 8 2 42 0 8 11.8 2 27.5	43 34 11 18 5 545 272.5 244 122.0 46 5.3 301 150.5 51 33 64.7 3 17 0 0 0 2 15.5 2	70 64 24 35 5 1095 365.0 343 114.3 98 3.5 752 250.7 110 76 69.1 12 75 1 34 0 8 15.4 4 19.3	71 69 29 33 7 1084 361.3 390 130.0 85 4.6 694 231.3 113 77 68.1 8 72 2 5 0 3 5.0 2 60.5	35 41 12 25 4 759 253.0 332 110.7 56 5.9 427 142.3 75 49 65.3 12 68 7 51 1 2 33.0 5	82 64 26 35 3 1147 382.3 362 120.7 96 3.8 785 261.7 105 80 76.2 6 35 1 0 0 5 6.2	81 63 27 31 5 987 329.0 410 136.7 92 4.5 577 192.3 91 60 65.9 10 70 2 11 0 6
POINTS ALLOWED OPP FIRST DOWNS Rushing Passing Penalty OPP YARDS GAINED Avg per Game OPP RUSHING(net) Avg per Game Rushes Yards per Rush OPP PASSING(net) Avg per Game Passes Att. Completed Pct Completed Sacked Yards Lost INTERCEPTED BY Yards Returned Returned for TD OPP PUNT RETURNS Avg return OPP KICKOFF RET Avg return OPP TOUCHDOWNS	122 78 28 38 12 1375 458.3 177.7 95 5.6 842 280.7 93 72 77.4 4 33 1 0 0 5 7.8	106 65 25 36 4 1222 407.3 365 121.7 103 3.5 857 285.7 99 68 68.7 1 8 2 42 0 8	43 34 11 18 5 545 272.5 244 122.0 46 5.3 301 150.5 51 33 64.7 3 17 0 0 0 2 15.5 2	70 64 24 35 5 1095 365.0 343 114.3 98 3.5 752 250.7 110 76 69.1 12 75 1 34 0 8 15.4 4 19.3 8	71 69 29 33 7 1084 361.3 390 130.0 85 4.6 694 231.3 113 77 68.1 8 72 2 5 0 3 5.0 2	35 41 12 25 4 759 253.0 332 110.7 56 5.9 427 142.3 75 49 65.3 12 68 7 51 1 2 33.0	82 64 26 35 3 1147 382.3 362 120.7 96 3.8 785 261.7 105 80 76.2 6 35 1 0 0 5 6.2 1 23.0	81 63 27 31 5 987 329.0 410 136.7 92 4.5 577 192.3 91 60 65.9 10 70 2 11 0 6 10.2 4 25.5
POINTS ALLOWED OPP FIRST DOWNS Rushing Passing Penalty OPP YARDS GAINED Avg per Game OPP RUSHING(net) Avg per Game Rushes Yards per Rush OPP PASSING(net) Avg per Game Passes Att. Completed Pct Completed Sacked Yards Lost INTERCEPTED BY Yards Returned Returned for TD OPP PUNT RETURNS Avg return OPP KICKOFF RET Avg return	122 78 28 38 12 1375 458.3 177.7 95 5.6 842 280.7 93 72 77.4 4 33 1 0 0 5 7.8 0 0.0 16	106 65 25 36 4 1222 407.3 365 121.7 103 3.5 857 285.7 99 68 68.7 1 8 2 42 0 8 11.8 2 27.5 13	43 34 11 18 5 545 272.5 244 122.0 46 5.3 301 150.5 51 33 64.7 3 17 0 0 0 2 15.5 2	70 64 24 35 5 1095 365.0 343 114.3 98 3.5 752 250.7 110 76 69.1 12 75 1 34 0 8 15.4 4 19.3	71 69 29 33 7 1084 361.3 390 130.0 85 4.6 694 231.3 113 77 68.1 8 72 2 5 0 3 5.0 2	35 41 12 25 4 759 253.0 332 110.7 56 5.9 427 142.3 75 49 65.3 12 68 7 51 1 2 33.0 5	82 64 26 35 3 1147 382.3 362 120.7 96 3.8 785 261.7 105 80 76.2 6 35 1 0 0 5 6.2	81 63 27 31 5 987 329.0 410 136.7 92 4.5 577 192.3 91 60 65.9 10 70 2 11 0 6
POINTS ALLOWED OPP FIRST DOWNS Rushing Passing Penalty OPP YARDS GAINED Avg per Game OPP RUSHING(net) Avg per Game Rushes Yards per Rush OPP PASSING(net) Avg per Game Passes Att. Completed Pct Completed Sacked Yards Lost INTERCEPTED BY Yards Returned Returned for TD OPP PUNT RETURNS Avg return OPP KICKOFF RET Avg return OPP TOUCHDOWNS Rushing	122 78 28 38 12 1375 458.3 177.7 95 5.6 842 280.7 93 72 77.4 4 33 1 0 0 5 7.8 0 0.0 16 7	106 65 25 36 4 1222 407.3 365 121.7 103 3.5 857 285.7 99 68 68.7 1 8 2 42 0 8 11.8 2 27.5 13 4	43 34 11 18 5 545 272.5 244 122.0 46 5.3 301 150.5 51 33 64.7 3 17 0 0 0 2 15.5 2 25.0 4 3	70 64 24 35 5 1095 365.0 343 114.3 98 3.5 752 250.7 110 76 69.1 12 75 1 34 0 8 15.4 4 19.3 8 4	71 69 29 33 7 1084 361.3 390 130.0 85 4.6 694 231.3 113 77 68.1 8 72 2 5 0 3 5.0 2 60.5 8	35 41 12 25 4 759 253.0 332 110.7 56 5.9 427 142.3 75 49 65.3 12 68 7 51 1 2 33.0 5	82 64 26 35 3 1147 382.3 362 120.7 96 3.8 785 261.7 105 80 76.2 6 35 1 0 0 5 6.2 1 23.0	81 63 27 31 5 987 329.0 410 136.7 92 4.5 577 192.3 91 60 65.9 10 70 2 11 0 6 10.2 4 25.5 8 6

WEEK 3 / THROUGH SUNDAY, SEPTEMBER 24, 2023

OFFENSE	Pitt.	Hou.	T.B.	N.O.	Wash.	Phil.	L.V.	LA-C
GAMES (Won-Lost)	2-1	1-2	2-0	2-1	2-1	2-0	1-2	1-2
FIRST DOWNS Rushing	41 11	57 8	35 13	53 17	62 23	41 25	54 11	73 23
Passing	25	42	19	32	29	12	33	46
Penalty	5	7	3	4	10	4	10	4
YDS GAINED (tot)	827	1023	679	944	866	681	863	1250
Avg per Game RUSHING (net)	275.7 201	341.0 210	339.5 193	314.7 280	288.7 319	340.5 356	287.7 185	416.7 324
Avg per Game	67.0	70.0	96.5	93.3	106.3	178.0	61.7	108.0
Rushes	62	75	67	82	64	73	63	76
Yards per Rush	3.2	2.8	2.9	3.4	5.0	4.9	2.9	4.3
PASSING (net) Avg per Game	626 208.7	813 271.0	486 243.0	664 221.3	547 182.3	325 162.5	678 226.0	926 308.7
Passes Att.	104	121	68	104	99	56	94	122
Completed	62	78	47	68	65	40	64	91
Pct Completed	59.6	64.5	69.1	65.4	65.7	71.4	68.1	74.6
Yards Gained Sacked	689 8	906 11	490 1	745 12	671 19	363 7	709 4	988 7
Yards Lost	63	93	4	81	124	38	31	62
Had intercepted	3	0	0	2	5	1	6	0
Yards Opp Ret	37	0	0	21	36	0	3	0
Opp TDs on Int PUNTS	0 19	0 11	0 10	0 17	1 12	0 8	0 9	0 12
Avg Yards	47.2	43.3	53.8	43.8	48.7	43.4	51.1	40.9
PUNT RETURNS	4	4	6	4	5	3	5	5
Avg Return	5.3 0	11.0	6.0 0	24.5	3.8	10.7	8.8	13.2 0
Returned for TD KICKOFF RETURNS	4	4	1	1 9	3	1	1	1
Avg Return	22.8	34.0	23.0	21.0	22.0	11.0	23.0	24.0
Returned for TD	0	1	0	0	0	0	0	0
PENALTIES Yards Penalized	17 136	20 183	10 73	17 179	18 156	12 94	19 187	22 207
FUMBLES BY	130	4	2	2	5	2	3	4
Fumbles Lost	1	2	0	1	3	1	1	1
Opp Fumbles	8	4	4	2	4	6	0	3
Opp Fum Lost POSS. TIME (avg)	4 25:44	2 30:40	2 33:17	1 29:38	3 30:10	5 35:08	0 25:55	2 28:25
TOUCHDOWNS	6	6	5	5	6	55.00	5	10
Rushing	0	1	1	2	3	3	0	3
Passing	4	4	3	2	3	2	5	7
Returns EXTRA-PT KICKS	2 5/5	1 6/6	1 5/5	1 5/5	0 5/5	1 5/6	0 4/4	0 9/9
2-PT CONVERSIONS	0/1	0/0	0/0	0/0	1/1	0/0	1/1	1/1
FIELD GOALS/FGA	5/5	8/9	4/5	6/7	5/7	6/7	3/3	5/6
POINTS SCORED	56	66	47	53	58	59	45	86
DEFENSE	Pitt.	Hou.	T.B.	N.O.	Wash.	Phil.	L.V.	LA-C
POINTS ALLOWED	70	73	34	50	86	48	77	87
OPP FIRST DOWNS Rushing	61 19	59 21	32 7	51 14	54 24	43 5	68 20	81 22
Passing	37	34	24	29	27	37	38	47
Penalty	5	4	1	8	3	1	10	12
OPP YARDS GAINED	1161	1022	605 302.5	864	995	756	1043	1352
Avg per Game OPP RUSHING(net)	387.0 455	340.7 352	108	288.0 299	331.7 386	378.0 104	347.7 382	450.7 341
Avg per Game	151.7	117.3	54.0	99.7	128.7	52.0	127.3	113.7
Rushes	88	82	33	67	81	31	88	78
Yards per Rush OPP PASSING(net)	5.2 706	4.3 670	3.3 497	4.5 565	4.8 609	3.4 652	4.3 661	4.4 1011
Avg per Game	235.3	223.3	248.5	188.3	203.0	326.0	220.3	337.0
Passes Att.	113	97	73	111	94	98	99	119
Completed	69	71	49	60	59	66	74	80
Pct Completed Sacked	61.1 13	73.2 4	67.1 8	54.1 8	62.8 10	67.3 4	74.7 5	67.2 9
Yards Lost	73	14	58	45	49	28	25	68
INTERCEPTED BY	4	2	3	4	2	1	0	2
Yards Returned	30	0	22	5	3	70	0	9
Returned for TD OPP PUNT RETURNS	1 8	0 1	1 4	0 9	0 7	1 5	0 2	0 2
Avg return	10.6	0.0	4.5	6.2	13.7	8.0	2.5	5.5
OPP KICKOFF RET	0	4	1	1	0	2	3	0
Avg return OPP TOUCHDOWNS	0.0 7	22.5 9	15.0 4	24.0	0.0 9	31.0	32.0 9	0.0 10
Rushing	2	9 7	4 1	3 1	3	0	9 2	3
Passing	5	2	3	2	4	7	7	7
Returns	0	0	0	0	2	0	0	0

WEEK 3 / THROUGH SUNDAY, SEPTEMBER 24, 2023

OFFENSE	Ariz.	S.F.	N.E.	Dal.	K.C.	NY-J	Sea.	NY-G
GAMES (Won-Lost)	1-2	3-0	1-2	2-1	2-1	1-2	2-1	1-2
FIRST DOWNS Rushing	57 22	69 25	64 23	70 27	67 25	37 14	68 20	50 18
Passing	28	37	37	35	38	19	39	26
Penalty	7	7	4	8	4	4	9	6
YDS GAINED (tot)	989	1197	1028	1063	1171	675	998	760
Avg per Game RUSHING (net)	329.7 469	399.0 488	342.7 321	354.3 441	390.3 344	225.0 274	332.7 313	253.3 264
Avg per Game	156.3	162.7	107.0	147.0	114.7	91.3	104.3	88.0
Rushes	84	101	87	107	82	66	76	66
Yards per Rush	5.6	4.8	3.7	4.1	4.2	4.2	4.1	4.0
PASSING (net) Avg per Game	520 173.3	709 236.3	707 235.7	622 207.3	827 275.7	401 133.7	685 228.3	496 165.3
Passes Att.	82	91	125	103	118	85	103	100
Completed	59	61	81	69	77	44	71	65
Pct Completed	72.0	67.0	64.8	67.0	65.3	51.8	68.9	65.0
Yards Gained Sacked	549 5	736 6	748 6	647 3	834 1	467 9	736 5	568 12
Yards Lost	29	27	41	25	7	66	51	72
Had intercepted	0	0	2	1	4	4	1	4
Yards Opp Ret	0	0	70 1	0	92 1	53 0	0	65
Opp TDs on Int PUNTS	0 10	0 10	17	0 8	10	17	0 9	1 12
Avg Yards	47.5	45.9	43.5	50.4	49.5	48.5	53.4	48.9
PUNT RETURNS	7	7	9	3	9	7	4	3
Avg Return Returned for TD	6.1 0	10.9	8.0 0	5.7 0	6.3 0	16.0 1	14.8	8.0 0
KICKOFF RETURNS	2	0	3	1	1	4	7	1
Avg Return	23.5	0.0	24.3	0.0	14.0	25.3	24.6	16.0
Returned for TD	0	0	0	0	0	0	0	0
PENALTIES Yards Penalized	25 248	23 213	18 138	24	18 134	10 54	24	21 184
FUMBLES BY	240	213 6	3	180 2	4	3	217 0	5
Fumbles Lost	2	1	2	0	2	1	0	1
Opp Fumbles	2	0	4	6	6	3	2	2
Opp Fum Lost POSS. TIME (avg)	2 28:13	0 34:27	1 30:15	2 34:27	3 31:48	1 24:26	2 27:32	0 27:54
TOUCHDOWNS	7	9	6	8	9	4	9	5
Rushing	4	5	1	3	2	1	4	3
Passing	2	4	5	3	7	2	4	2
Returns EXTRA-PT KICKS	1 4/4	0 9/9	0 5/5	2 6/7	0 9/9	1 3/3	1 7/7	0 4/4
2-PT CONVERSIONS	1/3	0/0	0/1	1/1	0/0	0/0	1/1	0/1
FIELD GOALS/FGA	8/9	9/9	3/5	10/10	5/5	5/5	8/11	3/5
POINTS SCORED	72	90	52	86	78	42	87	43
DEFENSE	Ariz.	S.F.	N.E.	Dal.	K.C.	NY-J	Sea.	NY-G
POINTS ALLOWED	67	42	59	38	40	61	88	98
OPP FIRST DOWNS Rushing	73 29	53 14	51 17	46 18	48 15	62 24	75 16	68 26
Passing	36	32	29	19	30	36	51	32
Penalty	8	7	5	9	3	2	8	10
OPP YARDS GAINED	1103	775	811	786	842	1054	1222	1085
Avg per Game OPP RUSHING(net)	367.7 404	258.3 159	270.3 280	262.0 394	280.7 308	351.3 388	407.3 238	361.7 414
Avg per Game	134.7	53.0	93.3	131.3	102.7	129.3	79.3	138.0
Rushes	88	43	77	74	78	106	81	98
Yards per Rush OPP PASSING(net)	4.6 699	3.7 616	3.6 531	5.3 392	3.9 534	3.7 666	2.9 984	4.2 671
Avg per Game	233.0	205.3	177.0	130.7	178.0	222.0	328.0	223.7
Passes Att.	108	134	99	78	99	108	131	93
Completed	70	87	61	46	56	75	86	59
Pct Completed Sacked	64.8 11	64.9 8	61.6 7	59.0 12	56.6 8	69.4 6	65.6 5	63.4 2
Yards Lost	73	60	45	77	33	26	34	10
INTERCEPTED BY	3	5	1	5	1	3	1	0
Yards Returned	36	69	0	62	16	0	40	0
Returned for TD OPP PUNT RETURNS	0 5	0 3	0 8	1 4	0 3	0 5	1 5	0 6
Avg return	4.8	5.3	12.0	8.3	7.0	8.6	4.2	6.5
OPP KICKOFF RET	1	5	3	1	0	2	2	1
Avg return OPP TOUCHDOWNS	21.0 7	25.4 4	22.0 6	28.0 4	0.0 4	5.5 4	22.5 10	19.0 11
Rushing	3	2	3	2	1	0	5	6
Passing	4	2	2	2	2	4	5	3
Returns	0	0	1	0	1	0	0	2

OFFENSE	NFL/Avq
GAMES (Won-Lost)	
FIRST DOWNS	56.8
Rushing	18.9
Passing	32.2
Penalty	5.6
YDS GAINED (tot)	958.3
Avg per Game RUSHING (net)	333.3 320.2
Avg per Game	111.4
Rushes	77.2
Yards per Rush	4.1
PASSING (net)	638.1
Avg per Game	221.9
Passes Att. Completed	100.1 65.4
Pct Completed	65.3
Yards Gained	685.8
Sacked	7.3
Yards Lost	47.7
Had intercepted	2.0
Yards Opp Ret Opp TDs on Int	20.6
PUNTS ON INC	11.8
Avg Yards	47.3
PUNT RETURNS	5.0
Avg Return	9.8
Returned for TD	0.1
KICKOFF RETURNS	2.3
Avg Return Returned for TD	23.8
PENALTIES	0.1 18.4
Yards Penalized	153.5
FUMBLES BY	3.4
Fumbles Lost	1.6
Opp Fumbles	3.4 1.6
Opp Fum Lost POSS. TIME (avg)	30:00
TOUCHDOWNS	7.0
Rushing	2.6
Passing	3.9
Returns	0.5
EXTRA POINTS(tot) Kicks Made/2Pt	98% 65%
FIELD GOALS/FGA	5/6
POINTS SCORED	65.2
DEFENSE	NIET /A
POINTS ALLOWED	<b>NFL/Avg</b> 65.2
OPP FIRST DOWNS	56.8
Rushing	18.9
Passing	32.2
Penalty	5.6
OPP YARDS GAINED	958.3 333.3
Avg per Game OPP RUSHING(net)	320.2
Avg per Game	111.4
Rushes	77.2
Yards per Rush	4.1
OPP PASSING(net)	638.1 221.9
Avg per Game Passes Att.	100.1
Completed	65.4
Pct Completed	65.3
Sacked	7.3
Yards Lost INTERCEPTED BY	47.7 2.0
Yards Returned	20.6
Returned for TD	0.3
OPP PUNT RETURNS	5.0
Avg return	9.8
OPP KICKOFF RET Avg return	2.3 23.8
OPP TOUCHDOWNS	7.0
Rushing	2.6
Passing	3.9
Returns	0.5

WEEK 3 / THROUGH SUNDAY, SEPTEMBER 24, 2023 TEAM RANKINGS

American Football Conference											
	Of	<b>Eense</b>		Det	<b>Eense</b>						
	Total	Rush	Pass	Total	Rush	Pass					
Balt.	6	3	13	5	4	6					
Buff.	4	4	8	2	7	2					
Cin.	16	13	15	13	16	5					
Cleve.	5	2	12	*1	*1	*1					
Denver	9	10	5	16	15	15					
Hou.	8	14	4	6	10	9					
Ind.	11	6	10	12	9	12					
Jax	10	9	6	9	3	13					
K.C.	3	5	3	4	6	4					
L.V.	12	16	9	8	11	7					
L.AC	2	7	2	15	8	16					
Miami	*1	*1	*1	11	13	10					
N.E.	7	8	7	3	5	3					
Jets	15	11	16	10	12	8					
Pitt.	13	15	11	14	14	11					
_				_	_						

### National Football League Offense

	Of:	De:	fense			
1	Total	Rush	Pass	Total	Rush	Pass
Ariz.	19	6	25	24	26	21
Atl.	26	9	28	8	17	5
Balt.	11	5	23	10	9	12
Buff.	7	7	13	2	13	3
Car.	22	18	22	13	27T	10
Chi.	29	17	30	29T	19	29
Cin.	32	28	31	27	32	9
Cleve.	9	4	21	*1	*1	*1
Dallas	10	8	19T	4	25	2
Denver	14	21	8	32	31	28
Det.	8	11	7	11	6	19
G.B.	23	25T	19T	15	27T	11
Hou.	13	29	6	16	16	17
Ind.	20	12	17	23	15	24
Jax	17	19	10	19	8	26
K.C.	6	10	5	7	12	7
L.V.	25	32	15	18	21	15
L.AC	2	13	4	31	14	32
Rams	3Т	24	3	6	20	4
Miami	*1	*1	*1	21	24	20
Minn.	3T	31	2	26	18	25
N.E.	12	14	12	5	10	6
N.O.	21	22	16	9	11	8
Giants	28	27	26	22	29	18
Jets	31	23	32	20	23	16
Phil.	15	2	27	25	*1	30
Pitt.	27	30	18	28	30	22
S.F.	5	3	11	3	3	14
Sea.	18	16	14	29T	7	31
T.B.	16	20	9	12	4	23
Tenn.	30	25T	29	17	5	27
Wash.	24	15	24	14	22	13
Т	= Tie	ed for	gog :	ition		

T = Tied for position

<sup>\* =</sup> League Leader

### AFC / TEAM/OFFENSE RANK

Tm	(A)	(B)	(C)	(D)	(E)	(F)	(G)	(H)	(I)	(J)	(K)	(上)	(M)	(N)	(O)	(P)	(Q)
BAL	6	7	3	4	13	7	4	12	5t	2	16	10	13t	4	13	7	13t
BUF	4	5	4	2	8	8	14	8	3	1	6	9	2	1	16	2	1t
CIN	16	16	13	9	15	16	5	3	15	7t	7t	2	11	16	12	16	13t
CLE	5	9	2	3	12	11	10	15	5t	10	11t	16	4	8	7	6	9
DEN	9	4	10	5	5	5	8	13	9	12	2t	1	1	11	8	8	10t
HOU	8	10	14	16	4	6	1t	11	10	3	7t	8	3	14	10	9	8
IND	11	13	6	10	10	13	3	10	11	11	14t	5	13t	12	14	5	1t
JAC	10	8	9	13	6	9	7	6	8	14	14t	4	8t	9	6	10	12
KC	3	3	5	7	3	3	12	1	4	5	2t	14	15	5	2	4	1t
LV	12	6	16	15	9	4	16	4	12	9	2t	11	8t	3	1	13t	1t
LAC	2	2	7	6	2	2	1t	7	2	7t	2t	6	7	15	11	3	10t
MIA	1	1	1	1	1	1	9	2	1	4	7t	7	16	10	5	1	13t
NE	7	12	8	12	7	12	6	5	5t	6	11t	13	6	13	15	12	16
NYJ	15	15	11	8	16	15	15	14	16	16	1	3	5	6	3	15	1t
PIT	13	11	15	14	11	10	11	9	14	13	11t	15	10	7	9	11	1t
TEN	14	14	12	11	14	14	13	16	13	15	7t	12	12	2	4	13t	1t

### AFC / OPPONENT/DEFENSE RANK

Tm	(A)	(B)	(C)	(D)	(E)	(F)	(G)	(H)	(I)	(J)	(K)	(L)	(M)	(N)	(0)	(P)	(Q)	(R)	(S)
BAL	5	2	4	7	6	2	15	6	6	13	6t	15	1t	4	6	4	10t	5	6
BUF	2	9	7	16	2	3	1	1	2	4	10t	16	12	9	15	2	10t	2	3
CIN	13	10	16	13	5	9	8	13	14	15	1t	3	1t	12	1	13	6t	15	16
CLE	1	1	1	2	1	1	9	4	1	1	10t	11	8	6	8	1	5	3	1
DEN	16	16	15	15	15	16	10	15	15	10	13t	8	1t	15	13	16	1t	16	14
HOU	6	14	10	9	9	12	4	16	8	16	3	1	11	8	11	11	1t	8t	7
IND	12	6	9	4	12	10	14	3	11	8	10t	14	9	5	4	8t	3	6	10
JAC	9	13	3	3	13	13	5	14	5	7	9	6	15	3	3	12	10t	11	8
KC	4	4	6	8	4	4	11t	7	3	3	5	7	1t	7	9	3	10t	4	4
LV	8	12	11	10	7	11	16	12	12	14	15	2	14	14	16	14	6t	14	11
LAC	15	15	8	11	16	15	7	8	16	9	13t	5	1t	16	7	15	10t	7	9
MIA	11	7	13	12	10	7	6	9	13	12	4	4	16	10	10	10	10t	1	2
NE	3	3	5	5	3	5	11t	10	4	2	6t	13	10	13	12	5	4	8t	5
NYJ	10	5	12	6	8	8	3	11	10	11	1t	9	7	2	2	6	6t	12	15
PIT	14	11	14	14	11	6	2	2	9	6	8	12	1t	11	14	8t	9	10	13
TEN	7	8	2	1	14	14	13	5	7	5	16	10	13	1	5	7	10t	13	12

- (A) Total Yards per Game(B) Yards per Play
- (C) Rushing Yards per Game
- (D) Rushing Yards per Attempt
- (E) Passing Net Yards per Game
- (F) Passing Net Yards per Play
- (G) Passing, Percent Had Intercepted
- (H) Sacks per Pass Play
- (I) First Downs per Game
- (J) Third Down Efficiency
- (K) Fourth Down Efficiency
- (L) Punt Return Average
- (M) Kickoff Return Average
- (N) Gross Punting Average
- (O) Net Punting Average
- (P) Points per Game
- (Q) Field Goal Percentage

Combined Offense/Defense Rank

- (R) Points per Game Differential
- (S) Net Yards per Game Differential

### NFC / TEAM/OFFENSE RANK

ATL 14 CAR 11 9t 15 16 9t 9t 8t 7t 10 CHI 16 1t 8t 9 12t 13 DAL 5 4t 3t 2 14 5 DET 4 3t 6t 10t 12t 6 15t 14 7t 1 t GB 12 8t 5 12t 12t 1t 6t 7 12 LAR 1t 6 11t 6 MIN 1t 1 6 10 1t 9t NO 10 12t 8 1t 7t 15 NYG 15 15 10t 6t 8t 9 8 12 PHI 6 10 13 9t 4 9t 4 1t 3 1t 2 15t 13 SF 1t 1t 4t SEA 8 2. 1t 2 14 5 1t 12 5 TB 7 9 11 WAS 13 13 16 16 6t 16 9t 15 6 8 11t 11

### NFC / OPPONENT/DEFENSE RANK

Tm (A) (B) (C) (D) (E) (F) (G) (H) (I) (J) (K) (L) (M) (N) (O) (P) (Q) (R) (S) ARI 12 8t 4 9 13 13 11 6 2 10t 8 ATL 4 CAR 8 13t 12 10t 10 14t 11 10t 13 CHI 15t 16 12t 13 13t 15 6t 16 12t 11 DAL 2 2. 3t 1t DET 2t GB 10 6 14t 10 10t 4 14 16 6 6 8t 4 LAR 3 11 10 15t 10 3t 1 1t 15 11 8 6t 6 6 1 10t 3t 12 MIN 14 8t 8 NO 5 3t 10t 9 NYG 11 13 16 15t 15 8t 9 2 15 8t 15 PHI 13 5t 10 1 5 1t 5t. 5 10t SF 2. 2. SEA 15t 14 5 1 16 5t 1 7 11 4 14 3t 11 2 3 8 4 6 TB 7 1t 2t 2 10 10t 3 9 12 13 WAS 9 10 11 8t 14 10t 14 

- (A) Total Yards per Game
- (B) Yards per Play
- (C) Rushing Yards per Game
- (D) Rushing Yards per Attempt
- (E) Passing Net Yards per Game
- (F) Passing Net Yards per Play
- (G) Passing, Percent Had Intercepted
- (H) Sacks per Pass Play
- (I) First Downs per Game
- (J) Third Down Efficiency
- (K) Fourth Down Efficiency
- (L) Punt Return Average
- (M) Kickoff Return Average
- (N) Gross Punting Average
- (O) Net Punting Average
- (P) Points per Game
- (Q) Field Goal Percentage

Combined Offense/Defense Rank

- (R) Points per Game Differential
- (S) Net Yards per Game Differential

### NFL / TEAM/OFFENSE RANK

(A) (B) (C) (D) (E) (F) (G) (H) (I) (J) (K) (L) (M) (N) (O) (P) (0) Tm BAL 11 12 5 9 23 14 11 22 10t 3 31t 15 21t 10 28 15 28t BUF 7 9 7 4 13 15 27 6t 2 13t 13 2 16 31 <u>CIN</u> 32 8 31 18 31 32 12 14t 15t 2 27 32 28t 32 28 16 32 CLE 9 17 4 8 21 21 22 26 10t 22 22t 29 6 19 16 12 16t 18t 23 17 **DEN 14** 8 21 10 8 10 24 7t 1 1 18 17t 21t 1t 21 **HOII** 13 29 18t. 5 15t 10 4 30 2.0 32 6 13 23 19 14t IND 20 25 12 21 17 24 6 20 21t 23 29t 7 21t 26 29 11 29t 5 JAC 17 19 24 10 17 16 12 16 29 12t 20 15 21 14 26t 1t 10 8 3 10 1 5 7 25 7t 23 26t 11 KC 6 5 14 8 LV 25 32 29 15 8 32 9 23 17 7t 18 12t 5 28t 11 1 1t 3 14t 7t 8 LAC 1t 13 10 31 6t 21t 2 3 13 12 4 4 26 1 7 15t 9 MIA 1 1 1 1 1 1 20t 2 2 30t 22 14 28t NE 12 14 23 12 22 15 10 10t 12 22t 20t 9 28 30 26 24 31t NYJ 31 7 14 23 32 3.0 32 32 31 15 31 2.4 5t. 4 10 31 1t PIT 27 23 30 28 18 20 24 19 30 26 22t 28 15 18 21 22 1t TEN 30 29 25t 22 29 25 26 31 29 30 15t 19 18t 28t 1t 18t 18 1t 15 31t 25 17 ARI 19 2.5 11 13t. 14t. 6 6 2. 16 13 9 ATL 26 26 28 26 10 29 21t 27 13t 30 24 15 5 23 16t 13 CAR 22 18 7 30 18 18t 13 9 27 22 14 28 32 3 6 24 18t 29 15t 20t 18t 16 22 CHI 29 28 17 11 30 29 30 28 25 27 1t 16 8 7t 5t 4 4 22t 27 29 8 DAL 10 19 19t 18 6t 5t 13t 19t 22t 16 7 11 25 7 20t 30t 24 DET 8 2 13t 1t 11 GB 23 15 25t 26 19t 12 9 7 24t 6 22t 14 5 21 32 8 1t 26t 6 LAR 3t 13 24 30 3 9 23 3 1 7t 17 19t 9 1 8 17t 6 9 11 MIN 3t 2 31 20 2. 13 14 5t 24 2.5 7 1t NO 21 21 22 27 16 19 18t 25 24t 16 1t 3 18t 27 25 18t 24 27 19t 7t 20t 23 12 NYG 28 27 26 28 28 27 7 30 19 30 31t 5 2 PHI 15 16 27 23 17 28 15 21 15t 12 28 29 25 18t 11 1t 17 5 9 30t 23 SF 5 4 3 6 3 1t. 11 17 7t 11 5 SEA 18 6t 28 25 10 16 17 14 11 1t 6 8 2 4 18 20 TB 16 31 9 5 1t 4 26 10 1t 26 12t 1 2 16 23 31 32 13t 31 15t 31 WAS 24 2.2 15 24 27 17 13 19t 20 26t

### Team/Offense Rank

- (A) Total Yards per Game
- (B) Yards per Play
- (C) Rushing Yards per Game
- (D) Rushing Yards per Attempt
- (E) Passing Net Yards per Game
- (F) Passing Net Yards per Play
- (G) Passing, Percent Had Intercepted
- (H) Sacks per Pass Play
- (I) First Downs per Game
- (J) Third Down Efficiency
- (K) Fourth Down Efficiency
- (L) Punt Return Average
- (M) Kickoff Return Average
- (N) Gross Punting Average(O) Net Punting Average
- (P) Points per Game
- (Q) Field Goal Percentage

### NFL / OPPONENT/DEFENSE RANK

(A) (B) (C) (D) (E) (F) (G) (H) (I) (J) (K) (L) (M) (N) (O) (P) (Q) (R) (S) Tm BAL 10 12 13 9t 31 1t 6 19t 10 BUF 2 17t 32 19 15 19t 2 <u>C</u>IN 27 1t 4 1t 26 11t 29 CLE 1t 2. 17t 23 DEN 32 24t 17 1t 30 2t 30 17t 14 **HOU 16** 2.4 2.7 2.8 5t. 1 2t. 19t. 2.1 5t 14 IND 23 20t 16 17t 28 17t JAC 19 15 25 9 15 16 12 22 19t 23 4t 5t 8 16 19t 6 22t 13 1t 12 KC LV 30t 23 25t 26 29t 2 30 28 11t 28 1t 32 LAC 31 24t 11 19t 17t MIA 21 32 16 19t 1 22t 17 9t 26 NE 6t 9 19t 18 21t 1t 20 NYJ 20 8t 22 11 11t 24 **PIT 28** 16t 12 12t 24 1t 19 24 17t 16 22 14\_\_ \_6 **TEN 17** 31t 21 20 3 15t 19t ARI 24 15t 19t 13 2.5 2.1 8t 3.0 17t. 2. 2.0 5t 10 26t 23 8 19t 16 ATL 8 27t 22 5t 31t 22 19t 26 CAR 13 CHI 29t 30 26t 25 26t 29 11t 32 26t 19 28 24 DAL 4 5t 3t 9t 5t 11 25 28 30 14 10 4 12 DET 11 16t 13 27t 18 GB 15 20t 28 30 17t 8 23 31 1t 29 LAR 6 2.3 2.0 30t 20 6t 11t 11 20t 18 29t. 13 MIN 26 2.5 2.1 2.1 5t 21 6t 17t 14 19t 15 NO NYG 22 30t 31 25t 29 17t 15 12 13 17t 31 1t 6 23 21t 12t 18 10 14 12t 9 1 9 19t 3t PHI 25 29 17 SF 30 31 12t 3 17t 22 SEA 29t 28 5t 17t 25 TB 12 16 4t 23 1t 5t 9 21 19t 7 19t 27 1t 20 WAS 14 11 19 17t 27 2.7 

### Opponent/Defense Rank

- (A) Total Yards per Game
- (B) Yards per Play
- (C) Rushing Yards per Game
- (D) Rushing Yards per Attempt
- (E) Passing Net Yards per Game
- (F) Passing Net Yards per Play
- (G) Passing, Percent Had Intercepted
- (H) Sacks per Pass Play
- (I) First Downs per Game
- (J) Third Down Efficiency
- (K) Fourth Down Efficiency
- (L) Punt Return Average
- (M) Kickoff Return Average
- (N) Gross Punting Average
- (O) Net Punting Average
- (P) Points per Game
- (Q) Field Goal Percentage

Combined Offense/Defense Rank

- (R) Points per Game Differential
- (S) Net Yards per Game Differential

# AFC / TOTAL OFFENSE

Rank	Team	Total	Rushing	Passing	Total	Rushing	Passing
1)	Miami	1651	565	1086	550.3	188.3	362.0
2)	L.A. Chargers	1250	324	926	416.7	108.0	308.7
3)	Kansas City	1171	344	827	390.3	114.7	275.7
4)	Buffalo	1150	448	702	383.3	149.3	234.0
5)	Cleveland	1099	482	617	366.3	160.7	205.7
6)	Baltimore	1044	474	570	348.0	158.0	190.0
7)	New England	1028	321	707	342.7	107.0	235.7
8)	Houston	1023	210	813	341.0	70.0	271.0
9)	Denver	1022	285	737	340.7	95.0	245.7
10)	Jacksonville	1017	295	722	339.0	98.3	240.7
11)	Indianapolis	960	330	630	320.0	110.0	210.0
12)	Las Vegas	863	185	678	287.7	61.7	226.0
13)	Pittsburgh	827	201	626	275.7	67.0	208.7
14)	Tennessee	720	271	449	240.0	90.3	149.7
15)	N.Y. Jets	675	274	401	225.0	91.3	133.7
16)	Cincinnati	424	141	283	212.0	70.5	141.5

### AFC / TOTAL DEFENSE

Rank	Team	Total	Rushing	Passing	Total	Rushing	Passing
1)	Cleveland	491	156	335	163.7	52.0	111.7
2)	Buffalo	759	332	427	253.0	110.7	142.3
3)	New England	811	280	531	270.3	93.3	177.0
4)	Kansas City	842	308	534	280.7	102.7	178.0
5)	Baltimore	877	277	600	292.3	92.3	200.0
6)	Houston	1022	352	670	340.7	117.3	223.3
7)	Tennessee	1034	208	826	344.7	69.3	275.3
8)	Las Vegas	1043	382	661	347.7	127.3	220.3
9)	Jacksonville	1045	252	793	348.3	84.0	264.3
10)	N.Y. Jets	1054	388	666	351.3	129.3	222.0
11)	Miami	1084	390	694	361.3	130.0	231.3
12)	Indianapolis	1095	343	752	365.0	114.3	250.7
13)	Cincinnati	765	384	381	382.5	192.0	190.5
14)	Pittsburgh	1161	455	706	387.0	151.7	235.3
15)	L.A. Chargers	1352	341	1011	450.7	113.7	337.0
16)	Denver	1375	533	842	458.3	177.7	280.7

# NFC / TOTAL OFFENSE

Rank	Team	Total	Rushing	Passing	Total	Rushing	Passing
1t)	L.A. Rams	812	181	631	406.0	90.5	315.5
1t)	Minnesota	1218	199	1019	406.0	66.3	339.7
3)	San Francisco	1197	488	709	399.0	162.7	236.3
4)	Detroit	1144	335	809	381.3	111.7	269.7
5)	Dallas	1063	441	622	354.3	147.0	207.3
6)	Philadelphia	681	356	325	340.5	178.0	162.5
7)	Tampa Bay	679	193	486	339.5	96.5	243.0
8)	Seattle	998	313	685	332.7	104.3	228.3
9)	Arizona	989	469	520	329.7	156.3	173.3
10)	New Orleans	944	280	664	314.7	93.3	221.3
11)	Carolina	898	298	600	299.3	99.3	200.0
12)	Green Bay	893	271	622	297.7	90.3	207.3
13)	Washington	866	319	547	288.7	106.3	182.3
14)	Atlanta	850	385	465	283.3	128.3	155.0
15)	N.Y. Giants	760	264	496	253.3	88.0	165.3
16)	Chicago	750	305	445	250.0	101.7	148.3

# NFC / TOTAL DEFENSE

Dank	Team	Total	Rushing	Dagging	Total	Rushing	Dagging
						_	_
1)	San Francisco	775	159	616	258.3	53.0	205.3
2)	Dallas	786	394	392	262.0	131.3	130.7
3)	L.A. Rams	545	244	301	272.5	122.0	150.5
4)	Atlanta	863	353	510	287.7	117.7	170.0
5)	New Orleans	864	299	565	288.0	99.7	188.3
6)	Detroit	892	216	676	297.3	72.0	225.3
7)	Tampa Bay	605	108	497	302.5	54.0	248.5
8)	Carolina	987	410	577	329.0	136.7	192.3
9)	Washington	995	386	609	331.7	128.7	203.0
10)	Green Bay	1009	410	599	336.3	136.7	199.7
11)	N.Y. Giants	1085	414	671	361.7	138.0	223.7
12)	Arizona	1103	404	699	367.7	134.7	233.0
13)	Philadelphia	756	104	652	378.0	52.0	326.0
14)	Minnesota	1147	362	785	382.3	120.7	261.7
15t)	Chicago	1222	365	857	407.3	121.7	285.7
15t)	Seattle	1222	238	984	407.3	79.3	328.0

# NFL / TOTAL OFFENSE

Rank	Team	Total	Rushing	Passing	Total	Rushing	Passing
1)	Miami	1651	565	1086	550.3	188.3	362.0
2)	L.A. Chargers	1250	324	926	416.7	108.0	308.7
3t)	L.A. Rams	812	181	631	406.0	90.5	315.5
3t)	Minnesota	1218	199	1019	406.0	66.3	339.7
5)	San Francisco	1197	488	709	399.0	162.7	236.3
6)	Kansas City	1171	344	827	390.3	114.7	275.7
7)	Buffalo	1150	448	702	383.3	149.3	234.0
8)	Detroit	1144	335	809	381.3	111.7	269.7
9)	Cleveland	1099	482	617	366.3	160.7	205.7
10)	Dallas	1063	441	622	354.3	147.0	207.3
11)	Baltimore	1044	474	570	348.0	158.0	190.0
12)	New England	1028	321	707	342.7	107.0	235.7
13)	Houston	1023	210	813	341.0	70.0	271.0
14)	Denver	1022	285	737	340.7	95.0	245.7
15)	Philadelphia	681	356	325	340.5	178.0	162.5
16)	Tampa Bay	679	193	486	339.5	96.5	243.0
17)	Jacksonville	1017	295	722	339.0	98.3	240.7
18)	Seattle	998	313	685	332.7	104.3	228.3
19)	Arizona	989	469	520	329.7	156.3	173.3
20)	Indianapolis	960	330	630	320.0	110.0	210.0
21)	New Orleans	944	280	664	314.7	93.3	221.3
22)	Carolina	898	298	600	299.3	99.3	200.0
23)	Green Bay	893	271	622	297.7	90.3	207.3
24)	Washington	866	319	547	288.7	106.3	182.3
25)	Las Vegas	863	185	678	287.7	61.7	226.0
26)	Atlanta	850	385	465	283.3	128.3	155.0
27)	Pittsburgh	827	201	626	275.7	67.0	208.7
28)	N.Y. Giants	760	264	496	253.3	88.0	165.3
29)	Chicago	750	305	445	250.0	101.7	148.3
30)	Tennessee	720	271	449	240.0	90.3	149.7
31)	N.Y. Jets	675	274	401	225.0	91.3	133.7
32)	Cincinnati	424	141	283	212.0	70.5	141.5

# NFL / TOTAL DEFENSE

Rank	Team	Total	Rushing	Passing	Total	Rushing	Passing
1)	Cleveland	491	156	335	163.7	52.0	111.7
2)	Buffalo	759	332	427	253.0	110.7	142.3
3)	San Francisco	775	159	616	258.3	53.0	205.3
4)	Dallas	786	394	392	262.0	131.3	130.7
5)	New England	811	280	531	270.3	93.3	177.0
6)	L.A. Rams	545	244	301	272.5	122.0	150.5
7)	Kansas City	842	308	534	280.7	102.7	178.0
8)	Atlanta	863	353	510	287.7	117.7	170.0
9)	New Orleans	864	299	565	288.0	99.7	188.3
10)	Baltimore	877	277	600	292.3	92.3	200.0
11)	Detroit	892	216	676	297.3	72.0	225.3
12)	Tampa Bay	605	108	497	302.5	54.0	248.5
13)	Carolina	987	410	577	329.0	136.7	192.3
14)	Washington	995	386	609	331.7	128.7	203.0
15)	Green Bay	1009	410	599	336.3	136.7	199.7
16)	Houston	1022	352	670	340.7	117.3	223.3
17)	Tennessee	1034	208	826	344.7	69.3	275.3
18)	Las Vegas	1043	382	661	347.7	127.3	220.3
19)	Jacksonville	1045	252	793	348.3	84.0	264.3
20)	N.Y. Jets	1054	388	666	351.3	129.3	222.0
21)	Miami	1084	390	694	361.3	130.0	231.3
22)	N.Y. Giants	1085	414	671	361.7	138.0	223.7
23)	Indianapolis	1095	343	752	365.0	114.3	250.7
24)	Arizona	1103	404	699	367.7	134.7	233.0
25)	Philadelphia	756	104	652	378.0	52.0	326.0
26)	Minnesota	1147	362	785	382.3	120.7	261.7
27)	Cincinnati	765	384	381	382.5	192.0	190.5
28)	Pittsburgh	1161	455	706	387.0	151.7	235.3
29t)	Chicago	1222	365	857	407.3	121.7	285.7
29t)	Seattle	1222	238	984	407.3	79.3	328.0
31)	L.A. Chargers	1352	341	1011	450.7	113.7	337.0
32)	Denver	1375	533	842	458.3	177.7	280.7

# AFC / TAKEAWAYS, GIVEAWAYS

		TAKEAWAYS			GIVEAWAYS			N	et
Rank	Team	Int 1	Fum	Total	Int	Fum	Total	D	iff
1t)	Buffalo	7	2	9	4	1	5	=	+4
1t)	Pittsburgh	4	4	. 8	3	1	4	=	+4
3)	L.A. Chargers	2	2	4	0	1	1	=	+3
4t)	Houston	2	2	4	0	2	2	=	+2
4t)	Indianapolis	1	4	: 5	1	2	3	=	+2
4t)	Miami	2	3	5	2	1	3	=	+2
7t)	Cincinnati	1	1	. 2	1	0	1	=	+1
7t)	Jacksonville	2	4	: 6	2	3	5	=	+1
9)	Tennessee	1	2	3	3	0	3	=	0
10)	N.Y. Jets	3	1	. 4	4	1	5	=	-1
11t)	Baltimore	1	1	. 2	1	3	4	=	-2
11t)	Kansas City	1	3	4	4	2	6	=	-2
11t)	New England	1	1	. 2	2	2	4	=	-2
14)	Denver	1	C	1	2	3	5	=	-4
15)	Cleveland	1	1	. 2	2	5	7	=	-5
16)	Las Vegas	0	C	0	6	1	7	=	-7
	Totals	30	31	. 61	37	28	65	=	-4

# NFC / TAKEAWAYS, GIVEAWAYS

		TAKEAWAYS		GIVEAWAYS				Net	
Rank	Team	Int F	um T	otal	Int	Fum	Total	D	iff
1)	Dallas	5	2	7	1	0	1	=	+6
2)	Tampa Bay	3	2	5	0	0	0	=	+5
3t)	Philadelphia	1	5	6	1	1	2	=	+4
3t)	San Francisco	5	0	5	0	1	1	=	+4
5)	Arizona	3	2	5	0	2	2	=	+3
6t)	Atlanta	3	1	4	1	1	2	=	+2
6t)	Green Bay	2	1	3	1	0	1	=	+2
6t)	New Orleans	4	1	5	2	1	3	=	+2
6t)	Seattle	1	2	3	1	0	1	=	+2
10t)	Carolina	2	0	2	2	2	4	=	-2
10t)	L.A. Rams	0	0	0	2	0	2	=	-2
12t)	Detroit	1	1	2	2	3	5	=	-3
12t)	Washington	2	3	5	5	3	8	=	-3
14)	Chicago	2	0	2	4	2	6	=	-4
15)	N.Y. Giants	0	0	0	4	1	5	=	-5
16)	Minnesota	1	1	2	2	7	9	=	-7
	Totals	35	21	56	28	24	52	=	+4

### NFL / TAKEAWAYS, GIVEAWAYS

NFL .	/ TAKEAWAYS, GIVEAW	AYS							
		TAK	EAWA	YS	G]	VEAV	VAYS	N	et
Rank	Team	Int F	um I	otal	Int	Fum	Total	D	iff
1)	Dallas	5	2	7	1	0	1	=	+6
2)	Tampa Bay	3	2	5	0	0	0	=	+5
3t)	Buffalo	7	2	9	4	1	5	=	+4
3t)	Pittsburgh	4	4	8	3	1	4	=	+4
3t)	Philadelphia	1	5	6	1	1	2	=	+4
3t)	San Francisco	5	0	5	0	1	1	=	+4
7t)	L.A. Chargers	2	2	4	0	1	1	=	+3
7t)	Arizona	3	2	5	0	2	2	=	+3
9t)	Houston	2	2	4	0	2	2	=	+2
9t)	Indianapolis	1	4	5	1	2	3	=	+2
9t)	Miami	2	3	5	2	1	3	=	+2
9t)	Atlanta	3	1	4	1	1	2	=	+2
9t)	Green Bay	2	1	3	1	0	1	=	+2
9t)	New Orleans	4	1	5	2	1	3	=	+2
9t)	Seattle	1	2	3	1	0	1	=	+2
16t)	Cincinnati	1	1	2	1	0	1	=	+1
16t)	Jacksonville	2	4	6	2	3	5	=	+1
18)	Tennessee	1	2	3	3	0	3	=	0
19)	N.Y. Jets	3	1	4	4	1	5	=	-1
20t)	Baltimore	1	1	2	1	3	4	=	-2
20t)	Kansas City	1	3	4	4	2	6	=	-2
20t)	New England	1	1	2	2	2	4	=	-2
20t)	Carolina	2	0	2	2	2	4	=	-2
20t)	L.A. Rams	0	0	0	2	0	2	=	-2
25t)	Detroit	1	1	2	2	3	5	=	-3
25t)	Washington	2	3	5	5	3	8	=	-3
27t)	Denver	1	0	1	2	3	5	=	-4
27t)	Chicago	2	0	2	4	2	6	=	-4
29t)	Cleveland	1	1	2	2	5	7	=	-5
29t)	N.Y. Giants	0	0	0	4	1	5	=	-5
31t)	Las Vegas	0	0	0	6	1	7	=	-7
31t)	Minnesota	1	1	2	2	7	9	=	-7
	Totals	65	52	117	65	52	117	=	0

# AFC / TEAM/OFFENSE INSIDE THE 20

Rank	Team	Poss	Pts	TD	TD%	FG	Score	Score%
1)	Miami	14	82	11	78.6	2	13	92.9
2t)	Cleveland	8	48	6	75.0	1	7	87.5
2t)	Kansas City	12	69	9	75.0	2	11	91.7
4)	Baltimore	11	63	8	72.7	2	10	90.9
5)	New England	7	34	5	71.4	0	5	71.4
6t)	Indianapolis	9	45	6	66.7	1	7	77.8
6t)	L.A. Chargers	12	69	8	66.7	4	12	100.0
6t)	Pittsburgh	3	14	2	66.7	0	2	66.7
9)	Buffalo	13	68	8	61.5	4	12	92.3
10t)	Cincinnati	4	17	2	50.0	1	3	75.0
10t)	Jacksonville	8	37	4	50.0	3	7	87.5
10t)	Las Vegas	8	35	4	50.0	2	6	75.0
13)	Denver	11	49	5	45.5	5	10	90.9
14)	N.Y. Jets	5	23	2	40.0	3	5	100.0
15)	Tennessee	9	36	3	33.3	5	8	88.9
16)	Houston	11	42	3	27.3	7	10	90.9

### AFC / OPPONENTS/DEFENSE INSIDE THE 20

Rank	Team	Poss	Pts	TD	$\mathtt{TD}\%$	FG	Score	Score%
1)	Cleveland	2	3	0	0.0	1	1	50.0
2)	Buffalo	7	20	2	28.6	2	4	57.1
3t)	Baltimore	8	33	3	37.5	4	7	87.5
3t)	Kansas City	8	30	3	37.5	3	6	75.0
3t)	N.Y. Jets	8	37	3	37.5	5	8	100.0
6)	Jacksonville	12	47	5	41.7	4	9	75.0
7)	Tennessee	11	51	5	45.5	5	10	90.9
8)	L.A. Chargers	13	57	7	53.8	3	10	76.9
9)	Pittsburgh	8	44	5	62.5	2	7	87.5
10)	Miami	11	58	7	63.6	3	10	90.9
11t)	Indianapolis	9	48	6	66.7	2	8	88.9
11t)	New England	6	33	4	66.7	2	6	100.0
13)	Cincinnati	7	42	5	71.4	2	7	100.0
14t)	Houston	11	63	8	72.7	2	10	90.9
14t)	Las Vegas	11	61	8	72.7	2	10	90.9
16)	Denver	13	81	11	84.6	1	12	92.3

# NFC / TEAM/OFFENSE INSIDE THE 20

Rank	Team	Poss	Pts	TD	TD%	FG	Score	Score%
1)	L.A. Rams	6	38	5	83.3	1	6	100.0
2)	Green Bay	9	53	7	77.8	1	8	88.9
3)	Philadelphia	6	33	4	66.7	2	6	100.0
4)	N.Y. Giants	8	37	5	62.5	1	6	75.0
5)	Seattle	13	71	8	61.5	5	13	100.0
6)	Chicago	5	26	3	60.0	2	5	100.0
7t)	Arizona	7	37	4	57.1	3	7	100.0
7t)	Carolina	7	32	4	57.1	1	5	71.4
9t)	Atlanta	9	46	5	55.6	4	9	100.0
9t)	Detroit	9	41	5	55.6	2	7	77.8
11)	San Francisco	13	67	7	53.8	6	13	100.0
12t)	Minnesota	10	41	5	50.0	2	7	70.0
12t)	Washington	10	42	5	50.0	2	7	70.0
14t)	Dallas	15	64	6	40.0	7	13	86.7
14t)	New Orleans	10	43	4	40.0	5	9	90.0
16)	Tampa Bay	6	23	2	33.3	3	5	83.3

# NFC / OPPONENTS/DEFENSE INSIDE THE 20

Rank	Team	Poss	Pts	TD	$\mathtt{TD}\%$	FG	Score	Score%
1)	New Orleans	9	35	3	33.3	4	7	77.8
2t)	Dallas	5	16	2	40.0	1	3	60.0
2t)	Washington	10	46	4	40.0	6	10	100.0
4t)	Atlanta	9	37	4	44.4	3	7	77.8
4t)	Green Bay	9	41	4	44.4	5	9	100.0
6)	Arizona	15	64	7	46.7	5	12	80.0
7)	Tampa Bay	4	17	2	50.0	1	3	75.0
8)	L.A. Rams	7	37	4	57.1	3	7	100.0
9)	N.Y. Giants	12	65	7	58.3	5	12	100.0
10)	Carolina	13	72	8	61.5	5	13	100.0
11t)	Detroit	9	50	6	66.7	3	9	100.0
11t)	San Francisco	6	30	4	66.7	1	5	83.3
13t)	Chicago	12	69	9	75.0	2	11	91.7
13t)	Minnesota	8	48	6	75.0	2	8	100.0
13t)	Philadelphia	8	41	6	75.0	0	6	75.0
16)	Seattle	7	49	7	100.0	0	7	100.0

# NFL / TEAM/OFFENSE INSIDE THE 20

Rank Team Poss Pts TD	TD%	FG	Score	Score%
1) L.A. Rams 6 38 5	83.3	1	6	100.0
2) Miami 14 82 11	78.6	2	13	92.9
3) Green Bay 9 53 7	77.8	1	8	88.9
4t) Cleveland 8 48 6	75.0	1	7	87.5
4t) Kansas City 12 69 9		2	11	91.7
6) Baltimore 11 63 8		2	10	90.9
7) New England 7 34 5		0	5	71.4
8t) Indianapolis 9 45 6		1	7	77.8
8t) L.A. Chargers 12 69 8		4	12	100.0
8t) Philadelphia 6 33 4		2	6	100.0
8t) Pittsburgh 3 14 2		0	2	66.7
12) N.Y. Giants 8 37 5		1	6	75.0
13t) Buffalo 13 68 8		4	12	92.3
13t) Seattle 13 71 8		5	13	100.0
15) Chicago 5 26 3	60.0	2	5	100.0
16t) Arizona 7 37 4		3	7	100.0
16t) Carolina 7 32 4		1	5	71.4
18t) Atlanta 9 46 5		4	9	100.0
18t) Detroit 9 41 5		2	7	77.8
20) San Francisco 13 67 7		6	13	100.0
21t) Cincinnati 4 17 2		1	3	75.0
21t) Jacksonville 8 37 4		3	7	87.5
21t) Las Vegas 8 35 4		2	6	75.0
21t) Minnesota 10 41 5		2	7	70.0
21t) Washington 10 42 5		2	7	70.0
26) Denver 11 49 5		5	10	90.9
27t) Dallas 15 64 6	40.0	7	13	86.7
27t) N.Y. Jets 5 23 2		3	5	100.0
27t) New Orleans 10 43 4		5	9	90.0
30t) Tampa Bay 6 23 2		3	5	83.3
30t) Tennessee 9 36 3		5	8	88.9
32) Houston 11 42 3	27.3	7	10	90.9

# NFL / OPPONENTS/DEFENSE INSIDE THE 20

Rank	Team	Poss	Pts	TD	TD%	FG	Score	Score%
1)	Cleveland	2	3	0	0.0	1	1	50.0
2)	Buffalo	7	20	2	28.6	2	4	57.1
3)	New Orleans	9	35	3	33.3	4	7	77.8
4t)	Baltimore	8	33	3	37.5	4	7	87.5
4t)	Kansas City	8	30	3	37.5	3	6	75.0
4t)	N.Y. Jets	8	37	3	37.5	5	8	100.0
7t)	Dallas	5	16	2	40.0	1	3	60.0
7t)	Washington	10	46	4	40.0	6	10	100.0
9)	Jacksonville	12	47	5	41.7	4	9	75.0
10t)		9	37	4	44.4	3	7	77.8
10t)	Green Bay	9	41	4	44.4	5	9	100.0
12)	Tennessee	11	51	5	45.5	5	10	90.9
13)	Arizona	15	64	7	46.7	5	12	80.0
14)	Tampa Bay	4	17	2	50.0	1	3	75.0
15)	L.A. Chargers	13	57	7	53.8	3	10	76.9
16)	L.A. Rams	7	37	4	57.1	3	7	100.0
17)	N.Y. Giants	12	65	7	58.3	5	12	100.0
18)	Carolina	13	72	8	61.5	5	13	100.0
19)	Pittsburgh	8	44	5	62.5	2	7	87.5
20)	Miami	11	58	7	63.6	3	10	90.9
21t)	Detroit	9	50	6	66.7	3	9	100.0
21t)	Indianapolis	9	48	6	66.7	2	8	88.9
21t)		6	33	4	66.7	2	6	100.0
21t)	San Francisco	6	30	4	66.7	1	5	83.3
25)	Cincinnati	7	42	5	71.4	2	7	100.0
26t)	Houston	11	63	8	72.7	2	10	90.9
26t)	Las Vegas	11	61	8	72.7	2	10	90.9
28t)	Chicago	12	69	9	75.0	2	11	91.7
28t)	Minnesota	8	48	6	75.0	2	8	100.0
28t)	Philadelphia	8	41	6	75.0	0	6	75.0
31)	Denver	13	81	11	84.6	1	12	92.3
32)	Seattle	7	49	7	100.0	0	7	100.0

 ${\tt AFC}$  / OFFENSE/TEAMS: FIRST DOWNS, THIRD DOWNS, FOURTH DOWNS

		F	FIRST DOWNS			THI	THIRD DOWNS			FOURTH DOWNS		
Rank	Team	Total	Rush	Pass	Pen	Made	Att	Pct	Made	Att	Pct	
1)	Miami	82	23	54	5	13	28	46.4	2	4	50.0	
2)	L.A. Chargers	73	23	46	4	16	40	40.0	4	6	66.7	
3)	Buffalo	68	28	38	2	21	41	51.2	3	5	60.0	
4)	Kansas City	67	25	38	4	19	41	46.3	2	3	66.7	
5t)	Baltimore	64	30	27	7	23	45	51.1	0	1	0.0	
5t)	Cleveland	64	26	33	5	15	43	34.9	1	3	33.3	
5t)	New England	64	23	37	4	20	49	40.8	2	6	33.3	
8)	Jacksonville	60	18	37	5	11	37	29.7	1	6	16.7	
9)	Denver	59	17	32	10	12	35	34.3	2	3	66.7	
10)	Houston	57	8	42	7	25	52	48.1	3	6	50.0	
11)	Indianapolis	56	20	34	2	16	46	34.8	1	6	16.7	
12)	Las Vegas	54	11	33	10	12	31	38.7	2	3	66.7	
13)	Tennessee	44	15	22	7	10	37	27.0	1	2	50.0	
14)	Pittsburgh	41	11	25	5	15	44	34.1	1	3	33.3	
15)	Cincinnati	25	6	16	3	12	30	40.0	1	2	50.0	
16)	N.Y. Jets	37	14	19	4	8	37	21.6	3	4	75.0	
	Totals	915	298	533	84	248	636	39.0	29	63	46.0	

AFC / DEFENSE/OPPONENTS: FIRST DOWNS, THIRD DOWNS, FOURTH DOWNS

		F	FIRST DOWNS			THI	THIRD DOWNS			FOURTH DOWNS		
Rank	Team	Total	Rush	Pass	Pen	Made	Att	Pct	Made	Att	Pct	
1)	Cleveland	21	5	14	2	8	41	19.5	1	2	50.0	
2)	Buffalo	41	12	25	4	9	29	31.0	1	2	50.0	
3)	Kansas City	48	15	30	3	12	39	30.8	2	7	28.6	
4)	New England	51	17	29	5	10	37	27.0	1	3	33.3	
5)	Jacksonville	52	15	35	2	15	40	37.5	3	7	42.9	
6)	Baltimore	56	15	35	6	25	55	45.5	2	6	33.3	
7)	Tennessee	57	13	38	6	15	43	34.9	4	4	100.0	
8)	Houston	59	21	34	4	19	40	47.5	0	1	0.0	
9)	Pittsburgh	61	19	37	5	15	42	35.7	2	5	40.0	
10)	N.Y. Jets	62	24	36	2	22	50	44.0	0	0		
11)	Indianapolis	64	24	35	5	18	47	38.3	3	6	50.0	
12)	Las Vegas	68	20	38	10	18	39	46.2	3	4	75.0	
13)	Miami	69	29	33	7	19	42	45.2	1	4	25.0	
14)	Cincinnati	47	23	21	3	13	28	46.4	0	0		
15)	Denver	78	28	38	12	13	30	43.3	3	5	60.0	
16)	L.A. Chargers	81	22	47	12	14	36	38.9	3	5	60.0	
	Totals	915	302	525	88	245	638	38.4	29	61	47.5	

# NFC / OFFENSE/TEAMS: FIRST DOWNS, THIRD DOWNS, FOURTH DOWNS

		F	IRST I	DOWNS		THI	THIRD DOWNS			FOURTH DOWNS		
Rank	Team	Total	Rush	Pass	Pen	Made	Att	Pct	Made	Att	Pct	
1)	L.A. Rams	55	17	34	4	18	31	58.1	2	3	66.7	
2)	Dallas	70	27	35	8	24	47	51.1	1	3	33.3	
3)	San Francisco	69	25	37	7	17	38	44.7	1	1	100.0	
4)	Seattle	68	20	39	9	10	33	30.3	2	2	100.0	
5)	Minnesota	66	9	49	8	16	38	42.1	3	4	75.0	
6t)	Detroit	62	18	39	5	15	40	37.5	2	6	33.3	
6t)	Washington	62	23	29	10	8	31	25.8	1	2	50.0	
8)	Philadelphia	41	25	12	4	10	27	37.0	1	2	50.0	
9t)	Arizona	57	22	28	7	13	34	38.2	0	1	0.0	
9t)	Carolina	57	16	34	7	19	47	40.4	1	4	25.0	
11)	Atlanta	56	25	25	6	12	39	30.8	3	5	60.0	
12t)	Green Bay	53	14	33	6	20	43	46.5	2	6	33.3	
12t)	New Orleans	53	17	32	4	18	46	39.1	1	1	100.0	
14)	Tampa Bay	35	13	19	3	14	32	43.8	2	2	100.0	
15)	N.Y. Giants	50	18	26	6	15	40	37.5	4	6	66.7	
16)	Chicago	47	19	26	2	13	38	34.2	2	4	50.0	
	Totals	901	308	497	96	242	604	40.1	28	52	53.8	

NFC / DEFENSE/OPPONENTS: FIRST DOWNS, THIRD DOWNS, FOURTH DOWNS

		F	IRST I	DOWNS		THI	THIRD DOWNS			FOURTH DOWNS		
Rank	Team	Total	Rush	Pass	Pen	Made	Att	Pct	Made	Att	Pct	
1)	Dallas	46	18	19	9	11	36	30.6	4	6	66.7	
2)	Tampa Bay	32	7	24	1	12	27	44.4	0	0		
3t)	L.A. Rams	34	11	18	5	4	18	22.2	0	0		
3t)	New Orleans	51	14	29	8	14	44	31.8	2	4	50.0	
5)	San Francisco	53	14	32	7	15	41	36.6	2	5	40.0	
6)	Washington	54	24	27	3	17	41	41.5	2	4	50.0	
7)	Atlanta	55	18	30	7	12	37	32.4	0	3	0.0	
8)	Detroit	61	16	37	8	14	39	35.9	1	3	33.3	
9)	Carolina	63	27	31	5	12	39	30.8	1	1	100.0	
10t)	Green Bay	64	28	31	5	13	42	31.0	5	7	71.4	
10t)	Minnesota	64	26	35	3	17	42	40.5	3	4	75.0	
12)	Philadelphia	43	5	37	1	11	25	44.0	2	5	40.0	
13)	Chicago	65	25	36	4	27	45	60.0	2	3	66.7	
14)	N.Y. Giants	68	26	32	10	19	39	48.7	1	2	50.0	
15)	Arizona	73	29	36	8	20	40	50.0	1	2	50.0	
16)	Seattle	75	16	51	8	27	47	57.4	2	5	40.0	
	Totals	901	304	505	92	245	602	40.7	28	54	51.9	

NFL / OFFENSE/TEAMS: FIRST DOWNS, THIRD DOWNS, FOURTH DOWNS

		F	IRST 1	DOWNS		TH	IRD DO	WNS	FOU	FOURTH DOWNS		
Rank	Team	Total	Rush	Pass	Pen	Made	Att	Pct	Made	Att	Pct	
1)	L.A. Rams	55	17	34	4	18	31	58.1	2	3	66.7	
2)	Miami	82	23	54	5	13	28	46.4	2	4	50.0	
3)	L.A. Chargers	73	23	46	4	16	40	40.0	4	6	66.7	
4)	Dallas	70	27	35	8	24	47	51.1	1	3	33.3	
5)	San Francisco	69	25	37	7	17	38	44.7	1	1	100.0	
6t)	Buffalo	68	28	38	2	21	41	51.2	3	5	60.0	
6t)	Seattle	68	20	39	9	10	33	30.3	2	2	100.0	
8)	Kansas City	67	25	38	4	19	41	46.3	2	3	66.7	
9)	Minnesota	66	9	49	8	16	38	42.1	3	4	75.0	
10t)	Baltimore	64	30	27	7	23	45	51.1	0	1	0.0	
10t)	Cleveland	64	26	33	5	15	43	34.9	1	3	33.3	
10t)	New England	64	23	37	4	20	49	40.8	2	6	33.3	
13t)	Detroit	62	18	39	5	15	40	37.5	2	6	33.3	
13t)	Washington	62	23	29	10	8	31	25.8	1	2	50.0	
15)	Philadelphia	41	25	12	4	10	27	37.0	1	2	50.0	
16)	Jacksonville	60	18	37	5	11	37	29.7	1	6	16.7	
17)	Denver	59	17	32	10	12	35	34.3	2	3	66.7	
18t)	Houston	57	8	42	7	25	52	48.1	3	6	50.0	
18t)	Arizona	57	22	28	7	13	34	38.2	0	1	0.0	
18t)	Carolina	57	16	34	7	19	47	40.4	1	4	25.0	
21t)	Indianapolis	56	20	34	2	16	46	34.8	1	6	16.7	
21t)	Atlanta	56	25	25	6	12	39	30.8	3	5	60.0	
23)	Las Vegas	54	11	33	10	12	31	38.7	2	3	66.7	
24t)	Green Bay	53	14	33	6	20	43	46.5	2	6	33.3	
24t)	New Orleans	53	17	32	4	18	46	39.1	1	1	100.0	
26)	Tampa Bay	35	13	19	3	14	32	43.8	2	2	100.0	
27)	N.Y. Giants	50	18	26	6	15	40	37.5	4	6	66.7	
28)	Chicago	47	19	26	2	13	38	34.2	2	4	50.0	
29)	Tennessee	44	15	22	7	10	37	27.0	1	2	50.0	
30)	Pittsburgh	41	11	25	5	15	44	34.1	1	3	33.3	
31)	Cincinnati	25	6	16	3	12	30	40.0	1	2	50.0	
32)	N.Y. Jets	37	14	19	4	8	37	21.6	3	4	75.0	
	Totals	1816	606	1030	180	490	1240	39.5	57	115	49.6	

NFL / DEFENSE/OPPONENTS: FIRST DOWNS, THIRD DOWNS, FOURTH DOWNS

		F	IRST I	OOWNS		TH	THIRD DOWNS			FOURTH DOWNS		
Rank	Team	Total	Rush	Pass	Pen	Made	Att	Pct	Made	Att	Pct	
1)	Cleveland	21	5	14	2	8	41	19.5	1	2	50.0	
2)	Buffalo	41	12	25	4	9	29	31.0	1	2	50.0	
3)	Dallas	46	18	19	9	11	36	30.6	4	6	66.7	
4t)	Kansas City	48	15	30	3	12	39	30.8	2	7	28.6	
4t)	Tampa Bay	32	7	24	1	12	27	44.4	0	0		
6t)	New England	51	17	29	5	10	37	27.0	1	3	33.3	
6t)	L.A. Rams	34	11	18	5	4	18	22.2	0	0		
6t)	New Orleans	51	14	29	8	14	44	31.8	2	4	50.0	
9)	Jacksonville	52	15	35	2	15	40	37.5	3	7	42.9	
10)	San Francisco	53	14	32	7	15	41	36.6	2	5	40.0	
11)	Washington	54	24	27	3	17	41	41.5	2	4	50.0	
12)	Atlanta	55	18	30	7	12	37	32.4	0	3	0.0	
13)	Baltimore	56	15	35	6	25	55	45.5	2	6	33.3	
14)	Tennessee	57	13	38	6	15	43	34.9	4	4	100.0	
15)	Houston	59	21	34	4	19	40	47.5	0	1	0.0	
16t)	Pittsburgh	61	19	37	5	15	42	35.7	2	5	40.0	
16t)	Detroit	61	16	37	8	14	39	35.9	1	3	33.3	
18)	N.Y. Jets	62	24	36	2	22	50	44.0	0	0		
19)	Carolina	63	27	31	5	12	39	30.8	1	1	100.0	
20t)	Indianapolis	64	24	35	5	18	47	38.3	3	6	50.0	
20t)	Green Bay	64	28	31	5	13	42	31.0	5	7	71.4	
20t)	Minnesota	64	26	35	3	17	42	40.5	3	4	75.0	
23)	Philadelphia	43	5	37	1	11	25	44.0	2	5	40.0	
24)	Chicago	65	25	36	4	27	45	60.0	2	3	66.7	
25t)	Las Vegas	68	20	38	10	18	39	46.2	3	4	75.0	
25t)	N.Y. Giants	68	26	32	10	19	39	48.7	1	2	50.0	
27)	Miami	69	29	33	7	19	42	45.2	1	4	25.0	
28)	Cincinnati	47	23	21	3	13	28	46.4	0	0		
29)	Arizona	73	29	36	8	20	40	50.0	1	2	50.0	
30)	Seattle	75	16	51	8	27	47	57.4	2	5	40.0	
31)	Denver	78	28	38	12	13	30	43.3	3	5	60.0	
32)	L.A. Chargers	81	22	47	12	14	36	38.9	3	5	60.0	
	Totals	1816	606	1030	180	490	1240	39.5	57	115	49.6	

### AFC / FIRST-DOWN PLAYS BY TEAMS

Rank	Team	Yds/Play	Plays	Yards
1)	Miami	7.60	101	768
2)	L.A. Chargers	7.11	94	668
3)	Tennessee	6.68	72	481
4)	Denver	6.29	80	503
5)	N.Y. Jets	5.90	69	407
6)	Jacksonville	5.82	91	530
7)	New England	5.32	91	484
8)	Baltimore	5.23	88	460
9)	Las Vegas	5.01	74	371
10)	Kansas City	4.92	90	443
11)	Pittsburgh	4.63	73	338
12)	Cleveland	4.63	96	444
13)	Indianapolis	4.44	88	391
14)	Cincinnati	4.41	44	194
15)	Buffalo	4.31	87	375
16)	Houston	4.05	83	336
	TOTAL	5.45	1321	7193

### AFC / FIRST-DOWN PLAYS BY OPPONENTS

Rank	Team	Yds/Play	Plays	Yards
1)	Cleveland	3.47	59	205
2)	Jacksonville	3.73	79	295
3)	Tennessee	4.41	82	362
4)	Baltimore	4.66	85	396
5)	Las Vegas	4.67	84	392
6)	Indianapolis	4.75	95	451
7)	Pittsburgh	4.78	92	440
8)	New England	4.86	83	403
9)	N.Y. Jets	4.99	93	464
10)	Houston	5.35	81	433
11)	Miami	5.97	93	555
12)	Kansas City	5.99	77	461
13)	Cincinnati	6.42	66	424
14)	Denver	6.47	93	602
15)	Buffalo	6.52	67	437
16)	L.A. Chargers	8.07	98	791
	TOTAL	5.36	1327	7111

# NFC / FIRST-DOWN PLAYS BY TEAMS Rank Team Yds/Pl.

NFC ,	/ FIRSI-DOWN PLAIS BI	IEAMS		
Ranl	k Team	Yds/Play	Plays	Yards
1)	Detroit	6.77	86	582
2)	San Francisco	6.63	90	597
3)	Seattle	6.33	89	563
4)	Arizona	5.63	79	445
5)	N.Y. Giants	5.55	75	416
6)	Dallas	5.38	92	495
7)	Green Bay	5.38	74	398
8)	Minnesota	5.19	88	457
9)	Chicago	5.10	73	372
10)	Washington	5.06	86	435
11)	Tampa Bay	4.77	53	253
12)	Philadelphia	4.46	59	263
13)	Carolina	4.45	86	383
14)	New Orleans	4.19	83	348
15)	Atlanta	4.13	85	351
16)	L.A. Rams	4.10	69	283
	TOTAL	5.24	1267	6641

# NFC / FIRST-DOWN PLAYS BY OPPONENTS Rank Team Yds/Play Plays Yards

Ran.	k Team	Yds/Play	Plays	Yards
1)	San Francisco	4.13	79	326
2)	Philadelphia	4.44	59	262
3)	Detroit	4.53	85	385
4)	Green Bay	4.66	91	424
5)	Seattle	5.04	94	474
6)	Chicago	5.16	87	449
7)	Washington	5.17	77	398
8)	New Orleans	5.50	80	440
9)	Atlanta	5.54	81	449
10)	Carolina	5.55	91	505
11)	N.Y. Giants	5.59	86	481
12)	Arizona	5.73	94	539
13)	Tampa Bay	5.86	49	287
14)	Dallas	5.90	72	425
15)	Minnesota	5.92	89	527
16)	L.A. Rams	7.49	47	352
	TOTAL	5.33	1261	6723

# NFL / FIRST-DOWN PLAYS BY TEAMS

Rank	Team	Yds/Play	Plays	Yards
1)	Miami	7.60	101	768
2)	L.A. Chargers	7.11	94	668
3)	Detroit	6.77	86	582
4)	Tennessee	6.68	72	481
5)	San Francisco	6.63	90	597
6)	Seattle	6.33	89	563
7)	Denver	6.29	80	503
8)	N.Y. Jets	5.90	69	407
9)	Jacksonville	5.82	91	530
10)	Arizona	5.63	79	445
11)	N.Y. Giants	5.55	75	416
12)	Dallas	5.38	92	495
13)	Green Bay	5.38	74	398
14)	New England	5.32	91	484
15)	Baltimore	5.23	88	460
16)	Minnesota	5.19	88	457
17)	Chicago	5.10	73	372
18)	Washington	5.06	86	435
19)	Las Vegas	5.01	74	371
20)	Kansas City	4.92	90	443
21)	Tampa Bay	4.77	53	253
22)	Pittsburgh	4.63	73	338
23)	Cleveland	4.63	96	444
24)	Philadelphia	4.46	59	263
25)	Carolina	4.45	86	383
26)	Indianapolis	4.44	88	391
27)	Cincinnati	4.41	44	194
28)	Buffalo	4.31	87	375
29)	New Orleans	4.19	83	348
30)	Atlanta	4.13	85	351
31)	L.A. Rams	4.10	69	283
32)	Houston	4.05	83	336
	TOTAL	5.35	2588	13834

NFL / FIRST-DOWN PLAYS BY OPPONENTS

Rank	Team	Yds/Play	Plays	Yards
1)	Cleveland	3.47	59	205
2)	Jacksonville	3.73	79	295
3)	San Francisco	4.13	79	326
4)	Tennessee	4.41	82	362
5)	Philadelphia	4.44	59	262
6)	Detroit	4.53	85	385
7)	Baltimore	4.66	85	396
8)	Green Bay	4.66	91	424
9)	Las Vegas	4.67	84	392
10)	Indianapolis	4.75	95	451
11)	Pittsburgh	4.78	92	440
12)	New England	4.86	83	403
13)	N.Y. Jets	4.99	93	464
14)	Seattle	5.04	94	474
15)	Chicago	5.16	87	449
16)	Washington	5.17	77	398
17)	Houston	5.35	81	433
18)	New Orleans	5.50	80	440
19)	Atlanta	5.54	81	449
20)	Carolina	5.55	91	505
21)	N.Y. Giants	5.59	86	481
22)	Arizona	5.73	94	539
23)	Tampa Bay	5.86	49	287
24)	Dallas	5.90	72	425
25)	Minnesota	5.92	89	527
26)	Miami	5.97	93	555
27)	Kansas City	5.99	77	461
28)	Cincinnati	6.42	66	424
29)	Denver	6.47	93	602
30)	Buffalo	6.52	67	437
31)	L.A. Rams	7.49	47	352
32)	L.A. Chargers	8.07	98	791
	TOTAL	5.35	2588	13834

### AFC / KICKOFFS (Receiving Team)

Rank	Team	TotKO A	djKO	TB TB%	EZ EZ%	OB	<b>I20</b>	Avg.Start
1)	Houston	15	15	11 73.3	12 80.0	0	2	29.2
2)	Denver	21	21	17 81.0	20 95.2	0	2	27.8
3)	Buffalo	11	11	10 90.9	10 90.9	0	0	27.0
4)	New England	16	16	12 75.0	12 75.0	0	1	25.6
5)	Las Vegas	17	16	15 93.8	15 88.2	0	0	25.4
6)	N.Y. Jets	17	17	13 76.5	14 82.4	0	0	25.4
7)	Miami	16	16	16100.0	16100.0	0	0	25.3
8)	Pittsburgh	16	16	12 75.0	13 81.3	0	1	25.3
9)	Cincinnati	11	11	9 81.8	10 90.9	0	1	25.2
10)	L.A. Chargers	17	17	16 94.1	16 94.1	0	0	25.0
11)	Indianapolis	16	16	13 81.3	13 81.3	0	0	24.9
12)	Cleveland	10	10	9 90.0	10100.0	0	0	24.7
13)	Tennessee	16	16	14 87.5	15 93.8	0	0	24.7
14)	Kansas City	10	10	9 90.0	9 90.0	0	1	24.4
15)	Jacksonville	15	15	11 73.3	14 93.3	0	2	24.0
16)	Baltimore	15	15	12 80.0	13 86.7	0	1	23.8
	Totals	239	238	199 83.6	212 89.1	0	11	25.5

### AFC / KICKOFFS (Kicking Team)

Rank	Team	TotKO	AdjKO	TB TB	% <b>E</b> Z	EZ%	OB	<b>I20</b>	Avg.Start
1)	Houston	15	15	9 60.	0 12	80.0	0	2	23.5
2)	Cleveland	17	17	12 70.	6 14	82.4	0	2	23.9
3)	N.Y. Jets	13	13	10 76.	9 10	76.9	0	1	24.2
4)	Tennessee	13	12	6 50.	0 8	61.5	0	1	24.3
5)	Indianapolis	17	17	12 70.	6 13	76.5	0	2	24.4
6)	Buffalo	20	20	15 75.	0 18	90.0	0	1	24.9
7)	Baltimore	15	15	15100.	0 15	100.0	0	0	25.0
7t)	Cincinnati	7	7	7100.	0 7	100.0	0	0	25.0
7t)	Denver	15	13	13100.	0 13	86.7	0	0	25.0
7t)	Kansas City	16	16	16100.	0 16	100.0	0	0	25.0
7t)	L.A. Chargers	17	17	17100.	0 17	100.0	0	0	25.0
7t)	Pittsburgh	14	14	14100.	0 14	100.0	0	0	25.0
13)	Las Vegas	11	11	8 72.	7 10	90.9	0	1	26.1
14)	New England	12	12	9 75.	0 9	75.0	0	0	26.3
15)	Miami	23	23	21 91.	3 22	95.7	0	1	28.0
16)	Jacksonville	13	13	9 69.	2 10	76.9	0	2	29.3
	Totals	238	235	193 82.	1 208	88.5	0	13	25.3

Note: Average team drive start DOES NOT include onside kicks or kickoffs at the end of a half unless either kickoff is returned for a touchdown. All other kickoffs (returned kickoffs, fair catches, touchback and kickoffs out of bounds) are included. Kickoffs resulting in the kicking team retaining possession are not included.

### NFC / KICKOFFS (Receiving Team)

Rank	Team	TotKO A	AdjKO	TB TB%	EZ EZ%	OB :	[20	Avg.Start
1)	Seattle	19	18	11 61.1	11 57.9	0	0	27.3
2)	L.A. Rams	10	10	6 60.0	6 60.0	1	0	27.0
3)	Carolina	19	19	18 94.7	19100.0	0	0	25.3
4)	Philadelphia	9	8	7 87.5	7 77.8	0	0	25.3
5)	Detroit	14	14	13 92.9	13 92.9	0	0	25.0
5t)	San Francisco	11	11	11100.0	11100.0	0	0	25.0
7)	Dallas	10	10	9 90.0	9 90.0	0	0	24.9
8)	N.Y. Giants	21	21	20 95.2	20 95.2	0	1	24.7
9)	Arizona	15	15	13 86.7	14 93.3	0	0	24.6
9t)	Green Bay	16	15	10 66.7	15 93.8	0	2	24.6
11)	Minnesota	16	16	15 93.8	15 93.8	0	1	24.5
12)	Washington	19	18	15 83.3	18 94.7	0	2	24.3
13)	Chicago	18	18	14 77.8	15 83.3	0	2	24.3
14)	Tampa Bay	8	8	7 87.5	8100.0	0	1	24.1
15)	Atlanta	13	13	10 76.9	11 84.6	0	2	23.5
16)	New Orleans	15	13	5 38.5	8 53.3	0	3	23.2
	Totals	233	227	184 81.1	200 88.1	1	14	24.9

### NFC / KICKOFFS (Kicking Team)

Rank	Team	TotKO 2	AdjKO	TB	TB%	ΕZ	EZ%	ОВ	120	Avg.Start
1)	Green Bay	15	15	8	53.3	10	66.7	0	5	22.7
2)	Atlanta	15	15	12	80.0	14	93.3	0	1	24.2
2t)	Tampa Bay	10	10	9	90.0	9	90.0	0	1	24.2
4)	Minnesota	14	13	12	92.3	13	92.9	0	1	24.5
5)	New Orleans	14	14	13	92.9	141	100.0	0	1	24.5
6)	N.Y. Giants	11	11	10	90.9	10	90.9	0	0	24.5
7)	Arizona	17	17	16	94.1	171	100.0	0	1	24.6
8)	Detroit	15	15	10	66.7	10	66.7	0	1	24.8
9)	Dallas	21	21	20	95.2	213	100.0	0	0	25.0
10)	Washington	12	12	123	100.0	123	100.0	0	0	25.0
11)	Carolina	14	12	8	66.7	10	71.4	0	0	25.3
12)	Seattle	19	19	16	84.2	17	89.5	0	0	25.5
13)	Chicago	12	11	9	81.8	11	91.7	0	0	26.2
14)	Philadelphia	13	13	11	84.6	11	84.6	0	0	26.4
15)	San Francisco	20	20	14	70.0	15	75.0	1	1	26.5
16)	L.A. Rams	12	12	10	83.3	10	83.3	0	0	27.1
	Totals	234	230	190	82.6	204	88.7	1	12	25.1

Note: Average team drive start DOES NOT include onside kicks or kickoffs at the end of a half unless either kickoff is returned for a touchdown. All other kickoffs (returned kickoffs, fair catches, touchback and kickoffs out of bounds) are included. Kickoffs resulting in the kicking team retaining possession are not included.

NFL / KICKOFFS (Receiving Team)

Rank	Team	TotKO	AdjKO	тв	TB%	EZ	EZ%	ОВ	120	Avg.Start
1)	Houston	15	15	11	73.3	12	80.0	0	2	29.2
2)	Denver	21	21	17	81.0	20	95.2	0	2	27.8
3)	Seattle	19	18	11	61.1	11	57.9	0	0	27.3
4)	Buffalo	11	11	10	90.9	10	90.9	0	0	27.0
4t)	L.A. Rams	10	10	6	60.0	6	60.0	1	0	27.0
6)	New England	16	16	12	75.0	12	75.0	0	1	25.6
7)	Las Vegas	17	16	15	93.8	15	88.2	0	0	25.4
8)	N.Y. Jets	17	17	13	76.5	14	82.4	0	0	25.4
9)	Carolina	19	19	18	94.7	191	.00.0	0	0	25.3
10)	Miami	16	16	163	100.0	161	.00.0	0	0	25.3
11)	Philadelphia	9	8	7	87.5	7	77.8	0	0	25.3
11t)	Pittsburgh	16	16	12	75.0	13	81.3	0	1	25.3
13)	Cincinnati	11	11	9	81.8	10	90.9	0	1	25.2
14)	Detroit	14	14	13	92.9	13	92.9	0	0	25.0
14t)	L.A. Chargers	17	17	16	94.1	16	94.1	0	0	25.0
14t)	San Francisco	11	11	11:	100.0	111	.00.0	0	0	25.0
17)	Indianapolis	16	16	13	81.3	13	81.3	0	0	24.9
18)	Dallas	10	10	9	90.0	9	90.0	0	0	24.9
19)	N.Y. Giants	21	21	20	95.2	20	95.2	0	1	24.7
20)	Cleveland	10	10	9	90.0	101	.00.0	0	0	24.7
21)	Tennessee	16	16		87.5		93.8	0	0	24.7
22)	Arizona	15	15	13	86.7	14	93.3	0	0	24.6
22t)	Green Bay	16	15	10	66.7	15	93.8	0	2	24.6
24)	Minnesota	16	16	15	93.8	15	93.8	0	1	24.5
25)	Kansas City	10	10	9	90.0	9	90.0	0	1	24.4
26)	Washington	19	18	15	83.3	18	94.7	0	2	24.3
27)	Chicago	18	18	14	77.8		83.3	0	2	24.3
28)	Tampa Bay	8	8	7	87.5		.00.0	0	1	24.1
29)	Jacksonville	15	15	11	73.3		93.3	0	2	24.0
30)	Baltimore	15	15	12	80.0		86.7	0	1	23.8
31)	Atlanta	13	13	10	76.9		84.6	0	2	23.5
32)	New Orleans	15	13	5	38.5	8	53.3	0	3	23.2
	Totals	472	465	383	82.4	412	88.6	1	25	25.2

Note: Average opponent drive start DOES NOT include onside kicks or kickoffs at the end of a half unless either kickoff is returned for a touchdown. All other kickoffs (returned kickoffs, fair catches, touchback and kickoffs out of bounds) are included. Kickoffs resulting in the kicking team retaining possession are not included.

NFL / KICKOFFS (Kicking Team)

Rank	Team	TotKO	AdjKO	TB TE	3%	EZ	EZ%	ОВ	120	Avg.Start
1)	Green Bay	15	15	8 53.		10	66.7	0	5	22.7
2)	Houston	15	15	9 60.	. 0	12	80.0	0	2	23.5
3)	Cleveland	17	17	12 70.	. 6	14	82.4	0	2	23.9
4)	Atlanta	15	15	12 80.	. 0	14	93.3	0	1	24.2
4t)	Tampa Bay	10	10	9 90.	. 0	9	90.0	0	1	24.2
6)	N.Y. Jets	13	13	10 76.	. 9	10	76.9	0	1	24.2
7)	Tennessee	13	12	6 50.		8	61.5	0	1	24.3
8)	Indianapolis	17	17	12 70.		13	76.5	0	2	24.4
9)	Minnesota	14	13	12 92.			92.9	0	1	24.5
10)	New Orleans	14	14	13 92.			L00.0	0	1	24.5
11)	N.Y. Giants	11	11	10 90.	. 9	10	90.9	0	0	24.5
12)	Arizona	17	17	16 94.		171	L00.0	0	1	24.6
13)	Detroit	15	15	10 66.	. 7	10	66.7	0	1	24.8
14)	Buffalo	20	20	15 75.	. 0	18	90.0	0	1	24.9
15)	Dallas	21	21	20 95.	. 2	211	L00.0	0	0	25.0
16)	Baltimore	15	15	15100.	. 0	151	L00.0	0	0	25.0
16t)	Cincinnati	7	7	7100.	. 0	71	L00.0	0	0	25.0
16t)	Denver	15	13	13100.	. 0		86.7	0	0	25.0
	Kansas City	16	16	16100.		161	L00.0	0	0	25.0
16t)	L.A. Chargers	17	17	17100.	. 0	171	L00.0	0	0	25.0
16t)	Pittsburgh	14	14	14100.	. 0	141	L00.0	0	0	25.0
16t)	Washington	12	12	12100.	. 0	121	L00.0	0	0	25.0
23)	Carolina	14	12	8 66.	. 7	10	71.4	0	0	25.3
24)	Seattle	19	19	16 84.		17	89.5	0	0	25.5
25)	Las Vegas	11	11	8 72.		10	90.9	0	1	26.1
26)	Chicago	12	11	9 81.	. 8	11	91.7	0	0	26.2
27)	New England	12	12	9 75.	. 0	9	75.0	0	0	26.3
28)	Philadelphia	13	13	11 84.	. 6	11	84.6	0	0	26.4
29)	San Francisco	20	20	14 70.	. 0	15	75.0	1	1	26.5
30)	L.A. Rams	12	12	10 83.	. 3	10	83.3	0	0	27.1
31)	Miami	23	23	21 91.	. 3	22	95.7	0	1	28.0
32)	Jacksonville	13	13	9 69.	. 2	10	76.9	0	2	29.3
	Totals	472	465	383 82	. 4	412	88.6	1	25	25.2

Note: Average team drive start DOES NOT include onside kicks or kickoffs at the end of a half unless either kickoff is returned for a touchdown. All other kickoffs (returned kickoffs, fair catches, touchback and kickoffs out of bounds) are included. Kickoffs resulting in the kicking team retaining possession are not included.

#### AFC / SINGLE-GAME HIGHS / PLAYERS

```
Most Points-- 24, Achane, Miami vs. Denv., 9/24, (4 td, 0 fg, 0 xp, 0 2pt)
Most Points-- 24, Mostert, Miami vs. Denv., 9/24, (4 td, 0 fg, 0 xp, 0 2pt)
Passing Yards -- 466, Tagovailoa, Miami at LA-C, 9/10, (28-45, 466, 3 td, 1 int)
Longest Pass-- 72, Pickett, Pitt. at L.V., 9/24, (to Austin, Calvin, td)
Passing Touchdowns-- 4, Tagovailoa, Miami vs. Denv., 9/24, (23-26, 309, 4 td, 0 int)
Rushing Yards-- 203, Achane, Miami vs. Denv., 9/24, (18-203, 2 td)
Rushing Attempts-- 30, Moss, Ind. at Balt., 9/24 (OT), (30-122, 0 td) Rushing Attempts-- 19, (4 times in Non-Overtime Games)
Longest Rush-- 83, Bre. Hall, NY-J vs. Buff., 9/11 (OT)
Longest Rush-- 69, J. Ford, Clev. at Pitt., 9/18
Receptions-- 18, K. Allen, LA-C at Minn., 9/24, (18-215, 0 td)
Receiving Yards-- 215, T. Hill, Miami at LA-C, 9/10, (11-215, 2 td)
Receiving Yards-- 215, K. Allen, LA-C at Minn., 9/24, (18-215, 0 td)
Kickoff Return Yards-- 121, Mims, Denv. at Miami, 9/24, (2-121, 1 td)
Kickoff Returns-- 3, McFarland, Pitt. vs. S.F., 9/10, (3-91, 0 td)
Kickoff Returns-- 3, Agnew, Jax vs. Hou., 9/24, (3-72, 0 td)
Longest Kickoff Return-- 99, Mims, Denv. at Miami, 9/24, td
Punt Return Yards-- 81, C. Jones, Cin. vs. Balt., 9/17, (1-81, 0 fc, 1 td)
Punt Returns-- 5, Carter, L.V. vs. Pitt., 9/24, (5-44, 0 fc, 0 td)
Longest Punt Return-- 81, C. Jones, Cin. vs. Balt., 9/17, td Interceptions-- 3, Whitehead, NY-J vs. Buff., 9/11 (OT), (3-0, 0 td)
Interceptions-- 2, Wallace, Pitt. at L.V., 9/24, (2-0, 0 td)
Longest Interception Return-- 36, Stone, Balt. at Cin., 9/17 Sacks-- 3.5, Garrett, Clev. vs. Tenn., 9/24
Scrimmage Yards-- 233, Achane, Miami vs. Denv., 9/24, (Rush 18-203, Rec 4-30)
Longest Punt -- 74, Stonehouse, Tenn. at Clev., 9/24
Punts-- 10, Robbins, Cin. at Clev., 9/10, (10-409,
Field Goals Made-- 5, Gay, Ind. at Balt., 9/24 (OT), (5-5, 54 lg)
Field Goals Made -- 5, Folk, Tenn. at N.O., 9/10, (5-5, 50 lg)
Longest Field Goal-- 57, Boswell, Pitt. at L.V., 9/24
NFC / SINGLE-GAME HIGHS / PLAYERS
Most Points-- 17, Myers, Sea. vs. Car., 9/24, (0 td, 5 fg, 2 xp, 0 2pt)
```

```
Passing Yards-- 367, Cousins, Minn. vs. LA-C, 9/24, (32-50, 367, 3 td, 1 int)
Longest Pass-- 70, Mayfield, T.B. vs. Chi., 9/17, (to Evans, Mike)
Passing Touchdowns-- 4, Cousins, Minn. at Phil., 9/14, (31-44, 364, 4 td, 0 int)
Rushing Yards-- 175, Swift, Phil. vs. Minn., 9/14, (28-175, 1 td)
Rushing Attempts-- 28, Swift, Phil. vs. Minn., 9/14, (28-175, 1 td)
Longest Rush-- 65, McCaffrey, S.F. at Pitt., 9/10, td
Receptions -- 15, Nacua, LA-R vs. S.F., 9/17, (15-147, 0 td)
Receiving Yards-- 171, Evans, T.B. vs. Chi., 9/17, (6-171, 1 td)

Kickoff Return Yards-- 110, Shaheed, N.O. vs. Tenn., 9/10, (5-110, 0 td)
Kickoff Returns-- 5, Shaheed, N.O. vs. Tenn., 9/10, (5-110, 0 td)
Longest Kickoff Return-- 37, Shenault, Car. at Sea., 9/24
Punt Return Yards-- 76, Shaheed, N.O. at G.B., 9/24, (1-76, 3 fc, 1 td)
Punt Returns-- 4, (3 times in Non-Overtime Games)
Longest Punt Return-- 76, Shaheed, N.O. at G.B., 9/24, td
Interceptions-- 2, Bates, Atl. vs. Car., 9/10, (2-3, 0 td)
Longest Interception Return-- 70, Slay, Phil. at N.E., 9/10, td
Sacks-- 3.0, (3 times in Non-Overtime Games)
Scrimmage Yards-- 181, Swift, Phil. vs. Minn., 9/14, (Rush 28-175, Rec 3-6)
Longest Punt -- 73, Dickson, Sea. vs. LA-R, 9/10
Punts-- 7, Pinion, Atl. vs. Car., 9/10, (7-337, 48.1)
Punts-- 7, Hedley, N.O. at G.B., 9/24, (7-293, 41.9)
Field Goals Made-- 5, Aubrey, Dal. vs. NY-J, 9/17, (5-5, 55 lg)
Field Goals Made-- 5, Myers, Sea. vs. Car., 9/24, (5-5, 43 lg)
Longest Field Goal -- 62, Prater, Ariz. vs. Dal., 9/24
```

#### NFL / SINGLE-GAME HIGHS / PLAYERS

```
Most Points-- 24, Achane, Miami vs. Denv., 9/24, (4 td, 0 fg, 0 xp, 0 2pt)
Most Points-- 24, Mostert, Miami vs. Denv., 9/24, (4 td, 0 fg, 0 xp, 0 2pt)
Passing Yards -- 466, Tagovailoa, Miami at LA-C, 9/10, (28-45, 466, 3 td, 1 int)
Longest Pass-- 72, Pickett, Pitt. at L.V., 9/24, (to Austin, Calvin, td)
Passing Touchdowns-- 4, Cousins, Minn. at Phil., 9/14, (31-44, 364, 4 td, 0 int)
Passing Touchdowns-- 4, Tagovailoa, Miami vs. Denv., 9/24, (23-26, 309, 4 td, 0 int)
Rushing Yards-- 203, Achane, Miami vs. Denv., 9/24, (18-203, 2 td)
Rushing Attempts-- 30, Moss, Ind. at Balt., 9/24 (OT), (30-122, 0 td)
Rushing Attempts-- 28, Swift, Phil. vs. Minn., 9/14, (28-175, 1 td)
Longest Rush-- 83, Bre. Hall, NY-J vs. Buff., 9/11 (OT)
Longest Rush-- 69, J. Ford, Clev. at Pitt., 9/18
Receptions-- 18, K. Allen, LA-C at Minn., 9/24, (18-215, 0 td)
Receiving Yards-- 215, T. Hill, Miami at LA-C, 9/10, (11-215, 2 td)
Receiving Yards-- 215, K. Allen, LA-C at Minn., 9/24, (18-215, 0 td)
Kickoff Return Yards-- 121, Mims, Denv. at Miami, 9/24, (2-121, 1 td)
Kickoff Returns-- 5, Shaheed, N.O. vs. Tenn., 9/10, (5-110, 0 td)
Longest Kickoff Return-- 99, Mims, Denv. at Miami, 9/24, td
Punt Return Yards-- 81, C. Jones, Cin. vs. Balt., 9/17, (1-81, 0 fc, 1 td)
Punt Returns-- 5, Carter, L.V. vs. Pitt., 9/24, (5-44, 0 fc, 0 td)
Longest Punt Return-- 81, C. Jones, Cin. vs. Balt., 9/17, td Interceptions-- 3, Whitehead, NY-J vs. Buff., 9/11 (OT), (3-0, 0 td)
Interceptions-- 2, Bates, Atl. vs. Car., 9/10, (2-3, 0 td)
Interceptions-- 2, Wallace, Pitt. at L.V., 9/24, (2-0, 0 td)
Longest Interception Return -- 70, Slay, Phil. at N.E., 9/10, td
Sacks-- 3.5, Garrett, Clev. vs. Tenn., 9/24
Scrimmage Yards-- 233, Achane, Miami vs. Denv., 9/24, (Rush 18-203, Rec 4-30)
Longest Punt -- 74, Stonehouse, Tenn. at Clev., 9/24
Punts -- 10, Robbins, Cin. at Clev., 9/10, (10-409, 40.9)
Field Goals Made-- 5, Gay, Ind. at Balt., 9/24 (OT), (5-5, 54 lg)
Field Goals Made-- 5, (3 times in Non-Overtime Games)
Longest Field Goal-- 62, Prater, Ariz. vs. Dal., 9/24
```

### 300-Yard Passing Games

466, Tagovailoa, MIA at LAC 09/10 (28-45, 3 TD) 405, Herbert, LAC at MIN 09/24 (40-47, 3 TD) 384, Stroud, HOU vs. IND 09/17 (30-47, 2 TD) 367, Cousins, MIN vs. LAC 09/24 (32-50, 3 TD) 364, Cousins, MIN at PHI 09/14 (31-44, 4 TD) 361, A. Dalton, CAR at SEA 09/24 (34-58, 2 TD) 344, Cousins, MIN vs. TB 09/10 (33-44, 2 TD) 334, Stafford, LAR at SEA 09/10 (24-38, 0 TD) 328, G. Smith, SEA at DET 09/17 (ot) (32-41, 2 TD) 324, Garoppolo, LV vs. PIT 09/24 (28-44, 2 TD) 323, Goff, DET vs. SEA 09/17 (ot) (28-35, 3 TD) 321, D. Jones, NYG at ARI 09/17 (26-37, 2 TD)317, Mayfield, TB vs. CHI 09/17 (26-34, 1 TD) 316, Mac Jones, NE vs. PHI 09/10 (35-54, 3 TD) 310, Purdy, SF vs. NYG 09/21 (25-37, 2 TD) 309, Tagovailoa, MIA vs. DEN 09/24 (23-26, 4 TD) 308, R. Wilson, DEN vs. WAS 09/17 (18-32, 3 TD) 307, Stafford, LAR vs. SF 09/17 (34-55, 1 TD) 306, R. Wilson, DEN at MIA 09/24 (23-38, 1 TD) 305, Herbert, LAC at TEN 09/17 (ot) (27-41, 2 TD) 305, Mahomes, KC at JAX 09/17 (29-41, 2 TD) 305, Carr, NO vs. TEN 09/10 (23-33, 1 TD)

### 100-Yard Receiving Games

```
215, T. Hill, MIA at LAC 09/10 (11 rec., 2 TD)
215, K. Allen, LAC at MIN 09/24 (18 rec., 0 TD)
172, Adams, LV vs. PIT 09/24 (13 rec., 2 TD)
171, Evans, TB vs. CHI 09/17 (6 rec., 1 TD)
159, Jefferson, MIN at PHI 09/14 (11 rec., 0 TD)
157, T. Hill, MIA vs. DEN 09/24 (9 rec., 1 TD)
150, Jefferson, MIN vs. TB 09/10 (9 rec., 0 TD) 149, Jefferson, MIN vs. LAC 09/24 (7 rec., 1 TD)
147, Nacua, LAR vs. SF 09/17 (15 rec., 0 TD)
146, N. Collins, HOU vs. IND 09/17 (7 rec., 1 TD)
145, Thielen, CAR at SEA 09/24 (11 rec., 1 TD)
145, Dell, HOU at JAX 09/24 (5 rec., 1 TD)
143, Lamb, DAL vs. NYJ 09/17 (11 rec., 0 TD)
131, D. Smith, PHI vs. MIN 09/14 (4 rec., 1 TD)
129, Samuel, SF vs. NYG 09/21 (6 rec., 1 TD)
129, Aiyuk, SF at PIT 09/10 (8 rec., 2 TD)
127, Pickens, PIT vs. CLE 09/18 (4 rec., 1 TD)
121, M. Williams, LAC at MIN 09/24 (7 rec., 1 TD)
119, Nacua, LAR at SEA 09/10 (10 rec., 0 TD)
119, Atwell, LAR at SEA 09/10 (6 rec., 0 TD)
116, Cooper, CLE vs. TEN 09/24 (7 rec., 1 TD)
113, Mims, DEN vs. WAS 09/17 (2 rec., 1 TD)
112, Metcalf, SEA vs. CAR 09/24 (6 rec., 0 TD)
112, Olave, NO vs. TEN 09/10 (8 rec., 0 TD)
111, K. Allen, LAC at TEN 09/17 (ot) (8 rec., 2 TD)
111, Diggs, BUF at WAS 09/24 (8 rec., 0 TD)
110, Kirk, JAX vs. KC 09/17 (11 rec., 0 TD)
104, Moore, CHI at TB 09/17 (6 rec., 0 TD)
104, Olave, NO at GB 09/24 (8 rec., 0 TD)
102, St. Brown, DET vs. SEA 09/17 (ot) (6 rec., 0 TD)
102, St. Brown, DET vs. ATL 09/24 (9 rec., 0 TD)
102, Diggs, BUF at NYJ 09/11 (ot) (10 rec., 1 TD)
101, Ridley, JAX at IND 09/10 (8 rec., 1 TD)
```

# 100-Yard Rushing Games

```
203, Achane, MIA vs. DEN 09/24 (18 att., 2 TD)
175, Swift, PHI vs. MIN 09/14 (28 att., 1 TD)
152, McCaffrey, SF at PIT 09/10 (22 att., 1 TD)
127, Bre. Hall, NYJ vs. BUF 09/11 (ot) (10 att., 0 TD)
124, Robinson, ATL vs. GB 09/17 (19 att., 0 TD)
123, Cook, BUF vs. LV 09/17 (17 att., 0 TD)
122, Moss, IND at BAL 09/24 (ot) (30 att., 0 TD)
122, Pollard, DAL at ARI 09/24 (23 att., 0 TD)
121, Mostert, MIA at NE 09/17 (18 att., 2 TD)
117, Ekeler, LAC vs. MIA 09/10 (16 att., 1 TD)
116, McCaffrey, SF at LAR 09/17 (20 att., 1 TD)
106, Conner, ARI vs. NYG 09/17 (23 att., 1 TD)
106, J. Ford, CLE at PIT 09/18 (16 att., 0 TD)
106, Chubb, CLE vs. CIN 09/10 (18 att., 0 TD)
```

101, Jackson, BAL vs. IND 09/24 (ot) (14 att., 2 TD)

WEEK 3 / THROUGH SUNDAY,	SEPT	EMBER	24,	2023							
AFC / LEADING PASSERS											
AFC / LEADING PASSERS			Рс	t	Av	a	Pct			Pct	Rating
Player, Team	Att	Comp				n TD		Long	Int		Points
Tagovailoa, Mia.	101	72		3 1024				54t	2		121.9
Herbert, LA-C	121	90	74.	4 939	7.7	6 6	5.0	42	0	0.0	112.9
Mahomes, K.C.	113	74	65.	5 803	7.1	1 7	6.2	2 54	2	1.8	99.5
R. Wilson, Den.	104	68	65.	4 791	7.6	1 6	5.8	60t	2	1.9	99.5
*Stroud, Hou.	121	78	64.	5 906	7.4	9 4	3.3	8 68t	0	0.0	98.0
Jackson, Bal.	86	63	73.	3 608	7.0	7 2	2.3		1	1.2	95.5
Minshew, Ind.	69	46	66.		5.7		2.9		0	0.0	91.3
J. Allen, Buf.	110	80			6.6		4.5		4	3.6	90.3
Watson, Cle.	102	65			6.6		3.9		2	2.0	87.8
Mac Jones, N.E.	125		64.		5.9		4.0		2	1.6	87.7
Lawrence, Jac.	113		64.		6.5			7 45	2	1.8	84.5
Garoppolo, L.V.	94		68.		7.5		5.3		6	6.4	81.4
Pickett, Pit.	104		59.		6.6		3.8		3	2.9	80.2
*Richardson, Ind.	47		63. <b>56.</b>		5.9			39t	1	2.1	78.2
Burrow, Cin. Tannehill, Ten.	72 83		59.		4.2 6.6		1.2	3 32	<u>1</u> 3	3.6	70.6 67.7
Z. Wilson, NY-J	84	44			5.5			1 68t	4	4.8	57.0
Z. WIISOII, NI O	01	77	JZ.	1 107	3.3	0 2	۷	. 000	1	1.0	37.0
AFC / LEADING PASSERS, R	ANKS										
AFC / DEADING PADDERD / R	MINE		Рс	t	Av	a	Pct			Pct	Rating
Player, Team	Att	Comp	Com			n TD		Long	Int.		Points
Tagovailoa, Mia.	10	7	4	-	1		1		7t	11	1
Herbert, LA-C	2t	1	1		2		5		1t	1t	2
Mahomes, K.C.	4t	5	7		6		2		7t	7t	3
R. Wilson, Den.	7t	8	8	5	3		3		7t	9	4
*Stroud, Hou.	2t	4	11	_	5		10		1t	1t	5
Jackson, Bal.	12	11	2		_	12t	15		4t	4	6
Minshew, Ind.	16	14	6			12t	11		1t	1t	7
J. Allen, Buf.	6	3	3		10		6		15t	15	8
Watson, Cle.	9	9	13	_	8		8		7t	10	9
	1	2	13 9								
Mac Jones, N.E.			-	-	13		7		7t	6	10
Lawrence, Jac.	4t	6	10			11	13		7t	7t	11
Garoppolo, L.V.	11	10	5	9	4		4		17	17	12
Pickett, Pit.	7t	12	14		9		9		13t	13	13
*Richardson, Ind.	17	17	12			16t	16		4t	12	14
Burrow, Cin.	15	16	16	16	17	12t	12		4t	5	15
			-						4 0 .		
Tannehill, Ten.	14	13	15			16t	17		13t	14	16
	<b>14</b> 13	<b>13</b>	<b>15</b> 17			<b>16t</b> 12t	<b>17</b> 14		<b>13t</b> 15t	<b>14</b> 16	16 17
Tannehill, Ten. Z. Wilson, NY-J	13	15	17								
Tannehill, Ten. Z. Wilson, NY-J  AFC / FOURTH-QUARTER PAS	13 <b>SING</b> 1	15 <b>LEADE</b>	17 <b>RS</b>	14	16	12t	14	TD%	15t	16	17
Tannehill, Ten. Z. Wilson, NY-J  AFC / FOURTH-QUARTER PAS Rank Player, Team	13 <b>SING</b> 1	15 <b>LEADE</b> tt Con	17 <b>RS</b> mp C	14 omp% Y	16 ards	12t YPA	14 TD		15t Int	16	17 Rating
Tannehill, Ten. Z. Wilson, NY-J  AFC / FOURTH-QUARTER PAS Rank Player, Team 1) Watson, Cle.	13 <b>SING</b> 1	15 <b>LEADE</b> tt Con 19	17 <b>RS</b> mp C 14	14 omp% Y 73.7	16 ards 182	12t YPA 9.58	14 TD 2	10.5	15t Int 0	16 Int% 0.0	17 Rating 138.5
Tannehill, Ten.  Z. Wilson, NY-J  AFC / FOURTH-QUARTER PAS Rank Player, Team  1) Watson, Cle. 2) Herbert, LA-C	13 <b>SING</b> 1	15 LEADE tt Con 19	17 <b>RS</b> mp C 14 23	14 omp% Y 73.7 74.2	16 ards 182 267	12t YPA 9.58 8.61	14 TD 2 2	10.5 6.5	15t Int 0 0	16 Int% 0.0 0.0	17 Rating 138.5 121.3
Tannehill, Ten. Z. Wilson, NY-J  AFC / FOURTH-QUARTER PAS Rank Player, Team 1) Watson, Cle. 2) Herbert, LA-C 3) Jackson, Bal.	13 SING 1	15 LEADE tt Con 19 31	17 <b>RS</b> mp C 14 23 15	14 omp% Y 73.7 74.2 78.9	16 ards 182 267 142	12t YPA 9.58 8.61 7.47	14 TD 2 2	10.5 6.5 5.3	15t Int 0 0	16 Int% 0.0 0.0 0.0	17 Rating 138.5 121.3 115.4
Tannehill, Ten.  Z. Wilson, NY-J  AFC / FOURTH-QUARTER PAS Rank Player, Team  1) Watson, Cle. 2) Herbert, LA-C 3) Jackson, Bal. 4) Tagovailoa, Mia.	13 SING 1	15 LEADE tt Coi 19 31 19	17 RS mp C 14 23 15 11	14 omp% Y. 73.7 74.2 78.9 64.7	16 ards 182 267 142 142	YPA 9.58 8.61 7.47 8.35	14 TD 2 2 1 2	10.5 6.5 5.3 11.8	15t Int 0 0 0	Int% 0.0 0.0 0.0 5.9	Rating 138.5 121.3 115.4 105.5
Tannehill, Ten.  Z. Wilson, NY-J  AFC / FOURTH-QUARTER PAS Rank Player, Team  1) Watson, Cle.  2) Herbert, LA-C  3) Jackson, Bal.  4) Tagovailoa, Mia.  5) Tannehill, Ten.	13 SING 1	15 LEADE tt Con 19 31 19 17	17  RS  mp C  14  23  15  11	14 omp% Y. 73.7 74.2 78.9 64.7 <b>61.9</b>	16 ards 182 267 142 142 <b>172</b>	YPA 9.58 8.61 7.47 8.35 <b>8.19</b>	14 TD 2 2 1 2	10.5 6.5 5.3 11.8 <b>4.8</b>	15t Int 0 0 1 0	Int% 0.0 0.0 0.0 5.9 0.0	Rating 138.5 121.3 115.4 105.5 <b>103.7</b>
Tannehill, Ten.  Z. Wilson, NY-J  AFC / FOURTH-QUARTER PAS  Rank Player, Team  1) Watson, Cle.  2) Herbert, LA-C  3) Jackson, Bal.  4) Tagovailoa, Mia.  5) Tannehill, Ten.  6) Garoppolo, L.V.	13 SING I	15 LEADE tt Coi 19 31 19 17 21	17  RS mp C 14 23 15 11 13	0mp% Y 73.7 74.2 78.9 64.7 <b>61.9</b>	16 ards 182 267 142 142 172	YPA 9.58 8.61 7.47 8.35 <b>8.19</b>	14 TD 2 2 1 2 1 2	10.5 6.5 5.3 11.8 <b>4.8</b> 7.1	Int 0 0 0 1 <b>0</b>	Int% 0.0 0.0 0.0 5.9 0.0 3.6	Rating 138.5 121.3 115.4 105.5 <b>103.7</b>
Tannehill, Ten.  Z. Wilson, NY-J  AFC / FOURTH-QUARTER PAS  Rank Player, Team  1) Watson, Cle.  2) Herbert, LA-C  3) Jackson, Bal.  4) Tagovailoa, Mia.  5) Tannehill, Ten.  6) Garoppolo, L.V.  7) *Stroud, Hou.	13 SING I	15  LEADE  tt Coi  19  31  19  17  21  28  40	17  RS  mp C  14  23  15  11  13  20  23	0mp% Y. 73.7 74.2 78.9 64.7 61.9 71.4 57.5	16 ards 182 267 142 142 217 342	YPA 9.58 8.61 7.47 8.35 <b>8.19</b> 7.75 8.55	14 TD 2 2 1 2 1 2 2 2	10.5 6.5 5.3 11.8 <b>4.8</b> 7.1 5.0	Int 0 0 1 0 1 0 0 0 0 0 0 0 0 0 0 0 0 0 0	Int% 0.0 0.0 0.0 5.9 0.0 3.6 0.0	Rating 138.5 121.3 115.4 105.5 <b>103.7</b> 102.8 102.3
Tannehill, Ten.  Z. Wilson, NY-J  AFC / FOURTH-QUARTER PAS Rank Player, Team  1) Watson, Cle.  2) Herbert, LA-C  3) Jackson, Bal.  4) Tagovailoa, Mia.  5) Tannehill, Ten.  6) Garoppolo, L.V.  7) *Stroud, Hou.  8) Mac Jones, N.E.	13 SING 1	15  LEADE  tt Cou  19  31  19  17  21  28  40  42	17  RS mp C 14 23 15 11 13 20 23 27	0mp% Y. 73.7 74.2 78.9 64.7 61.9 71.4 57.5 64.3	16 ards 182 267 142 142 217 342 262	YPA 9.58 8.61 7.47 8.35 <b>8.19</b> 7.75 8.55 6.24	14 TD 2 2 1 2 1 2 2 2 2	10.5 6.5 5.3 11.8 <b>4.8</b> 7.1 5.0 4.8	15t  Int 0 0 1 0 1 0 0	Int% 0.0 0.0 0.0 5.9 0.0 3.6 0.0 0.0	Rating 138.5 121.3 115.4 105.5 <b>103.7</b> 102.8 102.3 97.5
Tannehill, Ten.  Z. Wilson, NY-J  AFC / FOURTH-QUARTER PAS Rank Player, Team  1) Watson, Cle.  2) Herbert, LA-C  3) Jackson, Bal.  4) Tagovailoa, Mia.  5) Tannehill, Ten.  6) Garoppolo, L.V.  7) *Stroud, Hou.  8) Mac Jones, N.E.  9) Lawrence, Jac.	13 SING 1	15  LEADE  tt Cot  19  31  19  17  21  28  40  42  31	17  RS mp C 14 23 15 11 13 20 223 27 18	0mp% Y. 73.7 74.2 78.9 64.7 61.9 71.4 57.5 64.3 58.1	16 ards 182 267 142 142 217 342 262 193	YPA 9.58 8.61 7.47 8.35 <b>8.19</b> 7.75 8.55 6.24 6.23	TD 2 2 1 2 1 2 2 2 1 1	10.5 6.5 5.3 11.8 <b>4.8</b> 7.1 5.0 4.8 3.2	15t  Int 0 0 1 0 1 0 0 0 0 0 0 0 0 0 0	Int% 0.0 0.0 0.0 5.9 0.0 3.6 0.0 0.0 0.0	Rating 138.5 121.3 115.4 105.5 <b>103.7</b> 102.8 102.3 97.5 87.2
Tannehill, Ten.  Z. Wilson, NY-J  AFC / FOURTH-QUARTER PAS Rank Player, Team  1) Watson, Cle.  2) Herbert, LA-C  3) Jackson, Bal.  4) Tagovailoa, Mia.  5) Tannehill, Ten.  6) Garoppolo, L.V.  7) *Stroud, Hou.  8) Mac Jones, N.E.  9) Lawrence, Jac.  10) R. Wilson, Den.	13 SING 1	15  LEADE  tt Cot  19  31  19  17  21  28  40  42  31  33	17  RS mp C 14 23 15 11 13 20 23 27 18 18	0mp% Y. 73.7 74.2 78.9 64.7 61.9 71.4 57.5 64.3 58.1 54.5	16 ards 182 267 142 142 217 342 262 193 204	YPA 9.58 8.61 7.47 8.35 <b>8.19</b> 7.75 8.55 6.24 6.23 6.18	TD 2 2 1 2 2 2 1 1 1	10.5 6.5 5.3 11.8 <b>4.8</b> 7.1 5.0 4.8 3.2 3.0	15t  Int 0 0 1 0 1 0 0 0 0 0 0 0 0 0 0 0	Int% 0.0 0.0 0.0 5.9 0.0 0.0 0.0 0.0 0.0 0.0 0.0	Rating 138.5 121.3 115.4 105.5 <b>103.7</b> 102.8 102.3 97.5 87.2 83.4
Tannehill, Ten.  Z. Wilson, NY-J  AFC / FOURTH-QUARTER PAS Rank Player, Team  1) Watson, Cle.  2) Herbert, LA-C  3) Jackson, Bal.  4) Tagovailoa, Mia.  5) Tannehill, Ten.  6) Garoppolo, L.V.  7) *Stroud, Hou.  8) Mac Jones, N.E.  9) Lawrence, Jac.  10) R. Wilson, Den.  11) Burrow, Cin.	13 SING 1	15  LEADE  tt Con  19  31  19  17  21  28  40  42  31  33  21	17  RS mp C 14 23 15 11 13 20 23 27 18 18 10	0mp% Y. 73.7 74.2 78.9 64.7 61.9 71.4 57.5 64.3 58.1 54.5 47.6	16 ards 182 267 142 142 217 342 262 193 204 85	YPA 9.58 8.61 7.47 8.35 8.19 7.75 8.55 6.24 6.23 6.18 4.05	TD 2 2 1 2 2 2 1 1 1 1	10.5 6.5 5.3 11.8 <b>4.8</b> 7.1 5.0 4.8 3.2 3.0 <b>4.8</b>	15t  Int 0 0 1 0 1 0 0 0 0 0 0 0 0	Int% 0.0 0.0 0.0 5.9 0.0 3.6 0.0 0.0 0.0 0.0 0.0	Rating 138.5 121.3 115.4 105.5 <b>103.7</b> 102.8 102.3 97.5 87.2 83.4 <b>74.5</b>
Tannehill, Ten.  Z. Wilson, NY-J  AFC / FOURTH-QUARTER PAS Rank Player, Team  1) Watson, Cle.  2) Herbert, LA-C  3) Jackson, Bal.  4) Tagovailoa, Mia.  5) Tannehill, Ten.  6) Garoppolo, L.V.  7) *Stroud, Hou.  8) Mac Jones, N.E.  9) Lawrence, Jac.  10) R. Wilson, Den.  11) Burrow, Cin.  12) J. Allen, Buf.	13 SING 1	15  LEADE  tt Con  19  31  19  17  21  28  40  42  31  33  21	17  RS mp C 14 23 15 11 13 20 23 27 18 18 10	0mp% Y. 73.7 74.2 78.9 64.7 61.9 71.4 57.5 64.3 58.1 54.5 47.6 72.2	16 ards 182 267 142 142 217 342 262 193 204 85	YPA 9.58 8.61 7.47 8.35 8.19 7.75 8.55 6.24 6.23 6.18 4.05	TD 2 2 1 2 2 2 1 1 1 1 0	10.5 6.5 5.3 11.8 <b>4.8</b> 7.1 5.0 4.8 3.2 3.0 <b>4.8</b>	15t  Int 0 0 0 1 0 0 0 0 0 0 1 1 0 0 1 1 0 1	Int% 0.0 0.0 0.0 5.9 0.0 0.0 0.0 0.0 0.0 0.0 5.6	Rating 138.5 121.3 115.4 105.5 103.7 102.8 102.3 97.5 87.2 83.4 74.5
Tannehill, Ten.  Z. Wilson, NY-J  AFC / FOURTH-QUARTER PAS  Rank Player, Team  1) Watson, Cle.  2) Herbert, LA-C  3) Jackson, Bal.  4) Tagovailoa, Mia.  5) Tannehill, Ten.  6) Garoppolo, L.V.  7) *Stroud, Hou.  8) Mac Jones, N.E.  9) Lawrence, Jac.  10) R. Wilson, Den.  11) Burrow, Cin.  12) J. Allen, Buf.  13) Pickett, Pit.	13 SING	15  LEADE  tt Cor  19  31  19  17  21  28  40  42  31  33  21  18  20	17  RS mp C 14 23 15 11 13 20 23 27 18 18 10 13	0mp% Y. 73.7 74.2 78.9 64.7 61.9 71.4 57.5 64.3 58.1 54.5 47.6 72.2 70.0	16 ards 182 267 142 142 217 342 262 193 204 85 148 132	YPA 9.58 8.61 7.47 8.35 8.19 7.75 8.55 6.24 6.23 6.18 4.05	TD 2 2 1 2 2 1 1 1 1 0 0 0	10.5 6.5 5.3 11.8 4.8 7.1 5.0 4.8 3.2 3.0 4.8 0.0 0.0	15t  Int 0 0 0 1 0 0 0 0 0 1 1 1 1	Int% 0.0 0.0 0.0 5.9 0.0 0.0 0.0 0.0 0.0 0.0 5.6 5.6	Rating 138.5 121.3 115.4 105.5 103.7 102.8 102.3 97.5 87.2 83.4 74.5 73.4 67.1
Tannehill, Ten.  Z. Wilson, NY-J  AFC / FOURTH-QUARTER PAS  Rank Player, Team  1) Watson, Cle.  2) Herbert, LA-C  3) Jackson, Bal.  4) Tagovailoa, Mia.  5) Tannehill, Ten.  6) Garoppolo, L.V.  7) *Stroud, Hou.  8) Mac Jones, N.E.  9) Lawrence, Jac.  10) R. Wilson, Den.  11) Burrow, Cin.  12) J. Allen, Buf.  13) Pickett, Pit.  14) Mahomes, K.C.	13 SING	15 LEADE tt Con 19 31 19 17 21 28 40 42 331 333 21 18 20 15	17  RS mp C 14 23 15 11 13 20 23 27 18 18 10 13 14	0mp% Y. 73.7 74.2 78.9 64.7 61.9 71.4 57.5 64.3 58.1 54.5 47.6 72.2 70.0 40.0	ards 182 267 142 142 217 342 262 193 204 <b>85</b> 148 132 103	YPA 9.58 8.61 7.47 8.35 <b>8.19</b> 7.75 8.55 6.24 6.23 6.18 <b>4.05</b> 8.22 6.60 6.87	TD 2 2 1 2 2 1 1 1 1 0 0 0 0	10.5 6.5 5.3 11.8 4.8 7.1 5.0 4.8 3.2 3.0 4.8 0.0 0.0	Int 0 0 0 1 0 0 0 0 0 0 1 1 0 0 0 0 0 0 0	Int% 0.0 0.0 0.0 5.9 0.0 3.6 0.0 0.0 0.0 0.0 5.6 5.0 0.0	Rating 138.5 121.3 115.4 105.5 103.7 102.8 102.3 97.5 87.2 83.4 74.5 73.4 67.1 64.0
Tannehill, Ten.  Z. Wilson, NY-J  AFC / FOURTH-QUARTER PAS  Rank Player, Team  1) Watson, Cle.  2) Herbert, LA-C  3) Jackson, Bal.  4) Tagovailoa, Mia.  5) Tannehill, Ten.  6) Garoppolo, L.V.  7) *Stroud, Hou.  8) Mac Jones, N.E.  9) Lawrence, Jac.  10) R. Wilson, Den.  11) Burrow, Cin.  12) J. Allen, Buf.  13) Pickett, Pit.  14) Mahomes, K.C.  15) Minshew, Ind.	13 SING	15  LEADE  LEADE  19  31  19  17  21  28  40  42  33  21  18  20  15	17  RS mp C 14 23 15 11 13 20 23 27 18 18 10 13 14 6 10	0mp% Y. 73.7 74.2 78.9 64.7 61.9 71.4 57.5 64.3 58.1 54.5 47.6 72.2 70.0 40.0 55.6	ards 182 267 142 142 217 342 262 193 204 <b>85</b> 148 132 103 63	YPA 9.58 8.61 7.47 8.35 <b>8.19</b> 7.75 8.55 6.24 6.23 6.18 <b>4.05</b> 8.22 6.60 6.87 3.50	TD 2 2 1 2 2 1 1 1 1 0 0 0 0 0 0	10.5 6.5 5.3 11.8 4.8 7.1 5.0 4.8 3.2 3.0 4.8 0.0 0.0 0.0	Int 0 0 0 1 0 0 0 0 0 0 1 1 0 0 0 0 0 0 0	Int% 0.0 0.0 0.0 5.9 0.0 3.6 0.0 0.0 0.0 0.0 5.6 5.0 0.0 0.0	Rating 138.5 121.3 115.4 105.5 103.7 102.8 102.3 97.5 87.2 83.4 74.5 73.4 67.1 64.0 63.0
Tannehill, Ten.  Z. Wilson, NY-J  AFC / FOURTH-QUARTER PAS Rank Player, Team  1) Watson, Cle.  2) Herbert, LA-C  3) Jackson, Bal.  4) Tagovailoa, Mia.  5) Tannehill, Ten.  6) Garoppolo, L.V.  7) *Stroud, Hou.  8) Mac Jones, N.E.  9) Lawrence, Jac.  10) R. Wilson, Den.  11) Burrow, Cin.  12) J. Allen, Buf.  13) Pickett, Pit.  14) Mahomes, K.C.  15) Minshew, Ind.  16) Z. Wilson, NY-J	13 SING I	15  LEADE  LEADE  19  31  19  17  21  28  40  42  31  33  21  18  20  15  18  36	17  RS  mp C  14  23  15  11  13  20  23  27  18  18  10  13  14  6  10  17	0mp% Y. 73.7 74.2 78.9 64.7 61.9 71.4 57.5 64.3 58.1 54.5 47.6 72.2 70.0 40.0 55.6 47.2	16 ards 182 267 142 142 217 342 262 193 204 85 148 132 103 63 205	YPA 9.58 8.61 7.47 8.35 8.19 7.75 6.24 6.23 6.18 4.05 8.22 6.60 6.87 3.50 5.69	TD 2 2 1 2 1 2 1 1 1 0 0 0 1	10.5 6.5 5.3 11.8 4.8 7.1 5.0 4.8 3.2 3.0 4.8 0.0 0.0 0.0 0.0 0.0	Int 0 0 0 1 0 0 0 0 0 0 0 0 0 3	16  Int% 0.0 0.0 0.0 5.9 0.0 3.6 0.0 0.0 0.0 0.0 0.0 0.0 8.3	Rating 138.5 121.3 115.4 105.5 103.7 102.8 102.3 97.5 87.2 83.4 74.5 73.4 67.1 64.0 63.0 39.7
Tannehill, Ten.  Z. Wilson, NY-J  AFC / FOURTH-QUARTER PAS  Rank Player, Team  1) Watson, Cle.  2) Herbert, LA-C  3) Jackson, Bal.  4) Tagovailoa, Mia.  5) Tannehill, Ten.  6) Garoppolo, L.V.  7) *Stroud, Hou.  8) Mac Jones, N.E.  9) Lawrence, Jac.  10) R. Wilson, Den.  11) Burrow, Cin.  12) J. Allen, Buf.  13) Pickett, Pit.  14) Mahomes, K.C.  15) Minshew, Ind.	13 SING I	15  LEADE  LEADE  19  31  19  17  21  28  40  42  33  21  18  20  15	17  RS  mp C  14  23  15  11  13  20  23  27  18  18  10  13  14  6  10  17	0mp% Y. 73.7 74.2 78.9 64.7 61.9 71.4 57.5 64.3 58.1 54.5 47.6 72.2 70.0 40.0 55.6	ards 182 267 142 142 217 342 262 193 204 <b>85</b> 148 132 103 63	YPA 9.58 8.61 7.47 8.35 <b>8.19</b> 7.75 8.55 6.24 6.23 6.18 <b>4.05</b> 8.22 6.60 6.87 3.50	TD 2 2 1 2 2 1 1 1 1 0 0 0 0 0 0	10.5 6.5 5.3 11.8 4.8 7.1 5.0 4.8 3.2 3.0 4.8 0.0 0.0 0.0	Int 0 0 0 1 0 0 0 0 0 0 1 1 0 0 0 0 0 0 0	Int% 0.0 0.0 0.0 5.9 0.0 3.6 0.0 0.0 0.0 0.0 5.6 5.0 0.0 0.0	Rating 138.5 121.3 115.4 105.5 103.7 102.8 102.3 97.5 87.2 83.4 74.5 73.4 67.1 64.0 63.0
Tannehill, Ten.  Z. Wilson, NY-J  AFC / FOURTH-QUARTER PAS Rank Player, Team  1) Watson, Cle.  2) Herbert, LA-C  3) Jackson, Bal.  4) Tagovailoa, Mia.  5) Tannehill, Ten.  6) Garoppolo, L.V.  7) *Stroud, Hou.  8) Mac Jones, N.E.  9) Lawrence, Jac.  10) R. Wilson, Den.  11) Burrow, Cin.  12) J. Allen, Buf.  13) Pickett, Pit.  14) Mahomes, K.C.  15) Minshew, Ind.  16) Z. Wilson, NY-J	13 SING 1	15  LEADE  tt Cot  19  31  19  17  21  28  40  42  31  18  20  15  18  36  14	17  RS  mp C  14  23  15  11  13  20  23  27  18  18  10  13  14  6  10  17	0mp% Y. 73.7 74.2 78.9 64.7 61.9 71.4 57.5 64.3 58.1 54.5 47.6 72.2 70.0 40.0 55.6 47.2	16 ards 182 267 142 142 217 342 262 193 204 85 148 132 103 63 205	YPA 9.58 8.61 7.47 8.35 8.19 7.75 6.24 6.23 6.18 4.05 8.22 6.60 6.87 3.50 5.69	TD 2 2 1 2 1 2 1 1 1 0 0 0 1	10.5 6.5 5.3 11.8 4.8 7.1 5.0 4.8 3.2 3.0 4.8 0.0 0.0 0.0 0.0 0.0	Int 0 0 0 1 0 0 0 0 0 0 0 0 0 0 3	16  Int% 0.0 0.0 0.0 5.9 0.0 3.6 0.0 0.0 0.0 0.0 0.0 0.0 8.3	Rating 138.5 121.3 115.4 105.5 103.7 102.8 102.3 97.5 87.2 83.4 74.5 73.4 67.1 64.0 63.0 39.7
Tannehill, Ten.  Z. Wilson, NY-J  AFC / FOURTH-QUARTER PAS Rank Player, Team  1) Watson, Cle.  2) Herbert, LA-C  3) Jackson, Bal.  4) Tagovailoa, Mia.  5) Tannehill, Ten.  6) Garoppolo, L.V.  7) *Stroud, Hou.  8) Mac Jones, N.E.  9) Lawrence, Jac.  10) R. Wilson, Den.  11) Burrow, Cin.  12) J. Allen, Buf.  13) Pickett, Pit.  14) Mahomes, K.C.  15) Minshew, Ind.  16) Z. Wilson, NY-J  17) *Richardson, Ind.  AFC / THIRD-DOWN PASSING	13 SING 1	15  LEADE tt Con 19 31 19 17 21 28 40 42 31 18 20 15 18 36 14  ERS	17  RS mp C 14 23 15 11 13 20 23 18 18 10 13 14 6 10 17 7	0mp% Y. 73.7 74.2 78.9 64.7 61.9 71.4 57.5 64.3 58.1 54.5 47.6 72.2 70.0 40.0 55.6 47.2 50.0	16 ards 182 267 142 142 172 217 342 262 193 204 85 148 132 103 63 205 59	YPA 9.58 8.61 7.47 8.35 8.19 7.75 8.55 6.24 6.23 6.18 4.05 8.22 6.60 6.87 3.50 5.69 4.21	TD 2 2 1 2 2 1 1 1 0 0 0 0 0 1 0	10.5 6.5 5.3 11.8 4.8 7.1 5.0 4.8 3.2 3.0 4.8 0.0 0.0 0.0 0.0 0.0	Int 0 0 0 1 0 0 0 0 0 0 0 0 0 0 3	Int% 0.0 0.0 0.0 5.9 0.0 0.0 0.0 0.0 0.0 0.0 0.0 0.0 0.0 0	Rating 138.5 121.3 115.4 105.5 <b>103.7</b> 102.8 102.3 97.5 87.2 83.4 <b>74.5</b> 73.4 67.1 64.0 63.0 39.7 31.5
Tannehill, Ten.  Z. Wilson, NY-J  AFC / FOURTH-QUARTER PAS Rank Player, Team  1) Watson, Cle.  2) Herbert, LA-C  3) Jackson, Bal.  4) Tagovailoa, Mia.  5) Tannehill, Ten.  6) Garoppolo, L.V.  7) *Stroud, Hou.  8) Mac Jones, N.E.  9) Lawrence, Jac.  10) R. Wilson, Den.  11) Burrow, Cin.  12) J. Allen, Buf.  13) Pickett, Pit.  14) Mahomes, K.C.  15) Minshew, Ind.  16) Z. Wilson, NY-J  17) *Richardson, Ind.  AFC / THIRD-DOWN PASSING Rank Player, Team	13 SING 1 At	15  LEADE  tt Con  19  31  19  17  21  28  40  42  31  33  21  18  20  15  18  20  15  18  36  14  ERS  tt Con	17  RS mp C 14 23 15 11 13 20 23 27 18 18 10 13 14 6 10 17 7	0mp% Y. 73.7 74.2 78.9 64.7 61.9 71.4 57.5 64.3 58.1 54.5 47.6 72.2 70.0 40.0 55.6 47.2	ards 182 267 142 142 217 342 262 193 204 <b>85</b> 148 132 103 63 205 59	YPA 9.58 8.61 7.47 8.35 8.19 7.75 6.24 6.23 6.18 4.05 8.22 6.60 6.87 3.50 5.69	TD 2 2 1 2 2 1 1 1 0 0 0 0 0 1 0	10.5 6.5 5.3 11.8 <b>4.8</b> 7.1 5.0 4.8 3.2 3.0 <b>4.8</b> 0.0 0.0 0.0 0.0 0.0	15t  Int 0 0 0 1 0 0 0 0 1 1 0 0 3 1	Int% 0.0 0.0 0.0 5.9 0.0 0.0 0.0 0.0 0.0 0.0 5.6 5.0 0.0 0.0 8.3 7.1	Rating 138.5 121.3 115.4 105.5 103.7 102.8 102.3 97.5 87.2 83.4 74.5 73.4 67.1 64.0 63.0 39.7 31.5
Tannehill, Ten.  Z. Wilson, NY-J  AFC / FOURTH-QUARTER PAS Rank Player, Team  1) Watson, Cle.  2) Herbert, LA-C  3) Jackson, Bal.  4) Tagovailoa, Mia.  5) Tannehill, Ten.  6) Garoppolo, L.V.  7) *Stroud, Hou.  8) Mac Jones, N.E.  9) Lawrence, Jac.  10) R. Wilson, Den.  11) Burrow, Cin.  12) J. Allen, Buf.  13) Pickett, Pit.  14) Mahomes, K.C.  15) Minshew, Ind.  16) Z. Wilson, NY-J  17) *Richardson, Ind.  AFC / THIRD-DOWN PASSING Rank Player, Team  1) *Stroud, Hou.	13 SING 1 At	15  LEADE  tt Con  19  31  19  17  21  28  40  42  31  33  21  18  20  15  18  36  14  ERS  tt Con  42	17  RS mp C 14 23 15 11 13 20 23 27 18 10 13 14 6 10 17 7	0mp% Y. 73.7 74.2 78.9 64.7 61.9 71.4 57.5 64.3 58.1 54.5 47.6 72.2 70.0 40.0 55.6 47.2 50.0	ards 182 267 142 142 172 217 342 262 193 204 85 148 132 103 63 205 59	YPA 9.58 8.61 7.47 8.35 8.19 7.75 8.55 6.24 6.23 6.18 4.05 8.22 6.60 6.87 3.50 5.69 4.21  YPA 9.45	TD 2 2 1 2 2 1 1 1 0 0 0 0 0 1 0 0 TD 3	10.5 6.5 5.3 11.8 4.8 7.1 5.0 4.8 3.2 3.0 4.8 0.0 0.0 0.0 0.0 2.8 0.0	15t  Int 0 0 0 1 0 0 0 0 1 1 0 0 3 1 Int 0	Int% 0.0 0.0 0.0 0.0 0.0 0.0 0.0 0.0 0.0 0.	Rating 138.5 121.3 115.4 105.5 103.7 102.8 102.3 97.5 87.2 83.4 74.5 73.4 67.1 64.0 63.0 39.7 31.5  Rating 128.8
Tannehill, Ten.  Z. Wilson, NY-J  AFC / FOURTH-QUARTER PAS Rank Player, Team  1) Watson, Cle. 2) Herbert, LA-C 3) Jackson, Bal. 4) Tagovailoa, Mia. 5) Tannehill, Ten. 6) Garoppolo, L.V. 7) *Stroud, Hou. 8) Mac Jones, N.E. 9) Lawrence, Jac. 10) R. Wilson, Den. 11) Burrow, Cin. 12) J. Allen, Buf. 13) Pickett, Pit. 14) Mahomes, K.C. 15) Minshew, Ind. 16) Z. Wilson, NY-J 17) *Richardson, Ind.  AFC / THIRD-DOWN PASSING Rank Player, Team 1) *Stroud, Hou. 2) Mahomes, K.C.	13 SING I	15  LEADE  tt Cor  19  31  19  17  21  28  40  42  31  18  20  15  18  36  14  ERS  tt Cor  42  31	17  RS mp C 14 23 15 11 13 20 23 27 18 10 13 14 6 10 17 7	0mp% Y. 73.7 74.2 78.9 64.7 61.9 71.4 57.5 64.3 58.1 54.5 47.6 72.2 70.0 40.0 55.6 47.2 50.0	ards 182 267 142 142 217 342 262 193 204 <b>85</b> 148 132 103 63 205 59	YPA 9.58 8.61 7.47 8.35 8.19 7.75 8.55 6.24 6.23 6.18 4.05 8.22 6.60 6.87 3.50 5.69 4.21  YPA 9.45 10.03	TD 2 2 1 2 2 1 1 1 0 0 0 0 1 0 TD 3 3 3	10.5 6.5 5.3 11.8 4.8 7.1 5.0 4.8 3.2 3.0 4.8 0.0 0.0 0.0 0.0 0.0 0.0 7.1 9.7	Int 0 0 0 1 0 0 0 0 0 0 0 0 1 1 0 0 0 0 1 1 1 0 0 1 1 1 0 1 1 0 1 1 0 1 1 0 1 1 0 1	Int% 0.0 0.0 0.0 0.0 0.0 0.0 0.0 0.0 0.0 0.	Rating 138.5 121.3 115.4 105.5 103.7 102.8 102.3 97.5 87.2 83.4 74.5 73.4 67.1 64.0 63.0 39.7 31.5  Rating 128.8 121.8
Tannehill, Ten.  Z. Wilson, NY-J  AFC / FOURTH-QUARTER PAS  Rank Player, Team  1) Watson, Cle.  2) Herbert, LA-C  3) Jackson, Bal.  4) Tagovailoa, Mia.  5) Tannehill, Ten.  6) Garoppolo, L.V.  7) *Stroud, Hou.  8) Mac Jones, N.E.  9) Lawrence, Jac.  10) R. Wilson, Den.  11) Burrow, Cin.  12) J. Allen, Buf.  13) Pickett, Pit.  14) Mahomes, K.C.  15) Minshew, Ind.  16) Z. Wilson, NY-J  17) *Richardson, Ind.  AFC / THIRD-DOWN PASSING  Rank Player, Team  1) *Stroud, Hou.  2) Mahomes, K.C.  3) Burrow, Cin.	13 SING I	15  LEADE tt Cor 19 31 19 17 21 28 40 42 31 33 21 18 20 15 18 36 14  ERS tt Cor 42 31 24	17  RS  mp C  14  23  15  11  13  20  23  27  18  10  13  14  6  10  17  7  mp C  32  22  17	0mp% Y. 73.7 74.2 78.9 64.7 61.9 71.4 57.5 64.3 58.1 54.5 47.6 72.2 70.0 40.0 55.6 47.2 50.0 0mp% Y. 76.2 71.0 70.8	ards 182 267 142 142 217 342 262 193 204 <b>85</b> 148 132 103 63 205 59 ards 397 311 <b>112</b>	YPA 9.58 8.61 7.47 8.35 8.19 7.75 8.55 6.24 6.23 6.18 4.05 8.22 6.60 6.87 3.50 5.69 4.21  YPA 9.45 10.03 4.67	TD 2 2 1 2 2 1 1 1 0 0 0 0 1 0 TD 3 3 3 2	10.5 6.5 5.3 11.8 4.8 7.1 5.0 4.8 3.2 3.0 4.8 0.0 0.0 0.0 0.0 0.0 7.1 9.7 8.3	Int 0 0 0 1 0 0 0 0 1 0 0 1 1 0 0 1 1 0 1 0 1 1 0 0 1 1 0 1 0 1 0	Int% 0.0 0.0 0.0 0.0 0.0 0.0 0.0 0.0 0.0 0.	Rating 138.5 121.3 115.4 105.5 103.7 102.8 102.8 102.3 97.5 87.2 83.4 74.5 73.4 67.1 64.0 63.0 39.7 31.5  Rating 128.8 121.8 108.3
Tannehill, Ten.  Z. Wilson, NY-J  AFC / FOURTH-QUARTER PAS  Rank Player, Team  1) Watson, Cle.  2) Herbert, LA-C  3) Jackson, Bal.  4) Tagovailoa, Mia.  5) Tannehill, Ten.  6) Garoppolo, L.V.  7) *Stroud, Hou.  8) Mac Jones, N.E.  9) Lawrence, Jac.  10) R. Wilson, Den.  11) Burrow, Cin.  12) J. Allen, Buf.  13) Pickett, Pit.  14) Mahomes, K.C.  15) Minshew, Ind.  16) Z. Wilson, NY-J  17) *Richardson, Ind.  AFC / THIRD-DOWN PASSING  Rank Player, Team  1) *Stroud, Hou.  2) Mahomes, K.C.  3) Burrow, Cin.  4) Jackson, Bal.	13 SING I	15  LEADE  tt Coi  19  31  19  17  21  28  40  42  31  33  21  18  20  15  18  36  14  ERS  tt Coi  42  31  24  23	17  RS   P   C   14   23   15   11   13   20   23   27   18   18   10   17   7   7   P   C   32   22   17   15   15   15   15   15   15   15	0mp% Y. 73.7 74.2 78.9 64.7 61.9 71.4 57.5 64.3 58.1 54.5 47.6 72.2 70.0 40.0 55.6 47.2 50.0 0mp% Y. 76.2 71.0 70.8	ards 182 267 142 142 217 342 262 193 204 <b>85</b> 148 132 103 63 205 59 ards 397 311 <b>112</b> 168	YPA 9.58 8.61 7.47 8.35 8.19 7.75 8.55 6.24 6.23 6.18 4.05 8.22 6.60 6.87 3.50 5.69 4.21  YPA 9.45 10.03 4.67 7.30	TD 2 2 1 2 2 1 1 1 1 0 0 0 0 1 0 0 TD 3 3 2 2 2	10.5 6.5 5.3 11.8 4.8 7.1 5.0 4.8 3.2 3.0 4.8 0.0 0.0 0.0 0.0 0.0 0.0 7.1 9.7 8.3	Int     0     0     0     0     0     0     0     0     0     0     1     1     0     0     3     1  Int     0     1     0     1     1     0     1     1     0     1     1     0     1     1     0     1     1     0     1	Int% 0.0 0.0 0.0 5.9 0.0 0.0 0.0 0.0 0.0 0.0 0.0 0.0 0.0 0	Rating 138.5 121.3 115.4 105.5 103.7 102.8 102.8 102.3 97.5 87.2 83.4 74.5 73.4 67.1 64.0 63.0 39.7 31.5  Rating 128.8 121.8 108.3 97.7
Tannehill, Ten.  Z. Wilson, NY-J  AFC / FOURTH-QUARTER PAS Rank Player, Team  1) Watson, Cle.  2) Herbert, LA-C  3) Jackson, Bal.  4) Tagovailoa, Mia.  5) Tannehill, Ten.  6) Garoppolo, L.V.  7) *Stroud, Hou.  8) Mac Jones, N.E.  9) Lawrence, Jac.  10) R. Wilson, Den.  11) Burrow, Cin.  12) J. Allen, Buf.  13) Pickett, Pit.  14) Mahomes, K.C.  15) Minshew, Ind.  16) Z. Wilson, NY-J  17) *Richardson, Ind.  AFC / THIRD-DOWN PASSING Rank Player, Team  1) *Stroud, Hou.  2) Mahomes, K.C.  3) Burrow, Cin.  4) Jackson, Bal.  5) Herbert, LA-C	13 SING I	15  LEADE  tt Con  19  31  19  17  21  28  40  42  33  21  18  20  15  18  36  14  ERS  tt Con  42  31  24  23  23	17  RS  mp C  14  23  15  11  13  20  23  27  18  10  17  7  mp C  32  22  17  15  15	0mp% Y. 73.7 74.2 78.9 64.7 61.9 71.4 57.5 64.3 58.1 54.5 47.6 72.2 70.0 40.0 55.6 47.2 50.0 0mp% Y. 76.2 71.0 70.8 65.2 65.2	ards 182 267 142 142 172 217 342 262 193 204 85 148 132 103 63 205 59 ards 397 311 112 168 145	YPA 9.58 8.61 7.47 8.35 8.19 7.75 6.24 6.23 6.18 4.05 8.22 6.60 6.87 3.50 5.69 4.21  YPA 9.45 10.03 4.67 7.30 6.30	TD 2 2 1 2 2 1 1 1 0 0 0 0 1 0 0 TD 3 3 3 2 2 1	10.5 6.5 5.3 11.8 4.8 7.1 5.0 4.8 3.2 3.0 4.8 0.0 0.0 0.0 0.0 0.0 0.0 7.1 9.7 8.3	Int     0     0     0     0     0     0     0     0     0     0     1     1     0     0     3     1  Int     0     1     0     1     0     0     1     0     0     1     0    00	Int% 0.0 0.0 0.0 5.9 0.0 0.0 0.0 0.0 0.0 0.0 0.0 0.0 0.0 0	Rating 138.5 121.3 115.4 105.5 103.7 102.8 102.8 102.3 97.5 87.2 83.4 74.5 73.4 67.1 64.0 63.0 39.7 31.5  Rating 128.8 121.8 108.3 97.7 97.2
Tannehill, Ten.  Z. Wilson, NY-J  AFC / FOURTH-QUARTER PAS Rank Player, Team  1) Watson, Cle.  2) Herbert, LA-C  3) Jackson, Bal.  4) Tagovailoa, Mia.  5) Tannehill, Ten.  6) Garoppolo, L.V.  7) *Stroud, Hou.  8) Mac Jones, N.E.  9) Lawrence, Jac.  10) R. Wilson, Den.  11) Burrow, Cin.  12) J. Allen, Buf.  13) Pickett, Pit.  14) Mahomes, K.C.  15) Minshew, Ind.  16) Z. Wilson, NY-J  17) *Richardson, Ind.  AFC / THIRD-DOWN PASSING Rank Player, Team  1) *Stroud, Hou.  2) Mahomes, K.C.  3) Burrow, Cin.  4) Jackson, Bal.  5) Herbert, LA-C  6) Tagovailoa, Mia.	13 SING I	15  LEADE  tt Con  19  31  19  17  21  28  40  42  31  18  20  15  18  36  14  ERS  tt Con  42  31  24  23  23  23  21	17  RS   C   14   23   15   11   13   20   23   27   18   18   10   17   7	0mp% Y. 73.7 74.2 78.9 64.7 61.9 71.4 57.5 64.3 58.1 54.5 47.6 72.2 70.0 40.0 55.6 47.2 50.0 0mp% Y. 76.2 71.0 70.8 65.2 65.2 65.2 57.1	ards 182 267 142 142 172 217 342 262 193 204 85 148 132 103 63 205 59 ards 397 311 112 168 145 171	YPA 9.58 8.61 7.47 8.35 8.19 7.75 6.24 6.23 6.18 4.05 8.22 6.60 6.87 3.50 5.69 4.21  YPA 9.45 10.03 4.67 7.30 6.30 8.14	TD 2 2 1 2 2 1 1 1 0 0 0 0 1 0 0 TD 3 3 3 2 2 1 2	10.5 6.5 5.3 11.8 4.8 7.1 5.0 4.8 3.2 3.0 4.8 0.0 0.0 0.0 0.0 0.0 0.0 7.1 9.7 8.3 8.7 4.3 9.5	Int     0     0     0     0     0     0     0     0     0     0     1     1     0     0     3     1  Int     0     1     0     1     0     1     0     1     0     1     0     1     0     1     0     1     0     1     0     1	Int% 0.0 0.0 0.0 5.9 0.0 0.0 0.0 0.0 0.0 0.0 0.0 0.0 0.0 0	Rating 138.5 121.3 115.4 105.5 103.7 102.8 102.3 97.5 87.2 83.4 74.5 73.4 67.1 64.0 63.0 39.7 31.5  Rating 128.8 121.8 108.3 97.7 97.2 95.5
Tannehill, Ten.  Z. Wilson, NY-J  AFC / FOURTH-QUARTER PAS Rank Player, Team  1) Watson, Cle.  2) Herbert, LA-C  3) Jackson, Bal.  4) Tagovailoa, Mia.  5) Tannehill, Ten.  6) Garoppolo, L.V.  7) *Stroud, Hou.  8) Mac Jones, N.E.  9) Lawrence, Jac.  10) R. Wilson, Den.  11) Burrow, Cin.  12) J. Allen, Buf.  13) Pickett, Pit.  14) Mahomes, K.C.  15) Minshew, Ind.  16) Z. Wilson, NY-J  17) *Richardson, Ind.  AFC / THIRD-DOWN PASSING Rank Player, Team  1) *Stroud, Hou.  2) Mahomes, K.C.  3) Burrow, Cin.  4) Jackson, Bal.  5) Herbert, LA-C  6) Tagovailoa, Mia.  7) Minshew, Ind.	13 SING I	15  LEADE  tt Cor  19  31  19  17  21  28  40  42  31  33  21  18  20  15  18  36  14  ERS  tt Cor  42  31  24  23  21  19	17  RS   C   14   23   15   11   13   20   23   27   18   18   10   17   7   C   32   217   15   15   15   12   12   12   12   12	0mp% Y. 73.7 74.2 78.9 64.7 61.9 71.4 57.5 64.3 58.1 54.5 47.6 72.2 70.0 40.0 55.6 47.2 50.0 0mp% Y. 76.2 71.0 70.8 65.2 65.2 65.2 57.1 63.2	ards 182 267 142 142 172 217 342 262 193 204 85 148 132 103 63 205 59 ards 397 311 112 168 145 171 106	YPA 9.58 8.61 7.47 8.35 8.19 7.75 8.55 6.24 6.23 6.18 4.05 8.22 6.60 6.87 3.50 5.69 4.21  YPA 9.45 10.03 4.67 7.30 6.30 8.14 5.58	TD 2 2 1 2 2 1 1 1 0 0 0 0 1 0 0 TD 3 3 3 2 2 1 2 1 1	10.5 6.5 5.3 11.8 4.8 7.1 5.0 4.8 3.2 3.0 4.8 0.0 0.0 0.0 0.0 2.8 0.0 TD% 7.1 9.7 8.3 8.7 4.3 9.5 5.3	Int     0     0     0     0     0     0     0     0     0     0     1     0     0     3     1  Int     0     0     1     0    00	Int% 0.0 0.0 0.0 5.9 0.0 3.6 0.0 0.0 0.0 0.0 5.6 5.0 0.0 0.0 8.3 7.1 Int% 0.0 3.2 0.0 4.3 0.0 4.8 0.0	Rating 138.5 121.3 115.4 105.5 103.7 102.8 102.3 97.5 87.2 83.4 74.5 73.4 67.1 64.0 63.0 39.7 31.5  Rating 128.8 121.8 108.3 97.7 97.2 95.5 95.5
Tannehill, Ten.  Z. Wilson, NY-J  AFC / FOURTH-QUARTER PAS Rank Player, Team  1) Watson, Cle.  2) Herbert, LA-C  3) Jackson, Bal.  4) Tagovailoa, Mia.  5) Tannehill, Ten.  6) Garoppolo, L.V.  7) *Stroud, Hou.  8) Mac Jones, N.E.  9) Lawrence, Jac.  10) R. Wilson, Den.  11) Burrow, Cin.  12) J. Allen, Buf.  13) Pickett, Pit.  14) Mahomes, K.C.  15) Minshew, Ind.  16) Z. Wilson, NY-J  17) *Richardson, Ind.  AFC / THIRD-DOWN PASSING Rank Player, Team  1) *Stroud, Hou.  2) Mahomes, K.C.  3) Burrow, Cin.  4) Jackson, Bal.  5) Herbert, LA-C  6) Tagovailoa, Mia.  7) Minshew, Ind.  8) Garoppolo, L.V.	13 SING I	15  LEADE  tt Cor  19  31  19  21  28  40  42  31  33  21  18  20  15  18  36  14  LERS  tt Cor  42  31  24  23  21  19  23	17  RS C 14 23 15 11 13 20 23 27 18 18 10 17 7 mp C 32 21 17 15 15 12 14	0mp% Y. 73.7 74.2 78.9 64.7 61.9 71.4 57.5 64.3 58.1 54.5 47.6 72.2 70.0 40.0 55.6 47.2 50.0 0mp% Y. 76.2 71.0 70.8 65.2 65.2 65.2 67.1 63.2 60.9	168 ards 182 267 142 142 172 217 342 262 193 204 85 148 132 103 63 205 59 ards 397 311 112 168 145 171 106 154	YPA 9.58 8.61 7.47 8.35 8.19 7.75 6.24 6.23 6.18 4.05 8.22 6.60 6.87 3.50 5.69 4.21  YPA 9.45 10.03 4.67 7.30 6.30 8.14 5.58 6.70	TD 2 2 1 2 2 1 1 1 0 0 0 0 1 0 0 TD 3 3 3 2 2 1 2 1 2 2 1 2 1 2 2 1 2 1 2 2 2 1 2 2 2 1 2 2 2 1 2 2 2 1 2 2 2 1 2 2 2 1 2 2 2 2 2 1 2 2 2 2 2 2 2 1 2	10.5 6.5 5.3 11.8 4.8 7.1 5.0 4.8 3.2 3.0 4.8 0.0 0.0 0.0 0.0 0.0 0.0 TD% 7.1 9.7 8.3 8.7 4.3 9.5 5.3 8.7	Int     0     0     0     0     0     0     0     0     0     0     0     1     1     0     0     3     1  Int     0     1    0    1    0    1    0    1    0    1    0    1    0    1    0    1    0    1    0    1    0    1	Int% 0.0 0.0 0.0 5.9 0.0 3.6 0.0 0.0 0.0 0.0 5.6 5.0 0.0 0.0 8.3 7.1 Int% 0.0 3.2 0.0 4.3 0.0 4.8 0.0 4.3	Rating 138.5 121.3 115.4 105.5 103.7 102.8 102.3 97.5 87.2 83.4 74.5 73.4 67.1 64.0 63.0 39.7 31.5  Rating 128.8 121.8 108.3 97.7 97.2 95.5 91.6
Tannehill, Ten.  Z. Wilson, NY-J  AFC / FOURTH-QUARTER PAS Rank Player, Team  1) Watson, Cle. 2) Herbert, LA-C 3) Jackson, Bal. 4) Tagovailoa, Mia. 5) Tannehill, Ten. 6) Garoppolo, L.V. 7) *Stroud, Hou. 8) Mac Jones, N.E. 9) Lawrence, Jac. 10) R. Wilson, Den. 11) Burrow, Cin. 12) J. Allen, Buf. 13) Pickett, Pit. 14) Mahomes, K.C. 15) Minshew, Ind. 16) Z. Wilson, NY-J 17) *Richardson, Ind.  AFC / THIRD-DOWN PASSING Rank Player, Team 1) *Stroud, Hou. 2) Mahomes, K.C. 3) Burrow, Cin. 4) Jackson, Bal. 5) Herbert, LA-C 6) Tagovailoa, Mia. 7) Minshew, Ind. 8) Garoppolo, L.V. 9) R. Wilson, Den.	13 SING I	15  LEADE  tt Cor  19  31  19  17  21  28  40  42  31  18  20  15  18  20  15  18  22  15  18  22  19  23  21  19  23  24	17  RS C 14 23 15 11 13 20 23 27 18 18 10 17 7  mp C 32 22 17 15 15 12 14 15	0mp% Y. 73.7 74.2 78.9 64.7 61.9 71.4 57.5 64.3 58.1 54.5 47.6 72.2 70.0 40.0 55.6 47.2 50.0 0mp% Y. 76.2 71.0 70.8 65.2 65.2 65.2 67.1 63.2 60.9 62.5	ards 182 267 142 142 172 217 342 262 193 204 85 148 132 103 63 205 59 ards 397 311 112 168 145 171 106 154 189	YPA 9.58 8.61 7.47 8.35 8.19 7.75 8.55 6.24 6.23 6.18 4.05 8.22 6.60 6.87 3.50 5.69 4.21  YPA 9.45 10.03 4.67 7.30 6.30 8.14 5.58 6.70 7.88	TD 2 2 1 2 2 1 1 1 0 0 0 0 1 0 0 TD 3 3 2 2 1 2 1 2 1 2 1 2 1 1 2 1 1	10.5 6.5 5.3 11.8 4.8 7.1 5.0 4.8 3.2 3.0 4.8 0.0 0.0 0.0 0.0 2.8 0.0 0.0 TD% 7.1 9.7 8.3 8.7 4.3 9.5 5.3 8.7 4.3 9.5 5.3 8.7 4.3 9.5 6.3 8.7 4.3 9.7 8.7 8.7 8.7 8.7 8.7 8.7 8.7 8	Int 0 0 0 1 0 0 0 0 0 0 1 1 0 0 1 1 0 0 1 1 0 0 1 1 1 0 1 1 0 1	Int% 0.0 0.0 0.0 5.9 0.0 3.6 0.0 0.0 0.0 0.0 0.0 3.6 5.0 0.0 0.0 4.3 0.0 4.3 4.2	Rating 138.5 121.3 115.4 105.5 103.7 102.8 102.3 97.5 87.2 83.4 74.5 73.4 67.1 64.0 63.0 39.7 31.5  Rating 128.8 121.8 108.3 97.7 97.2 95.5 91.6 83.5
Tannehill, Ten.  Z. Wilson, NY-J  AFC / FOURTH-QUARTER PAS Rank Player, Team  1) Watson, Cle. 2) Herbert, LA-C 3) Jackson, Bal. 4) Tagovailoa, Mia. 5) Tannehill, Ten. 6) Garoppolo, L.V. 7) *Stroud, Hou. 8) Mac Jones, N.E. 9) Lawrence, Jac. 10) R. Wilson, Den. 11) Burrow, Cin. 12) J. Allen, Buf. 13) Pickett, Pit. 14) Mahomes, K.C. 15) Minshew, Ind. 16) Z. Wilson, NY-J 17) *Richardson, Ind.  AFC / THIRD-DOWN PASSING Rank Player, Team 1) *Stroud, Hou. 2) Mahomes, K.C. 3) Burrow, Cin. 4) Jackson, Bal. 5) Herbert, LA-C 6) Tagovailoa, Mia. 7) Minshew, Ind. 8) Garoppolo, L.V. 9) R. Wilson, Den. 10) Lawrence, Jac.	SING I	15  LEADE  tt Cor  19  31  19  17  21  28  40  42  31  33  21  18  20  15  18  20  15  18  21  19  22  31  24  24  24  24	17  RS   C   14   23   15   11   13   20   23   27   18   18   10   17   7   C   32   22   17   15   15   15   15   15   15   15	0mp% Y. 73.7 74.2 78.9 64.7 61.9 71.4 57.5 64.3 58.1 54.5 47.6 72.2 70.0 40.0 55.6 47.2 50.0 0mp% Y. 76.2 71.0 70.8 65.2 65.2 65.2 65.2 65.2 65.2 65.2 57.1 63.2 60.9 62.5 54.2	ards 182 267 142 142 172 217 342 262 193 204 85 148 132 103 63 205 59 ards 397 311 112 168 145 171 106 154 189 110	YPA 9.58 8.61 7.47 8.35 8.19 7.75 6.24 6.23 6.18 4.05 8.22 6.60 6.87 3.50 5.69 4.21  YPA 9.45 10.03 4.67 7.30 6.30 8.14 5.58 6.70 7.88 4.58	TD 2 2 1 2 2 1 1 1 0 0 0 0 1 0 0 TD 3 3 2 2 1 2 2 1 2 1 2 2 2 1 2 2 2 1 2 2 2 1 2 2 2 1 2 2 2 1 2 2 2 1 2 2 2 2 1 2 2 2 1 2 2 2 2 2 1 2	10.5 6.5 5.3 11.8 4.8 7.1 5.0 4.8 3.2 3.0 4.8 0.0 0.0 0.0 2.8 0.0 0.0 5.7 4.3 9.7 8.3 9.5 5.3 8.7 4.2 8.3	Int 0 0 0 1 0 0 0 0 0 1 1 0 0 1 1 0 0 1 1 0 0 1 1 1 1 1 1 1 1	Int% 0.0 0.0 0.0 5.9 0.0 3.6 0.0 0.0 0.0 0.0 0.0 0.0 3.2 0.0 4.3 0.0 4.8 0.0 4.3 4.2 4.2	Rating 138.5 121.3 115.4 105.5 103.7 102.8 102.3 97.5 87.2 83.4 74.5 73.4 67.1 64.0 63.0 39.7 31.5  Rating 128.8 121.8 108.3 97.7 97.2 95.5 91.6 83.5 76.7
Tannehill, Ten.  Z. Wilson, NY-J  AFC / FOURTH-QUARTER PAS Rank Player, Team  1) Watson, Cle. 2) Herbert, LA-C 3) Jackson, Bal. 4) Tagovailoa, Mia. 5) Tannehill, Ten. 6) Garoppolo, L.V. 7) *Stroud, Hou. 8) Mac Jones, N.E. 9) Lawrence, Jac. 10) R. Wilson, Den. 11) Burrow, Cin. 12) J. Allen, Buf. 13) Pickett, Pit. 14) Mahomes, K.C. 15) Minshew, Ind. 16) Z. Wilson, NY-J 17) *Richardson, Ind.  AFC / THIRD-DOWN PASSING Rank Player, Team 1) *Stroud, Hou. 2) Mahomes, K.C. 3) Burrow, Cin. 4) Jackson, Bal. 5) Herbert, LA-C 6) Tagovailoa, Mia. 7) Minshew, Ind. 8) Garoppolo, L.V. 9) R. Wilson, Den. 10) Lawrence, Jac. 11) Z. Wilson, NY-J	SING I	15  LEADE tt Cor 19 31 19 17 21 28 40 42 31 18 20 15 18 36 14  ERS tt Cor 42 31 24 23 21 19 223 224 224 223	17  RS   C   14   23   15   11   13   20   23   27   18   16   10   17   7   C   32   22   17   15   15   15   15   15   15   15	14  omp% Y. 73.7 74.2 78.9 64.7 61.9 71.4 57.5 64.3 58.1 54.5 47.6 72.2 70.0 40.0 55.6 47.2 50.0  omp% Y. 76.2 71.0 70.8 65.2 65.2 65.2 57.1 63.2 60.9 62.5 54.2 56.5	ards 182 267 142 142 172 217 342 262 193 204 85 148 132 103 63 205 59  ards 397 311 112 168 145 171 106 154 189 110 140	YPA 9.58 8.61 7.47 8.35 8.19 7.75 6.24 6.23 6.18 4.05 8.22 6.60 6.87 3.50 5.69 4.21  YPA 9.45 10.03 4.67 7.30 6.30 8.14 5.58 6.70 7.88 4.58 6.09	TD 2 2 1 2 2 1 1 1 0 0 0 0 1 0 0 TD 3 3 2 2 1 2 2 1 2 2 1 2 2 0 0	10.5 6.5 5.3 11.8 4.8 7.1 5.0 4.8 3.2 3.0 4.8 0.0 0.0 0.0 2.8 0.0 0.0 5.7 4.3 9.7 8.3 8.7 4.3 9.5 5.3 8.7 4.2 8.3 0.0	Int 0 0 0 0 0 0 0 0 0 0 0 0 0 0 0 0 0 0 0	Int% 0.0 0.0 0.0 0.0 0.0 0.0 0.0 0.0 0.0 0.	Rating 138.5 121.3 115.4 105.5 103.7 102.8 102.3 97.5 87.2 83.4 74.5 73.4 67.1 64.0 63.0 39.7 31.5  Rating 128.8 121.8 108.3 97.7 97.2 95.5 91.6 83.5 76.7 74.5
Tannehill, Ten.  Z. Wilson, NY-J  AFC / FOURTH-QUARTER PAS Rank Player, Team  1) Watson, Cle. 2) Herbert, LA-C 3) Jackson, Bal. 4) Tagovailoa, Mia. 5) Tannehill, Ten. 6) Garoppolo, L.V. 7) *Stroud, Hou. 8) Mac Jones, N.E. 9) Lawrence, Jac. 10) R. Wilson, Den. 11) Burrow, Cin. 12) J. Allen, Buf. 13) Pickett, Pit. 14) Mahomes, K.C. 15) Minshew, Ind. 16) Z. Wilson, NY-J 17) *Richardson, Ind.  AFC / THIRD-DOWN PASSING Rank Player, Team 1) *Stroud, Hou. 2) Mahomes, K.C. 3) Burrow, Cin. 4) Jackson, Bal. 5) Herbert, LA-C 6) Tagovailoa, Mia. 7) Minshew, Ind. 8) Garoppolo, L.V. 9) R. Wilson, Den. 10) Lawrence, Jac. 11) Z. Wilson, NY-J 12) Watson, Cle.	13 SING I	15  LEADE tt Cor 19 31 19 17 21 28 40 42 31 18 20 15 18 36 14  ERS tt Cor 42 31 24 23 21 19 223 224 223 330	17  RS   C   14   23   15   11   13   20   23   27   18   10   17   7   C   32   22   17   15   15   15   15   15   15   15	14  omp% Y. 73.7 74.2 78.9 64.7 61.9 71.4 57.5 64.3 58.1 54.5 47.6 72.2 70.0 40.0 55.6 47.2 50.0  omp% Y. 76.2 71.0 70.8 65.2 65.2 65.2 57.1 63.2 60.9 62.5 54.2 56.5 56.7	ards 182 267 142 142 172 217 342 262 193 204 85 148 132 103 63 205 59 ards 397 311 112 168 145 171 106 154 189 110 140 170	YPA 9.58 8.61 7.47 8.35 8.19 7.75 8.55 6.24 6.23 6.18 4.05 8.22 6.60 6.87 3.50 5.69 4.21  YPA 9.45 10.03 4.67 7.30 6.30 8.14 5.58 6.70 7.88 4.58 6.09 5.67	TD 2 2 1 2 2 1 1 1 0 0 0 0 1 0 0 TD 3 3 2 2 1 2 2 1 2 2 0 0 0	10.5 6.5 5.3 11.8 4.8 7.1 5.0 4.8 3.2 3.0 4.8 0.0 0.0 0.0 2.8 0.0 0.0 5.7 4.3 9.7 8.3 8.7 4.3 9.5 5.3 8.7 4.2 8.3 0.0 0.0	Int 0 0 0 0 0 0 0 0 0 0 0 0 0 0 0 0 0 0 0	Int% 0.0 0.0 0.0 0.0 0.0 0.0 0.0 0.0 0.0 0.	Rating 138.5 121.3 115.4 105.5 103.7 102.8 102.3 97.5 87.2 83.4 74.5 73.4 67.1 64.0 63.0 39.7 31.5  Rating 128.8 121.8 108.3 97.7 97.2 95.5 91.6 83.5 76.7 74.5 72.9
Tannehill, Ten.  Z. Wilson, NY-J  AFC / FOURTH-QUARTER PAS Rank Player, Team  1) Watson, Cle. 2) Herbert, LA-C 3) Jackson, Bal. 4) Tagovailoa, Mia. 5) Tannehill, Ten. 6) Garoppolo, L.V. 7) *Stroud, Hou. 8) Mac Jones, N.E. 9) Lawrence, Jac. 10) R. Wilson, Den. 11) Burrow, Cin. 12) J. Allen, Buf. 13) Pickett, Pit. 14) Mahomes, K.C. 15) Minshew, Ind. 16) Z. Wilson, NY-J 17) *Richardson, Ind.  AFC / THIRD-DOWN PASSING Rank Player, Team 1) *Stroud, Hou. 2) Mahomes, K.C. 3) Burrow, Cin. 4) Jackson, Bal. 5) Herbert, LA-C 6) Tagovailoa, Mia. 7) Minshew, Ind. 8) Garoppolo, L.V. 9) R. Wilson, Den. 10) Lawrence, Jac. 11) Z. Wilson, NY-J 12) Watson, Cle. 13) J. Allen, Buf.	13 SING I	15  LEADE tt Cor 19 31 19 17 21 28 40 42 31 18 20 15 18 36 14  ERS tt Cor 42 31 24 23 21 19 23 24 24 23 30 27	17  RS   C   14   23   15   11   13   20   23   27   18   10   17   7   C   15   15   15   15   15   15   15	0mp% Y. 73.7 74.2 78.9 64.7 61.9 71.4 57.5 64.3 58.1 54.5 47.6 72.2 70.0 40.0 55.6 47.2 50.0 0mp% Y. 76.2 71.0 76.2 71.0 76.2 71.0 76.2 71.0 76.2 71.0 70.8 65.2 65.2 57.1 63.2 60.9 62.5 54.2 566.7 70.4	ards 182 267 142 142 172 217 342 262 193 204 85 148 132 103 63 205 59 ards 397 311 112 168 145 171 106 154 189 110 140 170 187	YPA 9.58 8.61 7.47 8.35 8.19 7.75 8.55 6.24 6.23 6.18 4.05 8.22 6.60 6.87 3.50 5.69 4.21  YPA 9.45 10.03 4.67 7.30 6.30 8.14 5.58 6.70 7.88 4.58 6.09 5.67 6.93	TD 2 2 1 2 2 1 1 1 0 0 0 0 1 0 0 TD 3 3 2 2 1 2 2 1 2 2 1 2 2 1 2 2 1 1 2 2 0 0 1 1 0 1 1 1 1	10.5 6.5 5.3 11.8 4.8 7.1 5.0 4.8 3.2 3.0 4.8 0.0 0.0 0.0 2.8 0.0 0.0 2.8 7.1 9.7 8.3 8.7 4.3 9.5 5.3 8.7 4.2 8.3 0.0 0.0 0.0 0.0 0.0 9.5 8.7 4.8 9.5 9.5 9.5 9.5 9.5 9.5 9.5 9.5 9.5 9.5	Int 0 0 0 0 0 0 0 0 0 0 0 0 0 0 0 0 0 0 0	Int% 0.0 0.0 0.0 0.0 0.0 0.0 0.0 0.0 0.0 0.	Rating 138.5 121.3 115.4 105.5 103.7 102.8 102.8 102.3 97.5 87.2 83.4 74.5 73.4 67.1 64.0 63.0 39.7 31.5  Rating 128.8 121.8 108.3 97.7 97.2 95.5 91.6 83.5 76.7 74.5 72.9 62.3
Tannehill, Ten.  Z. Wilson, NY-J  AFC / FOURTH-QUARTER PAS Rank Player, Team  1) Watson, Cle. 2) Herbert, LA-C 3) Jackson, Bal. 4) Tagovailoa, Mia. 5) Tannehill, Ten. 6) Garoppolo, L.V. 7) *Stroud, Hou. 8) Mac Jones, N.E. 9) Lawrence, Jac. 10) R. Wilson, Den. 11) Burrow, Cin. 12) J. Allen, Buf. 13) Pickett, Pit. 14) Mahomes, K.C. 15) Minshew, Ind. 16) Z. Wilson, NY-J 17) *Richardson, Ind.  AFC / THIRD-DOWN PASSING Rank Player, Team 1) *Stroud, Hou. 2) Mahomes, K.C. 3) Burrow, Cin. 4) Jackson, Bal. 5) Herbert, LA-C 6) Tagovailoa, Mia. 7) Minshew, Ind. 8) Garoppolo, L.V. 9) R. Wilson, Den. 10) Lawrence, Jac. 11) Z. Wilson, NY-J 12) Watson, Cle. 13) J. Allen, Buf. 14) Pickett, Pit.	13 SING I	15  LEADE  tt Coi  19  31  19  17  21  28  40  42  31  18  20  15  18  36  14  ERS  tt Coi  42  31  24  23  21  19  23  24  24  23  30  27  31	17  RS   C   14   23   15   11   13   20   23   27   18   10   17   7   C   15   15   15   15   15   15   15	0mp% Y. 73.7 74.2 78.9 64.7 61.9 71.4 57.5 64.3 58.1 54.6 72.2 70.0 40.0 55.6 47.2 50.0 0mp% Y. 76.2 71.0 76.2 71.0 65.2 65.2 65.2 57.1 63.2 60.9 62.5 56.7 70.4 45.2	ards 182 267 142 142 172 217 342 262 193 204 85 148 132 103 63 205 59 ards 397 311 112 168 145 171 106 154 189 110 170 187 269	YPA 9.58 8.61 7.47 8.35 8.19 7.75 8.55 6.24 6.23 6.18 4.05 8.22 6.60 6.87 3.50 5.69 4.21  YPA 9.45 10.03 4.67 7.30 6.30 8.14 5.58 6.70 7.88 4.58 6.09 5.67 6.93 8.68	TD 2 2 1 2 2 1 1 1 0 0 0 0 1 0 0 TD 3 3 2 2 1 2 1 2 2 1 2 1 1 2 1 2 1 1 2 1 1 2 1	10.5 6.5 5.3 11.8 4.8 7.1 5.0 4.8 3.2 3.0 4.8 0.0 0.0 0.0 0.0 0.0 2.8 0.0 TD% 7.1 9.7 8.3 8.7 4.3 9.5 8.7 4.3 9.5 8.7 4.2 8.3 0.0 0.0 0.0 0.0 0.0 0.0 0.0 0	Int 0 0 0 1 0 0 0 0 0 0 0 0 0 0 0 0 0 0 0	Int% 0.0 0.0 0.0 0.0 0.0 0.0 0.0 0.0 0.0 0.	Rating 138.5 121.3 115.4 105.5 103.7 102.8 102.8 102.3 97.5 87.2 83.4 74.5 73.4 67.1 64.0 63.0 39.7 31.5  Rating 128.8 121.8 108.3 97.7 97.2 95.5 91.6 83.5 76.7 74.5 72.9 62.3 59.7
Tannehill, Ten.  Z. Wilson, NY-J  AFC / FOURTH-QUARTER PAS Rank Player, Team  1) Watson, Cle. 2) Herbert, LA-C 3) Jackson, Bal. 4) Tagovailoa, Mia. 5) Tannehill, Ten. 6) Garoppolo, L.V. 7) *Stroud, Hou. 8) Mac Jones, N.E. 9) Lawrence, Jac. 10) R. Wilson, Den. 11) Burrow, Cin. 12) J. Allen, Buf. 13) Pickett, Pit. 14) Mahomes, K.C. 15) Minshew, Ind. 16) Z. Wilson, NY-J 17) *Richardson, Ind.  AFC / THIRD-DOWN PASSING Rank Player, Team 1) *Stroud, Hou. 2) Mahomes, K.C. 3) Burrow, Cin. 4) Jackson, Bal. 5) Herbert, LA-C 6) Tagovailoa, Mia. 7) Minshew, Ind. 8) Garoppolo, L.V. 9) R. Wilson, Den. 10) Lawrence, Jac. 11) Z. Wilson, NY-J 12) Watson, Cle. 13) J. Allen, Buf.	13 SING I	15  LEADE  tt Con  19  31  19  17  21  28  40  42  331  33  21  18  20  15  18  36  14  ERS  tt Con  42  31  22  31  22  31  32  31  33  36  37  38  38	17  RS   C   14   23   15   11   13   20   23   27   18   14   6   10   17   7   C   22   17   15   15   15   15   15   15   15	0mp% Y. 73.7 74.2 78.9 64.7 61.9 71.4 57.5 64.3 58.1 54.5 47.6 72.2 70.0 40.0 55.6 47.2 50.0 0mp% Y. 76.2 71.0 76.2 71.0 76.2 71.0 76.2 71.0 76.2 71.0 70.8 65.2 65.2 57.1 63.2 60.9 62.5 54.2 566.7 70.4	ards 182 267 142 142 172 217 342 262 193 204 85 148 132 103 63 205 59 ards 397 311 112 168 145 171 106 154 189 110 140 170 187	YPA 9.58 8.61 7.47 8.35 8.19 7.75 8.55 6.24 6.23 6.18 4.05 8.22 6.60 6.87 3.50 5.69 4.21  YPA 9.45 10.03 4.67 7.30 6.30 8.14 5.58 6.70 7.88 4.58 6.09 5.67 6.93	TD 2 2 1 2 2 1 1 1 0 0 0 0 1 0 0 TD 3 3 2 2 1 2 2 1 2 2 1 2 2 1 2 2 1 1 2 2 0 0 1 1 0 1 1 1 1	10.5 6.5 5.3 11.8 4.8 7.1 5.0 4.8 3.2 3.0 4.8 0.0 0.0 0.0 2.8 0.0 0.0 2.8 7.1 9.7 8.3 8.7 4.3 9.5 5.3 8.7 4.2 8.3 0.0 0.0 0.0 0.0 0.0 9.5 8.7 4.8 9.5 9.5 9.5 9.5 9.5 9.5 9.5 9.5 9.5 9.5	Int 0 0 0 0 0 0 0 0 0 0 0 0 0 0 0 0 0 0 0	Int% 0.0 0.0 0.0 0.0 0.0 0.0 0.0 0.0 0.0 0.	Rating 138.5 121.3 115.4 105.5 103.7 102.8 102.8 102.3 97.5 87.2 83.4 74.5 73.4 67.1 64.0 63.0 39.7 31.5  Rating 128.8 121.8 108.3 97.7 97.2 95.5 91.6 83.5 76.7 74.5 72.9 62.3

AFC	/ LEADING RUSHERS					
Rank	Player, Team	Att	Yards	Avg	Long	TD
1)	Cook, Buf.	44	267	6.1	36	0
2)	Mostert, Mia.	41	240	5.9	43t	6
3)	Moss, Ind.	48	210	4.4	24	1
4)	*Achane, Mia.	19	208	10.9	67t	2
5)	Etienne, Jac.	49	205	4.2	26t	1
6)	Jackson, Bal. (QB)	32	193	6.0	16	2
7)	Chubb, Cle.	28	170	6.1	20	0
8)	Henry, Ten.	51	163	3.2	23	1
9)	J. Ford, Cle.	41	160	3.9	69	1
10)	Pacheco, K.C.	35	155	4.4	31	1
11)	Bre. Hall, NY-J	26	154	5.9	83	0
12)	Edwards, Bal.	29	145	5.0	20	1
13)	Kelley, LA-C	40	142	3.6	15	1
14)	Harris, Pit.	35	139	4.0	24	0
15)	J. Williams, Den.	36	138	3.8	16	0
-	Stevenson, N.E.	46		2.9		1
17)	Elliott, N.E.	28	122	4.4	14	0
18)	Ekeler, LA-C	16	117	7.3	55	1
	Mixon, Cin.	26	115	4.4	22	0
20)	Jacobs, L.V.	45	108	2.4		0
21)	Mahomes, K.C. (QB)	16	103	6.4	16	0
22)	Pierce, Hou.	40	100	2.5	10	1
23)	J. Allen, Buf. (QB)	12	89	7.4	23	1
24)	Watson, Cle. (QB)	15	83			1
	*Spears, Ten.	15	82	5.5	17	0
26)	Edwards-Helaire, K.C.	22	77	3.5	16	1
27)	*Richardson, Ind. (QB)	13	75	5.8	18t	3
28)	Singletary, Hou.	20	70	3.5	14	0
29)	*Brooks, Mia.	9	66	7.3	52	0
30)	Lawrence, Jac. (QB)	15	59	3.9	18	0

# AFC / THIRD-AND-ONE RUSHING LEADERS Rank Player, Team Att FD Pct

Rank	Player, Team	Att	FD	Pct
1t)	Moss, Ind.	4	4	100.0
1t)	Bryant, Cle.	2	2	100.0
1t)	Harris, Pit.	2	2	100.0
1t)	Jackson, Bal.	2	2	100.0
1t)	J. Allen, Buf.	1	1	100.0
1t)	Beck, Hou.	1	1	100.0
1t)	*Bigsby, Jac.	1	1	100.0
1t)	Michael Carter, NY-J	1	1	100.0
1t)	Ekeler, LA-C	1	1	100.0
1t)	Elliott, N.E.	1	1	100.0
1t)	Harris, Buf.	1		100.0
1t)	Hill, Bal.	1	1	100.0
1t)	Lawrence, Jac.	1	1	100.0
1t)	Mostert, Mia.	1	1	100.0
1t)	Pacheco, K.C.	1	1	100.0
1t)	Pierce, Hou.	1	1	100.0
1t)	*Stroud, Hou.	1	1	100.0
1t)	J. Williams, Den.	1		100.0
1t)	R. Wilson, Den.	1	1	100.0
20t)	Edwards, Bal.	4		75.0
20t)	Stevenson, N.E.	4		75.0
22t)	Mac Jones, N.E.	3		66.7
22t)	Kelley, LA-C	3		66.7
22t)	Mixon, Cin.	3	2	66.7
25t)	Etienne, Jac.	2		
25t)	Pickett, Pit.	2	1	50.0

WEEK	3 / IHROUGH SUNDAI, SEPIEM	DER 25	E, 202	<u> </u>		
AFC	/ LEADERS IN RECEPTIONS					
	Player, Team	Rec	Yards	Ava	Long	TD
	K. Allen, LA-C	32		12.6	_	2
	T. Hill, Mia.	25		16.5		4
	Adams, L.V.	25		12.9		
	Diggs, Buf.	25		11.2		
2t)	Pittman, Ind.	25		9.2		1
	*Flowers, Bal.	21		9.0		
7)	M. Williams, LA-C	19		13.1		
	Engram, Jac. (TE)	18		9.6		
	Cooper, Cle.	17		14.3		
	Sutton, Den.	17		11.1		
-	Kirk, Jac.	16		10.8		
	Meyers, L.V.	16		10.4		
	N. Collins, Hou.	15		17.3		
	*Dell, Hou.	15		16.7		
	Woods, Hou.	15		11.0		
	Moore, Cle.	15		8.5		0
	*Downs, Ind.	15		8.3		0
	Hopkins, Ten.	14		10.9		0
	Bourne, N.E.			9.9		
	Pickens, Pit.	13		18.3		
-	Ridley, Jac.	13		13.3		1
	Henry, N.E. (TE)	13		9.6		2
	G. Wilson, NY-J	12		13.8		
	Warren, Pit. (RB)	12		8.4		0
		11		9.1		
	A. Robinson, Pit. Everett, LA-C (TE)	11		8.9		0
	Kelce, K.C. (TE)	11				
				8.6		
	Etienne, Jac. (RB)	11		7.2		
	*Kincaid, Buf. (TE)	11	72			0
	*Rice, K.C.	10		10.8		1
	Jacobs, L.V. (RB)	10		9.2		
	Njoku, Cle. (TE)	10	92			0
	Mostert, Mia. (RB)	10	79			
	Stevenson, N.E. (RB)	10	77			
	Chase, Cin.	10	70			
	Cook, Buf. (RB)	10	67			0
30t)	Smith-Schuster, N.E.	10	66	6.6	15	0
	/ RECEIVING YARDAGE LEADERS		_		_	
	Player, Team		Rec			
1)	T. Hill, Mia.	412		16.5	54t	4
2)	K. Allen, LA-C	402			42	2
3)	Adams, L.V.	322			32t	3
4)		279			30	1
5)	N. Collins, Hou.	260		17.3		1
6)		251		16.7		
7)	M. Williams, LA-C	249	19	13.1	49t	1

Kank	riayer, ream	Tarus	Kec	Avg	попа	יבו
1)	T. Hill, Mia.	412	25	16.5	54t	4
2)	K. Allen, LA-C	402	32	12.6	42	2
3)	Adams, L.V.	322	25	12.9	32t	3
4)	Diggs, Buf.	279	25	11.2	30	1
5)	N. Collins, Hou.	260	15	17.3	32	1
6)	*Dell, Hou.	251	15	16.7	68t	2
7)	M. Williams, LA-C	249	19	13.1	49t	1
8)	Cooper, Cle.	243	17	14.3	43t	1
9)	Pickens, Pit.	238	13	18.3	71t	1
10)	Pittman, Ind.	230	25	9.2	39t	1
11)	*Mims, Den.	195	7	27.9	60t	1
12)	Sutton, Den.	189	17	11.1	25	2
13)	*Flowers, Bal.	188	21	9.0	52	0
14t)	Engram, Jac. (TE)	173	18	9.6	28	0
14t)	Kirk, Jac.	173	16	10.8	45	1
14t)	Ridley, Jac.	173	13	13.3	29	1
17)	Meyers, L.V.	166	16	10.4	21	2
18t)	G. Wilson, NY-J	165	12	13.8	68t	2
18t)	Woods, Hou.	165	15	11.0	25	0
20)	Waddle, Mia.	164	8	20.5	35	0
21)	Davis, Buf.	159	9	17.7	40	2
22)	Ju. Watson, K.C.	158	7	22.6	37	0
23)	Hopkins, Ten.	153	14	10.9	26	0
24)	Bourne, N.E.	139	14	9.9	19t	2
25)	Moore, Cle.	128	15	8.5	33	0

WEEK 3 / THROUGH SUNDAY, SEPTEMBER 24, 2023

WEEK 3 / THROUGH SUNDAY, SEPT.	EMBER A	2 <b>4,</b> 202	<u>3</u>		
AFC / THIRD-DOWN RECEIVING LE	ADERS				
Rank Player, Team	Rec	Yards	Avg L	ong 1	.D
1t) Diggs, Buf.	8	83	10.4	30	1
1t) Woods, Hou.	8	71	8.9	19	0
1t) Pittman, Ind.	8	60	7.5	13	0
4t) N. Collins, Hou.	7	143	20.4	32	1
4t) *Dell Hou	7	126	18 0	68±	1

	Diggs, bui.	O	0.5	10. <del>1</del>	50	
1t)	Woods, Hou.	8	71	8.9	19	0
1t)	Pittman, Ind.	8	60	7.5	13	0
4t)	N. Collins, Hou.	7	143	20.4	32	1
4t)	*Dell, Hou.	7	126	18.0	68t	1
4t)	Adams, L.V.	7	91	13.0	19	1
4t)	K. Allen, LA-C	7	86	12.3	25	0
8t)	Hopkins, Ten.	6	76	12.7	26	0
8t)	*Flowers, Bal.	6	65	10.8	21	0
10t)	T. Hill, Mia.	5	74	14.8	47	1
10t)	Berrios, Mia.	5	70	14.0	22	0
10t)	Warren, Pit. (RB)	5	66	13.2	30	0
10t)	*Downs, Ind.	5	47	9.4	12	0
10t)	McKinnon, K.C. (RB)	5	44	8.8	11	0
	McKinnon, K.C. (RB)  I. Smith, Cin. (TE)	5 <b>5</b>		8.8 <b>5.4</b>		0 <b>0</b>
<u>10t)</u>				5.4	8	
<b>10t)</b> 16t)	I. Smith, Cin. (TE)	5	27	<b>5.4</b> 19.8	<b>8</b>	0
10t) 16t) 16t)	I. Smith, Cin. (TE) Pickens, Pit.	<b>5</b>	<b>27</b> 79	5.4 19.8 12.8	32 18	0
10t) 16t) 16t) 16t)	I. Smith, Cin. (TE) Pickens, Pit. Cooper, Cle.	5 4 4	79 51 45	5.4 19.8 12.8	32 18 18	<b>0</b> 0 0
10t) 16t) 16t) 16t) 16t)	Pickens, Pit. Cooper, Cle. Agholor, Bal.	5 4 4 4	79 51 45	5.4 19.8 12.8 11.3 9.3	32 18 18 15	0 0 0 1
10t) 16t) 16t) 16t) 16t)	Pickens, Pit. Cooper, Cle. Agholor, Bal. Kelce, K.C. (TE)	5 4 4 4 4	79 51 45 37 37	5.4 19.8 12.8 11.3 9.3	32 18 18 15 16	0 0 0 1 2 0
10t) 16t) 16t) 16t) 16t) 16t) 16t)	Pickens, Pit. Cooper, Cle. Agholor, Bal. Kelce, K.C. (TE) Moore, Cle.	5 4 4 4 4 4	79 51 45 37 37	5.4 19.8 12.8 11.3 9.3 9.3	8 32 18 18 15 16 <b>16</b>	0 0 1 2 0 2
10t) 16t) 16t) 16t) 16t) 16t) 16t) 16t)	Pickens, Pit. Cooper, Cle. Agholor, Bal. Kelce, K.C. (TE) Moore, Cle. Higgins, Cin.	5 4 4 4 4 4 4	79 51 45 37 37 34	5.4 19.8 12.8 11.3 9.3 9.3 8.5	8 32 18 18 15 16 16 13	0 0 0 1 2 0 <b>2</b>
10t) 16t) 16t) 16t) 16t) 16t) 16t) 16t)	Pickens, Pit. Cooper, Cle. Agholor, Bal. Kelce, K.C. (TE) Moore, Cle. Higgins, Cin. Chase, Cin.	5 4 4 4 4 4 4 4	27 79 51 45 37 37 34 33	5.4 19.8 12.8 11.3 9.3 9.3 8.5 8.3	8 32 18 18 15 16 <b>16</b> <b>13</b>	0 0 1 2 0 2
10t) 16t) 16t) 16t) 16t) 16t) 16t) 16t) 16	Pickens, Pit. Cooper, Cle. Agholor, Bal. Kelce, K.C. (TE) Moore, Cle. Higgins, Cin. Chase, Cin.	5 4 4 4 4 4 4 4	27 79 51 45 37 37 34 33	5.4 19.8 12.8 11.3 9.3 9.3 8.5 8.3 7.0	8 32 18 18 15 16 <b>16</b> <b>13</b> 13 9	0 0 0 1 2 0 2 0

AFC	/ LEADING SCORERS, NONKICKER	25					
	Player, Team		Rush	Rec	Ret	X2	Pts
1)		7	6	1	0	0	42
	*Achane, Mia. (RB)	4	2	2	0	0	24
2t)		4	0		0		24
4)		3	1	2	0	1	20
5t)		3	0	3	0	0	18
	Parham, LA-C (TE)	3	0	3	0	0	18
	*Richardson, Ind. (QB)	3	3	0	0	0	18
8t)	K. Allen, LA-C (WR)	2	0	2	0	0	12
8t)	*Bigsby, Jac. (RB)	2	2	0	0	0	12
8t)	Bourne, N.E. (WR)	2	0	2	0	0	12
8t)	Davis, Buf. (WR)	2	0	2	0	0	12
	*Dell, Hou. (WR)	2	0	2	0	0	12
	Freiermuth, Pit. (TE)	2	0	2	0	0	12
	Henry, N.E. (TE)	2	0	2	0	0	12
	Higgins, Cin. (WR)	2	0	2	0	Ö	12
8t)	Hill, Bal. (RB)	2	2	0	0	0	12
8t)	Jackson, Bal. (QB)	2	2	0	0	0	12
8t)	Johnson, Den. (WR)	2	0	2	0	0	12
8t)	Kelce, K.C. (TE)	2	0	2	0	0	12
8t)	McKinnon, K.C. (RB)	2	0	2	0	0	12
8t)	Meyers, L.V. (WR)	2	0	2	0	0	12
		2	0	1	1	0	12
8t)		2	1		0	0	12
	Murray, Buf. (RB)	2	2	0	0	0	12
	Sutton, Den. (WR)	2	0	2	0	0	12
8t)		2	0	2	0		12
	Watson, Cle. (QB)	1	1	0	0	2	10
AFC	/ LEADING SCORERS, KICKERS						
	Player, Team	PA	Т	FG	Pct	Long	Pts
1)	Bass, Buf.			- 0 / 7 1		_	31
2)			6 8				30
3)	J. Sanders, Mia.		17 4				28
	Folk, Ten.			,			
5)	Gay, Ind.			/ 6 1			
6)	Hopkins, Cle.			/ 8			
	Butker, K.C.			/ 5 1			
7t)	Dicker, LA-C			/ 6			
				/ 6			
9t)	McManus, Jac.			/ 7			21
	Boswell, Pit.			/ 5 1			20
	Tucker, Bal.			,		50	19
	*Ryland, N.E.			/ 5		51	14
	Zuerlein, NY-J			, <u> </u>			14
	Carlson, L.V.			/ 3 1			13
	McPherson, Cin.			/ 3			9
	Seibert, NY-J			/ 1 1			4
AFC	/ TOUCHBACKS ON KICKOFFS						
	Player, Team	T	В				

Rank	Player, Team	TB
1t)	Dicker, LA-C	17
1t)	J. Sanders, Mia.	17
3)	Butker, K.C.	16
4t)	Bass, Buf.	15
4t)	Tucker, Bal.	15
6)	Boswell, Pit.	14
7)	Lutz, Den.	13
8t)	Gay, Ind.	12
8t)	Hopkins, Cle.	12
10t)	Fairbairn, Hou.	9
10t)	McManus, Jac.	9
10t)	*Ryland, N.E.	9
13)	Carlson, L.V.	8
14)	McPherson, Cin.	7
<u>15t)</u>	Folk, Ten.	6
15t)	Zuerlein, NY-J	6
17)	Bailey, Mia.	4
18t)	Morstead, NY-J	2
18t)	Seibert, NY-J	2

# AFC / MOST YARDS FROM SCRIMMAGE

			Total		Rus	shing	J	Rece	eivir	ng
	Player, Team		Att+Rec	_		Att	Avg			_
1)	T. Hill, Mia. (WR)	412	_	16.5	0	0		412		16.5
2)	K. Allen, LA-C (WR)	408	34	12.0	6	2	3.0	402	32	12.6
3)	Cook, Buf. (RB)	334		6.2	267	44	6.1	67	10	6.7
4)	Adams, L.V. (WR)	322	_	12.9	0	0		322	25	12.9
5)	Mostert, Mia. (RB)	319	51	6.3	240	41	5.9	79	10	7.9
6)	Etienne, Jac. (RB)	284	60	4.7	205	49	4.2	79	11	7.2
7)	Diggs, Buf. (WR)	279	25	11.2	0	0		279	25	11.2
8)	N. Collins, Hou. (WR)	260	15	17.3	0	0		260	15	17.3
9t)	Moss, Ind. (RB)	252	54	4.7	210	48	4.4	42	6	7.0
9t)	M. Williams, LA-C (WR)	252	20	12.6	3	1	3.0	249	19	13.1
11)	*Dell, Hou. (WR)	251	15	16.7	0	0		251	15	16.7
12)	Cooper, Cle. (WR)	243	17	14.3	0	0		243	17	14.3
13)	*Achane, Mia. (RB)	242	24	10.1	208	19	10.9	34	5	6.8
14)	Pickens, Pit. (WR)	238	13	18.3	0	0		238	13	18.3
15)	Henry, Ten. (RB)	234	56	4.2	163	51	3.2	71	5	14.2
16)	Pittman, Ind. (WR)	230	25	9.2	0	0		230	25	9.2
17)	J. Ford, Cle. (RB)	218	46	4.7	160	41	3.9	58	5	11.6
18)	Stevenson, N.E. (RB)	211	56	3.8	134	46	2.9	77	10	7.7
19)	*Mims, Den. (WR)	208	10	20.8	13	3	4.3	195	7	27.9
20)	*Flowers, Bal. (WR)	205	25	8.2	17	4	4.3	188	21	9.0
21)	Pacheco, K.C. (RB)	202	42	4.8	155	35	4.4	47	7	6.7
22)	Jacobs, L.V. (RB)	200	55	3.6	108	45	2.4	92	10	9.2
23)	Jackson, Bal. (QB)	193	32	6.0	193	32	6.0	0	0	
24)	Chubb, Cle. (RB)	191	32	6.0	170	28	6.1	21	4	5.3
25)	Sutton, Den. (WR)	189	17	11.1	0	0		189	17	11.1
26)	Bre. Hall, NY-J (RB)	183	28	6.5	154	26	5.9	29	2	14.5
27)	J. Williams, Den. (RB)	180	44	4.1	138	36	3.8	42	8	5.3

# AFC / LEADERS IN FIRST DOWNS

Rank	Player, Team	Rush	Rec	Tot
1)	T. Hill, Mia. (WR)	0	21	21
2t)	Adams, L.V. (WR)	0	18	18
2t)	K. Allen, LA-C (WR)	1	17	18
4t)	Cook, Buf. (RB)	12	3	15
4t)	Moss, Ind. (RB)	14	1	15
6t)	Diggs, Buf. (WR)	0	14	14
6t)	Jackson, Bal. (QB)	14	0	14
6t)	Mostert, Mia. (RB)	13	1	14
9t)	Cooper, Cle. (WR)	0	12	12
9t)	Etienne, Jac. (RB)	9	3	12
9t)	Kelley, LA-C (RB)	12	0	12
9t)	Pacheco, K.C. (RB)	11	1	12
9t)	Stevenson, N.E. (RB)	8	4	12
14t)	Pittman, Ind. (WR)	0	11	11
14t)	Woods, Hou. (WR)	0	11	11
16t)	N. Collins, Hou. (WR)	0	10	10
16t)	*Dell, Hou. (WR)	0	10	10
16t)	Edwards, Bal. (RB)	10	0	10
16t)	Henry, Ten. (RB)	9	1	10
16t)	Jacobs, L.V. (RB)	6	4	10
21t)	*Achane, Mia. (RB)	6	3	9
21t)	Chubb, Cle. (RB)	8	1	9
21t)	Davis, Buf. (WR)	0	9	9
21t)	Hopkins, Ten. (WR)	0	9	<b>9</b>
21t)	Sutton, Den. (WR)	0	9	9
21t)	M. Williams, LA-C (WR)	0	9	9

# AFC / LEADING PUNTERS

AFC.	/ HEADING FUNIERS												
										Opp	Ret	In	Net
Rank	Player, Team	No	Yards	Lg	Avg	TB	Blk	Dwn	OB	Ret	Yds	20	Avg
1)	Stonehouse, Ten.	15	787	74	52.5	3	0	0	4	8	80	5	43.1
2)	A. Cole, L.V.	9	460	60	51.1	1	0	1	1	2	5	3	48.3
3)	Stout, Bal.	14	695	67	49.6	1	0	2	0	5	153	5	37.3
4)	Townsend, K.C.	10	495	58	49.5	0	0	3	1	3	21	5	47.4
5)	Morstead, NY-J	17	825	58	48.5	2	0	0	2	5	43	4	43.6
6)	Harvin, Pit.	19	897	63	47.2	2	0	4	3	8	85	8	40.6
7)	Bojorquez, Cle.	15	708	66	47.2	1	0	0	5	5	51	6	42.5
8)	Cooke, Jac.	12	560	57	46.7	1	0	1	2	5	28	7	42.7
9)	Dixon, Den.	10	448	61	44.8	0	0	1	1	5	39	4	40.9
10)	Sanchez, Ind.	17	753	54	44.3	0	0	3	3	8	123	5	37.1
11)	*Baringer, N.E.	17	740	65	43.5	1	0	1	2	8	96	10	36.7
12)	*Zentner, Hou.	11	476	54	43.3	2	0	1	2	1	0	1	39.6
13)	Scott, LA-C	12	491	62	40.9	1	0	2	0	2	11	5	38.3
14)	*Robbins, Cin.	13	529	54	40.7	1	0	0	2	4	17	3	37.8

# AFC / LEADING PUNTERS, NET AVERAGE

										Opp	Ret	In	Net
Rank	Player, Team	No	Yards	Lg	Avg	TB	Blk	Dwn	OB	Ret	Yds	20	Avg
1)	A. Cole, L.V.	9	460	60	51.1	1	0	1	1	2	5	3	48.3
2)	Townsend, K.C.	10	495	58	49.5	0	0	3	1	3	21	5	47.4
3)	Morstead, NY-J	17	825	58	48.5	2	0	0	2	5	43	4	43.6
4)	Stonehouse, Ten.	15	787	74	52.5	3	0	0	4	8	80	5	43.1
5)	Cooke, Jac.	12	560	57	46.7	1	0	1	2	5	28	7	42.7
6)	Bojorquez, Cle.	15	708	66	47.2	1	0	0	5	5	51	6	42.5
7)	Dixon, Den.	10	448	61	44.8	0	0	1	1	5	39	4	40.9
8)	Harvin, Pit.	19	897	63	47.2	2	0	4	3	8	85	8	40.6
9)	*Zentner, Hou.	11	476	54	43.3	2	0	1	2	1	0	1	39.6
10)	Scott, LA-C	12	491	62	40.9	1	0	2	0	2	11	5	38.3
11)	*Robbins, Cin.	13	529	54	40.7	1	0	0	2	4	17	3	37.8
12)	Stout, Bal.	14	695	67	49.6	1	0	2	0	5	153	5	37.3
13)	Sanchez, Ind.	17	753	54	44.3	0	0	3	3	8	123	5	37.1
14)	*Baringer, N.E.	17	740	65	43.5	1	0	1	2	8	96	10	36.7

# AFC / PUNT RETURN LEADERS

Rank	Player, Team	Ret	FC	Yards	Avg	Long	TD
1)	*C. Jones, Cin.	4	1	105	26.3	81t	1
2)	*Gipson, NY-J	7	5	112	16.0	65t	1
3)	Agnew, Jac.	4	3	63	15.8	48	0
4)	McKenzie, Ind.	5	6	68	13.6	32	0
5)	*D. Davis, LA-C	5	0	66	13.2	20	0
6)	Berrios, Mia.	5	6	57	11.4	18	0
7)	Duvernay, Bal.	5	4	47	9.4	31	0
8)	Carter, L.V.	5	0	44	8.8	16	0
9)	*K. Jackson, Ten.	6	3	48	8.0	14	0
10)	*Douglas, N.E.	4	2	26	6.5	12	0
11)	Austin, Pit.	4	3	21	5.3	14	0
12)	Peoples-Jones, Cle.	5	5	26	5.2	13	0
13)	James, K.C.	6	2	24	4.0	9	0

### AFC / KICKOFF RETURN LEADERS

Rank	Player, Team	Ret	Yards	Avg	Long	TD
1)	*Mims, Den.	4	176	44.0	99t	1
2)	*Gipson, NY-J	4	101	25.3	30	0
3)	Agnew, Jac.	4	92	23.0	33	0

AFC	/ LEADERS IN INTERCEPTIONS					
Rank	Player, Team	Int	Yards	Avg	Long	TD
1)	Whitehead, NY-J	3	0	0.0	0	0
2t)	Milano, Buf.	2	16	8.0	13	0
2t)	Bernard, Buf.	2	0	0.0	0	0
2t)	Wallace, Pit.	2	0	0.0	0	0
5t)	Stone, Bal.	1	36	36.0	36	0
5t)	T. Brown, Ind.	1	34	34.0	34	0
5t)	Epenesa, Buf.	1	32	32.0	32t	1
5t)	Highsmith, Pit.	1	30	30.0	30t	1
5t)	D. Hill, Cin.	1	20	20.0	20	0
5t)	Edwards, K.C.	1	16	16.0	16	0
5t)	Hooker, Ten.	1		10.0		0
5t)	Jackson, LA-C	1		9.0		0
5t)	Ogbah, Mia.	1		5.0		0
5t)	T. White, Buf.	1		2.0		0
5t)	Hyde, Buf.	1	1	1.0	1	0
5t)	Ty. Campbell, Jac.	1	0	0.0	0	0
5t)	Cashman, Hou.	1	0	0.0	0	0
5t)	Cisco, Jac.	1	0	0.0	0	0
5t)	Delpit, Cle.	1	0	0.0	0	0
5t)	*Gonzalez, N.E.	1	0	0.0	0	0
5t)	Howard, Mia.	1	0	0.0	0	0
5t)	K. Jackson, Den.	1	0	0.0	0	0
5t)	Murray, LA-C	1	0	0.0	0	0
5t)	St. Nelson, Hou.	1	0	0.0	0	0
5t)	Peterson, Pit.	1	0	0.0	0	0

# AFC / LEADERS IN SACKS

AI C	/ HEADERD IN DACKD	
Rank	Player, Team	Sacks
1)	T. Watt, Pit. (LB)	6.0
2)	Garrett, Cle. (DE)	4.5
3)	Judon, N.E. (LB)	4.0
4t)	Autry, Ten. (DT)	3.5
4t)	Floyd, Buf. (DE)	3.5
6t)	Allen, Jac. (LB)	3.0
6t)	Bosa, LA-C (LB)	3.0
6t)	Hamilton, Bal. (DB)	3.0
6t)	Paye, Ind. (DE)	3.0
10t)	Danna, K.C. (DE)	2.5
10t)	Ch. Jones, K.C. (DE)	2.5
12t)	Bernard, Buf. (LB)	2.0
12t)	Bryan, Ind. (DT)	2.0
12t)	Buckner, Ind. (DT)	2.0
	Cooper, Den. (LB)	2.0
12t)	Crosby, L.V. (DE)	2.0
12t)	Ebukam, Ind. (DE)	2.0
12t)	Fox, LA-C (DE)	2.0
12t)	Golden, Pit. (LB)	2.0
12t)	Jefferson, NY-J (DE)	2.0
12t)	Karlaftis, K.C. (DE)	2.0
12t)	Oliver, Buf. (DT)	2.0
12t)	Simmons, Ten. (DT)	2.0
12t)	*Tuipulotu, LA-C (LB)	2.0
25t)	Clowney, Bal. (LB)	1.5
25t)	D. Jones, Buf. (DE)	1.5
25t)	Key, Ten. (LB)	1.5
25t)	Okoronkwo, Cle. (DE)	1.5
25t)	Smith, Bal. (LB)	1.5

WEEK 3 / THROUGH SUNDAY, SEPTEMBER 24, 2023

AFC / FU	BLE RECOVERIES
----------	----------------

AFC .	/ FUMBLE RECOVERIES			
Rank	Player, Team	TotRec	OffRec	DefRec
1)	Tagovailoa, Mia.	3	3	0
2t)	Jackson, Bal.	2	2	0
2t)	Paye, Ind.	2	0	2
2t)	T. Watt, Pit.	2	0	2
5t)	J. Allen, Buf.	1	1	0
5t)	K. Allen, LA-C	1	1	0
5t)	Awuzie, Cin.	1	0	1
5t)	Bernard, Buf.	1	0	1
5t)	*Bigsby, Jac.	1	1	0
5t)	Blackson, Jac.	1	0	1
5t)	*Brents, Ind.	1	0	1
5t)	Buckner, Ind.	1	0	1
5t)	Carter, L.V.	1	1	0
5t)	Cashman, Hou.	1	0	1
5t)	Cook, K.C.	1	0	1
5t)	*Dell, Hou.	1	1	0
5t)	Delpit, Cle.	1	0	1
5t)	Elliott, Mia.	1	0	1
5t)	Garoppolo, L.V.	1	1	0
5t)	Gay, K.C.	1	0	1
5t)	Gilman, LA-C	1	0	1
5t)	Bre. Hall, NY-J	1	1	0
5t)	Henry, Ten.	1	1	0
5t)	Herbert, LA-C	1	1	0
5t)	Hooker, Ten.	1	0	1
5t)	Mar. Jones, N.E.	1	0	1
5t)	T. Jones, Jac.	1	0	1
5t)	Kazee, Pit.	1	0	1
5t)	Kohou, Mia.	1	0	1
5t)	Lawrence, Jac.	1	1	0
5t)	Lloyd, Jac.	1	0	1
5t)	Mahomes, K.C.	1	1	0
5t)	Moore, Cle.	1	1	0
5t)	Murphy-Bunting, Ten.	1	0	1
5t)	Ogunjobi, Pit.	1	0	1
5t)	Oluokun, Jac.	1	0	1
5t)	Peoples-Jones, Cle.	1	1	0
	Pierce, Bal.	1	0	1
5t)	Pittman, Ind.	1	1	0
5t)	Rapp, Buf.	1	0	1
5t)	Sneed, K.C.	1	0	1
5t)	Stewart, Hou.	1	0	1
5t)	*Stroud, Hou.	1	1	0
5t)	Toney, K.C.	1	1	0
5t)	Van Ginkel, Mia.	1	0	1
5t)	Watson, Cle.	1	1	0
5t)	N. Williams, LA-C	1	0	1
5t)	Quinn. Williams, NY-J	1	0	1
5t)	Zeitler, Bal.	1	1	0
コレノ	actet, pat.	1	1	U

AFC	/	OFFENSIVE	FUMBLE	RECOVERIES
-----	---	-----------	--------	------------

Rank	Player, Team	Ret	Yards	Avg	Long	TD
1)	Tagovailoa, Mia.	3	0	0.0	0	0
2)	Jackson, Bal.	2	0	0.0	0	0
3t)	J. Allen, Buf.	1	0	0.0	0	0
3t)	K. Allen, LA-C	1	0	0.0	0	0
3t)	Carter, L.V.	1	0	0.0	0	0
3t)	*Dell, Hou.	1	0	0.0	0	0
3t)	Garoppolo, L.V.	1	0	0.0	0	0
3t)	Bre. Hall, NY-J	1	0	0.0	0	0
3t)	Henry, Ten.	1	0	0.0	0	0
3t)	Herbert, LA-C	1	0	0.0	0	0
3t)	Lawrence, Jac.	1	0	0.0	0	0
3t)	Mahomes, K.C.	1	0	0.0	0	0
3t)	Moore, Cle.	1	0	0.0	0	0
3t)	Peoples-Jones, Cle.	1	0	0.0	0	0
3t)	Pittman, Ind.	1	0	0.0	0	0
3t)	*Stroud, Hou.	1	0	0.0	0	0
3t)	Toney, K.C.	1	0	0.0	0	0
3t)	Watson, Cle.	1	0	0.0	0	0
3t)	Zeitler, Bal.	1	0	0.0	0	0
3t)	*Bigsby, Jac.	1	-9	-9.0	-9	0

### AFC / DEFENSIVE FUMBLE RECOVERIES

Rank	Player, Team	Ret	Yards	Avg	Long	TD
1t)	T. Watt, Pit.	2	16	8.0	16t	1
1t)	Paye, Ind.	2	0	0.0	0	0
3t)	Van Ginkel, Mia.	1	29	29.0	29	0
3t)	Buckner, Ind.	1	26	26.0	26t	1
3t)	Delpit, Cle.	1	14	14.0	14	0
3t)	Rapp, Buf.	1	6	6.0	6	0
3t)	Murphy-Bunting, Ten.	1		5.0		0
3t)	Gilman, LA-C	1		4.0		0
3t)	Cashman, Hou.	1	2	2.0	2	0
3t)	Awuzie, Cin.	1	0	0.0	0	0
3t)	Blackson, Jac.	1	0	0.0	0	0
3t)	*Brents, Ind.	1	0	0.0	0	0
3t)	Cook, K.C.	1	0	0.0	0	0
3t)	Elliott, Mia.	1	0	0.0	0	0
3t)	Gay, K.C.	1	0	0.0	0	0
3t)	Hooker, Ten.	1	0	0.0	0	0
3t)	Mar. Jones, N.E.	1	0	0.0	0	0
3t)	T. Jones, Jac.	1	0	0.0	0	0
3t)	Kazee, Pit.	1	0	0.0	0	0
3t)	Kohou, Mia.	1	0	0.0	0	0
3t)	Lloyd, Jac.	1	0	0.0	0	0
3t)	Ogunjobi, Pit.	1	0	0.0	0	0
3t)	Oluokun, Jac.	1	0	0.0	0	0
3t)	Pierce, Bal.	1	0	0.0	0	0
3t)	Sneed, K.C.	1	0	0.0	0	0
3t)	Stewart, Hou.	1	0	0.0	0	0
3t)	N. Williams, LA-C	1	0	0.0	0	0
3t)	Quinn. Williams, NY-J	1	0	0.0	0	0
3t)	Bernard, Buf.	1	-1	-1.0	-1	0

NFC / LEADING PASSERS											
Player, Team	Δtt	Comp	Pct Comp	Yds	Av	g n TD	Pct	Long	Tnt		Rating Points
Cousins, Min.	138	_	_	1075	7.7			62t	2		108.2
Purdy, S.F.	91		67.0	736	8.0			4 4 0	0		106.3
Mayfield, T.B. Goff, Det.	68 103		69.1 69.9	490 819	7.2			1 70 9 45t	0 2		104.4 101.6
G. Smith, Sea.	103		68.9	736	7.1			36	1	1.0	98.2
Dobbs, Ariz	82		72.0		6.7			1 69	0	0.0	98.1
Love, G.B.	96		53.1		6.8			3 51	1	1.0	94.7
Hurts, Phi. Prescott, Dal.	56 102		71.4 67.6	363 647	6.4			63t 49	1 1	1.8	93.1 90.6
A. Dalton, Car.	58		58.6	361	6.2			47t	0	0.0	88.4
Carr, N.O.	87	57	65.5	636	7.3		2.3	3 45	2	2.3	85.2
Ridder, Atl.	88		62.5	553	6.2			3 45	1	1.1	83.2
Stafford, LA-R Howell, Was.	93 99		62.4 65.7		6.8			L 44 ) 37	2 5	2.2 5.1	77.4 74.1
D. Jones, NY-G	97		64.9	562	5.7			L 58	4	4.1	70.0
Fields, Chi.	88	51	58.0		5.9		3.4	1 33	4	4.5	67.7
*Young, Car.	71	42	59.2	299	4.2	1 2	2.8	3 22	2	2.8	66.6
NFC / LEADING PASSERS, RA	ANKS										
Dlares Maam	7++	C =	Pct	77 al a	Av		Pct	T = 10 = 1	T +-		Rating
Player, Team Cousins, Min.	Att 1	Comp	Comp 4	Yds 1	Gai:	n TD 1	TD 2	Long	1nt 10t	Int 9	Points 1
Purdy, S.F.	9	7	8	3t	1		5		1t	1t	2
Mayfield, T.B.	15	14	5	14	5		4		1t	1t	3
Goff, Det.	2t 2t	2	3 6	2 3t	2 6		3 6		10t 5t	11 5	4
G. Smith, Sea. Dobbs, Ariz	2t 13	<i>3</i> 8	6	3t 12		4t 10t	13		5t 1t	5 1t	5 6
Love, G.B.	7	12t	17	6	8		1		5t	7	7
Hurts, Phi.	17	16	2	15		10t	7		5t	10	8
Prescott, Dal.	4 16	4 17	7 15	7 16	12	6t 10t	11		5t 1+	6 1+	9 10
A. Dalton, Car. Carr, N.O.	16 12	10	10	16 9		10t 10t	8 14		1t 10t	1t 13	10 11
Ridder, Atl.	10t	11	12	11		10t	15		5t	8	12
Stafford, LA-R	8	9	13	8	7		17		10t	12	13
Howell, Was. D. Jones, NY-G	5 6	5 6	9 11	5 10	9 16	6t 10t	10 16		17 15t	17 15	14 15
Fields, Chi.	10t	12t	16	13	15		9		15t	16	16
*Young, Car.	14	15	14	17	17	10t	12		10t	14	17
NFC / FOURTH-QUARTER PASS	SING L	EADEI	RS								
NFC / FOURTH-QUARTER PASS Rank Player, Team	At	t Cor	mp Co	mp% Ya		YPA			Int		Rating
Rank Player, Team 1) G. Smith, Sea.	At 1	t Cor 5	np Co 11 7	3.3	83	5.53	2	13.3	0	0.0	125.8
Rank Player, Team  1) G. Smith, Sea.  2) Carr, N.O.	At 1	t Cor 5 : 9	mp Co 11 7 8 8	3.3 8.9	83 132	5.53 14.67	2	13.3	0 0	0.0	125.8 118.8
Rank Player, Team 1) G. Smith, Sea.	At 1	t Cor 5 : 9 :	mp Co 11 7 8 8 10 6	3.3	83	5.53	2	13.3	0	0.0 0.0 0.0	125.8
Rank Player, Team  1) G. Smith, Sea.  2) Carr, N.O.  3) Purdy, S.F.  4) D. Jones, NY-G  5) Cousins, Min.	At 1 1 3 4	t Cor 5 2 9 5 2 5 2	mp Co 11 7 8 8 10 6 23 7 29 6	3.3 8.9 6.7 6.7	83 132 134 213 299	5.53 14.67 8.93 7.10 6.64	2 0 1 2 4	13.3 0.0 6.7 6.7 8.9	0 0 0 1 1	0.0 0.0 0.0 3.3 2.2	125.8 118.8 117.1 103.9 103.8
Rank Player, Team  1) G. Smith, Sea.  2) Carr, N.O.  3) Purdy, S.F.  4) D. Jones, NY-G  5) Cousins, Min.  6) Dobbs, Ariz	At 1 1 3 4 1	t Cor 5 2 9 5 2 0 2 9 5	mp Co 11 7 8 8 10 6 23 7 29 6 12 6	3.3 8.9 6.7 6.7 4.4	83 132 134 213 299 122	5.53 14.67 8.93 7.10 6.64 6.42	2 0 1 2 4 1	13.3 0.0 6.7 6.7 8.9 5.3	0 0 0 1 1	0.0 0.0 0.0 3.3 2.2 0.0	125.8 118.8 117.1 103.9 103.8 99.0
Rank Player, Team  1) G. Smith, Sea.  2) Carr, N.O.  3) Purdy, S.F.  4) D. Jones, NY-G  5) Cousins, Min.  6) Dobbs, Ariz  7) Goff, Det.	At 1 3 4 1	t Cor 5 2 9 5 2 0 2 5 2 9 2	mp Co 11 7 8 8 10 6 23 7 29 6 12 6	3.3 8.9 6.7 6.7 4.4 3.2 8.9	83 132 134 213 299 122 162	5.53 14.67 8.93 7.10 6.64 6.42 8.53	2 0 1 2 4	13.3 0.0 6.7 6.7 8.9	0 0 0 1 1	0.0 0.0 0.0 3.3 2.2	125.8 118.8 117.1 103.9 103.8 99.0 97.8
Rank Player, Team  1) G. Smith, Sea.  2) Carr, N.O.  3) Purdy, S.F.  4) D. Jones, NY-G  5) Cousins, Min.  6) Dobbs, Ariz	At 1 3 4 1 1 2	t Cor 5 5 9 5 0 2 9 5 9 5	mp Co 11 7 8 8 10 6 23 7 29 6 12 6 15 7 19 6	3.3 8.9 6.7 6.7 4.4	83 132 134 213 299 122	5.53 14.67 8.93 7.10 6.64 6.42	2 0 1 2 4 1	13.3 0.0 6.7 6.7 8.9 5.3 5.3	0 0 0 1 1 0	0.0 0.0 0.0 3.3 2.2 0.0 5.3	125.8 118.8 117.1 103.9 103.8 99.0
Rank Player, Team  1) G. Smith, Sea.  2) Carr, N.O.  3) Purdy, S.F.  4) D. Jones, NY-G  5) Cousins, Min.  6) Dobbs, Ariz  7) Goff, Det.  8) Ridder, Atl.  9) Mayfield, T.B.  10) Winston, N.O.	At 1 3 4 1 2 2 1 1	t Cor 5	Co   11	3.3 8.9 6.7 6.7 4.4 3.2 8.9 7.9 1.3	83 132 134 213 299 122 162 262 94 96	5.53 14.67 8.93 7.10 6.64 6.42 8.53 9.36 5.88 7.38	2 0 1 2 4 1 0 0	13.3 0.0 6.7 6.7 8.9 5.3 5.3 0.0 0.0	0 0 0 1 1 0 1 0 0	0.0 0.0 0.0 3.3 2.2 0.0 5.3 0.0 0.0	125.8 118.8 117.1 103.9 103.8 99.0 97.8 97.6 91.1 90.5
Rank Player, Team  1) G. Smith, Sea.  2) Carr, N.O.  3) Purdy, S.F.  4) D. Jones, NY-G  5) Cousins, Min.  6) Dobbs, Ariz  7) Goff, Det.  8) Ridder, Atl.  9) Mayfield, T.B.  10) Winston, N.O.  11) Love, G.B.	At 1 1 3 4 1 1 2 1 1 2	t Cor 5 9 5 2 5 2 9 9 8 6 3 8	Co   11	3.3 8.9 6.7 6.7 4.4 3.2 8.9 7.9 1.3 9.2 9.3	83 132 134 213 299 122 162 262 94 96 175	5.53 14.67 8.93 7.10 6.64 6.42 8.53 9.36 5.88 7.38 6.25	2 0 1 2 4 1 1 0 0 0	13.3 0.0 6.7 6.7 8.9 5.3 5.3 0.0 0.0 0.0	0 0 0 1 1 0 1 0 0	0.0 0.0 0.0 3.3 2.2 0.0 5.3 0.0 0.0	125.8 118.8 117.1 103.9 103.8 99.0 97.8 97.6 91.1 90.5 84.7
Rank Player, Team  1) G. Smith, Sea.  2) Carr, N.O.  3) Purdy, S.F.  4) D. Jones, NY-G  5) Cousins, Min.  6) Dobbs, Ariz  7) Goff, Det.  8) Ridder, Atl.  9) Mayfield, T.B.  10) Winston, N.O.	At 1 1 3 4 1 1 2 2 2 2	t Cor 5 9 5 0 2 5 9 9 9 8 6 3 8 2	mp Co 11 7 8 8 10 6 23 7 29 6 12 6 15 7 19 6 13 8 9 6 11 3 13 5	3.3 8.9 6.7 6.7 4.4 3.2 8.9 7.9 1.3	83 132 134 213 299 122 162 262 94 96	5.53 14.67 8.93 7.10 6.64 6.42 8.53 9.36 5.88 7.38	2 0 1 2 4 1 0 0	13.3 0.0 6.7 6.7 8.9 5.3 5.3 0.0 0.0	0 0 0 1 1 0 1 0 0	0.0 0.0 0.0 3.3 2.2 0.0 5.3 0.0 0.0	125.8 118.8 117.1 103.9 103.8 99.0 97.8 97.6 91.1 90.5
Rank Player, Team  1) G. Smith, Sea.  2) Carr, N.O.  3) Purdy, S.F.  4) D. Jones, NY-G  5) Cousins, Min.  6) Dobbs, Ariz  7) Goff, Det.  8) Ridder, Atl.  9) Mayfield, T.B.  10) Winston, N.O.  11) Love, G.B.  12) A. Dalton, Car.  13) *Young, Car.  14) Howell, Was.	At 1 1 3 4 1 1 2 2 2 2 1	t Cor 5 9 5 6 6 6 6 6 6 6 6 6 6 6 6 6 6 6 6 6	TO CO	3.3 8.9 6.7 6.7 4.4 3.2 8.9 7.9 1.3 9.1 7.1 6.5	83 132 134 213 299 122 162 262 94 96 175 94 110 149	5.53 14.67 8.93 7.10 6.64 6.42 8.53 9.36 5.88 7.38 6.25 4.27 3.93 8.76	2 0 1 2 4 1 0 0 0 2 1	13.3 0.0 6.7 6.7 8.9 5.3 5.3 0.0 0.0 7.1 4.5 3.6 0.0	0 0 0 1 1 0 1 0 0 0	0.0 0.0 0.0 3.3 2.2 0.0 5.3 0.0 0.0 0.0 0.0	125.8 118.8 117.1 103.9 103.8 99.0 97.8 97.6 91.1 90.5 84.7 84.3 78.0 77.8
Rank Player, Team  1) G. Smith, Sea.  2) Carr, N.O.  3) Purdy, S.F.  4) D. Jones, NY-G  5) Cousins, Min.  6) Dobbs, Ariz  7) Goff, Det.  8) Ridder, Atl.  9) Mayfield, T.B.  10) Winston, N.O.  11) Love, G.B.  12) A. Dalton, Car.  13) *Young, Car.  14) Howell, Was.  15) Hurts, Phi.	At 1 1 3 4 1 1 2 2 2 2 1 1	t Cor 5 9 5 6 6 6 6 6 6 6 6 6 6 6 6 6 6 6 6 6	TO CO	3.3 8.9 6.7 6.7 4.4 3.2 8.9 7.9 1.3 9.2 9.1 7.1 6.5 0.0	83 132 134 213 299 122 162 262 94 96 175 94 110 149 86	5.53 14.67 8.93 7.10 6.64 6.42 8.53 9.36 5.88 7.38 6.25 4.27 3.93 8.76 6.14	2 0 1 2 4 1 0 0 0 2 1 1 0	13.3 0.0 6.7 6.7 8.9 5.3 5.3 0.0 0.0 7.1 4.5 3.6 0.0	0 0 0 1 1 0 0 0 0 0 0	0.0 0.0 3.3 2.2 0.0 5.3 0.0 0.0 0.0 0.0 0.0	125.8 118.8 117.1 103.9 103.8 99.0 97.8 97.6 91.1 90.5 84.7 84.3 78.0 77.8 69.3
Rank Player, Team  1) G. Smith, Sea.  2) Carr, N.O.  3) Purdy, S.F.  4) D. Jones, NY-G  5) Cousins, Min.  6) Dobbs, Ariz  7) Goff, Det.  8) Ridder, Atl.  9) Mayfield, T.B.  10) Winston, N.O.  11) Love, G.B.  12) A. Dalton, Car.  13) *Young, Car.  14) Howell, Was.  15) Hurts, Phi.  16) Fields, Chi.	At 1 1 3 4 1 1 2 2 2 2 1 1 3	t Cor 5 9 5 5 5 5 6 6 5 7 4 6 6 6 6 7 6 7 6 7 6 7 6 7 6 7 6 7 6	TO CO	3.3 8.9 6.7 6.7 4.4 3.2 8.9 7.9 1.3 9.1 7.1 6.5 0.0 8.3	83 132 134 213 299 122 162 262 94 96 175 94 110 149 86 223	5.53 14.67 8.93 7.10 6.64 6.42 8.53 9.36 5.88 7.38 6.25 4.27 3.93 8.76 6.14 6.19	2 0 1 2 4 1 0 0 0 2 1 1 0	13.3 0.0 6.7 6.7 8.9 5.3 0.0 0.0 7.1 4.5 3.6 0.0 0.0 5.6	0 0 0 1 1 0 0 0 0 0 0	0.0 0.0 0.0 3.3 2.2 0.0 5.3 0.0 0.0 0.0 0.0 0.0 0.0	125.8 118.8 117.1 103.9 103.8 99.0 97.8 97.6 91.1 90.5 84.7 84.3 78.0 77.8 69.3 60.3
Rank Player, Team  1) G. Smith, Sea.  2) Carr, N.O.  3) Purdy, S.F.  4) D. Jones, NY-G  5) Cousins, Min.  6) Dobbs, Ariz  7) Goff, Det.  8) Ridder, Atl.  9) Mayfield, T.B.  10) Winston, N.O.  11) Love, G.B.  12) A. Dalton, Car.  13) *Young, Car.  14) Howell, Was.  15) Hurts, Phi.	At 1 1 3 4 1 1 2 2 2 2 1 1 3 3 1	t Cor 5 9 5 5 5 5 6 5 9 9 5 5 6 6 6 6 7 4 6 6 8 6 6 8	TO CO	3.3 8.9 6.7 6.7 4.4 3.2 8.9 7.9 1.3 9.2 9.1 7.1 6.5 0.0	83 132 134 213 299 122 162 262 94 96 175 94 110 149 86	5.53 14.67 8.93 7.10 6.64 6.42 8.53 9.36 5.88 7.38 6.25 4.27 3.93 8.76 6.14	2 0 1 2 4 1 0 0 0 2 1 1 0 0 2	13.3 0.0 6.7 6.7 8.9 5.3 5.3 0.0 0.0 7.1 4.5 3.6 0.0	0 0 0 1 1 0 0 0 0 0 0 0	0.0 0.0 3.3 2.2 0.0 5.3 0.0 0.0 0.0 0.0 0.0	125.8 118.8 117.1 103.9 103.8 99.0 97.8 97.6 91.1 90.5 84.7 84.3 78.0 77.8 69.3
Rank Player, Team  1) G. Smith, Sea.  2) Carr, N.O.  3) Purdy, S.F.  4) D. Jones, NY-G  5) Cousins, Min.  6) Dobbs, Ariz  7) Goff, Det.  8) Ridder, Atl.  9) Mayfield, T.B.  10) Winston, N.O.  11) Love, G.B.  12) A. Dalton, Car.  13) *Young, Car.  14) Howell, Was.  15) Hurts, Phi.  16) Fields, Chi.  17) Prescott, Dal.  18) Stafford, LA-R  NFC / THIRD-DOWN PASSING	At 1 1 3 4 1 1 2 2 2 2 1 1 3 3 1 3 LEADE	t Cor 5 9 5 6 5 6 7 4 6 8 6 <b>RS</b>	TO CO 11 7 8 8 8 10 6 23 7 29 6 12 6 6 15 7 19 6 11 3 13 5 16 5 13 7 5 21 5 11 6 18 5	3.3 8.9 6.7 6.7 4.4 3.2 8.9 7.9 1.3 9.3 9.1 7.1 6.5 0.0 8.3 1.1 0.0	83 132 134 213 299 122 162 262 94 96 175 94 110 149 86 223 118 180	5.53 14.67 8.93 7.10 6.64 6.42 8.53 9.36 5.88 7.38 6.25 4.27 3.93 8.76 6.14 6.19 6.56 5.00	2 0 1 2 4 1 0 0 0 2 1 1 0 0 0 2	13.3 0.0 6.7 6.7 8.9 5.3 0.0 0.0 7.1 4.5 3.6 0.0 0.0 5.6 0.0	0 0 1 1 0 0 0 0 0 0 0 1 0 0 3 1 1	0.0 0.0 0.0 3.3 2.2 0.0 5.3 0.0 0.0 0.0 0.0 0.0 5.9 0.0 8.3 5.6 2.8	125.8 118.8 117.1 103.9 103.8 99.0 97.8 97.6 91.1 90.5 84.7 84.3 78.0 77.8 69.3 60.3 57.2 53.0
Rank Player, Team  1) G. Smith, Sea.  2) Carr, N.O.  3) Purdy, S.F.  4) D. Jones, NY-G  5) Cousins, Min.  6) Dobbs, Ariz  7) Goff, Det.  8) Ridder, Atl.  9) Mayfield, T.B.  10) Winston, N.O.  11) Love, G.B.  12) A. Dalton, Car.  13) *Young, Car.  14) Howell, Was.  15) Hurts, Phi.  16) Fields, Chi.  17) Prescott, Dal.  18) Stafford, LA-R  NFC / THIRD-DOWN PASSING  Rank Player, Team	At 1 1 3 4 1 1 2 2 2 2 1 1 3 3 1 SEADE	t Cor 5 9 5 6 6 6 7 4 6 8 6 6 8 8 t Cor	TO CO	3.3 8.9 6.7 6.7 4.4 3.2 8.9 7.9 1.3 9.2 9.3 9.1 7.1 6.5 0.0 8.3 1.1 0.0	83 132 134 213 299 122 162 262 94 96 175 94 110 149 86 223 118 180	5.53 14.67 8.93 7.10 6.64 6.42 8.53 9.36 5.88 7.38 6.25 4.27 3.93 8.76 6.14 6.19 6.56 5.00	2 0 1 2 4 1 0 0 0 2 1 1 0 0 0 2 0 0 0 7	13.3 0.0 6.7 6.7 8.9 5.3 5.3 0.0 0.0 7.1 4.5 3.6 0.0 0.0 5.6 0.0	0 0 0 1 1 0 0 0 0 0 0 0 1 0 3 1 1	0.0 0.0 0.0 3.3 2.2 0.0 5.3 0.0 0.0 0.0 0.0 5.9 0.0 8.3 5.6 2.8	125.8 118.8 117.1 103.9 103.8 99.0 97.8 97.6 91.1 90.5 84.7 84.3 78.0 77.8 69.3 60.3 57.2 53.0 Rating
Rank Player, Team  1) G. Smith, Sea.  2) Carr, N.O.  3) Purdy, S.F.  4) D. Jones, NY-G  5) Cousins, Min.  6) Dobbs, Ariz  7) Goff, Det.  8) Ridder, Atl.  9) Mayfield, T.B.  10) Winston, N.O.  11) Love, G.B.  12) A. Dalton, Car.  13) *Young, Car.  14) Howell, Was.  15) Hurts, Phi.  16) Fields, Chi.  17) Prescott, Dal.  18) Stafford, LA-R  NFC / THIRD-DOWN PASSING	At 1 1 3 4 1 1 2 2 2 2 2 1 1 3 3 1 3 <b>LEADE</b>	t Cor 5 9 5 6 6 6 7 4 6 8 6 6 <b>RS</b> t Cor	TO CO 11 7 8 8 8 10 6 23 7 29 6 12 6 6 13 8 9 6 11 3 13 5 16 5 13 7 7 5 21 5 11 6 18 5 To CO 20 8	3.3 8.9 6.7 6.7 4.4 3.2 8.9 7.9 1.3 9.3 9.1 7.1 6.5 0.0 8.3 1.1 0.0	83 132 134 213 299 122 162 262 94 96 175 94 110 149 86 223 118 180	5.53 14.67 8.93 7.10 6.64 6.42 8.53 9.36 5.88 7.38 6.25 4.27 3.93 8.76 6.14 6.19 6.56 5.00	2 0 1 2 4 1 0 0 0 2 1 1 0 0 0 2	13.3 0.0 6.7 6.7 8.9 5.3 0.0 0.0 7.1 4.5 3.6 0.0 0.0 5.6 0.0	0 0 1 1 0 0 0 0 0 0 0 1 0 0 3 1 1	0.0 0.0 0.0 3.3 2.2 0.0 5.3 0.0 0.0 0.0 0.0 5.9 0.0 8.3 5.6 2.8	125.8 118.8 117.1 103.9 103.8 99.0 97.8 97.6 91.1 90.5 84.7 84.3 78.0 77.8 69.3 60.3 57.2 53.0
Rank Player, Team  1) G. Smith, Sea.  2) Carr, N.O.  3) Purdy, S.F.  4) D. Jones, NY-G  5) Cousins, Min.  6) Dobbs, Ariz  7) Goff, Det.  8) Ridder, Atl.  9) Mayfield, T.B.  10) Winston, N.O.  11) Love, G.B.  12) A. Dalton, Car.  13) *Young, Car.  14) Howell, Was.  15) Hurts, Phi.  16) Fields, Chi.  17) Prescott, Dal.  18) Stafford, LA-R  NFC / THIRD-DOWN PASSING  Rank Player, Team  1) Mayfield, T.B.  2) Cousins, Min.  3) A. Dalton, Car.	Att 1 1 2 2 2 2 1 1 3 3 1 EEADE Att 2 3 1 1	t Cor 5 9 5 6 6 6 7 4 6 8 6 6 <b>RS</b> t Cor 8 8 6 7 8 8 8 8 8 8 8 8 8 8 8 8 8 8 8 8	TO CO	3.3 8.9 6.7 6.7 4.4 3.2 8.9 7.9 1.3 9.1 7.1 6.5 0.0 8.3 1.1 0.0 4.5 6.7	83 132 134 213 299 122 162 262 94 96 175 94 110 149 86 223 118 180 ards 201 289 172	5.53 14.67 8.93 7.10 6.64 6.42 8.53 9.36 5.88 7.38 6.25 4.27 3.93 8.76 6.14 6.56 5.00 YPA 8.74 9.32 9.56	2 0 1 2 4 1 0 0 0 2 1 1 0 0 0 0 7 7	13.3 0.0 6.7 6.7 8.9 5.3 0.0 0.0 7.1 4.5 3.6 0.0 0.0 5.6 0.0 0.0 TD% 8.7 6.5 5.6	0 0 0 1 1 0 0 0 0 0 0 0 1 0 3 1 1 1	0.0 0.0 0.0 3.3 2.2 0.0 5.3 0.0 0.0 0.0 0.0 5.9 0.0 8.3 5.6 2.8 Int% 0.0 0.0	125.8 118.8 117.1 103.9 103.8 99.0 97.8 97.6 91.1 90.5 84.7 84.3 78.0 77.8 69.3 60.3 57.2 53.0 Rating 132.1 116.2 116.0
Rank Player, Team  1) G. Smith, Sea.  2) Carr, N.O.  3) Purdy, S.F.  4) D. Jones, NY-G  5) Cousins, Min.  6) Dobbs, Ariz  7) Goff, Det.  8) Ridder, Atl.  9) Mayfield, T.B.  10) Winston, N.O.  11) Love, G.B.  12) A. Dalton, Car.  13) *Young, Car.  14) Howell, Was.  15) Hurts, Phi.  16) Fields, Chi.  17) Prescott, Dal.  18) Stafford, LA-R  NFC / THIRD-DOWN PASSING  Rank Player, Team  1) Mayfield, T.B.  2) Cousins, Min.  3) A. Dalton, Car.  4) Dobbs, Ariz	At 1 1 2 2 2 2 2 1 1 3 3 1 2 EADE At 2 3 1 2 2	t Cor 5 9 5 6 6 6 7 4 6 8 6 6 <b>RS</b> t Cor 3 1 8 3	TO CO	3.3 8.9 6.7 6.7 4.4 3.2 8.9 7.3 9.1 6.5 0.0 8.3 1.1 0.0 mp% Ya 4.5 6.7 3.9	83 132 134 213 299 122 162 262 94 96 175 94 110 149 86 223 118 180 ards 201 289 172 140	5.53 14.67 8.93 7.10 6.64 6.42 8.53 9.36 5.88 7.38 6.25 4.27 3.93 8.76 6.14 6.19 6.56 5.00 YPA 8.74 9.32 9.56 6.09	2 0 1 2 4 1 0 0 0 2 1 1 0 0 0 0 7 7	13.3 0.0 6.7 6.7 8.9 5.3 0.0 0.0 7.1 4.5 3.6 0.0 0.0 5.6 0.0 0.0 TD% 8.7 6.5 5.6 4.3	0 0 0 1 1 0 0 0 0 0 0 0 1 0 3 1 1 1	0.0 0.0 0.0 3.3 2.2 0.0 5.3 0.0 0.0 0.0 0.0 5.9 0.0 8.3 5.6 2.8 Int% 0.0 0.0	125.8 118.8 117.1 103.9 103.8 99.0 97.8 97.6 91.1 90.5 84.7 84.3 78.0 77.8 69.3 60.3 57.2 53.0 Rating 132.1 116.2 116.0 103.5
Rank Player, Team  1) G. Smith, Sea.  2) Carr, N.O.  3) Purdy, S.F.  4) D. Jones, NY-G  5) Cousins, Min.  6) Dobbs, Ariz  7) Goff, Det.  8) Ridder, Atl.  9) Mayfield, T.B.  10) Winston, N.O.  11) Love, G.B.  12) A. Dalton, Car.  13) *Young, Car.  14) Howell, Was.  15) Hurts, Phi.  16) Fields, Chi.  17) Prescott, Dal.  18) Stafford, LA-R  NFC / THIRD-DOWN PASSING  Rank Player, Team  1) Mayfield, T.B.  2) Cousins, Min.  3) A. Dalton, Car.  4) Dobbs, Ariz  5) Ridder, Atl.	At 1 1 2 2 2 2 1 1 3 3 1 EEADE At 2 2 2 2 2 2 2 2 2 2 2 2 2 2 2 2 2 2	t Cor 5 9 5 5 5 5 6 6 6 6 6 6 6 6 6 6 6 6 6 6	TO CO 11 7 7 17 6	3.3 8.9 6.7 6.7 4.4 3.2 8.9 7.3 9.1 7.5 0.0 8.3 1.1 0.0 mp% Ya 7.5 6.7 3.9	83 132 134 213 299 122 162 262 94 96 175 94 110 149 86 223 118 180 ards 201 289 172 140 210	5.53 14.67 8.93 7.10 6.64 6.42 8.53 9.36 5.88 7.38 6.25 4.27 3.93 8.76 6.14 6.19 6.56 5.00 YPA 8.74 9.32 9.56 6.09 8.08	2 0 1 2 4 1 0 0 0 2 1 1 0 0 0 0 7 7	13.3 0.0 6.7 6.7 8.9 5.3 0.0 0.0 7.1 4.5 3.6 0.0 0.0 5.6 0.0 0.0 TD% 8.7 6.5 5.6 4.3 3.8	0 0 0 1 1 0 0 0 0 0 0 0 1 0 3 1 1 1	0.0 0.0 0.0 3.3 2.2 0.0 5.3 0.0 0.0 0.0 0.0 5.9 0.0 8.3 5.6 2.8 Int% 0.0 0.0	125.8 118.8 117.1 103.9 103.8 99.0 97.8 97.6 91.1 90.5 84.7 84.3 78.0 77.8 69.3 60.3 57.2 53.0 Rating 132.1 116.2 116.0 103.5 103.0
Rank Player, Team  1) G. Smith, Sea.  2) Carr, N.O.  3) Purdy, S.F.  4) D. Jones, NY-G  5) Cousins, Min.  6) Dobbs, Ariz  7) Goff, Det.  8) Ridder, Atl.  9) Mayfield, T.B.  10) Winston, N.O.  11) Love, G.B.  12) A. Dalton, Car.  13) *Young, Car.  14) Howell, Was.  15) Hurts, Phi.  16) Fields, Chi.  17) Prescott, Dal.  18) Stafford, LA-R  NFC / THIRD-DOWN PASSING  Rank Player, Team  1) Mayfield, T.B.  2) Cousins, Min.  3) A. Dalton, Car.  4) Dobbs, Ariz  5) Ridder, Atl.  6) Hurts, Phi.  7) Purdy, S.F.	At 1 1 2 2 2 2 1 1 3 3 LEADE At 2 2 2 1 1 2 2 2 1 1 2 2 2 1 1 1 2 2 2 1 1 1 1 2 2 2 1	t Cor 5 9 5 5 5 5 6 5 7 5 8 6 6 8 6 8 6 8 6 8 6 7 4 6 8 6 8 6 8 6 7 8 7 6 7 6 7 6 7 6 7 6 7	TO CO 11 7 7 7 11 6 17 7 7 11 7 7 7 11 1 7 7 7 11 1 7 7 7 11 11	3.3 8.9 6.7 6.7 4.4 3.2 8.9 7.3 9.1 6.5 0.0 8.3 1.1 0.0 mp% Ya 4.5 6.7 3.9	83 132 134 213 299 122 162 262 94 96 175 94 110 149 86 223 118 180 ards 201 289 172 140	5.53 14.67 8.93 7.10 6.64 6.42 8.53 9.36 5.88 7.38 6.25 4.27 3.93 8.76 6.14 6.19 6.56 5.00 YPA 8.74 9.32 9.56 6.09	2 0 1 2 4 1 0 0 0 2 1 1 0 0 0 0 7 7 7	13.3 0.0 6.7 8.9 5.3 0.0 0.0 7.1 4.5 3.6 0.0 0.0 5.6 0.0 0.0 TD% 8.7 6.5 5.6 4.3 3.8 10.0 3.7	0 0 0 1 1 0 0 0 0 0 0 0 1 0 3 1 1 1 0 0 0 0	0.0 0.0 0.0 3.3 2.2 0.0 5.3 0.0 0.0 0.0 0.0 5.9 0.0 8.3 5.6 2.8 Int% 0.0 0.0	125.8 118.8 117.1 103.9 103.8 99.0 97.8 97.6 91.1 90.5 84.7 84.3 78.0 77.8 69.3 60.3 57.2 53.0 Rating 132.1 116.2 116.0 103.5 103.6 91.0
Rank Player, Team  1) G. Smith, Sea.  2) Carr, N.O.  3) Purdy, S.F.  4) D. Jones, NY-G  5) Cousins, Min.  6) Dobbs, Ariz  7) Goff, Det.  8) Ridder, Atl.  9) Mayfield, T.B.  10) Winston, N.O.  11) Love, G.B.  12) A. Dalton, Car.  13) *Young, Car.  14) Howell, Was.  15) Hurts, Phi.  16) Fields, Chi.  17) Prescott, Dal.  18) Stafford, LA-R  NFC / THIRD-DOWN PASSING  Rank Player, Team  1) Mayfield, T.B.  2) Cousins, Min.  3) A. Dalton, Car.  4) Dobbs, Ariz  5) Ridder, Atl.  6) Hurts, Phi.  7) Purdy, S.F.  8) Love, G.B.	Att 1 1 3 4 4 1 1 2 2 2 2 1 1 3 3 1 2 2 2 2 1 1 2 2 2 2	t Cor 5 9 5 5 5 5 5 5 5 5 5 5 5 5 5 5 5 5 5 5	TO CO 11 7 8 8 10 7 229 6 12 6 13 8 13 5 14 6 13 7 7 5 21 6 12 6 6 7 7 7 15 5 16 5	3.3 8.9 6.7 4.4 3.2 9.3 9.1 9.3 9.1 6.0 8.3 1.0 mp% 7.0 5.3 9.3 9.3 9.1 9.3 9.3 9.3 9.3 9.3 9.3 9.3 9.3 9.3 9.3	83 132 134 213 299 122 162 262 94 96 175 94 110 149 86 223 118 180 ards 201 289 172 140 210 97 196 194	5.53 14.67 8.93 7.10 6.64 6.42 8.53 9.36 5.88 7.38 6.25 4.27 3.93 8.76 6.14 6.56 5.00 YPA 8.74 9.32 9.56 6.09 8.70 7.26 7.19	2 0 1 2 4 1 1 0 0 0 2 1 1 0 0 0 TD 2 2 1 1 1 1 1 2	13.3 0.0 6.7 8.9 5.3 0.0 0.0 7.1 4.5 3.6 0.0 0.0 5.6 0.0 0.0 TD% 8.7 6.5 5.3 3.8 10.0 3.7 7.4	0 0 0 1 1 0 0 0 0 0 0 0 1 0 3 1 1 1 1 0 0 0 0	0.0 0.0 0.0 3.3 2.2 0.0 5.3 0.0 0.0 0.0 0.0 5.9 0.0 8.3 5.6 2.8 Int% 0.0 0.0 0.0 0.0 0.0 0.0 3.3	125.8 118.8 117.1 103.9 103.8 99.0 97.8 97.6 91.1 90.5 84.7 84.3 78.0 77.8 69.3 60.3 57.2 53.0 Rating 132.1 116.2 116.0 103.5 103.6 91.0 90.7
Rank Player, Team  1) G. Smith, Sea.  2) Carr, N.O.  3) Purdy, S.F.  4) D. Jones, NY-G  5) Cousins, Min.  6) Dobbs, Ariz  7) Goff, Det.  8) Ridder, Atl.  9) Mayfield, T.B.  10) Winston, N.O.  11) Love, G.B.  12) A. Dalton, Car.  13) *Young, Car.  14) Howell, Was.  15) Hurts, Phi.  16) Fields, Chi.  17) Prescott, Dal.  18) Stafford, LA-R  NFC / THIRD-DOWN PASSING  Rank Player, Team  1) Mayfield, T.B.  2) Cousins, Min.  3) A. Dalton, Car.  4) Dobbs, Ariz  5) Ridder, Atl.  6) Hurts, Phi.  7) Purdy, S.F.  8) Love, G.B.  9) Prescott, Dal.	Att 1 1 3 4 4 1 1 2 2 2 2 1 1 3 3 1 2 2 2 2 1 2 2 2 3 3 1 2 2 2 3 3 3 1 2 2 3 3 3 1 2 2 3 3 3 1 2 2 3 3 3 1 2 2 3 3 3 3	t Cor 5 9 5 5 6 6 6 7 7 1 5 6 7 7 1 5 6 7 7 1 5 6 7 7 1 5 7 7 1 5 7 7 1 5 7 7 1 5 7 7 1 5 7 7 1 5 7 7 1 5 7 7 1 5 7 7 1 5 7 7 7 1 7 7 7 7	TO CO	3.3 8.9 6.7 4.4 3.2 8.9 9.3 9.1 9.3 9.1 6.0 8.3 9.3 9.1 7.5 9.3 1.0 8.7 7.5 7.5 9.3 9.3 9.3 9.3 9.3 9.3 9.3 9.3 9.3 9.3	83 132 134 213 299 122 162 262 94 96 175 94 110 149 86 223 118 180 ards 201 289 172 140 210 97 196 194 229	5.53 14.67 8.93 7.10 6.64 6.42 8.53 9.36 5.88 7.38 6.25 4.27 3.93 8.76 6.14 6.56 5.00 YPA 8.74 9.56 6.09 8.70 7.26 7.19 7.39	2 0 1 2 4 1 1 0 0 0 2 1 1 0 0 0 TD 2 2 1 1 1 1 1 2 1	13.3 0.0 6.7 8.9 5.3 0.0 0.0 7.1 4.5 3.6 0.0 0.0 5.6 0.0 0.0 TD% 8.7 6.5 5.3 3.8 10.0 3.7 7.4 3.2	0 0 0 1 1 0 0 0 0 0 0 1 0 3 1 1 1 1 1 0 0 0 0	0.0 0.0 0.0 3.3 2.2 0.0 5.3 0.0 0.0 0.0 0.0 8.3 5.6 2.8 Int% 0.0 0.0 0.0 0.0 0.0 3.7 3.2	125.8 118.8 117.1 103.9 103.8 99.0 97.8 97.6 91.1 90.5 84.7 84.3 78.0 77.8 69.3 60.3 57.2 53.0  Rating 132.1 116.2 116.0 103.5 103.0 94.6 91.0 90.7 86.6
Rank Player, Team  1) G. Smith, Sea.  2) Carr, N.O.  3) Purdy, S.F.  4) D. Jones, NY-G  5) Cousins, Min.  6) Dobbs, Ariz  7) Goff, Det.  8) Ridder, Atl.  9) Mayfield, T.B.  10) Winston, N.O.  11) Love, G.B.  12) A. Dalton, Car.  13) *Young, Car.  14) Howell, Was.  15) Hurts, Phi.  16) Fields, Chi.  17) Prescott, Dal.  18) Stafford, LA-R  NFC / THIRD-DOWN PASSING  Rank Player, Team  1) Mayfield, T.B.  2) Cousins, Min.  3) A. Dalton, Car.  4) Dobbs, Ariz  5) Ridder, Atl.  6) Hurts, Phi.  7) Purdy, S.F.  8) Love, G.B.  9) Prescott, Dal.  10) Carr, N.O.	Att 1 1 2 2 2 2 1 1 3 3 LEADE 2 2 1 2 2 2 3 3 2 2 3 3 2	t Cor 5 9 5 5 6 6 6 7 7 1 7 6 7 7 7 7 7 7 7 7 7 7 7 7	TO CO	3.3 8.9 6.7 4.4 3.2 9.3 9.1 9.3 9.1 1.5 0.0 8.1 0.0 8.7 7.5 9.3 1.0 8.7 9.3 9.3 1.0 8.7 9.3 9.3 9.3 9.3 9.3 9.3 9.3 9.3 9.3 9.3	83 132 134 213 299 122 162 262 94 96 175 94 110 149 86 223 118 180 ards 201 289 172 140 210 97 194 229 236	5.53 14.67 8.93 7.10 6.64 6.42 8.53 9.36 5.88 7.38 6.25 4.27 3.93 6.14 6.56 5.00 YPA 9.56 6.09 8.74 9.32 9.56 6.09 8.70 7.19 7.39 8.74	2 0 1 2 4 1 1 0 0 0 2 1 1 0 0 0 TD 2 2 1 1 1 1 2 1 2 1 2	13.3 0.0 6.7 8.9 5.3 0.0 0.0 7.1 4.5 3.6 0.0 0.0 5.6 0.0 0.0 TD% 8.7 6.5 5.6 4.3 3.8 10.0 3.7 7.4 3.2 7.4	0 0 0 1 1 0 0 0 0 0 0 0 1 0 3 1 1 1 1 0 0 0 0	0.0 0.0 0.0 3.3 2.2 0.0 5.3 0.0 0.0 0.0 0.0 5.9 0.0 8.3 5.6 2.8 Int% 0.0 0.0 0.0 0.0 0.0 3.7 3.2 7.4	125.8 118.8 117.1 103.9 103.8 99.0 97.8 97.6 91.1 90.5 84.7 84.3 78.0 77.8 69.3 60.3 57.2 53.0  Rating 132.1 116.2 116.0 103.5 103.0 94.6 91.0 90.7 86.6 81.7
Rank Player, Team  1) G. Smith, Sea.  2) Carr, N.O.  3) Purdy, S.F.  4) D. Jones, NY-G  5) Cousins, Min.  6) Dobbs, Ariz  7) Goff, Det.  8) Ridder, Atl.  9) Mayfield, T.B.  10) Winston, N.O.  11) Love, G.B.  12) A. Dalton, Car.  13) *Young, Car.  14) Howell, Was.  15) Hurts, Phi.  16) Fields, Chi.  17) Prescott, Dal.  18) Stafford, LA-R  NFC / THIRD-DOWN PASSING  Rank Player, Team  1) Mayfield, T.B.  2) Cousins, Min.  3) A. Dalton, Car.  4) Dobbs, Ariz  5) Ridder, Atl.  6) Hurts, Phi.  7) Purdy, S.F.  8) Love, G.B.  9) Prescott, Dal.	Att 1 1 3 4 1 1 2 2 2 2 1 1 3 3 <b>LEADE</b> At 2 2 2 1 2 2 3 3 1 2 2 2 2 3 3 2 2 2 2 2	t Cor 5 9 5 6 6 7 7 1 7 1	TO CO	3.3 8.9 6.7 4.4 3.2 8.9 9.3 9.1 9.3 9.1 6.0 8.3 9.3 9.1 7.5 9.3 1.0 8.7 7.5 7.5 9.3 9.3 9.3 9.3 9.3 9.3 9.3 9.3 9.3 9.3	83 132 134 213 299 122 162 262 94 96 175 94 110 149 86 223 118 180 ards 201 289 172 140 210 97 196 194 229	5.53 14.67 8.93 7.10 6.64 6.42 8.53 9.36 5.88 7.38 6.25 4.27 3.93 8.76 6.14 6.56 5.00 YPA 8.74 9.56 6.09 8.70 7.26 7.19 7.39	2 0 1 2 4 1 1 0 0 0 2 1 1 0 0 0 TD 2 2 1 1 1 1 1 2 1	13.3 0.0 6.7 8.9 5.3 0.0 0.0 7.1 4.5 3.6 0.0 0.0 5.6 0.0 0.0 TD% 8.7 6.5 5.3 3.8 10.0 3.7 7.4 3.2	0 0 0 1 1 0 0 0 0 0 0 0 1 1 0 0 0 0 0 0	0.0 0.0 0.0 3.3 2.2 0.0 5.3 0.0 0.0 0.0 0.0 8.3 5.6 2.8 Int% 0.0 0.0 0.0 0.0 0.0 3.7 3.2	125.8 118.8 117.1 103.9 103.8 99.0 97.8 97.6 91.1 90.5 84.7 84.3 77.8 69.3 60.3 57.2 53.0  Rating 132.1 116.2 116.0 103.5 103.0 94.6 91.0 90.7 86.6
Rank Player, Team  1) G. Smith, Sea.  2) Carr, N.O.  3) Purdy, S.F.  4) D. Jones, NY-G  5) Cousins, Min.  6) Dobbs, Ariz  7) Goff, Det.  8) Ridder, Atl.  9) Mayfield, T.B.  10) Winston, N.O.  11) Love, G.B.  12) A. Dalton, Car.  13) *Young, Car.  14) Howell, Was.  15) Hurts, Phi.  16) Fields, Chi.  17) Prescott, Dal.  18) Stafford, LA-R  NFC / THIRD-DOWN PASSING  Rank Player, Team  1) Mayfield, T.B.  2) Cousins, Min.  3) A. Dalton, Car.  4) Dobbs, Ariz  5) Ridder, Atl.  6) Hurts, Phi.  7) Purdy, S.F.  8) Love, G.B.  9) Prescott, Dal.  10) Carr, N.O.  11) Stafford, LA-R  12) Goff, Det.  13) G. Smith, Sea.	Att 1 1 2 2 2 2 1 1 2 2 2 2 1 2 2 2 2 2 2	t Cor 5 9 5 6 6 7 7 1 7 1 4 6 6 6 7 7 1 7 1 4 6 6 6 7 7 1 7 1 4 6 6 6 7 7 1 7 1 4 6 6 6 7 7 1 7 1 4 6 6 6 7 7 1 7 1 4 6 6 6 7 7 1 7 1 4 6 6 6 7 7 1 7 1 4 6 6 6 7 7 1 7 1 4 6 6 6 7 7 1 7 1 4 6 6 6 7 7 1 7 1 4 6 6 6 7 7 1 7 1 4 6 6 6 7 7 1 7 1 4 6 6 6 7 7 1 7 1 4 6 6 6 7 7 1 7 1 4 6 6 6 7 7 1 7 1 4 6 6 6 7 7 1 7 1 4 6 6 7 7 7 1 7 1 4 6 6 7 7 7 1 7 1 7 1 7 1 7 1 7 1 7 1 7 1	TO CO 11 7 7 7 15 16 6 11 7 7 15 16 13 5 14 6 15 13 5 16 6 15 7 15 16 6 15 15 15 15 15 15 15 15 15 15 15 15 15	3.3 8.3 8.7 4.4 3.9 9.3 9.1 9.3 1.0 0.0 7.0 7.0 9.3 1.0 7.0 9.3 1.0 7.0 9.3 9.3 9.3 9.3 9.3 9.3 9.3 9.3 9.3 9.3	83 132 134 213 299 122 162 262 94 96 175 94 110 149 86 223 118 180 ards 201 289 172 140 210 97 196 194 229 236 182 194 213 214 215 216 216 217 217 217 217 217 217 217 217 217 217	5.53 14.67 8.93 7.10 6.64 8.53 9.36 5.88 7.32 5.88 7.32 6.14 6.50 YPA 9.56 9.70 7.26 9.72 9.56 9.72 9.73 8.74 9.74 9.74 9.74 9.74 9.74 9.74 9.74 9	2 0 1 2 4 1 1 0 0 0 2 1 1 0 0 0 0 TD 2 2 1 1 1 1 2 2 1 1 1 1 1 2 1 1 2 0 1 1 1	13.3 0.0 6.7 8.9 5.3 0.0 0.0 7.1 4.5 3.6 0.0 0.0 5.6 0.0 0.0 TD% 8.7 6.5 5.6 4.3 3.8 10.0 3.7 7.4 3.2 7.4 0.0 4.2 3.8	0 0 0 1 1 0 0 0 0 0 0 0 1 1 0 0 0 0 0 0	0.0 0.0 0.0 3.3 2.2 0.0 5.3 0.0 0.0 0.0 0.0 5.9 0.0 8.3 5.6 2.8 Int% 0.0 0.0 0.0 0.0 0.0 10.0 0.0 10.0	125.8 118.8 117.1 103.9 103.8 99.0 97.8 97.6 91.1 90.5 84.7 84.3 78.0 77.8 69.3 60.3 57.2 53.0  Rating 132.1 116.2 116.0 103.5 103.0 94.6 91.0 90.7 86.6 81.7 73.9 73.8 58.8
Rank Player, Team  1) G. Smith, Sea.  2) Carr, N.O.  3) Purdy, S.F.  4) D. Jones, NY-G  5) Cousins, Min.  6) Dobbs, Ariz  7) Goff, Det.  8) Ridder, Atl.  9) Mayfield, T.B.  10) Winston, N.O.  11) Love, G.B.  12) A. Dalton, Car.  13) *Young, Car.  14) Howell, Was.  15) Hurts, Phi.  16) Fields, Chi.  17) Prescott, Dal.  18) Stafford, LA-R  NFC / THIRD-DOWN PASSING  Rank Player, Team  1) Mayfield, T.B.  2) Cousins, Min.  3) A. Dalton, Car.  4) Dobbs, Ariz  5) Ridder, Atl.  6) Hurts, Phi.  7) Purdy, S.F.  8) Love, G.B.  9) Prescott, Dal.  10) Carr, N.O.  11) Stafford, LA-R  12) Goff, Det.  13) G. Smith, Sea.  14) D. Jones, NY-G	Att 1 1 2 2 2 2 2 3 3 2 2 2 2 2 2 2 2 2 2 2	t Cor 5 9 5 6 6 7 7 1 4 6 2	TO CO 11	3.3 8.3 8.7 4.4 3.9 9.3 1.5 0.3 1.0 1.0 1.0 1.0 1.0 1.0 1.0 1.0	83 132 134 213 299 122 162 262 94 96 175 94 110 149 86 223 118 180 ards 201 289 172 140 210 97 196 194 229 236 182 194 213 214 215 216 216 217 217 217 217 217 217 217 217 217 217	5.53 14.67 8.93 7.10 6.42 8.53 9.88 7.36 5.88 7.32 5.88 7.32 5.93 8.74 6.19 6.50 YPA 9.56 9.70 7.29 9.70 9.70 9.70 9.70 9.70 9.70 9.70 9.7	2 0 1 2 4 1 1 0 0 0 2 1 1 0 0 0 TD 2 2 1 1 1 1 2 1 2 0 1 1 1 1	13.3 0.0 6.7 8.9 5.3 0.0 0.0 7.1 4.5 3.6 0.0 0.0 5.6 0.0 0.0 TD% 8.7 6.5 6.3 3.8 10.0 3.7 7.4 3.2 7.4 0.0 4.2 3.8 4.5	0 0 0 1 1 0 0 0 0 0 0 0 0 1 0 0 0 0 0 0	0.0 0.0 0.0 3.3 2.2 0.0 5.3 0.0 0.0 0.0 0.0 5.9 0.0 8.3 5.6 2.8 Int% 0.0 0.0 0.0 0.0 0.0 0.0 10.0 0.0	125.8 118.8 117.1 103.9 103.8 99.0 97.8 97.6 91.1 90.5 84.7 84.3 78.0 77.8 69.3 60.3 57.2 53.0  Rating 132.1 116.2 116.0 103.5 103.0 94.6 91.0 90.7 86.6 81.7 73.9 73.8 58.8 49.8
Rank Player, Team  1) G. Smith, Sea.  2) Carr, N.O.  3) Purdy, S.F.  4) D. Jones, NY-G  5) Cousins, Min.  6) Dobbs, Ariz  7) Goff, Det.  8) Ridder, Atl.  9) Mayfield, T.B.  10) Winston, N.O.  11) Love, G.B.  12) A. Dalton, Car.  13) *Young, Car.  14) Howell, Was.  15) Hurts, Phi.  16) Fields, Chi.  17) Prescott, Dal.  18) Stafford, LA-R  NFC / THIRD-DOWN PASSING  Rank Player, Team  1) Mayfield, T.B.  2) Cousins, Min.  3) A. Dalton, Car.  4) Dobbs, Ariz  5) Ridder, Atl.  6) Hurts, Phi.  7) Purdy, S.F.  8) Love, G.B.  9) Prescott, Dal.  10) Carr, N.O.  11) Stafford, LA-R  12) Goff, Det.  13) G. Smith, Sea.  14) D. Jones, NY-G  15) Fields, Chi.	At 1 1 2 2 2 2 1 1 3 3 1 2 2 2 2 2 2 2 2 2	t Cor 5 9 5 6 6 5 7 4 6 8 6 8 7 4 6 8 8 6 7 7 1 1 4 6 6 2 1	TO CO 11	3.3 8.3 8.7 4.4 3.9 9.3 1.5 0.3 1.0 1.0 1.0 1.0 1.0 1.0 1.0 1.0	83 132 134 213 299 122 162 262 94 96 175 94 110 149 86 223 118 180 ards 201 289 172 140 210 97 196 194 229 236 1194 2194 2194 2195 2195 2195 2195 2195 2195 2195 2195	5.53 14.67 8.93 7.164 8.53 9.88 7.36 5.88 7.32 5.38 6.14 6.50 YPA 9.56 9.70 7.19 9.59 8.74 7.39 8.74 7.39 8.74 7.39 8.74 7.39 8.74 7.39 8.74 7.39 8.74 7.39 8.74 7.39 8.74 7.39 8.74 7.39 8.74 7.39 8.74 7.39 8.74 7.39 8.74 7.39 8.74 8.74 8.74 8.74 8.74 8.74 8.74 8.74	2 0 1 2 4 1 1 0 0 0 2 1 1 1 1 2 1 2 0 1 1 1 1 1 1	13.3 0.0 6.7 8.9 5.3 0.0 0.0 7.1 4.5 3.6 0.0 0.0 5.6 4.5 5.6 4.3 3.8 10.0 3.7 7.4 4.5 4.5 4.5 4.5 4.5 4.5 4.5 4	0 0 0 1 1 0 0 0 0 0 0 0 0 0 0 0 0 0 0 0	0.0 0.0 0.0 0.0 3.3 2.2 0.0 5.3 0.0 0.0 0.0 0.0 0.0 0.0 0.0 0	125.8 118.8 117.1 103.9 103.8 99.0 97.8 97.6 91.1 90.5 84.7 84.3 78.0 77.8 69.3 60.3 57.2 53.0  Rating 132.1 116.2 116.0 103.5 103.0 94.6 91.0 90.7 86.6 81.7 73.9 73.8 58.8 49.8 43.8
Rank Player, Team  1) G. Smith, Sea.  2) Carr, N.O.  3) Purdy, S.F.  4) D. Jones, NY-G  5) Cousins, Min.  6) Dobbs, Ariz  7) Goff, Det.  8) Ridder, Atl.  9) Mayfield, T.B.  10) Winston, N.O.  11) Love, G.B.  12) A. Dalton, Car.  13) *Young, Car.  14) Howell, Was.  15) Hurts, Phi.  16) Fields, Chi.  17) Prescott, Dal.  18) Stafford, LA-R  NFC / THIRD-DOWN PASSING  Rank Player, Team  1) Mayfield, T.B.  2) Cousins, Min.  3) A. Dalton, Car.  4) Dobbs, Ariz  5) Ridder, Atl.  6) Hurts, Phi.  7) Purdy, S.F.  8) Love, G.B.  9) Prescott, Dal.  10) Carr, N.O.  11) Stafford, LA-R  12) Goff, Det.  13) G. Smith, Sea.  14) D. Jones, NY-G	At 1 1 2 2 1 1 3 3 1 3 1 2 2 2 2 2 2 2 2 2	t Cor 5 9 5 6 6 5 7 4 6 8 6 8 7 4 6 8 8 6 7 7 1 1 4 6 6 2 1	TO CO 11	3.3 8.3 8.7 4.4 3.9 9.3 1.5 0.3 1.0 1.0 1.0 1.0 1.0 1.0 1.0 1.0	83 132 134 213 299 122 162 262 94 96 175 94 110 149 86 223 118 180 ards 201 289 172 140 210 97 196 194 229 236 182 194 213 214 215 216 216 217 217 217 217 217 217 217 217 217 217	5.53 14.67 8.93 7.10 6.42 8.53 9.88 7.36 5.88 7.32 5.88 7.32 5.93 8.74 6.19 6.50 YPA 9.56 9.70 7.29 9.70 9.70 9.70 9.70 9.70 9.70 9.70 9.7	2 0 1 2 4 1 1 0 0 0 2 1 1 0 0 0 TD 2 2 1 1 1 1 2 1 2 0 1 1 1 1	13.3 0.0 6.7 8.9 5.3 0.0 0.0 7.1 4.5 3.6 0.0 0.0 5.6 0.0 0.0 TD% 8.7 6.5 6.3 3.8 10.0 3.7 7.4 3.2 7.4 0.0 4.2 3.8 4.5	0 0 0 1 1 0 0 0 0 0 0 0 0 1 0 0 0 0 0 0	0.0 0.0 0.0 3.3 2.2 0.0 5.3 0.0 0.0 0.0 0.0 5.9 0.0 8.3 5.6 2.8 Int% 0.0 0.0 0.0 0.0 0.0 0.0 10.0 0.0	125.8 118.8 117.1 103.9 103.8 99.0 97.8 97.6 91.1 90.5 84.7 84.3 78.0 77.8 69.3 60.3 57.2 53.0  Rating 132.1 116.2 116.0 103.5 103.0 94.6 91.0 90.7 86.6 81.7 73.9 73.8 58.8 49.8
Rank Player, Team  1) G. Smith, Sea.  2) Carr, N.O.  3) Purdy, S.F.  4) D. Jones, NY-G  5) Cousins, Min.  6) Dobbs, Ariz  7) Goff, Det.  8) Ridder, Atl.  9) Mayfield, T.B.  10) Winston, N.O.  11) Love, G.B.  12) A. Dalton, Car.  13) *Young, Car.  14) Howell, Was.  15) Hurts, Phi.  16) Fields, Chi.  17) Prescott, Dal.  18) Stafford, LA-R  NFC / THIRD-DOWN PASSING  Rank Player, Team  1) Mayfield, T.B.  2) Cousins, Min.  3) A. Dalton, Car.  4) Dobbs, Ariz  5) Ridder, Atl.  6) Hurts, Phi.  7) Purdy, S.F.  8) Love, G.B.  9) Prescott, Dal.  10) Carr, N.O.  11) Stafford, LA-R  12) Goff, Det.  13) G. Smith, Sea.  14) D. Jones, NY-G  15) Fields, Chi.  16) *Young, Car.	At 1 1 2 2 1 1 3 3 1 3 1 2 2 2 2 2 2 2 2 2	t Cor 5 9 5 6 6 5 7 4 6 8 6 8 5 t Cor 7 7 1 4 6 6 2 1 9	TO CO 11	3.3 8.3 8.7 4.4 3.9 9.3 1.5 0.3 1.0 1.0 1.0 1.0 1.0 1.0 1.0 1.0	83 132 134 213 299 122 162 262 94 96 175 94 110 149 86 223 118 180 210 210 97 196 194 229 236 182 133 114 92 190 90 90 90 90 90 90 90 90 90 90 90 90 9	5.53 14.67 8.93 7.66.4 8.53 6.42 8.36 6.42 8.36 6.27 3.76 6.19 6.50 YPA 9.36 9.39 6.09 8.70 7.19 7.39 8.74 8.74 8.54 4.74	2 0 1 2 4 1 1 0 0 0 2 1 1 0 0 0 TD 2 2 1 1 1 1 2 1 2 0 1 1 1 0	13.3 0.0 6.7 8.9 5.3 0.0 0.0 7.1 4.5 3.6 0.0 0.0 5.6 0.0 0.0 TD% 8.7 6.5 6.3 3.8 10.0 3.7 7.4 3.2 7.4 0.0 4.5 4.5 4.5 6.6 4.7 6.7 6.7 6.7 6.7 6.7 6.7 6.7 6	0 0 0 1 1 0 0 0 0 0 0 0 1 0 0 0 0 0 0 0	0.0 0.0 0.0 0.0 3.3 2.2 0.0 5.3 0.0 0.0 0.0 0.0 0.0 0.0 0.0 0	125.8 118.8 117.1 103.9 103.8 99.0 97.8 97.6 91.1 90.5 84.7 84.3 78.0 77.8 69.3 60.3 57.2 53.0  Rating 132.1 116.2 116.0 103.5 103.0 94.6 91.0 90.7 86.6 81.7 73.9 73.8 58.8 49.8 43.8 43.8

NFC /	LEADING	RUSHERS
Rank	Player,	Team

Rank	Player, Team	Att	Yards	Avg	Long	TD
1)	McCaffrey, S.F.	60	353	5.9	65t	3
2)	Conner, Ariz	51	266	5.2	26	
3)	Pollard, Dal.	62	264	4.3	31	
4)	Robinson, Was.	47	216	4.6	27	2
5)	*Robinson, Atl.	39	213	5.5	21	0
6)	Walker, Sea.	47	204	4.3	36	4
7)	Swift, Phi.	29	178	6.1	43	1
8)	Mattison, Min.	39	155	4.0	15	0
9)	Montgomery, Det.	37	141	3.8	16	2
10t)	*Gibbs, Det.	31	139	4.5	21	0
10t)	Sanders, Car.	41	139	3.4	15	1
12)	Allgeier, Atl.	38	135	3.6	22	2
13)	Barkley, NY-G	29	114	3.9	18	1
14)	R. White, T.B.	34	112	3.3	13	1
15)	Fields, Chi. (QB)	24	109	4.5	17	1
16t)	Dillon, G.B.	39	107	2.7	14	0
16t)	D. Jones, NY-G (QB)	24	107	4.5	15	1
18)	K. Williams, LA-R	29	104	3.6	9	3
19t)	Dobbs, Ariz (QB)	12	93	7.8	44	1
19t)	Herbert, Chi.	23	93	4.0	12	0
21)	Hill, N.O. (QB)	16	91	5.7	19	0
22)	*R. Johnson, Chi.	17	90	5.3	29	1
23)	Hubbard, Car.	12	78	6.5	21	0
24t)	Love, G.B. (QB)	14	74	5.3	24	1
24t)	Williams, N.O.	27	74	2.7	11	0
26)	*Charbonnet, Sea.	16	73	4.6	12	0
27)	Hurts, Phi. (QB)	21	72	3.4	14	2
28)	Dowdle, Dal.	17	71	4.2	10	0
29)	Jones, N.O.	21	70	3.3	19	2
30)	Moore, Ariz (WR)	5	66	13.2	45t	1

### NFC / THIRD-AND-ONE RUSHING LEADERS

Rank	Player, Team	Att	FD	Pct
1t)	K. Williams, LA-R	4	4	100.0
1t)	Barkley, NY-G	3	3	100.0
1t)	Dobbs, Ariz	2	2	100.0
1t)	Fields, Chi.	2	2	100.0
1t)	D. Jones, NY-G	2	2	100.0
1t)	Mattison, Min.	2	2	100.0
1t)	Purdy, S.F.	2	2	100.0
1t)	Sanders, Car.	2	2	100.0
1t)	Breida, NY-G	1	1	100.0
1t)	*Charbonnet, Sea.	1	1	100.0
1t)	Gainwell, Phi.	1	1	100.0
1t)	A. Jones, G.B.	1	1	100.0
1t)	Jones, N.O.	1	1	100.0
1t)	Love, G.B.	1	1	100.0
1t)	*Luepke, Dal.	1	1	100.0
1t)	*Miller, N.O.	1	1	100.0
1t)	Prescott, Dal.	1	1	100.0
1t)	*Rodriguez, Was.	1	1	100.0
1t)	B. Scott, Phi.	1	1	100.0
1t)	Stafford, LA-R	1	1	100.0
21)	Pollard, Dal.	6	5	83.3
22)	McCaffrey, S.F.	3	2	66.7
23t)	Dillon, G.B.	2	1	50.0
23t)	Montgomery, Det.	2	1	50.0
23t)	Walker, Sea.	2	1	50.0
23t)	R. White, T.B.	2	1	50.0
23t)	Williams, N.O.	2	1	50.0

NEG.	/					
	/ LEADERS IN RECEPTIONS Player, Team	Rec '	Varde	Avg	Long	תיד
	Jefferson, Min.	27		17.0		
	*Nacua, LA-R	25		10.6		
3)	Hockenson, Min. (TE)			7.8		
3) 4)				13.7		
5)				13.1		
6)		20		10.6		
	Lamb, Dal.			14.4		
	*LaPorta, Det. (TE)	18		10.3		
8t)	Thomas, N.O.	18		9.2		
	Samuel, S.F.	17	247	14.5	40	1
	Metcalf, Sea.	15		15.6	34	1
	Brown, Ariz	14		10.2		
	*Robinson, Atl. (RB)	14		7.3		
	Ertz, Ariz (TE)			5.9		
	Atwell, LA-R	13		15.1		
15t)	*Addison, Min.			14.2		
15t)	Kittle, S.F. (TE)	13		10.7		0
15t)	McLaurin, Was.	13	126	9.7	30t	1
15t)	Lockett, Sea.	13	103	7.9	16	2
20t)	Evans, T.B.	12	237	19.8	70	2
20t)	Waller, NY-G (TE)	12	132	11.0	25	0
20t)	Sanders, Car. (RB)	12	68	5.7	14	0
	Pollard, Dal. (RB)			4.0		
	D. Smith, Phi.	11		16.2		
	Aiyuk, S.F.	11		15.6		
	Moore, Chi.	11	170	15.5		
	Doubs, G.B.	11		11.7		
	*Musgrave, G.B. (TE)	11		11.3		
	A. Brown, Phi.	11	108	9.8		0
	Kmet, Chi. (TE)	11	104	9.5	15	0
	McCaffrey, S.F. (RB)			6.4		
	Mattison, Min. (RB)			4.8		
	Campbell, NY-G			4.8		
24t)	Campbell, NY-G					
24t)	Campbell, NY-G / RECEIVING YARDAGE LEADERS	11	47	4.3	9	0
24t)  NFC Rank	Campbell, NY-G  / RECEIVING YARDAGE LEADERS Player, Team	11 Yards	47	4.3 Avg 3	9 Long	0 TD
24t)  NFC  Rank 1)	Campbell, NY-G  / RECEIVING YARDAGE LEADERS Player, Team Jefferson, Min.	11 Yards 458	47 Rec 27	4.3 Avg 1 17.0	9 Long 52t	0 TD 1
24t)  NFC Rank 1) 2)	Campbell, NY-G  / RECEIVING YARDAGE LEADERS  Player, Team Jefferson, Min. Olave, N.O.	11 Yards 458 302	47 Rec 27 22	4.3 Avg 1 17.0 13.7	9 Long 52t 45	0 TD 1 0
24t)  NFC Rank 1) 2) 3)	Campbell, NY-G  / RECEIVING YARDAGE LEADERS  Player, Team Jefferson, Min. Olave, N.O. St. Brown, Det.	11 Yards 458 302 275	47 Rec 27 : 22 : 21 :	Avg 17.0 13.7	9 Song 52t 45 39	TD 1 0
24t)  NFC Rank 1) 2) 3) 4)	Campbell, NY-G  / RECEIVING YARDAGE LEADERS  Player, Team Jefferson, Min. Olave, N.O. St. Brown, Det. Lamb, Dal.	11 Yards 458 302 275 273	Rec 27 22 21 19	Avg 117.013.713.1	9 Long 52t 45 39 49	0 TD 1 0 1
24t)  NFC Rank 1) 2) 3) 4) 5)	Campbell, NY-G  / RECEIVING YARDAGE LEADERS  Player, Team Jefferson, Min. Olave, N.O. St. Brown, Det. Lamb, Dal. *Nacua, LA-R	11 Yards 458 302 275 273 266	Rec 27: 22: 21: 19: 25:	Avg 117.013.713.114.410.6	9 52t 45 39 49 21	0 TD 1 0 1 0
NFC Rank 1) 2) 3) 4) 5)	Campbell, NY-G  / RECEIVING YARDAGE LEADERS  Player, Team Jefferson, Min. Olave, N.O. St. Brown, Det. Lamb, Dal. *Nacua, LA-R Samuel, S.F.	11 Yards 458 302 275 273 266 247	Rec 27 : 22 : 21 : 19 : 25 : 17 :	Avg 17.0 13.7 13.1 14.4 10.6 14.5	9 52t 45 39 49 21	TD 1 0 1 0 0 1
NFC Rank 1) 2) 3) 4) 5) 6) 7)	Campbell, NY-G  / RECEIVING YARDAGE LEADERS  Player, Team Jefferson, Min. Olave, N.O. St. Brown, Det. Lamb, Dal. *Nacua, LA-R Samuel, S.F. Evans, T.B.	11 Yards 458 302 275 273 266 247 237	Rec 27 : 22 : 21 : 19 : 25 : 17 : 12 :	Avg 117.0 13.7 13.1 14.4 10.6 14.5 19.8	9 52t 45 39 49 21 40	TD 1 0 1 0 0 1 2
24t)  NFC Rank 1) 2) 3) 4) 5) 6) 7) 8)	Campbell, NY-G  / RECEIVING YARDAGE LEADERS  Player, Team Jefferson, Min. Olave, N.O. St. Brown, Det. Lamb, Dal. *Nacua, LA-R Samuel, S.F. Evans, T.B. Metcalf, Sea.	11 Yards 458 302 275 273 266 247 237 234	Rec 27 : 22 : 21 : 19 : 25 : 17 : 12 : 15 : .	Avg 117.0 13.7 13.1 14.4 10.6 14.5 19.8 15.6	9 52t 45 39 49 21 40 70	0 TD 1 0 1 0 0 1 2 1
24t)  NFC Rank 1) 2) 3) 4) 5) 6) 7) 8) 9)	Campbell, NY-G  / RECEIVING YARDAGE LEADERS  Player, Team Jefferson, Min. Olave, N.O. St. Brown, Det. Lamb, Dal. *Nacua, LA-R Samuel, S.F. Evans, T.B. Metcalf, Sea. Thielen, Car.	11 Yards 458 302 275 273 266 247 237 234 211	Rec 27 22 1 19 25 17 12 15 20	Avg 117.0 13.7 13.1 14.4 10.6 14.5 19.8 15.6 10.6	9 52t 45 39 49 21 40 70 34 25	0 TD 1 0 1 0 0 1 2 1 2
24t)  NFC Rank 1) 2) 3) 4) 5) 6) 7) 8) 9) 10)	Campbell, NY-G  / RECEIVING YARDAGE LEADERS  Player, Team Jefferson, Min. Olave, N.O. St. Brown, Det. Lamb, Dal. *Nacua, LA-R Samuel, S.F. Evans, T.B. Metcalf, Sea. Thielen, Car. Atwell, LA-R	11 Yards 458 302 275 273 266 247 237 234 211 196	Rec 27 : 22 : 19 : 25 : 17 : 12 : 20 : 13 : .	Avg 117.0 13.7 13.1 14.4 10.6 14.5 19.8 15.6 10.6 15.1	9 52t 45 39 49 21 40 70 34 25 44	TD 1 0 1 0 0 1 2 1 2
24t)  NFC Rank 1) 2) 3) 4) 5) 6) 7) 8) 9) 10) 11)	Campbell, NY-G  / RECEIVING YARDAGE LEADERS  Player, Team Jefferson, Min. Olave, N.O. St. Brown, Det. Lamb, Dal. *Nacua, LA-R Samuel, S.F. Evans, T.B. Metcalf, Sea. Thielen, Car. Atwell, LA-R *LaPorta, Det. (TE)	11 Yards 458 302 275 273 266 247 237 234 211 196 186	Rec 27 22 19 25 17 12 15 20 13 18	Avg 117.0 13.7 13.1 14.4 10.6 14.5 19.8 15.6 10.6 15.1 10.3	9 52t 45 39 49 21 40 70 34 25 44 45t	TD 1 0 1 0 0 1 2 1 2 0 1
24t)  NFC Rank 1) 2) 3) 4) 5) 6) 7) 8) 9) 10) 11) 12)	Campbell, NY-G  / RECEIVING YARDAGE LEADERS  Player, Team Jefferson, Min. Olave, N.O. St. Brown, Det. Lamb, Dal. *Nacua, LA-R Samuel, S.F. Evans, T.B. Metcalf, Sea. Thielen, Car. Atwell, LA-R *LaPorta, Det. (TE) *Addison, Min.	11 Yards 458 302 275 273 266 247 237 234 211 196 186 185	Rec 27 22 21 19 25 17 12 15 20 13 18 13	Avg 1 17.0 13.7 13.1 14.4 10.6 14.5 19.8 15.6 10.6 15.1	9 52t 45 39 49 21 40 70 34 25 44 45t 62t	0 TD 1 0 1 0 0 1 2 1 2 0 1 2
24t)  NFC Rank 1) 2) 3) 4) 5) 6) 7) 8) 9) 10) 11) 12) 13)	Campbell, NY-G  / RECEIVING YARDAGE LEADERS  Player, Team Jefferson, Min. Olave, N.O. St. Brown, Det. Lamb, Dal. *Nacua, LA-R Samuel, S.F. Evans, T.B. Metcalf, Sea. Thielen, Car. Atwell, LA-R *LaPorta, Det. (TE) *Addison, Min. Hockenson, Min. (TE)	11 Yards 458 302 275 273 266 247 237 234 211 196 186 185 179	Rec 27 22 21 19 25 17 12 15 20 13 18 13 23	Avg 1 17.0 13.7 13.1 14.4 10.6 14.5 19.8 15.6 10.3 14.2 7.8	9 52t 45 39 49 21 40 70 34 25 44 45t 62t 24	0 TD 1 0 1 0 0 1 2 1 2 0 1 2 2
24t)  NFC Rank 1) 2) 3) 4) 5) 6) 7) 8) 9) 10) 11) 12) 13) 14)	Campbell, NY-G  / RECEIVING YARDAGE LEADERS  Player, Team Jefferson, Min. Olave, N.O. St. Brown, Det. Lamb, Dal. *Nacua, LA-R Samuel, S.F. Evans, T.B. Metcalf, Sea. Thielen, Car. Atwell, LA-R *LaPorta, Det. (TE) *Addison, Min. Hockenson, Min. (TE) D. Smith, Phi.	11 Yards 458 302 275 273 266 247 237 234 211 196 186 185 179 178	Rec 27 22 21 19 25 17 12 15 20 13 18 13 23 11	Avg 1 17.0 13.7 13.1 14.4 10.6 14.5 19.8 15.6 10.6 15.1 10.3 14.2 7.8 16.2	9 52t 45 39 49 21 40 70 34 45t 45t 24 63t	0 TD 1 0 1 0 0 1 2 1 2 0 1 2 2 2 2
NFC Rank 1) 2) 3) 4) 5) 6) 7) 8) 9) 10) 11) 12) 13) 14) 15)	Campbell, NY-G  / RECEIVING YARDAGE LEADERS  Player, Team Jefferson, Min. Olave, N.O. St. Brown, Det. Lamb, Dal. *Nacua, LA-R Samuel, S.F. Evans, T.B. Metcalf, Sea. Thielen, Car. Atwell, LA-R *LaPorta, Det. (TE) *Addison, Min. Hockenson, Min. (TE) D. Smith, Phi. Aiyuk, S.F.	11 Yards 458 302 275 273 266 247 237 234 211 196 186 185 179 178	Rec 27 : 22 : 21 : 19 : 25 : 17 : 12 : 15 : 20 : 13 : 18 : 13 : 23 : 11 : 11 : 11 : 11	Avg 1 17.0 13.7 13.1 14.4 10.6 14.5 19.8 15.6 10.3 14.2 7.8 16.2 15.6	9 52t 45 39 49 21 40 70 34 45t 62t 24 63t 23	0 TD 1 0 1 0 1 2 1 2 0 1 2 2 2 2 2
NFC Rank 1) 2) 3) 4) 5) 6) 7) 8) 9) 11) 12) 13) 14) 15) 16)	/ RECEIVING YARDAGE LEADERS  Player, Team Jefferson, Min. Olave, N.O. St. Brown, Det. Lamb, Dal. *Nacua, LA-R Samuel, S.F. Evans, T.B. Metcalf, Sea. Thielen, Car. Atwell, LA-R *LaPorta, Det. (TE) *Addison, Min. Hockenson, Min. (TE) D. Smith, Phi. Aiyuk, S.F. Moore, Chi.	11 Yards 458 302 275 273 266 247 237 234 211 196 186 185 179 178 172	Rec 27 : 22 : 21 : 19 : 25 : 17 : 12 : 15 : 20 : 13 : 18 : 13 : 23 : 11 : 11 : 11 : 11 : 11 : 11	Avg 17.0 13.7 13.1 14.4 10.6 14.5 19.8 15.6 10.3 14.2 7.8 16.2 15.6 15.5	9 52t 45 39 49 21 40 70 34 25 44 45t 24 63t 23 33	TD 1 0 1 0 1 2 1 2 2 2 2 1
NFC Rank 1) 2) 3) 4) 5) 6) 7) 8) 9) 10) 11) 12) 13) 14) 15) 16) 17)	/ RECEIVING YARDAGE LEADERS  Player, Team Jefferson, Min. Olave, N.O. St. Brown, Det. Lamb, Dal. *Nacua, LA-R Samuel, S.F. Evans, T.B. Metcalf, Sea. Thielen, Car. Atwell, LA-R *LaPorta, Det. (TE) *Addison, Min. Hockenson, Min. (TE) D. Smith, Phi. Aiyuk, S.F. Moore, Chi. Thomas, N.O.	11 Yards 458 302 275 273 266 247 237 234 211 196 185 179 178 172 170 166	Rec 27 : 22 : 21 : 19 : 25 : 17 : 12 : 15 : 20 : 13 : 18 : 13 : 23 : 11 : 11 : 18	Avg 17.0 13.7 13.1 14.4 10.6 14.5 19.8 15.6 10.6 15.1 10.3 14.2 7.8 16.2 15.6 15.5 9.2	9 52t 45 39 49 21 40 70 34 45t 62t 23 33 25	TD 1 0 1 0 1 2 1 2 2 2 2 1 0
24t)  NFC Rank 1) 2) 3) 4) 5) 6) 7) 8) 9) 10) 11) 12) 13) 14) 15) 16) 17) 18)	/ RECEIVING YARDAGE LEADERS  Player, Team Jefferson, Min. Olave, N.O. St. Brown, Det. Lamb, Dal. *Nacua, LA-R Samuel, S.F. Evans, T.B. Metcalf, Sea. Thielen, Car. Atwell, LA-R *LaPorta, Det. (TE) *Addison, Min. Hockenson, Min. (TE) D. Smith, Phi. Aiyuk, S.F. Moore, Chi. Thomas, N.O. *Mi. Wilson, Ariz	11 Yards 458 302 275 273 266 247 237 234 211 196 186 185 179 178 172 170 166 161	Rec 27 : 22 : 21 : 19 : 25 : 17 : 12 : 15 : 20 : 13 : 18 : 13 : 23 : 11 : 11 : 18 : 7 :	Avg 17.0 13.7 13.1 14.4 10.6 14.5 19.8 15.6 10.6 15.1 10.3 14.2 7.8 16.2 15.6 15.5 9.2 23.0	9 52t 45 39 49 21 40 70 34 25 44 62t 23 33 25 69	TD 1 0 1 0 1 2 1 2 2 2 2 1 0 0
24t)  NFC Rank 1) 2) 3) 4) 5) 6) 7) 8) 9) 10) 11) 12) 13) 14) 15) 16) 17) 18) 19)	/ RECEIVING YARDAGE LEADERS Player, Team Jefferson, Min. Olave, N.O. St. Brown, Det. Lamb, Dal. *Nacua, LA-R Samuel, S.F. Evans, T.B. Metcalf, Sea. Thielen, Car. Atwell, LA-R *LaPorta, Det. (TE) *Addison, Min. Hockenson, Min. (TE) D. Smith, Phi. Aiyuk, S.F. Moore, Chi. Thomas, N.O. *Mi. Wilson, Ariz Shaheed, N.O.	11 Yards 458 302 275 273 266 247 237 234 211 196 186 185 179 178 172 170 166 161	Rec 27 : 22 : 21 : 19 : 25 : 17 : 12 : 15 : 20 : 13 : 11 : 11 : 18 : 7 : 9	Avg 1 17.0 13.7 13.1 14.4 10.6 14.5 19.8 15.6 10.3 14.2 7.8 16.2 15.5 9.2 23.0 16.9	9 ong 52t 45 39 49 21 40 70 34 45t 45t 23 33 25 45 45 45 45 45 45 46 47 47 47 47 47 47 47 47 47 47	TD 1 0 1 0 1 2 1 2 2 2 2 1 0 0 1
24t)  NFC Rank 1) 2) 3) 4) 5) 6) 7) 8) 9) 10) 11) 12) 13) 14) 15) 16) 17) 18) 19) 20)	Campbell, NY-G  / RECEIVING YARDAGE LEADERS  Player, Team Jefferson, Min. Olave, N.O. St. Brown, Det. Lamb, Dal. *Nacua, LA-R Samuel, S.F. Evans, T.B. Metcalf, Sea. Thielen, Car. Atwell, LA-R *LaPorta, Det. (TE) *Addison, Min. Hockenson, Min. (TE) D. Smith, Phi. Aiyuk, S.F. Moore, Chi. Thomas, N.O. *Mi. Wilson, Ariz Shaheed, N.O. *Reed, G.B.	11  Yards 458 302 275 273 266 247 237 234 211 196 186 185 179 178 172 170 166 161 152 148	Rec 27 22 21 19 25 17 12 15 20 13 18 13 23 11 11 18 7 9 9	Avg 1 17.0 13.7 13.1 14.4 10.6 14.5 19.8 15.6 10.3 14.2 7.8 16.2 15.6 15.5 9.2 23.0 16.9 16.4	9 Song 52t 45 39 49 21 40 70 34 25 44 45t 24 62t 23 33 25 45 33 45 35 45 36 37 46 47 47 47 47 47 47 47 47 47 47	TD 1 0 1 0 1 2 1 2 2 2 2 1 0 0 1 2 2
24t)  NFC Rank 1) 2) 3) 4) 5) 6) 7) 8) 9) 10) 11) 12) 13) 14) 15) 16) 17) 18) 19) 20) 21)	/ RECEIVING YARDAGE LEADERS Player, Team Jefferson, Min. Olave, N.O. St. Brown, Det. Lamb, Dal. *Nacua, LA-R Samuel, S.F. Evans, T.B. Metcalf, Sea. Thielen, Car. Atwell, LA-R *LaPorta, Det. (TE) *Addison, Min. Hockenson, Min. (TE) D. Smith, Phi. Aiyuk, S.F. Moore, Chi. Thomas, N.O. *Mi. Wilson, Ariz Shaheed, N.O. *Reed, G.B. J. Reynolds, Det.	11  Yards 458 302 275 273 266 247 237 234 211 196 186 185 179 178 172 170 166 161 152 148 146	47  Rec 27 22 21 19 25 17 12 15 20 13 18 13 23 11 11 18 7 9 9 9 9	4.3  Avg 1 17.0 13.7 13.1 14.4 10.6 14.5 19.8 15.6 10.3 14.2 7.8 16.2 15.6 15.5 9.2 23.0 16.9 16.4 16.2	9 ong 52t 45 39 49 21 40 70 34 45t 45t 23 33 25 45 45 45 45 45 45 46 47 47 47 47 47 47 47 47 47 47	TD 1 0 1 0 1 2 2 2 2 1 0 0 1 2 2 2 2
24t)  NFC Rank 1) 2) 3) 4) 5) 6) 7) 8) 9) 10) 11) 12) 13) 14) 15) 16) 17) 18) 19) 20)	/ RECEIVING YARDAGE LEADERS Player, Team Jefferson, Min. Olave, N.O. St. Brown, Det. Lamb, Dal. *Nacua, LA-R Samuel, S.F. Evans, T.B. Metcalf, Sea. Thielen, Car. Atwell, LA-R *LaPorta, Det. (TE) *Addison, Min. Hockenson, Min. (TE) D. Smith, Phi. Aiyuk, S.F. Moore, Chi. Thomas, N.O. *Mi. Wilson, Ariz Shaheed, N.O. *Reed, G.B. J. Reynolds, Det. Brown, Ariz	11  Yards 458 302 275 273 266 247 237 234 211 196 186 185 179 178 172 170 166 161 152 148	Rec 27 22 21 19 25 17 12 15 20 13 18 13 23 11 11 18 7 9 9 9 14	4.3  Avg 1 17.0 13.7 13.1 14.4 10.6 14.5 19.8 15.6 10.3 14.2 7.8 16.2 15.6 15.5 9.2 23.0 16.9 16.4 16.2 10.2	9 20ng 52t 45 39 49 21 40 70 34 45t 24 62t 23 33 25 45 30 31 32 33 33 33 33 33 33 33 33 33	TD 1 0 1 0 1 2 2 2 1 0 0 1 2 2 2 2 2 1 0 0 1 2 2 2 2
24t)  NFC Rank 1) 2) 3) 4) 5) 6) 7) 8) 9) 10) 11) 12) 13) 14) 15) 16) 17) 18) 19) 20) 21)	/ RECEIVING YARDAGE LEADERS Player, Team Jefferson, Min. Olave, N.O. St. Brown, Det. Lamb, Dal. *Nacua, LA-R Samuel, S.F. Evans, T.B. Metcalf, Sea. Thielen, Car. Atwell, LA-R *LaPorta, Det. (TE) *Addison, Min. Hockenson, Min. (TE) D. Smith, Phi. Aiyuk, S.F. Moore, Chi. Thomas, N.O. *Mi. Wilson, Ariz Shaheed, N.O. *Reed, G.B. J. Reynolds, Det.	11  Yards 458 302 275 273 266 247 237 234 211 196 186 185 179 178 172 170 166 161 152 148 146	Rec 27 22 21 19 25 17 12 15 20 13 18 13 23 11 11 18 7 9 9 9 14	4.3  Avg 1 17.0 13.7 13.1 14.4 10.6 14.5 19.8 15.6 10.3 14.2 7.8 16.2 15.6 15.5 9.2 23.0 16.9 16.4 16.2	9 20ng 52t 45 39 49 21 40 70 34 45t 24 62t 23 33 25 45 30 31 32 33 33 33 33 33 33 33 33 33	TD 1 0 1 0 1 2 2 2 2 1 0 0 1 2 2 2 2
24t)  NFC Rank 1) 2) 3) 4) 5) 6) 7) 8) 9) 10) 11) 12) 13) 14) 15) 16) 17) 18) 19) 20) 21) 22)	/ RECEIVING YARDAGE LEADERS Player, Team Jefferson, Min. Olave, N.O. St. Brown, Det. Lamb, Dal. *Nacua, LA-R Samuel, S.F. Evans, T.B. Metcalf, Sea. Thielen, Car. Atwell, LA-R *LaPorta, Det. (TE) *Addison, Min. Hockenson, Min. (TE) D. Smith, Phi. Aiyuk, S.F. Moore, Chi. Thomas, N.O. *Mi. Wilson, Ariz Shaheed, N.O. *Reed, G.B. J. Reynolds, Det. Brown, Ariz	11  Yards 458 302 275 273 266 247 237 234 211 196 186 185 179 178 172 170 166 161 152 148 146 143	47  Rec 27 22 21 19 25 17 12 15 20 13 18 13 23 11 11 18 7 9 9 9 14 13	4.3  Avg 1 17.0 13.7 13.1 14.4 10.6 14.5 19.8 15.6 10.3 14.2 7.8 16.2 15.6 15.5 9.2 23.0 16.9 16.4 16.2 10.2	9 20 30 31 32 43 43 45 43 45 45 45 45 45 45 45 45 45 45	TD 1 0 1 0 1 2 2 2 1 0 0 1 2 2 2 2 2 1 0 0 1 2 2 2 2
24t)  NFC Rank 1) 2) 3) 4) 5) 6) 7) 8) 9) 10) 11) 12) 13) 14) 15) 16) 17) 18) 19) 20) 21) 22) 23)	/ RECEIVING YARDAGE LEADERS  Player, Team Jefferson, Min. Olave, N.O. St. Brown, Det. Lamb, Dal. *Nacua, LA-R Samuel, S.F. Evans, T.B. Metcalf, Sea. Thielen, Car. Atwell, LA-R *LaPorta, Det. (TE) *Addison, Min. Hockenson, Min. (TE) D. Smith, Phi. Aiyuk, S.F. Moore, Chi. Thomas, N.O. *Mi. Wilson, Ariz Shaheed, N.O. *Reed, G.B. J. Reynolds, Det. Brown, Ariz Kittle, S.F. (TE) Waller, NY-G (TE)	11  Yards 458 302 275 273 266 247 237 234 211 196 186 185 179 178 172 170 166 161 152 148 146 143 139	47  Rec 27 22 21 19 25 17 12 15 20 13 18 13 23 11 11 18 7 9 9 14 13 12	4.3  Avg 1 17.0 13.7 13.1 14.4 10.6 14.5 19.8 15.6 10.3 14.2 7.8 16.2 15.6 15.5 9.2 23.0 16.9 16.4 16.2 10.7	9 ngt 45 49 21 40 34 45 41 45 45 45 45 45 45 45 45 45 45	TD 1 0 1 2 1 2 2 2 1 0 0 1 2 2 2 0 0
24t)  NFC Rank 1) 2) 3) 4) 5) 6) 7) 8) 9) 10) 11) 12) 13) 14) 15) 16) 17) 18) 19) 20) 21) 22) 23) 24) 25)	/ RECEIVING YARDAGE LEADERS Player, Team Jefferson, Min. Olave, N.O. St. Brown, Det. Lamb, Dal. *Nacua, LA-R Samuel, S.F. Evans, T.B. Metcalf, Sea. Thielen, Car. Atwell, LA-R *LaPorta, Det. (TE) *Addison, Min. Hockenson, Min. (TE) D. Smith, Phi. Aiyuk, S.F. Moore, Chi. Thomas, N.O. *Mi. Wilson, Ariz Shaheed, N.O. *Reed, G.B. J. Reynolds, Det. Brown, Ariz Kittle, S.F. (TE) Waller, NY-G (TE) Doubs, G.B.	11  Yards 458 302 275 273 266 247 237 234 211 196 186 185 179 178 172 170 166 161 152 148 146 143 139 132	47  Rec 27 22 21 19 25 17 12 15 20 13 18 13 23 11 11 18 7 9 9 14 13 12 11	4.3  Avg 1 17.0 13.7 13.1 14.4 10.6 14.5 19.8 15.6 10.3 14.2 7.8 16.2 15.6 15.5 9.2 23.0 16.9 16.4 16.2 10.7 11.0 11.7	9 ngt 45 49 21 40 34 45 41 42 43 43 45 45 45 45 45 45 45 45 45 45	0 TD 1 0 1 0 1 2 1 2 2 1 0 0 1 2 2 2 0 0 0
24t)  NFC Rank 1) 2) 3) 4) 5) 6) 7) 8) 9) 10) 11) 12) 13) 14) 15) 16) 17) 18) 19) 20) 21) 22) 23) 24) 25) 26)	/ RECEIVING YARDAGE LEADERS  Player, Team Jefferson, Min. Olave, N.O. St. Brown, Det. Lamb, Dal. *Nacua, LA-R Samuel, S.F. Evans, T.B. Metcalf, Sea. Thielen, Car. Atwell, LA-R *LaPorta, Det. (TE) *Addison, Min. Hockenson, Min. (TE) D. Smith, Phi. Aiyuk, S.F. Moore, Chi. Thomas, N.O. *Mi. Wilson, Ariz Shaheed, N.O. *Reed, G.B. J. Reynolds, Det. Brown, Ariz Kittle, S.F. (TE) Waller, NY-G (TE) Doubs, G.B. Samuel, Was.	11 Yards 458 302 275 273 266 247 237 234 211 196 186 185 179 178 172 170 166 161 152 148 146 143 139 132 129 127	Rec 27 22 21 19 25 17 12 15 20 13 18 13 23 11 11 18 7 9 9 14 13 12 11 10	Avg 1 17.0 13.7 13.1 14.4 10.6 14.5 19.8 15.6 15.1 10.3 14.2 7.8 16.2 15.6 15.7 11.0 11.7 12.7	9 1000 52t 45 39 40 70 34 45t 45t 24 45t 23 33 25 45 30 31 32 33 33 33 33 33 33 33 33 33	TD 1 0 1 0 1 2 1 2 2 2 1 0 0 1 2 2 2 0 0 3 0
24t)  NFC Rank 1) 2) 3) 4) 5) 6) 7) 8) 9) 10) 11) 12) 13) 14) 15) 16) 17) 18) 19) 20) 21) 22) 23) 24) 25) 26) 27)	/ RECEIVING YARDAGE LEADERS  Player, Team Jefferson, Min. Olave, N.O. St. Brown, Det. Lamb, Dal. *Nacua, LA-R Samuel, S.F. Evans, T.B. Metcalf, Sea. Thielen, Car. Atwell, LA-R *LaPorta, Det. (TE) *Addison, Min. Hockenson, Min. (TE) D. Smith, Phi. Aiyuk, S.F. Moore, Chi. Thomas, N.O. *Mi. Wilson, Ariz Shaheed, N.O. *Reed, G.B. J. Reynolds, Det. Brown, Ariz Kittle, S.F. (TE) Waller, NY-G (TE) Doubs, G.B. Samuel, Was. McLaurin, Was.	11 Yards 458 302 275 273 266 247 237 234 211 196 186 185 179 178 172 170 166 161 152 148 146 143 139 132 129 127 126	Rec 27 : 22 : 21 : 19 : 25 : 17 : 12 : 15 : 20 : 13 : 11 : 11 : 18 : 7 : 9 : 9 : 9 : 14 : 13 : 12 : 11 : 10 : 13 : 13 : 12 : 11 : 10 : 13 : 13 : 13 : 14 : 15 : 16 : 17 : 18 : 17 : 18 : 17 : 18 : 18 : 18	4.3  Avg 1 17.0 13.7 13.1 14.4 10.6 14.5 19.8 15.6 10.3 14.2 7.8 16.2 15.6 15.5 9.2 23.0 16.9 16.4 16.2 10.7 11.0 11.7 12.7 9.7	9 5201 521 45 39 49 21 40 70 34 452 44 624 631 23 33 25 45 30 31 32 32 33 33 33 33 34 35 36 37 37 37 37 37 37 37 37 37 37 37 37 37	TD 1 0 1 0 0 1 2 2 2 2 1 0 0 1 2 2 2 2 0 0 3 0 1
24t)  NFC Rank 1) 2) 3) 4) 5) 6) 7) 8) 9) 10) 11) 12) 13) 14) 15) 16) 17) 18) 19) 20) 21) 22) 23) 24) 25) 26) 27) 28)	/ RECEIVING YARDAGE LEADERS Player, Team Jefferson, Min. Olave, N.O. St. Brown, Det. Lamb, Dal. *Nacua, LA-R Samuel, S.F. Evans, T.B. Metcalf, Sea. Thielen, Car. Atwell, LA-R *LaPorta, Det. (TE) *Addison, Min. Hockenson, Min. (TE) D. Smith, Phi. Aiyuk, S.F. Moore, Chi. Thomas, N.O. *Mi. Wilson, Ariz Shaheed, N.O. *Reed, G.B. J. Reynolds, Det. Brown, Ariz Kittle, S.F. (TE) Waller, NY-G (TE) Doubs, G.B. Samuel, Was. *Musgrave, G.B. (TE)	11 Yards 458 302 275 273 266 247 237 234 211 196 186 185 179 178 172 170 166 161 152 148 146 143 139 132 129 127 126 124	Rec 27 22 21 19 25 17 12 15 20 13 18 13 23 11 11 18 7 9 9 9 14 13 12 11 10 13 11	4.3  Avg 1 17.0 13.7 13.1 14.4 10.6 14.5 19.8 15.6 10.3 14.2 7.8 16.2 15.6 15.5 9.2 23.0 16.9 16.4 16.2 10.7 11.0 11.7 12.7 9.7 11.3	9 Signature of the state of th	TD 1 0 1 0 0 1 2 2 2 2 1 0 0 1 2 2 2 2 0 0 3 0 1 0
24t)  NFC Rank 1) 2) 3) 4) 5) 6) 7) 8) 9) 10) 11) 12) 13) 14) 15) 16) 17) 18) 19) 20) 21) 22) 23) 24) 25) 26) 27)	/ RECEIVING YARDAGE LEADERS  Player, Team Jefferson, Min. Olave, N.O. St. Brown, Det. Lamb, Dal. *Nacua, LA-R Samuel, S.F. Evans, T.B. Metcalf, Sea. Thielen, Car. Atwell, LA-R *LaPorta, Det. (TE) *Addison, Min. Hockenson, Min. (TE) D. Smith, Phi. Aiyuk, S.F. Moore, Chi. Thomas, N.O. *Mi. Wilson, Ariz Shaheed, N.O. *Reed, G.B. J. Reynolds, Det. Brown, Ariz Kittle, S.F. (TE) Waller, NY-G (TE) Doubs, G.B. Samuel, Was. McLaurin, Was.	11 Yards 458 302 275 273 266 247 237 234 211 196 186 185 179 178 172 170 166 161 152 148 146 143 139 132 129 127 126	47  Rec 27 22 21 19 25 17 12 15 20 13 18 13 23 11 11 18 7 9 9 9 14 13 12 11 10 13 11 7	4.3  Avg 1 17.0 13.7 13.1 14.4 10.6 14.5 19.8 15.6 10.3 14.2 7.8 16.2 15.6 15.5 9.2 23.0 16.9 16.4 16.2 10.7 11.0 11.7 12.7 9.7	9 ng 52t 45 39 40 70 34 452t 452t 62t 23 33 25 45 30 31 32 33 33 36 37 36 37 36 36 37 36 36 37 38 38 38 38 38 38 38 38 38 38	TD 1 0 1 0 0 1 2 2 2 2 1 0 0 1 2 2 2 2 0 0 3 0 1

#### NFC / THIRD-DOWN RECEIVING LEADERS

NFC /	/ THIRD-DOWN RECEIVING I	LEADERS				
Rank	Player, Team	Rec	Yards			'D
1)	Thielen, Car.	11	133	12.1	25	0
2)	*Nacua, LA-R		89			
3t)	*Addison, Min.	6	136	22.7	62t	2
3t)	Lamb, Dal.	6	123	20.5	49	0
3t)	Hockenson, Min. (TE)	6	63	10.5	24	0
3t)	*Robinson, Atl. (RB)	6	36	6.0	17	1
7t)	Olave, N.O.	5	109	21.8	45	0
7t)	Jefferson, Min.	5	69	13.8	23	0
7t)	Godwin, T.B.	5	58	11.6	16	0
7t)	Brown, Ariz	5	54	10.8		1
7t)	*Musgrave, G.B. (TE)	5	50	10.0	17	0
	Thomas, N.O.	5	46	9.2	19	0
13t)	Evans, T.B.	4	69	17.3	32t	1
13t)	Shaheed, N.O.	4	67	16.8	41	1
13t)	Aiyuk, S.F.	4	66	16.5	22	0
	Moore, Chi.	4	63	15.8	31	1
13t)	Doubs, G.B.	4	34	8.5	13	2
13t)	Pollard, Dal. (RB)	4	34	8.5	19	0
13t)	Otton, T.B. (TE)	4	27	6.8	9	0
13t)	Lockett, Sea.	4	24	6.0	12	1
13t)	Ertz, Ariz (TE)	4	18	6.0 4.5	6	0
22t)	Hollins, Atl.	3	77			0
22t)	D. Smith, Phi.	3	73	24.3	63t	1
22t)	Atwell, LA-R	3	61	20.3	44	0
22t)	Metcalf, Sea.	3	60	20.0	28	0
22t)	*Reed, G.B.	3	59	19.7	30	0
22t)	D. London, Atl.	3	54	18.0	28	0
	St. Brown, Det.	3	39	13.0	19	1
	J. Reynolds, Det.	3	34	11.3	18	0
22t)	*Palmer, T.B.	3	28	9.3	20	1
22t)	McCaffrey, S.F. (RB)	3	26	8.7	17	0
22t)	*Smith-Njigba, Sea.	3				0
	Waller, NY-G (TE)	3	25	8.7 8.3	12	0
22t)	Ferguson, Dal. (TE)	3	24	8.0		1
22t)	A. Brown, Phi.	3	22	7.3	12	0
22t)	Kittle, S.F. (TE)	3	20	6.7	11	0
	*LaPorta, Det. (TE)	3	20	6.7	12	0
	Gibson, Was. (RB)	3		6.3		0
	*R. Johnson, Chi. (RB)	3		6.3		0
	Moore, Ariz	3		4.7		0
22t)	Barkley, NY-G (RB)	3	12	4.0	9t	1

NFC / LEADING SCORERS, NONKICKE	RS				
Rank Player, Team	TD Rusl	h Rec	Ret	X2	Pts
1t) Walker, Sea. (RB)		4 0	0	0	24
1t) K. Williams, LA-R (RB)	4 :	3 1	0	0	24
3) Robinson, Was. (RB)		2 1	0	1	20
4t) Doubs, G.B. (WR)		0 3	0	0	18
4t) McCaffrey, S.F. (RB)		3 0	0	0	18
6t) Lockett, Sea. (WR)		0 2	0	1	14
6t) Pollard, Dal. (RB)		2 0	0	1	14
		0 2	0	1	
6t) Thielen, Car. (WR)					14
9t) *Addison, Min. (WR)		0 2	0	0	12
9t) Aiyuk, S.F. (WR)		0 2	0	0	12
9t) Allgeier, Atl. (RB)		2 0	0	0	12
9t) Barkley, NY-G (RB)		1 1	0	0	12
9t) Brown, Ariz (WR)		0 2	0	0	12
9t) Conner, Ariz (RB)	2 2	2 0	0	0	12
9t) Evans, T.B. (WR)	2 (	0 2	0	0	12
9t) Hockenson, Min. (TE)	2 (	0 2	0	0	12
9t) Hurts, Phi. (QB)	2 2	2 0	0	0	12
9t) A. Jones, G.B. (RB)		1 1	0	0	12
9t) Jones, N.O. (RB)		2 0	0	0	12
9t) Montgomery, Det. (RB)		2 0	0	0	12
9t) Osborn, Min. (WR)		0 2	0	0	12
9t) *Reed, G.B. (WR)			0	0	12
9t) J. Reynolds, Det. (WR)		0 2	0	0	12
9t) Samuel, S.F. (WR)		1 1	0	0	12
9t) Shaheed, N.O. (WR)		0 1	1	0	12
9t) D. Smith, Phi. (WR)	2 (	0 2	0	0	12
27) Dobbs, Ariz (QB)	1 :	1 0	0	1	8
NFC / LEADING SCORERS, KICKERS					
Rank Player, Team	PAT	FG	Pct	Long	Pts
1t) Aubrey, Dal.	6/7	10/10 1			36
1t) *Moody, S.F.	9/9	9/91	.000	57	36
3) Myers, Sea.	7/ 7				31
4) Prater, Ariz	4/4	8/9	.889	62	28
5) Koo, Atl.	4/5				
6t) Elliott, Phi.	5/6		.857		
6t) *Grupe, N.O.	5/5		.857	52	23
6t) Maher, LA-R	5/5		.750	54	23
9) Pineiro, Car.	4/4		.857	54	22
10) Slye, Was.	5/5		.714	51	20
11t) *Carlson, G.B.	9/9	3/ 3 1		52	18
		3/31			
11t) Patterson, Det.	9/9			38	18
13) McLaughlin, T.B.	5/5	4/5		57	17
14t) Joseph, Min.	9/9	2/21		25	15
14t) Santos, Chi.	3/3			52	15
16) Gano, NY-G	4/ 4	3/ 5	.600	57	13
NEG / HOUSENDEGUS OF THE STREET					
NFC / TOUCHBACKS ON KICKOFFS	EED.				
Rank Player, Team	TB				
1) Aubrey, Dal.	20				
2t) Myers, Sea.	16				
2t) Prater, Ariz	16				
4) *Grupe, N.O.	13				
5t) Joseph, Min.	12				
5t) Pinion, Atl.	12				
5t) Slye, Was.	12				
8) Elliott, Phi.	11				
9t) *E. Evans, LA-R	10				
9t) Fox, Det.	10				
9t) Gano, NY-G	10				
9t) *Moody, S.F.	10				
13t) Camarda, T.B.	9				
13t) Santos, Chi.	9				
15t) *Carlson, G.B.	8				
15t) Pineiro, Car.	8				
17) Wishnowsky, S.F.	4				

#### NFC / MOST YARDS FROM SCRIMMAGE

NFC	/ MOST YARDS FROM SCRIMMAGE				_			_		
_	_	_	Total			shing			eivir	_
	Player, Team		Att+Rec	_			_	Yards		Avg
1)	Jefferson, Min. (WR)	458		17.0	0	0		458		17.0
2)	McCaffrey, S.F. (RB)	423	71	6.0	353	60	5.9	70	11	6.4
3)	*Robinson, Atl. (RB)	315	53	5.9	213	39	5.5	102	14	7.3
4)	Pollard, Dal. (RB)	312	74	4.2	264	62	4.3	48	12	4.0
5)	Olave, N.O. (WR)	302		13.7	0	0		302		13.7
6)	Samuel, S.F. (WR)	295	_	11.8	48	8	6.0	247	17	14.5
7)	Conner, Ariz (RB)	292	58	5.0	266	51	5.2	26	7	3.7
8)	Lamb, Dal. (WR)	282		13.4	9	2	4.5	273	19	14.4
9)	St. Brown, Det. (WR)	279	22	12.7	4	1	4.0	275	21	13.1
10)	Walker, Sea. (RB)	277	55	5.0	204	47	4.3	73	8	9.1
11)	*Nacua, LA-R (WR)	270	27	10.0	4	2	2.0	266	25	10.6
12)	Robinson, Was. (RB)	265	50	5.3	216	47	4.6	49	3	16.3
13)	Evans, T.B. (WR)	237	12	19.8	0	0		237	12	19.8
14)	Metcalf, Sea. (WR)	234	15	15.6	0	0		234	15	15.6
15)	Thielen, Car. (WR)	211	20	10.6	0	0		211	20	10.6
16)	Mattison, Min. (RB)	208	50	4.2	155	39	4.0	53	11	4.8
17)	Sanders, Car. (RB)	207	53	3.9	139	41	3.4	68	12	5.7
18)	Atwell, LA-R (WR)	201	14	14.4	5	1	5.0	196	13	15.1
19)	*Gibbs, Det. (RB)	198	41	4.8	139	31	4.5	59	10	5.9
20)	*LaPorta, Det. (TE)	186	18	10.3	0	0		186	18	10.3
21)	*Addison, Min. (WR)	185	13	14.2	0	0		185	13	14.2
22)	Swift, Phi. (RB)	184	33	5.6	178	29	6.1	6	4	1.5
23)	Hockenson, Min. (TE)	179	23	7.8	0	0		179	23	7.8
24)	D. Smith, Phi. (WR)	178	11	16.2	0	0		178	11	16.2
25t)	Aiyuk, S.F. (WR)	172	11	15.6	0	0		172	11	15.6
25t)	Brown, Ariz (WR)	172	15	11.5	29	1 :	29.0	143	14	10.2
27)	Allgeier, Atl. (RB)	171	43	4.0	135	38	3.6	36	5	7.2
28)	Moore, Chi. (WR)	170	11	15.5	0	0		170	11	15.5
29)	Thomas, N.O. (WR)	166	18	9.2	0	0		166	18	9.2
30)	Shaheed, N.O. (WR)	163	12	13.6	11	3	3.7	152	9	16.9

NFC	/ LEADERS IN FIRST DOWNS			
	Player, Team	Rush	Rec	Tot
1)	Jefferson, Min. (WR)	0	20	20
2t)	McCaffrey, S.F. (RB)	15	4	19
2t)	Pollard, Dal. (RB)	16	3	19
	*Robinson, Atl. (RB)	13	6	19
2t)	Robinson, Was. (RB)	16	3	19
6)	Walker, Sea. (RB)	13	4	17
7)	Conner, Ariz (RB)	14	2	16
8)	Olave, N.O. (WR)	0	15	15
9t)	*Nacua, LA-R (WR)	1	13	14
9t)	Thielen, Car. (WR)	0	14	14
11)	Samuel, S.F. (WR)	2	11	13
12t)	Atwell, LA-R (WR)	0	12	12
	Brown, Ariz (WR)	1	11	12
12t)	Lamb, Dal. (WR)	0		
12t)	St. Brown, Det. (WR)	0	12	12
	K. Williams, LA-R (RB)		3	
	Aiyuk, S.F. (WR)		11	
	Allgeier, Atl. (RB)	9	2	
	Barkley, NY-G (RB)	7	_	
	Metcalf, Sea. (WR)	0		
	Hockenson, Min. (TE)	0		10
	Swift, Phi. (RB)			10
	Doubs, G.B. (WR)		9	
	*Gibbs, Det. (RB)	6		9
	Herbert, Chi. (RB)		4	
	Hubbard, Car. (RB)		2	9
-	D. Jones, NY-G (QB)		0	9
	*LaPorta, Det. (TE)		9	9
	Mattison, Min. (RB)	7		9
	J. Reynolds, Det. (WR)	0		9
23t)	Sanders, Car. (RB)	6	3	9

#### NFC / LEADING PUNTERS

										Opp	Ret	In	Net
Rank	Player, Team	No	Yards	Lg	Avg	TB	Blk	Dwn	OB	Ret	Yds	20	Avg
1)	Camarda, T.B.	10	538	72	53.8	2	0	2	1	4	18	5	48.0
2)	Dickson, Sea.	9	481	73	53.4	2	0	1	1	5	21	2	46.7
3)	Wright, Min.	11	559	58	50.8	2	0	1	2	5	31	3	44.4
4)	Anger, Dal.	8	403	56	50.4	1	0	1	0	4	33	2	43.8
5)	Hekker, Car.	15	751	69	50.1	0	0	3	1	6	61	6	46.0
6)	Gillan, NY-G	12	587	62	48.9	0	0	1	0	6	39	2	45.7
7)	Way, Was.	12	584	66	48.7	0	0	2	0	7	96	5	40.7
8)	Pinion, Atl.	14	677	60	48.4	0	0	1	3	5	27	4	46.4
9)	Gill, Chi.	14	673	58	48.1	1	0	2	2	8	94	3	39.9
10)	Cooney, Ariz	10	475	56	47.5	1	0	0	1	5	24	2	43.1
11)	Whelan, G.B.	13	601	68	46.2	3	0	0	0	5	112	3	33.0
12)	Wishnowsky, S.F.	10	459	67	45.9	1	0	1	2	3	16	7	42.3
13)	Fox, Det.	12	549	62	45.8	0	0	2	0	6	27	6	43.5
14)	*Hedley, N.O.	17	744	52	43.8	1	0	2	4	9	56	5	39.3
15)	Siposs, Phi.	8	347	54	43.4	0	0	1	0	5	40	2	38.4

#### NFC / LEADING PUNTERS, NET AVERAGE

	,, , , _ , _ , _ , _ , _ ,												
										Opp	Ret	In	Net
Rank	Player, Team	No	Yards	Lg	Avg	TB	Blk	Dwn	OB	Ret	Yds	20	Avg
1)	Camarda, T.B.	10	538	72	53.8	2	0	2	1	4	18	5	48.0
2)	Dickson, Sea.	9	481	73	53.4	2	0	1	1	5	21	2	46.7
3)	Pinion, Atl.	14	677	60	48.4	0	0	1	3	5	27	4	46.4
4)	Hekker, Car.	15	751	69	50.1	0	0	3	1	6	61	6	46.0
5)	Gillan, NY-G	12	587	62	48.9	0	0	1	0	6	39	2	45.7
6)	Wright, Min.	11	559	58	50.8	2	0	1	2	5	31	3	44.4
7)	Anger, Dal.	8	403	56	50.4	1	0	1	0	4	33	2	43.8
8)	Fox, Det.	12	549	62	45.8	0	0	2	0	6	27	6	43.5
9)	Cooney, Ariz	10	475	56	47.5	1	0	0	1	5	24	2	43.1
10)	Wishnowsky, S.F.	10	459	67	45.9	1	0	1	2	3	16	7	42.3
11)	Way, Was.	12	584	66	48.7	0	0	2	0	7	96	5	40.7
12)	Gill, Chi.	14	673	58	48.1	1	0	2	2	8	94	3	39.9
13)	*Hedley, N.O.	17	744	52	43.8	1	0	2	4	9	56	5	39.3
14)	Siposs, Phi.	8	347	54	43.4	0	0	1	0	5	40	2	38.4
15)	Whelan, G.B.	13	601	68	46.2	3	0	0	0	5	112	3	33.0

#### NFC / PUNT RETURN LEADERS

111 0	TOTAL RELIGION DELIBERS						
Rank	Player, Team	Ret	FC	Yards	Avg	Long	TD
1)	Shaheed, N.O.	4	6	98	24.5	76t	1
2)	Dallas, Sea.	4	2	59	14.8	18	0
3)	*Reed, G.B.	5	1	58	11.6	35	0
4)	McCloud, S.F.	7	5	76	10.9	19	0
5)	Covey, Phi.	3	2	32	10.7	25	0
6)	Raymond, Det.	5	6	46	9.2	17	0
7)	Hughes, Atl.	5	3	31	6.2	16	0
8)	Powell, Min.	6	3	37	6.2	20	0
9)	Dortch, Ariz	7	3	43	6.1	19	0
10)	Thompkins, T.B.	6	0	36	6.0	16	0
11)	Crowder, Was.	5	2	19	3.8	6	0
12)	Smith-Marsette, Car.	7	2	26	3.7	13	0

#### NFC / KICKOFF RETURN LEADERS

Rank	Player, Team	Ret	Yards	Ava	Long	TD
	Nixon, G.B.		134	_		
2)	Dallas, Sea.	6	156	26.0	34	0
3t)	*Scott, Chi.	4	84	21.0	33	0
3t)	Shaheed, N.O.	9	189	21.0	27	0

NFC / LI	EADERS	IN	INTERCEPTIONS
----------	--------	----	---------------

Rank	Player, Team	Int	Yards	Avg	Long	TD
1)	Bates, Atl.	3	3	1.0	3	0
2t)	Hufanga, S.F.	2	36	18.0	28	0
2t)	*Izien, T.B.	2	18	9.0	14	0
4t)	Slay, Phi.	1	70	70.0	70t	1
4t)	*Branch, Det.	1	50	50.0	50t	1
4t)	Sanborn, Chi.	1	42	42.0	42	0
4t)	T. Brown, Sea.	1	40	40.0	40t	1
4t)	Q. Walker, G.B.	1	37	37.0	37t	1
4t)	Thompson, Ariz	1	35	35.0	35	0
4t)	Kearse, Dal.	1	32	32.0	32	0
4t)	Bland, Dal.	1	22	22.0	22t	1
4t)	Lenoir, S.F.	1	21	21.0	21	0
4t)	Bell, Car.	1	11	11.0	11	0
4t)	Ward, S.F.	1	9	9.0	9	0
4t)	Diggs, Dal.	1	8	8.0	8	0
4t)	Maye, N.O.	1	5	5.0	5	0
4t)	Barrett, T.B.	1	4	4.0	4t	1
4t)	*Forbes, Was.	1	3	3.0	3	0
4t)	Oliver, S.F.	1	3	3.0	3	0
4t)	Collins, Ariz	1	1	1.0	1	0
4t)	Adebo, N.O.	1	0	0.0	0	0
4t)	Fuller, Was.	1	0	0.0	0	0
4t)	Gilmore, Dal.	1	0	0.0	0	0
4t)	Hooker, Dal.	1	0	0.0	0	0
4t)	Th. Jackson, Min.	1	0	0.0	0	0
4t)	L. Johnson, N.O.	1	0	0.0	0	0
4t)	*Q. Johnson, Chi.	1	0	0.0	0	0
4t)	Jones, Car.	1	0	0.0	0	0
4t)	Lattimore, N.O.	1	0	0.0	0	0
4t)	K. White, Ariz	1	0	0.0	0	0
4t)	Douglas, G.B.	1	-2	-2.0	-2	0

### NFC / LEADERS IN SACKS

MIC /	/ HEADERS IN SACKS	
Rank	Player, Team	Sacks
1)	Hunter, Min. (LB)	5.0
2)	Parsons, Dal. (LB)	4.0
3)	Gary, G.B. (LB)	3.5
4t)	Burns, Car. (LB)	3.0
4t)	Gardeck, Ariz (LB)	3.0
4t)	Jackson, S.F. (DE)	3.0
4t)	Odighizuwa, Dal. (DT)	3.0
4t)	Sweat, Was. (DE)	3.0
9t)	Dimukeje, Ariz (LB)	2.5
9t)	Granderson, N.O. (DE)	2.5
9t)	Luvu, Car. (LB)	2.5
12t)	Armstrong, Dal. (DE)	2.0
12t)	Clark, G.B. (NT)	2.0
12t)	Hargrave, S.F. (NT)	2.0
12t)	Hutchinson, Det. (DE)	2.0
12t)	Lawrence, Dal. (DE)	2.0
12t)	Tryon-Shoyinka, T.B. (LB)	2.0
18t)	Collins, Ariz (LB)	1.5
18t)	Davis, Phi. (DT)	1.5
18t)	Gross-Matos, Car. (LB)	1.5
18t)	Ja. Reed, Sea. (DE)	1.5
18t)	Sweat, Phi. (DE)	1.5
18t)	Vea, T.B. (DT)	1.5
18t)	Wyatt, G.B. (DT)	1.5
	*Young, LA-R (LB)	1.5
18t)	Young, Was. (DE)	1.5

WEEK 3 / THROUGH SUNDAY, SEPTEMBER 24, 2023

NFC ,	/ FUMBLE RECOVERIES			
Rank	Player, Team	TotRec	OffRec	DefRec
1)	Purdy, S.F.	3	3	0
2t)	Biadasz, Dal.	2	2	0
2t)	D. Jones, NY-G	2	2	0
2t)	Love, G.B.	2	2	0
5t)	Adebo, N.O.	1	0	1
5t)	Anderson, Was.	1	0	1
5t)	Barton, Was.	1	0	1
5t)	Campbell, NY-G	1	1	0
5t)	Carter, Atl.	1	0	1
5t)	*Clifford, G.B.	1	1	0
5t)	Collins, Ariz	1	0	1
5t)	Cox, Phi.	1	0	1
5t)	Cunningham, Phi.	1	0	1
5t)	Dobbs, Ariz	1	1	0
5t)	Douglas, G.B.	1	0	1
5t)	J. Evans, Phi.	1	0	1
5t)	Fields, Chi.	1	1	0
5t)	Glowinski, NY-G	1	1	0
5t)	Goff, Det.	1	1	0
5t)	Hicks, Min.	1	0	1
5t)	Hutchinson, Det.	1	0	1
5t)	Love, Sea.	1	0	1
5t)	Mayfield, T.B.	1	1	0
5t)	McCaffrey, S.F.	1	1	0
5t)	Morrow, Phi.	1	0	1
5t)	Mukuamu, Dal.	1	0	1
5t)	Parsons, Dal.	1	0	1
5t)	Patrick, Chi.	1	1	0
5t)	Payne, Was.	1	0	1
5t)	Ja. Reed, Sea.	1	0	1
5t)	Ridder, Atl.	1	1	0
5t)	*Ringo, Phi.	1	1	0
5t)	C. Thomas, Ariz	1	0	1
5t)	Tryon-Shoyinka, T.B.	1	0	1
5t)	Williams, N.O.	1	1	0
5t)	Winfield, T.B.	1	0	1
5t)	Wylie, Was.	1	1	0
5t)	*Young, Car.	1	1	0

NFC	NFC / OFFENSIVE FUMBLE RECOVERIES										
Rank	Player, Team	Ret	Yards	Avg	Long	TD					
1)	Purdy, S.F.	3	0	0.0	0	0					
2t)	Biadasz, Dal.	2	0	0.0	0	0					
2t)	D. Jones, NY-G	2	0	0.0	0	0					
2t)	Love, G.B.	2	0	0.0	0	0					
5t)	*Clifford, G.B.	1	0	0.0	0	0					
5t)	Dobbs, Ariz	1	0	0.0	0	0					
5t)	Fields, Chi.	1	0	0.0	0	0					
5t)	Glowinski, NY-G	1	0	0.0	0	0					
5t)	Goff, Det.	1	0	0.0	0	0					
5t)	Mayfield, T.B.	1	0	0.0	0	0					
5t)	McCaffrey, S.F.	1	0	0.0	0	0					
5t)	Patrick, Chi.	1	0	0.0	0	0					
5t)	Ridder, Atl.	1	0	0.0	0	0					
5t)	*Ringo, Phi.	1	0	0.0	0	0					
5t)	Williams, N.O.	1	0	0.0	0	0					
5t)	Wylie, Was.	1	0	0.0	0	0					
5t)	*Young, Car.	1	0	0.0	0	0					
5t)	Campbell, NY-G	1	-2	-2.0	-2	0					

# NFC / DEFENSIVE FUMBLE RECOVERIES

Rank	Player, Team	Ret	Yards	Avg	Long	TD	
1t)	Cox, Phi.	1	8	8.0	8	0	
1t)	Barton, Was.	1	5	5.0	5	0	
1t)	Love, Sea.	1	3	3.0	3	0	
1t)	C. Thomas, Ariz	1	2	2.0	2t	1	
1t)	Adebo, N.O.	1	0	0.0	0	0	
1t)	Anderson, Was.	1	0	0.0	0	0	
1t)	Carter, Atl.	1	0	0.0	0	0	
1t)	Collins, Ariz	1	0	0.0	0	0	
1t)	Cunningham, Phi.	1	0	0.0	0	0	
1t)	Douglas, G.B.	1	0	0.0	0	0	
1t)	J. Evans, Phi.	1	0	0.0	0	0	
1t)	Hicks, Min.	1	0	0.0	0	0	
1t)	Hutchinson, Det.	1	0	0.0	0	0	
1t)	Morrow, Phi.	1	0	0.0	0	0	
1t)	Parsons, Dal.	1	0	0.0	0	0	
1t)	Payne, Was.	1	0	0.0	0	0	
1t)	Ja. Reed, Sea.	1	0	0.0	0	0	
1t)	Tryon-Shoyinka, T.B.	1	0	0.0	0	0	
1t)	Winfield, T.B.	1	0	0.0	0	0	
1t)	Mukuamu, Dal.	1	-3	-3.0	-3	0	

### NFL / LEADING PASSERS

NFL / LEADING PASSERS										
			Pct		Avg		Pct		Pct	Rating
Player, Team	Att	Comp	Comp	Yds	Gain	TD	TD Long I	nt	Int	Points
Tagovailoa, Mia.	101	72	71.3	1024	10.14	8	7.9 54t	2	2.0	121.9
Herbert, LA-C	121	90	74.4	939	7.76	6	5.0 42	0	0.0	112.9
Cousins, Min.	138	96	69.6	1075	7.79	9	6.5 62t	2	1.4	108.2
Purdy, S.F.	91	61	67.0	736	8.09	4	4.4 40	0	0.0	106.3
Mayfield, T.B.	68	47	69.1	490	7.21	3	4.4 70	0	0.0	104.4
Goff, Det.	103	72	69.9	819	7.95	5	4.9 45t	2	1.9	101.6
Mahomes, K.C.	113	74	65.5	803	7.11	7	6.2 54	2	1.8	99.5
R. Wilson, Den.	104	68	65.4	791	7.61	6	5.8 60t	2	1.9	99.5
G. Smith, Sea.	103	71	68.9	736	7.15	4	3.9 36	1	1.0	98.2
Dobbs, Ariz	82	59	72.0	549	6.70	2	2.4 69	0	0.0	98.1
*Stroud, Hou.	121	78	64.5	906	7.49	4	3.3 68t	0	0.0	98.0
Jackson, Bal.	86	63	73.3	608	7.07	2	2.3 52	1	1.2	95.5
Love, G.B.	96	51	53.1	655	6.82	7	7.3 51	1	1.0	94.7
Hurts, Phi.	56	40	71.4	363	6.48	2	3.6 63t	1	1.8	93.1
Minshew, Ind.	69	46	66.7	398	5.77	2	2.9 43	0	0.0	91.3
Prescott, Dal.	102	69	67.6	647	6.34	3	2.9 49	1	1.0	90.6
J. Allen, Buf.	110	80	72.7	728	6.62	5	4.5 40	4	3.6	90.3
A. Dalton, Car.	58	34	58.6	361	6.22	2	3.4 47t	0	0.0	88.4
Watson, Cle.	102	65	63.7	678	6.65	4	3.9 43t	2	2.0	87.8
Mac Jones, N.E.	125	81	64.8	748	5.98	5	4.0 58t	2	1.6	87.7
Carr, N.O.	87	57	65.5	636	7.31	2	2.3 45	2	2.3	85.2
Lawrence, Jac.	113	73	64.6	736	6.51	3	2.7 45	2	1.8	84.5
Ridder, Atl.	88	55	62.5	553	6.28	2	2.3 45	1	1.1	83.2
Garoppolo, L.V.	94	64	68.1	709	7.54	5	5.3 32t	6	6.4	81.4
Pickett, Pit.	104	62	59.6	689	6.63	4	3.8 72t	3	2.9	80.2
*Richardson, Ind.	47	30	63.8	279	5.94	1	2.1 39t	1	2.1	78.2
Stafford, LA-R	93	58	62.4	641	6.89	1	1.1 44	2	2.2	77.4
Howell, Was.	99	65	65.7	671	6.78	3	3.0 37	5	5.1	74.1
Burrow, Cin.	72	41	56.9	304	4.22	2	2.8 32	1	1.4	70.6
D. Jones, NY-G	97		64.9	562	5.79	2	2.1 58	4	4.1	70.0
Tannehill, Ten.	83	49	59.0	548	6.60	1	1.2 70	3	3.6	67.7
Fields, Chi.	88		58.0	526	5.98	3	3.4 33	4	4.5	67.7
*Young, Car.	71		59.2	299	4.21	2	2.8 22	2	2.8	66.6
Z. Wilson, NY-J	84	44	52.4	467	5.56	2	2.4 68t	4	4.8	57.0

#### NFL / LEADING PASSERS, RANKS

			Pct		Avg	Pct		Pct	Rating
Player, Team	Att	Comp	Comp	Yds	Gain TD	TD Long	, Int	Int	Points
Tagovailoa, Mia.	14	8t	6	2	1 2	1	16t	22	1
Herbert, LA-C	3t	2	1	3	5 5t	7	1t	1t	2
Cousins, Min.	1	1	8	1	4 1	3	16t	14	3
Purdy, S.F.	20	19	13	9t	2 11t	11	1t	1t	4
Mayfield, T.B.	31	27	9	27	10 16t	10	1t	1t	5
Goff, Det.	10t	8t	7	5	3 7t	8	16t	20	6
Mahomes, K.C.	5t	6	17	6	12 3t	4	16t	16t	7
R. Wilson, Den.	8t	12	18	7	6 5t	5	16t	19	8
G. Smith, Sea.	10t	10	10	9t	11 11t	14	8t	8	9
Dobbs, Ariz	27	20	4	24	17 21t	26	1t	1t	10
*Stroud, Hou.	3t	5	22	4	8 11t	19	1t	1t	11
Jackson, Bal.	24	16t	2	21	13 21t	28	8t	12	12
Love, G.B.	17	24t	33	17	15 3t	2	8t	10	13
Hurts, Phi.	33	32	5	30	23 21t	16	8t	18	14
Minshew, Ind.	30	28	14	29	31 21t	22	1t	1t	15
Prescott, Dal.	12t	11	12	18	24 16t	21	8t	9	16
J. Allen, Buf.	7	4	3	12	20 7t	9	29t	29	17
A. Dalton, Car.	32	33	30	31	26 21t	17	1t	1t	18
Watson, Cle.	12t	13t	24	15	18 11t	13	16t	21	19
Mac Jones, N.E.	2	3	20	8	27 7t	12	16t	15	20
Carr, N.O.	23	22	16	20	9 21t	29	16t	25	21
Lawrence, Jac.	5t	7	21	9t	22 16t	25	16t	16t	22
Ridder, Atl.	21t	23	25	23	25 21t	30	8t	11	23
Garoppolo, L.V.	18	15	11	13	7 7t	6	34	34	24
Pickett, Pit.	8t	18	27	14	19 11t	15	27t	27	25
*Richardson, Ind.	34	34	23	34	29 32t	31	8t	23	26
Stafford, LA-R	19	21	26	19	14 32t	34	16t	24	27
Howell, Was.	15	13t	15	16	16 16t	20	33	33	28
Burrow, Cin.	28	31	32	32	33 21t	24	8t	13	29
D. Jones, NY-G	16	16t	19	22	30 21t	32	29t	30	30
Tannehill, Ten.	26	26	29	25	21 32t	33	27t	28	31
Fields, Chi.	21t	24t	31	26	28 16t	18	29t	31	32
*Young, Car.	29	30	28	33	34 21t	23	16t	26	33
Z. Wilson, NY-J	25	29	34	28	32 21t	27	29t	32	34

NFL	/ FOURTH-QUARTER PAS	SING LEA	ADERS							
	Player, Team			Comp%	Yards	YPA	TD	TD%	Int	Int% Rating
1)	Watson, Cle.	19	14	73.7	182	9.58	2	10.5	0	0.0 138.5
2)	G. Smith, Sea.	15	11	73.3	83	5.53	2	13.3	0	0.0 125.8
3)	Herbert, LA-C	31	23	74.2	267	8.61	2	6.5	0	0.0 121.3
4)	Carr, N.O.	9	8	88.9	_	14.67	0	0.0	0	0.0 118.8
5)	Purdy, S.F.	15	10	66.7	134	8.93	1	6.7	0	0.0 117.1
6)	Jackson, Bal.	19	15	78.9	142	7.47	1	5.3	0	0.0 115.4
7)	Tagovailoa, Mia.	17	11	64.7	142	8.35	2	11.8	1	5.9 105.5
8)	D. Jones, NY-G	30	23	76.7	213	7.10	2	6.7	1	3.3 103.9
9)	Cousins, Min.	45	29	64.4	299	6.64	4	8.9	1	2.2 103.8
10)	Tannehill, Ten.	21	13	61.9	172	8.19	<b>1</b>	<b>4.8</b> 7.1	<b>0</b>	0.0 103.7
11) 12)	Garoppolo, L.V. *Stroud, Hou.	28 40	20 23	71.4 57.5	217 342	7.75 8.55	2	5.0	0	3.6 102.8 0.0 102.3
13)	Dobbs, Ariz	19	12	63.2	122	6.42	1	5.3	0	0.0 102.3
14)	Goff, Det.	19	15	78.9	162	8.53	1	5.3	1	5.3 97.8
15)	Ridder, Atl.	28	19	67.9	262	9.36	0	0.0	0	0.0 97.6
16)	Mac Jones, N.E.	42	27	64.3	262	6.24	2	4.8	0	0.0 97.5
17)	Mayfield, T.B.	16	13	81.3	94	5.88	0	0.0	0	0.0 91.1
18)	Winston, N.O.	13	9	69.2	96	7.38	0	0.0	0	0.0 90.5
19)	Lawrence, Jac.	31	18	58.1	193	6.23	1	3.2	0	0.0 87.2
20)	Love, G.B.	28	11	39.3	175	6.25	2	7.1	0	0.0 84.7
21)	A. Dalton, Car.	22	13	59.1	94	4.27	1	4.5	0	0.0 84.3
22)	R. Wilson, Den.	33	18	54.5	204	6.18	1	3.0	0	0.0 83.4
23)	*Young, Car.	28	16	57.1	110	3.93	1	3.6	0	0.0 78.0
24)	Howell, Was.	17	13	76.5	149	8.76	0	0.0	1	5.9 77.8
25)	Burrow, Cin.	21	10	47.6	85	4.05	1	4.8	0	0.0 74.5
26)	J. Allen, Buf.	18	13	72.2	148	8.22	0	0.0	1	5.6 73.4
27)	Hurts, Phi.	14	7		86	6.14	0	0.0	0	0.0 69.3
28)	Pickett, Pit.	20	14		132	6.60	0	0.0	1	5.0 67.1
29)	Mahomes, K.C.	15	6 10	40.0	103	6.87	0	0.0	0	0.0 64.0
30) 31)	Minshew, Ind. Fields, Chi.	18 36	10 21	55.6 58.3	63 223	3.50 6.19	0 2	0.0 5.6	0 3	0.0 63.0 8.3 60.3
32)	Prescott, Dal.	18	11		118	6.56	0	0.0	1	5.6 57.2
33)	Stafford, LA-R	36	18	50.0	180	5.00	0	0.0	1	2.8 53.0
34)	Z. Wilson, NY-J	36	17	47.2	205	5.69	1	2.8	3	8.3 39.7
35)	*Richardson, Ind.	14	7	50.0	59		0	0.0	1	7.1 31.5
331	MICHALUSON, INC.			30.0	29	4.41	U	0.0		/.1 31.3
33)	Richardson, ind.		,	30.0	59	4.21	U	0.0	Т	7.1 31.5
NFL	/ THIRD-DOWN PASSING	LEADERS	<u> </u>							
<b>NFL</b> Rank	/ THIRD-DOWN PASSING Player, Team	<b>LEADERS</b> Att	S Comp	Comp%	Yards	YPA	TD	TD%	Int	Int% Rating
NFL Rank 1)	/ THIRD-DOWN PASSING Player, Team Mayfield, T.B.	LEADERS Att	5 Comp 20	Comp% 87.0	Yards 201	YPA 8.74	TD 2	TD% 8.7	Int 0	Int% Rating 0.0 132.1
NFL Rank 1) 2)	/ THIRD-DOWN PASSING Player, Team Mayfield, T.B. *Stroud, Hou.	Att 23	5 Comp 20 32	Comp% 87.0 76.2	Yards 201 397	YPA 8.74 9.45	TD 2 3	TD% 8.7 7.1	Int 0 0	Int% Rating 0.0 132.1 0.0 128.8
NFL Rank 1) 2) 3)	/ THIRD-DOWN PASSING Player, Team Mayfield, T.B. *Stroud, Hou. Mahomes, K.C.	Att 23 42 31	Comp 20 32 22	Comp% 87.0 76.2 71.0	Yards 201 397 311	YPA 8.74 9.45 10.03	TD 2 3 3	TD% 8.7 7.1 9.7	Int 0 0	Int% Rating 0.0 132.1 0.0 128.8 3.2 121.8
NFL Rank 1) 2) 3) 4)	/ THIRD-DOWN PASSING Player, Team Mayfield, T.B. *Stroud, Hou. Mahomes, K.C. Cousins, Min.	Att 23 42 31 31	Comp 20 32 22 20	Comp% 87.0 76.2 71.0 64.5	Yards 201 397 311 289	YPA 8.74 9.45 10.03 9.32	TD 2 3 3 2	TD% 8.7 7.1 9.7 6.5	Int 0 0 1	Int% Rating 0.0 132.1 0.0 128.8 3.2 121.8 0.0 116.2
NFL Rank 1) 2) 3) 4) 5)	/ THIRD-DOWN PASSING Player, Team Mayfield, T.B. *Stroud, Hou. Mahomes, K.C. Cousins, Min. A. Dalton, Car.	Att 23 42 31 31 18	Comp 20 32 22 20 12	Comp% 87.0 76.2 71.0 64.5 66.7	Yards 201 397 311 289 172	YPA 8.74 9.45 10.03 9.32 9.56	TD 2 3 3 2 1	TD% 8.7 7.1 9.7 6.5 5.6	Int 0 0	Int% Rating 0.0 132.1 0.0 128.8 3.2 121.8 0.0 116.2 0.0 116.0
NFL Rank 1) 2) 3) 4)	/ THIRD-DOWN PASSING Player, Team Mayfield, T.B. *Stroud, Hou. Mahomes, K.C. Cousins, Min. A. Dalton, Car. Burrow, Cin.	Att 23 42 31 31	Comp 20 32 22 20	Comp% 87.0 76.2 71.0 64.5 66.7 <b>70.8</b>	Yards 201 397 311 289 172 112	YPA 8.74 9.45 10.03 9.32	TD 2 3 3 2	TD% 8.7 7.1 9.7 6.5	Int 0 0 1 0	Int% Rating 0.0 132.1 0.0 128.8 3.2 121.8 0.0 116.2 0.0 116.0 0.0 108.3
NFL Rank 1) 2) 3) 4) 5)	/ THIRD-DOWN PASSING Player, Team Mayfield, T.B. *Stroud, Hou. Mahomes, K.C. Cousins, Min. A. Dalton, Car.	Att 23 42 31 31 18 24	Comp 20 32 22 20 12 17	Comp% 87.0 76.2 71.0 64.5 66.7 <b>70.8</b>	Yards 201 397 311 289 172	YPA 8.74 9.45 10.03 9.32 9.56 <b>4.67</b>	TD 2 3 3 2 1 <b>2</b>	TD% 8.7 7.1 9.7 6.5 5.6 <b>8.3</b>	Int 0 0 1 0 0 0 0 0	Int% Rating 0.0 132.1 0.0 128.8 3.2 121.8 0.0 116.2 0.0 116.0
NFL Rank 1) 2) 3) 4) 5) 6)	/ THIRD-DOWN PASSING Player, Team Mayfield, T.B. *Stroud, Hou. Mahomes, K.C. Cousins, Min. A. Dalton, Car. Burrow, Cin. Dobbs, Ariz	Att 23 42 31 31 18 24	Comp 20 32 22 20 12 17	Comp% 87.0 76.2 71.0 64.5 66.7 <b>70.8</b>	Yards 201 397 311 289 172 112	YPA 8.74 9.45 10.03 9.32 9.56 <b>4.67</b> 6.09	TD 2 3 3 2 1 2 1	TD% 8.7 7.1 9.7 6.5 5.6 8.3 4.3	Int 0 0 1 0 0 0 0 0 0	Int% Rating 0.0 132.1 0.0 128.8 3.2 121.8 0.0 116.2 0.0 116.0 0.0 108.3 0.0 103.5
NFL Rank 1) 2) 3) 4) 5) 6) 7) 8)	/ THIRD-DOWN PASSING Player, Team Mayfield, T.B. *Stroud, Hou. Mahomes, K.C. Cousins, Min. A. Dalton, Car. Burrow, Cin. Dobbs, Ariz Ridder, Atl.	Att 23 42 31 31 18 24 23 26	20 32 22 20 12 17 17	Comp% 87.0 76.2 71.0 64.5 66.7 <b>70.8</b> 73.9 65.4 65.2	Yards 201 397 311 289 172 112 140 210	YPA 8.74 9.45 10.03 9.32 9.56 <b>4.67</b> 6.09 8.08	TD 2 3 3 2 1 2 1 1	TD% 8.7 7.1 9.7 6.5 5.6 <b>8.3</b> 4.3 3.8	Int 0 0 1 0 0 0 0 0 0 0 0	Int% Rating 0.0 132.1 0.0 128.8 3.2 121.8 0.0 116.2 0.0 116.0 0.0 108.3 0.0 103.5 0.0 103.0
NFL Rank 1) 2) 3) 4) 5) 6) 7) 8) 9) 10) 11)	/ THIRD-DOWN PASSING Player, Team Mayfield, T.B. *Stroud, Hou. Mahomes, K.C. Cousins, Min. A. Dalton, Car. Burrow, Cin. Dobbs, Ariz Ridder, Atl. Jackson, Bal. Herbert, LA-C Tagovailoa, Mia.	Att 23 42 31 31 18 24 23 26 23	Comp 20 32 22 20 12 17 17 17 15 15	Comp% 87.0 76.2 71.0 64.5 66.7 <b>70.8</b> 73.9 65.4 65.2 65.2	Yards 201 397 311 289 172 112 140 210 168	YPA 8.74 9.45 10.03 9.32 9.56 <b>4.67</b> 6.09 8.08 7.30	TD 2 3 3 2 1 <b>2</b> 1 1 2	TD% 8.7 7.1 9.7 6.5 5.6 <b>8.3</b> 4.3 3.8 8.7	Int 0 0 1 0 0 0 0 0 1	Int% Rating 0.0 132.1 0.0 128.8 3.2 121.8 0.0 116.2 0.0 116.0 0.0 108.3 0.0 103.5 0.0 103.0 4.3 97.7 0.0 97.2 4.8 95.5
NFL Rank 1) 2) 3) 4) 5) 6) 7) 8) 9) 10) 11) 12)	/ THIRD-DOWN PASSING Player, Team Mayfield, T.B. *Stroud, Hou. Mahomes, K.C. Cousins, Min. A. Dalton, Car. Burrow, Cin. Dobbs, Ariz Ridder, Atl. Jackson, Bal. Herbert, LA-C	Att 23 42 31 18 24 23 26 23 21 19	Comp 20 32 22 20 12 17 17 17 15 15 12	Comp% 87.0 76.2 71.0 64.5 66.7 <b>70.8</b> 73.9 65.4 65.2 65.2 57.1 63.2	Yards 201 397 311 289 172 112 140 210 168 145 171 106	YPA 8.74 9.45 10.03 9.32 9.56 <b>4.67</b> 6.09 8.08 7.30 6.30 8.14 5.58	TD 2 3 3 2 1 <b>2</b> 1 1 2 1	TD% 8.7 7.1 9.7 6.5 5.6 8.3 4.3 3.8 8.7 4.3 9.5 5.3	Int 0 0 1 0 0 0 0 1 0 0 1 0 0 1 0 0 1 0	Int% Rating 0.0 132.1 0.0 128.8 3.2 121.8 0.0 116.2 0.0 116.0 0.0 108.3 0.0 103.5 0.0 103.0 4.3 97.7 0.0 97.2 4.8 95.5 0.0 95.5
NFL Rank 1) 2) 3) 4) 5) 6) 7) 8) 9) 10) 11) 12) 13)	/ THIRD-DOWN PASSING Player, Team Mayfield, T.B. *Stroud, Hou. Mahomes, K.C. Cousins, Min. A. Dalton, Car. Burrow, Cin. Dobbs, Ariz Ridder, Atl. Jackson, Bal. Herbert, LA-C Tagovailoa, Mia. Minshew, Ind. Hurts, Phi.	Att 23 42 31 18 24 23 26 23 21 19 10	Comp 20 32 22 20 12 17 17 15 15 12 12	Comp% 87.0 76.2 71.0 64.5 66.7 <b>70.8</b> 73.9 65.4 65.2 65.2 57.1 63.2 70.0	Yards 201 397 311 289 172 112 140 210 168 145 171 106 97	YPA 8.74 9.45 10.03 9.32 9.56 <b>4.67</b> 6.09 8.08 7.30 6.30 8.14 5.58 9.70	TD 2 3 3 2 1 2 1 1 2 1 2 1 1 1	TD% 8.7 7.1 9.7 6.5 5.6 8.3 4.3 3.8 8.7 4.3 9.5 5.3 10.0	Int 0 0 1 0 0 0 0 1 0 0 1 0 1 0 1	Int% Rating 0.0 132.1 0.0 128.8 3.2 121.8 0.0 116.2 0.0 116.0 0.0 108.3 0.0 103.5 0.0 103.0 4.3 97.7 0.0 97.2 4.8 95.5 0.0 95.5 10.0 94.6
NFL Rank 1) 2) 3) 4) 5) 6) 7) 8) 9) 10) 11) 12) 13) 14)	/ THIRD-DOWN PASSING Player, Team Mayfield, T.B. *Stroud, Hou. Mahomes, K.C. Cousins, Min. A. Dalton, Car. Burrow, Cin. Dobbs, Ariz Ridder, Atl. Jackson, Bal. Herbert, LA-C Tagovailoa, Mia. Minshew, Ind. Hurts, Phi. Garoppolo, L.V.	Att 23 42 31 31 18 24 23 26 23 21 19 10 23	5 Comp 20 32 22 20 12 17 17 15 15 12 12 7 14	Comp% 87.0 76.2 71.0 64.5 66.7 <b>70.8</b> 73.9 65.4 65.2 65.2 57.1 63.2 70.0 60.9	Yards 201 397 311 289 172 112 140 210 168 145 171 106 97 154	YPA 8.74 9.45 10.03 9.32 9.56 <b>4.67</b> 6.09 8.08 7.30 6.30 8.14 5.58 9.70 6.70	TD 2 3 3 2 1 2 1 1 2 1 1 2 1 2 1 1 2 2 1 1 2 2	TD% 8.7 7.1 9.7 6.5 5.6 8.3 4.3 3.8 8.7 4.3 9.5 5.3 10.0 8.7	Int 0 0 1 0 0 0 1 0 0 1 1 1 1	Int% Rating 0.0 132.1 0.0 128.8 3.2 121.8 0.0 116.2 0.0 116.0 0.0 108.3 0.0 103.5 0.0 103.0 4.3 97.7 0.0 97.2 4.8 95.5 0.0 95.5 10.0 94.6 4.3 91.6
NFL Rank 1) 2) 3) 4) 5) 6) 7) 8) 9) 10) 11) 12) 13) 14) 15)	/ THIRD-DOWN PASSING Player, Team Mayfield, T.B. *Stroud, Hou. Mahomes, K.C. Cousins, Min. A. Dalton, Car. Burrow, Cin. Dobbs, Ariz Ridder, Atl. Jackson, Bal. Herbert, LA-C Tagovailoa, Mia. Minshew, Ind. Hurts, Phi. Garoppolo, L.V. Purdy, S.F.	Att 23 42 31 31 18 24 23 26 23 23 21 19 10 23 27	5 Comp 20 32 22 20 12 17 17 15 15 12 12 7 14 15	Comp% 87.0 76.2 71.0 64.5 66.7 <b>70.8</b> 73.9 65.4 65.2 65.2 57.1 63.2 70.0 60.9 55.6	Yards 201 397 311 289 172 140 210 168 145 171 106 97 154 196	YPA 8.74 9.45 10.03 9.32 9.56 <b>4.67</b> 6.09 8.08 7.30 6.30 8.14 5.58 9.70 6.70 7.26	TD 2 3 3 2 1 2 1 1 2 1 1 2 1 1 2 1	TD% 8.7 7.1 9.7 6.5 5.6 8.3 4.3 3.8 8.7 4.3 9.5 5.3 10.0 8.7 3.7	Int 0 0 1 0 0 0 1 0 0 1 1 0 0 1 1 0 0 1 0 0 1 0 0 1 0 0 1 0 0 1 0 0 1 0 0 0 1 0 0 0 0 1 0	Int% Rating 0.0 132.1 0.0 128.8 3.2 121.8 0.0 116.2 0.0 116.0 0.0 108.3 0.0 103.5 0.0 103.0 4.3 97.7 0.0 97.2 4.8 95.5 0.0 95.5 10.0 94.6 4.3 91.6 0.0 91.0
NFL Rank 1) 2) 3) 4) 5) 6) 7) 8) 9) 10) 11) 12) 13) 14) 15) 16)	/ THIRD-DOWN PASSING Player, Team Mayfield, T.B. *Stroud, Hou. Mahomes, K.C. Cousins, Min. A. Dalton, Car. Burrow, Cin. Dobbs, Ariz Ridder, Atl. Jackson, Bal. Herbert, LA-C Tagovailoa, Mia. Minshew, Ind. Hurts, Phi. Garoppolo, L.V. Purdy, S.F. Love, G.B.	Att 23 42 31 31 18 24 23 26 23 23 21 19 10 23 27 27	Comp 20 32 22 20 12 17 17 15 15 12 12 7 14 15 16	Comp% 87.0 76.2 71.0 64.5 66.7 <b>70.8</b> 73.9 65.4 65.2 65.2 57.1 63.2 70.0 60.9 55.6 59.3	Yards 201 397 311 289 172 140 210 168 145 171 106 97 154 196 194	YPA 8.74 9.45 10.03 9.32 9.56 <b>4.67</b> 6.09 8.08 7.30 6.30 8.14 5.58 9.70 6.70 7.26 7.19	TD 2 3 3 2 1 2 1 1 2 1 1 2 1 2 1 2 1 2	TD% 8.7 7.1 9.7 6.5 5.6 8.3 4.3 3.8 8.7 4.3 9.5 5.3 10.0 8.7 3.7 7.4	Int 0 0 1 0 0 0 1 1 0 0 1 1 0 0 1	Int% Rating 0.0 132.1 0.0 128.8 3.2 121.8 0.0 116.2 0.0 116.0 0.0 108.3  0.0 103.5 0.0 103.0 4.3 97.7 0.0 97.2 4.8 95.5 0.0 95.5 10.0 94.6 4.3 91.6 0.0 91.0 3.7 90.7
NFL Rank 1) 2) 3) 4) 5) 6) 7) 8) 9) 10) 11) 12) 13) 14) 15) 16) 17)	/ THIRD-DOWN PASSING Player, Team Mayfield, T.B. *Stroud, Hou. Mahomes, K.C. Cousins, Min. A. Dalton, Car. Burrow, Cin. Dobbs, Ariz Ridder, Atl. Jackson, Bal. Herbert, LA-C Tagovailoa, Mia. Minshew, Ind. Hurts, Phi. Garoppolo, L.V. Purdy, S.F. Love, G.B. Prescott, Dal.	Att 23 42 31 18 24 23 26 23 21 19 10 23 27 27 31	E Comp 20 32 22 20 12 17 17 15 15 12 12 14 15 16 21	Comp% 87.0 76.2 71.0 64.5 66.7 <b>70.8</b> 73.9 65.4 65.2 65.2 57.1 63.2 70.0 60.9 55.6 59.3 67.7	Yards 201 397 311 289 172 140 210 168 145 171 106 97 154 196 194 229	YPA 8.74 9.45 10.03 9.32 9.56 <b>4.67</b> 6.09 8.08 7.30 6.30 8.14 5.58 9.70 6.70 7.26 7.19 7.39	TD 2 3 3 2 1 <b>2</b> 1 1 2 1 2 1 2 1 2 1 2 1 2 1 2 1 2 1	TD% 8.7 7.1 9.7 6.5 5.6 8.3 4.3 3.8 8.7 4.3 9.5 5.3 10.0 8.7 7.4 3.2	Int 0 0 1 0 0 0 1 1 0 0 1 1 0 0 1 1 1 0 1 1 1	Int% Rating 0.0 132.1 0.0 128.8 3.2 121.8 0.0 116.2 0.0 116.0 0.0 108.3  0.0 103.5 0.0 103.5 0.0 103.0 4.3 97.7 0.0 97.2 4.8 95.5 0.0 95.5 10.0 94.6 4.3 91.6 0.0 91.0 3.7 90.7 3.2 86.6
NFL Rank 1) 2) 3) 4) 5) 6) 7) 8) 9) 10) 11) 12) 13) 14) 15) 16) 17) 18)	/ THIRD-DOWN PASSING Player, Team Mayfield, T.B. *Stroud, Hou. Mahomes, K.C. Cousins, Min. A. Dalton, Car. Burrow, Cin. Dobbs, Ariz Ridder, Atl. Jackson, Bal. Herbert, LA-C Tagovailoa, Mia. Minshew, Ind. Hurts, Phi. Garoppolo, L.V. Purdy, S.F. Love, G.B. Prescott, Dal. R. Wilson, Den.	Att 23 42 31 18 24 23 26 23 21 19 10 23 27 27 31 24	Comp 20 32 22 20 12 17 17 15 15 12 12 7 14 15 16 21 15	Comp% 87.0 76.2 71.0 64.5 66.7 <b>70.8</b> 73.9 65.4 65.2 65.2 57.1 63.2 70.0 60.9 55.6 59.3 67.7 62.5	Yards 201 397 311 289 172 112 140 210 168 145 171 106 97 154 196 194 229 189	YPA 8.74 9.45 10.03 9.32 9.56 <b>4.67</b> 6.09 8.08 7.30 6.30 8.14 5.58 9.70 6.70 7.26 7.19 7.39 7.88	TD 2 3 3 2 1 2 1 1 2 1 2 1 1 2 1 1 2 1 1 2 1 1 2 1	TD% 8.7 7.1 9.7 6.5 5.6 8.3 4.3 3.8 8.7 4.3 9.5 5.3 10.0 8.7 7.4 3.2 4.2	Int 0 0 0 1 0 0 1 1 0 0 1 1 1 1 1	Int% Rating 0.0 132.1 0.0 128.8 3.2 121.8 0.0 116.2 0.0 116.0 0.0 103.5 0.0 103.5 0.0 103.0 4.3 97.7 0.0 97.2 4.8 95.5 0.0 95.5 10.0 94.6 4.3 91.6 0.0 91.0 3.7 90.7 3.2 86.6 4.2 83.5
NFL Rank 1) 2) 3) 4) 5) 6) 7) 8) 9) 10) 11) 12) 13) 14) 15) 16) 17) 18) 19)	/ THIRD-DOWN PASSING Player, Team Mayfield, T.B. *Stroud, Hou. Mahomes, K.C. Cousins, Min. A. Dalton, Car. Burrow, Cin. Dobbs, Ariz Ridder, Atl. Jackson, Bal. Herbert, LA-C Tagovailoa, Mia. Minshew, Ind. Hurts, Phi. Garoppolo, L.V. Purdy, S.F. Love, G.B. Prescott, Dal. R. Wilson, Den. Carr, N.O.	Att 23 42 31 18 24 23 23 21 19 10 23 27 27 31 24 27	Comp 20 32 22 20 12 17 17 15 15 12 12 7 14 15 16 21 15	Comp% 87.0 76.2 71.0 64.5 66.7 <b>70.8</b> 73.9 65.4 65.2 65.2 57.1 63.2 70.0 60.9 55.6 59.3 67.7 62.5 59.3	Yards 201 397 311 289 172 140 210 168 145 171 106 97 154 196 194 229 189 236	YPA 8.74 9.45 10.03 9.32 9.56 <b>4.67</b> 6.09 8.08 7.30 6.30 8.14 5.58 9.70 6.70 7.26 7.19 7.39 7.88 8.74	TD 2 3 3 2 1 2 1 1 2 1 1 2 1 1 2 1 1 2 1 2	TD% 8.7 7.1 9.7 6.5 5.6 8.3 4.3 3.8 8.7 4.3 9.5 5.3 10.0 8.7 7.4 3.2 4.2 7.4	Int 0 0 0 1 0 0 0 1 1 0 0 1 1 1 2	Int% Rating 0.0 132.1 0.0 128.8 3.2 121.8 0.0 116.2 0.0 116.0 0.0 103.5 0.0 103.5 0.0 103.0 4.3 97.7 0.0 97.2 4.8 95.5 0.0 95.5 10.0 94.6 4.3 91.6 0.0 91.0 3.7 90.7 3.2 86.6 4.2 83.5 7.4 81.7
NFL Rank 1) 2) 3) 4) 5) 6) 7) 8) 9) 10) 11) 12) 13) 14) 15) 16) 17) 18) 19) 20)	/ THIRD-DOWN PASSING Player, Team Mayfield, T.B. *Stroud, Hou. Mahomes, K.C. Cousins, Min. A. Dalton, Car. Burrow, Cin.  Dobbs, Ariz Ridder, Atl. Jackson, Bal. Herbert, LA-C Tagovailoa, Mia. Minshew, Ind. Hurts, Phi. Garoppolo, L.V. Purdy, S.F. Love, G.B. Prescott, Dal. R. Wilson, Den. Carr, N.O. Lawrence, Jac.	Att 23 42 31 18 24 27 24	20 32 22 20 12 17 17 15 15 12 12 12 14 15 16 21 15	Comp% 87.0 76.2 71.0 64.5 66.7 <b>70.8</b> 73.9 65.4 65.2 65.2 57.1 63.2 70.0 60.9 55.6 59.3 67.7 62.5 59.3 54.2	Yards 201 397 311 289 172 140 210 168 145 171 106 97 154 196 194 229 189 236 110	YPA 8.74 9.45 10.03 9.32 9.56 <b>4.67</b> 6.09 8.08 7.30 6.30 8.14 5.58 9.70 6.70 7.26 7.19 7.39 7.88 8.74 4.58	TD 2 3 3 2 1 2 1 1 2 1 1 2 1 2 1 1 2 2 2 2	TD% 8.7 7.1 9.7 6.5 5.6 8.3 4.3 3.8 8.7 4.3 9.5 5.3 10.0 8.7 7.4 3.2 4.2 7.4 8.3	Int 0 0 1 0 0 0 1 0 0 1 1 0 0 1 1 1 1 2 1 1	Int% Rating 0.0 132.1 0.0 128.8 3.2 121.8 0.0 116.2 0.0 116.0 0.0 103.5 0.0 103.5 0.0 103.0 4.3 97.7 0.0 97.2 4.8 95.5 0.0 95.5 10.0 94.6 4.3 91.6 0.0 91.0 3.7 90.7 3.2 86.6 4.2 83.5 7.4 81.7 4.2 76.7
NFL Rank 1) 2) 3) 4) 5) 6) 7) 8) 9) 10) 11) 12) 13) 14) 15) 16) 17) 18) 19) 20) 21)	/ THIRD-DOWN PASSING Player, Team Mayfield, T.B. *Stroud, Hou. Mahomes, K.C. Cousins, Min. A. Dalton, Car. Burrow, Cin.  Dobbs, Ariz Ridder, Atl. Jackson, Bal. Herbert, LA-C Tagovailoa, Mia. Minshew, Ind. Hurts, Phi. Garoppolo, L.V. Purdy, S.F. Love, G.B. Prescott, Dal. R. Wilson, Den. Carr, N.O. Lawrence, Jac. Z. Wilson, NY-J	Att 23 42 31 18 24 23 26 23 27 27 27 31 24 23	20 32 22 20 12 17 17 15 15 12 12 12 14 15 16 21 15 16 13	Comp% 87.0 76.2 71.0 64.5 66.7 <b>70.8</b> 73.9 65.4 65.2 65.2 57.1 63.2 70.0 60.9 55.6 59.3 67.7 62.5 59.3 54.2 56.5	Yards 201 397 311 289 172 112 140 210 168 145 171 106 97 154 196 194 229 189 236 110 140	YPA 8.74 9.45 10.03 9.32 9.56 <b>4.67</b> 6.09 8.08 7.30 6.30 8.14 5.58 9.70 6.70 7.26 7.19 7.39 7.88 8.74 4.58 6.09	TD 2 3 3 2 1 2 1 1 2 1 1 2 1 2 1 1 2 2 0 0	TD% 8.7 7.1 9.7 6.5 5.6 8.3 4.3 3.8 8.7 4.3 9.5 5.3 10.0 8.7 7.4 3.2 4.2 7.4 8.3 0.0	Int 0 0 0 1 0 0 0 1 1 0 0 1 1 1 1 2 1 0 0	Int% Rating 0.0 132.1 0.0 128.8 3.2 121.8 0.0 116.2 0.0 116.0 0.0 103.5 0.0 103.0 4.3 97.7 0.0 97.2 4.8 95.5 0.0 95.5 10.0 94.6 4.3 91.6 0.0 91.0 3.7 90.7 3.2 86.6 4.2 83.5 7.4 81.7 4.2 76.7 0.0 74.5
NFL Rank 1) 2) 3) 4) 5) 6) 7) 8) 9) 10) 11) 12) 13) 14) 15) 16) 17) 18) 19) 20) 21) 22)	/ THIRD-DOWN PASSING Player, Team Mayfield, T.B. *Stroud, Hou. Mahomes, K.C. Cousins, Min. A. Dalton, Car. Burrow, Cin.  Dobbs, Ariz Ridder, Atl. Jackson, Bal. Herbert, LA-C Tagovailoa, Mia. Minshew, Ind. Hurts, Phi. Garoppolo, L.V. Purdy, S.F. Love, G.B. Prescott, Dal. R. Wilson, Den. Carr, N.O. Lawrence, Jac. Z. Wilson, NY-J Stafford, LA-R	Att 23 42 31 18 24 23 27 27 24 23 21	5 Comp 20 32 22 20 12 17 17 15 15 12 12 12 15 16 21 15 16 13 13 14	Comp% 87.0 76.2 71.0 64.5 66.7 <b>70.8</b> 73.9 65.4 65.2 65.2 57.1 63.2 70.0 60.9 55.6 59.3 67.7 62.5 59.3 54.2 56.5 66.7	Yards 201 397 311 289 172 112 140 210 168 145 171 106 97 154 196 194 229 189 236 110 140 182	YPA 8.74 9.45 10.03 9.32 9.56 <b>4.67</b> 6.09 8.08 7.30 6.30 8.14 5.58 9.70 6.70 7.26 7.19 7.39 7.88 8.74 4.58 6.09 8.67	TD 2 3 3 2 1 2 1 1 2 1 2 1 1 2 2 1 1 2 2 0 0 0	TD% 8.7 7.1 9.7 6.5 5.6 8.3 4.3 9.5 5.3 10.0 8.7 7.4 3.2 4.2 7.4 8.3 0.0 0.0	Int 0 0 0 1 0 0 0 1 1 0 0 1 1 1 1 2 1 0 0 1 1	Int% Rating 0.0 132.1 0.0 128.8 3.2 121.8 0.0 116.2 0.0 116.0 0.0 108.3 0.0 103.5 0.0 103.0 4.3 97.7 0.0 97.2 4.8 95.5 0.0 95.5 10.0 94.6 4.3 91.6 0.0 91.0 3.7 90.7 3.2 86.6 4.2 83.5 7.4 81.7 4.2 76.7 0.0 74.5 4.8 73.9
NFL Rank 1) 2) 3) 4) 5) 6) 7) 8) 9) 10) 11) 12) 13) 14) 15) 16) 17) 18) 20) 21) 22) 23)	/ THIRD-DOWN PASSING Player, Team Mayfield, T.B. *Stroud, Hou. Mahomes, K.C. Cousins, Min. A. Dalton, Car. Burrow, Cin.  Dobbs, Ariz Ridder, Atl. Jackson, Bal. Herbert, LA-C Tagovailoa, Mia. Minshew, Ind. Hurts, Phi. Garoppolo, L.V. Purdy, S.F. Love, G.B. Prescott, Dal. R. Wilson, Den. Carr, N.O. Lawrence, Jac. Z. Wilson, NY-J Stafford, LA-R Goff, Det.	Att 23 42 31 18 24 23 21 24 23 21 24	5 Comp 20 32 22 20 12 17 17 15 15 12 12 7 14 15 16 21 15 16 13 13 14 15	Comp% 87.0 76.2 71.0 64.5 66.7 <b>70.8</b> 73.9 65.4 65.2 65.2 57.1 63.2 70.0 60.9 55.6 59.3 67.7 62.5 59.3 54.2 56.5 66.7 62.5	Yards 201 397 311 289 172 140 210 168 145 171 106 97 154 196 194 229 189 236 110 140 182 133	YPA 8.74 9.45 10.03 9.32 9.56 <b>4.67</b> 6.09 8.08 7.30 6.30 8.14 5.58 9.70 6.70 7.26 7.19 7.39 7.88 8.74 4.58 6.09 8.67 5.54	TD 2 3 3 2 1 2 1 1 2 1 1 2 1 2 1 1 2 2 0 0	TD% 8.7 7.1 9.7 6.5 5.6 8.3 4.3 9.5 5.3 10.0 8.7 7.4 3.2 4.2 7.4 8.3 0.0 0.0 4.2	Int 0 0 0 1 0 0 0 1 1 0 0 1 1 1 1 2 1 0 0	Int% Rating 0.0 132.1 0.0 128.8 3.2 121.8 0.0 116.2 0.0 116.0 0.0 108.3 0.0 103.5 0.0 103.0 4.3 97.7 0.0 97.2 4.8 95.5 0.0 95.5 10.0 94.6 4.3 91.6 0.0 91.0 3.7 90.7 3.2 86.6 4.2 83.5 7.4 81.7 4.2 76.7 0.0 74.5 4.8 73.9 4.2 73.8
NFL Rank 1) 2) 3) 4) 5) 6) 7) 8) 9) 10) 11) 12) 13) 14) 15) 16) 17) 18) 19) 20) 21) 22) 23) 24)	/ THIRD-DOWN PASSING Player, Team Mayfield, T.B. *Stroud, Hou. Mahomes, K.C. Cousins, Min. A. Dalton, Car. Burrow, Cin. Dobbs, Ariz Ridder, Atl. Jackson, Bal. Herbert, LA-C Tagovailoa, Mia. Minshew, Ind. Hurts, Phi. Garoppolo, L.V. Purdy, S.F. Love, G.B. Prescott, Dal. R. Wilson, Den. Carr, N.O. Lawrence, Jac. Z. Wilson, NY-J Stafford, LA-R Goff, Det. Watson, Cle.	Att 23 42 31 18 24 23 27 27 24 23 21	5 Comp 20 32 22 20 12 17 17 15 15 12 12 12 15 16 21 15 16 13 13 14	Comp% 87.0 76.2 71.0 64.5 66.7 <b>70.8</b> 73.9 65.4 65.2 65.2 57.1 63.2 70.0 60.9 55.6 59.3 67.7 62.5 59.3 54.2 56.5 66.7	Yards 201 397 311 289 172 112 140 210 168 145 171 106 97 154 196 194 229 189 236 110 140 182	YPA 8.74 9.45 10.03 9.32 9.56 <b>4.67</b> 6.09 8.08 7.30 6.30 8.14 5.58 9.70 6.70 7.26 7.19 7.39 7.88 8.74 4.58 6.09 8.67	TD 2 3 3 2 1 2 1 1 2 1 2 1 1 2 2 1 1 1 2 2 0 0 0 1	TD% 8.7 7.1 9.7 6.5 5.6 8.3 4.3 9.5 5.3 10.0 8.7 7.4 3.2 4.2 7.4 8.3 0.0 0.0	Int 0 0 0 1 0 0 0 1 1 0 0 1 1 1 1 2 1 0 0 1 1 1 1	Int% Rating 0.0 132.1 0.0 128.8 3.2 121.8 0.0 116.2 0.0 116.0 0.0 108.3 0.0 103.5 0.0 103.0 4.3 97.7 0.0 97.2 4.8 95.5 0.0 95.5 10.0 94.6 4.3 91.6 0.0 91.0 3.7 90.7 3.2 86.6 4.2 83.5 7.4 81.7 4.2 76.7 0.0 74.5 4.8 73.9 4.2 73.8 0.0 72.9
NFL Rank 1) 2) 3) 4) 5) 6) 7) 8) 9) 10) 11) 12) 13) 14) 15) 16) 17) 18) 20) 21) 22) 23)	/ THIRD-DOWN PASSING Player, Team Mayfield, T.B. *Stroud, Hou. Mahomes, K.C. Cousins, Min. A. Dalton, Car. Burrow, Cin.  Dobbs, Ariz Ridder, Atl. Jackson, Bal. Herbert, LA-C Tagovailoa, Mia. Minshew, Ind. Hurts, Phi. Garoppolo, L.V. Purdy, S.F. Love, G.B. Prescott, Dal. R. Wilson, Den. Carr, N.O. Lawrence, Jac. Z. Wilson, NY-J Stafford, LA-R Goff, Det.	Att 23 42 31 18 24 27 24 23 21 24 30	5 Comp 20 32 22 20 12 17 17 15 15 12 12 12 15 16 13 13 14 15 17	Comp% 87.0 76.2 71.0 64.5 66.7 70.8 73.9 65.4 65.2 65.2 57.1 63.2 70.0 60.9 55.6 59.3 67.7 62.5 56.7 62.5 56.7 70.4	Yards 201 397 311 289 172 140 210 168 145 171 106 97 154 196 194 229 189 236 110 140 182 133 170	YPA 8.74 9.45 10.03 9.32 9.56 <b>4.67</b> 6.09 8.08 7.30 6.30 8.14 5.58 9.70 6.70 7.26 7.19 7.39 7.88 8.74 4.58 6.09 8.67 5.54 5.67	TD 2 3 3 2 1 2 1 1 2 1 2 1 1 2 2 1 1 1 2 2 0 0 0 1 0	TD% 8.7 7.1 9.7 6.5 5.6 8.3 4.3 3.8 8.7 4.3 9.5 5.3 10.0 8.7 7.4 3.2 4.2 7.4 8.3 0.0 0.0 4.2 0.0	Int 0 0 0 1 0 0 0 1 1 0 0 1 1 1 1 2 1 0 0 1 1 1 0 0 1 1 1 0 0 1 1 1 0 0 1 1 1 0 0 1 1 1 0 0 1 1 1 0 0 1 1 1 0 0 1 1 1 1 0 0 1 1 1 1 0 0 1 1 1 1 0 0 1 1 1 1 0 0 1 1 1 1 0 0 1 1 1 1 0 0 1	Int% Rating 0.0 132.1 0.0 128.8 3.2 121.8 0.0 116.2 0.0 116.0 0.0 108.3  0.0 103.5 0.0 103.0 4.3 97.7 0.0 97.2 4.8 95.5 0.0 95.5 10.0 94.6 4.3 91.6 0.0 91.0 3.7 90.7 3.2 86.6 4.2 83.5 7.4 81.7 4.2 76.7 0.0 74.5 4.8 73.9 4.2 73.8 0.0 72.9
NFL Rank 1) 2) 3) 4) 5) 6) 7) 8) 9) 10) 11) 12) 13) 14) 15) 16) 17) 18) 19) 20) 21) 22) 23) 24) 25)	/ THIRD-DOWN PASSING Player, Team Mayfield, T.B. *Stroud, Hou. Mahomes, K.C. Cousins, Min. A. Dalton, Car. Burrow, Cin. Dobbs, Ariz Ridder, Atl. Jackson, Bal. Herbert, LA-C Tagovailoa, Mia. Minshew, Ind. Hurts, Phi. Garoppolo, L.V. Purdy, S.F. Love, G.B. Prescott, Dal. R. Wilson, Den. Carr, N.O. Lawrence, Jac. Z. Wilson, NY-J Stafford, LA-R Goff, Det. Watson, Cle. J. Allen, Buf.	Att 23 42 31 31 18 24 23 27 27 27 31 24 23 21 24 30 27	5 Comp 20 32 22 20 12 17 17 15 15 15 12 12 15 16 21 15 16 13 13 14 15 17 19	Comp% 87.0 76.2 71.0 64.5 66.7 70.8 73.9 65.4 65.2 57.1 63.2 70.0 60.9 55.6 59.3 67.7 62.5 56.7 62.5 56.7 70.4 45.2	Yards 201 397 311 289 172 140 210 168 145 171 106 97 154 196 194 229 189 236 110 140 182 133 170 187	YPA 8.74 9.45 10.03 9.32 9.56 <b>4.67</b> 6.09 8.08 7.30 6.30 8.14 5.58 9.70 6.70 7.26 7.19 7.39 7.88 8.74 4.58 6.09 8.67 5.54 5.67 6.93	TD 2 3 3 2 1 2 1 1 2 1 2 1 1 2 2 1 1 1 2 2 0 0 0 1 0 1	TD% 8.7 7.1 9.7 6.5 5.6 8.3 4.3 3.8 8.7 4.3 9.5 5.3 10.0 8.7 7.4 3.2 4.2 7.4 8.3 0.0 0.0 4.2 0.0 3.7	Int 0 0 0 1 0 0 0 0 1 1 0 0 1 1 1 1 2 1 0 0 1 1 1 0 0 3	Int% Rating 0.0 132.1 0.0 128.8 3.2 121.8 0.0 116.2 0.0 116.0 0.0 108.3  0.0 103.5 0.0 103.0 4.3 97.7 0.0 97.2 4.8 95.5 0.0 95.5 10.0 94.6 4.3 91.6 0.0 91.0 3.7 90.7 3.2 86.6 4.2 83.5 7.4 81.7 4.2 76.7 0.0 74.5 4.8 73.9 4.2 73.8 0.0 72.9 11.1 62.3
NFL Rank 1) 2) 3) 4) 5) 6) 7) 8) 9) 10) 11) 12) 13) 14) 15) 16) 17) 18) 19) 20) 21) 22) 23) 24) 25) 26)	/ THIRD-DOWN PASSING Player, Team Mayfield, T.B. *Stroud, Hou. Mahomes, K.C. Cousins, Min. A. Dalton, Car. Burrow, Cin.  Dobbs, Ariz Ridder, Atl. Jackson, Bal. Herbert, LA-C Tagovailoa, Mia. Minshew, Ind. Hurts, Phi. Garoppolo, L.V. Purdy, S.F. Love, G.B. Prescott, Dal. R. Wilson, Den. Carr, N.O. Lawrence, Jac. Z. Wilson, NY-J Stafford, LA-R Goff, Det. Watson, Cle. J. Allen, Buf. Pickett, Pit.	Att 23 42 31 31 18 24 23 27 27 24 23 21 24 30 27 31	5 Comp 20 32 22 20 12 17 17 15 15 15 16 21 15 16 13 13 14 15 17 19 14	Comp% 87.0 76.2 71.0 64.5 66.7 <b>70.8</b> 73.9 65.4 65.2 57.1 63.2 70.0 60.9 55.6 59.3 67.7 62.5 56.7 70.4 45.2 50.0 52.8	Yards 201 397 311 289 172 140 210 168 145 171 106 97 154 196 194 229 189 236 110 140 182 133 170 187 269	YPA 8.74 9.45 10.03 9.32 9.56 <b>4.67</b> 6.09 8.08 7.30 6.30 8.14 5.58 9.70 6.70 7.26 7.19 7.39 7.88 8.74 4.58 6.09 8.67 5.54 5.67 6.93 8.68	TD 2 3 3 2 1 2 1 1 2 1 2 1 1 2 2 1 1 2 2 2 0 0 1 1 0 1 1	TD% 8.7 7.1 9.7 6.5 5.6 8.3 4.3 3.8 8.7 4.3 9.5 5.3 10.0 8.7 7.4 3.2 4.2 7.4 8.3 0.0 0.0 4.2 0.0 3.7 3.2	Int 0 0 0 1 0 0 0 1 1 0 0 1 1 1 1 2 1 1 0 0 1 1 1 0 0 3 2 2	Int% Rating 0.0 132.1 0.0 128.8 3.2 121.8 0.0 116.0 0.0 108.3 0.0 103.5 0.0 103.0 4.3 97.7 0.0 97.2 4.8 95.5 0.0 95.5 10.0 94.6 4.3 91.6 0.0 91.0 3.7 90.7 3.2 86.6 4.2 83.5 7.4 81.7 4.2 76.7 0.0 74.5 4.8 73.9 4.2 73.8 0.0 72.9 11.1 62.3 6.5 59.7
NFL Rank 1) 2) 3) 4) 5) 6) 7) 8) 9) 10) 11) 12) 13) 14) 15) 16) 17) 18) 20) 21) 22) 23) 24) 25) 26) 27)	/ THIRD-DOWN PASSING Player, Team Mayfield, T.B. *Stroud, Hou. Mahomes, K.C. Cousins, Min. A. Dalton, Car. Burrow, Cin.  Dobbs, Ariz Ridder, Atl. Jackson, Bal. Herbert, LA-C Tagovailoa, Mia. Minshew, Ind. Hurts, Phi. Garoppolo, L.V. Purdy, S.F. Love, G.B. Prescott, Dal. R. Wilson, Den. Carr, N.O. Lawrence, Jac. Z. Wilson, NY-J Stafford, LA-R Goff, Det. Watson, Cle. J. Allen, Buf. Pickett, Pit. G. Smith, Sea. Mac Jones, NY-G	Att 23 42 31 31 18 24 27 24 23 21 24 30 27 31 26	5 Comp 20 32 22 20 12 17 17 15 15 12 12 7 14 15 16 21 15 16 13 13 14 15 17 19 14 13	Comp% 87.0 76.2 71.0 64.5 66.7 <b>70.8</b> 73.9 65.4 65.2 57.1 63.2 70.0 60.9 55.6 59.3 67.7 62.5 56.5 66.7 70.4 45.2 50.0 52.8 63.6	Yards 201 397 311 289 172 140 210 168 145 171 106 97 154 196 194 229 189 236 110 140 182 133 170 187 269 114	YPA 8.74 9.45 10.03 9.32 9.56 <b>4.67</b> 6.09 8.08 7.30 6.30 8.14 5.58 9.70 6.70 7.26 7.19 7.39 7.88 8.74 4.58 6.09 8.67 5.54 5.67 6.93 8.68 4.38	TD 2 3 3 2 1 2 1 1 2 2 1 1 2 2 2 0 0 0 1 1 1 1 1	TD% 8.7 7.1 9.7 6.5 5.6 8.3 4.3 3.8 8.7 4.3 9.5 5.3 10.0 8.7 7.4 3.2 4.2 7.4 8.3 0.0 0.0 4.2 0.0 3.7 3.2 3.8	Int 0 0 0 1 0 0 0 1 1 0 0 1 1 1 1 2 1 1 0 0 1 1 1 0 0 3 2 1 1	Int% Rating 0.0 132.1 0.0 128.8 3.2 121.8 0.0 116.2 0.0 116.0 0.0 108.3  0.0 103.5 0.0 103.5 0.0 103.0 4.3 97.7 0.0 97.2 4.8 95.5 0.0 95.5 10.0 94.6 4.3 91.6 0.0 91.0 3.7 90.7 3.2 86.6 4.2 83.5 7.4 81.7 4.2 76.7 0.0 74.5 4.8 73.9 4.2 73.8 0.0 72.9 11.1 62.3 6.5 59.7 3.8 58.8
NFL Rank 1) 2) 3) 4) 5) 6) 7) 8) 9) 10) 11) 12) 13) 14) 15) 16) 17) 18) 19) 20) 21) 22) 23) 24) 25) 26) 27) 28) 29) 30)	/ THIRD-DOWN PASSING Player, Team Mayfield, T.B. *Stroud, Hou. Mahomes, K.C. Cousins, Min. A. Dalton, Car. Burrow, Cin. Dobbs, Ariz Ridder, Atl. Jackson, Bal. Herbert, LA-C Tagovailoa, Mia. Minshew, Ind. Hurts, Phi. Garoppolo, L.V. Purdy, S.F. Love, G.B. Prescott, Dal. R. Wilson, Den. Carr, N.O. Lawrence, Jac. Z. Wilson, NY-J Stafford, LA-R Goff, Det. Watson, Cle. J. Allen, Buf. Pickett, Pit. G. Smith, Sea. Mac Jones, N.E. D. Jones, NY-G Tannehill, Ten.	Att 23 42 31 31 18 24 23 21 19 10 23 27 27 31 24 27 24 23 21 24 30 27 31 26 36 22 24	5 Comp 20 32 22 20 12 17 17 15 15 12 12 12 15 16 13 13 14 15 17 19 14 13 19 14 14 14	Comp% 87.0 76.2 71.0 64.5 66.7 <b>70.8</b> 73.9 65.4 65.2 57.1 63.2 70.0 60.9 55.6 59.3 67.7 62.5 56.7 70.4 45.2 50.0 52.8 63.6 <b>58.3</b>	Yards 201 397 311 289 172 140 210 168 145 171 106 97 154 196 194 229 189 236 110 140 182 133 170 187 269 114 185 92 112	YPA 8.74 9.45 10.03 9.32 9.56 4.67 6.09 8.08 7.30 6.30 8.14 5.58 9.70 7.26 7.19 7.39 7.88 8.74 4.58 6.09 8.67 5.54 5.67 6.93 8.68 4.38 5.14 4.18 4.67	TD 2 3 3 2 1 2 1 1 2 1 2 1 1 2 2 1 1 2 2 0 0 1 1 0 1 1 1 1	TD% 8.7 7.1 9.7 6.5 5.6 8.3 4.3 3.8 8.7 4.3 9.5 5.3 10.0 8.7 7.4 3.2 4.2 7.4 8.3 0.0 4.2 0.0 3.7 3.2 3.8 0.0 4.5 4.2	Int 0 0 0 1 0 0 0 1 0 1 1 0 1 1 1 1 2 1 0 1 1 1 2 1 0 2 1 1 2 2 2	Int% Rating 0.0 132.1 0.0 128.8 3.2 121.8 0.0 116.2 0.0 116.0 0.0 108.3  0.0 103.5 0.0 103.5 0.0 103.0 4.3 97.7 0.0 97.2 4.8 95.5 0.0 95.5 10.0 94.6 4.3 91.6 0.0 91.0 3.7 90.7 3.2 86.6 4.2 83.5 7.4 81.7 4.2 76.7 0.0 74.5 4.8 73.9 4.2 73.8 0.0 72.9 11.1 62.3 6.5 59.7 3.8 58.8 2.8 55.9 9.1 49.8 8.3 49.3
NFL Rank 1) 2) 3) 4) 5) 6) 7) 8) 9) 10) 11) 12) 13) 14) 15) 16) 17) 18) 19) 20) 21) 22) 23) 24) 25) 26) 27) 28) 29) 30) 31)	/ THIRD-DOWN PASSING Player, Team Mayfield, T.B. *Stroud, Hou. Mahomes, K.C. Cousins, Min. A. Dalton, Car. Burrow, Cin. Dobbs, Ariz Ridder, Atl. Jackson, Bal. Herbert, LA-C Tagovailoa, Mia. Minshew, Ind. Hurts, Phi. Garoppolo, L.V. Purdy, S.F. Love, G.B. Prescott, Dal. R. Wilson, Den. Carr, N.O. Lawrence, Jac. Z. Wilson, NY-J Stafford, LA-R Goff, Det. Watson, Cle. J. Allen, Buf. Pickett, Pit. G. Smith, Sea. Mac Jones, N.E. D. Jones, NY-G Tannehill, Ten. Fields, Chi.	Att 23 42 31 18 24 23 21 24 23 21 24 30 27 31 26 36 22 24 21	Comp 20 32 22 20 12 17 17 15 15 15 12 12 12 7 14 15 16 21 15 16 13 13 14 15 17 19 14 13 19 14 13 19 14 11	Comp% 87.0 76.2 71.0 64.5 66.7 <b>70.8</b> 73.9 65.4 65.2 57.1 63.2 70.0 60.9 55.6 59.3 67.7 62.5 56.7 70.4 45.2 50.0 52.8 63.6 <b>58.3</b> 52.4	Yards 201 397 311 289 172 140 210 168 145 171 106 97 154 196 194 229 189 236 110 140 182 133 170 187 269 114 185 92 112	YPA 8.74 9.45 10.03 9.32 9.56 <b>4.67</b> 6.09 8.08 7.30 6.30 8.14 5.58 9.70 7.26 7.19 7.39 7.88 8.74 4.58 6.09 8.67 5.54 5.67 6.93 8.68 4.38 4.18 4.18 4.67	TD 2 3 3 2 1 2 1 1 2 1 2 1 1 2 2 1 1 1 2 2 1 1 1 2 2 1 1 1 1 2 1	TD% 8.7 7.1 9.7 6.5 5.6 8.3 4.3 9.5 5.3 10.0 8.7 7.4 3.2 4.2 7.4 8.3 0.0 0.0 4.2 0.0 3.7 3.2 3.8 0.0 4.5 4.8	Int 0 0 0 1 0 0 0 1 1 0 0 1 1 1 1 2 1 0 0 1 1 1 2 1 2	Int% Rating 0.0 132.1 0.0 128.8 3.2 121.8 0.0 116.2 0.0 116.0 0.0 108.3  0.0 103.5 0.0 103.5 0.0 103.0 4.3 97.7 0.0 97.2 4.8 95.5 0.0 95.5 10.0 94.6 4.3 91.6 0.0 91.0 3.7 90.7 3.2 86.6 4.2 83.5 7.4 81.7 4.2 76.7 0.0 74.5 4.8 73.9 4.2 73.8 0.0 72.9 11.1 62.3 6.5 59.7 3.8 58.8 2.8 55.9 9.1 49.8 8.3 49.3
NFL Rank 1) 2) 3) 4) 5) 6) 7) 8) 9) 10) 11) 12) 13) 14) 15) 16) 17) 18) 19) 20) 21) 22) 23) 24) 25) 26) 27) 28) 29) 30)	/ THIRD-DOWN PASSING Player, Team Mayfield, T.B. *Stroud, Hou. Mahomes, K.C. Cousins, Min. A. Dalton, Car. Burrow, Cin. Dobbs, Ariz Ridder, Atl. Jackson, Bal. Herbert, LA-C Tagovailoa, Mia. Minshew, Ind. Hurts, Phi. Garoppolo, L.V. Purdy, S.F. Love, G.B. Prescott, Dal. R. Wilson, Den. Carr, N.O. Lawrence, Jac. Z. Wilson, NY-J Stafford, LA-R Goff, Det. Watson, Cle. J. Allen, Buf. Pickett, Pit. G. Smith, Sea. Mac Jones, N.E. D. Jones, NY-G Tannehill, Ten.	Att 23 42 31 31 18 24 23 21 19 10 23 27 27 31 24 27 24 23 21 24 30 27 31 26 36 22 24	5 Comp 20 32 22 20 12 17 17 15 15 12 12 12 15 16 13 13 14 15 17 19 14 13 19 14 14 14	Comp% 87.0 76.2 71.0 64.5 66.7 <b>70.8</b> 73.9 65.4 65.2 57.1 63.2 70.0 60.9 55.6 59.3 67.7 62.5 56.7 70.4 45.2 50.0 52.8 63.6 <b>58.3</b>	Yards 201 397 311 289 172 140 210 168 145 171 106 97 154 196 194 229 189 236 110 140 182 133 170 187 269 114 185 92 112	YPA 8.74 9.45 10.03 9.32 9.56 4.67 6.09 8.08 7.30 6.30 8.14 5.58 9.70 7.26 7.19 7.39 7.88 8.74 4.58 6.09 8.67 5.54 5.67 6.93 8.68 4.38 5.14 4.18 4.67	TD 2 3 3 2 1 2 1 1 2 1 2 1 1 2 2 1 1 2 2 0 0 1 1 0 1 1 1 1	TD% 8.7 7.1 9.7 6.5 5.6 8.3 4.3 3.8 8.7 4.3 9.5 5.3 10.0 8.7 7.4 3.2 4.2 7.4 8.3 0.0 4.2 0.0 3.7 3.2 3.8 0.0 4.5 4.2	Int 0 0 0 1 0 0 0 1 0 1 1 0 1 1 1 1 2 1 0 1 1 1 2 1 0 2 1 1 2 2 2	Int% Rating 0.0 132.1 0.0 128.8 3.2 121.8 0.0 116.2 0.0 116.0 0.0 108.3  0.0 103.5 0.0 103.5 0.0 103.0 4.3 97.7 0.0 97.2 4.8 95.5 0.0 95.5 10.0 94.6 4.3 91.6 0.0 91.0 3.7 90.7 3.2 86.6 4.2 83.5 7.4 81.7 4.2 76.7 0.0 74.5 4.8 73.9 4.2 73.8 0.0 72.9 11.1 62.3 6.5 59.7 3.8 58.8 2.8 55.9 9.1 49.8 8.3 49.3

NFL / LEADING RUSHERS					
Rank Player, Team	Att	Yards	Avg	Long	TD
<ol> <li>McCaffrey, S.F.</li> </ol>	60	353	5.9	65t	3
2) Cook, Buf.	44	267	6.1	36	0
3) Conner, Ariz	51	266	5.2	26	2
4) Pollard, Dal.	62	264	4.3	31	2
5) Mostert, Mia.	41	240	5.9	43t	6
6) Robinson, Was.	47	216	4.6	27	2
7) *Robinson, Atl.	39	213	5.5	21	0
8) Moss, Ind.	48	210	4.4	24	1
9) *Achane, Mia.	19	208	10.9	67t	2
10) Etienne, Jac.	49	205	4.2	26t	1
11) Walker, Sea.	47	204	4.3	36	4
12) Jackson, Bal. (QB)	32	193	6.0	16	2
13) Swift, Phi.	29	178	6.1	43	1
14) Chubb, Cle.	28	170	6.1	20	0
15) Henry, Ten.	51	163	3.2	23	1
16) J. Ford, Cle.	41	160	3.9	69	1
17t) Mattison, Min.	39	155	4.0	15	0
17t) Pacheco, K.C.	35	155	4.4	31	1
19) Bre. Hall, NY-J	26	154	5.9	83	0
20) Edwards, Bal.	29	145	5.0	20	1
21) Kelley, LA-C	40	142	3.6	15	1
22) Montgomery, Det.	37	141	3.8	16	2
23t) *Gibbs, Det.	31	139	4.5	21	0
23t) Harris, Pit.	35	139	4.0	24	0
23t) Sanders, Car.	41	139	3.4	15	1
NFL / THIRD-AND-ONE RUSHING LEA	ADERS				

NFL ,	/ THIRD-AND-ONE	RUSHING	LEADERS		
Rank	Player, Team		Att	FD	Pct
1t)	Moss, Ind.		4	4	100.0
1t)	K. Williams, LA	∆−R	4	4	100.0
1t)	Barkley, NY-G		3		100.0
1t)	Bryant, Cle.		2	2	100.0
	Dobbs, Ariz		2	2	100.0
	Fields, Chi.		2	2	100.0
	Harris, Pit.		2		100.0
	Jackson, Bal.		2		100.0
	D. Jones, NY-G		2		100.0
	Mattison, Min.		2		100.0
	Purdy, S.F.		2		100.0
1t)			2		100.0
1t)			1		100.0
1t)	Beck, Hou.		1		100.0
	*Bigsby, Jac.		1		100.0
1t)	Breida, NY-G		1		100.0
	Michael Carter,	NY-J	1		100.0
	*Charbonnet, Se		1		100.0
1t)			1		100.0
1t)			1		100.0
	Gainwell, Phi.		1		100.0
1t)	Harris, Buf.		1		100.0
	Hill, Bal.		1		100.0
1t)	A. Jones, G.B.		1		100.0
	Jones, N.O.		1		100.0
	Lawrence, Jac.		1		100.0
1t)			1		100.0
	*Luepke, Dal.		1		100.0
1t)			1		100.0
1t)			1		100.0
1t)	Pacheco, K.C.		1		100.0
1t)	Pierce, Hou.		1		100.0
1t)	Prescott, Dal.		1		100.0
	*Rodriguez, Was		1		100.0
1t)	B. Scott, Phi.		1		100.0
1 t.)	Stafford, LA-R		1		100.0
	*Stroud, Hou.		1		100.0
	J. Williams, De	n.	1		100.0
1t)	R. Wilson, Den.	•	1	1	100.0
40)	Pollard, Dal.		6	5	83.3
41t)	Edwards, Bal.		4	3	75.0
41t)			4	3	75.0
43t)			3	2	66.7
43t)	Kelley, LA-C		3	2	66.7
43t)	McCaffrey, S.F.		3	2	66.7
43t)			<b>3</b>	2	66.7
<u> </u>					

	/ LEADERS IN RECEPTIONS		
	Player, Team	Rec	Yards Avg Long TD
	K. Allen, LA-C	32	
	Jefferson, Min.		458 17.0 52t 1
	T. Hill, Mia.		412 16.5 54t 4
	Adams, L.V.	25	
	Diggs, Buf.	25 25	279 11.2 30 1 266 10.6 21 0
3t)	*Nacua, LA-R Pittman, Ind.	25 25	
8)		23	
	Olave, N.O.	22	302 13.7 45 0
	St. Brown, Det.		275 13.1 39 1
	*Flowers, Bal.	21	
	Thielen, Car. Lamb, Dal.	20 19	211 10.6 25 2 273 14.4 49 0
	M. Williams, LA-C	19	
	*LaPorta, Det. (TE)	18	186 10.3 45t 1
	Engram, Jac. (TE)	18	
-	Thomas, N.O.		166 9.2 25 0
	Samuel, S.F.		247 14.5 40 1 243 14.3 43t 1
	Cooper, Cle. Sutton, Den.		243 14.3 43t 1 189 11.1 25 2
	Kirk, Jac.		173 10.8 45 1
	Meyers, L.V.	16	166 10.4 21 2
	N. Collins, Hou.	15	260 17.3 32 1
	*Dell, Hou.	15	251 16.7 68t 2
	Metcalf, Sea.	15 15	234 15.6 34 1 165 11.0 25 0
	Woods, Hou. Moore, Cle.		165 11.0 25 0 128 8.5 33 0
	*Downs, Ind.		124 8.3 22 0
	Hopkins, Ten.		153 10.9 26 0
	Brown, Ariz	14	
	Bourne, N.E.	14	
	*Robinson, Atl. (RB) Ertz, Ariz (TE)	14 14	
	Pickens, Pit.	13	238 18.3 71t 1
	Atwell, LA-R		196 15.1 44 0
	*Addison, Min.		185 14.2 62t 2
	Ridley, Jac.		173 13.3 29 1
	Kittle, S.F. (TE) McLaurin, Was.	13 13	139 10.7 29 0 126 9.7 30t 1
	Henry, N.E. (TE)	13	
	Lockett, Sea.	13	
NTET	/ DECETUTNO VADDACE I FADEDO		
	/ RECEIVING YARDAGE LEADERS Player, Team	Yards	Rec Ava Lona TD
	Player, Team	Yards 458	Rec Avg Long TD 27 17.0 52t 1
Rank 1) 2)	Player, Team Jefferson, Min. T. Hill, Mia.	458 412	27 17.0 52t 1 25 16.5 54t 4
Rank 1) 2) 3)	Player, Team Jefferson, Min. T. Hill, Mia. K. Allen, LA-C	458 412 402	27 17.0 52t 1 25 16.5 54t 4 32 12.6 42 2
Rank 1) 2) 3) 4)	Player, Team Jefferson, Min. T. Hill, Mia. K. Allen, LA-C Adams, L.V.	458 412 402 322	27 17.0 52t 1 25 16.5 54t 4 32 12.6 42 2 25 12.9 32t 3
Rank 1) 2) 3) 4)	Player, Team Jefferson, Min. T. Hill, Mia. K. Allen, LA-C Adams, L.V. Olave, N.O.	458 412 402 322 302	27 17.0 52t 1 25 16.5 54t 4 32 12.6 42 2 25 12.9 32t 3 22 13.7 45 0
Rank 1) 2) 3) 4)	Player, Team Jefferson, Min. T. Hill, Mia. K. Allen, LA-C Adams, L.V.	458 412 402 322 302 279	27 17.0 52t 1 25 16.5 54t 4 32 12.6 42 2 25 12.9 32t 3 22 13.7 45 0
Rank 1) 2) 3) 4) 5)	Player, Team Jefferson, Min. T. Hill, Mia. K. Allen, LA-C Adams, L.V. Olave, N.O. Diggs, Buf.	458 412 402 322 302 279 275 273	27 17.0 52t 1 25 16.5 54t 4 32 12.6 42 2 25 12.9 32t 3 22 13.7 45 0 25 11.2 30 1 21 13.1 39 1 19 14.4 49 0
Rank 1) 2) 3) 4) 5) 6) 7) 8)	Player, Team Jefferson, Min. T. Hill, Mia. K. Allen, LA-C Adams, L.V. Olave, N.O. Diggs, Buf. St. Brown, Det. Lamb, Dal. *Nacua, LA-R	458 412 402 322 302 279 275 273 266	27 17.0 52t 1 25 16.5 54t 4 32 12.6 42 2 25 12.9 32t 3 22 13.7 45 0 25 11.2 30 1 21 13.1 39 1 19 14.4 49 0 25 10.6 21 0
Rank 1) 2) 3) 4) 5) 6) 7) 8) 9)	Player, Team Jefferson, Min. T. Hill, Mia. K. Allen, LA-C Adams, L.V. Olave, N.O. Diggs, Buf. St. Brown, Det. Lamb, Dal. *Nacua, LA-R N. Collins, Hou.	458 412 402 322 302 279 275 273 266 260	27 17.0 52t 1 25 16.5 54t 4 32 12.6 42 2 25 12.9 32t 3 22 13.7 45 0 25 11.2 30 1 21 13.1 39 1 19 14.4 49 0 25 10.6 21 0 15 17.3 32 1
Rank 1) 2) 3) 4) 5) 6) 7) 8) 9) 10) 11)	Player, Team Jefferson, Min. T. Hill, Mia. K. Allen, LA-C Adams, L.V. Olave, N.O. Diggs, Buf. St. Brown, Det. Lamb, Dal. *Nacua, LA-R N. Collins, Hou. *Dell, Hou.	458 412 402 322 302 279 275 273 266 260 251	27 17.0 52t 1 25 16.5 54t 4 32 12.6 42 2 25 12.9 32t 3 22 13.7 45 0 25 11.2 30 1 21 13.1 39 1 19 14.4 49 0 25 10.6 21 0 15 17.3 32 1 15 16.7 68t 2
Rank 1) 2) 3) 4) 5) 6) 7) 8) 9) 10) 11) 12)	Player, Team Jefferson, Min. T. Hill, Mia. K. Allen, LA-C Adams, L.V. Olave, N.O. Diggs, Buf. St. Brown, Det. Lamb, Dal. *Nacua, LA-R N. Collins, Hou. *Dell, Hou. M. Williams, LA-C	458 412 402 322 302 279 275 266 260 251 249	27 17.0 52t 1 25 16.5 54t 4 32 12.6 42 2 25 12.9 32t 3 22 13.7 45 0 25 11.2 30 1 21 13.1 39 1 19 14.4 49 0 25 10.6 21 0 15 17.3 32 1 15 16.7 68t 2 19 13.1 49t 1
Rank 1) 2) 3) 4) 5) 6) 7) 8) 9) 10) 11)	Player, Team Jefferson, Min. T. Hill, Mia. K. Allen, LA-C Adams, L.V. Olave, N.O. Diggs, Buf. St. Brown, Det. Lamb, Dal. *Nacua, LA-R N. Collins, Hou. *Dell, Hou. M. Williams, LA-C Samuel, S.F.	458 412 402 322 302 279 275 273 266 260 251	27 17.0 52t 1 25 16.5 54t 4 32 12.6 42 2 25 12.9 32t 3 22 13.7 45 0 25 11.2 30 1 21 13.1 39 1 19 14.4 49 0 25 10.6 21 0 15 17.3 32 1 15 16.7 68t 2 19 13.1 49t 1 17 14.5 40 1
Rank 1) 2) 3) 4) 5) 6) 7) 8) 9) 10) 11) 12) 13) 14) 15)	Player, Team Jefferson, Min. T. Hill, Mia. K. Allen, LA-C Adams, L.V. Olave, N.O. Diggs, Buf. St. Brown, Det. Lamb, Dal. *Nacua, LA-R N. Collins, Hou. *Dell, Hou. M. Williams, LA-C Samuel, S.F. Cooper, Cle. Pickens, Pit.	458 412 402 322 302 279 275 266 260 251 249 247 243 238	27 17.0 52t 1 25 16.5 54t 4 32 12.6 42 2 25 12.9 32t 3 22 13.7 45 0 25 11.2 30 1 21 13.1 39 1 19 14.4 49 0 25 10.6 21 0 15 17.3 32 1 15 16.7 68t 2 19 13.1 49t 1 17 14.5 40 1 17 14.3 43t 1 13 18.3 71t 1
Rank 1) 2) 3) 4) 5) 6) 7) 8) 9) 10) 11) 12) 13) 14) 15)	Player, Team Jefferson, Min. T. Hill, Mia. K. Allen, LA-C Adams, L.V. Olave, N.O. Diggs, Buf. St. Brown, Det. Lamb, Dal. *Nacua, LA-R N. Collins, Hou. *Dell, Hou. M. Williams, LA-C Samuel, S.F. Cooper, Cle. Pickens, Pit. Evans, T.B.	458 412 402 322 302 279 275 266 260 251 249 247 243 238 237	27 17.0 52t 1 25 16.5 54t 4 32 12.6 42 2 25 12.9 32t 3 22 13.7 45 0 25 11.2 30 1 21 13.1 39 1 19 14.4 49 0 25 10.6 21 0 15 17.3 32 1 15 16.7 68t 2 19 13.1 49t 1 17 14.5 40 1 17 14.3 43t 1 13 18.3 71t 1 12 19.8 70 2
Rank 1) 2) 3) 4) 5) 6) 7) 8) 9) 10) 11) 12) 13) 14) 15) 16) 17)	Player, Team Jefferson, Min. T. Hill, Mia. K. Allen, LA-C Adams, L.V. Olave, N.O. Diggs, Buf. St. Brown, Det. Lamb, Dal. *Nacua, LA-R N. Collins, Hou. *Dell, Hou. M. Williams, LA-C Samuel, S.F. Cooper, Cle. Pickens, Pit. Evans, T.B. Metcalf, Sea.	458 412 402 322 302 279 275 266 260 251 249 247 243 238 237 234	27 17.0 52t 1 25 16.5 54t 4 32 12.6 42 2 25 12.9 32t 3 22 13.7 45 0 25 11.2 30 1 21 13.1 39 1 19 14.4 49 0 25 10.6 21 0 15 17.3 32 1 15 16.7 68t 2 19 13.1 49t 1 17 14.5 40 1 17 14.3 43t 1 13 18.3 71t 1 12 19.8 70 2 15 15.6 34 1
Rank 1) 2) 3) 4) 5) 6) 7) 8) 9) 10) 11) 12) 13) 14) 15) 16) 17) 18)	Player, Team Jefferson, Min. T. Hill, Mia. K. Allen, LA-C Adams, L.V. Olave, N.O. Diggs, Buf. St. Brown, Det. Lamb, Dal. *Nacua, LA-R N. Collins, Hou. *Dell, Hou. M. Williams, LA-C Samuel, S.F. Cooper, Cle. Pickens, Pit. Evans, T.B. Metcalf, Sea. Pittman, Ind.	458 412 402 322 302 279 275 266 260 251 249 247 243 238 237 234	27 17.0 52t 1 25 16.5 54t 4 32 12.6 42 2 25 12.9 32t 3 22 13.7 45 0 25 11.2 30 1 21 13.1 39 1 19 14.4 49 0 25 10.6 21 0 15 17.3 32 1 15 16.7 68t 2 19 13.1 49t 1 17 14.5 40 1 17 14.3 43t 1 13 18.3 71t 1 12 19.8 70 2 15 15.6 34 1 25 9.2 39t 1
Rank 1) 2) 3) 4) 5) 6) 7) 8) 9) 10) 11) 12) 13) 14) 15) 16) 17)	Player, Team Jefferson, Min. T. Hill, Mia. K. Allen, LA-C Adams, L.V. Olave, N.O. Diggs, Buf. St. Brown, Det. Lamb, Dal. *Nacua, LA-R N. Collins, Hou. *Dell, Hou. M. Williams, LA-C Samuel, S.F. Cooper, Cle. Pickens, Pit. Evans, T.B. Metcalf, Sea. Pittman, Ind. Thielen, Car.	458 412 402 322 302 279 275 266 260 251 249 247 243 238 237 234	27 17.0 52t 1 25 16.5 54t 4 32 12.6 42 2 25 12.9 32t 3 22 13.7 45 0 25 11.2 30 1 21 13.1 39 1 19 14.4 49 0 25 10.6 21 0 15 17.3 32 1 15 16.7 68t 2 19 13.1 49t 1 17 14.5 40 1 17 14.3 43t 1 13 18.3 71t 1 12 19.8 70 2 15 15.6 34 1 25 9.2 39t 1 20 10.6 25 2
Rank 1) 2) 3) 4) 5) 6) 7) 8) 9) 10) 11) 12) 13) 14) 15) 16) 17) 18) 19) 20) 21)	Player, Team Jefferson, Min. T. Hill, Mia. K. Allen, LA-C Adams, L.V. Olave, N.O. Diggs, Buf. St. Brown, Det. Lamb, Dal. *Nacua, LA-R N. Collins, Hou. *Dell, Hou. M. Williams, LA-C Samuel, S.F. Cooper, Cle. Pickens, Pit. Evans, T.B. Metcalf, Sea. Pittman, Ind. Thielen, Car. Atwell, LA-R *Mims, Den.	458 412 402 322 302 279 275 273 266 260 251 249 247 243 238 237 234 230 211 196	27 17.0 52t 1 25 16.5 54t 4 32 12.6 42 2 25 12.9 32t 3 22 13.7 45 0 25 11.2 30 1 21 13.1 39 1 19 14.4 49 0 25 10.6 21 0 15 17.3 32 1 15 16.7 68t 2 19 13.1 49t 1 17 14.5 40 1 17 14.3 43t 1 13 18.3 71t 1 12 19.8 70 2 15 15.6 34 1 25 9.2 39t 1 20 10.6 25 2 13 15.1 44 0 7 27.9 60t 1
Rank 1) 2) 3) 4) 5) 6) 7) 8) 9) 10) 11) 12) 13) 14) 15) 16) 17) 18) 19) 20) 21) 22)	Player, Team Jefferson, Min. T. Hill, Mia. K. Allen, LA-C Adams, L.V. Olave, N.O. Diggs, Buf. St. Brown, Det. Lamb, Dal. *Nacua, LA-R N. Collins, Hou. *Dell, Hou. M. Williams, LA-C Samuel, S.F. Cooper, Cle. Pickens, Pit. Evans, T.B. Metcalf, Sea. Pittman, Ind. Thielen, Car. Atwell, LA-R *Mims, Den. Sutton, Den.	458 412 402 322 302 279 275 273 266 260 251 249 247 243 238 237 234 239 211 196	27 17.0 52t 1 25 16.5 54t 4 32 12.6 42 2 25 12.9 32t 3 22 13.7 45 0 25 11.2 30 1 21 13.1 39 1 19 14.4 49 0 25 10.6 21 0 15 17.3 32 1 15 16.7 68t 2 19 13.1 49t 1 17 14.5 40 1 17 14.3 43t 1 13 18.3 71t 1 12 19.8 70 2 15 15.6 34 1 25 9.2 39t 1 20 10.6 25 2 13 15.1 44 0 7 27.9 60t 1 17 11.1 25 2
Rank 1) 2) 3) 4) 5) 6) 7) 8) 9) 10) 11) 12) 13) 14) 15) 16) 17) 18) 19) 20) 21) 22) 23)	Player, Team Jefferson, Min. T. Hill, Mia. K. Allen, LA-C Adams, L.V. Olave, N.O. Diggs, Buf. St. Brown, Det. Lamb, Dal. *Nacua, LA-R N. Collins, Hou. *Dell, Hou. M. Williams, LA-C Samuel, S.F. Cooper, Cle. Pickens, Pit. Evans, T.B. Metcalf, Sea. Pittman, Ind. Thielen, Car. Atwell, LA-R *Mims, Den. Sutton, Den. *Flowers, Bal.	458 412 402 322 302 279 275 266 260 251 249 247 243 238 237 234 239 211 196 195	27 17.0 52t 1 25 16.5 54t 4 32 12.6 42 2 25 12.9 32t 3 22 13.7 45 0 25 11.2 30 1 21 13.1 39 1 19 14.4 49 0 25 10.6 21 0 15 17.3 32 1 15 16.7 68t 2 19 13.1 49t 1 17 14.5 40 1 17 14.3 43t 1 13 18.3 71t 1 12 19.8 70 2 15 15.6 34 1 25 9.2 39t 1 20 10.6 25 2 13 15.1 44 0 7 27.9 60t 1 17 11.1 25 2 21 9.0 52 0
Rank 1) 2) 3) 4) 5) 6) 7) 8) 9) 10) 11) 12) 13) 14) 15) 16) 17) 18) 19) 20) 21) 22) 23) 24)	Player, Team Jefferson, Min. T. Hill, Mia. K. Allen, LA-C Adams, L.V. Olave, N.O. Diggs, Buf. St. Brown, Det. Lamb, Dal. *Nacua, LA-R N. Collins, Hou. *Dell, Hou. M. Williams, LA-C Samuel, S.F. Cooper, Cle. Pickens, Pit. Evans, T.B. Metcalf, Sea. Pittman, Ind. Thielen, Car. Atwell, LA-R *Mims, Den. Sutton, Den. *Flowers, Bal. *LaPorta, Det. (TE)	458 412 402 322 302 279 275 266 260 251 249 247 243 238 237 234 230 211 196 189 188 186	27 17.0 52t 1 25 16.5 54t 4 32 12.6 42 2 25 12.9 32t 3 22 13.7 45 0 25 11.2 30 1 21 13.1 39 1 19 14.4 49 0 25 10.6 21 0 15 17.3 32 1 15 16.7 68t 2 19 13.1 49t 1 17 14.5 40 1 17 14.3 43t 1 13 18.3 71t 1 12 19.8 70 2 15 15.6 34 1 25 9.2 39t 1 20 10.6 25 2 13 15.1 44 0 7 27.9 60t 1 17 11.1 25 2 21 9.0 52 0 18 10.3 45t 1
Rank 1) 2) 3) 4) 5) 6) 7) 8) 9) 10) 11) 12) 13) 14) 15) 16) 17) 18) 19) 20) 21) 22) 23)	Player, Team Jefferson, Min. T. Hill, Mia. K. Allen, LA-C Adams, L.V. Olave, N.O. Diggs, Buf. St. Brown, Det. Lamb, Dal. *Nacua, LA-R N. Collins, Hou. *Dell, Hou. M. Williams, LA-C Samuel, S.F. Cooper, Cle. Pickens, Pit. Evans, T.B. Metcalf, Sea. Pittman, Ind. Thielen, Car. Atwell, LA-R *Mims, Den. Sutton, Den. *Flowers, Bal.	458 412 402 322 302 279 275 266 260 251 249 247 243 238 237 234 239 211 196 195	27 17.0 52t 1 25 16.5 54t 4 32 12.6 42 2 25 12.9 32t 3 22 13.7 45 0 25 11.2 30 1 21 13.1 39 1 19 14.4 49 0 25 10.6 21 0 15 17.3 32 1 15 16.7 68t 2 19 13.1 49t 1 17 14.5 40 1 17 14.3 43t 1 13 18.3 71t 1 12 19.8 70 2 15 15.6 34 1 25 9.2 39t 1 20 10.6 25 2 13 15.1 44 0 7 27.9 60t 1 17 11.1 25 2 21 9.0 52 0 18 10.3 45t 1 13 14.2 62t 2
Rank 1) 2) 3) 4) 5) 6) 7) 8) 9) 10) 11) 12) 13) 14) 15) 16) 17) 18) 19) 20) 21) 22) 23) 24) 25) 26) 27)	Player, Team Jefferson, Min. T. Hill, Mia. K. Allen, LA-C Adams, L.V. Olave, N.O. Diggs, Buf. St. Brown, Det. Lamb, Dal. *Nacua, LA-R N. Collins, Hou. *Dell, Hou. M. Williams, LA-C Samuel, S.F. Cooper, Cle. Pickens, Pit. Evans, T.B. Metcalf, Sea. Pittman, Ind. Thielen, Car. Atwell, LA-R *Mims, Den. Sutton, Den. *Flowers, Bal. *LaPorta, Det. (TE) *Addison, Min. Hockenson, Min. (TE) D. Smith, Phi.	458 412 402 322 302 279 275 266 260 251 249 247 243 238 237 234 239 196 195 188 186 185 179	27 17.0 52t 1 25 16.5 54t 4 32 12.6 42 2 25 12.9 32t 3 22 13.7 45 0 25 11.2 30 1 21 13.1 39 1 19 14.4 49 0 25 10.6 21 0 15 17.3 32 1 15 16.7 68t 2 19 13.1 49t 1 17 14.5 40 1 17 14.3 43t 1 13 18.3 71t 1 12 19.8 70 2 15 15.6 34 1 25 9.2 39t 1 20 10.6 25 2 13 15.1 44 0 7 27.9 60t 1 17 11.1 25 2 21 9.0 52 0 18 10.3 45t 1 13 14.2 62t 2 23 7.8 24 2 11 16.2 63t 2
Rank 1) 2) 3) 4) 5) 6) 7) 8) 9) 10) 11) 12) 13) 14) 15) 16) 17) 18) 19) 20) 21) 22) 23) 24) 25) 26) 27) 28t)	Player, Team Jefferson, Min. T. Hill, Mia. K. Allen, LA-C Adams, L.V. Olave, N.O. Diggs, Buf. St. Brown, Det. Lamb, Dal. *Nacua, LA-R N. Collins, Hou. *Dell, Hou. M. Williams, LA-C Samuel, S.F. Cooper, Cle. Pickens, Pit. Evans, T.B. Metcalf, Sea. Pittman, Ind. Thielen, Car. Atwell, LA-R *Mims, Den. Sutton, Den. *Flowers, Bal. *LaPorta, Det. (TE) *Addison, Min. Hockenson, Min. (TE) D. Smith, Phi. Engram, Jac. (TE)	458 412 402 322 302 279 275 266 251 249 247 243 238 237 234 239 196 195 188 186 185 179 178	27 17.0 52t 1 25 16.5 54t 4 32 12.6 42 2 25 12.9 32t 3 22 13.7 45 0 25 11.2 30 1 21 13.1 39 1 19 14.4 49 0 25 10.6 21 0 15 17.3 32 1 15 16.7 68t 2 19 13.1 49t 1 17 14.5 40 1 17 14.3 43t 1 13 18.3 71t 1 12 19.8 70 2 15 15.6 34 1 25 9.2 39t 1 20 10.6 25 2 13 15.1 44 0 7 27.9 60t 1 17 11.1 25 2 21 9.0 52 0 18 10.3 45t 1 13 14.2 62t 2 23 7.8 24 2 11 16.2 63t 2 18 9.6 28 0
Rank 1) 2) 3) 4) 5) 6) 7) 8) 9) 11) 12) 13) 14) 15) 16) 17) 18) 19) 20) 21) 22) 23) 24) 25) 26) 27) 28t) 28t)	Player, Team Jefferson, Min. T. Hill, Mia. K. Allen, LA-C Adams, L.V. Olave, N.O. Diggs, Buf. St. Brown, Det. Lamb, Dal. *Nacua, LA-R N. Collins, Hou. *Dell, Hou. M. Williams, LA-C Samuel, S.F. Cooper, Cle. Pickens, Pit. Evans, T.B. Metcalf, Sea. Pittman, Ind. Thielen, Car. Atwell, LA-R *Mims, Den. Sutton, Den. *Flowers, Bal. *LaPorta, Det. (TE) *Addison, Min. Hockenson, Min. (TE) D. Smith, Phi.	458 412 402 322 302 279 275 266 260 251 249 247 243 238 237 234 239 196 195 188 186 185 179	27       17.0       52t       1         25       16.5       54t       4         32       12.6       42       2         25       12.9       32t       3         22       13.7       45       0         25       11.2       30       1         21       13.1       39       1         19       14.4       49       0         25       10.6       21       0         15       17.3       32       1         15       16.7       68t       2         19       13.1       49t       1         17       14.5       40       1         17       14.3       43t       1         13       18.3       71t       1         12       19.8       70       2         15       15.6       34       1         25       9.2       39t       1         20       10.6       25       2         13       15.1       44       0         7       27.9       60t       1         17       11.1       25       2

WEEK 3 / THROUGH SUNDAY, SEPTEMBER 24, 2023

#### NFL / THIRD-DOWN RECEIVING LEADERS

Rank	Player, Team	Rec	Yards	Ava L	ong I	'D
1)	Thielen, Car.	11				0
2t)	Diggs, Buf.	8	83	10.4	30	1
	Woods, Hou.	8	71	8.9	19	0
2t)	Pittman, Ind.	8	60	7.5	13	0
5t)	N. Collins, Hou.	7	143	20.4	32	1
5t)	*Dell, Hou.	7	126	18.0		1
5t)	Adams, L.V.	7	91	13.0	19	1
5t)	*Nacua, LA-R	7	89	12.7	21	0
5t)	K. Allen, LA-C	7	86	12.3	25	0
10t)	*Addison, Min.	6	136	22.7	62t	2
10t)	Lamb, Dal.	6	123	20.5	49	0
10t)	Hopkins, Ten.	6		12.7	26	0
10t)	*Flowers, Bal.	6	65	10.8	21	0
10t)	Hockenson, Min. (TE)	6	63	10.5	24	0
10t)	*Robinson, Atl. (RB)	6	36	6.0	17	1
16t)	Olave, N.O.	5	109	21.8	45	0
16t)	T. Hill, Mia.	5	74	14.8	47	1
16t)	Berrios, Mia.	5	70	14.0	22	0
16t)	Jefferson, Min.	5	69	13.8	23	0
16t)	Warren, Pit. (RB)	5	66	13.2	30	0
16t)	Godwin, T.B.		58	11.6	16	0
16t)	Brown, Ariz	5	54	10.8	23	1
16t)	*Musgrave, G.B. (TE)	5	50	10.0	17	0
16t)	*Downs, Ind.			9.4	12	0
16t)	Thomas, N.O.	5	46	9.2	19	0
16t)	McKinnon, K.C. (RB)	5	44	8.8	11	0
16t)	I. Smith, Cin. (TE)	5	27	5.4	8	0

NFL /	/ LEADING SCORERS, NONKICKER	RS							
Rank	Player, Team	TD	Rus	sh	Red	2	Ret	X2	Pts
1)	Mostert, Mia. (RB)	7		6	1	L	0	0	42
2t)	*Achane, Mia. (RB)	4		2	2	2	0	0	24
2t)	T. Hill, Mia. (WR)	4		0	4	1	0	0	24
2t)	Walker, Sea. (RB)	4		4	(	)	0	0	24
2t)	K. Williams, LA-R (RB)	4		3	-	L	0	0	24
	J. Ford, Cle. (RB)	3		1	2	2	0	1	20
	Robinson, Was. (RB)	3		2	-	L	0	1	20
	Adams, L.V. (WR)	3		0	3	3	0	0	18
	Doubs, G.B. (WR)	3		0		3	0	0	18
	McCaffrey, S.F. (RB)	3		3		)	0	0	18
	Parham, LA-C (TE)	3		0	3	3	0	0	18
8t)	*Richardson, Ind. (QB)	3		3	(	)	0	0	18
13t)	Lockett, Sea. (WR)	2		0	2	2	0	1	14
	Pollard, Dal. (RB)	2		2	(	)	0	1	14
	Thielen, Car. (WR)	2		0	2	2	0	1	14
	/ LEADING SCORERS, KICKERS Player, Team	DZ	T	F	C		Dat	Long	Pts
	Aubrey, Dal.						.000		
	*Moody, S.F.						.000		
	Bass, Buf.						.000		
	Myers, Sea.						.727		
	Fairbairn, Hou.						. 889		
							.889		28
	Prater, Ariz J. Sanders, Mia.		17				. 667		28
							000		
<b>8)</b> 9)	Folk, Ten. Gay, Ind.	8/	<b>/ 3</b> / 8				.000		<b>27</b> 26
	Hopkins, Cle.		/ 4				.875	55	25
	Koo, Atl.		/ 5				.875	49	25
	Butker, K.C.		/ 9				.000	41	24
	Dicker, LA-C		/ 9				.833	50	24
	Elliott, Phi.		/ 6				.857	61	23
			/ 5		7		.857	52	23
	*Grupe, N.O. Maher, LA-R		/ 5		8		. 750	54	
			/ 4		7		. 750		
	Pineiro, Car. Lutz, Den.		7 4	0/ E/	6	•	.833	32	21
	McManus, Jac.		, , , 6		7	•	. 714	49	21
	Boswell, Pit.		/ 5				. 714		
			/ 5					57	20
	Slye, Was. Tucker, Bal.		7		7 6		.714 .667	51 50	20 19
								50 53	
	*Carlson, G.B.	9 /	/ 9				000	52	18
	Patterson, Det.		/ 5				000.	38	18
	McLaughlin, T.B.						008.	57 25	17
	Joseph, Min.		/ 9				000	25	15
	Santos, Chi. *Ryland, N.E.		/ 3 / 5				000	52 51	15
			/ 2				600	51	14
	Zuerlein, NY-J Carlson, L.V.		/ <u>2</u> / 4				.000	52	14
•	•							47	13
	Gano, NY-G		4		5		600	57	13
33)	McPherson, Cin. Seibert, NY-J	1,	/ <b>3</b> / 1	1/	<b>3</b>		. <b>667</b> . 000	<b>42</b> 34	<u>9</u>
	/ TOUCHBACKS ON KICKOFFS Player, Team	-	ГВ						
1)	Aubrey, Dal.		20						
	Dicker, LA-C		20 L7						
	J. Sanders, Mia.		L / L7						
			L / L6						
<del>ユ</del> し丿 4 ト \	Butker, K.C.	_	LO						

NFL	/	TOUCHBACKS	on	KICKOFFS

Rank	Player, leam	IB
1)	Aubrey, Dal.	20
2t)	Dicker, LA-C	17
2t)	J. Sanders, Mia.	17
4t)	Butker, K.C.	16
4t)	Myers, Sea.	16
4t)	Prater, Ariz	16
7t)	Bass, Buf.	15
7t)	Tucker, Bal.	15
9)	Boswell, Pit.	14
10t)	*Grupe, N.O.	13
10t)	Lutz, Den.	13
12t)	Gay, Ind.	12
12t)	Hopkins, Cle.	12
12t)	Joseph, Min.	12
12t)	Pinion, Atl.	12
12t)	Slye, Was.	12
17)	Elliott, Phi.	11
18t)	*E. Evans, LA-R	10
18t)	Fox, Det.	10
18t)	Gano, NY-G	10
18t)	*Moody, S.F.	10

#### NFL / MOST YARDS FROM SCRIMMAGE

			Total		Rus	shing		Rece	eivir	ıg
Rank	Player, Team	Yards	Att+Rec	_		Att	Avg	Yards	Rec	Avg
1)	Jefferson, Min. (WR)	458	27	17.0	0	0		458	27	17.0
2)	McCaffrey, S.F. (RB)	423	71	6.0	353	60	5.9	70	11	6.4
3)	T. Hill, Mia. (WR)	412	25	16.5	0	0		412	25	16.5
4)	K. Allen, LA-C (WR)	408	34	12.0	6	2	3.0	402	32	12.6
5)	Cook, Buf. (RB)	334	54	6.2	267	44	6.1	67	10	6.7
6)	Adams, L.V. (WR)	322	25	12.9	0	0		322	25	12.9
7)	Mostert, Mia. (RB)	319	51	6.3	240	41	5.9	79	10	7.9
8)	*Robinson, Atl. (RB)	315	53	5.9	213	39	5.5	102	14	7.3
9)	Pollard, Dal. (RB)	312	74	4.2	264	62	4.3	48	12	4.0
10)	Olave, N.O. (WR)	302	22	13.7	0	0		302	22	13.7
11)	Samuel, S.F. (WR)	295	25	11.8	48	8	6.0	247	17	14.5
12)	Conner, Ariz (RB)	292	58	5.0	266	51	5.2	26	7	3.7
13)	Etienne, Jac. (RB)	284	60	4.7	205	49	4.2	79	11	7.2
14)	Lamb, Dal. (WR)	282	21	13.4	9	2	4.5	273	19	14.4
15t)	Diggs, Buf. (WR)	279	25	11.2	0	0		279	25	11.2
15t)	St. Brown, Det. (WR)	279	22	12.7	4	1	4.0	275	21	13.1
17)	Walker, Sea. (RB)	277	55	5.0	204	47	4.3	73	8	9.1
18)	*Nacua, LA-R (WR)	270	27	10.0	4	2	2.0	266	25	10.6
19)	Robinson, Was. (RB)	265	50	5.3	216	47	4.6	49	3	16.3
20)	N. Collins, Hou. (WR)	260	15	17.3	0	0		260	15	17.3
21t)	Moss, Ind. (RB)	252	54	4.7	210	48	4.4	42	6	7.0
21t)	M. Williams, LA-C (WR)	252	20	12.6	3	1	3.0	249	19	13.1
23)	*Dell, Hou. (WR)	251	15	16.7	0	0		251	15	16.7
24)	Cooper, Cle. (WR)	243	17	14.3	0	0		243	17	14.3
25)	*Achane, Mia. (RB)	242	24	10.1	208	19	10.9	34	5	6.8
26)	Pickens, Pit. (WR)	238	13	18.3	0	0		238	13	18.3
27)	Evans, T.B. (WR)	237	12	19.8	0	0		237	12	19.8
28t)	Henry, Ten. (RB)	234	56	4.2	163	51	3.2	71	5	14.2
28t)	Metcalf, Sea. (WR)	234	15	15.6	0	0		234	15	15.6
30)	Pittman, Ind. (WR)	230	25	9.2	0	0		230	25	9.2

# NFL / LEADERS IN FIRST DOWNS Rank Player, Team

NFL ,	/ LEADERS IN FIRST DOWNS			
Rank	Player, Team	Rush	Rec	Tot
1)	T. Hill, Mia. (WR)	0	21	21
2)	Jefferson, Min. (WR)	0	20	20
3t)	McCaffrey, S.F. (RB)	15	4	19
3t)	Pollard, Dal. (RB)	16	3	19
3t)	*Robinson, Atl. (RB)	13	6	19
3t)	Robinson, Was. (RB)	16	3	19
7t)	Adams, L.V. (WR)	0	18	18
7t)	K. Allen, LA-C (WR)	1	17	18
9)	Walker, Sea. (RB)	13	4	17
10)	Conner, Ariz (RB)	14	2	16
11t)	Cook, Buf. (RB)	12	3	15
11t)	Moss, Ind. (RB)	14	1	15
11t)	Olave, N.O. (WR)	0	15	15
14t)	Diggs, Buf. (WR)	0	14	14
14t)	Jackson, Bal. (QB)		0	
14t)	Mostert, Mia. (RB)	13	1	14
14t)	*Nacua, LA-R (WR)	1	13	14
14t)	Thielen, Car. (WR)	0	14	14
19)	Samuel, S.F. (WR)	2	11	13
20t)	Atwell, LA-R (WR)	0	12	12
20t)	Brown, Ariz (WR)	1	11	12
20t)	Cooper, Cle. (WR)	0	12	12
20t)	Etienne, Jac. (RB)	9	3	12
20t)	Kelley, LA-C (RB)	12	0	12
20t)	Lamb, Dal. (WR)	0	12	12
20t)	Pacheco, K.C. (RB)	11	1	12
20t)	St. Brown, Det. (WR)	0	12	12
20t)	Stevenson, N.E. (RB)	8	4	12
20t)	K. Williams, LA-R (RB)	9	3	12
30t)	Aiyuk, S.F. (WR)	0	11	11
30t)	Allgeier, Atl. (RB)	9	2	11
30t)	Barkley, NY-G (RB)	7	4	11
30t)	Metcalf, Sea. (WR)	0	11	11
30t)	Pittman, Ind. (WR)	0	11	11
30t)	Woods, Hou. (WR)	0	11	11

### NFL / LEADING PUNTERS

NFL	/ LEADING PUNTERS									_		_	
Dank	Player, Team	Mo	Yards	т ~	7110	מידי	Blk	Dr.m	ΛD		Ret	In 20	Net Ava
1)	Camarda, T.B.	10	538	_	53.8	2	0	2 Dwii	1	4	18		48.0
2)	Dickson, Sea.	9	481		53.4	2	0	1	1	5	21		46.7
3)	Stonehouse, Ten.	15	787		52.5	3	0	0	4	8	80		43.1
$\frac{3}{4}$	A. Cole, L.V.	9	460		51.1	1	0	1	1	2	5		48.3
5)	Wright, Min.	11	559		50.8	2	0	1	2	5	31		44.4
6)	Anger, Dal.	8	403		50.4	1	0	1	0	4	33	_	43.8
7)	Hekker, Car.	15	751		50.1	0	0	3	1	6	61		46.0
8)	Stout, Bal.	14	695		49.6	1	0	2	0	5	153		37.3
9)	Townsend, K.C.	10			49.5	0	0	3	1	3	21		47.4
10)	Gillan, NY-G	12	587		48.9	0	0	1	0	6	39		45.7
11)	Way, Was.	12	584	66	48.7	0	0	2	0	7	96		40.7
12)	Morstead, NY-J	17	825		48.5	2	0	0	2	5	43		43.6
13)	Pinion, Atl.	14	677	60	48.4	0	0	1	3	5	27	4	46.4
14)	Gill, Chi.	14	673	58	48.1	1	0	2	2	8	94	3	39.9
15)	Cooney, Ariz	10	475	56	47.5	1	0	0	1	5	24	2	43.1
16)	Harvin, Pit.	19	897	63	47.2	2	0	4	3	8	85	8	40.6
17)	Bojorquez, Cle.	15	708	66	47.2	1	0	0	5	5	51	6	42.5
18)	Cooke, Jac.	12	560	57	46.7	1	0	1	2	5	28	7	42.7
19)	Whelan, G.B.	13	601	68	46.2	3	0	0	0	5	112	3	33.0
20)	Wishnowsky, S.F.	10	459	67	45.9	1	0	1	2	3	16	7	42.3
21)	Fox, Det.	12	549	62	45.8	0	0	2	0	6	27	6	43.5
22)	Dixon, Den.	10	448	61	44.8	0	0	1	1	5	39	4	40.9
23)	Sanchez, Ind.	17	753	54	44.3	0	0	3	3	8	123	5	37.1
24)	*Hedley, N.O.	17	744	52	43.8	1	0	2	4	9	56	5	39.3
25)	*Baringer, N.E.	17	740	65	43.5	1	0	1	2	8	96	10	36.7
26)	Siposs, Phi.	8	347	54	43.4	0	0	1	0	5	40	2	38.4
27)	*Zentner, Hou.	11	476	54	43.3	2	0	1	2	1	0	1	39.6
28)	Scott, LA-C	12	491	62	40.9	1	0	2	0	2	11	5	38.3
29)	*Robbins, Cin.	13	529	54	40.7	1	0	0	2	4	17	3	37.8

#### NFL / LEADING PUNTERS, NET AVERAGE

MLTI ,	, CHELDING FUNIERD,	TILL	- AARIC	AGE:										
											Opp	Ret	In	Net
Rank	Player, Team		No	Yards	Lg	Avg	TB	Blk	Dwn	OB	Ret	Yds	20	Avg
1)	A. Cole, L.V.		9	460	60	51.1	1	0	1	1	2	5	3	48.3
2)	Camarda, T.B.		10	538	72	53.8	2	0	2	1	4	18	5	48.0
3)	Townsend, K.C.		10	495	58	49.5	0	0	3	1	3	21	5	47.4
4)	Dickson, Sea.		9	481	73	53.4	2	0	1	1	5	21	2	46.7
5)	Pinion, Atl.		14	677	60	48.4	0	0	1	3	5	27	4	46.4
6)	Hekker, Car.		15	751	69	50.1	0	0	3	1	6	61	6	46.0
7)	Gillan, NY-G		12	587	62	48.9	0	0	1	0	6	39	2	45.7
8)	Wright, Min.		11	559	58	50.8	2	0	1	2	5	31	3	44.4
9)	Anger, Dal.		8	403	56	50.4	1	0	1	0	4	33	2	43.8
10)	Morstead, NY-J		17	825	58	48.5	2	0	0	2	5	43	4	43.6
11)	Fox, Det.		12	549	62	45.8	0	0	2	0	6	27	6	43.5
12)	Stonehouse, Ten.		15	787	74	52.5	3	0	0	4	8	80	5	43.1
13)	Cooney, Ariz		10	475	56	47.5	1	0	0	1	5	24	2	43.1
14)	Cooke, Jac.		12	560	57	46.7	1	0	1	2	5	28	7	42.7
15)	Bojorquez, Cle.		15	708	66	47.2	1	0	0	5	5	51	6	42.5
16)	Wishnowsky, S.F.		10	459	67	45.9	1	0	1	2	3	16	7	42.3
17)	Dixon, Den.		10	448	61	44.8	0	0	1	1	5	39	4	40.9
18)	Way, Was.		12	584	66	48.7	0	0	2	0	7	96	5	40.7
19)	Harvin, Pit.		19			47.2	2	0	4	3	8	85		40.6
20)	Gill, Chi.		14	673	58	48.1	1	0	2	2	8	94	3	39.9
21)	*Zentner, Hou.		11	476	54	43.3	2	0	1	2	1	0	1	39.6
22)	*Hedley, N.O.		17	744	52	43.8	1	0	2	4	9	56	5	39.3
23)	Siposs, Phi.		8	347	54	43.4	0	0	1	0	5	40	2	38.4
24)	Scott, LA-C		12	491	62	40.9	1	0	2	0	2	11	5	38.3
25)	*Robbins, Cin.		13	529	54	40.7	1	0	0	2	4	17		37.8
26)	Stout, Bal.		14			49.6	1	0	2	0	5	153	5	37.3
27)	Sanchez, Ind.		17	753	54	44.3	0	0	3	3	8	123		37.1
28)	*Baringer, N.E.		17			43.5	1	0	1	2	8		10	36.7
29)	Whelan, G.B.		13	601	68	46.2	3	0	0	0	5	112	3	33.0

WEEK 3 / THROUGH SUNDAY, SEPTEMBER 24, 2023

NFL	/	PIINT	RETURN	LEADERS

Rank	Player, Team	Ret	FC	Yards	Avg	Long	TD
1)	*C. Jones, Cin.	4	1	105	26.3	81t	1
2)	Shaheed, N.O.	4	6	98	24.5	76t	1
3)	*Gipson, NY-J	7	5	112	16.0	65t	1
4)	Agnew, Jac.	4	3	63	15.8	48	0
5)	Dallas, Sea.	4	2	59	14.8	18	0
6)	McKenzie, Ind.	5	6	68	13.6	32	0
7)	*D. Davis, LA-C	5	0	66	13.2	20	0
8)	*Reed, G.B.	5	1	58	11.6	35	0
9)	Berrios, Mia.	5	6	57	11.4	18	0
10)	McCloud, S.F.	7	5	76	10.9	19	0
11)	Covey, Phi.	3	2	32	10.7	25	0
12)	Duvernay, Bal.	5	4	47	9.4	31	0
13)	Raymond, Det.	5	6	46	9.2	17	0
14)	Carter, L.V.	5	0	44	8.8	16	0
15)	*K. Jackson, Ten.	6	3	48	8.0	14	0
16)	*Douglas, N.E.	4		26	6.5	12	0
17)	Hughes, Atl.	5	3	31	6.2	16	0
18)	Powell, Min.	6	3	37	6.2	20	0
19)	Dortch, Ariz	7	3	43	6.1	19	0
20)	Thompkins, T.B.	6	0	36	6.0	16	0
21)	Austin, Pit.	4	3	21	5.3	14	0
22)	Peoples-Jones, Cle.	5	5	26	5.2	13	0
23)	James, K.C.	6	2	24	4.0	9	0
24)	Crowder, Was.	5	2	19	3.8	6	0
25)	Smith-Marsette, Car.	7	2	26	3.7	13	0

#### NFL / KICKOFF RETURN LEADERS

Rank	Player, Team	Ret	Yards	Avg	Long	TD	
1)	*Mims, Den.	4	176	44.0	99t	1	
2)	Nixon, G.B.	5	134	26.8	30	0	
3)	Dallas, Sea.	6	156	26.0	34	0	
4)	*Gipson, NY-J	4	101	25.3	30	0	
5)	Agnew, Jac.	4	92	23.0	33	0	
6t)	*Scott, Chi.	4	84	21.0	33	0	
6t)	Shaheed, N.O.	9	189	21.0	27	0	

NFT.	/ LEADERS IN INTERCEPTIONS					
	Player, Team	Int Ya	rds	Ava	Long	TD
	Bates, Atl.			1.0		0
	Whitehead, NY-J				0	
	Hufanga, S.F.	2			28	
	*Izien, T.B.	2		9.0	14	
	Milano, Buf.	2	16	8.0	13	0
3t)	Bernard, Buf.	2	0	0.0	0	0
3t)	Wallace, Pit.	2		0.0		0
	/ LEADERS IN SACKS	Coalta				
1)	Player, Team T. Watt, Pit. (LB)	Sacks 6.0				
2)		5.0				
	Garrett, Cle. (DE)	4.5				
	Judon, N.E. (LB)	4.0				
	Parsons, Dal. (LB)	4.0				
	Autry, Ten. (DT)	3.5				
6t)		3.5				
6t)		3.5				
9t)		3.0				
9t)		3.0				
9t)		3.0				
-	Gardeck, Ariz (LB)	3.0				
9t)	Hamilton, Bal. (DB)	3.0				
9t)	Jackson, S.F. (DE)	3.0				
9t)	Odighizuwa, Dal. (DT)	3.0				
9t)	Paye, Ind. (DE)	3.0				
9t)		3.0				
18t)	Danna, K.C. (DE)	2.5				
	Dimukeje, Ariz (LB)	2.5				
		2.5				
	Ch. Jones, K.C. (DE)	2.5				
-	Luvu, Car. (LB)	2.5				
	Armstrong, Dal. (DE)	2.0				
	Bernard, Buf. (LB)	2.0				
	Bryan, Ind. (DT) Buckner, Ind. (DT)	2.0				
	Clark, G.B. (NT)	2.0				
	Cooper, Den. (LB)	2.0				
	Crosby, L.V. (DE)	2.0				
	Ebukam, Ind. (DE)	2.0				
	Fox, LA-C (DE)	2.0				
	Golden, Pit. (LB)	2.0				
	Hargrave, S.F. (NT)	2.0				
	Hutchinson, Det. (DE)	2.0				
	Jefferson, NY-J (DE)	2.0				
	Karlaftis, K.C. (DE)	2.0				
23t)	Lawrence, Dal. (DE)	2.0				
23t)	Oliver, Buf. (DT)	2.0				
	Simmons, Ten. (DT)	2.0				
23t)	Tryon-Shoyinka, T.B. (LB)	2.0				
	*Tuipulotu, LA-C (LB)	2.0				
	Clowney, Bal. (LB)	1.5				
	Collins, Ariz (LB)	1.5				
	Davis, Phi. (DT)	1.5				
	Gross-Matos, Car. (LB)	1.5				
	D. Jones, Buf. (DE)	1.5				
42t)	Key, Ten. (LB)	1.5				
	Okoronkwo, Cle. (DE)	1.5				
	Ja. Reed, Sea. (DE)	1.5				
	Smith, Bal. (LB)	1.5				
	Sweat, Phi. (DE)	1.5				
	Vea, T.B. (DT)	1.5				
	Wyatt, G.B. (DT) *Young, LA-R (LB)	1.5 1.5				
	Young, LA-R (LB) Young, Was. (DE)	1.5				
126)	Tours, Mas. (DE)	1.0				

NFL	/ FUMBLE RECOVERIES			
Rank	Player, Team	TotRec	OffRec	DefRec
1t)	Purdy, S.F.	3	3	0
1t)	Tagovailoa, Mia.	3	3	0
3t)	Biadasz, Dal.	2	2	0
3t)	Jackson, Bal.	2	2	0
3t)	D. Jones, NY-G	2	2	0
3t)	Love, G.B.	2	2	0
3t)	Paye, Ind.	2	0	2
3t)	T. Watt, Pit.	2	0	2

ATTEC	,		THE THE	DECOMEDIES
NEL	/	OLLENSIAE	L OMPTE	RECOVERIES

NFL .	OFFENSIVE FUMBLE RECOVERI	ES				
Rank	Player, Team	Ret	Yards	Avg	Long	TD
1t)	Purdy, S.F.	3	0	0.0	0	0
1t)	Tagovailoa, Mia.	3	0	0.0	0	0
3t)	Biadasz, Dal.	2	0	0.0	0	0
3t)	Jackson, Bal.	2	0	0.0	0	0
3t)	D. Jones, NY-G	2	0	0.0	0	0
3t)	Love, G.B.	2	0	0.0	0	0
7t)	J. Allen, Buf.	1	0	0.0	0	0
7t)	K. Allen, LA-C	1	0	0.0	0	0
7t)	Carter, L.V.	1	0	0.0	0	0
7t)	*Clifford, G.B.	1	0	0.0	0	0
7t)	*Dell, Hou.	1	0	0.0	0	0
7t)	Dobbs, Ariz	1	0	0.0	0	0
7t)	Fields, Chi.	1	0	0.0	0	0
7t)	Garoppolo, L.V.	1	0	0.0	0	0
7t)	Glowinski, NY-G	1	0	0.0	0	0
7t)	Goff, Det.	1	0	0.0	0	0
7t)	Bre. Hall, NY-J	1	0	0.0	0	0
7t)	Henry, Ten.	1	0	0.0	0	0
7t)	Herbert, LA-C	1	0	0.0	0	0
7t)	Lawrence, Jac.	1	0	0.0	0	0
7t)	Mahomes, K.C.	1	0	0.0	0	0
7t)	Mayfield, T.B.	1	0	0.0	0	0
7t)	McCaffrey, S.F.	1	0	0.0	0	0
7t)	Moore, Cle.	1	0	0.0	0	0
7t)	Patrick, Chi.	1	0	0.0	0	0
7t)	Peoples-Jones, Cle.	1	0	0.0	0	0
7t)	Pittman, Ind.	1	0	0.0	0	0
7t)	Ridder, Atl.	1	0	0.0	0	0
7t)	*Ringo, Phi.	1	0	0.0	0	0
7t)	*Stroud, Hou.	1	0	0.0	0	0
7t)	Toney, K.C.	1	0	0.0	0	0
7t)	Watson, Cle.	1	0	0.0	0	0
7t)	Williams, N.O.	1	0	0.0	0	0
7t)	Wylie, Was.	1	0	0.0	0	0
7t)	*Young, Car.	1	0	0.0	0	0
7t)	Zeitler, Bal.	1	0		0	0
7t)	Campbell, NY-G	1		-2.0	-2	0
7t)	*Bigsby, Jac.	1	-9	-9.0	-9	0

#### NFL / DEFENSIVE FUMBLE RECOVERIES

NF.L	DEFENSIVE FUMBLE RECOVERS	.ES				
Rank	Player, Team	Ret	Yards			TD
1t)	T. Watt, Pit.	2		8.0		1
	Paye, Ind.	2		0.0		0
3t)	Van Ginkel, Mia.	1	29	29.0	29	0
3t)	Buckner, Ind.	1	26	26.0	26t	1
3t)	Delpit, Cle.	1	14	14.0	14	0
3t)	Cox, Phi.	1	8	8.0	8	0
3t)	Rapp, Buf.	1	6	6.0	6	0
3t)	Barton, Was.	1	5	5.0	5	0
3t)	Murphy-Bunting, Ten.	1	5	5.0	5	0
3t)	Gilman, LA-C	1	4		4	0
	Love, Sea.	1	3	3.0	3	0
3t)	Cashman, Hou.	1	2	2.0	2	0
3t)	C. Thomas, Ariz	1	2	2.0	2t	1
3t)	Adebo, N.O.	1	0	0.0	0	0
3t)	Anderson, Was.	1	0	0.0	0	0
3t)	Awuzie, Cin.	1	0	0.0	0	0
3t)	Blackson, Jac.	1	0	0.0	0	0
3t)	*Brents, Ind.	1	0	0.0	0	0
3t)	Carter, Atl.	1	0	0.0	0	0
	Collins, Ariz	1	0	0.0	0	0
3t)	Cook, K.C.	1	0	0.0	0	0
3t)	Cunningham, Phi.	1	0	0.0	0	0
3t)	Douglas, G.B.	1	0	0.0	0	0
3t)	Elliott, Mia.	1	0	0.0	0	0
3t)	J. Evans, Phi.	1	0	0.0	0	0
3t)	Gay, K.C.	1	0		0	0
3t)	Hicks, Min.	1	0	0.0	0	0
3t)	Hooker, Ten.	1	0	0.0	0	0
3t)	Hutchinson, Det.	1	0	0.0	0	0
3t)	Mar. Jones, N.E.	1	0	0.0	0	0
3t)	T. Jones, Jac.	1	0	0.0	0	0
3t)	Kazee, Pit.	1	0	0.0	0	0
3t)	Kohou, Mia.	1	0	0.0	0	0
3t)	Lloyd, Jac.	1	0	0.0	0	0
	Morrow, Phi.	1	0	0.0	0	0
3t)	Ogunjobi, Pit.	1	0	0.0	0	0
3t)	Oluokun, Jac.	1	0	0.0	0	0
3t)	Parsons, Dal.	1	0	0.0	0	0
3t)	Payne, Was.	1	0	0.0	0	0
3t)	Pierce, Bal.	1	0	0.0	0	0
3t)	Ja. Reed, Sea.	1	0	0.0	0	0
3t)	Sneed, K.C.	1	0	0.0	0	0
3t)	Stewart, Hou.	1	0	0.0	0	0
3t)	Tryon-Shoyinka, T.B.	1	0	0.0	0	0
3t)	N. Williams, LA-C	1	0	0.0	0	0
3t)	Quinn. Williams, NY-J	1	0	0.0	0	0
3t)	Winfield, T.B.	1	0	0.0	0	0
3t)	Bernard, Buf.	1		-1.0	-1	0
3t)	Mukuamu, Dal.	1	-3	-3.0	-3	0

Team/Offense Rank (Within League)

BAL	BUF	CIN	CLE	DEN	HOU	IND	JAX	KC	LV	LAC	MIA	NE	NYJ	PIT	TEN		ARI	ATL	CAR	CHI	DAL	DET	GB	LAR	MIN	NO	NYG	PHI	SF	SEA	TB	WAS
11	7	32	9	14	13	20	17	6	25	2	1	12	31	27	30	TYds/G	19	26	22	29	10	8	23	3t	3t	21	28	15	5	18	16	24
12	9	32	17	8	20	25	14	5	11	3	1	24	31	23	29	TYds/P	6	26	27	28	19	7	15	13	2	21	30	16	4	10	18	22
5	7	28	4	21	29	12	19	10	32	13	1	14	23	30	25t	RYds/G	6	9	18	17	8	11	25t	24	31	22	27	2	3	16	20	15
9	4	18	8	10	32	21	24	14	29	12	1	23	15	28	22	RshAvg	2	13	7	11	16	25	26	30	20	27	19	5	6	17	31	3
23	13	31	21	8	6	17	10	5	15	4	1	12	32	18	29	PsYd/G	25	28	22	30	19t	7	19t	3	2	16	26	27	11	14	9	24
14	15	32	21	10	13	24	17	7	8	4	1	22	31	20	25	PasAvg	16	26	30	29	18	2	12	9	6	19	28	23	3	11	5	27
11	27	12	22	18t	1t	6	16	25	32	1t	20t	15	30	24	26	%HdInt	1t	10	14	29	7t	20t	9	23	13	18t	28	17	1t	7t	1t	31
22	16	8	26	23	21	20	12	1	9	13	2	10	24	19	31	Sac/PP	15	29	18	30	5t	5t	7	3	14	25	27	28	17	11	4	32
10t	6t	31	10t	17	18t	21t	16	8	23	3	2	10t	32	30	29	1D/Gm	18t	21t	18t	28	4	13t	24t	1	9	24t	27	15	5	6t	26	13t
3	2	14t	22	24	5	23	29	8	17	14t	7	12	32	26	30	3D Eff	18	27	13	25	4	19t	6	1	11	16	19t	21	9	28	10	31
31t	13t	15t	22t	7t	15t	29t	29t	7t	7t	7t	15t	22t	5t	22t	15t	4D Eff	31t	13t	28	15t	22t	22t				1t	7t	15t	1t	1t	1t	15t
15	13	2	29	1	10	7	5	23	18	8	9	20t	4	28	19	PR Avg	25	30	32	20t	27	16	14	17	24	3	20t	12	11	6	26	31
21t	2	16	6	1	4	21t	12t	26t	12t	10	30t	9	7	15	18t	KR Avg	11	24	3	18t	29	30t	5	26t	25	18t	23	28	30t	8	12t	17
10	3	32	19	25	30	26	20	11	5	31	22	28	14	18	4	<b>GPntAv</b>	17	15	9	16	8	24	21	6	7	27	12	29	23	2	1	13
28	31	27	16	18	23	29	15	3	1	26	14	30	10	21	12	NPntAv	13	5	6	22	9	11	32	19t	8	24	7	25	17	4	2	19t
15	2	32	12	17t	19	11	21	10	28t	6t	1	26	31	22	28t	Pts/Gm	13t	23	24	27	6t	13t	8	9	17t	25	30	4	3	5	16	20
28t	1t	28t	16t	21t	14t	1t	26t	1t	1t	21t	28t	31t	1t	1t	1t	FG%	14t	16t	18t	1t	1t	1t	1t	24	1t	18t	31t	18t	1t	25	23	26t

#### Opponent/Defense Rank (Within League)

BAL	BUF	CIN	CLE	DEN	HOU	IND	JAX	KC	LV	LAC	MIA	NE	NYJ	PIT	TEN		ARI	ATL	CAR	CHI	DAL	DET	GB	LAR	MIN	NO	NYG	PHI	SF	SEA	тв	WAS
10	2	27	1	32	16	23	19	7	18	31	21	5	20	28	17	TYds/G	24	8	13	29t	4	11	15	6	26	9	22	25	3	29t	12	14
2	17	20	1	32	26	12	24	5	22	31	14	4	9	21	15	TYds/P	18	8	13	30	10	6	11	23	25	7	27	29	3	28	16	19
9	13	32	1t	31	16	15	8	12	21	14	24	10	23	30	5	RYds/G	26	17	27t	19	25	6	27t	20	18	11	29	1t	3	7	4	22
14	32	27	2	31	19	8	7	15	20	21	24	10	11	28	1	RshAvg	25	16	22	9	30	4	18	29	13	23	17	6	12	3	5	26
12	3	9	1	28	17	24	26	7	15	32	20	6	16	22	27	PsYd/G	21	5	10	29	2	19	11	4	25	8	18	30	14	31	23	13
2	6	18	1	32	24	21	25	7	22	30	15	8	16	13	26	PasAvg	19	9	14	31	4	11	10	12	28	5	27	23	3	29	20	17
28	1	18	19	20	12	26	15	22t	30t	17	16	22t	8t	6	25	%HdInt	8t	7	10	13	2	27	14	30t	24	5	30t	21	4	29	3	11
12	1	24	8	26	27	6	25	13	23	14	16	17	22	3	10	Sac/PP	9	30	4	32	2	18	11	20	21	15	31	28	19	29	5	7
13	2	28	1	31	15	20t	9	4t	25t	32	27	6t	18	16t	14	1D/Gm	29	12	19	24	3	16t	20t	6t	20t	6t	25t	23	10	30	4t	11
25	8	27	1	20	28	16	15	5t	26	17	24	3	21t	12	11	3D Eff	30	10	5t	32	4	13	7	2	18	9	29	21t	14	31	23	19
9t	17t	1t	17t	24t	5t	17t	16	8	29t	24t	7	9t	1t	12t	31t	4D Eff	17t	5t	31t	26t	26t	9t	28	1t	29t	17t	17t	12t	12t	12t	1t	17t
31	32	4	23	17	1	28	12	16	2	11	8	26	20	24	21	PR Avg	7	10	22	25	19	5t	30	29	13	14	15	18	9	3	5t	27
1t	19	1t	10	1t	17t	13	31	1t	30	1t	32	16	8	1t	20	KR Avg	15	26t	25	26t	28	11	14	23	21	22	12	29	24	17t	9	1t
6	15	26	11	30	14	7	5	12	28	32	16	27	4	19	3	GPntAv	2	23	9	29	24	25	10	31	8	1	13	17	18	22	21	20
8	25	2	11	23	18	5	4	15	30	10	16	20	3	24	6	NPntAv	9	29	19	22	32	31	14	26	13	1	7	17	21	12	28	27
9	2	23	1	32	21	17t	22	4	24	28	19	10	11	17t	15t	Pts/Gm	15t	8	25	31	3	13	12	14	26	6	30	20	5	29	7	27
19t	19t	11t	10	2t	2t	5t	19t	19t	11t	19t	19t	9	11t	16	19t	FG%	19t	19t	19t	11t	5t	4	17t	11t	5t	19t	17t	1	19t	5t	19t	19t



# TENNESSEETITANS ELLI DE CLE PS

#### AMY ADAMS STRUNK

THE DEAL BEHIND THE DOME: AMY ADAMS STRUNK AND HER STADIUM-WINNING DRIVE

BY JULIA MASTERS NASHVILLE BUSINESS JOURNAL AUGUST 24, 2023

According to those who know her, Amy Adams Strunk takes a smallbusiness leader's approach to her role as controlling owner of the Tennessee Titans. She asks questions, identifies strong leaders and loves hanging out with fans enjoying a hot dog at a tailgate.

Since becoming controlling owner in 2015, her leadership style has seen six winning seasons, an AFC Championship appearance and contributed to Nashville playing host to the 2019 NFL Draft. In what may be the biggest accomplishment of her tenure, state and city leaders, after protracted debate, this year approved a \$2.1 billion domed stadium for the team, which is expected to be completed in 2027.

Set to anchor Nashville's reimagined East Bank, the stadium is poised to become one of Music City's most transformative projects — prospects that are as concerning to some residents as they are exciting to others.

Adams Strunk made few public remarks throughout the approval process, allowing Titans president and CEO Burke Nihill to be the primary face of the project. Now, she shares her behind the scenes view of the deal in an email interview with the Business Journal. The following has been edited for length and clarity.

When the deal got approved, what was that feeling like, and where were you? Who was the first person you called? I was with my family, and Burke was keeping me updated throughout the evening. My first feeling when the stadium was approved was overwhelming gratitude. We moved here in the

mid-1990s, and we're so humbled by the support this city and state has showed our team since day one. It's such a great feeling to know the Titans will be a part of this incredible community for another generation.

What excites you the most about bringing this deal to Nashville and Titans fans? What does it mean to the city? I'm thrilled that Titans fans will have a new home with the great fan experience they deserve. I'm also excited to see the biggest events world pass through in the Nashville's new stadium. But it has always been hard for me to think about this project without being most excited about what it means for Nashville as a whole. We've been a part of the conversations about the future of the East Bank for the past several years. While it won't be without its challenges, I've always supported the city's vision to transform the stadium property into something truly special for the city. Having seen the planning work, I truly believe the East Bank will be a celebrated area of Nashville for generations to come. To think the city's beautiful stadium building will be a part of that neighborhood ... it's all so exciting.

How will you evaluate the success of the new stadium? How should the public evaluate its success? There will be things we will track that I'm excited to see, like the success of our events and how many new jobs and opportunities the stadium will bring. But I'm also the kind of person who likes to go directly to the fans and hear what they think. I like visiting with them before our events and listening to their real, direct feedback. We've engaged a lot with fans during this process and are continuing to do that now, and their feedback has been really helpful in shaping our vision for the new stadium.

What do you hope the East Bank looks like in five years? The future of the East Bank makes me so excited for Nashville. I love that we'll have large, beautiful parks, especially on the riverfront. I love the idea that the former stadium site

will be used for transportation. From everything I've seen, I think the East Bank will be a place where everyone in Nashville will want to spend time. We've said before that we want the area around the stadium to feel like a neighborhood with a stadium in it, and not a stadium with a neighborhood built around it, and we look forward to being partners in that vision.

Initial renderings for a proposed Tennessee Titans stadium show outdoor terraces.

What was the most important thing to you during this process? The most important thing to me during the process was finding a long-term answer, and not dedicate resources to a short-term one that we'd just have to address again in a few years.

Was there something you did compromise on? All of the groups involved — the mayor's office, the state of Tennessee and so many others — were such great partners through this whole process. Negotiating a 30-year agreement takes a lot of time, and there was compromise during negotiation from everyone. I'm so glad we landed on a solution that resulted in a winfor all involved.

How do you see your job differently now? Did the process reveal anything or teach you anything new about the Titans' business? I'm focused on helping our football team and organization perform at our best, and that will never change. That's the great thing about our mission statement, "Win, Serve, Entertain," because it's our North Star regardless of what's right in front of us at the time. Stadium construction is new to most of us in the organization, but we have a great team of people with a lot of experience working to make sure we get it right.

What lesson from your dad [Bud Adams, the team's late founder] stuck with you throughout this process? My dad loved this city, and I thought about him often throughout this process. I know he would be proud to know the team he

founded so many years ago will be a part of this community for decades to come. I want to honor his legacy and make this city proud.

What does it mean to you to be a female owner in the NFL, and how have you navigated that space? I talk with other female owners about how it would be amazing one day to have two female NFL owners playing against each other in the Super Bowl. At the end of the day, it's the same for any team owner, male or female — we just want to beat each other. It's important to me to support other women who are interested in getting involved in the NFL. We started the Amy Adams Strunk Women in Football internship a few years back, which is a program aimed at recruiting more women in sports operations roles. Our first two interns were so outstanding that we extended their time with us, then we eventually hired Mical Johnson fulltime as a scouting assistant. We've also grown girls flag football here in several counties around Middle Tennessee, and this year the athletes from [Metro Nashville Public Schools] participated in a panel where they got to talk directly with some of our female leaders about different career paths in sports. We have nine women in vice president roles in our organization across a variety of departments, and I'm very proud of our progress in that area.

At what point did you feel the most confident in the deal? When were you most worried? Getting to a final agreement was a long, diligent process, but it needed to be to make sure we came to the right solution. We certainly encountered challenges along the way, but everyone involved recognized that old deal didn't make sense anymore and that we needed a new, long-term deal that made sense for all parties.

If you encounter a skeptic of the stadium, what is your message to them? I'm looking forward to making them proud of how we serve this community over the next 30 years and beyond. Again, this has always been bigger than just building a stadium. The new agreement secures our home in

Nashville for the next several decades, and we take that commitment very seriously. We understand we have a platform here, and we're going to use it to make our community a better place and we're all partners in that.

#### AMY ADAMS STRUNK

#### THE STORY BEHIND THE TITANS UNVEILING OILERS THROWBACK UNIFORMS

#### BY JIM WYATT TENNESSEETITANS.COM JULY 23, 2023

NASHVILLE – "Oilers history is Titans history."

Those are the words of Titans controlling owner Amy Adams Strunk from a year ago, when the organization was exploring the possibility of wearing Oilers throwback uniforms, with the classic oil derrick logo on the helmets.

The possibility has turned into reality, and now fans of the organization can see them for themselves.

The Titans will wear the same uniforms the Houston Oilers wore for nearly two decades in Houston, until 1998, when the franchise also wore them as the Tennessee Oilers. The uniforms represent the longest span of Oilers uniforms in franchise history, and arguably the most beloved uniform.

The uniforms will pay homage to the Luv Ya' Blue era.

"It allows us to honor as many players as we can, because it covers so much time," said Surf Melendez, Vice President and Executive Creative Director for the Titans. "It also represented our transition to Tennessee, because we wore these uniforms in Tennessee as well."

The Titans will wear the uniforms in two games this fall, both at home. The organization inquired about wearing them for a road game in Miami as well, but it doesn't appear that will come to fruition.

The light blue Oilers throwbacks will replace the light blue "Titans" jerseys as the third jersey, joining the navy and the white uniforms.

Amy Adams Strunk said last year the team wanted to continue paying homage to the franchise's history. The organization has honored Houston Oilers players at alumni events in years past, and a number of Oilers are in the franchise's Ring of Honor.

The Oilers left Houston for Tennessee after the 1996 season and played a year in Memphis, in 1997, before playing in Nashville at Vanderbilt Stadium in 1998. The Tennessee Oilers became the Tennessee Titans in time for the 1999 season.

"Oilers history is Titans history," Strunk said last year. "We know our fans feel passionately about showcasing that legacy on game day, and we're actively working on making throwback jerseys possible in the near future. Stay tuned!"

Those who stay tuned will see this:

- -"Columbia Blue" jerseys with red around white on the numbers, and names on the back, with a red, white and light blue band on the sleeves.
- -White helmets, with the famed oil derrick, with red facemasks and red stripes outside of a thicker light blue stripe on the top.
- -White pants, or britches, with red stripes on each side of a thicker light blue stripe down the side.
- -Red and white stripes on light blue and white socks.

The words 'Luv Ya Blue" will be on the back neckline of the jerseys.

Players will have the option of wearing red sleeves, red gloves, and red cleats to add to the look.

Current Titans Derrick Henry, safety Kevin Byard, defensive lineman Jeffery Simmons and quarterback Ryan Tannehill have already worn them – they took part in a photo shoot earlier this offseason.

"They loved them," Melendez said of the current Titans. "They really loved them."

Former Oilers have also seen them – Warren Moon, Robert Brazile and Elvin Bethea were given a sneak peek when they were in Nashville for an alumni event last year.

"They looooved them, and it took them back," Melendez said of the former Oilers. "The guys who wore the uniform, it took them back. And they were able to speak to the significance of wearing that uniform. This was an original AFL team, so there's a rich tradition there and now people are going to see this, and they are going to be reminded of this rich history."

Melendez knows fans are excited. The team has had Oilers merchandise available for two seasons and there has been an increased demand over the years.

Oilers jerseys are now on sale, and new merchandise will be available in the team store at Nissan Stadium.

"Amy is passionate about this, and we are lucky," Melendez said. "She loves Nashville, she loves Houston, and she loves those people. She lived it, and she's passionate about the Oilers history."

'EVERY DETAIL MATTERS': HOW AMY ADAMS STRUNK REINVENTED THE TENNESSEE TITANS

#### BY DENNIS FERRIER FOX 17 FEBRUARY 1, 2022

NASHVILLE, Tenn. (WZTV) — When we think of what makes a pro football team great, we always talk about star players and coaches. But when it comes to the Tennessee Titans and their remarkable six-year streak of excellence, you have to leave the field to understand what has happened here.

It's 2015. The Tennessee Titans are the worst team in football. Their organization is small and, let's be nice here, not admired.

In walks Amy Adams Strunk—a woman with no experience in the NFL. The daughter of an eccentric billionaire. What are the chances she would be anything but more of the same old, same old?

"She took the first six months that she was in charge and just stayed in the back," said Titans announcer Mike Keith. "She wouldn't do interviews. She didn't get out in front with anything. She wanted to learn as much as she possibly could."

When she was ready, it was nothing short of a reinvention of the entire organization.

"Strip it down, challenge everything we value that just overhauled the culture both on the football team and on the business side of the organization," said Titans president Burke Nihill.

Nihill was one of her outside-of-thebox hires. A lawyer in retail and tech with no NFL background.

"I do think that professional sports lends itself to a wash, rinse, repeat cycle," said Nihill. "Every season you can kind of do the same things for a while and get away with it. And her mentality is 'Let's act like a start up, let's challenge everything, let's expect our best in every category of the business."

Although he won't take credit, Nihill was the one who decided to let Waverly High School play at Nissan Stadium after devastated floods gripped the community. That was a decision beyond inconvenient—a bold, impulsive act of service.

"When do we do it, it's the weekend after the first game," Keith said. "We played the home opener, we are going to Seattle the next weekend so everybody is going to travel. You've got the home opener and then you are going to the west coast and the organization does this on that Thursday night, Waverly is playing at Nissan stadium and we are going to make it happen. And I don't know anybody in the organization that just didn't pitch it. It was just one of the proudest moments that I've ever had of this entire organization."

Keep in mind this would have been unthinkable in the old days, you would have been laughed right out of the meeting.

"The service piece is really what has increasingly defined the people who work in this organization," said Nihill. "It's our heartbeat. It may sound cheesy, but the people who have come to our doors for whatever reason, it matters to them on a deeper level. We have paid a lot more attention to how we can leverage our platform, our resources to make Nashville a better place to live," said Nihill.

There's a famous story told around here. At a big staff meeting, Amy Adams Strunk said, "We have ugly tickets, and we will never go to the Super Bowl with ugly tickets." It was dead quiet in the room, maybe some skepticism. But now they believe everything matters.

Of course, none of it matters if you don't win football games. If you lose, you are viewed as a failure whatever you do for the community.

That might not be fair, but it is an ugly truth.

Adams' first big hire was General Manager John Robinson. You know the winning streak started the same day as that hire.

And while it's pretty obvious he is a good judge of football players, their potential, what they have left in the tank, their value as a piece of the puzzle. What you don't know is his complete buy-in to the Titans culture.

"Everything matters, it's one of our mantras: everything matters," said Nihill. "Every bit of design around the stadium, our tickets, every detail matters. It also carries over to the football team. I have watched him walk around our practice field and pick up little pieces of athletic tape to make it so everything about everything we do is first class."

Even with the crushing loss to the Bengals. Even with a Super Bowl goal defeated for another year. The Titans will be back. Because it's just what they do.

"I tell people all the time, these are the good old days," added Keith. "Enjoy this because what you are seeing on and off the field from our organization, this is the best we have ever been in 23 years."

MEET TENNESSEE TITANS OWNER AMY ADAMS STRUNK—AND NINE OTHER WOMEN CHANGING THE GAME IN THE NFL

#### BY AMY FELDMAN FORBES SEPTEMBER 23, 2022

Most female owners inherit a team from a father, husband or brother. Now some are buying their way into football. The Titans' titan goes deep on what it all means for the league.

Before the Tennessee Titans kicked off their NFL season with a home game against the New York Giants on September 11, team owner Amy Adams Strunk spent nearly two hours with tailgaters outside Nashville's Nissan Stadium. "Omigod, it's her," one young woman shouted, before asking for the requisite photos.

The fans, Adams Strunk says, are her favorite part of owning the team, which her late father Bud Adams founded (as the Houston Oilers in 1960) and of which she has been the controlling shareholder since 2015. "Our fans, to me, are not a statistic," she says. "I'm going to be the owner that comes up to you and thanks you."

At 66, Adams Strunk is worth \$1.6 billion from her 50% stake in the Titans and is one of a growing number of women who own NFL teams: 18 of the league's 32 franchises are at least partially female-owned, with 10 listing women as majority owners or coowners. Most inherited teams from brothers their fathers. husbands-or, like the Buffalo Bills' Kim Pegula and the Cleveland Browns' Dee Haslam, bought into them with their husbands.

But there are signs of change—this summer, Ariel Investments' Mellody Hobson bought a 5.5% stake in the Denver Broncos for

\$245 million as part of the Waltons' ownership group that also brought in Carrie Walton Penner, granddaughter of Walmart founder Sam Walton, with a 30% stake.

"Fifty percent of our fans are women," says Adams Strunk, who is known as "Mom" to the Titans' faithful. "Even though we've never played the game, that doesn't mean we don't know the game. And we have some unique perspectives on reaching women that we can bring to the table."

While some female owners who inherited NFL teams are hands-off, Adams Strunk not only runs the Titans but has also delivered a stunning turnaround. Since 2016, the squad has had six winning seasons. More important, she helped bring the NFL draft to Nashville three years ago and has high hopes for the city to host a Super Bowl.

It's a vision her father could not have foreseen. Bud Adams, who died in 2013 at age 90, was a legend in professional football. A member of the Cherokee nation who made his fortune in oil, he was instrumental in founding the American Football League and started the Oilers for just \$25,000. In 1997, when Houston wouldn't pony up cash to replace the aging Astrodome, he relocated the team to Nashville and its new 69,000-seat stadium.

"It was a game-changing moment for this city," recalls Butch Spyridon, CEO of the Nashville Convention & Visitors Corp. "It shocked the entire sports world, and Nashville started to believe in itself a little more."

But Bud Adams' death also led to a leadership struggle for the Titans as the team's losses piled up. Its ownership was split between his two daughters, Adams Strunk and Susie Adams Smith, and the wife and children of their brother, Kenneth Adams III, who died of suicide at 29 in 1987.

After a family scrum—which saw the ousting of her brother-in-law as CEO—Adams Strunk and her nephews wrested control of the team in 2015. "It was a hard decision," she says, "but my dad's legacy was very important to me and the boys."

Adams Strunk had grown up in football, but her father had never wanted his daughters working for the team. She had spent time as owner of a few of the family's car dealerships and oil interests, and raising horses (she still has a few dozen on the family ranch in Texas, along with plenty of rescue dogs). "I never thought—ever—that I would be running the football team," she says.

After she took over the Titans, she worked closely with her nephew, Kenneth Adams IV, who had worked for the team under her father since 2007, as well as with Steve Underwood, who she brought back from retirement as the team's top executive. Kenneth Adams, who is 38 and a Titans board member, says that having his aunt and other female owners running NFL teams makes a difference: "I think it's good for the NFL and we need it. It was a long time coming."

Adams Strunk brought in a new general manager, Jon Robinson, who was blunt about the team's problems on the field, and spent money on new facilities (including a new indoor training center) and new uniforms. "When you know you need to fix something you want someone telling you the brutal honest truth," Adams Strunk says. "Nothing is going to get solved if you don't know what needs to be done."

The willingness to spend money differentiated Adams Strunk from her frugal father. And while she could be tough when fixing problems, Jevon Kearse, the Titans' former defensive end, says it is her warmth that makes her a different kind of owner. "She's one of the first people to come up and give me a hug," he says. "Some of the owners come around for the

money. She gives it a little bit more love."

And all of that love has paid off. The value of the Titans' has more than doubled since 2015, to \$3.5 billion from \$1.5 billion, as revenue reached \$481 million, according to Forbes' estimates. Even so, with the average NFL team now worth \$4.5 billion and the Dallas Cowboys reaching a record \$8 billion this year, the Titans remain No. 27 (of 32) on the list of most valuable NFL franchises.

Adams Strunk credits her success to having no preconceived notions about how to run a team. "Just because something has been done a certain way forever doesn't make it the right way anymore," she says, adding that it's often easier to come in with big ideas as an outsider. "We talk a lot about being a 60year-old startup," says the team's CEO, Burke Nihill, who took over "Amy has two years ago. encouraged us to challenge everything."

Next up is the issue that vexed her father: a new stadium. While it is expected to cost more than \$2 billion and the city has yet to sign off amid questions over taxpayer funding, Forbes has estimated that it could increase the Titans' value by \$300 million. To pay for their share of the new stadium—the team ownership and an NFL loan are expected to cover at least \$700 million—the family will sell some of its other assets. Adams Strunk believes a new stadium, which would be fully enclosed, could host not only the Titans but also concerts and, yes, that big game with the \$7 million commercials.

Super Bowl aside, Adams Strunk thinks her father would be a fan of the job she's done. "I think if he was looking down now," she says, "he'd be super proud."

#### TITANS LINED UP FOR SPEED AT ILB WITH AZEEZ AL-SHAAIR

#### BY PAUL KUHARSKY PAULKUHARSKY.COM MARCH 15, 2023

NASHVILLE, Tenn. – David Long was replaced within 24 hours as the Titans agreed to terms with their first Ran Carthon connection, Azeez Al-Shaair, the inside linebacker who's been a piece of the 49ers' strong defense.

Dianna Russini reported the agreement.

Al-Shaair will bring excellent speed to Nashville – something Mike Vrabel has emphasized he wants upgraded throughout the roster. The new inside linebacker will be 26 this season. The 6-foot-2, 228-pounder was undrafted out of Florida Atlantic in 2019.

He should help the team cover tight ends and running backs. He could be paired with Monty Rice or the two could be mixed and matched with a player deemed more of a run-down player. Others on the roster now are Chance Campbell, Jack Gibbens and Luke Gifford another played they agreed to terms with Tuesday.

Pro Football Focus rated Long 14th among inside backers last season with Al-Shaair 18th. They were both weakest in coverage where Long graded out at 62.9 and Al-Shaair at 61.

In his final year with the 49ers, he only played 143 coverage snaps (compared to 446 for Long) but per Sports Info Solutions he allowed two completions on four targets for 18 yards.

Al-Shaair missed five games in 2022 with an MCL injury. Over four seasons he's played in 56 games and started 31.

"He has some upside to his game because of his limited starts," Blake Beddingfield said.

Al-Shaair overcame quite a bit to make it to the NFL and earn a second contract, the financial details of which remain unreported.

He's got seven siblings, and they all moved in with their grandmother in Tampa, Fla. in 2012 because of financial struggles. He led his family to safety one night after smelling smoke and they watched the house burn down. After shuffling around they wound up housed in a long-term motel, and he spent two hours a day on a bus to get to school and football practice, often eating just once a day.

The Titans are also in line to add Gifford, another inside linebacker who's got great athleticism.

#### **DENICO AUTRY**

#### TITANS DL DENICO AUTRY PLANS TO ATTACK WITH A "BULLDOG MENTALITY"

#### BY JIM WYATT TENNESSEE TITANS AUGUST 10, 2021

NASHVILLE – Kevin Byard has noticed teammate Denico Autry's hands, the same hands responsible for blocking eight kicks in his NFL career.

"The guy's hands are huge," Byard said on Tuesday while discussing the big defensive lineman, who spent four years with the Raiders and three with the Colts before signing with the Titans back in March.

"He was in Indy, always being disruptive, always in the backfield making plays," Byard continued. "Obviously watching a guy like him, a guy who has so much length. ... He is just a big guy, and I think he is going to be really disruptive up front with Jeff (Simmons) and those guys. I am excited to see him come out here and make some plays for us."

The 6-foot-5, 285-pound Autry has played in 96 games, with 56 starts, since entering the league as an undrafted free agent with the Raiders in 2014. In seven seasons, he's recorded 182 tackles and 30.5 sacks.

In 2020, while lining up primarily at defensive end, Autry tallied 33 tackles (20 solo), 9 tackles for loss, 7.5 sacks, and 35 total QB pressures during 14 games, with 13 starts, with the Colts.

Now, he's ready to create havoc with the Titans.

And he's fired up about the opportunity in Tennessee.

"If you come after me," Autry said of the Titans signing him, "I'm going to give you all I've got. I appreciate those guys for that, and I want to prove them right."

Autry plans to do it using a "Bulldog mentality," which he didn't hesitate to describe when asked what that meant after Tuesdays' practice.

Like Simmons, Autry played in college at Mississippi State.

As a senior for the Bulldogs in 2013, Autry started in all 13 games and collected 31 tackles (14 solo), 6.5 tackles for loss, 2.0 sacks, three passes defensed and one forced fumble.

"With Jeff, that Bulldog mentality goes a long way," Autry said. "Rugged, tough, hard-nosed, going to get after you every play, relentless. (It's) just a way of life."

Autry was a force all over the defensive line for the Colts, where he registered 20 sacks in 40 games over the past three seasons. Autry posted nine sacks in 2018, 3.5 sacks in 2019 and 7.5 sacks in 2020.

Autry's 20 sacks during the last three seasons ranks in the top 15 in the NFL for defensive linemen. Autry has also appeared in four career playoff games with three starts and collected 12 tackles, 2.5 sacks, five quarterback hits and a forced fumble in the postseason.

Titans defensive coordinator Shane Bowen is excited about the possibilities with Autry.

"He has a lot of versatility for us," Bowen said. "He can play inside or outside, and he is able to go in there on third down and do some things, he is able to go outside on third down and do some things. His multiplicity and his alignments – obviously being a bigger guy, which we really haven't had in there on third down at times. A bigger, longer, more powerful dude that will be able to just push the pocket a little bit, too, and keep those edges a little bit shorter for our guys."

Autry said he's felt good in camp, and he attributes it to his training this offseason.

Leading up to camp, Autry said he focused on building endurance and strength while doing more CrossFit training.

In Tennessee, he's already enjoying his time – and he's ready to make an impact on the field.

"I like everything about it here," Autry said. "(When I was in Indy), I saw where (the Titans) had good parts and pieces, and I wanted to be a part of it."

#### AS TENNESSEE TITANS' DENICO AUTRY RETURNS TO INDY, DON'T FORGET THE SMALL TOWN THAT MADE HIM

#### BY BEN ARTHUR THE TENNESSEAN OCTOBER 29, 2021

Denico Autry made Patrick Mahomes feel him.

Facing a third-and-long deep in Tennessee Titans territory late in the third quarter last Sunday, and looking at a 24-point deficit, the Chiefs needed a touchdown to keep any hope of a comeback alive. But Autry ruined the chance. Mahomes dropped back and Autry, beating rookie right guard Trey Smith on the inside, wrapped him up for a sack before he could step up in the pocket.

Autry wasn't done, either.

In the fourth quarter, Kansas City was again deep in Tennessee territory, facing a third-and-long. And Autry again sacked Mahomes, wrapping him by the legs.

It was the punctuation to a thorough beating of the 2018 MVP by the Titans' pass rush.

At the heart of it was Autry.

"That was the number one key (against Kansas City), put pressure on the quarterback," Autry said postgame.

The 6-foot-5, 285-pound Autry, one of the Titans' marquee free-agent signings to fix a defense had been one of the league's worst, has been as advertised for Tennessee (5-2) entering its Week 8 showdown Sunday (noon CT, CBS) against Autry's former team: the rival Indianapolis Colts (3-4).

Autry leads the Titans in quarterback knockdowns (7) and ranks second in sacks (3.5), tackles for loss (5), hurries (8) and pressures (19).

He had his best game of the season in the signature victory over the Chiefs, with a team-leading two sacks and four quarterback hits.

"We're asking him to do some things and learn terminology and now you can see him kind of hit his comfort zone," said Titans defensive line coach Terrell Williams.

Autry's early years

Autry grew up an hour east of Charlotte in Albemarle, North Carolina, a small town of about 16,000 people. He lived in the neighborhood of Amhurst on the southeast part of town, a violent area during Autry's youth. There were drugs and gang violence. Gunshots were common at night.

Autry's mother, LaSonya, kept him off the streets. His football coaches at Albemarle High School and volunteer policemen who worked with the program kept an eye on him, too.

Anytime Autry – and his teammates – did anything outside of the house, they knew about it within 15 minutes. If Autry was hanging out on the corner at night, they'd pick him up and take him to get a burger. Whatever it took to keep him out of trouble.

"He probably had every opportunity in the world to go down the wrong road. And he ended up making right turns all the time," recalled Baxter Morris, Autry's football coach in high school. "You had to keep an eye because there was a lot of influence out there that they could fall victim to. He never did. He was always pretty much in the straight and narrow. He was never in trouble in school.

"He pulled back away from even some people that he always considered his friends in elementary school, middle school and stuff. He just didn't run with them in high school because some of them didn't make it. Some of them went the other way." Sports kept Autry busy.

In addition to football, he played basketball and ran track all four years of high school. At 6-foot-5 and around 220 pounds, Autry did the 300-meter hurdles and 400-meter races in track. He had hands so big he could palm a basketball in both hands and wave them around. On the gridiron, he played defensive end, tight end, receiver and played on special teams.

"He could fly," recalled Morris. "He was a rocket ship."

Autry drew inspiration to commit to football from the Albemarle community.

"It's a big football town," said Autry. "Watching the guys before me coming up and seeing how they were doing things, where they were going to school. It made me want to be like those guys and go farther."

Versatility helps Autry

Autry's versatility translated as he climbed the football ranks.

Autry is officially listed as a defensive lineman for the Titans, but he plays outside linebacker too. He rushes inside and out. He can win with "multiple different moves," according to coach Mike Vrabel.

The 31-year-old veteran has averaged half a sack per game since 2018.

"It wasn't a hard decision for us to find a way for him to fit into our game," said outside linebackers coach Ryan Crow. "He showed up and we knew kind of knew what he was."

The Titans produced a stinker in their Week 4 loss to the Jets, but Autry gave them a chance to win in overtime, when he pushed Zach Wilson out of bounds on third-andgoal, forcing a field goal and giving the offense the ball back. In the Week 6 thriller against the Bills, it was Autry's hit on Josh Allen in the second quarter that led to a

momentum-changing interception by safety Kevin Byard.

The Titans' four-man front of Autry, Jeffery Simmons, Harold Landry and a healthier Bud Dupree has flashed brilliance the last couple weeks.

"I think he's a big, long body in there who's able to get some push in the middle of the pocket," said defensive coordinator Shane Bowen. "You're not seeing quarterbacks being able to step up a lot. A lot of the sacks are happening pretty deep, right? So guys aren't really able to step up, which kind of bodes well for us.

"Then he's athletic for a big dude. He's quick, he's able to get on edges. He's got some quick twitch to him, where he's able to work side to side and find ways off of blockers late in the down to get to the quarterback."

Facing the Colts, his old team

Autry won't forget the Colts let him walk.

That's what he made clear at his Titans introductory press conference in March. The soft-spoken Autry recorded 20 sacks in three seasons with Indianapolis (2018-20), including a team-high nine in 2018.

"That makes it real personal," Autry said at the time. "They knew what they had. It is what it is."

Autry on Sunday will face the Colts for the second time this season, but for the first time Indianapolis, a critical game for the Titans to gain separation in the AFC South standings.

Vrabel acknowledged that players going up against their former team can be emotional games, but expressed confidence in Autry's ability to deliver.

"I trust that Denico and everybody else for that matter, I think everybody is going to be pretty tuned up whether they played for the Colts previously or not," said Vrabel. "Denico has done everything we have asked him to do, and I am excited to watch him prepare this week and ultimately play on Sunday."

Perform is what he's always done.

Autry had poor grades coming out of high school, but he attended East Mississippi Community College, where he was an NJCAA All-American and helped lead the school to a state and national title at the JUCO level.

He went undrafted out of Mississippi State, but he's had a productive NFL career, with 34 sacks and 55 tackles for loss across seven seasons and counting with the Raiders, Colts and Titans.

Tennessee appreciates Autry's approach to the game.

"He's a business guy," said Crow. "He brings his lunch pail. Goes really, really hard. If he needs to lead, he'll lead.

"That's what guys look up to: guys who've done it and can lead by example, but also speak up when they have to."

## A DAY TRE AVERY WON'T FORGET

#### BY JOHN GLENNON SI.COM AUGUST 31, 2022

NASHVILLE – In the midst of spending time with his one-day-old son on Tuesday, Tre Avery got a phone call that made him a little nervous.

Tennessee Titans general manager Jon Robinson and coach Mike Vrabel were on the other end of the line, and this was the day NFL teams were cutting rosters from 80 to 53 players.

Who could blame Avery, an undrafted free-agent cornerback out of Rutgers, for thinking his time with the team might be up?

"When they called me, I was kind of shook," Avery said Wednesday. "But then they said, `Congratulations."

It was actually a double dose of congratulations. Robinson and Vrabel first acknowledged the birth of Avery's baby boy – Riley – and then delivered the news he'd made the team's 53-man roster.

In so doing, he beat out a pair of more experienced cornerbacks, Chris Jackson and Greg Mabin, among other competitors. A seventh-round draft pick of the Titans in 2020, Jackson had played 23 games for the team and made six starts. Mabin had played 39 NFL games and started seven, including two for the Titans last season.

Who would have guessed Avery would eventually emerge the winner in that group?

"As far as my odds coming into camp, I didn't really think about it," Avery said. "I just wanted a chance. I was grateful for the opportunity.

"Every time I got to step on the field, I just (thought) it could be my last game. So I just wanted to play, have fun. I love playing football, so I just wanted to enjoy it. That's all."

Avery first piqued the interest of NFL teams at Rutgers' Pro Day last March, when he put up some impressive numbers. The 5-foot-11, 181-pounder ran a 4.43 40-yard dash, posted a 38-inch vertical jump and ran the 20-yard shuttle in a swift 3.95 seconds.

Just over a month later, the Titans signed Avery.

He was more steady than spectacular during training camp, but Avery took advantage of the growing opportunity. In the Titans' preseason finale against Arizona, he played all 71 defensive snaps, recording five tackles. Avery finished the preseason with eight tackles (one for loss) and one pass defensed.

"He was kind of seventh or eighth in the race (at cornerback) about midway through camp," Titans general manager Jon Robinson said. "(But) it seemed like once he got to turn four, he just hitched up and kept running, kept passing guys up.

"He's competitive at the line of scrimmage. He's really sticky in coverage. He's got play speed. He's got good instincts. He doesn't play the position like a rookie. He's not intimidated. He gets up there and lines up on his guy, and he's reactive. He's really done a nice job."

The birth of his first child one day. A berth on the 53-man roster the next

It's been a pretty good week for Avery.

"I just tried to do whatever they asked of me, the best I could," Avery said. "I just tried to have fun, fly around, go as hard as I could. I guess it worked."

#### SHANE BOWEN

# BOWEN SEES MANY BENEFITS TO BEING COORDINATOR

BY DAVID BOCLAIR SI.COM AUGUST 4, 2021

NASHVILLE – The questions were raised often throughout the 2020 season.

Who is in charge of the Tennessee Titans defense? Was it coach Mike Vrabel? Was it outside linebackers coach Shane Bowen, who was designated the in-game play caller? Was anyone actually in command?

That is not problem in 2021. Bowen was promoted to defensive coordinator early in the offseason, and despite the many denials about any confusion that came in response to those questions last year, he now says clarity has made things better.

"I think it has helped with everybody, with the coaching staff, the players," Bowen, a 34-year-old, first-time coordinator said Tuesday. "I think that it has been good up to this point. (The players) kind of understand where the bus stops and it is what it is.

"I am excited for the opportunity, I really am. I am excited for the ways these guys are going about working right now and kind of what we are trying to get accomplished on defense."

The issues began a day after the Titans lost to the Kansas City Chiefs in the AFC Championship game ahead of Super Bowl LIV. That is when Dean Pees, a long-time defensive coordinator who directed Tennessee's unit for two seasons retired.

Head coach Mike Vrabel ultimately chose not to hire a replacement. Instead, he said he planned to be more involved with the defense (he has one season of experience as a coordinator) and said Bowen, a position coach, would call the plays.

Over the course of 16 games in the regular season that defense struggled to find any consistency or productivity. It allowed opponents to convert more third-down opportunities (113) than it stopped (111). Seven teams scored 30 or more points against the Titans, who ranked near the bottom of the league in sacks, first downs allowed and yards allowed.

With the title of defensive coordinator, Bowen says he has more freedom to choose where he wants to be when, whether it is during meetings or during practice. That ability to move around apparently has created a greater focus among the various entities that make up the defense.

"Now, if the (defensive backs) see something one way, I can immediately walk into the linebacker room and say, 'Hey man, this is what we are thinking, this is how they see it," Bowen said. "That way everybody sees things the same way, we are communicating things the same way. I think that has been a tremendous asset, being able to bounce room to room."

It also has allowed all of the players on that side of the ball to get to know him in a way only the outside linebackers did previously. No longer is he just one of the coaches who happens to call the plays. He is the guy in the front of the room during defense meetings. He is the guy in an office who is available to safeties and linemen cornerbacks, if they want to talk. And he is the one who will get the blame or the credit this season, based on how things go.

"I have enjoyed it and I think it goes back to building relationships too," Bowen said. "Making sure they see me, see me watching them, seeing me out there and it is not just me in a meeting room telling them, 'Hey, on this play you do this.' There is a lot more that goes into it.

"... I think building the relationships with the guys, that is a big part of it. That last year I don't think was there, whereas this year it

is growing, and it is becoming a bigger piece for me."

# SHANE BOWEN WITH 'FINAL VOICE' OF TENNESSEE TITANS' DEFENSE AS DEFENSIVE COORDINATOR

# BY BEN ARTHUR THE TENNESSEAN JUNE 2, 2021

Tennessee Titans defensive coordinator Shane Bowen said there's definitely change that has come with his offseason promotion from outside linebackers.

"Having control of the whole unit," Bowen explained to reporters. "My perspective on everything. Making sure we're all on the same page, seeing things the same way. Ultimately, being a final voice, right? So (my responsibility) has changed in that regard."

Bowen spoke to local media Wednesday for the first time since being given the title of defensive coordinator in January, after serving in that role in a de facto capacity last season.

Titans coach Mike Vrabel didn't name a defensive coordinator for 2020 after Dean Pees' retirement following the 2019 season. As the outside linebackers coach last season, Bowen led the defensive meetings during the week and was the play caller on game days.

But Bowen's formal promotion this offseason symbolized a vote of confidence from Vrabel, even after the Titans' defensive struggles last season. Tennessee allowed a leagueworst 51.9% conversion rate of third down last season and ranked thirdworst in sacks (19) and red zone conversion rate allowed (69.2%). It's why Vrabel's decision to elevate Bowen didn't resonate well with some fans.

"I think he's kind of coached me in this deal," Bowen said of Vrabel. "He's brought me up through this profession in some regard. I think just looking back at the position groups, when I had them, what I realized is that some of the things we've done in the past here – last year, some of the good and some of the bad stuff – there's stuff obviously we've got to get corrected. But I appreciate (Vrabel's) confidence in me.

Bowen enters the 2021 season with clarity on his role, new personnel and a traditional offseason program – OTAs and minicamp – to install his defense after a season rattled by COVID-19 and the departures of free-agent busts Jadeveon Clowney and Vic Beasley.

"We're all in this together to do whatever we see fit and whatever is needed to find ways to win games in whatever fashion we got to do it," he said. "We've got to play better defensively. We do. I'm excited. I'm encouraged about where this thing is going right now."

To improve the defense in 2021, Bowen said the Titans are looking to put their personnel in better positions to be successful.

Tennessee will have many of the same schematic principles, but he stressed there's "a lot of ways to skin the cat" with their players, many of whom are new after the defensive overhaul this offseason.

"We're trying new things," Bowen said. "Like a lot of the same scheme stuff, don't get me wrong. But there's a lot of ways to skin a cat. You can do things a lot of different ways. Just trying to find what fits with these players and what they most relate to. That's the beauty of bringing guys in from other teams."

Despite the defensive woes, the Titans last season ranked eighth in the NFL with 23 takeaways. Bowen said that's something to build upon as they put their 2020 struggles behind them.

"I think that's a foundation piece for us," Bowen said. "Finding ways to turn the ball over and give the ball back to our offense has got to continue. We can't let that waver with any of the other stuff. It's still going to be a core belief that we have."

As far as that abysmal pass rush from a year ago, Bowen is confident it will improve. He is excited about the additions of outside linebacker Bud Dupree and defensive lineman Denico Autry, to pair with returning starters Jeffery Simmons and Harold Landry. The Titans are banking on developing a few more players, too.

Bowen is eager for the pass rush – like the rest of the defense – to show its worth when the season starts.

"I can't speak for anybody outside of this building, but I got confidence in them," Bowen said. "I do. I can't wait until we get to the fall and get to kind of put this thing together and see what it looks like."

# BOWEN SEES MANY BENEFITS TO BEING COORDINATOR

# BY DAVID BOCLAIR SI.COM AUGUST 4, 2021

NASHVILLE – The questions were raised often throughout the 2020 season.

Who is in charge of the Tennessee Titans defense? Was it coach Mike Vrabel? Was it outside linebackers coach Shane Bowen, who was designated the in-game play caller? Was anyone actually in command?

That is not problem in 2021. Bowen was promoted to defensive coordinator early in the offseason, and despite the many denials about any confusion that came in response to those questions last year, he now says clarity has made things better.

"I think it has helped with everybody, with the coaching staff, the players," Bowen, a 34-year-old, first-time coordinator said Tuesday. "I think that it has been good up to this point. (The players) kind of understand where the bus stops and it is what it is.

"I am excited for the opportunity, I really am. I am excited for the ways these guys are going about working right now and kind of what we are trying to get accomplished on defense."

The issues began a day after the Titans lost to the Kansas City Chiefs in the AFC Championship game ahead of Super Bowl LIV. That is when Dean Pees, a long-time defensive coordinator who directed Tennessee's unit for two seasons retired.

Head coach Mike Vrabel ultimately chose not to hire a replacement. Instead, he said he planned to be more involved with the defense (he has one season of experience as a coordinator) and said Bowen, a position coach, would call the plays.

Over the course of 16 games in the regular season that defense struggled to find any consistency or productivity. It allowed opponents to convert more third-down opportunities (113) than it stopped (111). Seven teams scored 30 or more points against the Titans, who ranked near the bottom of the league in sacks, first downs allowed and yards allowed.

With the title of defensive coordinator, Bowen says he has more freedom to choose where he wants to be when, whether it is during meetings or during practice. That ability to move around apparently has created a greater focus among the various entities that make up the defense.

"Now, if the (defensive backs) see something one way, I can immediately walk into the linebacker room and say, 'Hey man, this is what we are thinking, this is how they see it,'" Bowen said. "That way everybody sees things the same way, we are communicating things the same way. I think that has been a tremendous asset, being able to bounce room to room."

It also has allowed all of the players on that side of the ball to get to know him in a way only the outside linebackers did previously. No longer is he just one of the coaches who happens to call the plays. He is the guy in the front of the room during defense meetings. He is the guy in an office who is available to safeties and linemen cornerbacks, if they want to talk. And he is the one who will get the blame or the credit this season, based on how things go.

"I have enjoyed it and I think it goes back to building relationships too," Bowen said. "Making sure they see me, see me watching them, seeing me out there and it is not just me in a meeting room telling them, 'Hey, on this play you do this.' There is a lot more that goes into it.

"... I think building the relationships with the guys, that is a big part of it. That last year I don't think was there, whereas this year it

is growing, and it is becoming a bigger piece for me."

was a daily sight. Folks in the organization who paid close attention were impressed by Brewer's ability to hang. Including Simmons.

"Their mindset is the same," Simmons said of Brewer and Saffold. "And when I say that, I really mean it. He has that mindset like a bigger guy, no matter how small he is. We had some great battles this camp. He got me some days, especially one-on-one blocking. And I got him some days. That's just props to him. He came each and every day to want to get better. I'd beat him and he'd say, 'Jeff, I want another rep.' That's what we look for from guys on our team, guys who want to compete."

He'll get his chance now, each week in this league, after encountering no serious threat to his starting position in camp. Brewer has done mostly good things with the Titans, but he has not yet been through a full-season rotation of dominant defensive tackles in this league nor worked to keep his weight up and his health strong amid that weekly grind. If he is what the Titans think he is, a brighter outlook for this offense line can at least be argued.

Rookie and third-round pick Nicholas Petit-Frere will still be a question at starting right tackle, but David Quessenberry gave up 11 sacks at that spot last season, per Pro Football Focus, the most among offensive tackles. Right guard Nate Davis has declared better health and expectations of a return to his 2020 form. Ben Jones keeps on trucking and leading the offense. Lewan is coming off a healthy offseason of work, not an offseason of ACL rehabilitation like a year ago, and he and Brewer can both move like few offensive linemen.

"We both have a lot of the same skill traits — both athletic, both twitchy — so us working together and putting it together, it's poetry," Brewer said. "It's gonna work every time. This whole camp, getting together and getting on the same page, when it's on all cylinders, it's teach tape."

It may not be must-see TV for Titans fans. But it's important. And if the Titans happen to score a touchdown or two Sunday, that's when fans should find No. 55. He said he is still completing the trick that got him noticed, with ease, in full pads.

"You might see something," Brewer said. "And you might be a little surprised."

#### AARON BREWER

# AARON BREWER PREPARING TO ANCHOR THE TITANS OFFENSIVE LINE IN 2023

BY JIM WYATT TITANS ONLINE MAY 5, 2023

NASHVILLE – Since 2016 – Marcus Mariota's second year in the NFL – one man has been a fixture in the middle of the Titans offensive line.

The gritty and durable Ben Jones anchored the line at center the last seven years, rarely missing a game.

Jones, however, is no longer with the team.

Aaron Brewer knows what that means for him.

"I have been working at center right now," Brewer said this week. "And I would say that is the goal for the team right now – for me to move into the center spot and take over that role."

Brewer, who started 17 games for the Titans in 2023, said he's up for the challenge after playing guard last season.

"Center fits me well, because I'm in the middle and I'm facing those big noses, and I'm quick and I'm athletic and have natural leverage, so that's a good spot for me.

"Since I've been here, I've been in that guard/center role. In my second year, I came in a couple of games at center. Ben has just been that certified center, but I've been for sure next up at that spot."

Brewer said he learned a lot from watching Jones, a Pro Bowler in 2022 who was waived earlier this offseason.

From 2016 through 2021 with the Titans, Jones was one of one of only eight offensive linemen to start at least 96 of a possible 97 games. Jones missed five games a year ago because of a pair of concussions.

"I learned a lot from Ben," Brewer said. "Ben, he's been in the league 10-plus years, so his knowledge of the game is on another level, just going into practice, going into games. He sees defenses, and defensive coordinator's schemes – everything from pre-snap to the snap. His whole mentality about everything, how he goes about things, how he prepares, I took all that in."

Brewer, who initially joined the Titans as an undrafted free agent in 2020, has plenty of experience. Over the past three seasons, Brewer has played in 41 games, with 23 starts. In 2022, Brewer started 15 games at left guard and two at center in place of Jones.

Since 2020, Brewer has started 18 games at left guard, three games at right guard, and two games at center.

Brewer believes he's sturdy enough to anchor the line.

"I am pretty sure I'll be playing around the same weight I've been – I'm now really too light," Brewer said with a smile. "I know the media would probably say I'm about 240, 250. But I've been this weight for a minute now – 290."

The Titans will have a new-look offensive line in 2023.

Not only is Jones gone, but tackle Taylor Lewan and guard Nate Davis are no longer with the team either.

The Titans signed tackle Andre Dillard and guard Daniel Brunskill in free agency, and then drafted offensive linemen Peter Skoronski and Jaelyn Duncan last weekend.

Brewer said he's ready to do his part on the field, and as a leader.

"I was a leader coming out of college," Brewer said. "I, myself, I lead by example. So, I am going to work hard, I am going to put in the work, and if something needs to be said I'm going to be saying it.

"The culture is going to be the culture – we are built on effort and finish. That's us, and that's not going to change."

# THE TITANS NEW NOT AWFUL OFFENSIVE LINE AND THE BACK FLIP THAT HELPED REBUILD IT

# BY JOE REXRODE THE ATHLETIC SEPTEMBER 8, 2022

Just five teams gave up fewer than the 25 sacks the Titans allowed in 2020. Just six teams gave up more than the 47 they allowed in 2021. And just about everyone who thinks this team won't make the postseason in 2022 points to that troubled group up front.

The Titans were sacked 8.79 percent of the time they dropped back last season, which also ranked 26th in the NFL, and that's right around where you'll find them in your favorite football site's preseason offensive line rankings for 2022. Pick an advanced stat, any advanced stat — how about an average of 2.59 seconds to throw in 2021, per TruMedia, which ranked 30th in the NFL? — and the conclusion is the same. The Titans addressed this issue by swapping out a veteran for a rookie at right tackle and one of the best run blockers in the game for an undersized, undrafted 2020 free agent out of Texas State at left guard.

That last point is the external assessment of Aaron Brewer, anyway. Internally, he's part of the case for a better offensive line in 2022, a surprisingly effective offense, the avoidance of the plummet most of the NFL seems to expect from the Titans after they earned the AFC's No. 1 seed last season. Left guard play may not be top of mind for fans when Tennessee hosts the Giants in Sunday's season opener, but it's a big deal. And this is the first opportunity for Brewer to really start validating the murmurs that have been coming out of Titans headquarters for a while.

As tough as anyone we've got ...

Incredible quickness ...

He and Taylor Lewan are going to be lethal together ...

This guy's our center of the future ...

I don't care how big he is ...

For as long as Brewer starts in the NFL, be it a fraction of this season or the next 10 with some Pro Bowls sprinkled in, that's going to come up. He's listed at 6-foot-1, 295, or 21 pounds more than when the Titans signed him after the 2020 draft. It almost kept him out of the NFL. It made him consider trying to be a tight end in the NFL. It almost cost him an opportunity to play in the FBS. It kept Power 5 programs from paying any mind to him amid all the superstars at Dallas Skyline High. And if it wasn't for an eyepopping stunt he performed as a high school senior shortly before signing day in 2016, he probably wouldn't be a Tennessee Titan

Left guard Aaron Brewer is one of the Titans' most important players. (George Walker IV / USA Today)

Brewer was committed to Sam Houston State, an FCS program that will transition to FBS starting in 2023. He was known for his athletic feats, including the ability to pull off a standing back flip — impressive for anyone that size, let alone someone that size in full pads. One of Brewer's teammates took a video of him doing a flip. Brewer shared it on social media.

"I wasn't even thinking about doing anything like that, but I did it, I posted it and it just blew up," Brewer said. "Like 30 minutes later, Texas State called."

Texas State offensive line coach Adrian Mayes, in particular. He had been on the job a few days, hired by new head coach Everett Withers. Withers was brought in after a successful head coaching tenure at James Madison, which followed up his stint as Urban Meyer's codefensive coordinator at Ohio State — sharing that title with Luke

Fickell, working closely with defensive line coach Mike Vrabel.

Withers' staff had missed some official visit weekends and was scrambling to put together any kind of 2016 recruiting class. The flip wasn't the only endorsement of Brewer. Withers interviewed a student intern at Sam Houston State named Clayton Barnes for an offensive intern position with the Bobcats and asked if any of the committed Sam Houston State players might be worth a look. Barnes mentioned Brewer right away - very athletic, undersized, but also under-recruited because an injury caused him to miss the camp circuit in the summer before his senior season. Texas State got Brewer in on the last weekend for official visits before signing day.

"He did a back flip for us in the end zone," said John "Stretch" Streicher, then Withers' director of football operations and now the Titans' football development coordinator.

And pretty much from the start, Brewer was one of Texas State's best players. He started at all five offensive line positions in his four-year career — he was far better-suited to work on the interior, but he also happened to be the Bobcats' best tackle.

"Nasty disposition, phenomenal athlete, can bend, can move, can run, it was really shocking he was available to us at Texas State," said Withers, who is now chief of staff for Temple head coach Stan Drayton, another member of that Ohio State staff under Meyer. "His explosive power is as good as any big man I've ever been around. And he was just one of those guvs there wasn't a defensive lineman in the country he thought could whup his ass. Playing Arkansas, Houston, didn't matter, his competitive spirit was unquestionable. I'm trying to remember how many times I watched the tape and he actually just got beat."

Withers was fired after three seasons with a 7-28 record, though

Brewer credited him in those three years with doing exactly what a coach is supposed to do from an individual development standpoint.

"His mentality and his foundation on everything he had done and been through, it was really good for me as a young man," Brewer said of Withers. "He helped me grow as a man and as a player in every aspect of the game. That respect, that discipline he taught me, that has taken me very far."

When it was time to find out how far that might be in football, Brewer knew he probably wouldn't be chosen in the 2020 NFL Draft. He had three opportunities as an undrafted free agent. The Titans, Patriots and Falcons had done homework on him and wanted to sign him.

"Stretch having been there with Everett and those coaches that we knew, it was a no-brainer really for us, to try to add him to our roster after the draft," Vrabel said of Brewer.

The Titans and Patriots were interested in Brewer as an interior offensive lineman. The Falcons told him they wanted to look at him as a tight end after he ran a 4.79 at the Texas State pro day. And this admittedly intrigued him.

"I was real close to going there," Brewer said of the Falcons, whose new tight end coach at the time, Ben Steele, told Brewer he thought he could make the transition to that position.

And this is where Streicher — whom Vrabel had hired away from Texas State when he got the Titans job in 2018 — gave the Titans an edge.

"Stretch's relationship with Aaron was key," Titans GM Jon Robinson told The Athletic. "That always helps when the draft is over and you're in the recruiting process of trying to get guys to come here. In this case, it was advantageous to us."

Streicher talked up the organization, the opportunity at hand and Vrabel — whom Brewer now says reminds him a lot of Withers as a head coach. Streicher also told Brewer he believed offensive line was his best bet in the NFL and that perhaps he could be a starting center in the league someday.

So the Titans got him. Withers texted Vrabel this message: "You've got yourself a tough son of a bitch."

"Yeah, we think he's our kind of guy," Vrabel texted back.

Now the Titans will find out how much that means.

"In terms of the projection of where we thought he could be, I will say that when he first got here his actual play strength was better than I gave him credit for," Robinson said. "Once he grips a guy, he has the ability to control him. You never know what trajectory, what path a player will take. But he was a guy who really took to heart all the things we thought were important from a technique standpoint. He's worked on them. He's a good teammate. He's smart, all of that."

Brewer, 24, has seen action in 24 games in his first two seasons, including six starts — three at left guard and three at right guard. He has acquitted himself well as a quality backup. That alone makes the finding and landing of him in the spring of 2020 a success. And the possibility that he could eventually succeed Ben Jones at center, whenever the 33-year-old Jones decides to hang it up, means this could be one of the memorable recruitments of Robinson's tenure.

"When he lines up at center, you get a different look," Titans defensive tackle Naquan Jones said of Brewer. "He's able to put a lot of different things into his game, add a new speed aspect. He's very quick off the ball, very good leverage, and he just makes sure everything is polished as far as technique and fundamentals. Being so quick off the ball, being so powerful with it, he's not one of those guys you can just bull rush, just because he has a very strong lower body. It forces you to come off the ball and think quick, because he's gonna get on you pretty fast."

But the question right now is what Brewer can be to the 2022 team, trying for its third straight AFC South title, at left guard. He's replacing an elite NFL run blocker, the 6-5, 325-pound Rodger Saffold, which is like a scatback replacing Derrick Henry. For as bad as the Titans were at pass blocking last season, they continued to mash in the run-blocking department, even when Henry wasn't running the ball.

The preseason is a time for accolades, especially for new players or new starters whose play can't yet contradict such accolades. Brewer has received plenty, including from the compliment-stingy Vrabel, who called him "tougher than a \$2 steak."

"That's exactly what he is," Lewan said of the new guy to his right, after three strong seasons of partnering with Saffold. "The guy comes to practice every single day, gives 100 percent effort and goes. He and Rodger have a lot of similarities in their game. Obviously their sizes are different, but Brew does a lot of great things, and I'm excited to play next to him."

Brewer is also bendy like one would assume a steak at that price would be, Ben Jones saying of him: "He's by far our most athletic guy. He's special."

"He's a dog," said Titans inside linebacker David Long Jr., another undersized find who has ascended to starting status for the Titans. "He has that mentality."

Perhaps the strongest endorsement comes from the star player who battled Brewer all through camp. Jeffery Simmons and Saffold had some legendary encounters in preseasons past, some of them resulting in lost tempers. That wasn't the dynamic with Simmons and Brewer, but heated competition

# TITANS BECOMING 49ERS SOUTHEAST? ARDEN KEY, DANIEL BRUNSKILL CONTINUE RAN'S RUN

# BY JOE REXRODE THE ATHLETIC MARCH 16, 2023

The Titans are going for it in 2023. "It" can only realistically be considered the AFC South, but if you win that you get a home playoff game and then who knows?

You don't have to beat all the teams in the AFC with better quarterbacks than you. You have to be good good enough around your quarterback to beat three of them. Based on how the Titans have approached free agency this week, that's what they're thinking. Based on their actions in the first offseason for new GM Ran Carthon, that good quarterback, Ryan Tannehill, will be back playing out the final year of his deal. Same thing for the great running back, Derrick Henry.

(Unless the Titans trade Tannehill and move up from No. 11 to grab Kentucky's Will Levis, though it's hard anymore to find Tannehill trade partners who make sense).

Speaking of the AFC South, I doubt Duval County is fretting that edge Arden Key has moved on from the defending champion Jaguars to the Titans. But there was another Titans signing a few years ago from a divisional rival, of a guy who could outside linebacker and defensive end, that didn't get a ton of attention at the time but has had a not insignificant impact on the Titans' handling of the Indianapolis Colts since then. Key is not Denico Autry. But Key with Autry, Harold Landry and Jeffery Simmons? It's intriguing.

Agreements with Key — who was with the 49ers in 2021 — and 49ers offensive guard Daniel Brunskill, both confirmed by a team source to The Athletic, continue the run on guys who have history with Carthon. And bolster the Titans in their area of biggest need (offensive

line) and potential area of biggest strength (pass rush).

How they fit: Key is a situational pass rusher and should be the same with the Titans unless he can carve out a bigger role than that. But that's his value and that is what Bud Dupree was supposed to be for the Titans — and was at times, especially in 2021, when Dupree, Landry, Simmons and Autry overwhelmed quarterbacks for stretches like few groups in the league. The Titans needed an add like this after losing DeMarcus Walker, who signed with the Bears. The 6-5, 240-pound Key had 4 1/2 sacks in his season with the Jaguars, but he also had a pressure rate of 14.4 percent, 20th in the NFL among players with 200 or more snaps. That rate was 15 percent in 2021 with the 49ers.

Brunskill has played all over the offensive line but is a right guard by trade and figures to step in there and replace Nate Davis, who also signed with the Bears. He was the 49ers' backup center, though, and the Titans cut longtime center Ben Jones, so that's also a possibility.

2023 impact: Landry is coming off a torn ACL. Rashad Weaver will be a third-year pro and is a solid player, but the Titans need more across from Landry. Autry is in the final year of his deal and Simmons should be getting a massive extension before the season. If Key can mesh with that group and be a force in the Titans' sub package and those other guys can maintain or elevate their impact — this could be terrific signing. Brunskill, meanwhile, is going to have an opportunity to start somewhere for the Titans on their rebuilt offensive line.

If he does work out at right guard and Nicholas Petit-Frere can take a step in his second season at right tackle, and if Aaron Brewer is ready to take over at center (his ideal position), and Andre Dillard is up to his potential opportunity as the starting left tackle ... well, things are starting to look less grim. But that's a lot of uncertainty. And the

Titans would still need to draft another tackle, possibly at No. 11, and a left guard.

History: A key part of the history of both players, of course, is that Carthon knows them well. The new GM is putting his stamp on this team immediately with players he believes can add to the Titans' talent and chemistry. A bigger part of the history of both players is that they've been relatively healthy. Key, a 2018 third-round pick of the Raiders out of LSU, played in all 17 games the past two seasons. Brunskill, an undrafted player out of San Diego State who originally signed with the Falcons in 2017, did miss the first three games last season with a hamstring injury but played in all 17 in 2021.

Cap update: Key signed a threeyear, \$21 million deal with \$13 million guaranteed, according to NFL Network. That's a significant investment in a player who has bounced around, but if he works out as hoped, that's strong value, especially relative to the contract former GM Jon Robinson gave Dupree. Brunskill's contract details are not yet available.

Outlook: Will the Titans significantly revamp the offensive line after a terrible 2022? That remains a huge question. But the vision is coming into focus. The Niners and Eagles were loaded, and now some of their depth guys are getting bigger opportunities. The Titans have bolstered what could be another salty defense in 2023 without spending a ton. Now, the next question: What are they going to do at receiver?

#### TREYLON BURKS

TITANS' TREYLON BURKS STARTING 2023 WITH NEWFOUND CONFIDENCE AND JOYFUL APPROACH. HERE'S WHY

# BY JULIAN BASENA NASHVILLE TENNESSEAN JUNE 8, 2023

Treylon Burks is having fun playing football again. Growing into his role in year two with the Tennessee Titans, Burks is focusing more on enjoying himself and playing confidently after an upand-down rookie season.

"I'm out there just having fun, playing with my teammates, just doing my job," Burks said after Wednesday's minicamp practice.

According to Burks, Rob Moore, the Titans wide receiver coach, has been key to his shift in attitude. Out of everything he's learned from the former All-Pro wideout, Burks said Moore has improved his confidence most.

Playing fast, having fun and worrying less about mistakes are areas Burks has seen significant growth. In his rookie year, Burks said he never truly grasped the approach until the end of the season.

"I was just like, 'if it happens, it happens — just move on,'" Burks said.

To start 2023, Burks has recaptured a more aggressive style of play, hunting for contested passes under duress. He's shown some of his ability during minicamp this week.

"That's just stuff that I've grown up (doing) before getting here," Burks said. "It just took time for me to relax and get back to myself and now I'm able to do that."

"It comes from confidence," Burks said, " ... me having confidence going up making those balls and not thinking too much during the route. Just running the route,

having fun, going up and making a play for the team."

His early improvements in 2023 are in contrast to his struggles throughout his rookie season.

Burks, a first-round draft selection in 2022, was thrust into a major receiving role at the start of his career and endured several setbacks. Billed as the replacement for A.J. Brown, Burks missed the majority of his first minicamp and OTAs because of asthma-induced breathing issues.

Due to other ailments, Burks appeared in 11 games (six starts) and recorded 33 catches for 444 yards. He suffered a toe injury that sidelined him for multiple weeks and was also subject to the Titans' quarterback turnover after Ryan Tannehill went down with injury.

Burks' best performances came when quarterback play and attitude were at their best. With Tannehill healthy in Week 11, Burks caught seven balls for 111 yards.

Burks believes Tannehill and additional veteran guidance can build his confidence further.

"That helps out a lot just because (Tannehill) knows what he's talking about so I listen." Burks said. "I haven't been in the league as long as he has just hearing from him and hearing from all the older guys has helped me."

TITANS WR TREYLON BURKS ARRIVES TO OTAS AFTER 'CRAZY' FLIGHT, IMPRESSES QB RYAN TANNEHILL WITH IMPROVEMENT

# BY GRANT GORDON NFL.COM JUNE 1, 2023

Whether it was by land, air or sea, Treylon Burks was going to arrive on time for Tennessee Titans organized team activities earlier this week.

Due to the domino effect of a delayed flight, Burks was forced to make alternate arrangements in the form of flying into Tennessee via a small Cessna.

It was an example of Burks' dedication, but an uneasy journey nonetheless for the 2022 first-round pick who has arrived at OTAs ahead of a season in which he aims to arrive as a viable No. 1 WR for Tennessee.

"That was kind of crazy though," Burks said, via PaulKuharsky.com.
"It was real crazy. But I mean, you got to do what you got to do."

The 6-foot-3, 225-pound Burks had his flight from Dallas to Arkansas delayed, thereby meaning his connection to Nashville would be missed, Kuharsky reported. So, after much ado attempting to find a private pilot, Burks landed with Zach Davis. However, it was a tight squeeze of a flight for the bigbodied wideout.

"It was actually the day before where my agent called the guy, but I didn't know the plane was that little," Burks said. "I just thought it was maybe like a little jet or something. Then when we get there, it's just crazy, you know? Everything was alright."

All's well that lands safely, though, and Burks has hit the OTA practice field running ahead of a pivotal season.

Tennessee has a dearth of talent in the WR corps and Burks will need to make some strides in Year 2 after a disappointing rookie campaign.

Though it's merely the spring, so far so optimistic for Burks in the eyes of his quarterback Ryan Tannehill.

"Treylon's grown a lot," Tannehill said this week. "I'm really excited about what I've seen from him. He's flying around."

There was no pun intended by Tannehill, but flying around has been a theme for Burks so far, and that's promising for the Titans.

Burks was selected by the Titans after they traded A.J. Brown to the Philadelphia Eagles.

Following a trade that was largely panned and hoisted undo pressure upon Burks' shoulders, the Arkansas product struggled along with the rest of the 2022 Titans offense. Burks, who deals with asthma and was sidelined with a concussion last year, played in 11 games as a rookie and finished with just one touchdown off 33 catches for 444 yards.

With a year under his belt, though, Burks is impressing early in the offseason.

"He's moving fast," Tannehill said.
"He's moving efficiently. He's coming out and he's working. He's in shape. All great things obviously. He's been able to catch the ball and get open his whole time here, but all the little things that go along with playing the position, being able to see the field, understand the full concept, as opposed to just a route. How he fits in the whole picture. All those things.

"I think he's playing with a lot of confidence right now. So, just want to keep him going, keep him growing. He's doing a lot of really, really good things right now. I'm really happy with his growth and want to keep pushing forward."

Burks is flying high so far in 2023, but just how high won't be seen until the season kicks off in September.

# NEW TITANS WR TREYLON BURKS PUTS HIS BOOTS ON THE GROUND IN NASHVILLE, READY TO WORK

# BY JIM WYATT TENNESSEETITANS.COM APRIL 29, 2022

NASHVILLE – Decked out in cowboy boots, jeans and a dapper white sports coat, new Titans receiver Treylon Burks stepped off the team's private jet on Friday looking – and sounding – the part.

The boots, by the way, weren't just for show for his trip to Music City. Burks, in fact, has several pairs, including ostrich, lizard and snake skin boots.

"I'm just a boots guy," a smiling Burks, who likes to hunt hogs as a hobby, said as he walked through the Titans locker room. "I like my boots."

After being drafted 18th overall by the Titans in Thursday night's NFL Draft, the former Arkansas receiver arrived in town today and said ready to get to work.

"Honestly, words can't explain the feeling I have right now," Burks said. "I am thankful to be here, and for having the chance to live my dream. I just want to do everything God has put in front of me, and attack it like I am.

"I'm happy to be here. I knew that (the Titans) liked me, just from the one-on-one visit that I had with them. But I just played it as: I am just going to let God take care of everything and wherever I go, I am going to be blessed to go there. Now, I feel like I'm blessed to be here, and I'm ready to get to work."

A 6-foot-3, 225-pounder, Burks caught 66 passes for 1,104 yards and 11 touchdowns for the Razorbacks in 2021 to earn first-team All-SEC honors – and get the attention of NFL teams.

During the pre-draft process, Burks said he visited 14 different teams, including the Titans.

"I went three weeks straight flying," Burks said. "I was all over the place, going from one place to the next. I racked up a lot of flying hours."

Burks felt like there was something special in Tennessee, who traded up from the 26th pick – while dealing receiver A.J. Brown to the Eagles in the process – to get him.

As Burks walked the hallways at Saint Thomas Sports Park on Friday, he said he felt comfortable. He was on his way to Nissan Stadium, set to return to the facility for a press conference later today.

"Just how Coach (Mike) Vrabel runs things, and everybody else in the organization, the mentality in the locker room and on the field and practices, I like it," Burks said. "It's about business, going about your business the right way and everything else will take care of itself.

"Just walking around the facility today, being a part of it now, it is a lot different. I am not uptight, all of that. I am comfortable that I am finally here, and I'm ready to get to work."

Titans controlling owner Amy Adams Strunk sent the team's private jet – complete with a Titans logo – to Searcy, Arkansas, this morning to pick up Burks at 11 a.m.

He landed in Nashville around 11:45.

"Just being on that jet, and coming here, that was pretty cool," Burks said. "I am so thankful.

"I am going to go to work every day and take care of my business. I am going to be that team player that is going to motivate everyone around me, that's just who've I've always been. As a young boy playing peewee ball, I feel like I tried to establish myself as a hard worker." Before heading to Nissan Stadium, Burks tackled one more topic during a quick interview on Friday: Hog hunting, as mentioned previously.

Yes, it's true.

"My favorite hobby is hog hunting," Burks said with a smile. "When I was like six years old, we would go out and hunt hogs with my uncle's friends and I just fell in love with it and have been doing it ever since.

"We use dogs, and a knife," Burks continued. "The dogs go out there and bait them, and we come in behind them and catch the hog – and depending on how big it is – we decide whether we kill it or not."

Burks smiled when asked the size of the biggest hog he's ever battled.

"450 (pounds)," he said.

"There was one time when (a hog came after us), but we got up the tree, so it couldn't get us," Burks said, smiling bigger. "It was an adrenaline rush for sure."

Kind of like landing in the NFL.

#### TREYLON BURKS

TITANS WR TREYLON BURKS ARRIVES TO OTAS AFTER 'CRAZY' FLIGHT, IMPRESSES QB RYAN TANNEHILL WITH IMPROVEMENT

#### BY GRANT GORDON

#### NFL.COM

#### JUNE 1, 2023

Whether it was by land, air or sea, Treylon Burks was going to arrive on time for Tennessee Titans organized team activities earlier this week.

Due to the domino effect of a delayed flight, Burks was forced to make alternate arrangements in the form of flying into Tennessee via a small Cessna.

It was an example of Burks' dedication, but an uneasy journey nonetheless for the 2022 first-round pick who has arrived at OTAs ahead of a season in which he aims to arrive as a viable No. 1 WR for Tennessee.

"That was kind of crazy though," Burks said, via PaulKuharsky.com. "It was real crazy. But I mean, you got to do what you got to do."

The 6-foot-3, 225-pound Burks had his flight from Dallas to Arkansas delayed, thereby meaning his connection to Nashville would be missed, Kuharsky reported. So, after much ado attempting to find a private pilot, Burks landed with Zach Davis. However, it was a tight squeeze of a flight for the bigbodied wideout.

"It was actually the day before where my agent called the guy, but I didn't know the plane was that little," Burks said. "I just thought it was maybe like a little jet or something. Then when we get there, it's just crazy, you know? Everything was alright."

All's well that lands safely, though, and Burks has hit the OTA practice field running ahead of a pivotal season.

Tennessee has a dearth of talent in the WR corps and Burks will need to make some strides in Year 2 after a disappointing rookie campaign.

Though it's merely the spring, so far so optimistic for Burks in the eyes of his quarterback Ryan Tannehill.

"Treylon's grown a lot," Tannehill said this week. "I'm really excited about what I've seen from him. He's flying around."

There was no pun intended by Tannehill, but flying around has been a theme for Burks so far, and that's promising for the Titans.

Burks was selected by the Titans after they traded A.J. Brown to the Philadelphia Eagles.

Following a trade that was largely panned and hoisted undo pressure upon Burks' shoulders, the Arkansas product struggled along with the rest of the 2022 Titans offense. Burks, who deals with asthma and was sidelined with a concussion last year, played in 11 games as a rookie and finished with just one touchdown off 33 catches for 444 yards.

With a year under his belt, though, Burks is impressing early in the offseason.

"He's moving fast," Tannehill said.
"He's moving efficiently. He's coming out and he's working. He's in shape. All great things obviously. He's been able to catch the ball and get open his whole time here, but all the little things that go along with playing the position, being able to see the field, understand the full concept, as opposed to just a route. How he fits in the whole picture. All those things.

"I think he's playing with a lot of confidence right now. So, just want to keep him going, keep him growing. He's doing a lot of really, really good things right now. I'm really happy with his growth and want to keep pushing forward."

Burks is flying high so far in 2023, but just how high won't be seen until the season kicks off in September.

#### KEVIN BYARD

### MTSU TO RETIRE TITANS SAFETY KEVIN BYARD'S JERSEY

BY JIM WYATT TENNESSEETITANS.COM AUGUST 4, 2022

NASHVILLE – Titans safety Kevin Byard had a good day in Thursday's practice – he knocked away three balls in an early 1-on-1 period before later intercepting quarterback Ryan Tannehill.

Things got even better after practice.

After Byard wrapped up a press conference, MTSU officials surprised him by walking out of Ascension Saint Thomas Sports Park and announcing the team's plans to retire his No. 20 jersey at the school.

"Honestly, this jersey is fire," Byard said with a smile. "What an honor. Just going back to those days at MTSU. ... I played with a lot of great players at MTSU, a lot of great coaches. I couldn't have done it on my own. A lot of people I want to thank — all the coaches, players, staff, trainers, people in our student enhancement center that helped me. I am just honored, and I am so grateful. I'm really at a loss for words.

"I know my mother would be very proud of me in this moment right now."

Byard's jersey will be retired on Sept. 30 during a ceremony at the Blue Raiders' home game versus UTSA, President Sidney A. McPhee and Director of Athletics Chris Massaro announced on Thursday. MTSU coach Rick Stockstill gave Byard a big hug at the ceremony.

Byard will join Teddy Morris as the only other player in MTSU football history to have his number retired. Morris' No. 14 was retired in 1965.

"I want you to know that we are all very, very proud of you," McPhee told Byard. "You represent us well,

and you represent this state well. Congratulations."

A four-year starter for the Blue Raiders from 2012-15, Byard ended his career as the program's all-time leader in interceptions (19), interception return yards (377), interception return touchdowns (4) and is one of just nine players in school history with 300 or more tackles. A team captain, Byard forced or gained 25 turnovers (19 INT, 5 FF, 1 FR) in 49 career games played.

Byard was selected in the third round in the 2016 NFL Draft by the Titans. He's coming off his second Pro Bowl season with the team. Byard was named the team's Walter Payton Man of the Year winner in 2020 for his work in the community.

"I remember I told Jon Robinson when they were evaluating Kevin before the draft," said Stockstill, referring to the Titans General Manager. "I told him: Kevin came in as a professional, and he did everything right off the field, and he had an incredible work ethic. He was extremely focused on his goals, what he wanted to accomplish not only as a student, not only as a football player, but as a man. He came in as a professional and he worked hard. ... I always appreciated how hard he worked."

###

# AFTER LOSS OF HIS MOTHER TITANS SAFETY KEVIN BYARD BUOYED BY HER LIFE LESSONS, STRENGTH AND PRIDE

# BY JIM WYATT TENNESSEETITANS.COM JULY 27, 2022

NASHVILLE – Kevin Byard looked like he was having the time of his life at Day 1 of Titans camp on Wednesday.

Football is back, and the seventhyear pro was flying around during the 90-minute practice.

After taking off his helmet when the session wrapped up, Byard was swarmed by his two kids – daughter Eliana and son Kevin Byard IV – as he greeted his wife, Clarke.

"It's a beautiful thing," Byard said.
"It's a big blessing to have my kids out here, two beautiful children."

Byard said he appreciates every moment even more now after losing his mother a month ago.

What makes him smile is knowing how proud his mother was of him. Byard said he appreciates the love and support from those around him following his mother's unexpected death.

"At times, I feel like I'm still in shock a little bit, it hasn't set all the way in," Byard said after practice. "Some days are good, and some days are tough. But at the end of the day, I think what I have learned throughout this process is you really never know. This thing came out of left field, so (I'm) just trying to wake up every morning with gratitude. Gratitude that I have another day to come into this building, be around the guys.

"I try to come in here every day being grateful that I have another day, and that's what I try to express to the guys. It's the same thing in this building: You never know when it is going to be your day, and you never know when an injury may end everything or just your life, period. I feel like people that have been through this situation will tell you: Love on your loved ones, and make sure you are calling people every day to let them know that you love them."

Byard, a two-time Pro Bowler, has talked glowingly about his mother, Artina Stanley, in the past.

Following a divorce when Byard was in the ninth grade, Byard's mother moved the family from Philadelphia to Atlanta. She worked long hours to make sure her children received what they needed.

In May 2020, the former MTSU star bought his mother a new house.

On June 24 of this year, Byard posted a tribute message to his mom on Instagram, crediting her for his success.

"My mom was everything to me," Byard said on Wednesday. "Her work ethic, every single day. Raising seven kids, (mainly) on her own, is tough on anybody. And she took it in stride and handled it with the utmost character and everything. ... Who I am today is because of her, and I owe everything to her.

"One thing I understand, too, thinking spiritually, my mom is with me every single day. It might sound weird, but I talk to my mom a lot and I can hear her voice saying: "Just keep your foot on the gas." And that's what I am going to keep doing every single day."

# DAD LIFE – A SPECIAL DELIVERY

# BY MIKE HOGAN SPORTS ILLUSTRATED SEPTEMBER 16, 2020

Kevin Byard and his wife, Clarke, recently experienced something that many couples who have newborns would consider non-traditional.

It was not according to the game plan, but the Byards delivered Kevin Leon Byard IV at their home on August 23. It will not count to his interception total, but the Tennessee Titans Pro Bowl safety made what he can consider the biggest catch of his life, when his hands brought the child into this world.

Byard told the exhilarating story during a virtual press conference with media on Wednesday.

"It's one of those deals where we couldn't make it to the hospital," he said. "My wife was having pretty bad contractions. I actually feel asleep because they ended up subsiding and I thought the baby was going to come the next day."

But then things changed.

"She woke me up at about 10:30 having contractions. She was on the bathroom floor, so I kind of got up ... not really panicking but scrambling to get some clothes on, helping her trying to get dressed. Her mom was downstairs so I called her upstairs to help us out. I went downstairs to get the car ready and then went back upstairs. She was on her feet moving around but she was having pretty bad contractions.

"I called the doula [healthcare professional] and quickly called her back to tell her to meet us at the house. Now I am really starting to scramble a little bit. I went back downstairs for something and when I went back upstairs, she was back on the floor ... she was on her hands and knees still having contractions.

"I got the doula on the speaker phone and she asked my wife how she was feeling. She said, 'I can't really move, I feel like the baby is about to come.' The doula said, "Let's try to get her in the bathtub.'

"So I am like, 'OK, well let's try to get her on her feet.' So I tried to check back there ... I kind of pulled her pants down a little bit to see what's going on and the head was already poking out. So, at this point I am back there, "Oh man the head the head is poking out.' The doula told her to start breathing, relax and to start pushing.

"She's on her hands and knees so the baby, when the head started to come out, his face was pulling upward so I could see it was real purple. I was kind of nervous about that. The doula told me to support his head and check for the umbilical cord to see if it was wrapped around his neck. Thank god it wasn't.

"She started pushing and about 10-15 minutes later, once she got his head out and his shoulders, everything kind of slipped out. I caught him in my arms and waited about five seconds. He coughed about two times and started crying. I laid my wife down on her back. We did skin-to-skin. We waited for the ambulance and the doula to arrive .. we got the placenta out, cut the umbilical cord and went to the hospital."

The son is the couple's second child and his birthday is one day after his older sister's. Byard will be able to tell both of his children many stories about his successes as a football player.

A third-round selection by the Titans in 2016 out of Middle Tennessee State, Byard made the Pro Bowl and took home All-Pro honors in just his second NFL season (2017). He has been a team captain twice (2019, present) and leads all NFL safeties with 17 interceptions since the 2017 season.

But no success story will be more compelling than this one.

"That was probably the most memorable thing me and my wife have ever been through in our relationship other than obviously getting married," he said. "That's a story I will be able to tell my son for the rest of our days."

#### CHANCE CAMPBELL

3 THINGS TO KNOW ABOUT CHANCE CAMPBELL, TITANS' SIXTH-ROUND NFL DRAFT PICK AT NO. 219 OVERALL

# BY MAXWELL DONALDSON THE TENNESSEAN APRIL 30, 2022

The Tennessee Titans selected former Ole Miss linebacker Chance Campbell with the No. 219 pick in the sixth round Saturday during the 2022 NFL Draft.

Campbell had 109 tackles, 12.5 tackles for loss and six sacks during his senior season.

Here's what to know about Campbell.

Transfer from Maryland

Originally enrolling at Maryland, the prospect from Ellicott City, Md., had 107 tackles with 10 for loss and 1.5 sacks across three seasons with the Terrapins. He earned honorable mention All-Big Ten honors his junior season.

He appeared in four games during that season, tallying 42 tackles with 5.5 for loss and 1.5 sacks in the shortened season. He came to Maryland as a three-star recruit and ranked as the 20th-best prospect in Maryland.

Helped turn around Ole Miss defense

After transferring to Ole Miss, he helped lead the turnaround of a Rebels defense that allowed 38.3 points per game in 2020, reducing that to 24.7 points on average last season. It was the best mark since 2015 for Ole Miss. He helped to anchor the inside of the Rebels' linebacking corps.

He was the first SEC player to have 100-plus tackles, 12-plus tackles for loss and 6-plus sacks since linebacker Roquan Smith's 2017 season at Georgia. Smith is now with the Chicago Bears.

High school lacrosse success

Campbell played both football and lacrosse at Calvert Hall in Baltimore. He helped lead the Cardinals to a MIAA Conference title as a junior.

That season he scored 21 goals in 13 games, according to MaxPreps.

During an interview with NFL Network's "Good Morning Football," he discussed how lacrosse helped him improve at football.

"Lacrosse is a sport that is just fast," Campbell said. "You're on your feet the whole time; there's a physical aspect of it which is really fun. It's kind of like being a safety all over the field. ... You get to be agile and make moves, go score and go play some defense. It's kind of like football but on skates all the time so you're rolling."

# HOW TITANS GM RAN CARTHON GOT HIS DREAM JOB

# BY TURRON DAVENPORT ESPN SEPTEMBER 4, 2023

NASHVILLE, Tenn. -- As Ran Carthon was being introduced as Tennessee Titans general manager in January, his mind flashed back to 2003.

The thought brought a smile to his face. Carthon was a senior at Florida when his then-girlfriend, Heaven, asked him what he wanted to do for a living.

"I told her, 'One day I want to be a GM of an NFL football team,'" Carthon said. "She later told me that she almost stopped dating me because she never met somebody that lived in la-la land."

Carthon thanked myriad people during his speech before he smiled at Heaven, who's now his wife, and said "Honey, today that dream comes true."

Carthon became the fifth GM of the Titans since the franchise moved to Nashville in 1997, achieving a goal dating back to childhood. It was an arduous process. He employed unconventional methods to get his foot in the door after spending 2004 to 2006 as a running back with the Indianapolis Colts before finishing the second half of his third and final season with the Detroit Lions.

"He can connect with anyone," Houston Texans coach DeMeco Ryans said of Carthon, whom he worked with in San Francisco. "Everybody is Ran's best friend. He's ... very relatable, very personable."

Former Colts running back Ran Carthon rushes for a game-winning touchdown in the fourth quarter against the Jacksonville Jaguars in 2005. John Harrell/AP

CARTHON'S PASSION FOR scouting started in 1995, when he

was 14 years old and studying draft previews. When draft day came, he and his younger brother would record the all-day event on their VCR. Carthon watched each selection, rewinding and scribbling the picks on his "little legal pad."

That passion only grew in Indianapolis.

Future Hall of Famers like quarterback Peyton Manning and running back Edgerrin James were pivotal for his development on and off the field. He had to be ready for Manning's famous "Omaha" calls at the line of scrimmage, constant audibling and knowing everyone's job on any given play.

"You can't just know your spot when playing with a guy like that," Carthon said. "You have to know what everybody is doing.

"It opens up your eyes from the vantage point of being a talent evaluator, being able to understand who is making the mistake, who is right, who is wrong."

Even as a player, he scoured advanced scouting reports. James was impressed with the way Carthon read every report and evaluated film, calling his former teammate "a student of the game."

"Ran, he was going a little bit deeper," James said. "He's studying the sheets and really knew everything when he didn't have to."

Carthon was first exposed to the NFL personnel world when he was in college. The New York Jets staff visited Florida for pro days, and his father, Maurice -- a former NFL fullback -- was a member of the Jets' coaching staff. They ended up putting Ran to work as he timed the 40-yard dash and tabulated results. He also would meet with the coaches and watch film.

"That was my introduction to the business side of it and not just be a fan of the draft," Carthon said.

As Carthon's playing career was ending, he knew he had to create

connections that would help him take steps toward becoming a GM - including taking workouts to network to set -- but little did he know, it would be the key to his future.

THE WORKOUT CARTHON took with the Atlanta Falcons might have been the most valuable. He was able to establish a relationship with thengeneral manager Thomas Dimitroff, and that led to a scouting job in 2008.

He spent four seasons attending games, practice sessions and studying prospects' tapes.

Carthon's next job was director of player personnel with the Rams from 2012 to 2016. He was still a scout, but he was also in charge of pulling together reports from other scouts and coaches to present to the general manager and head coach.

The most pivotal move came in 2017 after he joined the San Francisco 49ers as director of propersonnel. Carthon was required to have extensive knowledge of all 32 NFL rosters.

"I came from a good situation in San Francisco," Carthon said. "It was a really great building with a lot of strong relationships there."

Carthon went on to become the director of player personnel in 2021, a move that put him on track to become a GM.

"Ran's had a tremendous amount of experience in a variety of roles," 49ers general manager John Lynch said. "He did a tremendous job in our pro department. Then we wanted him involved in more than just the pro department because he was worthy of that. So Ran got involved in our college process."

The 49ers selected former Louisiana running back Elijah Mitchell in the sixth round of the 2021 draft, in part, because Carthon pushed for it. The football research and development manager, Demetrius Washington, came to Carthon saying his numbers were telling him Mitchell was the

best outside zone running back in the draft, but he wanted Carthon to watch the game film.

Carthon agreed with Washington, and they took their findings to 49ers coach Kyle Shanahan. DeMeco Ryans, who was the defensive coordinator at the time, agreed as well, and the 49ers selected Mitchell instead of a linebacker they originally focused on selecting.

Injuries to running backs Raheem Mostert and Jeff Wilson Jr. thrust Mitchell into duty in 2021, where he rushed for 963 yards and five touchdowns as a rookie in 11 games and helped push the 49ers to the NFC Championship Game.

San Francisco's success in the draft and free agency led to a Super Bowl appearance in 2019 and back-to-back NFC Championship Game appearances in 2021 and 2022. The 49ers' winning ways landed Carthon in the conversation for multiple general manager roles.

CARTHON INTERVIEWED FOR the general manager position with the Chicago Bears, New York Giants and Pittsburgh Steelers in 2022.

The opportunity to become the Titans' general manager may not have been possible if Carthon didn't attend. The NFL Front Office Accelerator program in December. The program is designed to enhance opportunities for diverse front office prospects to strengthen relationships with club ownership and executives.

"The goal of our accelerator program is to foster relationships between owners and potential candidates for front office positions," said Steelers president Art Rooney II, chairman of the NFL Diversity, Equity and Inclusion Committee. "Both the clubs and the accelerator participants understand the importance of the exposure, professional development and networking opportunities."

The accelerator program put candidates like Carthon in a meet-

and-greet setting with NFL team leadership groups.

"I am extremely appreciative to commissioner [Roger] Goodell, [NFL chief diversity and inclusion officer] Jonathan Beane and all those beautiful people at the league office there that spearheaded the program," Carthon said.

"It works. I'm here in part because of it, so it works."

During the program, Carthon was encouraged to meet with the Titans leadership panel that included controlling owner Amy Adams-Strunk, president/CEO Burk Nihill and chief external and league affairs officer Adolpho Birch III.

"What impressed me the most was his growth mindset and clear vision," Adams-Strunk said of Carthon.

Adams-Strunk was also struck by Carthon's "ability to connect" with the Titans' leadership group.

Developing relationships has always been one of Carthon's strengths, going all the way back to his time in Gainesville, Florida, where he was nicknamed, "The Mayor."

"He gets to know people in a really authentic way," Lynch said. "I can't tell you how many times I was like, 'Ran, I need you to go find this out.' He'd always deliver because people connect with Ran."

When Carthon landed his first scouting job, there were three Black general managers (Ozzie Newsome, Baltimore Ravens; Rick Smith, Texans; Jerry Reese, Giants) in NFL history.

Now he's one of eight in the NFL.

"There have been plenty of men that have come before me that have laid this foundation," Carthon said. "It is paramount in my mind to do the work and be successful in order to leave the door open for other young Black men that are coming behind me."

Titans general manager Ran Carthon has made several key additions in Tennessee since taking over the role in January. George Walker IV/USA TODAY Network

CARTHON WAS TESTED immediately in his new role. The Titans entered the offseason with multiple holes to fill -- including retooling the offensive line, adding playmakers to an anemic offense and replacing free agents that went on to other teams -- with limited cap space.

Under Carthon's leadership, the Titans added low-cost starters for a franchise with approximately \$14.4 million left of a possible \$224.8 million salary cap for 2023.

"He's a guy that's motivated for the right reasons to do what he does best, evaluate football players," Miami Dolphins coach Mike McDaniel said of Carthon, who he knows from his days as 49ers offensive coordinator. "He has a great scope of what it takes for a team to win and all the different variables that are encompassed in that."

Carthon opened the line of communication with defensive tackle Jeffery Simmons' agent, Paul DeRousselle, about a contract extension soon after he got the job. Simmons had already made it clear after the 2022 season finale that he wanted a new deal to stay with the Titans and didn't want to play on the franchise tag.

"When I first met Ran, he told me I would be here in Tennessee," Simmons said. "I would say Ran kept his word."

The two parties kept the communication going through free agency and brokered a deal that made Simmons the highest-paid player at his position at the time with a four-year, \$96 million extension through the 2027 season.

"[Negotiations were] collaborative and never combative," DeRousselle said. "We never got away from the purpose. We didn't negotiate through the media. We just did good, clean business."

Then the focus turned to the draft in April where the Titans held the No. 11 pick. Carthon said he woke up at 3 a.m. and struggled to go back to sleep one of the nights leading up to the draft because he wondered who would be there when the Titans were on the clock.

That No. 11 pick ended up being Northwestern offensive lineman Peter Skoronski, a player they thought would be gone.

Carthon was excited when they were put on the clock. He likened the moment to when a player scores their first touchdown and does a dance to celebrate before the coach tells him to act like he's been there before.

"I told Ran, you never forget your first [pick]," Titans coach Mike Vrabel said.

The Titans still needed to address the wide receiver position after finishing 30th in receiving yards last season. Carthon decided to play the long game, trusting his belief an option would open as teams continued to churn their rosters.

Then the Arizona Cardinals released two-time All-Pro receiver DeAndre Hopkins in late May. Tennessee moved in quickly by hosting Hopkins on his first free agent visit in June. As Hopkins waited to make his decision, Carthon had to free up cash.

Five-time captain Kevin Byard was asked to take a pay cut earlier in the offseason but he refused. Carthon and the Titans went back to Byard in July about restructuring his deal.

This time it was a success.

The Titans were able to sign Hopkins to a two-year deal worth \$26 million a little over a month after they first brought him to Nashville.

Carthon breathed a sigh of relief before speaking to the media on Day 1 of training camp. He called the process of signing Hopkins "a long date."

The ever evolving roster construction process came to an end as the Titans released their initial 53-man roster. There's still more work to be done but after seven months into the job, Carthon is comfortable with the group he has in place.

"I'm in a lucky spot to come into a place that's pretty much established and has a culture." Carthon said. "Myself, [assistant general managers] Chad [Brinker] and [Anthony Robinson], we get to come in and add our flavor, bring it all together. It's a collaborative effort."

#### RAN CARTHON

RAN CARTHON SHARES WHAT HE'S THINKING ABOUT FUTURE FOOTBALL PLANS AND THE MUSIC CITY

# BY JULIE BROWN PATTON CITY LIFESTYLE MAY 30, 2023

Ran Carthon became the Tennessee Titan franchise's 14th general manager in January.

Previously, he served for two seasons as director of player personnel with the 49ers after handling five seasons as the director of pro personnel in San Francisco.

Ran, 42, was one of seven candidates to interview for the position with the Titans. "I want us to build the best team possible – a competitive, sound football team that Nashville and other surrounding areas are proud of," he says.

"We're excited to add Ran to our organization," Titans Controlling Owner Amy Adams Strunk states. "He brings a variety of valuable experiences to our team. I was impressed with his natural leadership qualities and ability to connect with people. With talent evaluation being critical to this role, the roster they've built in San Francisco stands out. He played an important role there constructing one of our league's best teams."

Ran's father, Maurice, also played in the NFL with the New York Giants and Indianapolis Colts.

Ran himself played running back for University of Florida and signed as an undrafted free agent with the Indianapolis Colts in 2004. He played for three NFL seasons with the Colts and Detroit Lions.

This new Titans' leader says he doesn't miss playing as much as he misses locker room camaraderie. "In my new role, I have to leave the locker room more to the guys and let it be their personal space."

So far, he says one of the toughest parts of his new job is being away from his family. "In terms of the job, I've been doing this for a while, but I knew things would come up that I had no experience with. In those cases, you lean on your mentors and people who've been there."

Football executives and former players Martin Mayhew and John Lynch Jr. are a couple of the advisers with whom Ran says he's fortunately collaborated.

Regarding Ran's main considerations heading into the NFL draft as a first-year general manager, he says, "The cool thing about this experience was having a partner in Mike Vrabel. He's done it all before. Of course, there was pressure because this was my first time facilitating an NFL Draft as a general manager, but I had a lot of experience around me to lean on and bounce ideas off of.

We also had to just trust our board, and not allow outside circumstances dictate our plan. I think we did that well."

Ran says he's looking forward to exploring Nashville. "I've found a few places I already frequent, so I'm excited to keep growing that list."

Regarding hobbies, Ran quips, "If you ask my wife, she'll tell you I have no hobbies. I have no life outside of my family and football. I do like music, though. I'm not musically inclined myself, but I appreciate it."

He says he relishes being around creators, so when he goes to Miami in the summers, he joins studio artists to just watch them create their music. "I'm looking for a studio in Nashville to engage with and spend time drawing inspiration from artists and musicians," he announces.

Ran's charitable interests lie in taking action on things that touch his heart. "I always want to lend a

hand and show up for things that make an impact," he adds.

A good example of Ran's idea of support is the "Fatherhood Ticket Program" he created in Atlanta, which gives two tickets and two sideline passes to a deserving father.

"Usually kids write-in and tell us why their dad deserves it. We hear those stories about single parent households where dad wasn't really involved, but you rarely hear the stories about where dad was involved and played a big role. It's a great way to celebrate the men who are stepping up to fill such an important role in a kid's life. I definitely want to bring the Fatherhood Ticket Program to Nashville. I think the community will love it," he says.

Regarding how his family's brood is getting acclimated, he says, "Our daughter is going off to college this year. I also have an assistant general manager in my house. My oldest son, at 6 years old, critiques every signing we do and every draft pick. My kids are amazing. I love spending time with them. Our house is always busy, and no one is short on opinions."

He shares that he met his wife, Heaven, during college in a Haitian-Creole class.

Ran's Father's Day tradition? "It's the best. I like to just chill out for the day. The kids will bring me breakfast and then I just have a relaxing day for myself."

FROM THE SENIOR BOWL: TITANS GM RAN CARTHON LIVING HIS CHILDHOOD DREAM WHILE KEEPING HIS FOCUS ON THE "MAIN THING"

# BY JIM WYATT TENNESSEETITANS.COM JANUARY 31, 2023

MOBILE, Ala. – Way back in middle school, Ran Carthon did his homework leading up to NFL drafts.

The son of an NFL player, Carthon used to go to the local convenience stores and buy all the magazines – Athlon Sports, Street & Smith, etc. He researched the prospects, and the teams.

And then on draft nights, he'd get out a legal pad and try to predict the NFL landing spots for players.

"I didn't know what I was doing at the time," a smiling Carthon said from the Senior Bowl on Tuesday. "I didn't realize there was a career based on this when I was doing it. Back then, it was just something I liked doing. I think I recorded every draft from '95 or '96 up until the year I came out in '04."

Later, after his own college and NFL playing career, Carthon began taking things even more seriously. When he went back to the University of Florida to get his degree, he got his big break.

He credits former Gators coach Urban Meyer for giving him a chance to help out with the staff, and after one Florida Pro Day, he met with some NFL scouts, and he began to make connections.

All of that helped lead Carthon to where he is today – general manager of the Tennessee Titans.

On Tuesday, Carthon was on hand for his first Senior Bowl as a GM.

The Titans hire Carthon, who spent the previous six seasons with the 49ers and prior to that worked with the Rams and Falcons, two weeks ago.

His world has been a whirlwind since.

Here at the Mobile Convention Center and at Hancock Whitney Stadium on the campus at the University of South Alabama, it's included a lot of handshakes and hugs from those wishing him congratulations.

"I think it goes back to the moment the news broke," Carthon said. "From the moment the news broke to the time I boarded my flight back to San Jose – a matter of maybe an hour-and-a-half – when I got on the plane, I had 600 text messages. It's just a testament to the relationships I've build around the league. Everyone knows my nature is to be low-key, off the grid. One of my buddies from another team told me: Those days are over. But I know it's coming from a good place. People are generally happy for me and happy for me to get this opportunity and it's been coming from guys I look up to in the industry to guys I have mentored.

"It has been great, but you'll hear me say constantly: I just want to keep the main thing the main thing. So being out here on the football field, being around talent, being around the staff, that is getting back to the main thing for me."

Carthon, who spent the previous two seasons as Director of Player Personnel for the 49ers, had traveled to Mobile in the past to scout players.

On Tuesday, Carthon said he feels like he's made great progress in getting more familiar and comfortable, and on the same page, with those he's now working with, from head coach Mike Vrabel and members of the team's scouting staff, who also made the trip here from Nashville.

He's also learning the prospects better as well.

So, what's Carthon looking for in future Titans?

"From a physical attributes standpoint, you want guys that are tough and physical," Carthon said. "But more than anything you want guys that love football. You want guys who are passionate about it, that football is life, and that is what they live for – they live to play this game.

"I'll give you an example: Fred Warner, who is one of the elite players in our league, he is never not in the building. And even after he got paid, he is never not in the (49ers) building. We have guys like that who are currently on our team. We just want to add more guys like that."

Carthon, who has spent time with prospects in interviews, is quick to point out he's just part of the team, despite his big title.

He's made that clear at Saint Thomas Sports Park from the day controlling owner Amy Adams Strunk hired him to replace Jon Robinson.

"One of the young guys in the office said to me: I'm excited to work for you," Carthon said. "And I stopped him and said, "No, work with.' We are in this together. I am in this position, yes, and I embrace it. But this is a collective thing. I don't have all the answers and I am not going to always be right just because of the title I have. It is going to be collaborative - I want to hear what the scouts have to say. They have the most exposure to (the players), so I want these guys to feel very much a part of it. We're going to be a partnership."

After this week's Senior Bowl, the Titans will continue the work leading up to April's NFL Draft. The NFL Combine in Indianapolis is a month away, and Pro Days are on the horizon.

The team has some tough decisions to make regarding current players, and new additions, in free agency. Carthon wants to do his part to help take the Titans to the next level.

"It has been a good team here, a competitive team, a winning team," Carthon said. "I have been brought in to help elevate that and bring another component to it. So, I am here to partner with Mike and partner with Ms. Amy and work with these scouts and do our part in taking the Tennessee Titans to the next step."

# TITANS' 1ST BLACK GM SAYS HE STANDS ON 'SHOULDERS OF GIANTS'

# BY TERESA M. WALKER ASSOCIATED PRESS JANUARY 20, 2023

NASHVILLE, Tenn. (AP) — Ran Carthon looked up, pausing before answering a question his aunt warned would come.

He is the first Black general manager in the history of the Tennessee Titans, a franchise founded in 1960 as the then-Houston Oilers in the original American Football League.

"I understand I'm standing on the shoulders of giants, and there have been plenty of men that have come before me that have laid this foundation that allowed me to be in this spot," Carthon said Friday at his introductory news conference.

Carthon, who turns 42 in February, has been too busy putting himself in this position and hadn't had time to contemplate the history of the moment. Not after a whirlwind week of interviews, a wild-card playoff victory with the San Francisco 49ers and accepting his new job.

Becoming an NFL GM had been Carthon's only goal after he went from undrafted rookie running back out of Florida to a brief playing career before front-office jobs in Atlanta and with the Rams and the 49ers.

"It's paramount in my mind to do the work and be successful to leave the door open for other Black men that are coming behind me because there are a lot of talented young Black men who can do the job," Carthon said. "They just need the opportunity."

The Titans made Carthon the sixth person of color among the past eight GMs hired, and he now is the NFL's eighth Black general manager and ninth person of color overall.

The NFL has held two accelerator programs since late May to promote more minority candidates for front-office jobs. Carthon said he met Titans controlling owner Amy Adams Strunk and Burke Nihill, the team's president and CEO, during the owners' winter meetings in December.

For Strunk, the hiring moved quickly starting Jan. 12. The Titans interviewed two internal candidates, and Arizona hired their director of player personnel, Monti Ossenfort, on Monday.

Carthon interviewed with the Titans on Jan. 13 in Nashville, flew back for the 49ers' wild-card win over Seattle, then returned to Nashville for a second interview Tuesday. He learned he was being offered the job while at the airport.

He replaces Jon Robinson, fired Dec. 6 in his seventh season in the midst of what wound up a sevengame skid as Tennessee finished 7-10. The Titans missed a third straight AFC South title with a loss in the regular season finale in Jacksonville.

Strunk said Carthon stood out as the clear choice with his background as a former player who grew up around the game. Carthon's father, Maurice, not only played in the NFL but also coached with seven different teams.

The Titans also liked Carthon's record of success evaluating talent as a pro scout for the Atlanta Falcons starting in 2008, as director of pro personnel for the Rams between 2012 and 2016 and his last six seasons with the 49ers, the last two as director of player personnel.

"We called as many potential references as we could find to learn more about Ran as a person, talent evaluator and leader," Strunk said. "Whether current and former colleagues, the scouting community, the former teammates, the feedback was unanimous. Ran is exceptional."

Carthon, who also interviewed last year for general manager jobs with Chicago and the New York Giants, said his vision for the franchise includes lifting trophies and holding parades in Nashville. Strunk said she has those same high expectations despite how this last season ended.

"We have some big questions to answer offseason, but I'm excited for what the future brings," she said.

The Titans are projected to be \$23.3 million over the 2023 salary cap by Spotrac.com. Both quarterback Ryan Tannehill and two-time NFL rushing champ Derrick Henry, who finished second in the league in rushing in 2022, are going into the final seasons of their current contracts.

Two-time Pro Bowl defensive lineman Jeffery Simmons has made clear he wants an extension. The Titans also hold the No. 11 overall pick in the April draft.

Carthon and coach Mike Vrabel, 48-34 in his five seasons in Tennessee, both emphasized their plans to collaborate on roster building down to position coaches working with scouts to identify talent.

"We got a lot of work to do," Vrabel said. "We're excited to get to work on that."

# AFTER A GRAND ENTRANCE, NEW TITANS GM RAN CARTHON READY TO GET TO WORK

# BY JIM WYATT TENNESSEETITANS.COM JANUARY 19, 2023

NASHVILLE — Ran Carthon made a memorable entrance on his first day on the job.

After being named general manager of the Titans earlier in the week, Carthon received a rousing, celebratory welcome to Saint Thomas Sports Park when he walked through the doors on Thursday afternoon.

"I've never had a party this big," Carthon said as he flashed a big smile.

Titans controlling owner Amy Adams Strunk then officially introduced Carthon, formerly director of player personnel with the San Francisco 49ers, to employees of the team.

Carthon, accompanied by his wife and children, seemed to be taken by surprise by the gathering, as members of the organization filled the lobby and lined the staircases of the recently renovated MetroCenter facility.

Carthon then addressed the crowd, and said he's ready to get to work.

"We are all here, rowing in the same direction," Carthon said, "and we all want to hoist the Lombardi (Trophy) one day. All of us play a part in that. So, I am here to do the work. I am willing to do the work. And I look forward to working with everybody."

Strunk, who led interviews with seven candidates since the end of the 2022 season, informed Carthon earlier this week he'd been chosen as the team's next GM.

"How do you feel about being the Titans general manager?," Strunk asked Carthon when delivering the news. "Well, we'd love to have you."

Carlton flew to California after his second interview in Nashville, and he returned with his family on Thursday.

After making a grand entrance, Carthon made the rounds in the building, going from the locker room to the team's indoor practice facility to the C.O. Brocato Draft room to his new office.

"The welcome, walking in," Carthon said. "It just makes everything that I thought when I met (for the interview) real, and it confirms this is a great place, and we're going to do some great things together here. I am excited."

Carthon will be introduced to Nashville media at his introductory press conference at noon Friday at STSP.

FROM THE PRO BOWL: LONG SNAPPER MORGAN COX REFLECTS ON LIFE'S BLESSINGS, AND HIS JOURNEY TO THE TITANS

#### BY JIM WYATT

#### TENNESSEETITANS.COM

#### **FEBRUARY 2, 2023**

LAS VEGAS – Morgan Cox has experienced a lot during his 13-year playing career.

The Titans long snapper has played in a Super Bowl and been named to five Pro Bowls. He's played in over 200 career games, in stadiums all over the country. He's made lifelong friends, and countless memories.

As Cox took a helicopter ride on Thursday morning into the Grand Canyon, over Lake Mead and the Hoover Dam, and then over the Las Vegas strip, Cox reflected on his journey, and the blessings that have come with it.

"I've seen God's hands on a lot of things as I kind of reflect on my career," Cox said. "I am grateful for the opportunities I have been given, and the unique experiences I have gotten to have because of this game."

Cox is in Las Vegas for the 2023 Pro Bowl Games. It's his first trip as a Titan after being named a Pro Bowler on four earlier occasions during his playing days with the Ravens, where he won a Super Bowl ring during the 2012 season.

Cox, who just finished his second season in Tennessee, admits this one is special. A Collierville native who played at the University of Tennessee, Cox is representing his home state – and the team he grew up cheering for as a youngster.

While overlooking the Las Vegas Strip on Thursday, Cox told a story about the time he traveled to a Titans game his senior year in high school with his buddies.

They took his mom's Suburban, and they painted "Titans" on it. They also painted letters on their chests, spelling out T-I-T-A-N-S.

"It was a memorable trip," Cox said with a smile.

Long before that, Cox remembers watching the Titans play in Super Bowl XXXIV, at his aunt and uncle's house in Memphis. The Titans-Rams game was projected on a bed sheet.

"I remember (Kevin) Dyson stretching out the ball," Cox said, "and being heartbroken."

Cox never dreamed he'd end up playing in the NFL himself.

It started with a childhood competition, and it's continued because of a lot of hard work.

As an 11-year-old, Cox went out for a football team called the 'Buccaneers' in the Collierville Youth Athletic Association. The coach was his dentist, Bill Burriss.

On the first day of practice, Burris brought all the players up and said they needed to fill the position of long snapper'. Everyone got in line, and they all got a chance to snap.

"My first shot at it was really pretty bad," Cox recalled. "So, they moved onto the next person."

But Cox said his father, who happened to be at practice that day, encouraged him to try it again, so he went to the side and practiced. He started to get the hang of it, and he got back in line.

The following year he was back in the mix, as a seventh grader, for the long snapping position at Evangelical Christian School.

"Over time," Cox said, "I got better and better."

Cox played in high school at ECS, got recruited by the University of Tennessee, and after paying his dues for a few years at the school – and

learning from FG snapper Adam Miles and punt snapper Ryan West – he got his chance.

Cox ended up playing in 38 games in three seasons at Tennessee, and was then signed by the Ravens as an undrafted free agent in 2010.

As they say, the rest is history.

Cox is humbled to be at the Pro Bowl again.

"It's an honor for me to be here, being a part of the Titans now," Cox said. "To be in my 13th year and to be able to experience the Pro Bowl again, it is truly an amazing honor and tough to put into words what it means to me."

Along the way, Cox said the backing from family and friends has made it even more special.

"The support from my home state has been amazing," he said. "No shortage of ticket requests, but that's been great as well. It's awesome to be able to play in front of people I've been around my whole life. I grew up in Memphis, went to school in Knoxville and everybody converging in Nashville is pretty cool."

Cox plans to enjoy the events surrounding the Pro Bowl Games this week.

He's scheduled to take part in a "Kick-Tac-Toe" event, and has other things planned as well.

"This isn't my kind of town to be honest," he said. "I'm a big saver, not much of a spender."

As he looks ahead, Cox plans to keep working to sharpen his craft.

Even after 13 years, he believes there's always room for improvement.

"I've put in a lot of time and work in kind of honing the craft," he said. "I can never say I have perfected it. I don't think there is such a thing. You're constantly want to chase perfection and find ways to improve

your game, whether it be snapping, blocking, covering. I can always improve."

Cox is already looking forward to Year 14.

He's hoping it will be with the Titans.

"God has a plan, and I certainly hope to be back with the Titans next year," he said. "I am going to play as long as I possibly can. I love what I get to do, and I am grateful. I feel like I am still playing at a high level, and I am going to keep playing as long as I can."

# TITANS AGREE TO TERMS WITH FORMER EAGLES TACKLE ANDRE DILLARD

BY JIM WYATT TENNESSEETITANS.COM MARCH 20, 2023

NASHVILLE – The Titans have officially agreed to terms with former Eagles tackle Andre Dillard.

Dillard, selected with the 22nd overall pick in the 2019 NFL Draft, joins an offensive line in Tennessee that's currently under construction.

Dillard (6-5, 315) has played in 43 games over four seasons with the Eagles, with nine starts. Dillard started four games in 2019 and five games in 2021, but he was sidelined for all of the 2020 season because of a biceps tear.

In college, Dillard appeared in 42 career games at Washington State, including starts at left tackle in each of his last 39 contests. He was a two-time All-Pac-12 honoree who started all 13 games as a senior in 2018, when he allowed just one sack and 13 pressures in 722 pass-blocking snaps while receiving All-America honors as well as first-team All-Pac-12 recognition.

The Titans recently released left tackle Taylor Lewan and center Ben Jones, and guard Nate Davis reached a deal with the Chicago Bears.

LEBANON'S COLTON DOWELL ALL SMILES AS HE BEGINS HIS NFL JOURNEY WITH THE TITANS

BY JIM WYATT TENNESSEETITANS.COM

MAY 16, 2023

NASHVILLE – Colton Dowell took his rookie mishap in stride.

While working on a footwork drill over the weekend, the Titans receiver stumbled and fell to the ground during the team's rookie minicamp.

It happened right in front of a big group of reporters on hand to cover the debut of the team's first-year players – and also, directly in front of Titans coach Mike Vrabel.

"My body was moving faster than my mind," Dowell said with a smile. "I had a lot of adrenalin going. ... I'd be lying if I said that was the first time I've ever done that, and I'm sure that's not going to be the last time.

"But it's a great thing I can look at it and know I'm not where I need to be at yet. And I can just keep getting better."

So, what did his new head coach say?

"Coach Vrabel, he just kind of looked at me and just moved on," Dowell said, smiling even bigger. "He knows it happens – I am a rookie. So, it is what it is."

Dowell, a seventh-round draft pick of the team, settled in and made some plays – including some nice catches – over the weekend.

The 6-foot-3, 212-pounder sure looked the part as he lined up across from defenders, and in a group of other receivers added by the team since the draft. Two others in his position group over the weekend were undrafted free agents, while two others were in town for a tryout.

The Titans saw something in Dowell that led the team to pick him in the draft, and on Monday he'll join the veterans on the field for the first time in the offseason program. Organized team activities start next week.

This start of this experience is special for Dowell, who grew up in Lebanon, Tennessee, attended Wilson Central High School, and played at Tennessee-Martin.

Growing up, Dowell attended training camp practices at Ascension Saint Thomas Sports Park, and he went to Titans games at Nissan Stadium.

Over the weekend he put in a Titans helmet for the first time.

"I'd like to say he'd be happy," Dowell responded when asked what a younger version of himself would be thinking right now. "And he'd realize this is a dream come true. This is just the start, and I want to continue to make that younger self happy as I keep going."

Dowell said the support from those back home has been great.

"It's been awesome," he said. "I've said it a couple of times, but when you are wanted and you are supported by people you don't even know, it is really great, and I cherish that. It is really a blessing to have that in my life right now because I know as quick as it came it can leave, so I am thankful for that and really enjoying it."

Dowell smiled when asked if he was able to commute from home.

He's actually staying at a nearby hotel with the team's other rookies, rooming with quarterback Will Levis.

Dowell is beginning his new life, as a pro.

"It's been awesome," Dowell said.
"I've had a really good time being able to dive completely into football, and not have to worry

about classes or anything else coming up. I don't even have to worry about where I am going to eat at — we eat right in there (pointing inside), so it is really awesome to see the level of professionalism that can come with playing this game. I've had a great time."

#### JAELYN DUNCAN

# UNPACKING THE 'UPSIDE' TENNESSEE TITANS HOPE TO FIND IN DRAFT PICK JAELYN DUNCAN

# BY PAUL SKRBINA THE TENNESSEAN APRIL 30, 2023

The weight of the wait didn't weigh Jaelyn Duncan down.

Duncan, the Tennessee Titans' sixth-round pick in the 2023 NFL Draft, has a history of waiting.

Duncan didn't start playing football until he was 14 years old.

For the next four of five years, the 6-foot-6, 306-pound tackle who played at the University of Maryland, had little idea about what he was doing.

"It probably took me until my redshirt freshman year, maybe even a year after that," Duncan said. "Throughout high school I was just out there moving people and just being a bigger body, not really using a lot of techniques. So when I got to college, that was one of the main focuses.

"It probably took me until my redshirt freshman year, maybe even a year after that."

Duncan was a three-time All-Big Ten honorable mention selection in five seasons with Maryland, where he allowed 58 quarterback hurries, 15 quarterback hits and 19 sacks in 2,551 snaps spanning 43 games, including 39 starts. He also was selected to play in the East-West Shrine Bowl.

He knows the learning will be accelerated come training camp.

"Just technique things, hand timing, punch timing, hand placement, just keeping great balance, stuff like that," Duncan said of areas where he needs to improve. "You don't want to lean and stuff. Just being more consistent and finishing, just continuing to drive and get it done every play."

Duncan's relationship with football began late, he said, because "some life stuff was going on. It wasn't the right circumstances at a young age."

Duncan won't be walking into completely unfamiliar company when he joins the Titans. He and Titans first-round pick Peter Skoronski, who faced off in the Big Ten, worked out together and shared the same trainer. He also will reconnect with Titans tight end Chigoziem Okonkwo and defensive tackle Sam Okuayinonu, with whom he played at Maryland.

"He's a guy we envision having a ton of upside," Titans general manager Ran Carthon said. "He's really, really athletic. He has some highend traits we'd love to work with and develop. We look forward to working with him."

The weight of the wait of being picked didn't discourage Duncan, even though he said he thought he would have been picked Friday during the second or third round.

"You just sit around the house, wait for your phone to ring," he said. "I've been a little bit anxious and a little bit nervous, but God has a plan, so I've just been waiting."

He had three meetings with the Titans before the draft, including one at the combine and one at the Senior Bowl.

His next stop will be rookie minicamp, which for Duncan, can't come soon enough.

#### CALEB FARLEY

# DOUBT TENNESSEE TITANS' CALEB FARLEY AT YOUR OWN RISK. HIS MOTIVATION COMES FROM LATE MOTHER

# BY GEORGE ROBINSON THE TENNESSEAN APRIL 30, 2021

It doesn't take long to realize the kind of player the Tennessee Titans selected with the 22nd pick in the 2021 NFL Draft on Thursday.

Caleb Farley isn't interested in talking about the injuries he has suffered, including his two back surgeries and a knee injury before college. His recent positive COVID-19 test result is of no mind, and his decision to opt out of the 2020 college football season at Virginia Tech has already been discussed ad nauseam.

Farley is a Titan. And that's enough for him.

Would have been enough for his late mother, too.

"I was telling my mother I was going to be a first-round draft pick when I was like 7 years old," he said. "I hope she's smiling down on me from the sky."

Any physical obstacles Farley has faced through football pale in comparison to the loss of his mother, Robin, to breast cancer in 2018.

The memories of conversations he had with her as a child are still fresh, and his thoughts drifted to her when the Hickory, North Carolina, native heard his name called Thursday.

"She always believed in me," he said.

Robin was diagnosed with cancer in 2009 and endured two years of chemotherapy and radiation. For a while it looked like she had beaten the disease. But the cancer returned aggressively and invaded her bones.

"After some time it started to wear on her," Caleb's father, Robert Farley, told The Tennessean. "I think Caleb accepted what happened because he knew that his mother had faithfully lived the life she wanted to live. She didn't die in regret."

Robin died without seeing her son play college football.

She attended every game from the time he began playing little league at 7 through his high school career at Maiden High School in North Carolina, where he starred as a quarterback.

Caleb tore the ACL and MCL ligaments in one of his knees prior to arriving at Virginia Tech in 2017. He took a redshirt his first year on campus, and was moved to wide receiver. Months later, in January 2018, Robin died with her family, including Caleb, by her side.

"He never once thought about not playing football after his mother's death," Robert said. "He's always been committed to it. His mom encouraged that commitment. I mean it was difficult on all of us and it took some time to adjust but Caleb pours himself into football. He loves it that much."

Football is Caleb's love, but family has been the foundation. It's the reason why he decided to opt out last fall despite coming off a 2019 year in which he led the ACC in passes defended (16) and finished with four interceptions as a converted cornerback.

It was a risky move. He was the first high-profile college football player to make that decision, and some questioned whether it would hurt his rising draft stock.

"Yeah, it's just frustrating," Farley said about having to answer questions about his health. "It gets to the point where you want a team to draft you, that believes in you, and if you don't believe in me, then play against me."

"Caleb opted out because of his concern with COVID," Robert said.
"It was as simple as that. It had nothing to do with his injuries. He wasn't hurt. You have to understand, we were still learning about the short- and long-term effects of this virus. He didn't want to risk his health or possibly the health of his family members."

Virginia defensive back Caleb Farley, right, intercepts a pass intended for Miami wide receiver Dee Wiggins during the first half of an NCAA college football game, Saturday, Oct. 5, 2019, in Miami Gardens, Fla. (AP Photo/Lynne Sladky)

Caleb maintained a strength and conditioning schedule last fall. Despite not seeing the field in 2020, his instincts and ability in man coverage were enough to convince NFL scouts. The Titans felt his 6-foot-2, 207-pound frame and athletic skillset at cornerback — a position of need — were too good to pass up.

"He's long and I think (man coverage) is something they did a lot of at Virginia Tech," Titans coach Mike Vrabel said. "Those guys were manned up outside without a whole lot of help. He's coming from a very aggressive scheme that puts a lot of pressure on those guys on the outside."

Farley was invited to attend the draft in Cleveland on Thursday, but a positive COVID-19 test result earlier in the week prevented him from attending.

Farley was tested again Thursday and that result came back negative, he said. But the questions about his health remain. And so will the memories of his late mother, and the motivation she gave him to overcome any obstacles en route to the NFL.

"When coach called me to tell me I was going to be a Tennessee Titans, the first thing out of my mouth was 'When can I get the playbook?'," Caleb said. "I'm extremely excited

to get back on the field and rep these colors."

#### NICK FOLK

# WHAT TO KNOW ABOUT TENNESSEE TITANS KICKER NICK FOLK

# BY NICK GRAY NASHVILLE TENNESSEAN SEPTEMBER 17, 2023

Nick Folk began Year 16 of his NFL career on Sept. 10 when the Tennessee Titans faced the New Orleans Saints in Week 1.

Folk, 38, was acquired by the Titans from the New England Patriots for a 2025 seventh-round pick after the team ran through three kickers in the preseason and was looking for stability.

The ex-Arizona Wildcats player has stayed in the NFL with his dependability and consistency inside 50 yards.

Here's what to know about the Titans' new kicker:

Nick Folk goes from Dallas to the New York Jets

The Dallas Cowboys took Folk in the sixth round of the 2007 NFL Draft. He earned a Pro Bowl nod after a good rookie season (26 of 31 field goals made) that included the winning 53-yard field goal against the Buffalo Bills on Oct. 8 on "Monday Night Football."

Folk was even better the next season, making 20-of-22 field goals, including both attempts from more than 50 yards., but he missed 10 attempts in 2009. He was released before the end of the season, and signed with the Jets in 2010.

During the next seven seasons, Folk was good enough (making 82.2% of his field goal tries) to entrench himself as the Jets kicker. He is second on the Jets' all-time points scored list and is the most accurate kicker in team history (minimum 100 field goal attempts). He was released in a salary-cap move after the 2016 season.

Tampa Bay struggles

The lowest point of Folk's career came with Tampa Bay in 2017 — specifically, in a 19-14 loss to New England on "Thursday Night Football" on Oct. 5.

Folk replaced the struggling Roberto Aguayo to start the season but missed five field goals and two extra points in the first four games. Against the Patriots, Folk missed from 56, 49 and 31 yards in the five-point loss. He was placed on injured reserve shortly after the game, ending his season. The Bucs released Folk in the offseason.

Nick Folk's revival with the New England Patriots

Folk did not kick in the 2018 NFL season, spending time in the Alliance of American Football league in spring 2019.

He was not on any NFL team to start the 2019 season until October, when the Patriots signed him to replace the injured Stephen Gostkowski.

Folk kicked well enough: 14 of 17 on field goals and 12-for-12 on extra points, even after missing a week because of an appendectomy. The Patriots attempted to replace him with a younger option in Justin Rohrwasser, but re-signed Folk before the 2020 season.

He was a consistent and accurate kicker for the Patriots during the next three seasons, making 89.3% of his field goal attempts and 91.3% of his extra point tries.

Nick Folk off to good start with Tennessee Titans

Folk was 5-for-5 on field goals, accounting for all of the Titans' points, in the 16-15 loss to the Saints. He already has gained the trust of the Titans coaching staff, as evidenced by a decision to attempt a 29-yard field goal with 2:20 left and Tennessee down by four points.

"Find a way to get (the ball) inside the 40 and kick a field goal to win the game, that's what I believed," Titans coach Mike Vrabel said about the decision to kick at that point. Not the biggest leg at this stage of his career

Folk made a 50-yard field goal in Week 1, which may be toward the edge of his range at this point of his career.

He career long is 55 yards, made with the Jets in 2015. As accurate as he has been from inside 50 yards, don't expect the Titans to try many 60 yarders in 2023.

Folk also had one touchback in six kickoffs against the Saints, which is in line with his recent history. Last season with New England, he had three touchbacks on 33 kickoffs. He was never the full-time kickoff player for the Patriots, with 49 in four seasons.

#### **JACK GIBBENS**

STARTING ILB JACK GIBBENS MAKING THE MOST OF HIS SECOND CHANCE WITH THE TITANS

BY JIM WYATT TENNESSEETITANS.COM SEPTEMBER 21, 2023

NASHVILLE – Jack Gibbens put in the work last offseason, doing everything he could to make the Titans roster out of training camp.

Yet when the Titans made their cuts at the end of last August, the Titans rookie linebacker was informed he was being waived by the team.

"After training camp, I got sent home," Gibbens, who initially joined the team as an undrafted free agent in May 2022, recalled earlier this week. "So, I drove back to Texas."

A week later, however, Gibbens got another call from the Titans.

The team wanted to sign him back to the practice squad, and that's where he spent most of the 2022 season, before ending the year on the team's 53-man roster.

"When I got back out here, I just kind of said: I am going to make the most of this opportunity," Gibbens said. "They gave me a second chance and I just kind of took the mindset of: 'I have to get better every day. I have to fight to earn every day.' And that's the same mindset I am trying to have right now

"Everybody is trying to earn their job every day; nothing is guaranteed in this league. So, just make the most of every opportunity you get every time you get to step on the field."

A year later, things are much different for Gibbens.

Gibbens isn't just on the team – he's one of the team's starters, at inside linebacker, next to Azeez Al-Shaair.

Gibbens has recorded 11 tackles in the first two games, including a tackle for a loss. Gibbens played in 45 of the team's 68 defensive snaps (66%) against the Chargers, along with 12 snaps on special teams.

Titans Coach Mike Vrabel, who nicknamed Gibbens "Dr. Gibby" last year because of his smarts, said the inside backer has improved over the past year.

"I just think he's a tall, linear, lengthy player," Vrabel said of Gibbens. "And I think he worked extremely hard to improve his lower body strength. (Gibbens) was running just as well (this year), was running better than he ran last year. Just from a tracking standpoint. Not that that's the end all, be all. But, he what to do. knows He communicates. He's a good communicator and he's where he's supposed to be."

The 6-foot-3, 242-pound Gibbens didn't take the easy path to the NFL.

Gibbens played four seasons at Abilene Christian (2017-2020) before transferring to Minnesota, where he played his final college season in 2021. Gibbens spent time working as a financial analysis intern while also serving as a teaching and research assistant in college.

But he never stopped chasing his NFL dream, even after going undrafted.

Gibbens ended up appearing in five games with two starts a year ago for the Titans, registering 27 tackles, an interception, and a special teams stop. He spent 11 games on the team's practice squad in 2022.

Now, he wants to keep doing his part on the Titans.

"Coach Vrabel always preaches: It doesn't matter how you got here, it's just what you do when you get here," Gibbens said. "It's been a journey, obviously last year getting cut, being on the practice squad and then finally getting an opportunity

to play, and this year in a completely different role.

"I'm just trying to keep the same process that I've had since I got here: Just get better every day, keep my head down and keep working."

# TITANS AGREE TO TERMS WITH VETERAN OL CHRIS HUBBARD

BY JIM WYATT TENNESSEETITANS.COM JULY 28, 2023

NASHVILLE – The Titans have agreed to terms with veteran offensive lineman Chris Hubbard.

Also, the Titans have waived offensive lineman James Empey.

Hubbard adds to the competition at right tackle, where the team is looking for depth and a starter to at least begin the season following Nicholas Petit-Frere's six-game suspension. Petit-Frere started 16 games for the Titans at right tackle in 2022.

A nine-year veteran, Hubbard has played in 85 career games, with 49 starts, while playing for the Steelers and Browns.

A 6-foot-4, 295-pounder, Hubbard has played the past five seasons in Cleveland. He played in four games in 2022, with one start. Hubbard played in college at Alabama-Birmingham, and he was signed as an undrafted free agent by the Steelers in 2014. Hubbard started 16 games at right tackle for the Browns in 2018, and he started 13 games at right tackle in 2019.

During the course of his career, Hubbard has started games at guard and tackle.

The Titans are back on the field Friday morning at Ascension Saint Thomas Sports Park for another training camp practice.

#### NAQUAN JONES

# DL NAQUAN JONES MAKING A NAME FOR HIMSELF WITH THE TITANS

# BY JIM WYATT TENNESSEETITANS.COM JULY 6, 2022

NASHVILLE – Naquan Jones arrived in Nashville a year ago known for his somewhat familiar name.

The defensive lineman smiled when first reminded of DaQuan Jones, who was a big part of the team's dline in the years prior to his arrival.

But as Naquan Jones found his way as a rookie last season, he began to make a name for himself in Tennessee.

Now in Year 2, he's looking to do even more.

"Last year when I came in, I was a little overwhelmed, just like any rookie coming in here, transitioning," Jones said. "I was overthinking (last year) and not playing as fast as I could because of that. But the more reps you get and the more you step on the field, you get more comfortable.

"This year I feel more comfortable, with a year under my belt, and I'm not the youngest guy in the room any more. I came in with the mindset of every day I want to get better."

Jones, signed by the team as an undrafted free agent after the 2021 NFL Draft out of Michigan State, went through training camp and preseason with the team a year before starting the season on the team's practice squad.

But just a few weeks into the season the Titans promoted Jones to the active roster, and he ended up playing in 13 games, with five starts.

The 6-foot-3, 313-pound Jones finished the year with 29 tackles and 2.5 sacks, along with four

quarterback pressures and four tackles for a loss.

This offseason, Titans defensive coordinator Shane Bowen praised Jones for his improvement.

"I think he has done a great job," Bowen said of Jones. "He took a lot of great strides last season. He got thrown into the fire there a little bit, but I thought he showed tremendous growth throughout the season last year and he is becoming more of a pro. He is maturing, and he is kind of figuring out what it takes to be a pro.

"There's a little more seriousness to him right now. So I am excited about the direction he is on right now."

A four-year letterman with the Spartans who was credited with 78 tackles, including 12.5 for losses (44 yards) and 3.0 sacks (20 yards) in 46 career games in college, Jones knows he has more upside.

"Just technique, you can improve on something every day," Jones said. "Coach (Mike) Vrabel tells us that, (d-line coach) Terrell (Williams) tells us that. Just the mindset to get better every day is key.

"I always play with high effort, and I'm always going to play hard, especially playing next to Jeff (Simmons), next to (Teair) Tart. But one thing I feel like I need to improve on the most are things like fundamentals and technique. I feel like I can always get better."

Williams, who is overseeing a talented group of young players, said Jones has been a good for the team.

"We look for guys that fit our system," Williams said, "and (Naquan) fits perfectly."

Jones said he wants to do more in 2022.

"I want to develop more of a role with the team, to help out and do anything I can," Jones said. "If they need me on field goal, field goal

block, or to contribute in any way, I'll do it. I just want to keep solidifying a role on this team."

#### KRISTIAN FULTON

TITANS' FULTON HOPES CHANGE IN TRAINING MAKES SIGNIFICANT DIFFERENCE

BY JOHN GLENNON NASHVILLE POST

AUGUST 8, 2023

Not long after suffering a major groin injury in last season's loss to Philadelphia, Titans cornerback Kristian Fulton made a decision: It was time to make a training change.

Instead of spending 2023 offseason Nashville, in going through and workouts voluntary OTAs with many of his teammates. Fulton would follow a more solitary path, grinding through individual workouts with a hand-picked personal trainer in Miami.

It was a move that came with some risk: Titans coaches typically want as many players as possible especially younger players — to train with the team during the offseason. Second. Fulton heading into a contract year in 2023, meaning every decision made would impact his future finances.

The full results of Fulton's decision won't be evident until later this season, when we see how many games that Fulton — who's missed 20 of a possible 50 regular-season games over his three-year career — is able to play in 2023, not to mention how well he performs.

But the early returns in training camp are promising for Fulton, a second-round pick in the 2020 NFL Draft and a starter when healthy.

"I think he came back [for training camp] ready to go," Titans defensive coordinator Shane Bowen said. "I think this is probably the best shape he's been in since he's been here. He looks stronger, looks more physical, looks in condition.

"He's off to a great start right now. It's a big year for him. He knows

that. We know that. So hopefully it continues."

The groin injury Fulton suffered last year, on a play that wound up being a touchdown pass to former Titans wide receiver A.J. Brown, kept him out of the team's next four games. He'd already missed two contests in 2022 with a hamstring injury. It was also a hamstring injury that sidelined him for four games in 2021, a knee injury that knocked him out of all but six games during his rookie season of 2020.

Throw in a shoulder surgery following the 2022 season and it's easy to see why Fulton figured it couldn't hurt to change his offseason approach heading into 2023. He added some muscle weight in the offseason — he's now up to 195 pounds — and said he began this year's camp feeling far better than he had heading into the 2022 camp.

"Yeah, I mean it was a lot, a big difference," Fulton, 24, said. "I came off surgery for my shoulder last year, so I wasn't really able to do anything physically on the field. I was able to do a little footwork, but I was still limited. Even when I was at OTAs, I was getting my weight back up from being sick last offseason.

"So that was the difference from last year to this year. Once you [find] the right trainer, you feel great. You come into confident and knowing your body, and the work you put in from your reps."

A healthy, confident Fulton could be a significant difference maker for the Titans.

The former LSU standout showed some signs of being a shutdown corner in 2021, when he made two interceptions, posted 11 pass breakups and held opposing quarterbacks to a rating of 67.8 when throwing in his direction, per Pro Football Focus.

But Fulton took a step back in 2022, when he surrendered five touchdown passes and allowed opposing quarterbacks to post a 102.4 rating when throwing in his direction.

Bowen said one of the keys to Fulton regaining his previous level is maintaining more consistency—keeping his focus, execution and competitive level high on every play.

"I can't skip days," Fulton said. "I can't take a week off. I gotta do what I gotta do day to day to make sure I'm ready. That's just my mentality, focusing on the day I'm in. Being present ... just so I can be as detailed as I can."

The Titans' offseason addition of wide receiver DeAndre Hopkins should help Fulton maintain that focus, as Fulton hasn't faced a player with such a decorated pass-catching resume in the past at practice.

"He has so much experience, and I know he's playing the game within the game — pre-snap, during the snap," Fulton said. "We have some of those conversations where [he'll tell me] what he's seeing from me, and I get to ask him what he's seeing. He's an All Pro veteran, so he knows what he's doing out there. It's good to get those looks day in and day out."

Those are just the kind of on-field challenges Fulton hopes to embrace this season, in a year so critical to his future.

# TITANS RB DERRICK HENRY COUNTING HIS BLESSINGS AT THE START OF HIS EIGHTH NFL SEASON

# BY JIM WYATT TENNESSEETITANS.COM SEPTEMBER 7, 2023

NASHVILLE – Titans running back Derrick Henry is fired up about the start of a new season.

Again.

"I love football – I have been playing since I was five years old," Henry said. "Any time you are getting ready for a game, it's always exciting.

"It's game week – football is back. I'm looking forward to it."

Henry, heading into his eighth NFL season, ranked 2nd in NFL with 1,936 scrimmage yards and 1,538 rush yards in 2022. He also ranked tied-2nd with 13 rushing touchdowns, becoming 5th player all-time with 10-plus rushing touchdowns in five straight seasons.

Henry had 125-plus scrimmage yards in each of final four games of season.

On Sunday, he'll be facing the Saints for the first time in his career.

"The big thing is about watching film on (the Saints), seeing the things they like to do," said Henry, who leads active players with 8,335 rush yards and 78 rushing touchdowns. "But it is Week One – they are going to run stuff we haven't seen, and that's how it goes in the league. But they are a great defense — they have great experience over there, they're disruptive, they have guys that fly around and get to the ball."

Henry, who is headed into the final year of his contract, was asked if this could be his "last hurrah" with the Titans.

#### DERRICK HENRY

Henry playfully laughed at the topic, before turning more serious.

"I am just taking it one day at a time, and not getting too caught up in it," Henry said. "I'm thankful that I am able to make it to Year 8, and be playing for this organization as long as I have. I'm just trying to be the best player I can be each and every week, and come out here and be a great leader for this team, and try and help everybody get better in any way possible.

"I am just taking it one game at a time. Fortunately, I am living my dream playing in the NFL. I am not trying to get too caught up in that – I'm just being thankful for what I have right now."

DERRICK HENRY'S
'TRAVELING ROAD SHOW'
AND THE GREATEST HIGH
SCHOOL FOOTBALL SEASON
EVER

BY CHAD GRAFF

THE ATHLETIC

JUNE 15, 2023

Bobby Ramsey was 28 when he was hired as the high school football coach in Yulee, Fla., a town of 36,000 people that sits 25 miles north of Jacksonville and 15 miles south of the Georgia state line. Yulee High wanted a young, energetic guy. They knew how tough the job would be.

The Hornets were upstarts, a new school with just one year as a varsity team in a state that churns out some of the nation's top players. They were ill-prepared. The facilities were tiny. The players were, too.

"I'll never forget meeting the team at the time and walking into the room and looking at the kids like, "Where are the real players?" Ramsey said. "After a couple weeks, I was like, 'I want to call my old school and see if they still have my old teaching job. I don't know if I want to do this.'

"There was not an area of the program that didn't need work. It was just ... a lot."

In spring 2008, as Ramsey scrambled to field enough players, build a playbook and instill a culture in his team, he was visited by Pat Dunlap, one of the town's middle school football coaches. Dunlap was an institution in Yulee, had been there for decades. He saw an overwhelmed Ramsey and told him to relax.

"You know, Coach, in a year we'll get Derrick Henry up here and we'll be fine," Ramsey recalled Dunlap telling him in his deep, gruff voice.

"Sure, there's some seventh-grader who you think is pretty good,"

Ramsey thought. "Look at this team right now. We're going to go 0-10 next year."

A few days later, Ramsey was leading one of his first spring practices at the high school, which borders the middle school field. "We looked horrible," Ramsey recalled. "We were soft. I'm just really down." As he walked off the field, he looked over at the middle school football practice. Players were lined up at the 25-yard line, standing shoulder to shoulder. The kids mostly looked the same: 5-foot-5, 5-foot-7, 5-foot-6, all in a row.

"Then it was, boom, 6-foot-2," Ramsey said. "I was like, Ohhhh, that's Derrick. Yeah, let's get through Year 1, then we've got a shot."

"He was about the same size in middle school as he is now," said assistant Charles Richards.

Prior to winning a Heisman Trophy and a national championship, two NFL rushing titles and the league's Offensive Player of the Year award in 2020, the legend of Derrick Henry began even before he played his first high school game. But it was what he did as a Yulee High School Hornet that still has locals sharing stories.

The high school coaches knew all about Henry well before their first preseason together — the 14-year-old Henry was so dominant the county instituted a new policy: "When it got to a 28-point lead, they had to take him out," Ramsey said — but it's still a big jump from middle school to high school, from towering over opponents to facing five-star linebacker recruits.

At Henry's first practice with varsity, he ran an iso — "and we didn't block a soul on this play," Ramsey said. Henry was crushed at the line of scrimmage. "I always remember it looked like Optimus Prime falling down."

Coaches looked at each other nervously. Henry never got hit like that in middle school. How would he react? Would he yell at the offensive line? Storm off and transfer to a school with a more established football program?

"He went back to the huddle, and I took a deep breath," Ramsey said. "And then we ran the same play again, and this time he busted right through the middle for a 75-yard touchdown. ... So it took two plays until we were like, 'Yep, he's gonna start."

As a freshman, Henry ran for 2,465 yards (224.1 per game) and 26 touchdowns. The next year, coaches started using him sporadically on defense as a pass rusher. He was only allowed to do it if the game was close late, but if they needed a sack, Henry went in as a blitzing outside linebacker.

In Henry's sophomore season, Yulee had a chance to clinch its first-ever playoff berth in a late-October game against University Christian. But the Hornets played their worst first half of the season and trailed 21-3 at the break. "Coach Ramsey came into halftime and chewed us out," said Zac Camp, a wide receiver and defensive back.

The coach changed the plan. Henry was to barely leave the field. He carried the ball 33 times. He played defense. And for the first time, he played special teams, too.

In the 38-34 come-from-behind win that sent the Hornets into the playoffs, Henry ran for 288 yards and three touchdowns, sacked the opposing quarterback and blocked a punt. "I'm not sure that he ever practiced it," assistant Scott Jones said of Henry's punt block. "Before that or since."

"The second half of that game was the closest you'd see to a basketball player taking a game over," Ramsey said.

It didn't matter that teams knew Henry was the star. They still couldn't stop him.

Henry's defensive prowess had college scouts fascinated. Many

thought Henry projected better on that side of the ball, or maybe at tight end. "They said at the college level he was going to be an easy target as a running back since he's so big," said Larry Blustein, a recruiting expert in Florida for the last five decades.

Ramsey met with Henry after his sophomore year to discuss his recruitment. Henry was adamant that he was a running back. He told Ramsey he didn't want to talk to any colleges that were considering moving him to a different position.

"Some schools would giggle when I would say he wanted to play running back," Ramsey said. They would tell Ramsey that players who look like Henry needed to rush the passer. "And I get all that," Ramsey said. "But there are always outliers. I would always compare it to Magic Johnson. Magic was 6-foot-9 and played point guard."

After that season, Ramsey put assistant Bryan Libby in charge of putting together the team's schedule for the next season, but when Libby called coaches to set up games, their only question was about Henry.

"They were like, 'Yeah, man, that's great, when's your running back graduate?" I was like, 'In two years," Libby said. "They said, 'Great, call us back once he leaves."

"You try to schedule games with Derrick Henry on your team," Ramsey said. "It was like we were selling cancer."

Yulee had to schedule games against far superior teams, and Henry's junior season was a gauntlet. Gainesville, a powerhouse with several Division I recruits on its roster, beat Yulee in the season opener. But afterward. discussion was about how Henry ran for 181 yards and two touchdowns against arguably the best defense in the state with an undermanned offensive line and few rushing lanes. "Coming off the field, everyone was like, 'This dude is for real," Ramsey said. "It was weird because we lost this game by 15, but everyone was just caught up in him."

Over the team's final 10 games, Henry averaged 231 rushing yards and three touchdowns per game. "At that point, it became a traveling road show," Libby said. "The circus was coming to town."

In some ways, Henry made play calling difficult. You can't give him the ball every play. Or can you?

"It was kind of a joke being the offensive coordinator," Jones said. "Like, 'Gee, what play am I going to call now? Oh, give it to Derrick."

In Henry's junior year, Jones learned the hard way what happens when you didn't give him the ball. On a second-and-long, he called for a play-action pass, hoping to take a shot down the field. Instead, it ended with a sack. Yulee now faced third-and-39.

"Ramsey is chewing me out after that. He's yelling at me like, 'Don't overcoach it!" Jones said. "And I was like, 'Damn it, Ramsey. Fine, here you go. Blast left, Derrick. Go ahead, see if you can get us 39.'

"And sure enough, he gets us 40 yards."

Henry ran for 2,610 rushing yards and 34 touchdowns his junior year, prompting what felt like daily offseason visits from college coaches. No school, Yulee coaches said, recruited Henry harder than Tennessee. One day in the spring before Henry's senior season, Vols running backs coach Jay Graham came to visit Henry at 9 a.m.—even though Henry wouldn't get out of classes until 3. So he sat in the coaches' office for six hours waiting.

Graham told Ramsey about working with Jim Harbaugh at the University of San Diego in 2007, using the power offense that Harbaugh loved and running the same play out of dozens of formations. They started watching film of Harbaugh's games at Stanford. Before Andrew Luck arrived, the Cardinal had a good

offensive line, a great running back and a struggling quarterback. They used a lot of power running and wildcat formations.

"And I was like, this is us!" Ramsey said. "This was what we have."

Ramsey had his assistants study Harbaugh's offense. They loved that Harbaugh ran the same plays and didn't care if the opponent knew what was coming. Make them stop it. "We were like, hey let's adopt that philosophy," said Libby, who had become the offensive coordinator that season. The change in offensive scheme set the stage for arguably the greatest individual high school football season of all time.

In the fourth game of that 2012 season, Henry broke the national single-game rushing record, piling up 510 yards and six touchdowns. He carried the ball 45 times that night, one of six games that season where he touched it at least 40 times.

"I remember the first time he had more than 40. I was like, oh man, I'm gonna get arrested for child endangerment or something," Ramsey said. "I always tell people who get so caught up in his carries, well, when we were in the middle of it, we were just trying to win games. And that's how we were going to win. And he didn't really get fatigued. And he never got hurt."

Yulee coaches heard some opponents knock their system for leaning on Henry so much.

"A lot of people were like, 'The offense is dependent on Derrick," Libby said. "Well, duh. We've got a kid in the backfield that you're never going to see again."

The Henry experience peaked after that record-breaking game. ESPN came to town the following week to broadcast a matchup against Glades Day — with Fred Taylor's son, Kelvin at running back — in what had been billed as a showdown between the best backs in the nation. Scouts were split on who was the better prospect. The younger Taylor

had already broken Emmitt Smith's Florida rushing record, and ESPN ranked Taylor higher than Henry.

Henry announced his commitment to Alabama the day of the game. The stadium was full two hours before kickoff. Fred Taylor stood in a roped-off section behind one of the end zones with some players from the Jacksonville Jaguars. Kelvin had 34 carries, while Henry had 35. Kelvin finished with 222 yards and a touchdown.

Henry finished with 362 yards and six touchdowns.

"That was a good situation for him because it pitted him up against another guy," said Camp, his teammate. "They always talk about how Michael Jordan played better whenever someone talked trash to him. Derrick did that, too."

After that game, Henry set his sights on chasing down Taylor's state rushing record, even with Taylor still playing. Kelvin had played varsity since eighth grade, so Henry figured he needed about 2,000 yards in the final six games to break the record. He totaled 455 yards and five touchdowns against West Nassau, then 404 yards and six touchdowns (on 21 carries) two weeks later.

"People thought we were running the score up, but when you have the ball on your own 13-yard line and he breaks into the open field on a run play, what do you expect him to do?" Ramsey asked.

Henry had at least three touchdowns in all but one game his senior season, including six games with five touchdowns. He ran for 200 yards or more in 12 of 13 games. Before the regular-season finale, with Henry averaging 33 carries a game, Ramsey told him to get some rest. Henry initially pushed back, but Ramsey said it wasn't an option. Henry would only watch at practice that Monday.

"So he's out there in street clothes," Ramsey said. "We split up into offense-defense. I ran the defense, so I'm down on the other end of the field. About 45 minutes later, I look over and he's in shells taking reps.

"I run over and I'm like, 'What are you doing?' And he's like, 'Man, I got bored."

Yulee entered the first-round playoff matchup against the Taylor County Bulldogs with Henry roughly 180 yards from the all-time national rushing record. Ryan Smith, then the head coach at Taylor County, called a friend who had already coached against Yulee for a scouting report. Smith was determined that one player wasn't going to beat him — "and (my friend) was like, 'Yeah, this one man is," Smith said.

Yulee knew Taylor County was going to sell out to stop the run, so Libby walked his young quarterback through a play-action pass in that week's game plan. During the game, the Bulldogs' defense showed the perfect look for the play, but the Hornets' quarterback held onto the ball too long and threw an interception. Taylor County scored on the next play.

"(Ramsey) wasn't happy about the play call," Libby said. "We went back and forth on that deal. And I said, 'Fine, we're not going to throw it the rest of the night, I promise you that.'

"We get the ball back after that, put Derrick in the wildcat, and said, 'This is you now. Go. You better be ready to carry the load.' He said, 'OK."

There was no limit to Henry's workload. He broke the all-time national high school rushing record in the first half. Ramsey even put him back as the team's kick and punt returner. When Smith saw that, he sprinted down the field to get his kicker's attention.

"Don't even think about kicking it to him," Smith told him. "And he looked at me like, 'Yeah, no sh-, Coach." Yulee threw two passes that night. Both were interceptions. Henry carried the ball 57 times, finishing with 485 yards and six touchdowns in the 41-26 victory. "And the crazy thing about that was we didn't have the ball for most of the fourth quarter," Libby said. "He could've gotten 600 yards that night."

"He was the greatest high school player I've ever seen," Smith said. "My D-coordinator was all upset. And I was like, 'What are you mad about? There wasn't anything you could do about that.' We knew when he walked out to warm up pregame."

"We watched it the whole next day over and over and over on 'SportsCenter," Smith said. "And I wasn't even mad about it. He was pretty unbelievable."

Smith later coached at Alabama when Henry was there, and the two joked about that game and how Henry never seemed to tire. After Henry won the Heisman in 2015, Smith said he realized why. "The day after he won the Heisman," Smith said, "he was back in the weight room doing squats."

In the next round of the playoffs, the Yulee coaches knew they were going to be outmanned. Their opponent, Gadsden County, was bigger, faster and stronger, one of the few teams capable of slowing Henry. So Yulee installed a running back pass. Henry faked a sweep to the outside, then pulled up and threw it 30 yards for a touchdown. Henry's total of 189 rushing yards was his lowest in a full calendar year and he still did enough to help Yulee notch the upset, 16-13.

"The newspaper had a headline the next day that Derrick was slowed down," Libby said. "And he still almost had 200 yards."

Yulee's dream run ended the next week, but not before Henry added another 317 rushing yards and four touchdowns. He finished his career with 12,124 yards and 153 touchdowns. He never had a game with fewer than 100 yards. In his

senior season alone, Henry ran for 4,261 yards — averaging 9.2 yards per carry — and 55 touchdowns in 13 games.

"You'll never see a season like that again," Libby said. "I mean, who does that?"

# DERRICK HENRY HELPS SEND VETERAN TO SUPER BOWL LVII

# BY DAVID BOCLAIR TENNESSEETITANS.COM JANUARY 26, 2023

Derrick Henry is sending a military veteran to the Super Bowl.

The Tennessee Titans running back is one of several NFL players who teamed up with USAA and the Veterans of Foreign Wars to honor those who have served across the globe.

John Lambert, a native and resident of Fairview, Tenn., and his wife Patricia will be in Glendale, Ariz. On Feb. 12. The two are long-time Titans fans, and Lambert's military career was recognized by Henry via Twitter on Thursday.

"Men and women who bravely serve our country at sea like Navy veteran and Titans fan John Lambert allow Americans like me to keep my feet on solid ground," Henry said in a release. "Working with USAA and the VFW to send John Lambert to the Super Bowl is just a small way say thank you for his service and I look forward to meeting him in Phoenix."

Lambert spent six years in active duty (2006-08) with the United States Navy and three more in the Naval Reserves (2006-08). During that time, he earned three Navy Achievement Medals, a National Defense Medal, a Global War on Terrorism Expeditionary Medal, a Global War on Terrorism Service Medal. two Sea Service Deployment Ribbons, and an Expert Pistol Medal. He was twice deployed to the Persian Gulf, where he was involved counterterrorism, piracy and drug operations, as an Aegis Fire Controlman aboard the USS Philippine Sea.

He currently works as a technical sales manager.

Super Bowl LVII will take place at State Farm Stadium, home of the Arizona Cardinals. Participating teams will be determined Sunday when the Philadelphia Eagles host the San Francisco 49ers, and the Kansas City Chiefs host the Cincinnati Bengals in the conference championship games.

# TITANS' DERRICK HENRY TIES RECORD WITH 6TH 200-YARD RUSHING GAME

# TURRON DAVENPORT ESPN OCTOBER 31, 2022

HOUSTON -- Tennessee Titans running back Derrick Henry continued his dominance against the Houston Texans in a 17-10 win Sunday and in doing so tied a record held by O.J. Simpson and Adrian Peterson.

Henry carried the ball 32 times for 219 yards and two touchdowns. He has now rushed for 200 or more yards in six games, tying him with Simpson and Peterson for the most career 200-yard rushing performances.

It was also Henry's fourth consecutive 200-yard rushing game against the Texans, setting a record for the most such games against a single team in NFL history.

Henry's second score of the day gave him 75 touchdowns for his career, breaking a tie with Eddie George for the most TDs scored in Titans/Oilers franchise history. Henry reached that mark in 93 games, with George doing so in 128.

Henry was the one toting the football, but he was sure to point to the offensive line as the reason for his success.

Most Games With 200 Rushing Yards & 2 Rushing TDs

- 6 Derrick Henry
- 4 Derrick Henry only against the Texans
- 3 Jim Brown
- 3 Barry Sanders
- 3 LaDainian Tomlinson
- -- ESPN Stats & Information

"I give all the credit to them," Henry said. "They were the ones that made it happen. Without them, I wouldn't have half the success that I've had."

Henry has now posted four consecutive 100-yard rushing performances for Tennessee this season. The Titans have leaned heavily on Henry during their fivegame win streak, with Henry leading the league in carries (132) and rushing yards (654) while tying for the most rushing touchdowns (6) over that span.

# FUELED BY HIGH SCHOOL HATERS, TITANS' DERRICK HENRY BACK AMONG RUSHING LEADERS

# BY TURRON DAVENPORT ESPN NOVEMBER 16, 2022

NASHVILLE, Tenn. -- A quick search can yield viral footage of Tennessee Titans running back Derrick Henry from his Yulee High School days, running through defenders like the Incredible Hulk plowing through bad guys.

Despite rushing for more yards (12,124) than any other high school football player to that point, Henry remembers something most people would want to forget.

"I still get motivated from stuff back in high school," Henry said. "They said I wouldn't make it this far at this position. Usually, guys who are big and play running back in high school turn into edge rushers or get put on defense."

But not the 6-foot-3, 247 pound Henry.

That's what makes 28-year-old so great. He's always looking for something to give him that extra motivation.

It's also a big reason he has made a tremendous comeback from a Jones fracture in his right foot that caused him to miss the final nine regularseason games last year.

Henry was leading the NFL with 937 rushing yards when he suffered the injury in a Week 8 road win over the Indianapolis Colts. He made it back for the divisional playoff loss to the Cincinnati Bengals -- when he rushed for 62 yards on 20 carries.

Entering the season, there were doubts that Henry could return to his league-leading form. And Henry, who won the rushing title in 2019 (1,540 yards) and 2020 (2,027

yards), normally doesn't bother with outside noise.

But this time it was different, as Henry reported to training camp with a chip on his shoulder.

"Someone could motivate me and wouldn't even know it," Henry said at the start of camp. "The doubters, whatever they want to be, I am definitely motivated. I'm ready to go. So we going to see."

Henry and the Titans (6-3) will get their next test on the road against the Green Bay Packers (4-6) on Thursday (8:15 p.m. ET, Prime Video) at Lambeau Field.

Tennessee Titans running back Derrick Henry is second in the league in rushing and has nine touchdowns so far this season. (Photo by Cooper Neill/Getty Images)

If Henry can have the rushing success others have against the Packers' defense, whose 140.6 yards allowed per game on the ground ranks 27th, it could help the AFC South-leading Titans win their seventh out of the past eight games.

"You just don't find guys that are that big and that fast, and if he gets going, it's going to be a long day," said Packers coach Matt LaFleur, who worked with Henry as the Titans offensive coordinator in 2018 before taking over in Green Bay in 2019. "Derrick is one of a kind. He is a guy that can wear you down, and a lot of times. he gets stronger as the game goes on."

Given the results Henry has generated this season, he should have old-school hip-hop artist Kool Moe Dee's "How Ya Like Me Now" playing whenever he takes the field.

Despite a slow start, where Henry rushed for 107 yards in the Titans' 0-2 start to open the season, Henry's 923 total rushing yards are second to New York Giants running back Saquon Barkley's 931 heading into Week 11, and his nine rushing touchdowns are tied for

second with Jamaal Williams behind Nick Chubb's 11.

Henry turned back the clock in Week 8 when he rushed for 219 yards against the Houston Texans. It was the fourth consecutive game in which he rushed for 200 or more yards against Houston, setting an NFL record for most 200-yard rushing games by one player against a single team.

The Houston game was a classic heavy-workload performance by Henry. Veteran quarterback Ryan Tannehill injured his ankle the week before, so rookie backup Malik Willis was thrust into the starting role. Willis attempted 10 passes while Henry carried the ball a season-high 32 times.

Henry already has 202 carries and is on pace for his third 300-plus carry season in the last four years.

"His physical stature probably helps," Titans coach Mike Vrabel said. "He works extremely hard. He trains hard and prepares. Mentally he is ready for it as well. He wants it. [Running backs coach] Tony [Dews] does a good job of trying to manage him and where he is at. He is an important part of what we do. He knows that going in. He gets himself ready to go."

Granted, Henry got caught from behind by Texans cornerback Steven Nelson on a 41-yard run, and Kansas City Chiefs defensive backs L'Jarius Sneed and Trent McDuffie tracked him down on a 56-yard run two weeks ago.

"In Houston I got caught because he tapped my foot and that broke my stride," Henry explained. "In Kansas City, I had to re-catch my balance. Me getting caught, don't worry about that. I'm fine."

It should be noted that Henry reached 20.6 mph, according to NFL Next Gen Stats, on the 56-yard run and 20.1 mph on the 41-yarder.

Last week saw a different formula in a 17-10 win over the Denver

Broncos, as Tannehill had a season high in passing attempts (36), while Henry's eight carries in the first half marked the second time he had eight or fewer carries in a half this season.

"The first-down production wasn't [there like it had been] in the previous weeks -- which caused us to be in more throwing situations," offensive coordinator Todd Downing said. "Not converting some of those early third downs took away from getting into a rhythm in those drives.

"The more carries you give him in a drive, the stronger he gets. So that's why it's more important to pick up those third downs to get him more opportunities within those drives."

Although Henry was fueled by the doubters in the offseason, he is not concerned with personal statistics. His 53 yards rushing yards against the Broncos were the fewest he's gained in a win in the last four seasons.

"Me playing at a high level and having efficiency affecting the game the way I play -- [whether] I have the ball or I don't have the ball -- [it's about] being the best teammate I can be," Henry said last week. "It's about us being just tied together, having the will and wanting to dominate in each game."

That team mindset is one of the things that Vrabel loves about Henry.

"The difference between this league and our team is we got Derrick Henry," Vrabel said in his postgame locker speech after beating the Texans.

Every team isn't lucky enough to have a team player in Year 7 still motivating himself in a Marvel superhero-like fashion with hate from high school.

# HOW MANY 5-YEAR-OLDS WOULD IT TAKE TO TACKLE THE TITANS' DERRICK HENRY?

# BY PAUL KUHARSKY PAULKUHARSY.COM JULY 31, 2023

NASHVILLE, Tenn. – The premise began with a recent mailbag question and sent me on an early training camp quest.



There are many variables at play here, of course.

Is Henry at full speed? Is he angry or is he worried about hurting 5-year-olds? How eager are the 5-year-olds?

But as I asked around, I left these constraints to the people answering the question.

How many Mike Vrabel?

"A shit ton," he said.

"I don't even know if they could. How many kids would die in the process? Do I need to give you a number, like a legitimate number?

I said it would be good if he did.

"What's the area? Is it confined space?"

Maybe standing, starting to move, you create the parameters.

"Ok, so let's say he's got a 10-yard wide space. It would probably take 35. You want to try it? Test it out."

He said we could as long as I was one of the 5-year-olds.

The trouble is, I weigh about 185 and according to CDC growth charts, 5-year-olds should weigh between 34 and 52 pounds.

(Also I'm unavailable.)

I called on another high-ranking Titans official, Ran Carthon, but he pointed me to his wife, Heaven Carthon who was visiting training camp with her kids, one of whom happened to be 5-year-old Reese. Heaven Carthon has first-hand, daily insight into what sort of damage a 5-year-old can do.

She looked at Ran, who's listed as 6 feet tall and 208 pounds on the Pro Football Reference page connected to his 2005-06 seasons as a running back with the Colts, and then converted him up to Henry's 6-3, 247 in her head.

"He can fling 10 5-year-olds," she said of Henry. "If 32 worked together, they could probably take him down.

Rhea Carthon, 15, said that it would take 55 Reeses.

Roman, Reese's older brother said he could coach up Reese on the proper technique.

"Go for his legs!" he said.

Azeez Al-Shaair, the inside linebacker the Titans imported from the 49ers, set aside the specific age requirement but said he'd bet on his 14 little rug-rat nieces and nephews to get the job done.

"They do it to me, so they'll get him down." he said.

Arden Key went even lower than that.

"I mean if two of them get the ankles, then he's going down," he said, laughing. "He can't move without his legs."

I really liked guard Jordan Roos' thinking as he considered the equation.

"I think the problem is, Derrick's going to make an example of the first one and just deter all the rest of them," Roos said. "I think he makes a real example of the first one and

it's just over after that. There is not a number.

Said Elijah Molden: "I saw some number in the thousands, I saw 75. Realistically, I'll probably say 60. Wait, hold on. Yeah, I'm going to stick with 60. I think they build a wall and then go after his legs."

I found an online, clickbait quiz titled "How many five year olds can you fight?"

It's not tackling Derrick Henry, but it's not too far off.

I answered for Henry, saying he had long arms, was gigantic, had the balance of a slackliner, had won 100 percent of his fights and is highly skilled in self-defense.

Asked if he'd stay calm and let them attack him first or be aggressive and terminate them one by one, I said it'd be a mix of both.

Given a choice between fighting clean or doing anything in his power to win, I said he'd fight a little bit dirty.

And the quiz said 44 5-yard-olds would beat him in a fight.

Tackling him is less than beating him in a fight and I think Heaven Carthon is in the suitable range. I go a bit higher than she did and say 36.

"I don't know if there is enough," Daniel Brunskill said. "I mean they might get lucky, he trips over one. But it'd take a lot. I'd say at least a few hundred."

# TITANS WR DEANDRE HOPKINS VOWS TO KEEP COLLEGE GRADUATION PROMISE TO HIS MOM

# BY JIM WYATT TENNESSEETITANS.COM SEPTEMBER 22, 2023

NASHVILLE – Receiver DeAndre Hopkins is committed to winning, and doing his part to help the Titans win in any way possible.

But the 11-year pro also made a commitment to his mother years ago, and he plans to follow through on that promise as well.

Hopkins is attending online, and virtual, classes at Clemson University after he recently reenrolled in school as a student.

"It's important because I come from a family where not a lot of people graduated," Hopkins said on Friday. "My father died when I was six months (old), and when I went to school that is something I promised my mom. ... I vowed that I'd make both of them proud, and graduate, and that's something I promised my mom that I would do, knowing that my father would want me to graduate college."

Hopkins left Clemson after the 2012 season to enter the NFL, and he was a first-round pick of the Houston Texans in the 2013 NFL Draft.

Recently, Hopkins decided to pick up where he left off.

Hopkins is working toward a degree in parks, recreation and tourism management.

"I always was interested in managing facilities," Hopkins said. "Before I came to Nashville, I always wanted to put on music festivals and country music festivals, growing up on country music. That was my interest, going into that degree."

Hopkins said his teacher is very understanding of his NFL schedule, so that helps. A five-time Pro Bowler, Hopkins also has a pretty understanding NFL coach in Mike Vrabel.

Titans coaches and trainers are working with Hopkins as he does his best to recover from the ankle injury he suffered in the season opener at New Orleans.

Hopkins didn't practice on Friday after being limited in Thursday's practice. Hopkins was a full participant in Wednesday's practice.

Hopkins didn't practice at all last week, but he ended up playing against the Chargers.

The Titans face the Browns in Cleveland on Sunday.

"I feel good," Hopkins said. "I feel good about everything going into this week. ... Me being, as you guys say, an old veteran player, I am just taking some time to kind of get healthy all the way. I wouldn't say it's the same as last week. I would just say Vrabel, (I'm) just trusting in Vrabel's plan."

Hopkins said the plan is for him to make the trip to Cleveland.

His status for Sunday is to be determined. Hopkins is officially listed as QUESTIONABLE for Sunday's game.

In two games this season, Hopkins has 11 catches for 105 yards.

"I've played a lot of ball, and missed very few games," Hopkins said. "I'm just trusting the plan, and just be ready to go out when my number is called."

# DEANDRE HOPKINS WILL LET HIS HANDS DO THE TALKING

# BY CLAY SKIPPER GQ.COM SEPTEMBER 7, 2023

It's just past 8:00 AM on a Sunday in August when DeAndre Hopkins glides into a meeting room at the Tennessee Titans' practice facility. He's cheerful, if a bit tired: the star wide receiver and his new teammates were in Minnesota last night for a preseason game, and didn't get back to Nashville until 2:30 AM. Coffee is summoned. along with cinnamon and honey. The honey comes in one of those adorable bear-shaped bottles, and all but disappears into the 10-inch vacuums that are Hopkins's hands. Once caffeinated, he ties his dreadlocks back behind his head, and begins to talk about the last several months. "This is probably one of the more exciting offseasons I've had," he says.

It has certainly been eventful, and for good reason: Entering his 11th season, Hopkins finds himself at perhaps the most critical point in his career. In May, the Arizona Cardinals, his former team, released him. He hit the NFL job market with one of the league's most dazzling LinkedIn pages: first among all active receivers in yards and receptions, and third in touchdowns. And there are those hands, hoovering up anything that gets even remotely close. Over the last three seasons, he has dropped just three of the 315 balls fired his way.

And yet, finding his next team was a protracted process. Hopkins is 31 now, entering his second decade in a league where the average career lasts about three years. On top of that, he's spent a good chunk of the last two seasons on the sideline, for injuries and for a suspension after failing a test for performance enhancing drugs. That left some teams a bit lukewarm on the idea of signing a free agent that, just a couple years ago, was one of the hottest receivers in the NFL. "There

were some teams that I had on my list that I gave them calls and they didn't give a call back," he says.

Don't get him wrong, he's happy to be in Tennessee—he just landed with a bit of extra motivation. "I'm very grateful for where I am, I think I made the best decision," he says. "But when you're a player and some people feel like they're great without you, and then you see what they have on paper, or you see what they do, you mark those games down, as a competitor. I can't wait to play' em and, honestly, try my best to crush they ass."

I ask if he'd like to be a bit more specific which teams he's talking about. He takes a long pause and a sip of his honeyed coffee, before repeating the question—as if he doesn't have the list memorized, or perhaps weighing whether or not he wants to stir things up.

"Detroit Lions, they didn't want me," he says, finally. "Dallas Cowboys didn't want me. Giants didn't want me. Shit. Who else ain't want me? San Fran ain't want me."

He relays this with a chuckle that carries more equanimity than bitterness. His words come low and slow in a slightly Southern lilt from his days growing up in the South Carolina country. Maybe it's because he's dressed down-white T-shirt, bright Titan-blue shorts, black socks, and navy blue slidesand a bit underslept, but Hopkins exudes calm. It's been hard-earned. His father died in a car accident when Hopkins was a baby. About ten years later, his mom was attacked by a woman who threw acid on her, an assault that put her in a coma and ultimately left her blind. That's always provided him a measure of perspective. Now he's rounding it out with experience. He has the benefit of having already played with something to prove after years spent already proving it. In 2020, he was traded by the Houston Texans, the team that drafted him in 2013. He was one of the best receivers in the NFL, and still seemed to be on his way up. The Texans sent him to the Cardinals

anyway, in exchange for a running back most considered to be on his way down. "It didn't hurt me, as much as it hurt them," Hopkins says, when I ask if that stung. (He's not wrong: the Texans have failed to win more than four games in any of the three seasons since they've traded Hopkins away.)

So today, he comes off as a guy not easily bothered, even in the midst of what was an uncertain—or, as he says, exciting—offseason. "I've never really been a person who got up or down too much about what's going on around me, like with football, because I know once I get on the field, my play is going to speak for itself," he says.

Be that as it may, sitting here, before the season, he has some things he'd like to say anyway: about what went wrong in Arizona, why he decided to join the Titans, and a message for the teams that he can't seem to reach by phone.

"I don't look at age, but it's some of the reason some teams might've passed up on me. Their #1 DB would have a hard time against me on the island," he says. What teams might've seen as age, Hopkins sees as experience, a backlog of routes run and balls caught that has him feeling pretty good about what he still has left in the tank: "It ain't too many people out there that can say honestly that they can lock me down, guard me for a full four quarters."

DeAndre Hopkins's hands have always stood out. As a kid, when people would shake his hand, they would comment on how big it was. In fifth or sixth grade, his aunt had to explain to him that he needed to be a bit gentler with the passes he was throwing to his rec basketball teammates—he had such a strong grip on the ball that his teammates couldn't catch the frozen ropes he was whipping their way. Eventually, of course, he turned to catching instead of throwing. Rob Moore, his new wide receivers coach at the Titans, said the first thing he noticed about him was how those hands "attack the football," giving

Hopkins a much larger range of reception than is available to most other people. "You see why he's a security blanket for a lot of quarterbacks," says Moore. "Because he has that knack for getting his hands on the football and completing the catch. Some guys can get to it but can't finish it."

That Hopkins does finish it is not just because of the whirlpools on the end of his arms. It's knowing how to properly deploy them, combining deft timing, elite body control, and fearless competitiveness. always felt like the tighter the coverage, the more open he was," says Mike Vrabel, who, in addition to being Hopkins's new coach at the Tennessee Titans, was defensive coordinator for the Houston Texans in 2017 and 2018, and so faced Hopkins in practice. "That didn't bother him. Guys on body, just hanging on him or close to him, is something that he would almost rather have. He would rather feel and know where they were, it felt like." Ryan Tannehill, the Titans quarterback, says the first pass he threw to his new teammate was a go-ball down the sideline in tight coverage. "I put the ball kind of high so he can go up and get it, and sure enough, he goes up and makes the play," he says. "He's a guy who can always create a little bit of space."

One of the other major attributes that helped separate Hopkins from more mortal receivers was his durability: he played in 132 of his first 134 career games. But in 2021, his second year in Arizona, that changed. First, an aggravated hamstring forced him to sit out three games in the middle of the season. In his second game back, he tore his MCL and missed the rest of the year. They were the first significant injuries of Hopkins's career. Then, ahead of last season, the league announced that Hopkins failed a test for performance enhancing drugs, which resulted in him being suspended for the first six games of 2022. (Hopkins maintains that he has no idea how ostarine, the substance he says he tested positive for, got into his system. "I didn't take the shit," he tells me.)

When he returned in the middle of last year, he played the remainder of the year and averaged nearly 80 yards per game, making him, once again, one of the top 10 receivers, production-wise. But all the time missed had done damage to Hopkins's reputation. Was his body breaking down? In 2021's annual NFL Top 100 preseason poll, a ranking of the top 100 players as voted on by fellow players, Hopkins was number eight, and the second receiver on the list. Ahead of this season, he had fallen to number ninety.

Hopkins has heard this talk, particularly with regard to his torn MCL. He points out that the tear happened not because his knee gave out, but because two guys landed on his leg. A "freakish accident," he calls it. "Of course you hear all the rumors, like, Oh, he's getting old, and stuff like that, but those injuries happen to people who are 20 or 21." Of course, it's easier to bounce back when you're 21 than when you're 31. Which is why Hopkins has grown newly obsessed with taking care of his body. In fact, he goes as far as calling his injuries a blessing. "I don't look at anything as a mistake," he says. "Obviously, God is telling me I need to do something different. That's just how I look at stuff, on a spiritual level." In this case, what God was telling him was that he needed to supplement what partially God-given—his was hands, his durability—with a better fitness and nutrition plan. For instance, he says it wasn't until Arizona that he got a chef, who started helping him rethink a pregame meal routine that, back when he was with the Texans, was not always as stellar as his play.

"Being in Houston, there's so much food and it's so accessible," he says. "If you don't really have a strong will, or a chef, how would you know not to go to Mastro's and get you whatever steak you wanted?" He remembers one game day morning in particular when, feeling like shit after taking down a Texas-sized serving of red meat the night before, he went to stadium early to try and

sweat it out in the steam room. All that did was give him cramps when the game started. "I didn't understand you can't just drink water when you get out of the steam, you gotta drink salt and potassium," he says. Though he laughs at the memory, his point is a powerful one: Hopkins has always been elite because of his in-game ability to control his body in tight spaces, but he's learning more and more about how to take care of it before he even puts on his pads.

So he applied the same logic to his training. After his MCL surgery, he looked for the best trainer he could find, and got connected to Nicholas Hill at Exos, a strength and speed coach who has worked closely with other NFL stars like Odell Beckham, Jr., and Saguon Barkley. Up until then, Hopkins says he relied mostly on his natural athleticism. "I'm from the country, so I go run some hills and lift some weights, and I'm good, you know?" he says. Hill introduced him to track-based work, incorporating exercises that taught Hopkins new about acceleration, things mechanics, and body positions and angles. Think about that for a second: Hopkins racked up more than 11,000 receiving yards before he knew how to train for speed. "He's building strength that he didn't have before," says Hill. "He's getting better at 31 years old, which is a scary thought."

Hopkins agrees. "This is probably the best shape I've been in physically since I've been playing, since I came into the NFL from college," he says, before acknowledging that most older players tend to say that. "But I feel like my training and my body hasnot changed, but adjusted to my training routine and my eating habits. I feel healthier after practice." On top of that, he has the type of veteran savvy that only comes through experience. Last year, he performed well in a rather disappointing situation in Arizona, playing for a team that cycled through four quarterbacks, and finished the season on a serious losing skid. "I still thrived in the

offense with a lot going on outside the game of football," he says. "That's not just being smart or good. That's being mentally strong as well."

A testament to this mental strength: Hopkins's NFL-topping 11,298 career receiving yards have come while playing for thirteen different starting quarterbacks. The fact that he has thrived in an 11-year game of quarterback musical chairs speaks to Hopkins's mindset, a balance of acceptance and positivity, and an ability to find opportunity no matter the external circumstance. It's something Hill saw early on during his work with Hopkins, when the PED suspension came down. "He was like. I want to use this time. I don't want to waste it," he remembers. "He was very positive about it: It is what it is, there's nothing we can do about it, let's take advantage of this additional time." It's that type of ease that anchored Hopkins during a chaotic offseason, and that has him feeling confident in learning yet another offensive system. "I didn't mind not knowing where I would land up," he says. "To me, I was like, that's longer I can be in the gym. That's longer I can go work and craft. I don't mind at all, cause I know the work I put in the offseason, it'll show anywhere I go."

When Hopkins was released by the Cardinals, he immediately became one of the more intriguing stories of the NFL offseason. Because he had been stuck on those mostly underperforming teams with that carousel of mediocre quarterbacks, people couldn't help but wonder: Would we see an all-time receiver land at a place where he might run down a Super Bowl ring before his career is over?

Hopkins believes that the 2021 Cardinals team he was on, during the season he got injured, had a shot, referring to that year as "our Super Bowl year in Arizona." They were 7-1 when the hamstring first sidelined him. They lost five of their next nine games, and then lost in the first round of the playoffs. Then came the 4-13 finish last year and

Hopkins's release from the team. I ask him what went wrong. He takes a long pause, considering. "I feel like we stopped having faith in each other, as a team," he says. "I feel like if the trust isn't there, it's hard to win games."

Hopkins says that as soon as he saw the Titans practice, he recognized a different kind of work ethic, one he hadn't seen on past teams. "I wouldn't say it's because of Arizona, the reason I came here, to have that 360 switch, but I would say it was definitely part of my decision to be somewhere that did have a winning culture, or a fighting culture."

One of the big reasons for that type of culture is head coach Mike Vrabel, who spent eight of his 14 NFL seasons playing linebacker at the New England Patriots for the ultimate culture-builder Bill Belichick (the two won three Super Bowls together).

"What I love about Vrabel is that he keeps it real with you," Hopkins says. "He doesn't care who you are."

Case in point: After Vrabel left his defensive coordinator position at the Texans to take the Titans head coaching job after the 2018 season, he saw a clip of Hopkins dropping a pass against the Colts. Hopkins received a postgame text from his former coach. Why didn't you catch that? That ain't you, Hopkins remembers it saying. Or take a more recent example. "From the second day I got here, he called me out in a team meeting about a play that I fucked up on," says Hopkins. "I was like, damn, it's only been one day. I'm over here thinking I'm good, I made a couple plays. We get in the team meeting, and he called me out." Hopkins can't remember that happening since the very beginning of his career. "I was like, okay, this is a different standard of football, and I like this," he says. "This is how you win."

Except, last year, the Titans struggled to win, losing their last seven games to finish 7-10. If his motivation was only about winning,

it might've made more sense for Hopkins to sign with the Kansas City Chiefs or the Buffalo Bills, two of the other three teams (along with the New England Patriots) that he says did call him. The Chiefs won the Super Bowl last year, the Bills are a serious threat to make it there this year, and both teams have generationally good quarterbacks.

But those teams wouldn't pay Hopkins what he thought he was worth. "You have to know your value and have some level of respect for who you are as a human being," he says. "Is the possibility of you going somewhere who is a Super Bowl-caliber team, on paper, is that worth you being paid minimum? It doesn't add up."

So he signed a two-year, \$26 million deal with a team that he feels is, like him, being overlooked. He points to the fact that the Titans, reduced to using their third-string quarterback, were still one game away from making the playoffs last year. Plus, every other year during Vrabel's five-year tenure has been a winning one, and includes two division titles and one AFC championship appearance. "I feel like the Titans have a chance to win the Super Bowl, and they've shown that, over the past couple years," he says. "There's not many teams that can say that they just ran over the Titans." Though, as Hopkins has learned, NFL fans tend to have a short memory, particularly when recent struggles cloud past success. "A lot of people have written them off, like they've written me off," he

If Hopkins has played long enough to know his worth, he's also played long enough to know not to tie all of it up in football. "You cannot just try to be a football player," says Hopkins. "You can't let that consume who you are, because you'll get lost."

Look no further than the ink on his body to spot the symbols for some of the other things he cares about deeply: a peace symbol on the back of his left hand; a Buddha on the inside of his right forearm; the hieroglyphic symbols for "family" on the side of his head; a portrait of his mom and dad on the inside of his biceps. His family and his spirituality have managed to give him a measure of peace: "I do understand that life is like a cycle, and you choose your happiness," he says. "Even as a kid, I always took a positive aspect to certain negative things."

He points to his father's death and his mom's assault.

"Was I mad before? As a kid? Yeah, I used to be very angry, because I used to be very confused about not having a father," he says. He used to struggle with the fact that other kids would have their mom and dad at their games, and Hopkins might only have an aunt. "As I got older, I just realized my mom is working two jobs, trying to take care of four kids. What happened to my dad, it's like, shit, I can't do nothing about it. I can only try to, as I got older, be the man in the household that he'd want me to be."

This is the mentality that allows Hopkins to see his injuries as a blessing, his suspension as an opportunity, and, this offseason, to let go of any grudges. "My mom forgave the woman who threw acid on her and left her blind. Me seeing that and having someone like that in my life, it's hard for me to sit there and be mad about a football team trading me, or someone not wanting me for my abilities. It's like, do I care? Yeah. But, shit is that like the end-all, be-all? No, life goes on."

The next big chapter of that life officially starts this weekend, in New Orleans, when Hopkins will first take the field as a Titan and answer the questions that have been following him the last couple of years. The league will be paying close attention, especially, perhaps, those teams that weren't sure if he still has the juice. I ask Hopkins what the teams that passed on him should know. What did the Titans get that they all missed out on?

"Man, shit, you ask the people around this building, since I been

here, what they got?" he says. "That's a wolf. Not a dog. Wolves eat dogs. You feel me? They got a wolf."

#### DEANDRE HOPKINS

DEANDRE HOPKINS IS HAPPY TO MAKE THE SPECTACULAR FEEL NORMAL FOR TENNESSEE TITANS FOOTBALL

BY NICK SUSS

#### NASHVILLE TENNESSEAN

#### JULY 29, 2023

Just because it's new for the Tennessee Titans doesn't mean it's new for DeAndre Hopkins.

Hopkins generated headlines and fanfare with a highlight catch over cornerback Kristian Fulton at Titans training camp Friday, picking a contested ball out of the air and muscling his way to the ground through Fulton. To Titans fans, it's the kind of play that energizes an offense that desperately needed a top-tier pass catching threat.

To Hopkins, it's a weekday.

"I've been doing that since I've been at Clemson, so obviously now you guys get to see it," Hopkins said Saturday. "It's what I've been doing since I've been playing football. Obviously Ryan (Tannehill) trusts me to just put the ball up in the air and for me to come down with it. Hopefully we can keep doing that to build that rapport."

Hopkins said he hasn't had a problem feeling like himself through three days of practice, even after a bizarre offseason that saw him released by the Arizona Cardinals in May and unsigned into July. He didn't officially sign with the Titans until two days before training camp opened, but that didn't stop him from staying in shape and honing his skills; Titans coach Mike Vrabel said he has been pleased with Hopkins' conditioning.

Heading into his 11th year as a pro, Hopkins is once again adjusting to life with a new quarterback. He said he and Tannehill still have things to work on but they have been able to "put a lot together" in their quest to build chemistry. That manifested early, with Tannehill completing passes to Hopkins in team periods on both of the first two practice days.

Hopkins has been impressed with second-year receiver Treylon Burks, complimenting him for his willingness to seek out and even demand extra practice reps to work specific routes. And he said he thinks backup quarterbacks Malik Willis and Will Levis are getting better and putting the work in to be NFL passers.

But mostly, Hopkins is just sliding into his new role. He's wearing No. 10, just as he did in Houston and Arizona. Not that there was any conflict about that. He said he didn't have to petition or give any huge payout to get the number, which he says he has always worn in honor of an unlikely idol of his.

"(Lionel) Messi was one of my favorite athletes," Hopkins said. "Just being a soccer fan, I always felt like if I had a chance, I wanted to put some respect to Messi."

### HOPKINS SAYS HENRY PLAYED BIG FACTOR IN CHOOSING TITANS

#### BY JOHN GLENNON NASHVILLE POST

JULY 25, 2023

The value of an NFL running back may be falling these days.

But Titans wide receiver DeAndre Hopkins said the team's prized back, Derrick Henry, proved quite a draw in Hopkins' decision to sign with Tennessee.

Hopkins envisions his role in the passing game, combined with the threat of Henry on the ground, as playing complementary roles in helping to improve a Titans offense that finished 30th in average yards per game and 28th in average points per game last season.

"Derrick played a big factor in me coming here," said Hopkins, who signed a two-year, \$26 million deal with the team. "I always wanted to be part of an offense that had a great run game. I know that helps my job, and I know it's going to help his job having someone like me out there, I think. We'll see."

Arizona had a top-10 run offense in each of Hopkins' first two seasons there, but the Cardinals tailed off in 2022, finishing 22nd at just 110.2 yards per contest.

The Titans, of course, have been one of the NFL's most run-heavy teams under Titans coach Mike Vrabel, who has made extensive use of Henry. The three-time Pro Bowl back has totaled 4,657 yards and 56 touchdowns over the past four seasons.

Henry's topped 1,000 yards in four of his last five seasons, falling just 63 yards short of the mark in 2021 when he played only eight games.

Hopkins has played on the same team as three runners, all in Houston, who've topped 1,000 yards in the past — Carlos Hyde (1,070 yards in 2019), Lamar Miller (1,073 yards in 2016) and Arian Foster (1,246 in 2014).

He spoke of Henry in a different light.

"I've played with Arian Foster," Hopkins said. "I've played with some great running backs, but Derrick Henry is definitely by far one of the best running backs that I will be able to have a chance to play with. I think that won't just help us, but the team as well. So Derrick Henry being here played a very big part in me coming here."

The value of an NFL running back is a hot topic these days.

One of the league's top backs, Dalvin Cook, was cut by Minnesota during the offseason. Another, Cincinnati's Joe Mixon, took a pay cut. Three other high-quality backs — the New York Giants' Saquon Barkley, Dallas' Tony Pollard and Las Vegas' Josh Jacobs — were stymied in their efforts to get long-term deals.

Hopkins doesn't agree with the trend, which could affect Henry, who is going into the final year of his contract.

"Without a great running back, or without a good running back, the pass game is very hard to establish," Hopkins said. "I've played a lot of football. You've got to establish the run first. I think those guys are very important to the game of football.

"Obviously I see what's going on, not a fan of it. But you know, that's not my decision. Only thing I can do is go out there and do my job. But having a good running back on the team, it definitely helps win games, for sure."

"That's one of the guys that I'm excited to work with and to see and know how he plays."

As he prepares for his fourth NFL season, Adoreé Jackson remains connected to track and field. He said he is disappointed that he won't get to see some of his former teammates compete at the Olympics this summer (in March, the 2020 Games were postponed a year due to the COVID-19 pandemic).

But he knows he has at least one new teammate with whom he can commiserate, and about whom he already has drawn conclusions.

"I know it's not easy to run track," Adoreé Jackson said. "So, for him to do that and play football, I understand what type of player and where he is."

#### AMANI HOOKER

# TITANS SAFETY AMANI HOOKER THANKFUL FOR CONTRACT EXTENSION WITH THE TEAM

# BY JIM WYATT TENNESSEETITANS.COM SEPTEMBER 9, 2022

NASHVILLE – The Titans on Friday agreed to terms on a multiyear contract extension with safety Amani Hooker.

After practice on Friday, Hooker said he's thankful for several reasons.

"It means a lot," Hooker said. "It shows how much the Titans believe in me and trust me, and I have that same trust and confidence in them. I am just going to do my job to make sure I can help this team win and help them win a Super Bowl."

Hooker said he called his parents when the deal became official.

Growing up, Hooker recalled cutting grass, walking dogs, and working a construction job to make money. Hooker said he knew after two days the construction job wasn't for him.

The NFL has worked out well for Hooker and his family.

"My parents, they were with me when I was in little league and they knew my dream when I was in kindergarten," Hooker said. "For them to see where I am at today, I know they are very proud of me, and I wouldn't be here without them.

"Growing up, the dream was for me to get to the NFL, and it was also my dream to stay in the NFL and be able to provide for my family. Being able to do that is a blessing from God."

Hooker, heading into his fourth season, has played in 44 games, with 15 starts, for the Titans since being picked in the fourth round of the 2019 NFL Draft.

Over the years, Hooker has developed into a key player on the team's defense.

In 2021, Hooker started 12 games and finished the year with 62 tackles, and an interception. Hooker also added an interception on the team's playoff contest against the Bengals.

Hooker had a team-high four interceptions in 2020.

In three seasons, Hooker has recorded 119 tackles, five interceptions, 12 passes defensed and a forced fumble.

With five career interceptions, Hooker is tied with Juan Thornhill for the third-most among safeties from the 2019 draft class, behind only Darnell Savage Jr. (eight) and Taylor Rapp (seven). From 2020 to 2021, only 11 NFL safeties had more interceptions than Hooker.

Hooker, whose contract was set to expire after the 2022 season before the extension, said the thought of playing alongside veteran safety Kevin Byard long-term is key.

"It is definitely a blessing," Hooker said of Byard. "Watching KB and how he is around the building, I wanted to mimic that because I've seen the success that he had off the field, and on the field as well.

"We have been together for four years, and we're about to be together for another four right now. So we're going to be able to be on the same page and be able to make plays and we'll be the best we can be."

The Titans kick off the 2022 season against the New York Giants on Sunday at Nissan Stadium.

# BYARD SAYS HOOKER HAS FOLLOWED PROPER PATH TO LEADERSHIP

# BY MICHAEL HOGAN SI.COM JUNE 3, 2021

Amani Hooker figures to make a bigger impact in more than one way this season.

First, the Tennessee Titans safety figures to be a full-time starter for the first time in his career after the team released veteran Kenny Vaccaro as part of a secondary overhaul in March.

He also hopes to be more of a leader for the defensive unit.

And nobody knows how to properly establish leadership than the man he will be playing beside in the defensive backfield this season, Kevin Byard, who has been a team captain in each of the past two seasons.

In order to become a good leader, Byard said, one must first be a good follower. And Hooker has done that well over his first two NFL seasons.

"I think Amani has been a great follower since he's been here," Byard said. "Watching me and (Vaccaro), or just watching any of the veteran guys and learning from them, learning how to be a pro."

A third-round pick out of Middle Tennessee State in 2016, that's exactly how Byard became one of the Titans' most prominent voices in the locker room, for both on and off-field matters.

The Pro Bowler and All-Pro observed and learned from the likes of defensive back Jason McCourty and linebacker Brian Orapko.

Not only would Byard listen to what veterans had to say on a daily basis, but he paid close attention to the smallest of details. In the NFL, of course, doing the "little things" matters most.

"One thing that I did when I first got into the league was I looked at the parking lot," Byard said. "When I got there in the morning, I was looking at cars ... what car is here early in the morning? Okay, this guy here. I was asking Jason, 'Hey, what time are you getting here in the morning? Why are you coming here so early?" They were getting rehab or doing the little things."

A fourth-round pick out of Iowa in 2019, Hooker's ascension to a more significant role on the defense started last season. His snaps with the defense increased, and when Vaccaro missed three games due to a lingering concussion, Hooker was called upon to start.

He finished tied for the team lead in interceptions with four and second in passes defended eight while also making 51 total tackles. All of those marks are career-highs.

Entering the 2021 season, Hooker is in a position to evolve as a leader for many reasons. Many younger players will fill the secondary after numerous moves in free agency and the NFL Draft.

But most importantly, he's taken after many veterans over his first two seasons, including Byard.

"He's into that role where he's out there playing, he's out there being more vocal, making calls and checks. That's the start of it," Byard said. "Going out there being sure of yourself, knowing what you need to do. When you assure yourself and know what you need to do, you can coach another guy up. I think he's been doing pretty great at that.

"I think we're going to be pretty good running mates this year."

# TIM KELLY IS TITANS' HOPE FOR A BETTER 2023, BUT IT'S KATIE KELLY WHO IS 'TOUGH AS HELL'

# BY JOE REXRODE THE ATHLETIC SEPTEMBER 7, 2023

NASHVILLE, Tenn. — Tim Kelly's office at Tennessee Titans headquarters is one big dry-erase board, a multi-wall collection of scribbled plays in various colors of marker, as expected as telescopes in the office of an astronomer.

Most of those doodles will come and go, but one will remain untouched. It's to the far left, by the window that looks onto the practice fields at St. Thomas Sports Park. "One In Take A Win" is the name of this play, and the squiggly lines indicate an inside run. The key to success, though, is rooted in something any offensive coordinator will tell you: This is a numbers game.

Aspiring OC Norah Kelly, age 8, made a salient point to her father as she was putting it on the board. If you can smuggle one extra player onto the field than your opponent has, how can you be stopped? When Norah watches the sport, as she does voraciously, and a team gets a penalty for too many men on the field ...

"She says, 'They're trying my play but they aren't sneaky enough,'" said Kelly, whose family includes wife Katie and 6-year-old daughter Ouinn.

Quinn is the art enthusiast, an intricate Titans helmet among her contributions to Dad's dry-erase board. The Kelly girls are all over this workspace. And a big part of why it's in Nashville.

The Titans are counting on the 37-year-old Kelly to revive what was one of the worst offenses in the NFL in 2022. If he does, this could be a surprise team in 2023. He might have taken the controls much earlier, but the Houston Texans

blocked Mike Vrabel's attempt to interview Kelly for the OC job in January of 2021 after Arthur Smith left Tennessee to become head coach of the Atlanta Falcons.

Read: Jalen Hurts, Bijan Robinson and creamsicles highlight our NFL staff poll

The Texans wanted to keep Kelly even though they were between head coaches. They fired the next head coach, David Culley, Kelly and the rest of the staff after the 4-13 season of 2021. Kelly soon had job offers, including one to be the Titans' pass game coordinator under OC Todd Downing. And this is where family dictated a football decision.

"Two other teams were on the table and I was like, 'No, I want to go be with Vrabel,'" Katie said. "This was very intentional, to be around people you trust and care about year-round. This is a bottom-line business, but at the end of the day, it's about who you're battling with. And these people, they know our story. They know my issues."

The Vrabels were right there with the Kellys in 2017 in Houston.

"The year I almost died," Katie said.

'This offense gives you the answers'

Shane McGregor had seen Bill O'Brien once, on TV, engaged in a screaming match with Tom Brady. That was a few weeks before Penn State announced O'Brien as its head football coach in January of 2012, replacing Joe Paterno, who was fired amid the Jerry Sandusky child sex abuse scandal. McGregor and his Penn State teammates who remained with the program were about to transition from months of unrest to an immersive football education.

The Patriots offense, even the scaled-down version O'Brien was installing, was a revelation.

"I mean, that spring we learned an offense by watching Tom Brady and the Pats," said McGregor, a senior walk-on and third-string quarterback for those Nittany Lions. "Football had been a game I played, but that made it more like an art or science to study. It was almost, like, liberating. It was fascinating, especially for a quarterback. Realizing how you can use your mind to control a game."

O'Brien liked to tell his players that he was "addicted to football" — that while they were home playing video games or out with their friends or girlfriends, he was home thinking about what to dial up on a third-and-8.

"That happened for me," said McGregor, to the point that he was hired as head football coach of his high school alma mater, Central Cambria High in Ebensburg, Pa., at age 27.

It happened for Charles London, who had worked with O'Brien at Duke, coached running backs for him at Penn State and with the Houston Texans, and is now Titans pass game coordinator/quarterbacks coach.

"This offense gives you the answers," London said.

It happened for Kelly, too. His arrival in State College in 2012 as a 25-year-old grad assistant for the defensive line transformed his career.

"A football addict? Yeah," Kelly said. "That would be accurate. It's a gift and a curse."

He grew up in Chicago Heights, Ill., about 30 miles south of Chicago. Younger brother Dennis, an 11-year NFL offensive tackle — including a stint with the Titans from 2016 to 2020 — recalled Tim's initiative (cold-calling a travel baseball coach to get a tryout at age 10) and extreme competitiveness (turning off video games and running upstairs if he was losing).

Mike and Geri Kelly had four kids, one girl and three boys, with Tim and Dennis in the middle. This was a football family with big gatherings on Sundays for Bears games. Mike painted the field — he once tried the Vols checkerboard look in the end zones — and worked the chains for the boys' little league games. All excelled in high school.

Tim Kelly did not have NFL talent, but he was a four-year starter at defensive tackle. two-time academic all-district honoree and senior captain for the Eastern Illinois Panthers. He volunteered as a coach during the spring of his senior year, loved it and went from there to a GA post at Illinois Wesleyan. Then he got a paying gig, in 2010 as defensive coordinator at Division II Minnesota State Moorhead.

It did not go well.

"We were awful," Kelly said, but that's where he met Katie Anderson.

A nursing student at the University of North Dakota, Katie had played volleyball at Minnesota State Moorhead. Her brother was the football team's strength coach and her mother was an assistant athletic director. Katie had also worked as a nanny for one of the coaches and wondered how his wife tolerated the hours of a football coach.

She would soon know that life. She dated Kelly long distance after the staff was let go — he still likes to joke that his mother-in-law fired him — and he moved on to be a GA at Ball State. Ball State's offensive line coach was John Strollo. He had worked with O'Brien years earlier at Duke, was hired by O'Brien to be Penn State's tight ends coach after the 2011 season, and recommended Kelly to O'Brien as a GA candidate.

#### **ADVERTISEMENT**

Ball State offensive coordinator Joey Lynch, now Vanderbilt's offensive coordinator, did an all-night cram session with Kelly on offensive line and tight end techniques before his interview at Penn State, because Kelly thought he was going to be on the offensive side of the ball. When he found out

he'd be a GA for defensive line coach Larry Johnson, he sighed in relief

But after two seasons of those crazy GA hours and a small stipend in return — living with Katie, who was supporting the couple with her nursing job — Kelly got his break, on the other side of the ball. He had become fascinated with an offense that was dictated by the skills of the players running it and gave those players more control on the field than any other he had seen.

O'Brien was leaving for the Houston Texans. He was putting together a staff that would include Vrabel as linebackers coach. He wanted Kelly to come along as an offensive quality control coach. O'Brien told Kelly that, the way he saw the game, he had a future on offense. This meant a salary of six figures. And crazier hours.

"I walked in and there was a playbook and it was about this big," Kelly said, holding his hands apart to suggest a publication right around a foot thick. "And it was like, 'Good luck.' It sucked. It was the hardest thing I've ever done. But it kind of Mr. Miyagi'd you. You're sitting there and have to go back and see what that run concept is, see what that run is, that protection. By the end of the season, you're like, 'Oh. I know this entire offense."

He and Katie also were married in 2014, though the new gig did not leave him much time to help with that.

As Kelly sat in his office Friday afternoon, reflecting on those times, Vrabel walked in and said: "Let's wrap it up."

He was talking about the workday for Titans coaches, and in Vrabel's terms, Kelly is the head coach of the offense. Kelly sent texts to the offensive coaches telling them to head home to their families.

Football coaching is an enemy of work/life balance — McGregor resigned after last season, he said, because he still wants to travel and

have time for other things in his life — but Vrabel tries to find some. His offensive coordinator's family helps illustrate why.

A turn for the worse

The inherent absence of balance in this world explains why so many people were downplaying the way Katie was feeling in 2017. Of course, she was exhausted. She had baby Quinn and 2-year-old Norah at home.

Quinn had been born prematurely and had underdeveloped lungs, so she was in intensive care for a week after birth. O'Brien sent Kelly — who had moved up to Texans tight ends coach by then — away from work and to the hospital until she was able to come home. Mike and Jen Vrabel watched Norah. That meant a lot to the family.

Quinn got stronger quickly. Katie kept feeling worse. This was a college athlete, a runner — London recalled running a half-marathon with Katie and Tim in Beaumont, Texas, and Katie "kicking our butts" — who had no energy.

But that can be the life of a coach's spouse with young kids. Even the bloody stools could be explained away by post-partum hemorrhoids.

"Everyone had an answer of why this was normal," she said. "So I just kept going. You tell yourself, 'This is just what we do, keep going, keep going."

The exhaustion, headaches and weight loss were concerning. The bloody stools got thicker while the family was in Fargo, N.D., visiting her parents. Tim insisted they go to an urgent care facility. She was told she had "something major going on," and colon cancer was feared initially.

Weeks later, in August back in Houston, she finally got a diagnosis of severe ulcerative colitis, a bowel disease that causes inflammation and ulcers in the digestive tract. There was no telling if it was newly developed or had just been dormant in Katie. There's no cure, but it can be managed with treatment.

That got started in tandem with the 2017 football season. Katie would need to remove gluten and alcohol from her diet. She would need a regular concoction of medicine. There was comfort in a diagnosis and plan as the grind of fall got going.

But Katie wasn't feeling better. She was so visibly miserable one day that two of her friends insisted on taking her to an urgent care in Houston. She resisted at first, then relented. Moments after arriving, she was being rushed by ambulance to the hospital. Tim raced from the Texans facility to join her.

"They couldn't break her fever," he said.

"I had no blood pressure," Katie said. "I was given epinephrine in the ambulance to keep me alive."

She had experienced a "cytokine storm," doctors would tell her later, the result of her immune system responding too aggressively to her condition. Weeks in the hospital and a stool transplant would follow. One medication gave her drug-induced Lupus and had to be discontinued. The trial and error perpetuated the exhaustion.

"She's tough as hell," Kelly said of his wife.

"It was all very scary," Geri Kelly said. "But Katie, she dealt with it like a champ."

Infusions of Entyvio, an antibody medication, started to restore Katie's health. That's a permanent solution, every six weeks, with a couple of days of fatigue after each infusion as the primary drawback. The Kellys got through the crisis OK, with help from their football family. Then came another.

In August of 2018, Mike Kelly went in for a knee replacement and was given a clean bill of health otherwise. In October, he wasn't feeling well and went in. A scan showed cancer spreading aggressively in his bones, liver and lungs. He had weeks to live. He was 68

Those were the years of the boys opposing each other as AFC South rivals. Mike and Gerry just rooted for each team's offense when the Texans and Titans played. Tim had his usual postgame FaceTime call with his dad after a Dec. 9 loss to the Colts, knowing his father wasn't doing well.

He got a call around 11 p.m. that an ambulance had taken Mike to the hospital. He got a call around 3 a.m. that he had passed away. He walked into the Texans facility at 5 a.m., as usual on a Monday.

"If you're here this afternoon," O'Brien said to Kelly, "I'm going to fire you."

Vrabel dispatched Dennis to Chicago as well, and the brothers and their families were on hand for Mike's wake and funeral. Then it was back to Houston and Nashville to prepare for the Jets and Giants, respectively. Both teams played in New Jersey that weekend. Both won.

"Right back to work for both of them," Geri said. "That's exactly what Mike would have wanted."

A few weeks later, O'Brien promoted Kelly to offensive coordinator, making him one of the youngest in the league at 33. O'Brien told reporters of the move: "Timmy's had a lot of input into what we do. He's had a big part of the process and he's ready for the challenge."

Family time

Grandpa Mike's spaghetti is the favorite dish in the Kelly household these days, and it has undergone changes since Mike Kelly used to make it for his kids — amid jokes about an Irish family going with spaghetti as a staple. Tim weaved in mushrooms to the recipe at some point, despite complaints from his

father about "adding a fungus." And it is, of course, gluten-free now.

"Take some yellow onions and dice them, chop the mushrooms, add butter, olive oil, tomato paste, tomato puree," Kelly said. "Salt, pepper, fresh green peppers. Simmer that. Then the meatballs. Then the Italian sausage. And then we're rolling."

It's a tribute to a man Norah has some very early memories of, and it's far from the only play in Kelly's playbook. Cooking is something he loves and has embraced as a family duty, especially because he likes to find new things that Katie can eat and actually likes. He won't be making any of Norah's softball games this fall. But it's about being "totally present" when he is home, a common refrain among coaches.

"I know coaches work," he said, "but ... what about how much she works? When does she get to turn it off?"

Starting Sunday at New Orleans, Kelly will try to fry up some offense for a team that finished 28th in scoring and 30th in total offense last season, firing Downing when it was over. That led to the promotion of Kelly, with Vrabel calling him "the perfect fit" and saying of an offense that was fourth in scoring and second in total offense in 2020 under Smith: "I don't think everything is broken."

It's different now, though. This is the Erhardt-Perkins offense, named after Ron Erhardt and Ray Perkins from when they were offensive assistants with the Patriots in the 1970s. But the only thing that's passed down from that time is the nomenclature. Kelly pointed to the Bill Belichick era, transitioning to a three-wide offense with Air Raid concepts and Randy Moss at receiver, then to a two-tight end base when Rob Gronkowski and Aaron Hernandez were added. That's the point.

One of the most impactful football meetings of Kelly's career was early in his time at Penn State when O'Brien said it's not about plugging players into specific plays, it's about figuring out what your specific guys do well and designing to that.

"That was the first time it was like, 'Oh,'" Kelly said.

More than the modern West Coast offense that was in place in Vrabel's first five seasons, this offense is "totally quarterback-driven," London said. The quarterback, not the center, calls protections. The quarterback doesn't just have one alternative play he can check into, he has a large menu.

"Some new concepts, new protections, new ideas we haven't had in the past," Tannehill said Wednesday.

"It's more players' decisions, we're getting to react to defenses and make high-speed decisions on the field," said receiver Chris Moore, who was with Kelly in Houston in 2021. "Whereas some offenses I've been in, like, you just run the route, run it the way it is on paper. This is much more reacting to what you see."

Kelly said he has changed, too. His largely successful tenure in Houston saw O'Brien give him play-calling duties in 2020, and he said a 42-36 overtime loss at Tennessee — with Jeff Simmons batting away a two-point pass that would have sealed the game — gave him confidence. He's better at not letting bad plays fester, he said. And at delegating.

"Hands down the biggest change I've made over the past couple years is, like, it's OK to let guys do their jobs," Kelly said. "They don't need me in front of the room every single day, talking about every single subject. I presented everything in '21, and I'm not doing that this year."

London has third downs. Tight ends coach Tony Dews has the red zone. Run game coordinator/running backs coach Justin Outten — Denver's OC last season — has added run concepts to Kelly's scheme. Between that and last

season working in the previous offense, Kelly said it's fair to call this a "hybrid offense." He wanted to retain the physical, Derrick Henry-led identity that he saw beat the Texans so many times.

Titans center Aaron Brewer said Kelly is "like a guru back there" calling plays. Right guard Daniel Brunskill called him "Kyle-esque" — as in, Kyle Shanahan, playcalling whiz and coach of the 49ers teams that included Brunskill from 2019-22. By that, he meant Kelly's ability to explain plays to the Titans from a global perspective. And his work ethic.

"That's what makes Kyle a genius," Brunskill said. "The hard work."

That eats at the time in a day. But Kelly finds it when he can. The whole family attended the preseason game at Minnesota, and Vrabel came to the sideline and found Norah and Quinn.

Titans coach Mike Vrabel has a big hug for Quinn Kelly at the Aug. 19 preseason game in Minnesota. (Courtesy of the Kelly family)

"He made Norah feel like she's seen, like she's a part of it," Katie said. "I can't tell you how much of a difference that makes."

It doesn't mean Vrabel will be approving "One In Take A Win" anytime soon. But there's a comfort, a history, that made Nashville the right choice for the Kellys. That matters. As does the first thing Norah told Grandma Geri about Vrabel when she found out she'd be rejoining him: "Coach Mike, he gives out the big candy bars on Halloween."

TITANS ELEVATE TIM KELLY TO OFFENSIVE COORDINATOR WHILE MAKING SEVERAL NEW ADDITIONS, AND CHANGES

# BY JIM WYATT TITANS ONLINE FEBRUARY 8, 2023

Titans head coach Mike Vrabel has made a number of moves on his coaching staff, including promotions and new hires.

Among them: Tim Kelly has been elevated to Offensive Coordinator, a year after joining the staff as the team's Passing Game Coordinator.

Also on Tuesday, the team announced these additions to the coaching staff:

- -Charles London has been hired as Pass Game Coordinator/Quarterbacks.
- -Chris Harris has been hired as Defensive Pass Game Coordinator/Cornerbacks.
- -Lori Locust has been hired as Defensive Quality Control.
- -Justin Hamilton has been hired as Defensive Quality Control.

The following coaches remain on the staff with new responsibilities:

- -Jason Houghtaling is now the team's new offensive line coach. He replaces Keith Carter, who was not retained.
- -Luke Steckel is now the team's Run Game Analyst. Steckel previously served as tight ends coach.
- -Pat O'Hara is now the team's Pass Game Analyst. O'Hara previously served as quarterbacks coach.
- -Tony Dews is now the team's Tight Ends coach. Dews served previously as Running Backs coach, and that position still needs to be filled.

Vrabel is expected to be available via zoom later today to discuss the new additions/changes on his staff.

The most notable one is Vrabel's decision to promote Kelly to offensive coordinator, where he replaces Todd Downing, who was not retained after last season.

Prior to joining the Titans as Passing Game Coordinator last year, Kelly spent eight seasons (2014-21) with the Houston Texans in a variety of roles, including Offensive Coordinator (2019-21), Tight Ends (2017-18), Assistant Offensive Line (2016) and Offensive Quality Control (2014-16).

Offensive As the Texans Coordinator in 2021, Kelly guided quarterback Davis Mills to a franchise rookie record for passing yards, ranked second among NFL rookies in passer rating and led all NFL quarterbacks in red zone passer rating (116.8). Wide receiver Brandon Cooks also set a career high with 90 receptions. In 2020, quarterback Deshaun Watson led the NFL in passing yards (4,823) and yards per attempt (8.9), while ranking second in passer rating (112.4) and third in completion percentage (70.2%). While with the Texans, the team captured four AFC South division titles.

London joins the Titans after two seasons (2021-22) with the Falcons as their Quarterback coach. Last year, London worked with rookie quarterback Desmond Ridder, who started the final four games of the season and posted a quarterback rating of 86.4 with each game seeing a higher rating than the previous game. As an offense, the Falcons ranked 10th on third down and 14th in the red zone.

Prior to joining the Falcons, London spent three seasons (2018-20) as the Running Backs Coach for Chicago. During his time with the Bears, he worked with a trio of running backs who reached 1,000 scrimmage yards in at least one season – Jordan Howard (2018), Tarik Cohen (2018) and David Montgomery (2019 and 2020). Cohen and Montgomery

posted career-high rushing totals under his tutelage. London spent four seasons (2014-17) with Houston as their Running Backs Coach.

London spent two season (2012-13) the Running coach/Recruiting Coordinator at Penn State under Head Coach Bill O'Brien. In 2011, London served as an Offensive Assistant/Quality Control coach for the Titans in Mike Munchak's first season as head coach. He was a pro scout for Philadelphia in 2010 and was a Quality Control coach on offense for Chicago from 2007-09. He entered the coaching profession as a graduate assistant (2004-05) and then running back coach (2006) at his alma mater, Duke.

Harris brings 17 years of NFL experience, nine as a coach and eight as a player, to the Titans. He joins the team after spending three seasons (2020-22) as the Defensive Backs coach for the Washington Commanders. Anthony Midget previously served as secondary coach with the Titans, but he was not retained after last season.

At Washington, Harris contributed to one of the best defenses in the NFL over the last three seasons. The Commanders ended the 2022 season in the top ten in a number of categories, including total defense (third), passing yards allowed (fourth), points allowed (seventh), 3rd down defense (first) and red zone defense (eighth). From 2020-22, the Commanders defense ranked eighth in the NFL in passing yards allowed (213.1 yards per game) and fourth in total yards allowed (323.4 yards per game).

Prior to joining Washington, Harris spent four seasons (2016-19) with the Los Angeles Chargers as the assistant defensive backs coach. In his final season with the Chargers, the defense ranked fifth in the NFL in passing yards allowed (200.3) and sixth in total yards (313.1). Harris began his coaching career as a quality control coach on defense with Chicago for two seasons 2013-14.

As an NFL player, Harris played eight seasons at safety with Chicago (2005-06, 10-11), Carolina (2007-08), Detroit (2011) and Jacksonville (2012). He earned second-team All-Pro honors by The Associated Press in 2010 with the Bears. Over his NFL career, he totaled 439 tackles, 16 interceptions, 14 forced fumbles, nine fumble recoveries and one sack in 101 games (88 starts).

Locust becomes the first female to join the coaching staff on a full-time basis. Locust served the past four seasons (2019-22) as the Assistant Defensive Line coach for Tampa Bay.

During her tenure with the Bucs, they led the NFL in rushing defense, allowing only 92.3 yards per game. Additionally, the team ranked fifth in sacks (187), third in tackles for loss (348), first in quarterback hits (452) and fifth in takeaways (102). Nose tackle Vita Vea earned his first Pro Bowl selection, while totaling 15 sacks between 2019 and 2022, a total that led all nose tackles. Locust joined fellow Buccaneers assistant Maral Javadifar in becoming the first women on an NFL coaching staff to win a Super Bowl (LV).

Prior to joining Tampa Bay, Locust was the assistant defensive line coach for the Birmingham Iron of the Alliance of American Football and served as a coaching intern with the Baltimore Ravens during their 2018 training camp.

Locust held a variety of coaching roles leading up to her entry into the NFL coaching ranks, including time with the Lehigh Valley Steelhawks (National Arena League), Central Penn Capitals (NAL) and the York Capitals (American Indoor Football). She also served as a coach for the Central Penn Pairanha (semiprofessional) and her high school alma mater, Susquehanna Township H.S. She attended Temple University and also played football (2004-08) for the Central Penn Vipers in the Independent Women's Football League.

Hamilton joins the Titans after 11 seasons coaching in the college ranks, including two seasons (2020-21) as the Defensive Coordinator at Virginia Tech. He joined Virginia Tech in 2018, as Director of Player Development - Defense and was promoted to Safeties coach in 2019. Prior to his time in Blacksburg, he coached for four seasons at VMI. first as outside linebackers/cospecial teams (2014-16) and one season (2017)as inside linebackers/co-special teams coach. He started his coaching career Virginia – Wise for three seasons (2011-13).

Info on the returning coaches with new roles:

Tony Dews, Tight Ends

Dews joined the Titans coaching staff in 2018, as the running back coach. He guided running back Derrick Henry to four 1,000-yard seasons, including a career-high 2,027 yards in 2020. Over the past five seasons, Henry leads all NFL running backs with 7,101 yards and 68 touchdowns. Prior to joining the Titans, Dews spent 20 seasons coaching in the college ranks, including 10 seasons coaching wide receivers or tight ends.

Jason Houghtaling, Offensive Line

Houghtaling joined the Titans in 2021 as Offensive Line Assistant. Prior to his time in Tennessee, he spent 14 seasons in college coaching, including five years as the Head Coach at Wagner. The majority of coaching experience on the collegiate level was on the offensive line or as offensive coordinator.

Pat O'Hara, Passing Game Analyst

O'Hara joined the Titans coaching staff in 2018 as the Quarterback coach. During his time with the Titans, quarterback Ryan Tannehill has become the franchise's leader in passer rating (100.5), career completion percentage (66.9%) and sixth in passing yards (12,831). He joined the team after three seasons (2015-17) with the Houston Texans.

Prior to Texans, O'Hara spent many years in the Arena Football League as a player, assistant coach and head coach.

Luke Steckel, Run Game Analyst

Steckel has been with the Titans since 2013 in a variety of roles, including tight ends coach for the last two seasons (2021-22). Last season, the Titans tight ends accounted for 85 receptions and rookie Chig Okonkwo led all NFL rookie tight ends with 450 receiving yards. Over the last two years, the Titans have ranked fifth (2021) and 13th (2022) in rushing offense in the NFL.

#### TIM KELLY

3 THINGS TO KNOW ABOUT TENNESSEE TITANS OFFENSIVE COORDINATOR TIM KELLY

BY DANI MOHR THE TENNESSEAN FEBRUARY 8, 2023

The Tennessee Titans officially hired Tim Kelly as the team's new offensive coordinator Tuesday.

Kelly, 36, takes over the position in Nashville after spending 2022 as the Titans' passing game coordinator. He was promoted along with several other coaching changes that the Titans announced Tuesday. He'll replace former offensive coordinator Todd Downing, who was fired after Tennessee missed the playoffs this season.

Here's everything to know about the Titans' new offensive coordinator.

Before spending a year with the Titans as the passing game coordinator, Kelly came to Nashville after spending eight years in Houston.

Kelly previously worked in quality control with the Houston Texans, and assisted with the offensive line and coaching tight ends. After about four seasons, he got promoted as the offensive coordinator in 2019 and was credited with Deshaun Watson's success.

However, he was also credited with the Texans' offensive downfall in 2021 when Tyrod Taylor and Davis Mills took over as quarterbacks. Kelly was fired after leading Houston to a losing record (4-14) with no hope in sight.

Kelly's brother is a former Tennessee Titan

Kelly's brother Dennis, who is currently an offensive tackle for the Indianapolis Colts, played for the Titans from 2016-2020.

College coaching experience

Before following former Texans and Penn State coach Bill O'Brien to Houston, Kelly jumped around the Midwest as a college coaching assistant.

He played in college at Eastern Illinois at defensive tackle and went into coaching as an assistant graduate at Illinois Wesleyan in 2008. He was a graduate assistant in 2010 at Minnesota State-Moorhead and moved on to Ball State in 2011.

Kelly worked under O'Brien from 2012-2013 at Penn State in the same role, and followed him to coach the Texans in 2014. They spent another several years together in Houston before O'Brien was fired in 2020.

ARDEN KEY IS SET TO PLAY CRITICAL ROLE FOR TITANS' DEFENSE, WRITES MIKE HERNDON

BY MIKE HERNDON, COLUMNIST PAULKUHARSKY.COM AUGUST 2, 2023

NASHVILLE, Tenn. -- It has been impossible not to notice Arden Key early in Titans' training camp.

When the free agent addition isn't popping up in the backfield again... and again, he's – loudly – rooting on his defensive teammates and chirping at the offense. His energy level is intense and unrivaled among players on both the current Titans squad and any other version of the team that I've covered over the past six years.

Key brings an easy smile, a big personality, and a loud voice to a team that has sometimes lacked that type of presence. Defensive coordinator Shane Bowen talked on Tuesday about him being able to bring some teammates along, which can be an asset for a team over the grind of a 17-game season.

Of course, being loud and energetic means nothing if there isn't production to go along with it. Practice sacks don't count, but if they did, Key would probably already be ready to renegotiate his contract. His current running total – as estimated by Key and Austin Stanley of AtoZ Sports – is now at 14 through his first five training camp practices in Tennessee, including a seven-sack day last Friday.

Speaking of Key's contract, it's worth noting that he received the most guaranteed money (\$13 million) of any of the Titans' veteran additions this offseason, including DeAndre Hopkins (\$10.98 million) and the man often tasked with blocking him in camp, Andre Dillard (\$10 million). That's a pretty clear indication of how Ran Carthon and Mike Vrabel viewed

him as a free agent and it makes him one of a very short list of Titans players who are virtually guaranteed to be on the roster in 2024.

Key was the first name I mentioned back in February when I previewed the market for edge rushers. As I wrote then:

"The best options aren't big names, but could be good investments, starting with Arden Key, who saw his career get revived in San Francisco in 2021 and then provided good value as a rotational rusher for the Jaguars last season.

His 18.1 percent win rate was 15th among 49 edge rushers with at least 325 pass rush snaps last season, sandwiched between Montez Sweat and teammate Josh Allen. He'll be 27 next season and seems to still be ascending as a player at the NFL level after a slow start to his career."

Key's career has become quite a redemption story. After breaking out with 11 sacks as a sophomore at LSU, he was largely viewed as a future first-round pick. Injuries and off-field issues, which included him checking into rehab for marijuana addiction, dropped his draft stock in 2017, leading to him being selected by the Raiders in the third round with the 87th overall pick.

In Oakland, he was thrown directly into the fire, playing more than 50 percent of snaps in 13 of 16 games as a rookie for the league's worst defense. Key struggled to produce, notching just one sack despite heavy playing time.

He was reduced to a rotational role in 2019 and had his season ended early by a foot fracture, producing no sacks and just 12 total pressures by PFF charting. After getting healthy before the start of the 2020 season, Key remained in a depth role, contributing two sacks in over 14 games. Before the start of the 2021 NFL draft, Key was released by the Raiders.

Key's time with the Raiders was clearly a failure, but there are some advanced numbers that suggested the career rebirth that we've seen over the past two years was coming. His pass rush win rate, again as charted by PFF, went from 9.1 percent in 2018 (60th among 109 qualified edge rushers) to 11.2 percent in 2019 (38th out of 118) to 11.6 percent in 2020 (36th out of 117).

Next came an extremely smart move by Key.

He signed a one-year, \$1 million contract to go play under defensive line guru Kris Kocurek in San Francisco, a man widely viewed as the best in the business at developing young pass rushers. Despite playing just 35 percent of defensive snaps on a loaded defensive line that also featured Nick Bosa, Arik Armstead, Samson Ebukam, and D.J. Jones, Key produced career highs in sacks (6.5), total pressures (39), QB hits (14), and pass rush win rate (11.8 percent) while lining up all over the 49ers' defensive front.

That breakout season earned him a pay raise, and he signed a one-year, \$4 million contract in Jacksonville, where again, he found himself in a rotational role behind Josh Allen and first overall pick Travon Walker. Like in San Francisco, Jaguars defensive coordinator Mike Caldwell deployed Key all over the defensive line, giving him almost 100 snaps as an interior rusher as well as his rotational spot on the edge. Key's performance continued to improve, setting yet another career-best mark in pass rush win rate at 13.8 percent to go along with 51 total pressures and 13 QB hits.

While in Jacksonville, Key also produced the highest PFF run defense grade that he's earned in his career at 75.1, good for 17th among edge rushers, something that the Titans will want to see expanded as he transitions into more of a full-time role.

There is good reason to believe that Key's best football may be ahead of him as well. He's still just 27 years old, and by his own self-admission, has grown a lot over the course of his five-year NFL career.



While talking to the media – and teammate Azeez Al-Shaair – on Tuesday, Key claimed that he "used to be fat" during his time in San Francisco, something he's focused on during training over the last two offseasons. His performance in training camp to this point indicates that the increased focus on conditioning has paid off for the talented edge rusher.

What will be fascinating to watch as the season begins is how the Titans choose to deploy their pass rush pieces. Both Denico Autry and Key have inside-outside versatility from a rush standpoint as Key has primarily lined up as a defensive tackle on third downs for both the 49ers and Jaguars the last two seasons. That's something Autry has done frequently since signing with Tennessee in 2021. In fact, Key mentioned Autry last week as a guy who he's studied and modeled some of his game after even before joining him with the Titans.

That versatility should allow Bowen to hunt matchups throughout the season and keep defenses from knowing where any of the Titans' top pass rushers might be lining up consistently.

To get a feel for Key as a player, let's look at some snaps from last season in Jacksonville, starting with his usage as an interior pass rusher. This first clip features Key lined up in as a three-technique in the gap between the left guard and left tackle. He uses an impressive chopswim combo to beat Dalton Risner and sack Russell Wilson.

Here is another similar rep.

Key's positioning is even wider here as he's lined up outside of Titans' right tackle Nicholas Petit-Frere, but he quickly jumps inside and uses another swim move to beat Jordan Roos and flush Josh Dobbs from the pocket. Key was a menace in both matchups against Tennessee last year.

While I think he's most effective rushing from inside, Key can also create pressure as a traditional edge rusher. Here, he beats Broncos left tackle Calvin Anderson with a nice cross-chop move, forcing a rushed throw from Wilson.

And here, he uses his hands to get inside leverage against Cowboys left tackle Tyler Smith and pushes his way all the way to a sack of Dak Prescott.

As I mentioned above, Key scored highly as a run defender last season and the tape backs it up. He only played limited snaps on early downs, but when he was out there, he was effective at setting the edge as he does here against Tyler Smith. This is textbook from Key here.

I'll finish with something that was a bit of a surprise for me when I really cut on the Key tape... his motor and instincts are outstanding. Here, he flashes high-level awareness as he notices the back leaking out for a screen during his pass rush, redirects, and breaks up the play, nearly grabbing a one-handed interception in the process.

Key's motor was non-stop on tape, constantly making plays like the one below where he chases down a screen from the backside of the play and puts a massive hit on Chargers running back Joshua Kelly.

Key's fit into this defense is excellent, especially from a passrush standpoint. No team likes to use games and stunts up front more than the Titans and Key should thrive in that scheme with his athleticism benefitting from playing with two of the best "pickers" in the NFL in Jeffery Simmons and Autry.

I'd describe Key's game as a mashup of Landry and Autry, bringing some elements of Landry's athleticism and Autry's length and power to the table for a unique blend of skills. The Titans' ability to mix and match where Simmons, Autry, Landry, and Key all line up along with the talent level of those four players give Mike Vrabel's defense one of the best fronts in the NFL heading into 2023, and early returns on Key suggest that we all may be underrating what this group could be.

# KINSEY SET TO MAKE NFL DEBUT

# BY DAVID BOCLAIR SI.COM OCTOBER 23, 2021

NASHVILLE – Mason Kinsey is in line make his NFL debut Sunday.

The Tennessee Titans designated the groundbreaking wide receiver as a standard elevation to the active roster off their practice squad Saturday, one day before they face the Kansas City Chiefs at Nissan Stadium.

"A lot of early mornings and late nights for this," he wrote on Twitter. "I trusted his plan. Thank you God."

The move means he will automatically revert to the practice squad on Monday, but he should get the chance to show what he can do on Sunday.

Cornerback Chris Jones also was named a standard elevation from the practice squad.

It is likely that Kinsey's primary responsibility will be as punt returner given that Chester Rogers has been ruled out for the game with a groin injury. Rogers is the only player who has returned punts for the Titans this season, and he ranks fourth in the league with an average of 12.0 yards per return.

However, there also should be plenty of opportunity for Kinsey, 23, to play on offense as well. Rogers and Cameron Batson, who was placed on injured reserve Monday with a season-ending knee injury, have been the Titans' primary slot receivers this season, and that is a position at which Kinsey got plenty of work during the preseason.

Kinsey was the first player from Division III Berry College to sign an NFL contract when he joined the Titans as an undrafted free agent in 2020. He did two stints on New England's practice squad during that season before he returned to Tennessee during the offseason.

He was the Titans' leading receiver in the preseason with 14 catches for 131 yards and one touchdown (no one else caught more than six passes). He also returned one punt for 11 yards.

"I never really lost focus. I knew I was at a D-III school and it was going to take a lot," Kinsey said during the preseason. "I just stayed laser-focused on that. I knew what it was going to take, and I knew kind of how I had to approach it. That was my mindset.

"... I've grown a lot. It's been exciting, man. It's been everything I've dreamed of. I love this place. I love this team."

# HAROLD LANDRY "ECSTATIC" TO BE BACK ON THE FIELD FOR TITANS

# BY JIM WYATT TENNESSEETITANS.COM JULY 28, 2023

NASHVILLE – Harold Landry stepped up to the podium on Friday after practice, and the big smile on his face said it all.

"I'm excited to be here for sure," the Titans edge rusher said. "It's been awesome. Being away from the game as long as I have, missing all of last year, obviously you miss making plays in front of fans at the games because, you know, that feeling is euphoric.

"But honestly, being away for that long, you start to appreciate it and miss it even more, just like coming out on the practice field and hearing Jeff (Simmons) talk (trash), or just hearing your guys joking around. But everybody is just out here grinding and having a good time. ... I'm ecstatic to be back."

Landry, who tore his ACL leading up to last season, didn't take part in OTAs or the minicamp during the offseason.

But on the first day of training camp, Landry was on the field with his teammates, without a knee brace.

And, he feels great.

"What happened was I tore it a while ago," Landry said of the knee. "And now it's damn near perfect."

A second-round pick of the Titans in the 2018 NFL Draft out of Boston College, Landry made it to his first Pro Bowl in 2021 after racking up 12 sacks and 49 quarterback pressures.

The sack total ranked 10th in the NFL and led the team, and it finished off a four-year stretch in which Landry accumulated a teamhigh 31 sacks, the second-highest total by a Titans/Oilers player in his

first four NFL seasons since 1982, when individual sacks became an official NFL statistic 1982 (37 by Jevon Kearse).

He was looking forward to picking up where he left off before the injury.

A year later, he's champing at the bit for the 2023 season to begin.

Landry still has time to work, but the worst is behind him.

"It's a long process, and throughout it you're definitely frustrated a little bit because there's times you're doing everything you can and you feel like you're kind of staying the same," Landry said. "Then out of nowhere, you just stick to the plan, trust the people you're working with and you make those jumps.

"Now, being where I'm at, it feels great. I don't even think about it when I'm out on the field. It's awesome, so kudos to all the people I've been working with and all the time and energy because it feels great."

Is there a chance he could come back better than ever?

Landry said he's been motivated by seeing others return in grand fashion after an ACL injury.

"I'm definitely stronger, more explosive for sure, faster," Landry said. "I mean, I would say I'm most definitely just more strict on my diet because I'm into that stuff and I was doing everything possible to make my knee feel better the next day.

"... Expectations are high, you know what I am saying? I worked my ass off to get to this point, and the people here have helped me so much. I feel great."

ON THE DAY HAROLD LANDRY SIGNED HIS LUCRATIVE NEW CONTRACT, THE TITANS OLB SAID HE'S INDEBTED TO THOSE WHO HELPED HIM REACH SUCCESS

# BY JIM WYATT TENNESSEETITANS.COM MARCH 10, 2022

NASHVILLE – Harold Landry III strolled down the hallway at Saint Thomas Sports Park on Thursday, his two young boys on the move in front of him, his wife doing her best to keep them under control, and happy.

Landry, on the day he signed his lucrative contract extension with the Titans, had plenty of reasons to be thankful.

He started with his wife, Danielle, for helping him reach success.

"I wouldn't be here signing this contract today without her," Landry said of his wife. "Everything she does for me, it is incredible, really, how she raises our kids, how she makes sacrifice after sacrifice to make sure I am able to handle my business with football. I am extremely thankful for her, and what she has done for me.

"She deserves so much credit for me being here today."

Landry, a second-round pick of the Titans in the 2018 NFL Draft out of Boston College, inked his new deal on Thursday before holding a press conference at the team's training facility. The outside linebacker earned his new deal with the team after racking up 12 sacks and 49 quarterback pressures in 2021.

The sack total ranked 10th in the NFL and led the team, and it finished off a four-year stretch in which Landry accumulated a teamhigh 31 sacks, the second-highest total by a Titans/Oilers player in his first four NFL seasons since 1982, when individual sacks became an

official NFL statistic 1982 (37 by Jevon Kearse).

On the day he signed his contract, Landry reflected on his path to the NFL, while thanking those around him.

Born and raised in Spring Lake, N.C., just down the road from Fort Bragg U.S. Army military base, Landry said his parents, Doreen and Harold Landry, sacrificed back then just like his wife does now to give him a chance to be successful.

Landry's dad was a FexEx driver, his mother worked in IT support. Landry said his parents sometimes worked multiple jobs so he and his sister had everything they needed.

"I'll be honest: I've never had a job my whole life besides football," Landry said with a smile. "I am so grateful to the parents that I have, because they did everything they had to do to make sure I could just focus on sports and football.

"As a kid growing up, every day, as soon as the sun came up, we were outside playing sports, and we didn't come home until the street lights came on. It was sports, sports, sports."

Landry's goal back then?

"I always wanted to make my parents proud, whether it was football, baseball or basketball," Landry said. "I just always wanted to put smiles on their faces. As I got older and got to high school it was the same thing.

"My motivation, it was simple: I wanted to be the best."

Landry earned All-America and allstate honors at Pine Forest (Fayetteville, N.C.) High School, and he also earned a scholarship to Boston College.

Once there, Landry said he got really serious about putting himself in a position to have an NFL career.

Landry recorded 26 sacks while at Boston College, which put him on

the radar of NFL teams. The Titans picked him 41st overall in 2018.

And then, over the past four years with the Titans, Landry has emerged as one of the NFL's best pass rushers. At the same time, his family has grown as well. Harold and Danielle, who met while at Boston College, have two sons – Greyson (4) and Ollie (2).

"I feel like these past four years, they have been amazing, to be honest," Landry said. "Obviously there's ups and downs – you play this game long enough you are going to experience a whole bunch of different things. And I feel like I have experienced a lot in my four years here, and it's done nothing but take me to the next level, and make me a better player for it.

"I feel like I have grown so much as a player, and as a man, the past four years."

From 2018 to 2021, Landry joined Pittsburgh's Cameron Heyward as the NFL's only players to be credited with at least 250 tackles, 30 sacks and two interceptions. His 12sack season in 2021 was the highest total by a Titans player since Jason Babin reached 12.5 sacks in 2010. Landry also tied for second on the squad with 75 tackles, ranked second with a career-high 49 quarterback pressures, led the team with 14 tackles for loss, and added a forced fumble. He joined Micah Parsons. Aaron Donald Heyward as the only NFL players in 2021 to post at least 75 tackles and 10 sacks.

Landry said he won't let up now.

Money, he said, won't change him.

He's thrilled to remain in Nashville, because he said it's where is family is happy.

The Titans, of course, are sure happy to have him.

"My motivation," Landry said, "is when I step on the field, I want to be considered the best player on the field. So, that is the motivation. The

money, I am extremely blessed and grateful that this organization believes in me, and gave me this contract. But I feel like the money is a byproduct of the work that I put in to achieve the goal of being considered one of the best players in the NFL.

"All of this, I am just feeling so blessed and grateful and thankful for the life that I get to live and experience, with the awesome family that I have. ... And I am so thankful that this organization has the faith and trust they have in me. I am just extremely grateful and thankful for all of this."

# TITANS AGREE TO TERMS WITH OL COREY LEVIN ON A ONE-YEAR DEAL

BY JIM WYATT TENNESSEETITANS.COM MARCH 31, 2023

NASHVILLE – The Titans have agreed to terms with versatile offensive lineman Corey Levin on a one-year deal.

Levin, originally selected by the Titans in the sixth round of the 2017 NFL Draft from Chattanooga, has played in 45 games, with four starts, in his NFL career.

Levin played in all 17 games for the Titans in 2022 while starting the final three contests at center.

Levin, who has also spent time with the Broncos, Bears, Jets and Patriots in the NFL, has also started at game at left guard. He's been a contributor on special teams as well.

Earlier this offseason the team released center Ben Jones, while guard Nate Davis signed with the Bears.

Meanwhile, the Titans tendered center/guard Aaron Brewer, a restricted free agent, while signing former 49ers lineman Daniel Brunskill, who is expected to compete for a starting spot on the team's interior line as well.

Levin's return will add to the competition, and it gives the team more quality depth.

TO UNDERSTAND HOW WILL LEVIS' DRAFT SLIDE COULD TURN INTO ROCKET FUEL, START IN HIGH SCHOOL

BY NICK SUSS THE TENNESSEAN MAY 10, 2023

Will Levis has a big mouth.

That's not a figure of speech.

When it comes to food, the Tennessee Titans' second-round pick and potential quarterback of the future is less Julia Child and more a child dipping his hot dog in chocolate milk to test his mom's patience.

Culinary experiments made Levis famous on social media. Long before he was the lightning-rod prospect NFL draft pundits compared to everyone from Josh Allen to Blake Bortles, he was the Kentucky passer who went viral for stirring mayonnaise into his coffee and eating bananas without peeling them.

He doesn't do these things because he likes the taste. He does them because he can. It's audacious. And people react to his audacity.

Like when Levis was at Xavier High School in Middletown, Connecticut. He and some teammates were eating McDonald's. Levis told his friends he could down a Big Mac in five seconds. No one dared him. He just wanted to do it.

So he did.

"A lot of people wouldn't do that because it's weird," said Kyle MacGillis, Levis' high school receiver and close friend. "But he's funny like that. He doesn't really care what a lot of people actually do think about him. He's genuine. I think he's just like 'I bet I can do this.' And then he goes and does it. It's not like he's trying to prove anyone wrong or something."

Now Levis actually does have people to prove wrong. Twenty-six NFL teams passed on Levis before the Titans traded up to pick him 33rd in the 2023 NFL Draft. Levis languished backstage for 31 picks across the four-hour first round, drawing sympathy from some and mockery from others.

Levis has never much cared about being laughed at, though. He's the mayonnaise-in-his-coffee guy. He's the don't-peel-your-bananas guy. He's the guy who doesn't mind swallowing two all-beef patties, special sauce, lettuce, cheese, pickles, onion and three sesame seed buns whole.

A few draft-night memes won't hurt him

"Regardless of where I got picked I feel like it's not going to change my work ethic," Levis said. "Regardless of if I went first overall or 33rd. You can't let the circumstances dictate your preparation and the level of intensity you bring every day."

Meet Will Levis

The first impression of Levis often elicits the same reaction: That guy looks like a quarterback.

He's 6-foot-4 and 229 pounds with biceps that look like they belong in a 1980s action movie. Every time he throws, he flashes the tattoo on his billboard of a right arm. It reads "2nd Chronicles 15:7" a verse seemingly written for a quarterback: Be strong and do not give up, for your work will be rewarded.

Levis' work wasn't instantly rewarded. Because of injuries, he didn't emerge as a star high school talent until his junior year. He went to Penn State and backed up Trace McSorley and Sean Clifford for three years before transferring to Kentucky. He led the Wildcats to a 10-3 season his first year as a starter but regressed as a senior.

Still, Levis arrived at the NFL Scouting Combine in February a projected top-10 pick. Along with quarterbacks Bryce Young, C.J.

Stroud and Anthony Richardson, Levis was in the conversation to go first overall.

Former Titans quarterback Matt Hasselbeck was one of Levis' league-assigned mentors at the combine and was instantly impressed.

"They said, 'What does Will Levis look like,' and I said 'He looks like a create-a-player on Madden,'" Hasselbeck said. "He's got everything you'd be looking for physically."

But Levis' self-described cannon arm wasn't what stuck with Hasselbeck. The subtle and not-so-subtle quirks of Levis' personality impressed the retired 18-year NFL veteran. Like the way Levis was always the guy who broke down the huddle before and after drills. And how Levis was vocally and emphatically cheering on receivers he'd just met doing their bench presses as if he was, as Hasselbeck puts it, "a tag-team partner at WWE WrestleMania."

The morning of the quarterback and receiver workouts, the NFL tweaked what brand of shoes players were allowed to wear because of a partnership with apparel brand NOBULL. Hours before the biggest workouts of their lives, players were told they couldn't wear the cleats they'd brought.

"Guys freaked out," Hasselbeck remembered. "A lot of guys really freaked out. Will, he didn't even blink. He was like 'Alright, no problem.' He was kind of like 'Can I just put tape on it? Let's find solutions. Let's not gripe.' That was probably the first time I noticed him other than his physical stature."

The joker becomes the butt of the joke

Food-based material isn't the only way Levis knows how to provoke a laugh.

"He does a great Borat imitation. He'll probably kill me for saying that," said Andy Guyon, Levis' coach at Xavier. "That would always make us laugh."

"Me and him actually quote a lot of different comedy movies together," MacGillis added. "Like 'Step Brothers' all the time. Borat I think is honestly his favorite. But he knows a lot of funny movies."

Levis was 7 when Borat hit theaters. He wasn't exactly doing timely material in high school.

But it's obvious something Levis did in high school resonated with his peers, because he wasn't the only one who weathered four hours of NFL draft coverage on what was supposed to be a celebratory night.

MacGillis and some of Levis' teammates watched at a nearby house. Guyon hosted a draft party at Xavier that began with around 150 people in the building. Instead of showcasing celebrations, a local news station ran footage of Guyon sitting by himself, dejectedly watching the draft on his phone.

"If you looked at NFL Memes on Twitter and stuff they were getting him pretty good," Guyon said. "It hurt a little bit. I definitely felt for the family. But they're strong people. They're good people. That which doesn't kill you makes you stronger."

#### Why Will Levis?

The Titans were cagey on draft night about why they drafted Levis. Coach Mike Vrabel and general manager Ran Carthon labeled Levis the Titans' third-string quarterback behind Ryan Tannehill and Malik Willis. When asked who Levis reminds him of, Carthon said the only player he wants to compare Levis to is Levis.

Discussions about Levis' talent and projectability divide football experts. Some point to Levis' impressive stature, bountiful physical tools and experience in pro-style offenses as a reason why he should've been a top-five pick. Others saw Levis as a Day 2 prospect because his Kentucky tape

leaves much to be desired. He's been erratic, inconsistent and turnover-prone, and his play was significantly worse against Power Five competition than it was against softer opponents.

One of the common criticisms hurled Levis' way is he played a lot worse in 2022 than in 2021. The numbers don't exactly bear that out (he averaged more yards per attempt and had a better passer efficiency rating as a senior while his completion percentage, touchdown percentage and interception percentage all essentially stayed the same), but something was different.

His Pro Football Focus grade dipped from 90.6 to 68.6. His passer rating on throws targeted 20 yards downfield or longer fell by nearly 12 points. Adjusting for sacks, he went from averaging 5.98 yards per carry with nine rushing touchdowns to averaging 4.24 yards per carry with two rushing touchdowns while battling a toe injury.

Everyone from Levis to Vrabel to Hasselbeck tells the same story on why Levis regressed. A new offensive coordinator changed the playbook to an offense less suited for Levis' strengths, particularly one that de-emphasized play-action passes, and two of the Wildcats' starting offensive lineman and Levis' favorite receiver turned pro.

"It's kind of tough for all 11 guys to be on that same page," former Kentucky cornerback Keidron Smith said. "Not everybody's maturity level is at the same point and not everybody's able to comprehend the playbook at the same time. It's difficulties when it comes to playing offense, having a new offense and having the expectations of doing well and the season that we had. It was a lot of built-up things that people had on their shoulders."

Smith said Levis wore the pressure well. Levis battled through injuries when he could've packed up and prepared for the draft. He describes Levis as the kind of person who leads without needing a push.

"For him, it comes easy," Smith said. "Him being comfortable up there and speaking in front of a whole bunch of guys and reaching them, that's one thing. And he knows how to speak to people. He's not going to cuss anybody out or anything. He finds a way to reach his players and his teammates and the coaches really like that about him."

Levis and the Titans: A perfect match?

The Titans called Levis to tell him they were picking him as he was walking through the door into his family home in Connecticut. He left Kansas City after his long wait on Day 1, but travel holdups meant the family barely made it home to hear his name called.

Levis couldn't control his tears when Carthon, Vrabel and Titans controlling owner Amy Adams Strunk called with the news.

The next night, Levis' loved ones gathered for a proper party. Friends, family, coaches and teammates celebrated Levis, and he responded with a speech thanking everyone for standing by him.

"His underlying message was his journey wasn't easy," MacGillis said. "A lot of weird stuff happened. So obviously why would the draft be any easier? But he ended up exactly where he knew he needed to be."

Being an NFL quarterback means weaponizing adversity into triumph. Hasselbeck was a sixth-round pick who worked his way up from a practice squad to starting in a Super Bowl. Tom Brady, Levis' childhood hero, also was a sixth-round pick. NFL MVPs Aaron Rodgers and Lamar Jackson had to withstand similar long waits backstage at the draft before hearing their names called.

Hasselbeck brings up another example of a quarterback he feels is analogous to Levis: Donovan McNabb, the Philadelphia Eagles' all-time leader in passing yards, touchdowns and wins, who was booed relentlessly by Eagles fans on draft night.

"The reaction Eagles fans had when he got drafted, they didn't trust Andy Reid," Hasselbeck said. "Sorry, I think they were wrong. In this case, if anyone's not trusting Ran Carthon and Mike Vrabel, you probably know how I feel."

### TITANS AGREE TO TERMS WITH QB WILL LEVIS

### BY JIM WYATT TENNESSEETITANS.COM JULY 22, 2023

NASHVILLE – The Titans have agreed to terms with quarterback Will Levis on his rookie deal.

All of the team's 2023 draft picks are now under contract.

The Titans traded up to get Levis in the second round of the NFL Draft, with the 33rd overall selection.

Levis (6-4, 229) played in 24 games over two seasons at Kentucky, starting all 24 games. In 2022, Levis threw for 2,406 yards and 19 touchdowns, with 10 interceptions, as the Wildcats finished 7-4.

Levis threw for 2,827 yards and 24 touchdowns in 2021 for Kentucky, with 13 interceptions, as the Wildcats finished 10-3.

In four college seasons, Levis threw for 5,877 yards and 46 touchdowns, with 25 interceptions. Levis began his collegiate career at Penn State, and he played in 15 games in two seasons at the school.

With the Titans, Levis worked with the team in offseason workouts along with fellow quarterbacks Ryan Tannehill and Malik Willis.

The Titans kick off training camp with a practice on July 26.

ALIZE MACK NEEDED THE XFL TO MAKE IT BACK TO THE NFL. CAN HE MAKE TENNESSEE TITANS NEXT?

## BY NICK SUSS NASHVILLE TENNESSEAN AUGUST 10, 2023

Forget football. NFL great Hines Ward wants Alize Mack to be the kind of person who's pleasant on elevators.

Elevator etiquette isn't usually the best way to play your way on to an NFL roster. But Ward knows it's the next step in Mack's five-year journey to make a pro squad.

"In football all we do each and every day is communicate," Ward told The Tennessean. "The head coach calls the play in to the quarterback or the defense. When you're on the field you've got to communicate with your teammates to try to achieve one goal. But also working on your communication skills is doing the little things off the field, too. I said when you get in the elevator, communicate with people in the elevator. Don't just walk in and look up at the number. Communicate. Say 'Good morning. Hey. I love your shoes.' "

Mack is one of seven tight ends competing for a Tennessee Titans roster spot. At times, he's looked like a big, athletic, lock for a job. At others he's fallen into old patterns missing time with injuries that hamper his progress.

But the one thing Mack has that none of the Titans' other tight ends do is extremely recent tape. Mack signed with the Titans in May after playing for Ward last spring in the newly-reestablished XFL, where he caught 28 passes for 238 yards, and the Titans' attention.

"I think when he has a comfort level I see a player that can play fast, has a good skill set and good size," Titans coach Mike Vrabel said of Mack. "We're just making sure now we're able to stay on top of him. So

he can play that fullback role. Play on the line of scrimmage. Play off the ball. The more that he can stay on top of some of that stuff and play fast, that's going to help him."

Mack's journey, and his latest chance

From 2019-22, Mack had brief stints with the Saints, Steelers, Chiefs, Lions and Packers but never lasted longer than a few months and never made it past the practice squad. So Mack turned to the XFL.

"When I was in the XFL I just tried to do my job to the best of my ability," Mack said. "Obviously the goal is to get back to the NFL. It was a great opportunity to be able to get 10 games on film and play against some great competition and thankfully it gave me another opportunity."

Ward, the Steeler's all-time leading receiver, raves about Mack's ability. He says he's an ace at creating separation as a route runner. He calls Mack a "plucker" with great hands. He's impressed by Mack's eagerness to play special teams.

But more than that, he's complimentary of Mack's habits. At the beginning of Mack's tenure in San Antonio, he was shy around Ward, barely saying any more than "Yes sir" or "No sir" on the practice field. But as time went on, Mack loosened up and Ward saw the player blossom.

"My motto has always been, 'You can't have NFL dreams with playground habits,'" Ward said. "That hit home with him because the approach to the game, the approach to the details of understanding concepts. He was always a big proponent of asking why. I love players that ask why a lot because they want to know. The better they know what you want, the more chances they're going to have success at what they have to do."

Three weeks into training camp, Mack is showing how those traits manifest themselves. He's taken reps with the first-team offense. He caught a touchdown from secondstring quarterback Malik Willis on a deep crossing route. He's played inline tight end and he's split out wide and he's lined up in the backfield as an H-back and he's played special teams.

But he's also missed every practice since Aug. 4 when he limped off the field, making it tougher for the Titans to evaluate him heading into their first preseason game on Saturday. While he's been hurt, tight ends like rookie Josh Whyle, free agent signee Trevon Wesco and veteran Kevin Rader have been able to take more reps.

The pipeline goes two ways

Mack showed off one of his most distinct habits after practice before his injury. He walked over to the Jugs machine where players practice catching passes, turned around, laid on his back and started catching balls from the ground with his legs hiked up in the air.

Five years into his NFL journey, Mack is doing what it takes to stick. Titans tight ends coach Tony Dews mentioned Mack's NFL experience as a reason why he stands out, but also said the catches he made in the XFL served as a proof-of-concept that he can play. Dews is another guy who says Mack "takes advantage of the opportunities he gets."

But now more than ever, there's a long list of players waiting to take advantage of those opportunities. The XFL and USFL are feeding grounds for the NFL and they know it. Ward said it's his goal for 20% of his roster to leave for NFL opportunities every summer. And when they leave, he never wants them to have to come back not having gotten their chance in the NFL.

Players are going to come back, though. The DC Defenders of the XFL sent a scout to Titans practice on Aug. 1. When NFL cut day comes on Aug. 29, XFL and USFL teams are going to scour the players available to try to build their rosters

and find the next round of guys like Mack.

"Right now we're setting up our draft boards," Ward said. "We're looking at the bottom half of every roster just to see who gets cut."

TO UNDERSTAND ROGER MCCREARY'S PATH TO TENNESSEE TITANS, START WITH THE STERN WORDS OF A COACH

BY BEN ARTHUR THE TENNESSEAN JUNE 12, 2022

In 2017, at a Williamson High School football practice in Mobile, Alabama, Antonio Coleman chewed out Roger McCreary.

The defensive coordinator, Coleman felt his star senior was going through the motions. McCreary's activity level looked lackadaisical, so Coleman reminded him that next for him was Power Five football, where lagging could cost his team a touchdown. Lagging in the NFL could cost him his job.

"Do it right all the time!" Coleman told McCreary. "Do it right every time!"

McCreary didn't talk back or pout.

He cried.

"Coach, I apologize," he said through tears. "I get exactly what you're saying."

As Coleman tells it now, "That really let me know that the game of football and what I was saying to him really meant something to him."

Nearly five years later, McCreary is beginning his NFL career with the Tennessee Titans. A second-round draft pick, he'll compete for starting snaps at cornerback and nickelback during his rookie season.

In the offseason program, McCreary already is impressing his new coaches with his mindset.

"He wants to have the right answers all the time and that's unrealistic as a rookie," defensive coordinator Shane Bowen said.

It's an approach molded by his upbringing.

'We often said he had ice water in his veins'

Felicia James, McCreary's mother, ingrained a routine in her son from the time he was a toddler.

She had delivered him before starting 10th grade. By 2 years old, he accompanied her to her high school basketball practices and games, and they always went outside. A single mother, she taught him how to catch a football and baseball. How to dribble and shoot a basketball. He played soccer, too.

James shuttled him between practices and the park as he grew older. If work kept her from taking him to the next sport or activity, she had somebody waiting to do it for her

Keeping McCreary busy and his mind focused was a priority for James. Free time increased his chances of drifting into the streets of their Mobile neighborhood, where shootings and stabbings were commonplace. The bad influences landed a nephew who grew up with McCreary in jail.

So she automated her son's schedule. If he wasn't at school or playing sports, he was at home getting ready for bed or waking up getting ready for the day.

"Just trying to keep his head going right instead of going left," James said.

Tennessee Titans cornerback Roger McCreary tracks down wide receiver Kyle Phillips (18) during practice at Saint Thomas Sports Park Tuesday, May 24, 2022, in Nashville, Tenn.

James played football growing up. She was a nose tackle and linebacker, playing on organized teams in Mobile with boys. She built a reputation as hard hitter, according to Coleman.

A strict disciplinarian, a vocal James could speak with authority on football, where her son starred at multiple positions in all three phases for Williamson.

"She was one of those parents who'd cuss me out if I didn't do (well) in the game. She would cuss the coach out," McCreary said. "That's the kind of strong, tough love she would always give."

It fueled his drive.

Since high school, he's made off days work days. At Williamson, McCreary called Coleman to open the weight room on Saturdays and Sundays. On Mondays at Auburn, McCreary came to the football offices eager to find a competitive advantage against the elite receivers the Tigers faced weekly in the SEC.

McCreary could take a piece of information once and be able to absorb and apply it, Auburn defensive backs coach Zac Etheridge said. If there's something he's unsure about, he'll ask about it, preferring to pull the coach off to the side for a one-on-one conversation.

"He understands formations and splits and alignment on the field and what that tells him is coming," said Miami defensive coordinator Kevin Steele, McCreary's defensive coordinator at Auburn from 2018-20. "He's not just out there covering routes and guarding people. He's a smart guy that studies the game, that understands concepts and what people are trying to do to him."

Despite his smaller frame — the Titans list him at 5-foot-11 and 190 pounds — McCreary excelled as an outside cornerback at Auburn, where he led the SEC and tied for seventh in the FBS in passes defended last season. His former coaches point to his strength being a key part of his success in single coverage.

Coleman recalled McCreary benching 355 pounds when he weighed around 170 pounds in high school.

"I wasn't benching that much and I was a defensive lineman," said Coleman, who played two NFL

seasons after a career of his own at Auburn. "So you could tell there was something special about him."

McCreary's demeanor is unwavering on the field, according to his former coaches. He stays emotionally neutral after good or bad plays.

"We often said he had ice water in his veins," Steele said. "Nothing bothered him."

'I always tell him to stay in the moment'

At the end of every season, on the Friday night before the final game, Etheridge honors his senior defensive backs departing the program. They go bowling. Expectations for the final game are discussed.

For the 2021 rendition, at the team hotel, McCreary got up to speak. The clarity and delivery of his message about the next day's Iron Bowl against Alabama floored Etheridge. It fired up the entire room, he said. McCreary had never talked like that before.

He proceeded to have perhaps the best game of his career in the quadruple overtime thriller, a loss for Auburn. McCreary posted four of the Tigers' seven pass breakups. He locked up future first-rounder Jameson Williams and second-rounder John Metchie III.

The performance cemented his status as a top cornerback in the 2022 draft.

"Everything that (we had) worked on since the time I got (to Auburn) to one of the biggest games of his career and facing those top receivers, he was just in a different mode and you could just tell that it paid off in that game," Etheridge said.

It meant Coleman's message four years prior – when he ripped into McCreary at practice – had paid off.

He took nothing for granted before and during the game of his life.

"Our relationship will always be great because it's about Roger succeeding at whatever he wants to do at the highest level and enjoying life and working hard because he earned every moment that he's having right now," Coleman said.

"I always tell him to stay in the moment."

TENNESSEE TITANS'
ROGER MCCREARY
WILLING TO SACRIFICE
BAKED BEANS TO
IMPROVE

# BY MARK INABINETT AL.COM MAY 5, 2023

During his rookie season, Tennessee Titans cornerback Roger McCreary played more defensive snaps than any player in the NFL. Despite his ironman status, the former Auburn All-American wants to go into the 2023 campaign even better prepared physically for the rigors of an NFL season.

"You can't get much faster than what you are now, really," McCreary said on Wednesday, "so really I was just focusing more on my body – being more professional, being more healthy, and all that stuff because the season is long and I learned that guys are just going down, so I feel like that's what I need to focus on, just being more healthy and just trying to focus more on my body."

How serious is McCreary about his preparation? A player whose scouting report said "likes cereal and bologna sandwiches and baked beans" made changes to his diet.

"I'll admit diet, I still need to work on that," McCreary said. "That's something I still need to work on. I'm getting better. ...

"I've been trying. I've been doing good. I haven't had baked beans in a while."

While at Auburn, McCreary ate a bowl of baked beans topped with sugar for his Friday night meal before games.

McCreary is hoping the changes lead to improved performance on the field.

Among the NFL's cornerbacks in 2022, McCreary ranked fifth in total tackles and second in solo tackles. But only one defensive player was

thrown at more by opposing quarterbacks, and he gave up six touchdowns in coverage last season as he spent much of 2022 as the nickel or slot corner for the Titans.

"I spent a lot on just watching over the last games – the bad plays, the good plays," McCreary said. "First starting out with the bad plays. I pay attention mostly to that. Playing that slot, that was something different for me, so I feel like that was something I needed to focus on and look to see what I need to improve on the most, and I noticed what I needed to work on in the offseason.

"I feel like I wasn't at the top of my game at the nickel, so I feel like it would be great just to get back from Day 1 to how they want me to play the nickel, literally everything from off to press to knowing the plays to better reaction to knowing how the game speed goes and everything, so I felt it was just great seeing myself on tape."

The Titans have started their offseason program after posting a 7-10 record in 2022. Seven consecutive losses to close the season ended a three-year playoff streak for Tennessee that included the AFC South title the previous two seasons.

McCreary is experiencing his first full NFL offseason.

"It's been great just to have that little down time just to get your body back right after a long season, after the rookie season and everything," the former Williamson High School star said. "It was all great, and coming back here, meeting the new people that have come on the team, new coaches and stuff, it's just great, again, how we've started to find a foundation here, and I feel like the stuff we got going on now in the offseason is going to be great. ...

"Last year, I did a lot. I feel like I did a lot. Now I feel like I know a lot. I feel like I know what's coming at me now, so just coming out there, going over the plays, I just feel confident, I just feel comfortable that I know what I'm doing. I did it before."

#### RACEY MCMATH

5 THINGS TO KNOW ABOUT TENNESSEE TITANS RECEIVER RACEY MCMATH, INCLUDING HOW HE GOT HIS NAME

BY WILL BACKUS THE TENNESSEAN MAY 1, 2021

Here are five things to know about LSU wide receiver Racey McMath, the Tennessee Titans' first sixthround pick in the 2021 NFL Draft on Saturday.

How he got his name

McMath has one of the most interesting names in the draft.

He received his first name from his mother, who said it felt like he was "racing in my stomach" prior to his birth

Racey turned out to be an appropriate name for the future speedy wide receiver.

Injury struggles

It's become somewhat of a theme for Tennessee's draft selections to have dealt with injuries at some point in their career.

McMath is no exception. After three years as a reserve, he finally took over a starting position for the Tigers in 2020, playing in six games before suffering a hamstring injury that kept him out for the rest of the season.

He tallied 33 receptions for 195 yards and one touchdown prior to the injury. McMath was able to participate in the 2021 Senior Bowl, a promising sign for his health.

Special teams

The Titans already drafted one special teams standout in defensive back Elijah Molden, so why not another?

Though McMath didn't make much of an impact as a receiver prior to his senior season, he was a core special teams performer for the Tigers. He was one of the team's aces, using his speed to track down punt returners.

About upside

McMath is one of the most physically enticing receivers taken in the last few rounds.

He has an upper echelon frame, standing at 6-foot-2, 211 pounds. His 35-inch wingspan gives him a good catch radius.

But most importantly, McMath was timed in 4.39 seconds in the 40-yard dash at LSU's pro day, making him one of the fastest players in the draft, regardless of position.

Needs route running work

The one thing McMath needs is to work on the fundamentals at the wide receiver position.

His speed is good for deep routes, but he's lacking on anything that requires complexity. He'll need to get adjusted to the physicality that he'll face with NFL defensive backs, as well.

### WHAT'S IN A NAME? ALL YOU NEED TO KNOW ABOUT RACEY MCMATH

### BY MICHAEL HOGAN SI.COM MAY 4, 2021

Racey McMath. What a name.

But it's not just some random moniker. It is one that has meaning and significance.

When his mother was pregnant with him, she decided that would be his name because he consistently moved around.

"It felt like he was just racing in my stomach, so we said, 'Ok, that's going to be his name – let's call him Racey," his mother told LSU, where McMath played three collegiate seasons.

A sixth-round pick, McMath is one of two wide receivers the Tennessee Titans selected in the 2021 NFL Draft. And while how he got his name is probably the one thing everyone wondered upon his selection on Saturday, the 6-foot-3, 224-pounder is an interesting prospect for the Titans for many reasons.

Here are five things to know about one of the Titans' newest wide receivers:

He played with some of the best young wide receivers in the NFL. At LSU, McMath did not produce massive numbers on offense. He caught only 33 passes for 522 yards and four touchdowns in three seasons.

A lot of that had to do with the fact that he sat behind Minnesota Vikings star receiver Justin Jefferson, Cincinnati Bengals rookie Ja'Marr Chase and Carolina Panthers rookie Terrace Marshall Jr. Jefferson and Chase were first-round picks in 2020 and 2021, respectively, and Marshall was a second-round pick this year.

"To be honest, those guys, they are just great players," McMath said. "There were just kind of ahead of me and I learned from those guys and we always competed at the end of the day. I can't say that I didn't work hard or anything like that and that I didn't know what I was doing. But it was just something that happened. I know that everything happens for a reason and just waiting for the next step."

He shares a close relationship with Titans cornerback Kristian Fulton. Funny enough, McMath and Fulton, who the Titans selected in the second round of last year's draft, were college roommates. By now, Fulton has presumably welcomed his friend to Nashville.

"I'm pretty sure after things settle down I'm going to call and talk it up with him," McMath said shortly after he was picked. "That was my roommate at LSU, so we are closer than close."

McMath is a capable special teams contributor. While the Titans would like to see McMath develop as a receiver, he first will need to make an impact on special teams to make the roster and see action on game day.

Coach Mike Vrabel said the one thing that stood out about McMath in the pre-draft process was the high degree of "speed and violence" with which he plays.

"I feel like it is how I use my speed. I have the size," McMath said. "I play with a physical edge to the game, but I know my speed is a big thing in my getting up and down the field and making those plays."

He developed as a special teams contributor at LSU under Greg McMahon, who has been coaching that unit for more than a decade for numerous collegiate programs and the New Orleans Saints (2008-2016).

"Coach McMahon gave me the opportunity. He stayed on me. I always asked him questions and he always just gave me pointers on being a great special teamer because he saw the potential I had, and he always pushed me," he said. "He was the hardest on me at practice because he saw the potential. If I made a mistake, he would let me have it. I just know that was him wanting the best out of me because he saw the potential I had."

He's a champion. McMath helped lead his high school, Edna Karr, to a Louisiana state championship in 2016. As a sophomore at LSU in 2019, he contributed to a Tigers team that did not lose a game en route to dominating Clemson in the 2019 National Championship game.

A big-name connection. McMath had four touchdown receptions for LSU. He caught two of them from Heisman Trophy winner and 2020 No. 1 overall pick Joe Burrow, who now plays for the Bengals.

#### **ELIJAH MOLDEN**

### TITANS ROOKIE ELIJAH MOLDEN'S GOAL? PROVE HIS NFL VETERAN DAD'S HARD WORK PAID OFF

### TURRON DAVENPORT ESPN JUNE 20, 2021

NASHVILLE, Tenn. -- Elijah Molden was still in high school when then-University of Washington defensive coordinator Jimmy Lake started teaching him the Huskies' scheme. Lake received a call from Molden's mother, Christin, saying the young defensive back had sketched out pictures of the defense he had learned and covered his bedroom wall with them like posters.

"This guy means business," Lake thought to himself.

That's the impression Elijah, who was taken by the Tennessee Titans in the third round of the 2021 NFL draft, often leaves on those when talking about football. After all, playing cornerback is the family business. His father, Alex, was selected by the New Orleans Saints with the 11th pick in the 1996 draft and went on to play eight seasons with the San Diego Chargers and Detroit Lions.

"It wasn't like, 'You're going to get to the NFL or else.' But it was kind of just assumed that I would get here," Elijah said.

Elijah's path to the NFL was created in part by a great understanding of football passed along from his dad, who spent countless hours breaking down film and coaching his son from a young age.

### Growing up Molden

Elijah is the second oldest of Alex and Christin's eight children. Each of them was given a development plan. It started with gymnastics to learn balance. Then they transitioned to soccer to work on foot quickness and changing speeds.

After that, the Molden kids were allowed to play whatever they wanted -- not just football.

"Just because Daddy played doesn't mean you have to," Alex told his children. "But if you do, I got the playbook."

Elijah's love for football was sparked early when he was able to go into the Chargers' locker room with his dad. He got to hang out with greats such as running back LaDainian Tomlinson, linebacker Junior Seau and safety Rodney Harrison.

Watching his father run out of the tunnel before games to blaring hype music made Elijah want to follow in Alex's footsteps.

"There wasn't a day where I woke up and didn't want to be a football player," Elijah said.

He started asking detailed questions about football in the fourth grade. Alex wasn't surprised because he could see Elijah's passion and competitive spirit growing.

The next year, Alex and Christin allowed Elijah to play tackle football a year earlier than they had planned because Elijah needed that physical aspect of the game. His speed and strength stood out.

"I would get giddy," Alex said.
"[Elijah] was using stiff-arms, blowing kids up. He was having so much fun. When he put on the pads, it was just like me when I played. It gave him so much freedom."

Breaking down film with Dad

Elijah initially wanted to play running back because he loved Adrian Peterson. But Alex encouraged him to play defensive back once he got to the eighth grade, knowing he could begin to share his knowledge and experience.

"I had to approach him," Elijah said of Alex. "He'd never just show me. He was hands-off until I showed him I wanted to know."

Alex wanted his son to think like an eight-year NFL veteran rather than an eighth-grader. Unlike typical fans, the two didn't take in a football game in a few hours. Watching games turned into a four- or five-hour session.

"I would pause it after a big play and ask him if he knew why it happened," Alex said of their film study. "I'd explain to him what the DB's read was. You have to learn the reads and the keys. I would break things down like route patterns.

"When [opposing offenses] get to the 50-yard line, what are you thinking? I'm telling him, 'They're going to take their shot.' When you get 3-on-1, what are you thinking depending on what receiver is on the field side? They're trying to isolate. That really helped with football IQ, having him watch film and break down what the receiver or offensive coordinator was thinking. It's all about tendencies."

This is where the foundation of Elijah's football knowledge was built, which impressed the Titans in pre-draft interviews.

"I think he's been raised well. He was just really intelligent," GM Jon Robinson said after the Titans selected Elijah in the draft. "He knew about our football team. He had prepared for the interview by watching our football team. He spoke highly of how we played and the effort and the finish with which we play."

How Elijah ended up in Lake's hands

Alex got to coach Elijah as his position coach at West Linn High School in Oregon. One of his proudest memories came when Elijah was only 14 and locked down an opposing team's wide receiver who had been offered a scholarship to Arizona. When Elijah was a freshman, he got his own scholarship offer from Oregon, his father's alma mater, after attending one of the school's football camps.

Other offers followed.

When he was a junior, Elijah was offered a chance to visit the University of Washington and watch spring ball on an unofficial visit. Alex didn't think the long drive to the Seattle area was worth it -- especially since the school was a Pac-12 rival of Oregon's. So Elijah and his mother took the three-hour drive without him.

They were blown away by the campus and the program, so they arranged another visit, with Alex this time. Everything changed for Alex after he met Lake. Suddenly, the idea of turning over the keys to Elijah's success to his alma mater's rival wasn't such a bad idea.

"[Lake] broke down film, and the attention to detail was on another level," Alex said. "Also, the success he had with defensive backs made me realize this was the perfect breeding ground. He coached in the NFL. That set off bells with me. Yeah, I would have loved for [Elijah] to be a Duck, but it was a perfect scenario for him to go there."

Lake, who coached defensive backs in the NFL for the Tampa Bay Buccaneers (2006-07, 2010-11) and Detroit (2008), sold them on Washington's track record with defensive backs, such as NFL first-rounders Kevin King and Desmond Trufant.

"There was already proof in how we developed those guys, how they moved on and were successful in the NFL," Lake said. "Alex knew a lot of the guys that I had coached in the NFL and those guys being All-Pros, one of which was a future Hall of Famer in Ronde Barber, so he respected the process."

Lake, who's now the head coach at Washington, said Elijah was one of his favorite recruits to watch on film. He loved Elijah's physical ability and leadership, noting how the team would "sway with however Elijah was playing."

Elijah's inquisitive side came out as well. He asked detailed questions

about the Huskies' techniques and scheme. Lake was impressed that Elijah wanted to know what everyone around him was doing in addition to what his own duties were.

"He prides himself on learning every detail of the defense," Lake said. "You could see that he was a football junkie. When you got him on the phone, you could tell that he had a passion for playing."

Another Molden's NFL journey begins

Elijah developed into a top NFL prospect, finishing with 153 tackles (seven for a loss), five interceptions, 19 passes defended and four forced fumbles in 36 games at Washington.

"With what I taught him and what Coach Lake taught him at UW, he was seeing things at a totally different rate of speed," Alex said.

NFL scouts saw Elijah as one of the best nickel defenders in the 2021 draft class.

ESPN NFL analyst Louis Riddick jokingly referred to Elijah as the "Jedi of the slot" because of how well he played the nickel position.

"It's Luke Skywalker-type stuff. He can see all of these things, but there's never any panic," Riddick said. "There's a lot of chaos around him, but he's in control. That to me signifies a guy who's really dialed in to the game at another level. He comes from great bloodlines, and that stuff transfers. He'll quickly adapt to the pro game."

Making it to the NFL was always Elijah's goal, but the rookie said he isn't satisfied. For him, it's time to make sure all of the hard work his father poured into him pays off.

Elijah's message to his dad for Father's Day shows how much all of the lessons mean to him.

"Thank you for letting me live out my dreams and always giving me advice, keeping things in perspective," Elijah said. "When I step on the field, I can do what I do because of you, and when I'm off the field too. I appreciate that, and I love you!"

### HEADING INTO YEAR THREE, VERSATILE TITANS DB ELIJAH MOLDEN READY TO DO MORE

## BY JIM WYATT TENNESSEETITANS.COM JUNE 22, 2023

NASHVILLE – Elijah Molden first walked in the doors at Ascension Saint Thomas Sports Park in 2021 as a third-round draft pick of the team.

In a snap, the Titans defensive back is already in year three, and he can hardly believe it.

"It doesn't feel it," said Molden, shaking his head.

With the experience, Molden has a better understanding of what to expect heading into the 2023 season.

But he's hardly comfortable, and he doesn't want to be.

"There is (a comfort level), but at the same time I am trying to elevate my game," Molden said. "I don't ever really want to come in and be lackadaisical or too comfortable. So, what that means to me is learning a new position and testing the limits every day."

The versatile Molden has worked at a number of spots during his first few years with the team on defense and on special teams, and when he's played, he's performed well.

Unfortunately, Molden has also dealt with injuries, including a persistent groin injury that nearly sidelined him for all of the 2022 season. A year ago, Molden played in just two games, with one start, playing in 16 games, with seven starts, in his rookie season in 2021.

Molden said he's feeling better physically, but he admitted it's been tough mentally with the adversity, and setbacks. "It's been really tough," said Molden, who tallied 60 tackles and an interception as a rookie. "It's hard to explain. I feel like my family and a couple of other people really know what was going in and the deal behind everything. I just want to put it behind me, really. I am feeling a lot better now and I am definitely on the up-and-coming, and the Titans have been really helpful in the transition from rehab to action and now back on the field practicing."

This offseason, Molden has worked some at safety.

It's something Molden's coaches spoke to him about at the end of last season, and head coach Mike Vrabel discussed it with reporters during OTAs.

"We've actually played him in the back part of the field a little bit," Vrabel said of Molden. "I think that will be good for him. It will help him expand that role and expand his versatility. So, he can easily come down and play nickel. He was our [punt protector] on the punt team (in OTAs). So those are three valuable roles for a young defensive player. We need every player we can get out there healthy and being able to use that versatility.

"We talked about it in the offseason and just where we may need some depth," Vrabel continued when discussing giving Molden some experience at safety. "It's more or less to try and give guys another role outside of just a nickel, or maybe we're in a game and we're playing a lot of defense and you need a safety. So instead of having him always just being a corner conversation, [we] figured it would translate from the nickel back to safety."

Molden said he's willing to do whatever is asked of him.

Molden ended the offseason work on a high note, making an interception on the final day of OTAs.

"In this league," Molden said, "it's like the more versatile you are, the

more you're able to help out and be able to play anywhere."

The countdown to year three is ticking.

"I'm just really happy to be out here and have some fun again," Molden said. "Starting to feel healthy and all those things ... I'm starting to come back and feel like myself again."

#### CHRIS MOORE

VETERAN WR CHRIS MOORE READY TO DO HIS PART – IN NO. 11 – WITH THE TITANS

BY JIM WYATT TENNESSEETITANS.COM MAY 24, 2023

NASHVILLE – Chris Moore had a lot on his mind when he signed with the Titans last month.

The veteran receiver was on a new team, with new coaches and teammates around him.

It was time to learn a new playbook, and city.

Picking a jersey number wasn't something he'd thought a lot about.

So, he picked No.11 after previously wearing No.15 with the Texans.

"I'm not going to lie – at first, I didn't even think about that," Moore said with a smile. "Nick Westbrook-Ikhine had No.15, and I (thought), 'I need another number' and 11 looked smooth on me. So, I was like, that's what I am going to pick.

"And then I realized after, what I did..."

What Moore did, of course, was pick the number that was once worn in Tennessee by A.J. Brown, a fan favorite who was traded from the Titans to the Eagles during the 2022 NFL Draft. Others have also worn the number, of course, but Brown has worn in better than anyone with the Titans.

"I still like it," a smiling Moore said.
"It is what it is."

Moore wasn't signed to take Brown's place, and he wasn't signed to replace veteran Robert Woods either. In the offseason, Woods was waived – and he's since signed with the Texans. Moore's old club.

Chris Moore knows his role with the Titans is to do his part to help the

team win, and that's what he plans to do.

He's coming off the best season of his NFL career.

"I can do whatever they need me to do," Moore said. "First, I am a football player, and then I'm a receiver. Whatever they want me to do, I'm going to do it."

A fourth-round pick of the Baltimore Ravens in 2016, Moore spent the past two seasons with the Texans after spending his first five seasons in Baltimore.

In 2022, the 6-foot-1, 200-pound Moore hauled in 48 catches for 548 yards and two touchdowns while playing in 16 games, with seven starts.

In a Week 14 game at Dallas, Moore caught 10 passes for 124 yards. Moore also had a 100-yard game in 2021 against the Patriots, when he caught five passes for 109 yards, including a 67-yard touchdown pass from quarterback Davis Mills.

In six NFL seasons, Moore has 116 catches for 1,286 yards and eight touchdowns. Moore also has experience on special teams, including work as a kick returner. Moore has returned 46 kickoffs for a 23.5-yard average in his career.

Moore, who spent a year with new Titans OC Tim Kelly in Houston, said he feels comfortable in Tennessee and thinks he's found a good fit.

And, we're not just talking about his uniform.

"I just want my teammates to know that they can rely on me on the field," Moore said. "I'm going to be out there doing whatever they need me to do to help them win. It is always fun going into a new building, learning new faces. This is actually a very welcoming organization, people really get to know you, they are interested in who you are as a person. So, it has been a great time.

"At the end of the day personally, it is not really about the numbers, but it's about being with an organization that (wants) to win games. I just love the game of football and that's what I want to do."

DEANDRE HOPKINS IS NOT THE ONLY NEW SOURCE OF WISDOM FOR YOUNG TITANS' RECEIVERS

# BY PAUL KUHARSKY PAULKUHARSKY.COM AUGUST 6, 2023

NASHVILLE, Tenn. – Young Titans' receivers will undoubtedly learn a lot watching and listening to DeAndre Hopkins, who ranks seventh all-time in yards per game with 77.9.

But they've also got a more relatable veteran resource who's new to the locker room, who's earned rave reviews from Mike Vrabel. Chris Moore came into the league as a fourth-round pick by Baltimore in 2016 and made his way as a special teamer who maxed out with 21 catches through his first six seasons.

Only in Year 7, last year with the Texans, did he post notable numbers on offense, with 48 catches for 548 yards to go with two scores. That receiving yardage would have led the anemic 2022 Titans offense.

Vrabel said Moore carries himself "very, very professionally."

"I haven't been doing this so long, but you always kind of look at guys on other teams or you coach against them, watch them," Vrabel said. "I would have loved to have him a few years ago. I'm glad that we got him now. Professional, knows a bunch of spots. He's always over there on special teams, he runs, doesn't appear to get tired, jumps in there every opportunity and just a real professional and somebody that I've enjoyed coaching and having around here."

Said seventh-rounder Colton Dowell: He's been a tremendous influence to me personally. (In his early years) he's been a special teams guy who helps out on offense and that's how I kind of see myself. His wisdom is invaluable cause he's been there and he's done that and he's stuck around in the league and

he's been a great mentor for all of us."

Perhaps the most distinct of the compliments that Vrabel gave Moore was about not getting tired.

I'd imagine that would be an expectation for most receivers. But set one free on a couple long routes in a row and he generally gets a play off. It seems Moore doesn't require such rest.

He ran a 4.53 at his scouting combine – not the 4.4 that is the mark that generally earns a guy a "fast receiver" label, though there have been plenty of wideouts around his number who have played fast and had good success.

He certainly regards himself as having good speed.

"I'm fast, I would say I run every play, I don't get tired, I'm running full speed every play," he said when I asked about strengths and weaknesses. "I'm strong, I'm big (6-foot-1, 200 pounds), I don't know too many weaknesses that I can tell you. I just continue to train every day.

"I love to run, that's one of my favorite things, I ran track growing up. I take great care of my body."

Said Ryan Tannehill: "Chris is the Energizer Bunny, he just keeps going all day."

During the time between OTAs and the start of training camp, he said his workouts included shuttle runs: 5 yards and back, 10 yards and back, 15 yards and back, as many as six at a time. However long that took, he'd never rest for longer than twice that time.

As he's grown up in the game he's become a far better eater. He used to drink a lot of Mountain Dew. Now he doesn't eat sugar and tries to eat clean. He relies on meals – Pasta Bolognese is a favorite – and hardly snacks.

Right now I'd guess that after Hopkins and Treylon Burks, Kyle Philips will be the primary option in the slot, but Moore is in line as the fourth option and Nick Westbrook-Ikhine the fifth, though he's a lot like Moore.

Racey McMath and Reggie Roberson would be next in a fight for a sixth spot.

Like NWI, Moore is a devout special teamer. He's been working as a gunner on the punt coverage unit, a position of great value. That can chop into the value of a player like McMath.

"He's been a great influence," Westbrook-Ikhine said. "He's got a lot of speed, people have seen him make plays. He's a veteran who knows how to operate as a pro and I feel like it's been huge for a lot of the young guys and me, just watching him work, take care of his body and come out every day with energy and focus.

"He's always rolling, always running and he's fast. He's a good guy to try to compete with and stay up there with."

#### CALEB MURPHY

TITANS ROOKIE EDGE RUSHER CALEB MURPHY WORKING TO MAKE A NAME FOR HIMSELF IN THE NFL

# BY JIM WYATT TENNESSEETITANS.COM JUNE 26, 2023

NASHVILLE – Caleb Murphy wasn't drafted, but the edge rusher arrived in the NFL after a decorated collegiate career which saw him post some pretty mind-boggling stats.

Murphy, who played at Ferris State, set the single-season sacks record for all NCAA divisions with 25.5 in 2022, one year after tallying 14.5 sacks at the school.

Murphy also led all divisions a year ago with 39 tackles for loss, which matched the all-time, single-season record at any NCAA level.

Yet with the Titans, where he signed as an undrafted free agent after the NFL Draft, Murphy is just another rookie trying to make a name for himself.

Case in point: After offseason practices, Murphy could oftentimes be seen carrying extra helmets and gear of his veteran teammates.

"You have to do rookie duties," Murphy said with a smile. "You have get them things they need in the meeting rooms, making sure we're on top of our jobs and they lead us the right way. Little things like that, carrying helmets, it's not a problem at all."

Murphy, who received interest from a number of teams leading up to the draft, said he's doing everything he can to stick out for teammates and coaches in Tennessee.

"I felt like Tennessee was a good spot for me – they work hard, and I think there's an opportunity for me here," Murphy said. "I have to do my part which is to work hard myself – Coach (Mike) Vrabel

prides himself in working hard, so that is what I am going to do.

"It is definitely different coming in as a rookie, and you have to stay in the books."

A 6-foot-3, 254-pounder, Murphy looks the part in practices.

He's also done his part to put in extra work, and his teammates are noticing.

"I love Caleb," veteran Arden Key said. "He's a young guy who is willing to learn. He is always asking questions, coming up to me or Harold (Landry). He is a guy who is seeking knowledge. He is doing what coaches ask of him, and he is taking what he learned off the field and putting it to use on the field."

Titans outside linebackers coach Ryan Crow said Murphy just needs to keep working.

"Like all rookies, the first thing is he has to learn what to do, and be able to do it at a high level, and execute at a high level," Crow said. "I think for Caleb, special teams is important as well – find a way to get on special teams and continue to earn more roles as we continue to develop.

"The thing I love about Caleb is he came from a place where they won two national championships, and regardless of the level that's an awesome thing to have is a winning background. I am excited that he is here, and I'm excited to see him grow."

Murphy said he's working daily to improve his technique so he can add to his craft, and ability.

Murphy, who transferred to Ferris State from Grand Valley State, was an All-America performer in college. Nearly half of Murphy's tackles last season were for negative yards as Ferris State dominated their opponents on the way to their second consecutive NCAA Division II championship.

Murphy said it's too early to even start thinking about what he needs to

do to stick on the team's active roster for the 2023 season.

Right now, he focused on one thing.

"For me, myself, I just have to work hard, and worry about myself, and do what I can to help the team," Murphy said. "I've been watching the veterans – Harold Landry, Arden Key, Rashad Weaver, Sam (Okuayinonu), too. Watching those guys work, I'm hoping that makes me better and helps me craft myself into what I need to be to be a Titan.

"I just have to push myself as hard as I can."

### SEAN MURPHY-BUNTING EXCITED ABOUT HIS NEW JOURNEY WITH THE TITANS

### BY JIM WYATT TITANS ONLINE MAY 17, 2023

NASHVILLE – Sean Murphy-Bunting is preparing for his fifth NFL season.

He has a Super Bowl ring and 53 games of experience, not counting postseason play.

When the veteran cornerback joined the Titans earlier this offseason, however, he wanted to create a clean slate.

It started by picking a new number – No. 0.

"I wouldn't even say it was as important being No. 0," Murphy-Bunting said. "I think more so for me is just a new opportunity, to have a different journey. I've been through a lot throughout my years, and I've only been in the league for four full seasons.

"It was just a different journey for me, and a different opportunity. So, I just wanted a fresh start."

A second-round pick in the 2019 NFL Draft by Tampa Bay, Murphy-Bunting signed with the Titans back in March.

He's been working with his new teammates during the offseason program, practicing alongside a lot of younger teammates he's looking forward to mentoring while on the team.

Murphy-Bunting has plenty of moxie – he's started 36 of his 53 games in the NFL, all four years with the Buccaneers. He's been credited with 139 tackles, six interceptions, and 21 passes defensed in his career, along with four forced fumbles.

He's also proven to be a gamer. In 2020, Murphy-Bunting became the

first player with an interception in each of his first three playoff games since Hall of Famer Ed Reed while playing a key role in Tampa Bay's run to winning a Super Bowl trophy.

He thinks his versatility made him attractive to the Titans.

"I'm an athlete," he said. "I feel like I can honestly play any position in the secondary. I know pretty much every position in the secondary, and that's pretty much how I've always been. ... I've never looked at football as just knowing one thing, because at the end of the game you can be put in different situations, different positions and it doesn't really matter how you look at it. And the end of the day you have to do your job, or whatever coach needs of you."

Murphy-Bunting (6-0, 195) played in 12 games in 2022, with five starts, and he intercepted a pair of passes while tallying 27 tackles, one tackle for a loss, seven passes defensed and one forced fumble. He was one of eight Tampa Bay defenders to log at least 400 defensive snaps last season. He also played 120 snaps on special teams and made four kick-coverage stops.

His season was cut short in 2021 because of a dislocated elbow.

With the Titans, Murphy-Bunting said he's doing his best to fit in.

He likes the culture he's seen so far.

"I think it's more so being myself," he said. "I show up every day ready to work. If (teammates) have any questions for me, I am free to answer them. If there's anything they want to know from the past, what I have been through, how I have dealt with certain situations, I am always there to lend advice.

"I just want to build relationship with guys."

TITANS AGREE TO TERMS WITH VETERAN OFFENSIVE LINEMAN JUSTIN MURRAY

BY JIM WYATT TENNESSEETITANS.COM AUGUST 5, 2023

NASHVILLE – The Titans have agreed to terms with veteran offensive lineman Justin Murray.

Murray is expected to provide competition at a right tackle position that's been thinned out of late.

A 6-foot-5, 315-pounder, Murray initially joined the Broncos as an undrafted free agent in 2016. In addition to the Broncos, Murray has also spent time with the Buccaneers, Saints, Bengals, Cardinals, Bills and Raiders. Murray was released by the Raiders on August 1 after spending the offseason with the team.

Murray spent his longest stretch with the Cardinals, from 2019-2021, when played in 30 games, with 20 starts.

Murray, who played in college at Cincinnati, has worked at guard and tackle in his career.

Earlier this week, the Titans released Jamarco Jones. Also, offensive lineman John Ojukwu left practice early on Friday with an injury.

Nicholas Petit-Frere, who started 16 of 17 games for the Titans in 2022 at right tackle, is facing a six-game suspension for violating the NFL's gambling policy.

The Titans signed veteran Chris Hubbard at the beginning of the week, and Jaelyn Duncan, Zack Johnson and Andrew Rupcich are in the competition as well.

The Titans open the preseason next Saturday in Chicago against the Bears.

TITANS AGREE TO TERMS WITH VETERAN LINEBACKER BEN NIEMANN

BY JIM WYATT TITANS ONLINE APRIL 18, 2023

NASHVILLE – The Titans have agreed to terms with veteran linebacker Ben Niemann.

Niemann, who played his first four seasons with the Kansas City Chiefs, spent last season with the Arizona Cardinals.

In five NFL seasons, Niemann has tallied 237 tackles, two sacks, three passes defensed, six fumble recoveries and one forced fumble while playing in 79 games, with 21 starts.

Niemann, who played in college at Iowa, played in 62 games, with 12 starts, for the Chiefs from 2018-2021 after originally signing with Kansas City as an undrafted free agent.

Niemann (6-2, 235) won a Super Bowl ring with the Chiefs in 2019, when he played in 16 games.

Niemann, 27, played in 17 games last season for the Cardinals, when he made nine starts. He was credited with 70 stops in 2022.

Niemann played four seasons at Iowa, where he tallied 199 tackles, four sacks and two interceptions while starting the final 40 games of his collegiate career.

The Titans have now added eight free agents since free agency began last month.

#### THOMAS ODUKOYA

TITANS ADD TE THOMAS ODUKOYA OF THE NETHERLANDS AS PART OF THE 2022 INTERNATIONAL PLAYER PATHWAY PROGRAM

BY JIM WYATT TENNESSEETITANS.COM MAY 3, 2022

NASHVILLE – The Titans have added tight end Thomas Odukoya to the team's roster as part of the 2022 International Player Pathway program.

Odukoya, who is from the Netherlands, is one of four players league-wide to join an NFL club through the program, which is part of the league's efforts to strengthen the pipeline of international players while aiming to provide elite international athletes the opportunity to compete at the NFL level, improve their skills, and ultimately earn a spot on an NFL roster.

Titans GM Jon Robinson informed Odukoya of the news during a Zoom call. He's expected to be in Nashville next weekend for the team's rookie minicamp.

Odukoya, who played college football at Eastern Michigan University, started playing football at age 16 in the Netherlands where he was named the Dutch National MVP. He was a team captain for two seasons and received Academic All-MAC.

Odukoya (6-6, 263) played in 40 career games at Eastern Michigan, where he caught 21 passes for 194 yards and four touchdowns. Odukoya played in 13 games in 2021, when he tallied 13 catches for 130 yards and two scores.

In addition to Odukoya, three other players joined AFC South clubs as part of the program.

This year's participants are:

Player/Position/Country/NFL Club

Marcel
Dabo/DB/Germany/Indianapolis
Colts

Adedayo Odeleye/DL/United Kingdom/Houston Texans

Thomas Odukoya/TE/Netherlands/Tennesse e Titans

Ayo Oyelola/DB/United Kingdom/Jacksonville Jaguars

The four AFC South clubs will carry these players on their roster until the end of training camp. At that time, the players are eligible for an international player practice squad exemption, granting the team an extra practice squad member. Clubs have the opportunity to elevate the player to the active roster during the season.

'JUST A FINAL SHOVE, MAN.' A DAY IN THE TRAINING CAMP LIFE OF TITANS TE CHIG OKONKWO

BY JOE REXRODE THE ATHLETIC AUGUST 2, 2023

NASHVILLE, Tenn. — Chig Okonkwo emerged from the Tennessee Titans locker room at 9:25 a.m. Tuesday, the second day in full pads for a team and player pursuing the same objective — block better.

Okonkwo showed as a rookie fourth-round pick out of Maryland last season that he can run, change speeds, nail routes, win downfield and make plays in the passing game. Fellow second-year pro Treylon Burks has been the early standout of camp, and that in tandem with the addition of DeAndre Hopkins makes the Titans look a lot more dangerous on the outside than anyone would have guessed as of mid-July. Add Okonkwo and healthy second-year slot receiver Kyle Philips to the equation and Ryan Tannehill has intriguing options at hand when he's not handing to Derrick Henry.

And when he has enough time to throw behind a highly unproven offensive line. One thing that can help this offense is Okonkwo getting to the point where he can more effectively help that front when needed, which will also get him on the field more often. Which will remove his presence as any sort of tell for defenses. The Athletic watched Tuesday's practice from the perspective of Okonkwo as he continues to work on blocking, special teams and the skills that should allow him to improve on last year's 32 catches for 450 yards and three touchdowns - 24 of those catches, 278 yards and two touchdowns in the final seven games.

Titans tight end Chig Okonkwo celebrates after scoring against

Indianapolis last season. (Jenna Watson / IndyStar / USA Today)

Okonkwo guzzled a bottled water and started jogging toward Field 3, the most distant of three grass practice fields at St. Thomas Sports Park. He gave a "Shhhh" sign with his right index finger into the filming camera of social media coordinator Katie Moseley, then did some head bobs into the filming camera of social video producer Troy Wisneski. Team stretch ended at 9:40, at which point Vrabel gathered the entire team close for a few words that could not be picked up by observing media or fans.

Then it was time for individual drills. The first two for Okonkwo were special teams drills on Field 2, and Vrabel was front and center for the first, stopping it often to give technique instructions as would-be blockers tried to hold up would-be tacklers. Most of the participants were receivers, but Okonkwo, rookie tight end Josh Whyle and rookie linebacker Thomas Rush took turns engaging each other.

Then it was a kickoff return drill for Okonkwo, with special teams coordinator Craig Aukerman running the show. The point was to "flatten your guy out so he can't cut across your face and make the tackle," Okonkwo said later, and he did his best to stay in front of receiver Nick Westbrook-Ikhine and redirect him. Then Rush did the same with Okonkwo sprinting toward him.

At 9:51, it was time for Okonkwo to leave the skill group on Field 2 and get with the big uglies on Field 1. Combination blocks were the order of the day. Okonkwo and Jamarco Jones — who is trying to earn the starting right tackle spot for the first six games while Nicholas Petit-Frere sits out a gambling suspension — lined up next to each other and fired forward when offensive line coach Jason Houghtaling barked, "Turbo!"

Petit-Frere was waiting for them with a blocking pad, and they combined to drive him backward.

Players rotated spots often, Okonkwo holding the pad for a rep and combining on another rep with Chris Hubbard, the primary competitor with Jones to fill Petit-Frere's spot.

"Pad level! Pad level!" Houghtaling reminded one and all, and it's leverage and precision that have occupied Okonkwo's focus in an offseason of trying to become a more well-rounded player.

"And you can feel it too, when you're going, if you can stick a guy versus not quite getting it right," he said. "Technique is a lot more important than strength. Strength doesn't matter. Everybody's strong."

At 9:57, Okonkwo got back into skill mode on Field 1. A Titans practice tradition is a gathering of the entire team and Vrabel in the center. An offensive player and defensive player face each other. At Vrabel's whistle, the offensive player circles back and is flipped the football, the defensive player circles back the other way, and they meet in the middle to see if the ball carrier can elude the defender. There's no tackling to the ground, but there's an "Oooooohhhhhh!" every time a defender is juked and left grasping air.

Okonkwo elicited no such reaction, but he made a nice move on linebacker Chance Campbell, getting past him going left with Campbell getting a touch on Okonkwo. The 6-3, 238-pound Okonkwo got a defensive rep too—he may not play as much on special teams this season, but he has to be ready— and that was more impressive. He was all over one of the shiftiest players in camp, 5-11, 196-pound rookie receiver Kearis Jackson.

At 10:04, it was time for a 25-minute team period on Field 3. The closest thing the Titans have to real football in practice. No tackling to the ground. No hitting quarterbacks. But serious hitting all the same. And the first play of the team period

illustrated the work Okonkwo is trying to get done.

He lined up as an in-line tight end, on the left side of the line. In front of him was new outside linebacker Arden Key, whose energy, voice and playmaking have been constants throughout camp. Key has been trouble at times for new left tackle Andre Dillard. On this play, it was Okonkwo who engaged him with a big pop on a handoff to Derrick Henry, and Henry cut left off the block to reach the second level.

To the naked eye, it also looked like Okonkwo may have given Key's jersey a tug. Key said later it was not holding, and Okonkwo said of the finish to the block: "A shove. Just a final shove, man."

But the fact that it looked like it might have been speaks to the details Okonkwo and the Titans are pursuing.

"I think the biggest thing for Chig is going to continue to be his hand placement," Vrabel said. "I don't think we're going to make him any bigger, he's not going to be a 260-pound player. But I think we have to just continue to focus on his hands and making sure that they're inside, that they're strong and they're powerful. (He's) not going to be able to sustain against Arden or any player with your hands outside. You just don't have enough power. He's willing. I just think that the technique has to improve."

### So ... holding then?

"No, I felt like on the first glance ... like he let go when Arden broke the framework of his body, and tried to give him a shove, as what we coached to," Vrabel said. "I looked at it with a critical eye and I didn't see restriction at the point of attack. But again, I'm not an official. I just try to look and see what they call. I felt like he did let go and he did try to give him a shove. Then we'll see if that guy, in that case, Arden, can tackle Derrick. So again, I think it could have been better. I thought that it was smart not to grab him and

tug him. It was smart to give him a shove at the end like we teach. So started off not so well and probably then finished OK."

That's the level of analysis that can go into one rep. For the rest of the team period when the first-team offense was on the field, Okonkwo was in the lineup more often than not. He moved all around, did some more blocking — including a good pass protection rep on a completion to Hopkins — and ran several types of routes downfield. Tannehill targeted him on a short pass over the middle, but Amani Hooker read it perfectly and broke up the pass.

Okonkwo got open with sharp routes against Kristian Fulton, Sean Murphy-Bunting and Kevin Byard, but the ball went elsewhere each time. When the twos and threes hit the field, he mostly stood close to Tony Dews, who has switched this season from running backs coach to tight ends coach. Dews' instruction, for Okonkwo and other tight ends, was frequent.

More special teams drills followed the team period, with Okonkwo and others getting low to bat a large blue ball back toward Dews three times while shuffling from left to right—a drill designed to work on lateral quickness. After that, Okonkwo and Whyle were back at each other, one trying to block and the other trying to slip past. At 10:47, it was time for another long team drill. But this time, as planned before practice, just the twos and threes would go.

Okonkwo and other starters ran 10 sprints on Field 2 while it got started. Then they jogged over and cheered on their teammates. The horn sounded at 11:12 after a series of plays run by Malik Willis and Will Levis. Vrabel gathered the team close in the middle of Field 3. And at 11:16, it was time to break some players heading to fans to sign autographs, some doing media interviews, some getting individual work such as catching passes from the Jugs machines.

Okonkwo and Dews stood by those machines for several minutes, Dews

grabbing Okonkwo's arms and getting into some technique intricacies. Reporters gathered around Okonkwo a few minutes later and he was asked about playing for Dews.

"It's been fun, it's been interesting," Okonkwo said. "The man's loud. A loud guy, man, he likes to coach you really hard. It's a different coaching style, you just have to understand it, and you just have to get used to it. He just coaches you hard and that's how I wanted to be coached."

And that was after a light day. Heavier ones are on the way.

TITANS TE CHIG OKONKWO, P RYAN STONEHOUSE NAMED TO PFWA'S ALL-ROOKIE TEAM

BY JIM WYATT TENNESSEETITANS.COM JANUARY 24, 2023

NASHVILLE – A pair of Titans have been named to the Pro Football Writers Association's All-Rookie team – tight end Chig Okonkwo and punter Ryan Stonehouse.

Okonkwo, a fourth round draft pick of the team from Maryland, finished the 2022 season with 32 catches for 450 yards and three touchdowns.

Stonehouse, signed as an undrafted free agent from Colorado State, finished the 2022 season with a gross average of 53.10 yards per punt (90 punts for 4,779 yards). Stonehouse broke Sammy Baugh's single-season NFL record of 51.40 yards per punt, which was established in 1940 and was never matched among qualifiers (2.5 punts per team game) until Stonehouse's rookie campaign.

The rookie team was chosen in voting conducted by the Professional Football Writers of America (PFWA).

### CHIG OKONKWO'S CREW: TITANS REMIND HIM OF HOME, REFLECT NFL'S AFRICA PUSH

### BY JOE REXRODE THE ATHLETIC AUGUST 22, 2022

Titans rookie tight end Chigoziem Okonkwo got the football bug in second grade, his first year of playing and the first year he realized he could make some money off it.

So obsessed was young Okonkwo with the sport that he made sure it was on any TV he was around in his hometown of Powder Springs, Ga. He read whatever he could read, memorized every stat, every player, every bit of analysis he could find. He so impressed his classmates at the lunch table that he started charging them \$1 apiece — or an ice cream cup, their choice — for his commentary. They paid it, until the principal found out, halted the operation and called Okonkwo's parents.

"I told (the principal) it would never happen again," Okonkwo's mother, Isioma, recalled of a conversation from 15 years ago. "But I was so proud of that boy. He came home and thought he was in trouble, but I said, 'That's a very, very good thought, that is our culture, and maybe some time in the future you can bring that out. For now, allow your friends to come listen to you talk about the football for free."

Entrepreneurship is a staple of the Igbo people of Nigeria, Isioma said, and that's the first thing that came to mind for her and her husband, Charlton, when they heard of their youngest child's exploits. Nigerian culture is something they talked about throughout the raising of Okonkwo and his two older sisters. It is something Okonkwo became more aware of at 15 when his father tragically passed away of a heart attack while out to dinner with his mother. And it is something he celebrates daily now.

Saturday, a night that saw Okonkwo catch a touchdown pass from Malik Willis in a 13-3 preseason win over Tampa Bay at Nissan Stadium, could be the last time a group of Titans who have bonded over their shared heritage are all in uniform together. Tuesday is another roster cut day, to get it down to 80. The Titans waived four players Monday, so one more must go. Okonkwo and four Nigerian teammates have very different stories and football trajectories.

Okonkwo, a promising fourth-round tight end out of Maryland, will be on the team and potentially a handy addition to the passing game. Ola Adeniyi, born in Nigeria, raised mostly in Houston and a Nashville revelation last season, should again provide quality outside linebacker depth. David Anenih, born in Dallas to parents who had recently moved from Nigeria, has been a passrushing standout in two preseason games, and the rookie looks like a practice squad candidate at least. Rookie tight end Thomas Odukova, born in Amsterdam to a Dutch mother and Nigerian father, can occupy that practice squad without costing the Titans a spot — that's the advantage of the NFL's Player Pathway International program, which got Odukoya to Nashville.

"But I feel like I've got to come out every day and prove I deserve that spot," said the 6-foot-6, 253-pound Odukoya, who dominated club football in the Netherlands, sent highlight tapes to coaches all over the United States, played for two junior colleges and finally found success at Eastern Michigan.

The guy to watch Tuesday is defensive tackle Sam Okuayinonu. "Sam O.," as they call him around Titans camp, is a popular figure around the team. He's close with Okonkwo, his Maryland teammate, and that relationship is part of why Okuayinonu signed with the Titans after going undrafted. He was a captain at Maryland and he's doing all he can to add his name to an NFL trend and pursuit — the league is pouring resources into outreach

efforts in Africa. Last season it reported more than 100 players on active rosters who were either born in Africa or whose parents were born in Africa.

Okuayinonu also is quite undersized for an NFL defensive tackle at 6-1, 269, and based on his opportunities and play in camp he's an active roster long shot, a practice squad hopeful and a Tuesday cut candidate. Ask Okonkwo about Okuayinonu and he'll tell you he's "an inspiration to me" and someone who shouldn't be underestimated. He's certainly been through more than most, seeing things as a young child that no one should have to see.

Born in Monrovia, Liberia, to a Liberian mother and Nigerian father, Okuayinonu was raised there by his mother, Clara, and was attending her college graduation party as a 5-year-old in 2003 when gunfire turned the celebration into chaos. The Second Liberian Civil War, which had been raging since 1999, had reached the doorstep of Monrovia. He ended up separated from his mother, fleeing with his aunt and cousin.

"The gunfire was so heavy, we couldn't turn around," said Okuayinonu, who ended up south of a primary bridge near the city, hiding in an uncle's house, protected from becoming a child soldier but not from seeing dead bodies floating in the water or starving people resorting to cannibalism.

He found out his mother was still alive when her first shipment of food — delivered by clandestine kayak — arrived. They could not speak or communicate for months, until the August 2003 ceasefire resulted in the reopening of the bridge and thousands of people streaming across to find their loved ones. That's a memory seared into Okuayinonu's brain.

"An incredible moment, a blessing," he said. "My mom's my everything. I got to reunite with her, and a lot of kids didn't get that privilege."

They moved together a few years later to Lowell, Mass., where some of their family members had already relocated. That's where he fell in love with American football. That's how it usually goes for kids from other parts of the world with a sport that dominates American culture but does not have the global pull of sports such as soccer or basketball, and that's what the NFL wants to change. That's how it went for Chic Ejiasi, too.

Ejiasi was born in Houston to parents who had recently emigrated from Nigeria. The family moved a few years later to Iowa, where Ejiasi's parents worked as nurses and he became an Iowa Hawkeyes enthusiast. He eventually walked on to Kirk Ferentz's program, lettering all four seasons as a defensive back and contributing to Big Ten championship teams in 2002 and 2004. He graduated with a health and sports studies degree in 2005, tried coaching briefly but ultimately returned as the program's first director of player development helping players transition from high school to college, helping them excel in college, helping them find internships and employment.

The Titans hired him away from Iowa in 2016 to be their director of player engagement. He has been with the franchise since and he and his wife, Ellie, have a 2-year-old son named Obi — officially Miles Obioma, Obioma translating to "kind hearted." Ejiasi's job is much the same, helping Titans transition to this life. He loves serving and seeing young professionals benefit from and give to their community. He might be having as much fun during this preseason camp as he's had in this job.

"Taking over the league," Ejiasi said with a smile of the increase of African players in the league and with the Titans, which has meant in recent weeks a lot of sharing of stories, conversations about culture and even discovering others on the team with African heritage — such as receiver Nick Westbrook-Ikhine and safety Josh Kalu.

"It's like we kind of all have that understanding of how we grew up," Ejiasi said, and they all have strong feelings on how that culture led them here.

Ejiasi: "For me it was, we were very academically focused in our family. All about giving our best and trying and being the best we could be, especially academically."

Anenih: "I would say it's a pretty big difference from American culture. In terms of how to live, maturity. Like my parents, they've done a really good job of teaching me how to live and good habits to have. ... Respect. Respect for your elders, that's probably the biggest thing I would say."

Adeniyi: "We see our elderly, we respect them. We respect everybody we come around. Coaches, custodians, cafeteria ladies. That's what it is."

Okuayinonu: "To me it's like there's a little bit more pressure to go harder, knowing the sacrifices my mom made to make this possible for me."

Odukoya: "Obviously there's the genetic component of being big and strong, and I'm proud of that, but I also think Nigerians are known for their hard work and work ethic, which you need in the NFL. That shared culture, we definitely take pride in that."

Okonkwo: "Relentless hard work. That's the only way you're going to get anything in life."

Okonkwo also realized he had misperceptions of Nigeria until he visited for the first time. This was in 2017, three years after the tragic passing of his father, to visit extended family and celebrate the life of his father with them.

"People obviously have a negative perception of Africa. They think it's like dirt, everything is poor. That's not the case. It's literally like anywhere else," Okonkwo said. "If you see my uncles' houses over there, they're bigger than multimillion dollar houses here. That's a big thing I took away, the perception and reality. Everything isn't dirt and poverty."

Okonkwo would like to go back soon to get involved in outreach efforts, NFL-devised or otherwise. Adenivi is committed to doing so next offseason, as part of NFL Africa. Former Giants star defensive end Osi Umenyiora, who was born in London to Nigerian parents, idea brought the to NFL commissioner Roger Goodell years ago and led in June in Ghana an event called NFL Africa: The Touchdown.

combine-like included development camp, a flag football clinic and fan events. The idea is to find and develop talent but also to increase international exposure to the game. The Philadelphia Eagles, for example, are marketing in Ghana as part of an effort to create regional fandom for various teams in different parts of the continent. This had to make business sense for the league to happen. The NFL reports 85 foreign-born players took at least one snap in the 2021 season — compared with 62 in 2014 — and that Nigeria, Canada and Australia are driving the growth.

But for Umenyiora and others with African roots who took part and will continue to take part, it's personal and about providing opportunities. The NFL isn't the only pathway for football to change a life. College football can open many more doors for kids with ability. Foreign-born FBS players more than doubled from 2014 to 2020, from 162 to 325. Roman Oben, the NFL's vice president of football development and the first Cameroon-born player drafted into the NFL, said he got emotional on the trip to Ghana.

"The school kids, the genuine passion and excitement they had, the appreciation, it takes you back," said Oben, a 12-year offensive tackle who won a Super Bowl with the Bucs. "It makes you think about where you came from."

And sometimes that's best explained with a story. Second-grade Okonkwo was surprised that day he came home from school and his parents weren't mad about his entrepreneurial efforts. A couple years later, he came home proudly showing them a 93 he got on a math test.

"A 93?" Isioma Okonkwo said to her son. "Did somebody get 100? Why weren't you the one who got 100?"

#### SAM OKUAYINONU

TITANS' OKUAYINONU RETURNS TO ALMA MATER FOR YOUTH FOOTBALL CAMP

BY CAM DERR FOX 21 JUNE 22, 2023

MOUNTAIN IRON, Minn.-School's out which means camp season is in. Today in Mountain Iron, campers got a chance to learn from a pro.

Minnesota North College held its Annual Mesabi Range Pepper Lysaker Football Camp with a special guest appearance from a former Norsemen football alum.

Titans' defensive tackle, Sam Okuayinonu, returned to the Range to help teach campers the fundamentals of the game, with the aim of inspiring young athletes to chase their dreams.

Okuayinonu got his start at Mesabi Range College back in 2018. After an impressive first year campaign with the Norseman, he took his talents to the University of Maryland before landing a spot with the Tennessee Titans last season.

Okuayinonu says he hasn't forgotten his roots. Crediting Minnesota North College for kickstarting his journey to the NFL, hoping to be an example for kids with similar dreams.

"Anything is possible. It doesn't matter where you start or how you start, how late you start. It's all about your drive, your determination to where you want to get to in life and putting in the work ethic. If they could just learn one thing to help them improve in any way, like life or football, that's all it's about," says Okuayinonu.

The camp hosted over 30 campers who each walked away better football players and some, with a goal to one day reach the League.

"Help me with my football dreams because I'm trying to make it to the NFL. Parents might think, 'I don't know if this is going to happen." But I'm trying as hard as I can to get to the NFL, I'll see you there," says camper Mason Elhardt.

CONNECTED BY THEIR
WEST AFRICAN LINEAGE,
TITANS TEAMMATES
CHIG OKONKWO AND
SAM OKUAYINONU
DISCUSS THEIR JOURNEY
TO THE NFL IN MUSIC
CITY FOOTBALL, TRACK
2

### BY JIM WYATT TENNESSEETITANS.COM AUGUST 4, 2023

NASHVILLE – The second edition of Music City Football takes a look into the NFL journey for second-year Titans teammates Chig Okonkwo and Sam Okuayinonu, two players with African lineage.

The 11-minute feature, titled "Afrobeat", went live on Thursday night on Tennessee Titans YouTube channel.

#### WATCH IT: HERE.

There are more than 125 Africanborn or first-generation players in the NFL, including Okonkwo and Okuayinonu.

At the start of the episode, Okonkwo and Okuayinonu sit down with Director of Player Engagement Chic Ejiasi, whose parents are from Nigeria, for a dinner, and it spawns into a deeper dive into the personal lives of the two Titans.

Okonkwo, a tight end, discussed the impact his father's death had on him at a young age. Okonkwo was just 15 when his father died of a heart attack.

"In the Nigerian culture, I became the man of the house right then, at 15," Okonkwo said. "All I wanted to do was make sure my family was straight. ... When my dad died, it opened my eyes to, Man, the world is real."

Okuayinonu, a native of Liberia, lived in the country until he was 12 years old, when he escaped the country's civil war.

"Growing up in Liberia, it was great," Okuayinonu said. "My mom and my grandmom, my grandmom worked really hard to get us into a comfortable place in Liberia. (Then) in 2003, the civil work broke out in my country, and it was a really tough time. A lot of kids didn't get to see their parents again.

"Me and my mom ended up getting separated during the war, and that was a tough time for me, because my mom is my best friend. She's my everything."

Okuayononu and his mom reunited after the war. Okuayinonu returned to Liberia in 2021.

Music City Football, which will air exclusively on YouTube, will include roughly four to six stories that will air into the fall.

The premier episode, which debuted in May, featured new Titans General Manager Ran Carthon.

"We have incredible access, and we feel like with that access, there's another level to the layer we can tell," said Surf Melendez, Vice President and Executive Creative Director for the Titans. "We're trying to create a closer connection with our fans, with our team, so they see things they don't normally get to see. We want to be close with our fans."

#### Also in the works:

-A feature on new Titans linebacker Azeez Al-Shaair and his road to the NFL. A crew went to Tampa, Fla., to visit with Al-Shaair and his mother, showing his long journey, which included a time when he was homeless.

-A feature on Titans fan Colin Jones, a drummer in Circa Waves with a Middle Tennessee connection. Jones, who lives in London, is a big Titans fans who even named his son "Tennessee."

All the episodes will be roughly eight to 12 minutes.

"Every episode has its own story," said Michael Fertig, Producer, Video Content with the Titans. "We're trying to humanize our players, coaches, and members of the organization. We're trying to go beyond the podium, beyond what people see on a Sunday. We're trying to show these are real people with real lives, and they struggle with real things just like everybody else, but they're a part of this great organization."

Subscribe to the Tennessee Titans YouTube and never miss and episode of the Music City Football, presented by SeatGeek.

# 3 THINGS TO KNOW ABOUT OHIO STATE OL NICHOLAS PETIT-FRERE, A TENNESSEE TITANS THIRD-ROUND PICK

BY MIKE ORGAN THE TENNESSEAN APRIL 29, 2022

Ohio State offensive tackle Nicholas Petit-Frere was taken by the Tennessee Titans in the third round with the No. 69 pick of the 2022 NFL Draft on Friday.

Petit-Frere comes from Titans coach Mike Vrabel's alma mater where he got a wealth of experience in his college career.

Here's what to know about Petit-Frere:

As versatile as he is large

Ohio State's Nicholas Petit-Frere addresses media before Maryland game

Petit-Frere is huge at 6-foot-5, 316 pounds and he's also flexible with the ability to play either tackle position on the offensive line.

His wide base gives allows him to cover a lot of space when he moves laterally.

Petit-Frere's footwork is exceptional for his size and the main reason he was used at right and left tackle. He is better at right tackle, which is where he is expected to begin his NFL career.

Lofty expectations

Petit-Frere grew up in grew up in Tampa, Florida, and played football and basketball at Berkeley Preparatory School.

He quickly became a better football player than basketball and developed into one of the nation's top offensive line prospects by the time he was a senior. He was a consensus five-star recruit who also received offers from Alabama, Florida and several other Power

Five programs before choosing Ohio State.

After redshirting his freshman year at Ohio State, Petit-Frere earned the starting right tackle position heading into the 2020 season. He played in 35 games between 2018-21 and started in 20.

Petit-Frere earned All-America first-team honors in 2021 by the Football Writers Association of America and CBS Sports. He was also on the 2021 Outland Trophy Watch List.

Improvement needed

Quarterback Ryan Tannehill was sacked 47 times last season so it's easy to see why the Titans went after an offensive lineman.

The problem, however, is that Petit-Frere was a better run blocker in college than pass protector.

He'll need to work on his pass blocking to become the valuable asset the Titans hope he will become.

#### KYLE PHILIPS

### PHILIPS EAGER TO RETURN AFTER FRUSTRATING ROOKIE SEASON

### BY TERRY MCCORMICK TITANINSIDER.COM JULY 29, 2023

Kyle Philips' rookie season was derailed by a shoulder injury. TERRY MCCORMICK

Kyle Philips' rookie season didn't go exactly as planned.

The slot receiver started out strong, catching six passes for 66 yards, including one that set up a last-second field goal (missed by Randy Bullock) in the season opener against the New York Giants.

He even added a 46-yard punt return in that game to provide plenty of excitement and hope for Titans fans for the fifth-round pick from UCLA.

From there, Philips' train derailed. He had just two more catches for 12 yards and even muffed a couple of punts before landing on injured reserve after week five with a AC joint problem in his shoulder.

"It was real frustrating. You want to be a part of the team and help the team out. It sucks," Philips said of missing three-fourths of the season." You see your guys going in every day and putting in a lot of work and not being able to do that with them. It kind of eats at you a little bit."

Like so many others on the 2022 Titans, his season was lost to rehab in the trainers room. Philips kept working each week to get back to finish his rookie year, but it didn't happen.

"I didn't really (know I couldn't get back) until the end of the season. Each week I was coming in, trying to get better, trying to get back and I really didn't know until the last game and season was over at that point," he said.. While Philips didn't actually play much as a rookie, it doesn't mean he still feelsl like one in this camp.

"I wasn't able to play, but I was still able to meet with the coaches, learn offenses, learn defenses, watch a lot of film and seeing how guys run certain routes, certain stems they make and all that stuff, I was able to learn a lot." he said.

Healthy again, and having added a few pounds, Philips is excited for what could be for him this season. He figures to be the team's slot receiver, serving as a chains mover and complment to DeAndre Hopkins and Treylon Burks..

"It feels night and day. Coming in as a rookie, you never know how things are going to go. Having that year under me, knowing what to expect, what these practices are going to be like, it gives me a lot of confidence going into it," Philips said.

He also figures to be a good fit for Tim Kelly's up-tempo offense that features a lot more shorter, quicker throws..

"I feel like Tim has done a great job implementing this offense, putting it in in very great details, so we know what to do and can go out there and play fast," he said.

Saturday's camp action

Quarterback Malik Willis continues to learn and Saturday was no exception. Willis had a pass picked off in team drills when outside linebacker Rashad Weaver dipped back into the passing lanes and corralled the ball well before it reached its intended target.

But Willis showed his growth on the next play. He dialed up a perfect strike about 50 yards downfield to Chris Moore for a touchdown.

"I think that's the life of any player. As an o-lineman, if you lose a rep to a great defensive lineman, you can't come back the next play and not play as hard as you can," Willis said of his redemption.

Willis later had an even better throw to Colton Dowell deep on the left sideline. The ball hit Dowell in the hands, but safety Mike Brown raked it out for an incompletion before he could put it away.

Play of the day

In one-on-ones, Kristian Fulton was draped all over Treylon Burks on a go route, but Ryan Tannehill put the ball in a perfect spot and Burks made a diving catch in the end zone. Also in contention, was Weaver's interception off Willis. Also, had Dowell been able to hold on to Willis' sideline throw in the bucket, that might have been a winner.

Right tackle revolving door

Jamarco Jones and Chris Hubbard alternated reps at right tackle on Saturday, after Jones was out on Friday. Rookie Jaelyn Duncan, who got the first-team reps on Friday, worked with the second team on Saturday.

Inside linebacker battle

The Titans have a battle at inside linebacker to play opposite Azeez Al-Shaair between Monty Rice and Jack Gibbens. Rice got the first-team work on Wednesday and Saturday, while Gibbens worked with the first unit on Friday.

Out of practice

Tight end Josh Whyle has not done anything much beyond stretch the past two days. He was not on the field at all in Wednesday's work.

### HOW TITANS ROOKIE WR EARNED THE NICKNAME 'THE PROFESSOR'

### BY MICHAEL GALLAGHER THE NASHVILLE POST AUGUST 15, 2022

Thirteen practices into his rookie season, and Tennessee Titans receiver Kyle Philips has already earned a reputation for being deceptively difficult to cover.

But Philips' uncanny ability to seemingly always have the right answer during team meetings has also earned him a nickname from the Titans coaching staff.

"He's a bit of a know-it-all, but that's why I call him 'The Professor' because there's nothing he doesn't know," Titans wide receivers coach Rob Moore said on Monday. "His passion for the game shows up a lot. When you talk to him about it, he really does have a good mind for the game. You can make adjustments [for him] in a quick moment, and he can adjust to it."

Added Philips: "It definitely makes me feel good. But it also puts a little bit of a target on my back. He'll throw some trick questions out there to try and catch me. When he does, he doesn't let me live it down. So, it goes both ways."

From terminology to route running, Philips spends most of his free time breaking down film — of himself, of his teammates and of any receiver who happens to have a highlight reel on YouTube.

"I started [studying receivers] in middle school," Philips admitted, adding he will watch a video on YouTube and say to himself, "I want to try and add that to my game."

Although Tennessee's WR group is relatively young and inexperienced, Robert Woods notwithstanding, Philips disclosed there is plenty to learn from the group of fellow pass catchers.

The Titans have a solid mix of physical, speed and possession receivers. That eclectic mix of size, quickness, strength, route running and elusiveness is what Philips credits for helping him round out his skillset.

"I study every receiver I can," Philips said. "Just being out here, I'd say [I study] a lot of Robert Woods, Mason Kinsey and Nick Westbrook-Ikhine. I like to take an aspect of every little bit of their game — with Robert just how good he is with his hands, Nick his releases, and Mason just how explosive he is in and out of his cuts."

### WHO IS DILLON RADUNZ AND WHY DID THE TITANS DRAFT HIM IN ROUND 2?

## BY MICHAEL HOGAN SI.COM MAY 2, 2021

The right tackle competition for the Tennessee Titans got much more interesting on day two of the NFL Draft.

A few weeks ago, coach Mike Vrabel, when asked about the position, said there was no predetermined depth chart. Those with a chance to end up on top include free agent Kendall Lamm, the recently re-signed Ty Sambrailo and David Quessenberry.

Dillon Radunz, Tennessee's second-round pick, will add some youth to the battle. While the 6-foot-6, 298-pound North Dakota State product knows he will be the least experienced player compared to the three veterans, but he also has every intention of winning the job. Because that's just who he is.

"I'm always going to want to start. I'm not going to speak it into existence that I won't be (the starter), if that for some reason happens," Radunz said. "I'm always going to be competitive. I'm always going to want teams to win. I'm always going to want my team to win, so I'll push the guys in front of me and make sure they're on their P's and Q's about that. It's going to be a competitive atmosphere."

What to know about the newest candidate to be the Titans' right tackle:

He prides himself on versatility. A few days before the NFL Draft, ESPN's Jeremy Fowler reported that Radunz's stock was rising because some people around the league believed he could play all five offensive line spots.

Radunz said he focused on making himself versatile throughout the draft process. That will be important because he primarily played left tackle in college. He will be shuffling over to the other side in the NFL, at least early on, and may also be expected to play other positions.

"I've been working on it in the offseason, doing drills and stuff with the right tackle if that is the position they want me to be at," he said. "So, I've been working on both sides of the ball, switching up my stance like that, so that is probably the biggest challenge and then making sure everything you're dotting your I's and crossing your T's when you switch over."

He has plenty of experience with NFL players and coaches. Leading up to the NFL Draft, Radunz trained with one of the best offensive tackles in recent league history, Joe Staley, the former San Francisco 49er who made six Pro Bowl appearances and made the Pro Football Hall of Fame All-2010s team. He has also worked with former NFL offensive line coach Paul Alexander.

"I flew out to California immediately after that game, went to train with Joe Staley, ex-49er, future Hall of Famer, so he was super good in my development," Radunz said "He was a huge testament to that, so shout out to him. I did that a lot with previous NFL players. I worked out with Paul Alexander. He was a previous NFL coach."

And of course, he has played with some NFL players at NDSU, including the No. 3 overall pick in this year's draft, quarterback Trey Lance, and 2016 No. 1 overall pick, quarterback Carson Wentz.

He feels like his stock rose at Senior Bowl. Radunz played in just two games in the past several months due to COVID-19, and only one of those was for the NDSU Bison due to COVID-19. The other was at the Reese's Senior Bowl, where he was named player of the week after a strong showing throughout.

"You can always lift weights, stuff like that, but there's something

different about hitting guys," he said. "So, being able to just hit pads, being able to train with other offensive linemen, they understand the physicality of the game, so having them hold pads for you and stuff. It's been difficult, but at the same time, I think I did a good job at it. Things showed at the Senior Bowl, and we'll continue to do that through OTAs and rookie minicamp."

Titans general manager Jon Robinson agreed.

"Their season was shortened obviously. That Senior Bowl exposure was really good for him to go against some of the best of the best in college football," Robinson said. "Got a chance to spend some time down there with him, get to know him. He's about what we're about, you know, football-wise and makeup and commitment to being a good football player."

He's durable. After redshirting as a freshman, he entered the 2017 season with a much large role. However, he tore his ACL after playing 15 snaps in NDSU's season-opener the following season and went on to miss the entire season.

After that, though, he went on to start 32 consecutive games for the Bison. He enters the NFL about as healthy as could be.

"My body is super fresh," he said. "I literally have no injuries at all, no nicks and bruises. I was able to gain a lot of strength too through that because I wasn't playing in the season, so my body's in tip-top shape. It's just a matter of getting back into or I should say coasting into that football shape that I was talking about since I haven't played football, but I'd say there's a lot of positives about only playing one game."

#### MONTY RICE

FORMER JAMES CLEMENS STANDOUT MONTY RICE HOSTS FIRST FOOTBALL CAMP

### BY GEORGIA CHAMBERS WAFF JUNE 10, 2023

MADISON, Ala. (WAFF) - Tennessee Titans linebacker and former James Clemens standout Monty Rice was putting kids to work on Saturday for his first youth football camp.

Rice, alongside his peers and James Clemens Head Coach Chad McGehee, ran kids through a workout on the Jets turf field, complete with various football drills and conditioning. This was Rice's first football camp for his hometown community, but he says it won't be his last. He wants these kids to understand anything is possible with the right mindset, coupled with hard work.

"I think it's huge to have people that lived in the same area that you did, grew up in the same area you did, and they doing something that you want to do," Rice said. "That just let the kids know that, 'Hey if Monty Rice can do it, I can do it.' That's just the example I want to set. I used to have teachers when I was young, they were like, 'Only the one percent make it,' and I'm like, 'Why can't I be the one percent?' And that's the same thing for these kids. Y'all can be the one percent if you choose to."

Kids of all ages participated in the camp, but Rice didn't take it easy on any of the campers. He says coaches held him to a certain standard, so he wanted to do the same for all those who participated.

"I'm not going to let them cheat the game because the coaches that I had, Coach [Kirby] Smart, coaches at James Clemens... They didn't let us cheat it when we was here, so I just want to show them like, 'Hey, football taught me more than any school or any teacher could teach me.' It teaches you how to work

with people you might not like all the time, teaches you teamwork, teaches you discipline," Rice said. "When coach says foot behind the line, it's foot behind the line, and those life skills go a long way."

### CHILDHOOD TITANS FAN MONTY RICE NOW WANTS TO MAKE A NAME FOR HIMSELF WITH TEAM

## BY JIM WYATT TENNESSEE TITANS MAY 24, 2021

NASHVILLE – Monty Rice remembers his first Titans game well.

A native of Huntsville, Alabama, Rice was just 10 years old in 2009, when he traveled to Nashville with a friend. Nissan Stadium was called LP Field back then, and Rice was decked out in a Titans jersey.

"Peyton Manning lit the Titans up on Sunday Night Football," said Rice, who was picked by the Titans in the third round of the 2021 NFL Draft. "That was my first game. ... Was I upset? Nah, I was just happy to be there."

A month later, Rice was back at the stadium for a more memorable game.

This one turned out better for the Titans.

"The game against the Cardinals," Rice said. "When Vince Young threw the touchdown pass (to Kenny Britt to cap a 99-yard drive to win in). I remember the stadium went nuts. I was like, 'Damn, this is crazy."

Fast forward to now, and it almost seems surreal.

Rice, an inside linebacker who played in college at the University of Georgia, is now a Titan himself.

He just wrapped up his first full week of practice, which started with the rookie minicamp last weekend. This week he'll take the field with veterans during organized team activities as his NFL career gets under way.

Rice, who said his favorite Titans growing up were Keith Bulluck,

Chris Johnson, Cortland Finnegan and Kyle Vanden Bosch, estimates he attended roughly 8-10 Titans games as a youngster. He used to wear a No.9 Steve McNair jersey, or Vince Young's No.10.

Now, he wants to make a name for himself.

"Keith Bulluck, he just played the right way," Rice said. "He played with a chip on his shoulder on every snap, and that's kind of how I carry myself."

A 6-foot, 233-pounder, Rice was picked by the Titans with the 92nd overall pick.

Rice was one of five finalists for the Butkus Award, which recognizes the nation's best linebacker, in 2020. He was a starter at LB in eight of 10 games, when he was in on 49 tackles, and four tackles for a loss.

Rice started all 14 games for the Bulldogs in 2019, when he racked up 89 tackles, and three tackles for a loss. Rice was second team All-SEC in 2019, when he was the co-winner of the Vince Dooley Defensive MVP. He earned first team All-SEC accolades in 2020.

Rice said he feels fortunate to be in the NFL.

In time, he hopes to make a name for himself.

"It is a blessing to be able to put on an NFL helmet," he said. "Playing in the NFL was my childhood dream since I was nine years old.

"Now that I'm here, I'm going to work, and try to do whatever I can to help the team win. And hopefully I can leave a positive impact on everybody I come across. That's how I was raised."

TITANS TE KEVIN RADER MANAGES DIABETES LIKE A PRO, AND HE HOPES TO INSPIRE OTHERS WHILE BRINGING ATTENTION TO JDRF AS PART OF 'MY CAUSE, MY CLEATS' CAMPAIGN

### BY JIM WYATT TENNESSEETITANS.COM DECEMBER 01, 2022

NASHVILLE – Kevin Rader was a freshman in high school when he was first diagnosed with Type 1 diabetes.

It was a shock to the system, leaving him with many unknowns.

Reality hit when doctors checked his blood sugar, and it was 786.

"I lost 30 pounds in 3 or 4 days," said the Titans tight end. "No one in my family ever had diabetes, so no one knew what was wrong with me. It wasn't easy at first – it was definitely a learning curve for me. But you adjust. And now, I think I manage it great."

Rader, in his first season with the Titans after playing the previous two seasons with the Steelers, now wants to do his part to help bring awareness to the disease while encouraging others.

As part of the NFL's 'My Cause, My Cleats' campaign, Rader plans to wear cleats that bring attention to JDRF (Juvenile Diabetes Research Foundation). The words "Improving Lives Curing Type 1 Diabetes" also decorate the colorful shoes.

The annual 'My Cause, My Cleats' initiative empowers players to showcase their commitment to the causes they support through creative artwork and custom designs on their game cleats.

Rader is among a group of roughly 16-18 Titans who plan to take part in the initiative, starting on Sunday against the Eagles and then again next week against the Jaguars.

Rader said he plans to auction off the cleats at some point to raise money for JDRF.

"I want to bring awareness," said Rader, who has played in eight of the team's 11 games this season after being promoted from the practice squad in September. "The biggest thing (I tell young people) is: "Don't take no for an answer. Some people think when you get diabetes you can't do things, but it's like any other adversity, you can overcome it."

Type 1 diabetes is often diagnosed in children and young adults but can occur at any age. Since the immune system destroys the body's ability to produce insulin, those with the disease are required to take shots or use an insulin pump, in addition to regularly monitoring their blood sugar.

Rader, who is 27, regularly takes shots to keep his blood sugars in check.

Rader, who has worked at tight end, fullback and on special teams this season, said he takes six to eight injections of insulin a day, depending on his activity. He wears a FreeStyle Libre glucose monitoring system on his upper leg that lets him know his blood sugars, and it helps him deal with the highs and lows.

Rader said he also leans on Titans nutrition coordinator Lauren Silvio to help him with his blood sugars, and his diet is important, he said.

"In games (my blood sugar) goes high because the adrenalin spikes the sugars," Rader said. "(As for my diet), it was a learning curve at first, but once you understand carbs, and what foods make you spike quick vs. late, like pasta versus a normal chicken dish, things like that, it's pretty easy to manage."

Rader said teammates are sometimes curious when they see him checking his blood sugars or taking injections.

"Usually when someone finds out they are shocked I'm a diabetic," he said. "And then I tell them, and they're like, What? And they'll see the sensor on my leg and it will start a conversation."

Rader, a Pittsburgh native who played in college at Youngstown State and initially signed with the Packers as an undrafted free agent back in 2018, is happy to spread the word about how he deals with diabetes because it allows him to encourage others.

When Rader was with the Steelers, he talked with kids through JDRF about his personal experiences with diabetes

"I was a walk-on in college, and I had to overcome that," Rader said at the time. "Same thing, undrafted going into the NFL. Really diabetes, as long as you manage it, take ownership and make it part of your lifestyle, it won't hold you back at all."

### **REGGIE ROBERSON**

### REGGIE ROBERSON TAKING ADVANTAGE OF SECOND LOOK FROM TITANS

### BY TERRY MCCORMICK TITANINSIDER.COM AUGUST 4, 2023

The Tennessee Titans wide receiver corps has the usual players garnering plenty of attention in camp – veteran newcomer DeAndre Hopkins, youngsters like Treylon Burks and Kyle Philips returning from injury and a rookie with local ties in Colton Dowell.

But another lesser heralded receiver, who has been on and off the Titans practice squad the last couple of years has been turning plenty of heads with his production in recent days of training camp. Reggie Roberson has been getting open and making his share of plays — albeit primarily on the third team — but has become a favorite target of rookie Will Levis.

Roberson, who came to the Titans as an undrafted rookie last year coming off a knee injury from college, does not lack for confidence in his ability to get the job done.

"I've just been studying my playbook and knowing it and making the most of my opportunities," Roberson said.

Roberson said he feels faster now than before the knee injury in college, where he was clocked at a 4.42 in the 40-yard dash.

"If they don't think I'm back to full speed, just go check the tape from when I was full speed. You can put it together. I feel like I'm faster than I was then," Roberson said..

Coach Mike Vrabel said Roberson has done a good job in camp of making the most of his chances.

"Reggie's made some plays down the field. We failed to cover him a couple times the other day, but when given the opportunity, he's showed up," Vrabel said. Roberson said that was all a part of a new comfort level having been with the team now in a second training camp.

"I had that one year under my belt and I knew everything that was going on in camp and what they wanted to go on, the route trees, and just honed in on the playbook and made the most of my opportunities and just dialed in on special teams, because I knew that's where I had to make my mark, and I just made the most of it," he said.

### Who'll stop the rain

The Titans practiced outside in a steady rain on Friday, and it certainly took a toll on the passing game. The offense already appears behind the defense in terms of development this camp, and adding wet footballs and a slippery playing surface didn't seem to help matters on Friday.

"We had some footballs, and again, this is good work today, it was probably not our best day offensively because of the rain," Vrabel said. "That's obviously an excuse, but I thought the quarterbacks handled it fairly well. We saw a lot of footballs that got through us and got onto our shoulder pads. Those balls are going to be intercepted."

#### Out of practice

Three Titans were not on the field for practice on Friday. Those included safety Amani Hooker, defensive tackle Naquan Jones and offensive lineman Corey Levin, who has now missed multiple days due to an injury.

Two other Titans players left practice early. Tight end Alize Mack left practice after grabbing the back of his leg following a play. Mack was visibly upset that he had injured himself.

Also, rookie tackle John Okukwu limped off the field with what appeared to be an ankle issue.

Jamarco Jones' exit

Vrabel commented in his post practice press conference about Jamarco Jones, who went from being the favorite to start at right tackle to released on Thursday after he was involved in on-field incidents in two straight practices.

"I think I'm going to leave it at this, that we all have a responsibility to the team. I think my job is to protect the team," the coach said. "I think the players' job is to find a way onto that team. We always are going to hold the team in high regard and make sure that everything we do and how we carry ourselves is in the best interest of the team."

### WHAT TO KNOW ABOUT NEW TENNESSEE TITANS KICKER CALEB SHUDAK

### BY NICK GRAY THE TENNESSEAN NOVEMBER 27, 2022

Undrafted rookie kicker Caleb Shudak will play in his first NFL game on Sunday for the Tennessee Titans against the Cincinnati Bengals at Nissan Stadium.

Shudak is the second kicker to fill in for Randy Bullock, who is missing his second game after suffering a calf injury earlier this month. Josh Lambo, who missed an extra point, kicked in last Thursday's win at Green Bay.

Shudak, who played collegiately at Iowa, had spent all of the 2022 season plus the majority of training camp on the physically unable to perform list before being called up earlier this week.

Here's what to know about the Titans' new kicker:

Made most of one season as primary kicker at Iowa

Shudak handled kickoffs for the Hawkeyes in 2019 and 2020 before getting his shot as the primary kicker in 2021.

The senior made 24 of 28 field goals, including 4 of 6 from 50-plus yards, with his longest made kick coming from 51 yards out. He made all 36 extra points and had touchbacks on 70% of kickoffs in 2021.

Shudak was named Third Team AP All-America and First Team All-Big Ten after the season. Not too bad for someone who had to wait until his sixth-year senior season to become the team's primary kicker.

It set up Shudak to at least make an NFL training camp roster ahead of the 2022 season.

His father kicked at rival Iowa State

Kicking is in Shudak's gene pool; his father, Jeff, was a four-year kicker for Iowa State from 1987-90.

Jeff Shudak made two game-winning field goals and another game-tying field goal in his four years in Ames, The Gazette in Iowa reported. Jeff's streak of 11 consecutive made field goals was the longest in Iowa State program history at the time and stands now as the second best mark in school history.

It should be noted that Iowa State lost all four games to Iowa while Jeff Shudak was in school.

Injury halted any chance at competition at Titans training camp

Shudak was signed by the Titans following the NFL Draft in the spring as a second leg in the preseason and as possible competition for incumbent Randy Bullock, who signed a two-year deal with the team following a successful stint in 2021.

The rookie was solid enough through the summer, but a leg injury forced Shudak onto the PUP list ahead of training camp. He stayed on that list throughout the preseason and moved to the PUP/reserve list during the regular season. It benefitted both team and player; Shudak could rehab his injury, and the Titans could activate him if healthy and needed or keep him for next season otherwise.

That chance came on Nov. 26, when he was activated from the PUP list after the Titans waived Lambo and an injured Bullock (calf) remained on the injury report.

Sunday, Shudak will kick for the Titans and will make up an allrookie kicking tandem alongside punter Ryan Stonehouse against the Bengals.

#### KEY TO CITY PRESENTED JEFFERY SIMMONS DURING FUN DAY

#### BY GRANT MCLAUGHLIN DISPATCH JULY 5, 2023

Key to city presented Jeffery Simmons during 'fun day'

Mayor of Macon Buz McGuire hands Tennessee Titans and former Noxubee County High school football player Jeffery Simmons the key to the city Saturday at the Jeffery Simmons Fun Day celebration at the Noxubee County Sportsplex. Since joining the Titans in 2019, Simmons has donated free meals to electrical workers after a severe storm in 2021 and donated \$50,000 to renovate athletic facilities at NCHS in 2022. Simmons said he put on the event to continue giving back to his hometown. (Grant McLaughlin/Dispatch Staff)

MACON – When Macon resident William Mitchell was looking for something to do with his daughter, Rachel, this weekend, he wasn't sure what would shake out.

After hearing that Tennessee Titan Defensive End and former Noxubee County High School football player Jeffery Simmons was hosting a community fun day, he knew just what to do.

"I watched (Simmons) play all four years of high school football," Mitchell said. "We were just at home and I really wanted to bring her out to this, and because she loves water games."

William and Rachel Mitchell, 6, eat snow cones Saturday at the Jeffery Simmons Fun Day celebration at the Noxubee County Sportsplex. Mitchell was one of about 3,000 to attend the Tennessee Titan's holiday celebration, featuring local food vendors, music and games for kids. At the event, Macon Mayor Buz McGuire presented Simmons with a key to the city to thank him for his philanthropic efforts in the

area since joining the NFL in 2019. (Grant McLaughlin/Dispatch Staff)

Mitchell was one of around 3,000 people who signed up to attend the Jeffery Simmons Fun Day event at the Noxubee County Sportsplex, featuring local food vendors, music and games for children, as well as a firework show that evening, Simmons said.

Simmons told The Dispatch he wanted to come home and host an event to pay homage to his hometown of Macon and bring people out for the Fourth of July holiday.

"(Events like this) motivate me," Simmons said. "This is where I started from. I am going to help people from all over, but right here in Noxubee County is what made me. I wanted to bring something back to where I came from."

Mayor of Macon, Buz McGuire, said the city provided fireworks for the event, and also presented Simmons a key to the city for his philanthropic efforts in Noxubee County.

"For me, the most important thing is he's willing to give back to his community," McGuire said. "I know he's done some work at (Noxubee County High School), and now he's putting on this day. I'm sure there'll be other things in the future too."

In 2021, Simmons provided free meals to Macon Electric workers and 4-County Electric Power Association linemen for their work following a severe winter storm, and funded a \$50,000 renovation project for NCHS to revitalize its field house and weight room in 2022.

Simmons also donated \$75,000 to the Starkville Parks and Recreation Department that same year to build a turf field at the Starkville Sportsplex.

Simmons said he plans to continue making trips back home to work with local high school students and put on more events, but could not comment on the nature of those future endeavors.

"Everything is not set in stone," he said. "I don't want to speak on anything just yet right now. But we want to grow this city. We don't have a lot here. So, I think that's where it starts."

Another attendee, Johnathan Morris, said he brought his whole family out to the event to support Simmons, but also to see the firework show and enjoy the holiday as a family.

"I'm a big fan of Tennessee Titan Jeffery Simmons, and we came out to support (him)," Morris said. "But it's also pretty nice because it has a lot of stuff for the kids."

FOUR YEARS LATER, TITANS DT JEFFERY SIMMONS STILL BUOYED BY CONTROLLING OWNER AMY ADAMS STRUNK'S TRUST IN HIM

## BY JIM WYATT TITANS ONLINE APRIL 14, 2023

NASHVILLE – Four years ago, after being selected by the Titans in the first round of the 2019 NFL Draft, an emotional Jeffery Simmons vowed to reward controlling owner Amy Adams Strunk for having faith in him.

Simmons, sitting two seats down from Strunk at his introductory press conference, tucked his head and shed tears when Strunk spoke about her trust in him while welcoming him into the organization.

Simmons, who was recovering from an ACL injury at the time, had faced questions following an off-field incident he was involved in back in high school. The well-publicized incident resulted in heavy scrutiny over the pick, but Strunk spoke about second chances, and her faith in Simmons.

"Coming from a woman," Simmons, fighting back tears, said of Strunk at the time. "I'll tell her in front of you guys that she can trust me. I won't let her down."

Strunk was involved in the process that led to the Titans selecting Simmons.

"We are getting a great football player, that goes without saying, but we are getting a great man," Strunk said in April of 2019. "We are a nation that gives second chances, and this young man, Jeffery Simmons, he deserved that second chance."

On Wednesday, the Titans officially awarded Simmons with a second contract.

The big defensive lineman signed his long-term contract extension before another emotional press conference when he once again thanked Strunk for believing in him.

Simmons said he exchanged texts with Strunk after the two sides agreed to terms.

"From day one I told Miss Amy that I would never let her down," Simmons said. "I texted Miss Amy after we came to an agreement, and I told her how much I appreciated her trusting in me from day one. What she sent back to me, she told me: 'You promised me that you would never let me down and you haven't.' And that right there, it hit something inside.

"To have a female owner, a lady owner, in the NFL to trust in you so much, from the adversity I went through on my journey to get here, it means so much to me. Miss Amy, I appreciate you so much."

Simmons has held up his end of the bargain since the Titans selected him with the 19th overall pick on the 2019 NFL Draft out of Mississippi State.

Simmons has been named to two Pro Bowls in four years, and since joining the Titans he ranks second on the team with 21 sacks, trailing only outside linebacker Harold Landry III (26.5). His career totals also include 196 tackles, 19 passes defensed, two forced fumbles and three fumble recoveries.

After missing the first six games of his rookie season due to a pre-draft injury, Simmons played in 56 of the team's last 60 games (54 starts). He was a team captain in each of the last two campaigns.

Simmons said he's grown on and off the field over the past four years.

"I know for a fact I have grown," Simmons said. "If you don't grow, especially as a player in this league. From year one, I am going into year five now, I don't think I'd be standing at this podium right now.

"As a man, I try to be better than I was. .... That's been my motto forever: Be better than I was yesterday, on the field and off the field. Of course, I feel like I have grown as a man, and as a player."

#### ON HIS BIG DAY, TITANS DT JEFFERY SIMMONS IS SMILING THROUGH THE TEARS

## BY JIM WYATT TITANS ONLINE APRIL 13, 2023

NASHVILLE – Jeffery Simmons had a lot of things on his mind when he stepped up to the podium on Wednesday.

Among his thoughts: "I'm going to try not to cry today."

Then the big defensive lineman looked at his mother, and the tears started streaming down his cheeks. At one point he paused for 12 seconds before gathering himself.

"My mom, single parent," Simmons said. "Just to see the journey we have been on as a family. It's crazy," Simmons said. "I think, man, from house to house, apartment to apartment. Sharing a bed with my brother. Now, we're good. ... It's generational wealth, as we call it. It's who I do it for. Every day I wake up, I think about those hard times where I know my mom didn't feel like it. Sometimes I am hurting, but I think about my mom, having raised five kids on her own. For me to say, I don't want to do this. That's my motivation, my family."

Titans General Manager Ran Carthon, Coach Mike Vrabel and a big group of family members were on hand at Ascension Saint Thomas Sports Park on Wednesday for a press conference celebrating the long-term contract extension Simmons signed earlier in the day.

At the conclusion of the press conference, Simmons talked more about his mother, Brenda Bradley, and his upbringing.

Simmons said his mission since first stepping on the football field as a five-year-old – when he used to put on his shoulder pads and hit a big pear tree in the backyard – has always been to make his family proud.

And give them a better life.

"I didn't want to make too much eye contact with my mom today because I knew she'd be there crying, and then I'd cry, too," Simmons said with a smile. "But to think about that upbringing, and all the adversity we've been through. ... I know she is proud of me."

Simmons said the family moved six or seven times when he was younger, including a move from Louisiana to Mississippi.

At most places, Simmons shared room with brother, and his two sisters also shared room. Simmons said his mom adopted his uncle's daughter, a cousin, who he also calls a sister.

With a household of five kids, Brenda Bradley had to work all kinds of jobs, from working at a convenience store to working at a prison. She did everything she could to make ends meet, Simmons said.

"But she never missed a birthday," Simmons said.

Simmons said he pulled weeds as a kid to make extra money, to keep her from having to pay for his football uniforms.

Not too long after signing his first NFL contract with the Titans in 2019, Simmons bought his mom a house in Spring Hill, Tennessee, so she could be close.

Now, after signing a mammoth deal with the Titans, the two-time Pro Bowler knows his family will be taken care of for years and years and years to come.

He's also now finally ready to reward himself – he plans to buy a new home, perhaps with a pool.

"I never picture myself wearing another color than two-tone blue, other than a gold jacket," Simmons said. "This is a great day. I hope I retire here, and I hope I can make this franchise happy."

IT'S BIGGER THAN FOOTBALL': TITANS' JEFFERY SIMMONS SPENDS WEEK GIVING BACK IN MISSISSIPPI

BY STEFAN KRAJISNIK THE TENNESSEEAN -MISSISSIPPI CLARION LEDGER JULY 9, 2022

STARKVILLE – Before he was an All-Pro and All-SEC defensive tackle, Tennessee Titans star Jeffery Simmons was a manager for his high school football team.

Simmons was in middle school but served as a varsity football manager when he walked through the weight room at Noxubee County High School and saw the rusty weights and bent bars.

It's a sight that stuck with him, particularly as he saw opponents such as West Point with better equipment to help build a "winning culture."

So Simmons made a promise. He wasn't a 6-foot-4, 300-pound menace yet, but his potential had always been apparent as a five-star prospect. Once he made it to the NFL, Simmons said, he'd ensure future Noxubee County athletes had access to better equipment.

The former Mississippi State standout fulfilled the promise Thursday as he stood outside newly named and renovated Jeffery B. Simmons Field House. The only thing more eye-popping than the shiny oversized scissors used in the ribbon cutting was his neon yellow shorts suit.

"I cannot really show my appreciation for Noxubee County enough," Simmons said.

Simmons' time in high school wasn't always as successful as his football career. As a senior in 2016, he was found guilty of malicious mischief and pleaded no contest to a simple assault charge. It came after he was helping break up a fight

between his sister and another woman. Simmons was shown on video striking the woman before walking away.

Simmons said the donations and work he does for his high school are not an attempt to cover up for what happened.

"I moved on from all that," Simmons said. "I don't even talk about it anymore. I don't live in the past. My thing is, what I'm doing now is to make sure my name, my brand — the Jeffery Simmons brand — will leave a legacy not just for me but for my kids and their future.

"That's my biggest thing. I have nephews, nieces. What can I do to make sure they're good in their future and make sure they don't have to live off that – live off something that happened 20 years ago, 30 years ago."

NCHS athletics director Karen Dixon — who has known Simmons since he was in her fourth-grade class — says once the school was informed of Simmons' plan with the weight room, it was their idea to name the field house after him.

The unveiling in Macon, Mississippi, was only the start of an eventful week back home for Simmons. He made the short trek Friday to Starkville, where he signed a \$75,000 check for Starkville Parks and Recreation toward a new turf field at the Starkville Sportsplex.

The field was also named in his honor and was used through the weekend for his third annual youth camp.

"It's bigger than football," Simmons said Saturday. "It's not all about just these young kids seeing us play on Thursdays, Monday nights and Sundays. These kids matter. The town of Starkville matters."

Tennessee Titans defensive lineman Jeffery Simmons reacts after a play in the first half against the Cincinnati Bengals at Nissan Stadium.

Simmons was joined at his camp by NFL players Elgton Jenkins, Tyre Phillips, J.T. Gray and Gerri Green, among others. The group remains tight-knit as their careers have shifted away from Mississippi, and Simmons says there is never hesitation when they ask each other to help with events such as youth camps.

Mississippi State quarterback Will Rogers also received an invitation from Simmons. He remembers the angst of being a kid at a youth camp with successful football players around. Now he notes the commitment that comes with being on the adult side.

"They're pros, for sure," Rogers said. "The way they conduct themselves — not only on the field but also coming back and doing things like this for the community. Helping people that don't have as much ... It's humbling to see and definitely something I'm going to learn from."

#### PETER SKORONSKI

TENNESSEE TITANS
DRAFT PICK PETER
SKORONSKI'S
GRANDFATHER PLAYED
FOR VINCE LOMBARDI:
WHAT ELSE TO KNOW

BY MIKE ORGAN THE TENNESSEAN APRIL 28, 2023

The Tennessee Titans selected former Northwestern offensive tackle Peter Skoronski with the 11th pick in the first round of the 2023 NFL Draft Thursday.

Skronski was the third offensive lineman taken in the draft behind Ohio State's Paris Johnson Jr. to Arizona and Tennessee's Darnell Wright to Chicago.

Here are three things to know about Skoronski:

Grandfather played for Vince Lombardi

Skoronski's grandfather Bob Skoronski was an offensive tackle for the Green Bay Packers when Vince Lombardi was building a dynasty. He spent nine seasons with the franchise.

He was a rookie in 1956, spent two years in the U.S. Air Force, and returned to Green Bay from 1959-68

Bob Skoronski, 84, played in two Super Bowls, was an All-Pro in 1966 and is in the Green Bay Packers Hall of Fame.

Peter Skoronski tweeted earlier Thursday that his grandfather served as his inspiration to make it to the NFL.

Nation's best pass blocker

Skoronski finished the 2022 season with Pro Football Focus' highest pass-blocking grade in the country at 93.0. That also is one of the highest ratings of all time.

The 6-foot-4, 315 pounder allowed only six pressures on 480 pass-blocking snaps.

Skoronski posted a 79.1 runblocking grade, which was fifth among Power 5 offensive tackles.

Skoronski was Northwestern's first offensive lineman to earn the Rimington-Pace Big Ten Offensive Lineman of the Year. He also became only the third Wildcat offensive lineman to earn two All-Big Ten first team awards under Pat Fitzgerald.

He was a finalist for the 2022 Outland Trophy.

Didn't translate

Even with Skoronski anchoring the line, Northwestern was not among the top offensive teams in the Big

The Wildcats finished 10th in the Big Ten and 94th nationally in passing (210.3 yards) and ninth in the Big Ten and 98th nationally in rushing (125.1 yards).

Northwestern scored only 10 passing touchdowns and 11 rushing.

## FOR TENNESSEE TITANS 1<sup>ST</sup>-ROUNDER PETER SKORONSKI, CHICAGO HOMECOMING COMES WITH BIG CHANGE

## BY NICK SUSS NASHVILLE TENNESSEAN AUGUST 11, 2023

Peter Skoronski isn't at the position he's used to, and isn't in the position to complain about it.

Skoronski's been starting at left guard for the Tennessee Titans since the day he arrived in Nashville after the Titans made him the No. 11 pick in the 2023 NFL Draft. The only problem? Skoronski isn't a guard. Never has been. He was an All-America left tackle at Northwestern and a five-star recruit as a left tackle before that.

He's always played the most premium position on the offensive line and he's always done it well. But now, in the days before his preseason debut as an NFL guard, Skoronski isn't caught up in where he's playing so long as he is, in fact, playing.

"My real goal is just to be a great NFL player," Skoronski said. "I'd love to just be on the field if at all. Beggars can't be choosers I guess in that sense."

The Titans' preseason opener against the Chicago Bears on Saturday (noon, News Channel 2) represents a big moment for Skoronski for a few reasons. One, it's his first opportunity to play in the NFL. Two, it's his first opportunity to play guard in the NFL. And three, he's playing in friendly confines. Skoronski grew up and played high school and college football in the Chicago area and says he's been coordinating ticket requests with friends and family for months.

It's hard to call this a grand homecoming for Skoronski. He hasn't been in Nashville long enough to miss a Windy City winter. He's only been with the Titans for about as long as a college freshman would spend in the dorms before packing a few loads of laundry in the car and heading home for Thanksgiving dinner.

Instead of laundry, Skoronski's bringing a bus-load of offensive linemen home with him. Skoronski says he's in charge of sating their Thanksgiving-sized appetites by picking the restaurant for the linemen dinner Friday night.

Whether it's picking the perfect eatery or sliding inside to guard for the first time in his life, Skoronski has the same mission.

"I'm trying to be a great teammate," Skoronski said.

Why guard matters

Titans offensive line coach Jason Houghtaling says it wasn't hard to project Skoronski's skills at guard.

"You watch that tape from his college days at Northwestern," Houghtaling said. "When he gets his hands on people he can control them. That's the name of the game there. Just his physicality. Any of their in-the-box runs, he looked really comfortable climbing to second-level defenders, redirecting and all those things."

There's a stigma in football circles that guards are less important than tackles. And it's not hard to see why. Defensive ends and outside linebackers have always been the biggest threats to quarterbacks. So tackles, naturally, are most important for protecting passers. This is especially true of left tackles, since most quarterbacks are right handed and left tackles are tasked with preventing rushers from sneaking up on quarterbacks from behind.

From 2000-20, there were 76 tackles picked in the first round versus 35 guards and centers combined. Six guards and centers make at least \$15 million per year compared to 22 tackles. If an offensive lineman wants to be picked higher or paid more, he's better off on the outside.

But times are changing. For nearly a decade, the league's most fearsome pass rusher has been Aaron Donald, a defensive tackle. And as a new generation of interior pass rushers like the Titans' Jeffery Simmons, the New York Jets' Quinnen Williams, the Washington Commanders' Daron Payne and the New York Giants' Dexter Lawrence are approaching their prime and earning big pay days, guards are only going to become more vital.

"Guys like Jeff are some of the best in the league at getting to the quarterback and stopping the pass game," Skoronski said. "That makes your job important. If they're paying the guy across from you, you better be good at it too."

Making the most of the preseason

The Titans' other guard, Daniel Brunskill, knows a thing or two about changing positions. He was a tight end until his senior year of college when he moved to tackle, and he's played center, guard and tackle as a pro. Unlike Skoronski, Brunskill was undrafted. He made his pro debut as an Atlanta Falcon in a preseason game against the Miami Dolphins in 2017, mostly playing as a reserve tackle.

To Brunskill, the challenge of playing your first preseason game is the immediacy of it all.

"They had told us the ones were going to go a certain amount and then all of the sudden the ones went like one drive and it was like 'Hey, go!'" Brunskill remembers. "You've got to go from zero to 100 right now and just kind of go out there and perform."

That type of urgency is what Brunskill is telling Skoronski and the other rookies to be prepared for. Football moves fast. One second you're on the bench. Another there's been a turnover so you're scrambling to find your mouthpiece before running out onto the field. Preseason simulates that at warp speed, with units cycling through

and players trying new positions on nearly every drive.

Not that Skoronski's teammates are concerned about the first-rounder acclimating. Titans tackle Nicholas Petit-Frere, who is suspended the first six games of 2023 for violating the NFL's gambling policy, was in Skoronski's position last year: a former five-star recruit from the Big Ten thrust into starting as a rookie Day 1.

But Petit-Frere doesn't consider his situation and Skoronski's equal.

"Peter's in an even better position than me," Petit-Frere said. "He's coming in and he's really come out running."

HOW TYJAE SPEARS, REPAIRED KNEE AND ALL, IS SPRINTING TO STARDOM WITH TENNESSEE TITANS | ESTES

#### BY GENTRY ESTES NASHVILLE TENNESSEAN SEPTEMBER 7, 2023

When the topic comes up, rookie running back Tyjae Spears extends his right leg instinctively, stretching out across the steps on which he's seated. As he does, a large scar becomes visible.

"Some dark times," he says, thinking back. "... I've been through a lot."

That scar says more than Spears will — or needs to — about his knee.

It's a part of his story that's already well-known. It's why some NFL teams reportedly removed him from their draft boards. It's why Spears felt the need to warn attendees at his event on Day 2 of the draft: "Pump the brakes. I don't want to see long faces at the end of the night if I don't get picked."

The knee is also why Spears once considered giving up football, the sport in which he's so immensely gifted that the Tennessee Titans took him in the third round anyway, turning Spears' draft gathering into a party that the bayou town of Ponchatoula, Louisiana (population just shy of 8,000) won't soon forget.

Now that Spears has made it out, he doesn't plan on going back.

"I guess what people consider their chip (on their shoulder), my chip is where I come from," Spears says. "I just can't go back to it."

He doesn't mean that as a slight on his upbringing or where he's from. He speaks with pride about his family, his eight siblings — five brothers, three sisters — and his parents who worked hard to make ends meet. And also about his hometown. Did you know, for instance, that Ponchatoula is the Strawberry Capital of the World? "We got the best strawberries in the world, man," Spears says.

It's not just the small town or "humble" beginnings (an adjective that can be a cliché, though Spears agrees with it). His ambition runs a lot deeper than that. Through the parts of his story that aren't as well-known, ones that collectively molded him into someone who understands how special the opportunity he has.

But, yeah, it's the knee, too.

"I didn't come from the worst place," Spears says, "but I didn't come from the best place. There's a lot of things that I went without. I just don't want to have those same feelings recycled again. As I get older in my life, I just don't want to go without anymore, and I don't want my kids to go without. ... I'm depending on myself, and I've got a dad and a mom depending on me, too. Also nephews and little cousins and nieces and all looking up to me.

"So if I stop now, if I quit now, I'm quitting not just on myself. I'm quitting on all of them."

Early steps with Tennessee Titans, Derrick Henry

Two ACL surgeries. Arthritis. After the Titans took Spears, NFL Network's Ian Rapoport told viewers that Spears lacked an ACL, leaving questions about whether he'd last past his first NFL contract. Colleague Daniel Jeremiah echoed, "He was not on every draft board, but nobody disputes how talented he is."

You can imagine, of course, how this struck Titans fans. A running back with a bum knee? In the third round? For the Titans? Who already had Derrick Henry? Who badly needed a wide receiver or tight end? And who, above all, had their roster obliterated by injuries for two seasons in a row?

The Titans did draft Spears out of Tulane as a complement to Henry –

for now. Long-term, it's not reaching to believe that Spears is earmarked as Henry's replacement.

"Oh, he's a three-down runner," Titans general manager Ran Carthon assured during the draft. "He can run between the tackles. He's elusive. He can make guys miss as well as contribute in the passing game."

It's not unprecedented for a running back to excel with knee trouble. In 1991, the great Peter King documented for Sports Illustrated how most teams were scared of drafting Thurman Thomas before the Buffalo Bills took the risk in the second round, their owner Ralph Wilson telling GM Bill Polian, "Life's a gamble. Go ahead."

Thomas ran for 12,074 yards, caught 472 passes and totaled 88 touchdowns in 13 NFL regular seasons, and he did it – he said years later – with a torn ACL, according to NewYorkUpstate.com.

Obviously, it's way too early to compare Spears with a legend like Thomas. But this preseason showed Carthon's initial assessment to be correct, just as it has replaced concern about Spears' knee with anticipation for the explosiveness he'll add to the Titans' offense.

Spears ran for 117 yards on 22 carries (5.32 average) in three preseason games. That included an impressive 33-yard touchdown against the Vikings in which he leaped over a defender near the line of scrimmage and somehow never broke stride, sprinting untouched into the end zone.

"I know I can't do nothing like that," Henry said. "It's great to have a change-up and have a back that can be explosive. I know when he hit the ground, he took off."

After offseason practices this summer, Spears could often be seen catching passes from a machine.

He proved his toughness, too, with his willingness to pick up blocks in pass protection. "A lot of times these fast, speed backs don't want to really stick their face up in there on pass protection," Titans quarterback Ryan Tannehill said, "and he's proven on multiple occasions that he's willing and able to step up in there against a linebacker. ... I love Tyjae, man. I'm excited to have him on our team."

#### That job at Wal-Mart

Tennessee Titans running back Tyjae Spears (32) chat with teammates during a joint practice with the Minnesota Vikings in Eagan, Minn., Thursday, Aug. 17, 2023.

The first time Spears hurt his knee was in high school. The second time, it was while scoring a touchdown early in the 2020 season for Tulane. And he realized it instantly. NOLA.com wrote that he crawled and tossed "his helmet off in frustration" before trainers made it to him.

Facing another lengthy ACL recovery, Spears started wondering whether he'd make it back to football.

"It was very difficult for him. It was difficult for all of us," said Nicole Hart, Spears' mother.

About that time, during the COVID-19 pandemic, he worked at Wal-Mart to make some extra money. The job entailed unloading delivery trucks. An 18-wheeler would arrive with, say, up to 3,000 items and "we had to take off every single piece," he remembers. "That humbled me so much. I said, 'Man, I'm going to do whatever I've got to do in football, because I do not want to work a real job.""

"I think that job may have lasted a week, a week-and-a-half," said Hart with a laugh.

"We don't really realize that a lot of things really do happen for a reason," she added. "In the midst of him going to get a job at Wal-Mart, maybe that was during a time when he was battling with, 'Do I really want to play football? I just want to give up. I want to quit.' Maybe he had to have that moment to see, 'Man, this is not what I really want to do.'"

Spears made it back and rushed for 863 yards in 2021. Then in 2022, he had 1,581 rushing yards and 19 touchdowns in his final 14 games for the Green Wave, who went 12-2.

A stellar season for Spears was punctuated by an MVP performance in a Cotton Bowl victory over Southern Cal. He ran for 205 yards against the Trojans, making eight consecutive 100-yard performances for a player who'd jumped well on the radar entering the NFL draft.

There was one team in particular that Spears hoped was interested in him

Back home for Titans-Saints

As fortune has it, Spears' first regular-season game for the Titans will be Sunday against the New Orleans Saints.

In the Superdome. About 45 minutes from his hometown.

Yes, Spears grew up a Saints fan.

That made for a punch in the gut when, during the draft's third round, the Saints had the No. 71 pick and used it to take a running back: Kendre Miller from TCU.

Spears had held up well in public all night. But after that, he went off to collect himself, and "in the middle of that is when he actually got the call" 10 picks later from the Titans, said Hart.

"The whole world could have put two and two together and figured out I wanted to go to the Saints," Spears says. "I'm here in Tennessee, and I love it. I feel like things happen for a reason."

Plenty of friends and family from Ponchatoula will be on hand for Sunday's opener, but it still probably won't be enough. So many want to be there that Spears jokes, "I'm putting a limit on it. I'm buying 10 tickets. That's all I'm buying. If I'm feeling good, I might get 15."

It's the first real taste of NFL stardom for Spears. There hasn't been much to this point. Spears says he's still able to go around Nashville without being bothered or noticed — and he knows enough to appreciate that. He once went to an event with Henry and saw how many people approached the Titans' star for pictures and autographs. "Man, how do you do it?" Spears asked him. "That's just what comes with it," replied Henry.

"People still don't know who I am," Spears says. "So I can go and have fun with my family and friends and whoever else I want to take out, because nobody knows me. But is it going to be the same in six, seven months or a year?

"I don't think it's going to be the same."

#### ROOKIE RB TYJAE SPEARS THANKFUL FOR HIS NFL OPPORTUNITY WITH THE TITANS

BY JIM WYATT TITANS ONLINE MAY 22, 2023

NASHVILLE – The day after the NFL Draft, Tyjae Spears drove through the streets of New Orleans looking for Titans jerseys.

Spears had been selected by the team less than 24 hours earlier, and he wanted to represent his new squad at a party celebrating the development.

This week, Spears had his own team-issued jersey.

The former Tulane running back took part in rookie minicamp last weekend before joining veterans in the offseason program this week.

The Titans are scheduled to begin OTAs next week.

The 5-foot-11, 195-pound Spears looked good in the open rookie minicamp, catching a number of balls out of the backfield, and then showing off his speed – and moves – in space. He also had some nice runs after taking handoffs.

"It felt good," Spears said. "It's just a blessing to be a part of the team. It feels good, coming from where I came from. I am on an NFL team, and I am super-excited.

"All the guys I've encountered, they've been great. Every coach, they demand a lot out of you. It's a great organization, great people."

Spears, selected in the third round of the NFL Draft, ran for 1,581 yards and 19 touchdowns in 2022 for the Green Wave, averaging 6.9 yards per carry. He also caught 22 passes for 256 yards and two touchdowns. Spears had a big game in the Cotton Bowl against USC, when he ran for 202 yards and four touchdowns. He was named the Cotton Bowl MVP after the team's win.

In four college seasons, Spears ran for 2,910 yards and 31 touchdowns while also catching 48 passes for 564 yards and three scores. Spears was the 2022 American Athletic Conference Offensive Player of the Year, when he tied for the FBS lead with 21 scrimmage touchdowns.

Spears, whose locker is located right next to veteran running back Derrick Henry's locker, brushed off a number of questions about his health, specifically one his knees.

He made one thing clear:

"I feel perfectly fine – there ain't nothing wrong with me," Spears said. "I am healthy.

"I guess (my health) is a question that's always going to pop up, but I am here. And (the Titans) had a lot of faith in me to get me where they got me at. So, I am healthy and they know I am healthy."

Spears, who is from Ponchatoula, La., is fully aware he'll get to head back home to Louisiana when the Titans open the season on September 10 against the Saints.

He also knows a lot of work needs to be down between now and then, and he's just getting started.

"That is so far away," Spears said with a smile. "I am just taking it one day at a time."

Spears also knows he's thankful for the opportunity.

"Lately, I have been praying a lot," Spears added. "And the main thing I try to start and finish with is how thankful I am for being here, being a part of an NFL organization. Because I think back, and only two or three people where I am from got that opportunity. So, I am super blessed, and super appreciative."

#### RYAN STONEHOUSE

TITANS PUNTER RYAN STONEHOUSE'S JERSEY AND CLEATS HEADED TO THE PRO FOOTBALL HALL OF FAME AFTER RECORD-BREAKING ROOKIE SEASON

BY JIM WYATT TENNESSEETITANS.COM JANUARY 10, 2023

NASHVILLE – Titans punter Ryan Stonehouse set records during his rookie season.

Now, his jersey and cleats are set to make their way to the Pro Football Hall of Fame.

The Titans on Tuesday are in the process of mailing memorabilia to Canton, Ohio, for a display after Stonehouse finished the 2022 season with a gross average of 53.10 yards per punt (90 punts for 4,779 yards). Stonehouse broke Sammy Baugh's single-season NFL record of 51.40 yards per punt, which was established in 1940 and was never matched among qualifiers (2.5 punts per team game) until Stonehouse's rookie campaign.

The Pro Football Hall of Fame contacted the Titans requesting items to commemorate his recordbreaking season.

"It's surreal, honestly," Stonehouse said on Tuesday. "It's the last thing I was expecting. But it's such a cool honor. Going undrafted, and kind of having the odds against you, to be able to do something that hasn't been done for 80-something years, it is such a big honor to me. And to break it from a guy like Sammy Baugh, it's special."

Stonehouse, who made the team as an undrafted free agent from Colorado State, finished the 2022 season with a net punting average of 44.03 yards per punt, establishing a new NFL record for the highest net average by a rookie punter. He broke the record set by Indianapolis' Rigoberto Sanchez, who averaged 42.64 net yards per punt as a rookie in 2017.

Stonehouse said he'll work this offseason to be even better in 2023.

"It think this season had some highs, and I think managing those highs and trying to remain consistent was my main goal the whole time," Stonehouse said. "I felt like I did that a lot with my gross. Heading into next year I want to improve on some of the things I need to keep up in those highs, like the inside the 20 or the net average. Similarly, with how the gross went this year, I'd love to build that consistency.

"I think overall it was such a long rookie year for me, with the draft prep, and competing with Brett (Kern) in the preseason games. It flew by so quick, now that you reminisce on it. But it was such a cool way to start my career."

HOW TITANS QB RYAN TANNEHILL CONQUERED THE SKIES, FOUND SERENITY IN SUMMER FLIGHT SCHOOL

BY NICK SUSS NASHVILLE TENNESSEAN SEPTEMBER 6, 2023

Titans QB Ryan Tannehill poses in front of plane in summer 2023, the summer he earned his private pilot's license.

Nick Retterer needed an excuse.

It didn't have to be believable. He could've said he had a charley horse or remembered he left the stove on or had just gotten the shocking news he'd been cast as Marvel's next Spiderman. Whatever it was, he knew Ryan Tannehill was going to see through it.

So Retterer settled on a classic: From 1,000 feet in the sky in a low pattern over Nashville, Retterer told Tannehill he needed a bathroom break. So they descended from the heavens to the boring, old ground.

They landed. Retterer, Tannehill's flight instructor at Harmony Air, got out of the plane. His not-so-subtle ruse was a success.

"I say, 'You know what you're doing,' "Retterer recalled to The Tennessean. "'Watch your crosswind. Watch your traffic. I'm going to be up in the tower with you.'"

Thus began Tennessee Titans quarterback Ryan Tannehill's first solo flight.

He sat on the runway for "probably like 20 minutes" before being cleared for takeoff. "You're kind of anxious at that point," Tannehill said. Retterer climbed the control tower, put on his headset and assumed the role of Tannehill's air traffic offensive coordinator. With his instructor in his ear, Tannehill soared.

It was just a couple of laps in a standard flight pattern. But for a veteran NFL quarterback trying to recapture prominence in 2023 — starting with Sunday's season-opener at the New Orleans Saints — Tannehill's first solo flight represented much more than a chance to see the earth from the perspective of the stars.

There, Tannehill found serenity.

How he became Flyin' Ryan Tannehill

Up, up the long, delirious burning blue

I've topped the wind-swept heights with easy grace

Where never lark or even eagle flew

And, while with silent lifting mind I've trod

The untresspassed sanctity of space

- Put out my hand, and touched the face of God

In those six lines from his 1941 poem "High Flight," Royal Canadian Air Force fighter pilot and poet John Gillespie Magee captured the exhilaration and peace of flying.

"You're enjoying beautiful scenery but at the same time you're kind of locked in on the task at hand," Tannehill explains. "So it's an escape in that regard. And I think an escape is important. Whether it's golf or flying or driving, everybody has something different. Especially if you want to be high-functioning at something, you have to have some sort of an escape to allow you to get away."

Ryan Tannehill poses with flight instructor Nick Retterer, who helped him earn his private pilot's license this summer.

Tannehill says he's always been interested in flight. For practical reasons. He and his wife Lauren like whisking their kids, Steele and Stella, on memorable vacations to

remote locations. Flying to isolated Bahamian islands on small, so-called "puddle jumper" planes helped pique Tannehill's interest. So did a long conversation with the pilot who flew him to his surgery last winter.

Getting a private pilot's license became Tannehill's offseason project. Pro Football Hall of Famer and one-time Tennessee Titans offensive lineman Steve Hutchinson connected Tannehill with Retterer, who had handled Hutchinson's instrument training, an aviation certification that goes a step beyond getting a private license.

And in Tannehill, Retterer found the most willing and participative student he's ever taught.

"When this guy came in, he had an iPad with an Apple pencil, probably similar to what he's used to when he's playing, and he's just writing notes," Retterer said.

Retterer, who studied aviation at Middle Tennessee State, estimates it takes four hours of studying per night to zoom through flight school as quickly as Tannehill did.

The way Tannehill tells it, his first few months of 2023 were wall-to-wall booked. He'd go to the Titans facility in the mornings for rehab and physical therapy, followed by a weightlifting session. After that he'd head to John C. Tune Airport in Nashville and fly for a few hours, only to head home and hit the books again.

Coming off offseason ankle surgery — an injury had cut his 2022 season short — Tannehill had to pass a physical before he could start flying. Once he passed and got up in the air with Retterer in his SR22 Turbo Cirrus aircraft, though, he was gobsmacked.

"We get up in the air, a couple thousand feet off the ground, and he looks out the window and he said, 'Man, this is awesome!' "Retterer said. "He just started grinning and laughing like he just had a little kid get a toy or something like that."

The similarities are obvious

If anyone understands the similarities between football and flight, it's Chad Hennings. In the 1990s, Hennings won three Super Bowls as a defensive tackle for the Dallas Cowboys. Before that, he was a fighter pilot in the U.S. Air Force.

"Preparing for a mission, I would sit down with my wingmen," Hennings explained. "We would brief particular areas where we were going to deploy to. We would brief overall communications. We would brief how we were going to execute our specific mission which we were tasked with. What would happen if were under emergency procedure? What our divert bases were. If the weather was bad. What if we had a mechanical malfunction, were we going communicate?

"We would execute the mission and then when we would get back we would evaluate our bomb film or our film when we would be in the target area when we were executing and we would brief 'Hey, what did we do well, what did we not do well, how can we improve upon the mission?"

The parallels between mission planning and game planning are so obvious they shouldn't need further explanation. It's teamwork. It's communication. It's being coachable and it's remembering your coaching. It's being so prepared for a pressure-packed situation that when the situation arrives the pressure doesn't even register.

Then there's the control tower aspect of it all. Tannehill likens the experience of talking to air traffic control to communicating with coaches, mixed with the added comfort of getting guidance from a trusted family member.

"I feel like sometimes you get on the tower at airports and it's kind of like the wild, wild west," Tannehill says. "You've got crop-dusters buzzing the tower and cutting the line and all that. But when you have ATC you feel kind of like you have a big brother looking out for you."

Retterer was happy to be Tannehill's play-caller, coach, big brother or whatever Tannehill needed. He's not a big sports fan himself. He knew who Tannehill was before they met but always looked at him like another student. Now he looks up at Tannehill's jerseys hanging in bars around town and casually tells his friends, "I know that guy." And his family.

Retterer was flying with Lauren, Tannehill's wife, recently. She described her husband as a beast. She said people like her husband don't get where they are by "going with the flow." His success is a product of his competitiveness, his drive, his precision. That's why Retterer says he has students who have spent 90% more time in the air than Tannehill who still haven't mastered flying the aircrafts Tannehill has.

And it's why Retterer says he thinks there's more to Tannehill's mastery of the skies than the similarities between flight and football let on.

"Aviation is a really rewarding experience because it's individual," Retterer says. "It's not a team experience. He's got that team experience and success. But (it's) the individual experience of when he gets up in the air he says, 'I can leave all that stuff behind and focus on the task at hand.""

The quarterback in the skies

Derrick Henry might be Tannehill's wingman in the Titans' backfield. But he'll never be Tannehill's literal wingman.

"Oh no, I'm not going up there," Henry said. "I pray for him. I pray that he's safe. I feel like things are going well. But I won't be up there."

Titans quarterbacks coach Charles London has a little bit more of an open mind. "He's supposed to be really good at it," London said. "He told me some of the flights that he's made. But I'm more of a ground guy."

Tannehill is decidedly not a ground guy. Not anymore. His longest voyage so far was a flight to Fort Lauderdale, Florida in a singleengine prop plane with an instructor at his side.

When it comes to speed, single-engine planes are more Tom Brady than Lamar Jackson. The flight spanned four-and-a-half hours. That's a long time for Tannehill to shrink his 6-foot-4 frame into a pilot's seat.

And an even longer time for something else.

"Kind of the limit is the bladder at that point," Tannehill said. "It's four-and-a-half hours. You can't stand up. You can't move. And there's no bathroom. So I was glad to finally land."

But what's a little bladder discomfort when Tannehill's achieved his goal? He was able to take Steele and Stella out on a few flights this summer. One trek was all it took for the kids to be as hooked as their old man.

Pilots-in-training are often taught a maneuver called the "steep turn." It goes like it sounds. In order to test how well a pilot can handle his or her plane in an emergency, steep turns involve turning the plane around at a 45-degree angle, often flipping the plane upside down like a loop-de-loop on a roller coaster so passengers can see straight down to the ground.

The Tannehill kids weren't fazed.

"I thought they might be a little scared of that, but they actually loved it," Tannehill said. "They were like, 'Do more steep turns! Do more steep turns!"

The kids woke up the next morning with a simple request: "Daddy, can we go flying again?"

So the Tannehills kept adventuring. They went back out to The Bahamas this summer, this time with Tannehill able to fly to some of the remote islands himself. Retterer says he expects Tannehill to begin instrument training as soon as he has the time.

Tannehill has the bug. There's no cure for passion.

"He's out there now. He's got his license. He's flying places he probably never would've thought he would've flown in the beginning," Retterer said. "I think it's just as every pilot does. I don't look out and say, 'Man this is awesome,' just like I did the first time, but I'll tell you it never gets old. You're not supposed to be there. Human beings were never meant to fly. So I don't think it ever gets old."

#### RYAN TANNEHILL

RYAN TANNEHILL IS OLDEST OF FOOTBALL TENNESSEE TITANS, BUT HE 'DOESN'T HAVE A CANE YET'

# BY JULIAN BASENA NASHVILLE TENNESSEAN AUGUST 3, 2023

In spite of his age and whatever concerns that came with his seasonending ankle injury in 2022, Ryan Tannehill feels great. In fact, he still feels young.

"I'm young at heart, I feel young and I don't have a cane yet," Tannehill said after Thursday's Titans practice — exactly a week after his 35th birthday.

For Tannehill, the Titans' oldest player, a youthful aura can be beneficial. The starting quarterback has reached a critical juncture in his career. Entering the final year of the four-year deal that brought him to Tennessee, he is at a point where his long-term future is in question.

While he is the presumptive starter for 2023, Tannehill is coming off a 2022 season that showed just how finite his time is as a Titan.

In just the second week of regularseason play, he threw two interceptions and was benched in favor of Malik Willis in the third quarter of a blowout against the Bills. Weeks later, he was sidelined again with an ankle injury that forced him to miss two consecutive games and the final three of the season.

When he was available, Tannehill didn't look his best, either, wavering through the season for a second straight year after resounding success in 2019 and 2020.

For the first time, age seemingly caught up to him, and it showed in his first losing season in Tennessee.

Willis and now Will Levis, who the Titans selected in April's draft, are poised to thrive as backups, but surely have their eyes on the starting spot if Tannehill regresses significantly or loses more time to injury.

Still, right now, Tannehill feels good. With a healthy body and a youthful spirit, he also seems self-assured that he will put together a strong contract year that will allow him to play beyond 2023.

"I feel really good," he said. "I'm thankful that I feel really good coming off of surgery last year ... I'm excited where I'm at physically."

#### DON'T LET THE SMILE FOOL YOU, TANNEHILL A SERIOUS COMPETITOR

THE TITANS
QUARTERBACK LED THE
NFL IN GAME-WINNING
DRIVES AND FOURTHQUARTER COMEBACKS
DURING THE 2020
REGULAR SEASON.

## BY IAN KAYANJA SPORTS ILLUSTRATED JANUARY 5, 2021

Don't be fooled by quarterback Ryan Tannehill's even-keeled demeanor.

He's one of the fiercest competitors on any football field. Or so says his position coach.

"Make no mistake, he is ultracompetitive," Tennessee Titans quarterback coach Pat O'Hara said Tuesday. "Don't ever excuse his calm demeanor on the outside from being a fierce competitor. That is something about him that is very evident to me and his teammates."

Tannehill's competitive streak was on full display Sunday against the Houston Texans. With a division title at stake, he threw for 216 yards and tallied three touchdowns, two rushing and one passing.

With the game on the line, he connected with wide receiver A.J. Brown on a 51-yard pass that set up Sam Sloman's game-winning field goal as times expired.

"(It's) his calm demeanor on the outside and being a fierce competitor," O'Hara said. "He maintains that even-keel demeanor and that helps him in pressure situations like (Sunday)."

Tannehill is no stranger to the big moment. The events of this season leading up to the matchup with the Texans prepared him for his latest fourth-quarter flurry.

In the just-completed regular season, he led the NFL with five

fourth-quarter comebacks and six game-winning drives in the fourth-quarter or overtime. In games decided by one possession, the Titans went 7-2.

The only Tennessee quarterback who has approached that level of late-game production was Vince Young. As a rookie in 2006, he led four fourth-quarter comebacks and five game-winning drives, both of which led the NFL that season.

Dating back to when Tannehill first took over as the starter, the Titans are 11-3 in games decided by one possession.

He's a closer. And much like a star relief pitcher in baseball, Tannehill looks forward to the high stakes moment where he can get his team out of a tight jam.

"I think it's fun," Tannehill said. "I get to do what I dreamed of doing as a kid. I love going out there on a Sunday and competing with guys that I love playing with. I love the competition of it

"... I love the game, all of it."

Tannehill's success can be attributed to his ability to avoid the emotional roller coaster that some ride throughout a game. He remains focused on the current task at hand, staying competitive.

And because of that, the Titans found ways to win in close games, in which the outcomes could have varied drastically.

"At the end of games, it's maintaining that calm demeanor, while also being ultra-competitive," O'Hara said.

With Tannehill under center last year, the Titans offense found a new life.

That unit went from being shut out by the Denver Broncos on Oct. 13, 2019 to scoring at least 20 points in the next 10 games and more than 30 in five of the final seven. That momentum carried over into the 2020 NFL season, which saw Tannehill throw for 3,819 yards and a career-high 33 touchdowns.

Tannehill and the Titans finished second in the NFL in average yards per game (396.4) and fourth in points per game average (30.7).

He's found freedom within Arthur Smith's system, and he's been seen smiling more on the field because of it.

"I've loved playing the game," Tannehill said. "I think about what I went through (with) injury, and then through what I went last year, I think I've grown a bigger appreciation for enjoying the moment."

A quarterback who isn't afraid of the big moments is a tremendous advantage in the NFL playoffs. Tannehill's late-game record proves that he can rise to the occasion, courtesy of an outsized competitive streak.

REXRODE: RYAN
TANNEHILL SHOWS
HIMSELF TO BE AN NFL
LEADER IN MORE THAN
OB RATING

## BY JOE REXRODE THE ATHLETIC JUNE 11, 2020

Ryan Tannehill talks and two notions cross the mind, first that there can't be many quarterbacks in the NFL talking about racism in America like this, and second that Tannehill must be elevating himself as a leader in the Tennessee Titans locker room.

Oh, and a third: Where's this guy when we ask about football?

They're all artificial and miss the point, of course. We don't need to rank NFL quarterback social commentary, though it is nice to hear declarations stronger than "I stand with my teammates" in this time. Leadership is a day-to-day thing that Tannehill demonstrated deftly last season — even with Marcus Mariota still in the room and yes, reactions from some of his teammates indicate his voice is appreciated. But this dwarfs that. And Tannehill has earned the right to an eyeroll-free press corps every time he utters "control what we can control" or "it's about improving every day in practice" during the 2020 season because of the way he has stepped up to the 2020 story.

This is the white, professional quarterback in Nashville, Tennessee, and he has the ability to reach a lot of people and the conviction to try even though he knows he'll lose some.

"I think the unfortunate thing about it is, if you're a white person you don't have to deal with (racism) on a daily basis and you're not put in those situations," Tannehill said in a Zoom call Wednesday with reporters, the first scheduled interviews with Titans players since the May 25 death of George Floyd at the hands of a Minneapolis Police officer inspired worldwide protests.

"It's easy to just go about your life and not recognize it and not realize how big of a deal it is, how many people it affects on a daily basis. I think with this push, I think more and more people are having an awakening to the reality of the situation and how deep it really is, how many layers of injustice there are to it with the court system, and policing, and just on a day-to-day basis. Like I said, there's so many layers to it. I think that just this push was kind of like the straw that broke the camel's back, right? It's been happening for far too long and finally got to the point where enough is enough."

And as for those who don't like what he has to say: "If there's people that want to push back and go the other direction, that's on them. I'm going to fight for what I believe is right and whatever else happens, happens."

And as for Roger Goodell's improved response to the powerful "Black Lives Matter" video involving several NFL stars and some NFL employees: "I don't know. We'll see where it really goes once this fall starts and things are a little bit different. I hope to think that things are different this time, that guys are going to be heard, that the movement is going to be continued and supported and helped out, but only time will tell."

And as for the league's history on this matter: "Just going back to (2016), the league tried to shut it down because it's trying to protect itself. I think it's to the point where, this time there's so much support that they couldn't do anything from it. The fact that they weren't proactive is disappointing, that they didn't jump on board initially is disappointing, just because, like I said, it's a universal thing that so many guys are affected by. Seems to be there's so much momentum going that millions of people want change and want it now. A little disappointing that it took that, but I guess better late than never, and hopefully that it can continue when games kick off."

OK, so Tannehill's still polite in ripping the league. But how many guys with his job are doing that at all? These aren't "let's stick together while I dodge discomfort as much as possible" responses. These are things Tannehill would not have said a few years ago. He admitted that Wednesday, too.

"I feel like if I would have known now what I knew back then, I probably would have been more vocal and supportive back then," he said. "Do I feel great about that, that I didn't jump fully on board and support initially? No. Do I wish I would have known more and been more supportive back in 2016? Yes, 100 percent, but we all make mistakes. We all have to live and learn and experience to grow, and I feel like I've done a lot of growing over the past four or five years."

So let's go back there, to 2016. Colin Kaepernick is in San Francisco, creating a movement and the backlash that will push him out of the NFL by kneeling during the national anthem to protest social injustice and police brutality. Tannehill is in Miami, throwing to Kenny Stills. Talking to him, too. These are conversations that someone like, say ... let's pick a random NFL quarterback ... Drew Brees may have benefited from having.

Stills, now with the Texans, has been living this, outspoken about it, though he's the son of a retired Marine who asked him not to protest. He told The Undefeated of kneeling in 2016 and through the Donald Trump-inflamed 2017 responses and beyond: "I decided if the league has an issue with us speaking up for our people, it's not a brand I want to be a part of. I had conversations with my agents that said I should wait (to protest). I said if I can't express myself, then I'm OK with not playing."

Here's what should happen before games in 2020: Players who feel compelled to protest should do so, and people should respect it, and the NFL should back off and live with angry fans and consider the possibility of new ones, and the discussion around all of it from media and others should not overshadow the issues that inspired the protests. The only thing we can count on is that Stills will kneel. He's also likely to continue serving extensively in the community, going on police ride-alongs and educating white teammates who seek him. Tannehill said Stills told him of an incident in which Stills and his father were pulled over by police and had "everything stripped out of the car for no reason" and strewn along the road.

"I can't imagine being put in that situation and having to deal with that," Tannehill said. "You hear stories like that and then (Stills) gave me a bunch of resources, books that were written, "(The) New Jim systematic oppression, Crow," systematic injustices. Then I just started digging more and more into it as time went on. You go from kind of being naïve to the situation because of the privilege, and my eyes kind of got opened to it. It was really kind of a shock for me. ... A protest has to be able to get attention, spark conversation and inspire change. I had to get past the fact that it wasn't about the flag, it wasn't about the anthem, it wasn't about our country. It was about the injustice and raising awareness and getting people's attention."

He got there. Maybe he can help get others there. It's good to see more white athletes stepping out on this. It's also worth pointing out, not that it should be necessary, that black athletes don't all relish participation at the same level.

The Titans made Kevin Byard and Rashaan Evans available Wednesday as well, and Byard said he supports the protests; doesn't want the message hijacked by more obsession with kneeling; looks forward to a conversation some day with his daughter and hopes "whether it's police brutality or just growing up being black in America, that conversation is a lot better than what it is right now."

Byard also said he's "not trying to run for office, just playing football" when asked about Goodell's response and future decisions, and when he was asked about Tannehill's willingness to speak out, he said: "I've always respected him since I first met him. That's one thing about me, I don't look at guys as race and all that stuff. ... The fact that he's speaking and using his voice to uplift others, black, white or different, whatever, it speaks volumes for his character."

Byard talked about empathy and education, too, and the melting pot "beauty of sports." At the core of this conversation, there's right and there's wrong, but everyone doesn't have to have the same tone or say the exact same things. Tannehill and Byard shared realness Wednesday, and that's as important as anything when you're trying to lead 50 people or maybe a whole bunch more than that.

AFTER A LONG AND WINDING ROAD TO THE NFL, TITANS DL TEAIR TART IS STILL SCRAPPING, AND HE WON'T STOP NOW

# BY JIM WYATT TENNESSEETITANS.COM OCTOBER 4, 2022

NASHVILLE – Growing up in a big family, Titans defensive lineman Teair Tart had to fight for everything he got.

Tart, you see, is the second youngest of 11 children in his family.

"The oldest right now is 48, and the youngest, which is my little sister, is 23," the 25-year-old Tart said on a Zoom call on Tuesday. "It is a pretty big age-range. ... For the most part it was like a war zone – if you didn't eat first, you wasn't eating. But it was good having a large family, and it brought everybody together. We had to learn how to work, and to negotiate – imagine trying to get the TV remote. ... But it is good, man. I have three older brothers and the rest are sisters. It's a good family – I came from a basketball family."

After making it to the NFL after a long and winding journey, Tart is still scrapping.

He knows he busted his butt to get to the league, and he's not about to let up now.

"The key for me to get to this point is resilience," Tart said. "Just staying resilient and staying focused and knowing: If you just keep fighting, something good is going to come from it. You never have anything good coming from standing in one spot. So, just staying resilient and keeping working, and not giving up.

"This is a dream come true for me, having an opportunity to play in the NFL, playing at this level. I don't want anybody to ever feel like you can take this for granted."

Tart, in his third NFL season, has gotten a lot of attention this week after making one of the biggest plays in Sunday's game in Indianapolis, when he batted a pass by Colts quarterback Matt Ryan into the air before intercepting it, in the team's 24-17 win over the Colts.

Tart's play made the highlights on all the national TV shows, and the 6-foot-2, 304-pounder has been celebrated in the building.

In the locker room at Lucas Oil Stadium after the game, Tart clutched the football with both hands.

"It's been pretty funny – I'm getting some jokes from the DBs, some of my teammates, about me breakdancing on my head," Tart said. "So, it's been fun and cool, finding other ways to impact the game."

Tart's road to the NFL wasn't an easy one.

Growing up in Philadelphia, Tart played two years of high school basketball at Palmer Leadership Learning Partners Charter School — a school that did not have a football program. Then, prior to his junior year, West Philadelphia High School's defensive coordinator, Karl Patrick, saw Tart playing in a basketball tournament and eventually convinced him to transfer and begin playing football for the first time in his life.

Two years later, Tart continued his football career at ASA College in New York, but he left six games into his first season after an older brother, Rasheed Spencer, was tragically killed in a motorcycle accident. Tart then went to Valley Forge (Pa.) Military Academy, followed by stops at East Mississippi Community College and Ellsworth (Iowa) Community College before landing at Florida International, where he played two seasons.

After going undrafted, the Titans signed Tart as an undrafted free agent in 2020.

In his first three NFL seasons, Tart has played in 22 games, with 15 starts. He's been credited with 28 tackles, four tackles for a loss, 10 quarterback pressures and now the interception.

Tart has started all four games for the Titans this season on the defensive line and he's been credited with seven tackles, five quarterback pressures and the interception.

He's regained a big spot on the team's defensive line.

"The biggest thing for me this offseason was not taking anything for granted," Tart said. "At one point you can feel like you're at the top of the world, the next minute everything can be gone. Coming into this season I just wanted to improve on every little detail that I could to be a student of the game.

"(Coaches) tell me never to get satisfied, and never to get comfortable. After every game I talk to the coaches, and they tell me what I need to work on. You can never be satisfied or be content."

BLOODY NOSE, BROKEN BACK: MIKE VRABEL BRINGS TOUGHNESS TO HALLS OF FAME, BROWNS VS. TITANS

## BY NATE ULRICH AKRON BEACON JOURNAL SEPTEMBER 20, 2023

Mike Vrabel shares memories of a back injury creating a "pretty traumatic" experience and a proverbial fork in the road during his Walsh Jesuit High School football days

What is work like for members of the Tennessee Titans who play for Vrabel? Two guys with Browns connections, Jack Conklin and Joshua Dobbs, share insight about the NFL coach who was born in Akron

Former Walsh coach Gerry Rardin and former NFL defensive coordinator Dean Pees remember Vrabel as a player and how his behavior back then foreshadowed a future in coaching

Mike Vrabel jumped into a scuffle among Tennessee Titans players, pushing and shoving to prove a point as the franchise's new head coach.

"He's yelling at the same time, teaching them, 'You do this in the game, it's a penalty!' And as he's doing it, he's knocking them around. He's right in the middle of it," said Gerry Rardin, Vrabel's former Walsh Jesuit High School football coach.

"I'm thinking, 'Holy cow! He's not only teaching the lesson, but he's teaching them the lesson physically.' That's just the way he does it. He's going to be hands on. He's going to walk the walk."

The scene Rardin recalled from his visit to Titans organized team activities in 2018 wasn't a rare instance of Vrabel mixing it up with players as if he were still a famed New England Patriots defender,

special teamer and part-time tight end.

"I remember from the first day of OTAs him coming in and jacking offensive linemen," said Browns right tackle Jack Conklin, a member of the Titans during Vrabel's first two seasons at the helm in Tennessee. "We're doing drills, and he's in there as the defender trying to give looks and in the middle of it all. I remember him getting bloody noses and him getting hit in the face."

Tennessee Titans coach Mike Vrabel tries to punch the ball out the hands of running back Hassan Haskins during the team's OTA practices May 23 in Nashville, Tenn.

It's not like Vrabel borrows a helmet when he does this.

"No, he'd just jump in there, flip his hat backwards and take a shot in the face," Conklin said. "But he didn't care. He'd tell you, 'Good."

This fall, Vrabel will bring his intense brand of toughness to two halls of fames and a matchup with the Browns.

The former NFL linebacker who's in his sixth season as Titans coach will be inducted into the Summit County Sports Hall of Fame on Oct. 3 and the Patriots Hall of Fame on Oct. 21.

"A lot of great people from Northeast Ohio, a lot of great athletes, so it's pretty cool," Vrabel told the Beacon Journal by phone last month.

Before Vrabel is honored, his Titans (1-1) will face the Browns (1-1) on Sunday in Cleveland.

Tennessee Titans coach Mike Vrabel attended last Cleveland Browns game before the team moved to Baltimore and became the Ravens

Vrabel's all-time record against the Browns is 9-4, including 4-1 in Cleveland. As a player, he went 6-3, including 2-1 at Cleveland Browns Stadium. As a coach, he's 3-1 versus the Browns, including 1-1 as Titans

boss and 2-0 on Cleveland's lakefront.

Unlike some coaches who downplay the personal significance of a homecoming game, Vrabel said clashing with the Browns is indeed special to him.

"Yeah, I grew up a Browns fan," Vrabel said. "My first NFL game with my dad was in the Dawg Pound and was at Municipal Stadium for the last game [in 1995 before the team moved to Baltimore].

"[Fans] were taking the rows of chairs off and throwing them onto the field. ... I grew up wearing the dog bones and all that other stuff, just because football was popular and important where I grew up."

Walsh Jesuit High School graduate Mike Vrabel holds up a name tag as he poses for a portrait on June 3, 1992.

Vrabel, 48, was born at Akron City Hospital and said he lived in Springfield Township until he moved in middle school to Stow with his parents, Chuck and Elaine.

At Walsh, Vrabel became a standout in football, basketball and track and field — he threw shot put and discus — before starring as a two-time All-America defensive end at Ohio State and playing 14 NFL seasons for the Pittsburgh Steelers (1997-2000), Patriots (2001-08) and Kansas City Chiefs (2009-10).

Ohio State defensive end Mike Vrabel (left) celebrates after sacking Wisconsin quarterback Darrell Bevell.

How a back injury Mike Vrabel suffered as a student at Walsh Jesuit High School threatened his football career

The journey wasn't always smooth. Vrabel encountered a proverbial fork in the road the summer before his junior year of high school.

Excruciating back pain sent Vrabel to two doctors who said his football career should have ended.

Determined to exhaust all options, Vrabel went to a third doctor, a back specialist at the Cleveland Clinic, who concluded he could continue to play if he wore a brace and rehabilitated the injury.

"I was like, 'Thank God!' Finally, I went to enough doctors," Vrabel said.

What was the issue? Vrabel said he had suffered "stress fractures in the fourth and fifth lumbar." He conceded the experience was "pretty traumatic" until the back specialist cleared him to play again.

"Then it was like, 'OK. It's not going to be the end of the world. This is what we're going to do — get fitted for a brace, go from there," Vrabel said. "The brace was crazy. It was from my upper chest down below my waistline, so they kept me literally straight up and down."

As a Walsh junior, Vrabel played defensive end, linebacker and tight end standing up. As a senior, he shed the brace and returned to a threepoint stance.

"It just kind of shows the perseverance this guy has," Rardin said. "I think a lot of people could have given up at that time. But that [third] doctor gave him hope, and he said, 'I'm taking it.' He ran with it."

Vrabel's version of how he initially detected the back problem provides a glimpse into his ruthless sense of humor. The discovery occurred while he ran laps as punishment for arriving late to two-a-day practices with some of his teammates.

"Did Gerry tell you when he made me run around, made me run laps when I was like, 'My back's killing me?" Vrabel said. "He was like, 'Keep running.'

"Then I found out I had stress fractures, and poor Gerry wanted to, like, you know, kill himself because he felt terrible. I always hold it over his head. I was like, 'Remember when you tried to ruin my career by making me run for 40 minutes around the fields?""

New England Patriots coach Bill Belichick isn't immune to Mike Vrabel jokes

Vrabel is almost always busting someone's chops. His players are frequent targets, and even Bill Belichick is not safe, according to a tale Rardin said he has heard about Vrabel unveiling an impersonation of Belichick during a Patriots practice and drawing laughter from the stern coaching legend.

"It's like cynical humor," said Arizona Cardinals quarterback Joshua Dobbs, a former member of the Browns who started two games for the Titans last season. "He's going to throw some jabs, but he expects you to throw some jabs back."

With Vrabel, Conklin said "you've got to be on your game" when it comes to trash talk.

"He'll either hit you with something you've got to improve on for practice and be all in your face, or it's a joke," Conklin added. "So you never know what you're going to get, but you've always got to be on guard because he's just full energy."

Conklin can't help but chuckle about Vrabel's wife, Jennifer, catching the youngest of the couple's two sons, Carter, chewing tobacco and then punishing the family patriarch because his habit had set the example.

"Vrabes had to quit chewing tobacco," Conklin said. "So he started smoking cigarettes outside the [Titans] training room every morning — every morning."

Rardin accepted an invitation from Vrabel to hang out at Titans headquarters shortly after the latter had secured his first head coaching job. Rardin observed Vrabel's knack for being personable but simultaneously commanding respect.

"He doesn't have to act like the hard ass every second, but everybody knows he is," Rardin said.

On another serious note, Vrabel revealed the back discomfort caused by the stress fractures he suffered in high school never vanished.

"It bothered me throughout my career," he said.

Mike Vrabel had the traits of a perfect NFL defender, former New England Patriots assistant coach Dean Pees says

Adversity shaping Vrabel as a teenager in Summit County is fitting because of what the area represents to many who hail from it.

"There's an importance on, I think, some toughness and hard work," Vrabel said.

Former Patriots assistant Dean Pees said Vrabel "was a perfect defensive player" because he possessed loads of the four ingredients Pees seeks in defenders: Physical toughness, mental toughness, intelligence and work ethic.

Those traits allowed Vrabel to become a three-time Super Bowl champion (2001, 2003, 2004 seasons) and a Pro Bowl and first-team All-Pro selection (2007) with the Patriots after he spent his first four professional seasons as a backup with the Steelers, who drafted him in the third round (91st overall) out of Ohio State in 1997.

Vrabel started 140 of his 206 career regular-season games and compiled 762 tackles with 57 sacks, 11 interceptions, 19 forced fumbles and nine fumble recoveries. He started 18 of his 20 playoff games, registering 88 tackles with nine sacks, three forced fumbles and two fumble recoveries.

As a tight end in goal-line situations, Vrabel established himself as a goto target of former Patriots quarterback Tom Brady. In the regular season and postseason combined, Vrabel caught 12 passes — all for touchdowns. Ten were with the Patriots (he had TD receptions in back-to-back Super

Bowl victories) and two others with the Chiefs.

"There is nobody that is better than Mike Vrabel," Pees said. "He was tough — physically tough — and he was mentally tough. And the thing is, he was as hard a worker as I've ever seen. He's in the top shelf of smartest players I have ever, ever coached."

How Mike Vrabel playing with Ohio State Buckeyes, New England Patriots, Pittsburgh Steelers, Kansas City Chiefs translated to coaching

Pees has a long history with Vrabel. After serving as the head coach at Kent State University for six seasons, Pees entered the NFL in 2004 as a linebackers coach with the Patriots and became their defensive coordinator two years later.

Pees reunited with Vrabel by working for his former pupil as the Titans' defensive coordinator from 2018-19. In the second of those two seasons, the Titans advanced to the AFC Championship Game.

Former Ohio State defensive end Mike Vrabel hits the sled one last time during the annual Senior Tackle pep rally on the eve of the Buckeye's game against Michigan.

At the time, Vrabel was a secondyear head coach who had ascended from an Ohio State assistant (2011-13) to a Houston Texans linebackers coach (2014-16) to the Texans' defensive coordinator (2017).

From Pees' vantage point, increased power and pressure didn't affect Vrabel. Pees said he's seen other coaches undergo personality changes with promotions.

"He's the same guy, and so, to me, that's what makes head coaches successful," Pees said. "They are who they are. Belichick, [Steelers coach Mike] Tomlin, those guys are the same guys all the time."

The leadership abilities Vrabel demonstrated as a player, Pees said, foreshadowed the coach he would become.

Pees explained Vrabel policed New England's linebacking corps after a highly touted rookie repeatedly ignored a coaching tip and acted as if "he had a little bit of an attitude" during position group meetings.

"I'm ready to go after this guy, and so bottom line is I start in on him," Pees said. "Vrabel stands up and says, 'Coach, don't worry about it. Go on with the meeting. Teach us what you need to teach us. We'll take care of it.'

"I don't know what all the linebackers did, but that kid was a different kid after that day. I know they didn't do anything physically to him, but I think they told him, 'This is not how we're going to do things here.' But that told you right there about Mike Vrabel's leadership."

Rardin was stunned when former Ohio State assistant Fred Pagac visited a Walsh practice before Vrabel's sophomore season and predicted he would become an NFL player. The declaration didn't seem as bold by the time Vrabel was named the Beacon Journal Player of the Year after his senior season in 1992.

There was another notable revelation during Vrabel's high school days. When Vrabel would sit in Rardin's office with his feet atop a desk and discuss strategy for an upcoming game, everyone knew he was coaching material. Rardin visited Ohio State during Vrabel's freshman season and saw the same routine unfold in coach John Cooper's office.

Vrabel's parents were administrators at several local schools. His father played basketball at Copley and the University of Akron before coaching hoops at Norton.

"I was always around the team," Vrabel said. "I was an only child. I will always say this: When you're an only child and your parents both work, you end up being spoiled — you had nice things. But I also was taught what the value of hard work

was and also how important it was to be a part of a team."

This is how Mike Vrabel has fared while coaching the Tennessee Titans against his hometown Cleveland Browns

As coach of the Titans, Vrabel's record is 51-38, including 2-3 in the playoffs. He was voted the 2021 Associated Press NFL Coach of the Year a season after the Browns' Kevin Stefanski received the same award. The last time the Titans and Browns met, Cleveland prevailed 41-35 on Dec. 6, 2020, in Nashville.

The previous season, the Titans had wrecked the head coaching debut of Freddie Kitchens by rolling to a 43-13 win on Sept. 8, 2019, in Cleveland. The Browns finished with 18 penalties for 182 yards and could have used a coach who would blast them with the dangers of lacking discipline.

The Titans meet during the season for what they call "mental Thursday," Dobbs said. Vrabel calls out individuals from every part of the depth chart and quizzes them about their responsibilities on a given play.

Vrabel holds players accountable and dishes out tough love, but he celebrates and encourages them, too.

"He'll be that guy in the middle of the circle hyping guys up, outside the locker room congratulating guys or picking up guys for support after a tough loss, which is very unique to see," Dobbs said. "But I think it goes back to he's been in those moments as a player."

"Through all of his antics and everything, I think that's just his way of showing that he does care about you," Conklin added. "He wants to get the most out of guys, and he's going to push you. But in his heart, it's 'cause he cares about you and he wants you to do well."

Vrabel also wants his players to talk about being "great" when they are in the Titans' training facility, no matter how they're feeling in the moment.

"There's something about speaking it into existence," Conklin said.

Vrabel's greatness has granted him entry this year into two halls of fame, including one in a community where he was steeled for life in the NFL.

Here is ticket information for the Summit County Sports Hall of Fame's upcoming induction ceremony and banquet

The 65th Summit County Sports Hall of Fame induction ceremony and banquet will be held Oct. 3 at the Annunciation Greek Orthodox Church, 129 S. Union Street, in Akron. A social/cocktail hour is scheduled to run from 5:30-6:30 p.m. The program and dinner will start at 6:30 p.m.

Tickets can be bought online at akronroundtable.org. Tickets for adults are \$55. Tickets for children 12 and younger are \$25. Patron tickets, which include dinner and the purchaser's name listed in the banquet program, are \$80.

In addition to Vrabel, Jim Braccio, Andy Daniels, Jessica Jenson Starcher, Mike Morrow, Sean Robbins, Stan Stammen, Mark Steinkerchner and Mary Varga Stupczy will be inducted.

The Rev. Ronald Fowler will receive the Andy Palich Memorial Service Award. Glenda Buchanan will receive the Ed Kalail Volunteer Award.

#### MIKE VRABEL IS BECOMING A COACHING LEGEND—THROUGH HIS YELLS AND HIS HUGS

#### BY KEVIN CLARK THE RINGER AUGUST 31, 2023

In 2020, Ben Jones, the Tennessee Titans' longtime center, would wake up at 5:30 in the morning with a text already waiting for him. It'd be a screen grab of Peloton cycling stats and a message saying, "Beat that, fat boy."

There are hundreds of little reasons why players buy into Tennessee head coach Mike Vrabel—that's why I went to Nashville this summer to do a story on him. Jones, for instance, told me that Vrabel has long trusted him to be a leader in the locker room, challenging and empowering him to be one; that the veteran coach taught him that a nose tackle playing with more width can be a tell that the defense is in zone coverage. And also that Vrabel occasionally sends texts like "Beat that, fat boy." You can't tell one part of the story without the other. It's all connected. "You always have to make sure you are on top of your game, because he's an asshole," Rodney Harrison, Vrabel's former teammate and now an analyst at NBC, said. "He's a good asshole. I love him. He is one of the best assholes I know."

Vrabel is a 48-year-old former All-Pro defender who's entering his sixth season coaching in Tennessee. He has snagged an NFL Coach of the Year award, won nearly 60 percent of his games, and made the playoffs three times in five seasons—once getting all the way to the AFC championship—despite never having what most would consider an elite roster. He has traversed multiple eras of football from brutal Steelers and Patriots training camps as a player in the late '90s and early 2000s, to more modern practice setups—and has blended that wide-ranging football education together to create his own style. He is equal parts hardass and

empath. He cares deeply about his players, but he also cares deeply about getting his point across.

Longtime Titans tight end Delanie Walker played against Vrabel in 2010, during the then-linebacker's last year in the league, and he noticed something strange. Vrabel was coaching Walker—or some version of coaching. "He'd help you out," Walker said. "He'd say, 'You better change that stance up, I know it's a pass. You're giving away your technique,' or [talk about] the way I was looking at the line." So eight years later, Walker immediately bought in when Vrabel became his head coach on the Titans.

What Walker noticed first was that Vrabel would air him out in a way most coaches wouldn't to an established veteran. Walker dropped a pass in practice early into Vrabel's tenure and the video was replayed during a meeting. "We don't pay you that much money to drop passes, do we?" Vrabel said. This type of biting sarcasm propels most Vrabel meetings. Harrison remembers Vrabel deadpanning things like, "Still didn't know it was Cover 3, Asante? Still messing up that call, Willie?" to bust chops during Patriots defensive meetings, and he has not changed his approach in the two decades since. Walker learned to love this. "If a coach cusses you out, vells at you, that means he likes you. He wants you to be great," Walker said. "If you can't take coaching to be great, we don't need vou."

Vrabel's lack of filter when it comes to football, and his habit of jumping into drills himself, creates a physical, intense practice where you can find basically the entire gamut of human emotions. "Mike is the guy manning a .50 caliber on top of a Humvee or a Bradley and still barking out competent orders," Falcons head coach Arthur Smith, a former Titans offensive coordinator, said of those practices. "That's what I love about him. There is no gray area. If you're sensitive, it is not for you."

I'd thought about doing a Vrabel story ever since I saw a clip from a Raw Room podcast in which Walker and former teammate Daren Bates told a story about ex-defensive lineman Kevin Dodd getting kicked out of a team meeting, and eventually off the team altogether, after an exchange with Vrabel. Walker's summary of Vrabel's intense approach to coaching his players was, it appears, spot-on: "Vrabes is the type of dude to be like, 'I'll fight you, I don't care if you play football; let's go. And I'll coach you right after I fight you."

Now let's be clear, Vrabel is not literally fighting players. It just seems like it at times because, well, things can get heated in practice. Then things calm down. "There are no fucking grudges," Vrabel told me. "There's a mistake, an argument, a disagreement, whatever happens. In relationships that I have, I'm moving on. We don't have time to sit there and dwell on what happened. I gotta do my job."

Vrabel believes that in order to get through to players, he needs to do two things: teach them correctly, and show them that what he's holding them accountable for is worth it. "Help them become a better player, which in turn is going to help their family make more money," Vrabel told me of his philosophy. "This is professional sports. We can all say we want to do it for the love of the game. But we also do it to support our families. It's a tough road to playing professional sports, especially football, so there's got to be some of that."

Vrabel said he'll get through to some players by reminding them that if they take care of their body, they'll have a better chance to eventually reach free agency and get a payday. The instructions are simple: This will be hard, but "Work lucrative. on your conditioning, which means you can play for snaps, and then make more plays, which in turn is going to mean someone—whether it's us or somebody else—is going compensate you accordingly," Vrabel said.

Safety Amani Hooker said Vrabel will explain in granular detail how one shift in technique can change a career. "Everyone is athletic and can jump," Hooker said of one of Vrabel's lessons. "The difference between making a play and missing a play is, 'Are you going to stab when the ball is coming, or are you going to swat and miss the ball?""

Offensive lineman Aaron Brewer said he was struggling with the two-hand punch technique and driving down on opponents as a rookie, and that Vrabel practiced it with him, hand in the dirt, in the trenches, "many, many times. He got after my ass," Brewer said. That's his way, Brewer explained, of showing love.

Wide receiver Nick Westbrook-Ikhine said he was surprised the first time Vrabel jumped into a drill—a punt-block drill, to be exact. "He's still got it," Westbrook-Ikhine said. Westbrook-Ikhine was rushing off the edge. Vrabel was in protection. "I was not expecting that stout of a figure. I almost slipped," Westbrook-Ikhine said.

Defensive tackle Teair Tart said that after his first Vrabel practice he felt: "Horrified." Actually, maybe horrified isn't the right word. "But it just felt intense. Direct. He knew what he wanted," Tart said. Eventually Vrabel was in drills with Tart teaching him how to match his hands with the pad level or pushing from the inside out. Vrabel won him over, Tart said, by "being himself. Period." That seems to be the whole point.

There is a cliché that great players do not become great coaches, that they lack the ability to teach what was innate to them. Vrabel cuts me off before I can even get the question out. "I don't think I was a great player," Vrabel said. "I think I was an above-average player that figured it out. I wasn't a great, great player." There is some evidence of this. The stories of future Hall of tackle Orlando Fame Pace dominating Vrabel during their Ohio State practices are legendary. "It was a fucking joke. There's nobody

been ever better than that guy. Fucking joke," Vrabel said of those matchups. "I mean, just crazy."

But the truth of the matter is Vrabel was an NFL All-Pro selection in 2007 and an anchor of some of the most successful defenses of all time in New England. His friend, Wisconsin head coach Luke Fickell. said he recently talked to his team about a "buddy who was not a great athlete but he was a great player." Fickell believes there's a threshold of talent needed for football intellect and preparation to be able to thrive on the biggest stage, and that Vrabel passed it. Then Vrabel took it from there. "I always say, God is fair, and when he gives you one thing he doesn't give you the other," Fickell said. "He made the ultimate balance when he gave Mike enough ability but with these unique attributes that will make you incredibly successful in whatever you do." Vrabel has said that as a coach he doesn't want to rely on talent, even if his teams have it—he wants to rely fundamentals and technique to raise the team's floor, which feels like an on-the-nose assessment of how his career played out.

Fickell said Vrabel has had the same ethos for at least three decades. "He was 18 years old and you'd say, 'What did you think of that?' and he'd say, 'I think it sucks." This, Fickell said, was rare at an age when most people just agreed with their friends. "It wasn't always popular, that's why he wasn't elected captain [at Ohio State]. But if you looked at it, he was the leader. If a guy couldn't make his runs it wasn't like, 'Hey are you OK?' It's like, 'No man, we're counting on you, your ass is going.""

Fickell believes we're in an age when a lot of leaders just sort of steal the style of others. For instance, a lot of people watch The Last Dance and might say of Michael Jordan, "Oh, he was a leader and he was a prick and he would call people out and that's what I'm gonna be," Fickell says. "But no. You have to be yourself." That, of course, is what's happening in Tennessee.

ItIt started with Jadeveon Clowney. Vrabel started coaching under Fickell at Ohio State in 2011. And there Vrabel figured out quickly that he needed to dramatically improve his teaching skills, doing less telling-look at how Tedy Bruschi or Tamba Hali played this, etc. and doing more actual coaching. Then, when he started as the linebackers coach for the Texans in 2014, working with then-rookie pass rusher Clowney, he figured out that there are multiple ways to connect with players. "My first [camp] in New England, we did 10 straight two-a-days," Vrabel said. "You didn't have to have a week off, you didnt have to have a day off of after the fucking fifth or sixth day. Two guys quit. Two starting guards quit on that Super Bowl team. It was different. That's not a complaint. I'm trying to always adapt and adjust."

When he started to coach Clowney, he realized Clowney wanted to be coached from home, and that Vrabel could coach from his office. "You wanted him to respond to a text message, send him a video clip and start explaining and coaching him whether it was good or bad or a little detail that needed to get fixed or he did something we had been working on," Vrabel said. "You'd get an immediate response and it's, 'OK, this is what these guys like, they like to see themselves, they like to watch it on their phone or whatever it may be." This, along with having two young sons at the time, got the coach to adjust even more.

Vrabel starts his sixth, and perhaps his most interesting, season as a head coach in less than two weeks. So all of these adjustments and adaptations will be crucial. The Titans are working to develop new quarterbacks like 2023 second-round pick Will Levis and 2022 third-round pick Malik Willis. The team also has a younger than normal roster, and a new general manager in Ran Carthon. Vrabel will need every trick he's ever learned.

Fortunately, one thing that comes up when you talk to players about

Vrabel is his command of every position. He does not limit himself to one position of expertise or even one side of the ball. "He knows their checks and our checks," safety Kevin Byard said of practices. Ben Jones said Vrabel has meetings on Fridays where he teaches football at large, maybe even a little history, instead of one scheme or focus. What Vrabel wants is the ability to have a functional conversation with every player on his team about what that player's being taught. "So I can go into a receiver room and talk about a release or talk about a coverage from a defensive standpoint, or settling down versus a trap corner," Vrabel said. "It's about easy connections. I cannot have a 30-minute conversation with 90 guys in camp right now, right? But I can go into every meeting room, be seen and I can talk in front of the team meeting about all the plays that come up and some of the details that our position coaches are teaching."

Vrabel's journey to understand as many schemes as he could started by playing many roles and in many complicated defenses. As a rookie in Pittsburgh, "3-4, blitzing fucking everywhere," Vrabel said. Defensive coordinator Jim Haslett would introduce a blitz and they'd be out practicing it two hours later. His time with Bill Belichick only accelerated that. Hell, Vrabel caught 10 touchdowns as a spare tight end with the Patriots. In New England. he also learned about preparation, and size and speed requirements at different positions. Because of his varied football education, he does not exclusively subscribe to any particular scheme. Smith said this is one of the major things he loved about working for Vrabel-how flexible his mind is.

Vrabel told me he believes there are a few non-negotiables to winning: You have to protect the football, affect the other team's quarterback, and be efficient throwing the football. And be great in situational football: Almost 60 percent of games are decided by eight points or less, and a similar number are won in the last two minutes of the fourth

quarter or in overtime. Beyond that, he's up for more or less anything.

He also believes, Jones said, in individually motivating players. "I came to work every single day and being on that field, being in that locker room, being in a meeting meant something to me," Jones explained. "So he knew all he had to say is, 'Hey, you're not in it, what's going on?' He's questioning my allin, where my mind was, [why] you're not bringing the juice,' because he knew how bad I wanted to win that championship." All Vrabel needed to tell Jones—and he often did-was it was hot and Jones should pack it up as an old man. Jones was locked in from there.

"And once you're one of his guys, he trusts you and then you can bring other guys along with you," Jones said. "As a leader you had to earn it every day. We have a unique relationship. We would be in each other's face because I don't want to come out for a rep, then I'd hit him with a pie for his birthday."

Jones told me the story behind a now-viral clip of a tunnel hug between the two last year in which Vrabel can be heard saying, "I've never seen anything like it," while getting emotional. Jones said Vrabel knew how hurt Jones was-in that game alone he was battling a stomach flu, torn MCL, and a high ankle sprain. Jones badly wanted to stay in the game and let Derrick Henry finish things off by running out the clock in a four-minute drill. His reasoning was simple: Jones was in Year 11 and "the next oldest guy was in like Year 4. So I wanted to make sure those guys knew I wasn't going to leave them out to dry. I'm here for you. So I was just trying to be that guy for him. And Mike knew how bad I was hurting and what I was going through that day. He was just-it's just one of those moments where everything happened."

But crying is the exception for Vrabel, not the norm. Normally, he's talking shit to everyone on the practice field. "Saying, 'We did this when we won a Super Bowl,'" Jones said to describe Vrabel's mixture of humble brags and just outright brags. "He'll say, 'Oh I used to take all the defensive reps, then turn around and play scout team safety," and I'd say, 'Did you take 100 snaps a day, old man? There's no way you took all those reps."

Unfortunately for Jones and the other players who like to needle Vrabel back, his stories are mostly true. "He loved practicing on the scout team. He loved it. Loved it!" Harrison said. "He didn't care if he had to be Ed Reed, the free safety, Ray Lewis, middle linebacker, or one of the great defensive ends, he would play that role. I was a great practice player and I'm like, 'Look at this dude. He's out running special teams, starting defense, nickel, goal line and he's playing scout team defense. That is phenomenal." This simply didn't happen in the NFL, Harrison said. "He's running R3 [position] on kickoff running down and it's 90 degrees, full speed, juking guys, tagging off on the runner inside the 20, and he's celebrating like he had three sacks. It was just so important to him."

It is still important to Vrabel, of course. But this season, he's once again looking for the thing he's always looking for. One time, he said, an opposing coach told him after a game that his team played their asses off. "It was the greatest feeling in the world," Vrabel said. "It'll be the best compliment I ever get. Not that we had a good play or a cool blitz. That we played our asses off. That's all I need." That and some Peloton wins, I guess

#### TITANS COACH MIKE VRABEL VOTED INTO PATRIOTS HALL OF FAME

#### BY JIM WYATT TENNESSEETITANS.COM MAY 4, 2023

NASHVILLE – Titans head coach Mike Vrabel has earned some pretty nice recognition for his playing career – on Wednesday, Vrabel was voted into the Patriots Hall of Fame.

A three-time Super Bowl champion with the Patriots, Vrabel was voted by fans as the franchise's 34th inductee. Vrabel joins Troy Brown (2012), Tedy Bruschi (2013), Kevin Faulk (2016), Ty Law (2014), Matt Light (2018), Willie McGinest (2015) and Richard Seymour (2022) as the eighth player to enter the Patriots Hall of Fame as a three-time Super Bowl Champion with the team.

The date and time for the 2023 Patriots Hall of Fame induction ceremony will be announced at a later date.

"It's my pleasure to announce Mike Vrabel as this year's selection to the Patriots Hall of Fame," Patriots Chairman and CEO Robert Kraft said. "Mike's leadership and versatility were principal to one of the most successful eras in franchise history, propelling the Patriots to three Super Bowl titles in four years and establishing multiple NFL records for consecutive-game win streaks. Many Patriots players have made contributions in all three phases of the game, but none more significantly than Mike. He was an eight-year starter on defense who also regularly contributed on special teams and is the only player in NFL history to score touchdowns on his first 10 career receptions, including touchdowns in back-to-back Super Bowl victories. He was respected for his football intellect and was destined to become a head coach in this league. I look forward to welcoming him back to New England, where his induction will preserve his legacy as one of the

greatest players in franchise history."

Vrabel, who took over as head coach of the Titans in 2018, joined the Patriots before the 2001 season, following a four-year career with the Pittsburgh Steelers.

During his eight seasons in New England, Vrabel played a key role on defense on three Super Bowl championship teams (2001, 2003 and 2004). He also caught eight regular season passes and two more in the playoffs. All 10 of his receptions were for touchdowns, including receptions in back-to-back Super Bowl wins over the Carolina Panthers in Super Bowl XXXVIII and Philadelphia Eagles in Super Bowl XXXIX.

Vrabel earned Pro Bowl and firstteam Associated Press All-Pro honors following the 2007 season.

Beginning in 2007, the Patriots started a new tradition, inducting one player or head coach into the team's Hall of Fame each year. The process for induction involves a panel of media, alumni and staff who collectively nominate the players or head coaches most deserving of induction. After the nominations are made. committee votes and the top three tallies become that year's finalists. The Patriots then give fans the opportunity to vote online to select each year's hall of fame inductee. The Patriots are the only team in the NFL that allows their fans to make the final selection for enshrinement into the franchise's highest honor.

#### THERE'S ANOTHER SIDE OF TENNESSEE TITANS COACH MIKE VRABEL-JUST ASK LUKE FICKELL

## BY GENTRY ESTES THE TENNESSEAN AUGUST 24, 2022

He was ready to roll. He'd found tickets. He'd be off work for once, and some of his kids could accompany him.

Luke Fickell was excited. So much so that he was set to throw on a little two-toned Tennessee Titans gear and cheer like any other home fan in Nissan Stadium during January's big playoff game against the Cincinnati Bengals.

But then, Fickell said, "It really started to hit me."

How would that look? Would people understand why?

The University of Cincinnati's celebrated football coach, after all, couldn't be like any other fan, and certainly not for that game. "Thank goodness," Fickell said, a basketball tournament with his kids kept him home and away from Nashville that day.

"I didn't want someone to see me and think, 'Whoa now, you're supposed to be a Cincinnati guy," Fickell said.

"But the roots are a little bit deeper than that."

Titans coach Mike Vrabel (left) and University of Cincinnati coach Luke Fickell catch up during the Bearcats' pro day in 2022. The two successful coaches have remained close friends since their days as roommates at Ohio State.

The idea that Fickell – who lives across the street, by the way, from the Brown family that owns the Bengals – would root against Cincy's other football team shows how close his friendship is with Titans coach Mike Vrabel.

And for how long it has lasted, two decades and counting.

A famous football friendship

They started as college roommates and teammates at Ohio State, became coaching colleagues there years later and have remained supportive sounding boards for each other – to talk football, family, whatever – as each has neared the pinnacle of a cutthroat profession.

Vrabel was the NFL's coach of the year last season for leading the Titans to a 12-5 record and the AFC's No. 1 seed.

Fickell, meanwhile, won at least eight different national coach of the year awards, taking the 2021 Bearcats to 13 wins and a spot in the College Football Playoff.

In the past four seasons, Fickell has gone 44-7 with a Cincy program that went 4-8 in 2017, his first season. Soon after, Vrabel took over the Titans in 2018, beginning his own run of four consecutive winning seasons.

It's tempting to think these two could become a more contemporary version of Bill Belichick and Nick Saban, football's greatest procollege coaching friendship, with each having enjoyed historic success after working together previously.

But with Fickell and Vrabel, it's different. They are closer. They were friends first.

Fickell was the best man at Vrabel's wedding.

"I don't even look at us as head coaches," Vrabel said. "Like, I have a conversation with other head coaches and then I have a conversation with Luke, and it's far different."

As I'm witnessing the two coaches catch up on an early morning Zoom call between Nashville and Cincinnati, I quickly realize what Vrabel meant by that.

Cincinnati coach Luke Fickell looks over a play during a spring practice at Nippert Stadium in Cincinnati on March 24, 2022.

I sense that I'm privy to something most won't see. Once together, two famous coaches are oddly at ease. They'd just be normal buddies and dads – talking families, bringing up memories, ribbing each other – if the conversation didn't also delve into red-zone offense and how it differs in college and the pros.

Or how Fickell didn't make it to the start of the Titans' training camp as planned, because his wife showed up in his office with plane tickets to Marco Island, Florida.

"He called from the beach as the waves were crashing," says Vrabel.

"And he said, 'Good decision,'" Fickell adds.

Back at Ohio State

Of the two, Vrabel was the one who always saw himself coaching. Fickell used to want to be an eye doctor after he was done being a defensive lineman.

They met in the mid-1990s on Vrabel's recruiting visit to Ohio State. Fickell – who is a year older – hosted. Vrabel had previously visited Michigan and was leaning toward going there, he said, but ultimately "just felt much more comfortable with the players at Ohio State."

Ohio State's Mike Vrabel, left, sacks Indiana quarterback Jay Rodgers, center, with help from teammate Luke Fickell during the first half of a game in Bloomington, Indiana, on Nov. 16, 1996.

After Vrabel's first year, they ended up sharing an apartment. Fickell did most of the cleaning. Vrabel took care of the cooking, as he knew how

"I didn't have a choice," Vrabel said. "I was an only child. I was fat and I wanted to eat, so I had to cook."

Fickell's brief try at the NFL was spoiled by a knee injury, leading him into college coaching – rather than optometry. Vrabel became a 14-year NFL veteran, and with each of his new contracts, Fickell would kid him about not needing to coach after all. Vrabel insisted anyway, and Fickell eventually took him up on it.

In May 2011, with Vrabel at the end of his playing career, Ohio State coach Jim Tressel resigned amid an NCAA infractions scandal. Fickell, a long-time Tressel assistant, became the Buckeyes' interim coach for the 2011 season, which was rapidly approaching. He reached out to Vrabel to join his coaching staff.

"If you're going to hire somebody for a unique situation like that," Fickell said, "you want to hire somebody that you trust and believe and is going to have your back. It was a no-brainer. I just didn't know if it was really something that he really, really wanted to do or he just wanted to help out."

The perception was that Fickell talked Vrabel into retiring as a player, but that wasn't necessarily the case, Vrabel said. Given that he wasn't under contract at the time, Vrabel said he had pretty much made up his mind already. He'd stopped training. Then came "a great opportunity" at his old college.

The 2011 season was rough for anyone associated with the Buckeyes, especially Fickell and Vrabel. They lost their final four games, including a bowl – all by one score or less –to finish with a 6-7 record. It remains Ohio State's only sub-.500 season since 1988.

"I remember how awful '11 was and how much Luke wanted to do well for Ohio State, for the kids," Vrabel said. "The program was just kind of in turmoil. I didn't know how to help him. I mean, I tried to listen a lot."

"It was unique," Fickell said. "There was only one guy who was probably

there every night, whether it was 10:30, 11, 12 o'clock at night, to be able to sit and just kind of decompress and talk to about it. And it was him."

Ohio State defensive line coach Mike Vrabel and defensive coordinator Luke Fickell discuss strategy during the Big Ten Championship Game between Ohio State and the Michigan State at Lucas Oil Stadium on Dec. 7, 2013.

When Urban Meyer was hired by Ohio State after the season, he ended up retaining Fickell and Vrabel – which is rare in coaching. Fickell coached the Buckeyes' defense up until he took the Cincinnati job before the 2017 season.

Vrabel coached the D-Line for a couple of years before opting to leave for the NFL's Houston Texans.

"It was like, 'OK, I felt like I've learned enough,' and I wanted to move on," Vrabel said.

"After being down there at one OTA," Fickell said. "I kind of looked at him and said, 'I think you are in the right spot. If you want to do this and continue to move forward, I think that you can be a head coach in five years.' That was just my opinion just by watching his presence and how people reacted to him."

Friends first, coaches second

For what it's worth, Fickell believes Vrabel could have "no doubt" been successful in college, too.

Vrabel feels the same about his friend and the NFL.

"Yeah, Luke could coach in this league," Vrabel said. "We've talked about it. But the thing that I always respect about Luke is that whether he had opportunities to go to other places or not, he did what was best for him and his family — and not just chase every job that came up or that somebody called him about. I always respected that."

Fickell, who has six children, has been linked before to pro opportunities. NFL.com reported in December that he had spoken to the Detroit Lions the year before "and the expectation within the league is Fickell will be in the mix for NFL jobs again in the upcoming hiring cycle, if he's interested."

If he's interested.

That could be a big 'if,' sounds like.

"(Vrabel) talked to me when he was down in Houston about, 'Hey, you need to get in the NFL. You need to come do this,'" Fickell said. "I don't know. I don't see myself being able to maybe transition as well as he did. ... The ability to have that presence – because he played 14 years and because he has three Super Bowl rings – I think as an outsider sometimes that becomes a little bit more difficult."

When it comes to Vrabel, Fickell kept going back to that word: "Presence."

Mike Vrabel, the reigning NFL Coach of the Year, has guided the Tennessee Titans to four straight winning seasons, including a 12-5 finish and No. 1 seed in the AFC playoffs in 2021.

He always had that, Fickell said. It's why he says his pal has become one of the most respected coaches in the NFL.

But Vrabel is still his friend. So while he'll tell me those kind words, he's not saying them once Vrabel joins the Zoom call.

I ask, do they brag on each other?

"I try to help Luke recruit. I try to praise that program as much as I can," said Vrabel, joking that he'll listen to interviews and Fickell doesn't do the same.

He's wrong about that, though. I'd just heard it.

"There's not as many tight connections that are going to truly last in a lifetime," Fickell said. "... I cherish the unique ones that you know won't change no matter what, whether it's 15, 20 years down the road.

"For me, he's one of those guys."

TITANS HC MIKE VRABEL NAMED AP 2021 NFL COACH OF THE YEAR AT NFL HONORS BEFORE SUPER BOWL LVI

# BY JIM WYATT TENNESSEETITANS.COM FEBRUARY 10, 2022

LOS ANGELES – Titans head coach Mike Vrabel on Thursday night was named 2021 NFL Coach of the Year by the Associated Press.

Vrabel was recognized at the NFL Honors here in Los Angeles just three days before Super Bowl LVI.

"It is an honor and a privilege to play and coach in this league," Vrabel said on stage. "And having coached in the Pro Bowl (last week), I know our game is in good hands. My job and every coach's job is to teach, develop and to make a connection, and to make an impact.

"I want to thank our owner, Amy Adams Strunk, and I want to thank my family. I want to thank my sons Tyler and Carter. I want to thank my best friend — I want to thank (John Streicher) 'Stretch' (the team's Coordinator of Football Development). This is a reflection of our 91 players that helped us win 12 games, and our coaching staff. Thank you, and this is a pleasure."

Last month, Vrabel was also named 2021 Coach of the Year by the Professional Football Writers of America (PFWA).

Vrabel guided the Titans to a record of 12-5 during the regular season. Vrabel's Titans captured the AFC's No.1 seed for the first time since the 2008 season. The 12 wins in the regular season were the most for the franchise since 2008, when the Titans finished 13-3.

During a zoom interview after the presentation, Vrabel discussed the strong culture in Tennessee while working alongside General Manager Jon Robinson. The Titans announced on Tuesday they'd

agreed to a contract extensions with Vrabel, who was hired before the 2018 season, and Robinson, the team's GM since 2016.

"I think it is about the people that we bring in, and it is also about our leaders," Vrabel said. "Everybody talks about culture, and the thing that I tell our football team is we are going to define our culture by what we look like when we are at our worst. Because it is easy to say everybody has a great culture when you are winning. But when you go through struggles and maybe you lose a couple of games in a row, that is maybe when I take a peek and see what our culture looks like. I am excited about it because we have had adversity and we've been able to persevere through that."

Vrabel said Amy Adams Strunk "demands the best of Jon and myself, but she let's us do our jobs."

"If there's things that she wants, she will tell us, and obviously we do it," Vrabel said. "But she allows Jon and I to do our jobs, she trusts us to work through things, to have conversations about personnel, and about the direction of the team. ... She's given us the resources to continue to build meeting rooms and classrooms (at the facility) to help team our players. I can't say enough about her and her family."

Vrabel's Titans won the AFC South for the second straight season in 2021, and the organization made its third consecutive postseason appearance in his four seasons as head coach.

The Titans used 91 players during the 2021 season, an NFL record for a non-strike season.

Vrabel's overall record since taking over as coach of the Titans is 44-27, including regular season and playoffs. In 2021, Vrabel tied Jack Pardee for the most total wins by a head coach in his first four seasons with the organization. In Pardee's first four seasons as head coach from 1990 through 1993, the Oilers were 43-26, including playoffs. Of all Titans/Oilers head coaches with

at least four seasons with the franchise, Vrabel's career winning percentage ranks the highest.

On several occasions Thursday night, Vrabel thanked those around him.

He said coaching – and playing – is a commitment from everyone, so everyone shares in success.

"That goes for the coaching staff, and their families," Vrabel said. "And I always tell our players: Go back and look when we lost to the Jets, the number of people that texted you after that game. Because everybody texts you when you win, but nobody texts you when you lose and says, 'Hey, hang in there. You'll get them next week.' But that's what our families do, and that's what our kids do.

"So, I am always reminding that to our players: Not too many people remember you when you lose, or text you when you lose, and (the families) are in it for the long haul."

#### RASHAD WEAVER

BIGGER STRONGER OLB RASHAD WEAVER ANXIOUS TO SEE HIS HARD WORK PAY OFF ON FIELD FOR TITANS

# BY JIM WYATT TENNESSEETITANS.COM JULY 5, 2023

NASHVILLE – Rashad Weaver chuckled when asked what he sees when he looks at his rookie photos.

"The boy looks a little frail," Weaver said with a smile. "He looks a little slender."

The Titans outside linebacker doesn't look that way now.

With some hard work – he spent a good chunk of his offseason working with a trainer known as "Monster Maker" – Weaver feels bigger and stronger than ever.

But it didn't come easy.

"That entails workouts for three hours in the weight room, where you lay on the ground and say: 'I hate this' every day," Weaver said. "And on the off days you go run hills, 50-yard sprints up the hills that's working your speed and your leg strength and your drive.

"But I know it's working, because I can feel the difference. And, the easiest way to know something is working is when you see the difference or other people see the difference in you and they make remarks about you.

"For someone like me, it just makes me want to keep going."

Weaver, a fourth-round draft pick by the Titans in 2021 who is now heading into his third NFL season, is looking to make a bigger difference for the team in 2023.

He plans to do it by taking advantage of the work he's put in away from the facility, combined with the work during the team's offseason program, including OTAs and minicamp.

A 6-foot-4, 259-pounder, Weaver played in 16 games for the Titans in 2022, and he totaled 5.5 sacks, 39 quarterback pressures, and 27 tackles. It came one season after his rookie year was cut short after just two regular season games because of a broken leg that had him getting around on a scooter for a long stretch.

When last season ended, Weaver said he went into "hibernation mode," sleeping for nearly two weeks to let his exhausted body recover.

He then went to work.

Weaver said most of his focus this offseason has been on his lower body strength, although he'd packed some muscle mass on his upper body as well while working at an old gym in Fort Lauderdale, Florida, before returning to Nashville to work at Ascension Saint Thomas Sports Park.

And when he watched film of himself this offseason, he took notes.

What he saw was a guy who wasn't always able to finish because of what he felt was a lack of lower body strength. Surgeries in recent years to repair a torn ACL and then the broken leg proved to be big hurdles.

"The biggest thing for me (to focus on) was strength, and that's where I put a lot of work in this offseason," Weaver said. "I'd never been a huge weight room guy, but coming off leg injuries in the past, those are things that knock your leg strength back.

"So now I can go out here and really bully guys and have play strength and play through contact and finish a lot of things that were really just right there last year, and really be better overall. ... These are grown men out there."

Weaver now feels like he's one of those grown men.

Heading into Year 3, he looks and feels more explosive.

He wants to see it play out on the field.

"I made it here for a reason," Weaver said. "So, it's up to me to do what I do with the opportunity."

#### TITANS AGREE TO TERMS WITH TE TREVON WESCO ON A ONE-YEAR DEAL

BY JIM WYATT TENNESSEETITANS.COM MARCH 31, 2023

NASHVILLE – The Titans have agreed to terms with veteran tight end Trevon Wesco on a one-year deal.

Wesco, drafted in the fourth round of the 2019 NFL Draft by the Jets, has played in 54 games over the past four seasons, with 13 starts.

The 6-foot-3, 267-pounder played in 2022 for the Chicago Bears after playing his first three NFL seasons with the Jets.

Wesco, who played college football at Lackawanna College and West Virginia, has caught eight passes for 113 yards in the NFL. He caught two passes for 26 yards while playing in 14 games, with one start, last year with Chicago.

Wesco, regarded as a sturdy blocker, also has experience as a fullback.

During his final season as West Virginia, Wesco was an all-Big 12 first team selection after making 26 catches for 366 yards, averaging 14.1 yards per catch, and one touchdown. He overlapped with Titans assistant Tony Dews at West Virginia for a season. Dews is now tights ends coach with the Titans after previously serving as running backs coach under head coach Mike Vrabel.

# THIS RECEIVER TOOK A DIFFERENT ROUTE

#### BY DAVID BOCLAIR SI.COM JANUARY 19, 2022

NASHVILLE – Nick Westbrook-Ikhine readily admits it. He had a Plan B.

His first choice was to play football for a living, but he was not convinced it would happen. It did not help that he was not selected in the 2020 NFL Draft following a productive career at Indiana University.

"There was a time I was interviewing for jobs while finishing up my senior year at IU where [I thought] I just have to have that backup," he said. "You never know what is going to happen. But I knew I was going to have an opportunity and just figured I would make the best of what I have. That's really all I could ask for – to have this opportunity."

To say that he has made the most of it would be an understatement.

There were 35 wide receivers selected in the 2020 NFL Draft, and the Titans did not take any of them. Instead, franchise officials covered their bases with four undrafted players at that spot (they did not sign more than two at any other position). Krisitian Wilkerson (Southeast Missouri State) has appeared in four games with the New England Patriots, and Mason Kinsey (Berry College) made his NFL debut with the Titans this season but has not seen the field since. Kyle Williams (Arizona State) has never played in a game.

Westbrook-Ikhine, on the other hand, has played 30 out of a possible 33 games and has progressed from a special teams performer to a role player on offense to his current role as a significant contributor in the passing game. He was the Titans' second-leading receiver this season with 38 receptions for 476 yards and four touchdowns. In the three games A.J. Brown spent on injured reserve,

#### NICK WESTBROOK-IKHINE

it was Westbrook-Ikhine who played more snaps than any of the team's other wide receivers.

Only 19 of wide receivers drafted in 2020 have caught more passes through their first two seasons than Westbrook-Ikhine, who has 41 for 509 yards and four touchdowns. Just 14 have more touchdown passes.

"There's definitely times I'm sitting at the house and I kind of realize the position I'm at and the blessing I have to be on this team (and) have a role – a solid role – on this team," Westbrook-Ikhine said. "Yeah, I'm definitely proud of what I've been able to accomplish."

That road from obscurity to importance makes Westbrook-Ikhine the exception Saturday when the Titans host the Cincinnati Bengals in a matchup that features a handful of sure-things – or as close to it as you can get.

Combined, the offenses include two wide receivers who were top 10 overall picks – Tennessee's Julio Jones (sixth, 2011) and Cincinnati's Ja'Marr Chase (fifth, 2021) – and three others who were second-round selections – Tennessee's A.J. Brown (2019) and Cincinnati's Tee Higgins (2020) and Tyler Boyd (2016).

All of them have lived up to expectations. Jones, Brown and Boyd have multiple 1,000-yard seasons to their credit, and Jones is one of the NFL's all-time leading receivers. Higgins topped 1,000 receiving yards for the first time this year, and Chase set an NFL rookie record with 1,455 this season.

Westbrook-Ikhine won't be mentioned in the same breath as any of them anytime soon, but – in the most literal sense – he absolutely is in their league.

"We have always had confidence in (Westbrook-Ikhine)," coach Mike Vrabel said. "I think he has developed. ... He blocks for us. He plays on special teams. He knows multiple positions. Those types of players are very valuable to a team."

Even if they are not obvious choices from the outset.

Or, if they question whether they belong every now and then. Westbrook-Ikhine, for example, admits to occasional insecurity about his career choice.

"I feel like that's just a natural human thing," he said. "Doubt creeps in at times. I feel like it kind of shows its head when you play poorly because there's doubt in your mind. I just have to kind of roll with those punches and realize what God put me on this earth to do – this gift and talent he gave me – and try to use it to the best of my ability."

#### JOSH WHYLE

TITANS SELECT CINCINNATI TE JOSH WHYLE IN FIFTH ROUND OF SATURDAY'S NFL DRAFT

BY JIM WYATT TITANS ONLINE APRIL 30, 2023

NASHVILLE – The Titans selected Cincinnati tight end Josh Whyle in the fifth round of Saturday's NFL Draft.

Whyle, selected with the 147th overall pick, is an athletic big man who proved in college he can make plays, scoring 15 touchdowns.

Whyle said he met Titans head coach Mike Vrabel several times in the past year, as Whyle's former college coach, Luke Fickell, was roommates with Vrabel at Ohio State.

"It was a good conversation (with Coach Vrabel)," Whyle said of his draft day call. "When that call came, I don't even know if he could understand what I was saying. My heart was pounding. It was a pretty cool moment. ... We're both just excited for me to get down there and contribute any way I can to the team.

"(The Titans) like the idea that I can do a little bit of both – I can be an in-line blocker, and they can spread me out to be able to catch the ball. Not only that, but I think I have good special teams value."

Whyle (6-6 ½, 248), a former receiver who switched to tight end, caught 32 passes for 326 yards and three touchdowns last season for the Bearcats. He caught 88 passes for 1,062 yards for 15 touchdowns in his college career. He was a first-team All-American Athletic Conference performer in 2022, when he played in 12 games, with 10 starts.

Whyle caught six touchdowns in both 2020 and 2021.

Whyle ranked 78th on Bruce Feldman's 2022 Freaks List for The

Athletic (4.65 in the 40, 35.5" vertical, 10'3" broad, 20 mph on GPS, 16 reps of 225).

"I'm 6-6, 250 and I think I can move really well," Whyle said. "Growing up I played every sport you can imagine. My parents started me out in gymnastics when I was young, but I played basketball and football throughout high school. Football is something that I've always been good at, and it's something I've always found fun, which I think is really important.

"If you are going to play this game and make a career out of it, you have to have fun with it."

#### MALIK WILLIS

TO UNDERSTAND TENNESSEE TITANS' MALIK WILLIS, START WITH HUGH FREEZE'S 'OH MY GOSH' MOMENT

BY BEN ARTHUR THE TENNESSEAN MAY 22, 2022

Hugh Freeze wanted to pull his hair out.

The Liberty Flames football coach watched his team go through a redzone drill during practice. That's when his star quarterback, Malik Willis, threw an interception. A defensive lineman tipped the pass and a defensive back scooped it up.

Freeze, fuming, saw Willis go over to the defense and congratulate the two players responsible for the turnover. He told them how great of a job they just did.

Then Willis came over to his frustrated coach. And like the countless other times Freeze has been angry, his quarterback just placed his arm around him:

We'll make the next one, coach. Well make the next one.

"While it may drive me crazy, it made everybody in that locker room want to follow him and want to be around him," Freeze said. "He has this attractive humility about him to where it was never really about him. It doesn't mean he's not competitive. ... He's just got that rare quality in today's time where he's not seeking others' approval."

Willis' former coaches and trainers who spoke to The Tennessean described the Tennessee Titans third-round rookie as joyful with a magnetic aura.

It offered a glimpse into the personality of the man the Titans drafted as their potential quarterback of the future. Willis will sit behind veteran incumbent Ryan Tannehill for at least a season.

'He sets the temperature for the room'

John Ford recalled the mornings during the 2016 high school football season.

The coach at Roswell High School in Georgia at the time, Ford and his staff would hold meetings, watch film and plan practice at the field house. And every day, no matter what, Willis stuck his head through the door, smiling and grinning earto-ear:

Hey, coaches. How are you doing?

"He had such a great demeanor at all times," said Ford. "Always smiling. Always connecting with others. Making others around him feel better.

"He's not a thermometer. He's a thermostat," added Ford. "He sets the temperature for the room and always does it with tremendous joy. ... If you have a bad day around Malik Willis, there's something wrong with you."

In college, Willis went on quarterback retreats during spring break. The group – which featured future first-round draft picks Dwayne Haskins, Justin Fields and Trey Lance – would spend a week in Los Angeles or Miami to train daily.

"Even amongst a group of peer, elite quarterbacks, he was always the one people gravitated to," said Sean McEvoy, a private quarterback coach who has worked with Willis since he was a junior in high school.

Willis is "mild-mannered" until you get him talking about something he's passionate about, McEvoy explained. Football, golf, music and video games are some of those passions.

On those topics, he'll go from just hanging out to leading the conversation.

"Very much likes to think through things," McEvoy said. "He likes to process. I think he's very thoughtful in opinions he expresses. Like he wants to feel he's wrapped his head around (a concept) before he'll give an opinion on a topic.

"I think it's very similar to the way he processes things on the football field."

Developing as a quarterback

When Willis arrived at Liberty in 2019, the NFL was the furthest thing from Freeze's mind when assessing his new quarterback.

The Flames knew he could run. They felt confident they could win games with him. But he attempted just 14 passes in two years before transferring from Auburn. His limited snaps focused on his running skills. The biggest unknown was whether Willis could be a functional passer.

He was on the scout team his first year at Liberty, ineligible to play as a transfer. By spring 2020, Willis was an "average" practice player still learning the offense and honing his mechanics, according to Freeze.

Then came the following season.

"We get to the fall and turn the lights on and five games in you're thinking, 'Oh my gosh,'" Freeze said. "He's got something to him."

Freeze, a college coach for 13 years, including five seasons at Ole Miss in which he beat Alabama twice, said Willis can make "every throw" and has the best arm strength of any player he's ever coached. Coupled with his running ability, he said Willis has a skillset similar to Lamar Jackson and Josh Allen, though he prefaced with, "I'm certainly not saying he's ready to be in a sentence with those guys."

In two seasons at Liberty, Willis completed 62.4% of his passes for 5,117 yards, 47 touchdowns with 18 interceptions. He also had 338 carries for 1,822 yards and 27 TDs for the Flames.

"His arm is dynamic," said Quincy Avery, a top quarterback trainer who works with Willis. "He has an ability to extend plays and do so much with his legs that, as a young quarterback trying to figure things out, he's going to have the ability to do some things that are going to allow him to be successful, even if he doesn't understand every single defense you're throwing at him."

There's the potential that made Willis a potential first-round pick – and there's the concerns that caused him to fall to the Titans in the third round.

He took a lot of sacks at Liberty, finishing No. 1 in the FBS with 51 in 2021. The 18 interceptions came in 23 starts for the Flames.

Freeze said the sacks weren't Willis' fault, proclaiming his team "just didn't protect well" and if not for Willis, the sack numbers would've been "double."

As for the interceptions, Freeze said there were some "bad ones." But there were too many good reads and throws to be overly concerned, Freeze explained.

"You can take a cut-up of his two years (at Liberty) and you can pull those and certainly make your case to be negative with him," said Freeze, "but I guarantee you I can pull 10 times that many where you say, 'Oh, wow. What a throw."

Freeze described Willis' growth as a passer at Liberty "transformational." But his journey started at home in the Atlanta area, where he's worked with McEvoy since transferring from Westlake High School – where Cam Newton attended – to Roswell ahead of his senior year. Avery entered the picture early in his college career.

In high school, building consistency in Willis' throwing mechanics took priority. It was tightening up his upper-body arm motion. Tweaking his arm path to make it more efficient and free flowing. Making sure his full cleats were in the ground so he had a good base to generate consistent power.

In the pre-draft process, McEvoy and Avery built on the things he wasn't asked to do at Liberty. They dove into NFL concepts, studying coverages he'd face at the next level.

Avery said the knock on Willis for playing in Freeze's run-pass-option scheme is "overblown."

"There aren't a lot of guys in college who do necessarily the same things that they're going to be doing in the NFL," said Avery. "It's just, 'How quickly are they going to pick up the playbook?' And I think he is really smart and will be fine."

Liberty head coach Hugh Freeze looks towards his team during the second half of an NCAA college football game against Mississippi in Oxford, Miss., Saturday, Nov. 6, 2021. Mississippi won 27-14. (AP Photo/Rogelio V. Solis)

But Freeze said he'll need to speed up his reads, as he'll face faster and more athletic defenders at the NFL level. McEvoy wants to see his consistency as a pocket passer improve; knowing when to use his athleticism versus when to just check the ball down and take the yards he can get.

After operating primarily out of the shotgun at Liberty, Willis will play more under center for the Titans. He had exchange issues on the first day of rookie minicamp earlier this month, though it was clean the following day.

"I just expect myself to come to work every day as long as God wakes me up," Willis said at rookie minicamp. "Just come out here and enjoy myself and try to be the best player I can be. Fight through the mistakes, fight through the successes.

"Either way it goes, you got to stay calm, cool and collected."

'It's a game at the end of the day'

Willis backed up Jarrett Stidham for two seasons at Auburn. Then he was the odd-man out in the competition to replace him in spring 2019, leading him to the transfer portal.

A three-star recruit in the 2017 class, Willis was listed as an "athlete" by major recruiting sites. Virginia Tech, where he initially committed, wouldn't give him a chance to play quarterback, according to Ford. People constantly told him to try receiver and defensive back. He wasn't a quarterback full-time until his senior year of high school.

But Willis always knew he was a quarterback.

"You got somebody who plays receiver or plays safety or plays something (else) that you could put at quarterback and win. But I was the opposite," explained Willis. "I was a quarterback that could play (other positions). ... So it wasn't really a conviction. It's an identity. It's what I am."

What he is, too, is a "kid at heart," Freeze said.

Like how he maneuvered the question about his relationship with Tannehill, who had made headlines saying it's not his job to mentor Willis.

When first asked about Tannehill's comments, Willis said "what comment?" before laughing and saying "everything's cool," diffusing what had become a hotbutton narrative in the NFL.

"It's a game at the end of the day," said Willis. "I mean, it's a very important game to a lot of people, but it's a game at the end of the day. You go through way worse stuff in life. You have to understand that and be resilient as a person outside of football. I feel like when it comes to football, you just have to be strong minded and understand it's not your identity.

"I feel like you're supposed to use this platform for something," he continued. "I use it for God."

## TREY WOLFF

TREY WOLFF WAS A CONSTRUCTION WORKER. NOW HE'S BATTLING FOR TENNESSEE TITANS KICKER JOB.

BY NICK SUSS NASHVILLE TENNESSEAN AUGUST 8, 2023

It took only three months of grueling physical labor before Trey Wolff realized he preferred life as a kicker.

Wolff stopped thinking about any NFL aspirations before his senior season at Texas Tech. After a big year that included overtime gamewinners against Texas and Oklahoma, he still wasn't sure he had a pro future. So he did the safe thing and got a day job.

For as long as he could stand it.

"I was working in construction for three months before this," Wolff said. "After I was doing that, I was like 'Dang, I should kick a football.'

His days mostly consist of kicking footballs now. Along with second-year player Caleb Shudak, he's competing for the Tennessee Titans' kicking job in training camp, a job that has been up for grabs since the team released veteran Randy Bullock in February.

Wolff, the construction worker

At about the time the Titans were moving on from Bullock, Wolff was just moving. He was living in Houston helping to build an apartment complex, waking up at 3:30 a.m. for his shifts and finding time around 6 p.m. to practice for Texas Tech's pro day.

The 6-foot-4 Wolff showed off his big leg at the pro day. He wasn't convinced he would be drafted based off the showing, but he had enough confidence to say he could push for a job in football.

"Pro day went well and I was like, 'I've got to get off this job site and get on some football fields,' " he said.

The Titans added Wolff as an undrafted free agent shortly after the 2023 NFL Draft ended. He says the Titans were his first choice and the first team that reached out to him, so he and his agent agreed to the offer pretty quickly.

The Titans' kicking competition

He and Shudak haven't separated their performances much three weeks into training camp. Wolff admits that he thinks they've been feeding off one another. A good day for Shudak usually means a good day for Wolff, and if one has a bad day, the other probably will, too.

Wolff and Shudak have alternated practices handling live kicking responsibilities. Tuesday, for example, was Wolff's day to kick in team periods. He went 10-for-11 on all kicks, his lone miss coming from 40 yards. He converted on a 51-yarder, two 47-yarders and a 44-yarder.

His last kick of the day was a 47-yarder at the end of a two-minute drill where he had to race onto the field and convert as the clock was ticking down. He barely squeaked it through the uprights after making his 51-yarder earlier in the day with plenty of room, and after practice said he mis-hit the ball. Though, as Wolff also pointed out, it's not a bad thing when your mis-hit kicks go through.

Titans coach Mike Vrabel said the decision on whether Wolff or the kicking Shudak wins competition will come down to situations like that one. The coaches aren't just counting which kicks go in and which ones don't. They're tracking the paths kicks take in the air, judging how straight they are and how much power is behind them, gauging how likely the kicks are to go through against live rushers and whether the makes are replicable or if they're coming in spite of bad habits.

Wolff will have the first chance to showcase his kicking ability in front of an audience on Saturday when the Titans play their preseason opener against the Bears in Chicago (noon, News Channel 2). Wolff said he doesn't know when he'll kick in the game, but he has a plan for what he's going to do when gifted the opportunity.

"I know there's going to be a snapper, holder and me out there at some point and I'm going to try to put the brown thing through the yellow things," Wolff said.

###



# TENNESSEETITANS A BRIDGED HISTORY

UPDATED THROUGH SEPT. 24, 2023
THE NON-ABRIDGED HISTORY IS AVAILABLE
IN THE 2023 TITANS MEDIA GUIDE

## 2022 SE*A* E AFC SOUTH

DATE	OPPONENT	SCORE	W/L	ATT
Sept. 11	N.Y. GIANTS	20-21	L	67,805
Sept. 19	at Buffalo	7-41	L	70,683
Sept. 25	LAS VEGAS	24-22	W	68,649
Oct. 2	at Indianapolis	24-17	W	65,781
Oct. 9	at Washington	21-17	W	51,836
Oct. 23	INDIANAPOLIS	19-10	W	69,459
Oct. 30	at Houston	17-10	W	68,467
Nov. 6	at Kansas City	17-20	L (OT)	73,475
Nov. 13	DENVER	17-10	w	69,240
Nov. 17	at Green Bay	27-17	W	77,506
Nov. 27	CINCINNATI	16-20	L	69,441
Dec. 4	at Philadelphia	10-35	L	69,879
Dec. 11	JACKSONVILLE	22-36	L	68,409
Dec. 18	at L.A. Chargers	14-17	L	70,240
Dec. 24	HOUSTON	14-19	L	66,634
Dec. 29	DALLAS	13-27	L	69,292
Jan. 7	at Jacksonville	16-20	L	70,050
		TITAI	NS	OPP
Total Firet	Downe	2	77	330

	TITANS	OPP
Total First Downs	277	339
Rushing	104	93
Passing	153	215
Penalty	20	31
3rd Down: Made/Att	80/219	77/225
3rd Down Pct.	36.5	34.2
4th Down: Made/Att	9/17	19/26
4th Down Pct.	52.9	73.1
Possession Avg.	29:16	30:44
Total Net Yards	5045	5978
Avg. Per Game	296.8	351.6
Total Plays	992	1100
Avg. Per Play	5.1	5.4
Net Yards Rushing	2131	1307
Avg. Per Game	125.4	76.9
Total Rushes	487	390
Net Yards Passing	2914	4671
Avg. Per Game	171.4	274.8
Sacked/Yards Lost	49/313	39/264
Gross Yards	3227	4935
Att./Completions	456/285	671/439
Completion Pct.	62.5	65.4
Had Intercepted	11	14
Punts/Average	90/53.1	84/45.1
Net Punting Avg.	90/44.0	84/40.5
Penalties/Yards	111/956	115/836
Fumbles/Ball Lost	23/12	19/6
Touchdowns	34	41
Rushing	16	9
Passing	16	29
Returns	2	3

BY PERIODS Team Opponents		83 57	121 103		7 3		T 0 3	298 359
SCORING	TD	RU	PA	RT	PAT	FG	s	TP
Bullock	0	0	0	0	28/28	17/20	0	79
Henry	13	13	0	0			0	78
Hilliard	4	0	4	0			0	24
Okonkwo	3	0	3	0			0	20
Westbrook-Ikhine	3	0	3	0			0	18
Burks	2	0	1	1			0	12
Hooper	2	0	2	0			0	12
Tannehill	2	2	0	0			0	12
Woods	2	0	2	0			0	12
Shudak	0	0	0	0	1/1	3/4	0	10
Adams	1	0	0	1			0	6
Swaim	1	0	1	0			0	6
Willis	1	1	0	0			0	6
Lambo	0	0	0	0	3/4	0/0	0	3
Team	34	16	16	2	32/33	20/24	0	298

2-Pt Conversions: Okonkwo, TM 1-1, OPP 3-7

**FUM/Lost:** Henry 6/3, Dobbs 4/2, Tannehill 3/2, Willis 3/2, Philips 2/2, Board 1/0, Hooker 1/0, Kinsey 1/0, Thompson 1/0, Woods 1/1

RUSHING	No	Yds	Avg	Lg	TD
Henry	349	1538	4.4	56	13
Hilliard	22	145	6.6	30	0
Willis	27	123	4.6	17	1
Tannehill	34	98	2.9	17	2
Haskins	25	93	3.7	12	0
Burks	4	47	11.8	20	0
Dobbs	8	44	5.5	11	0
Ward	5	25	5.0	12	0
Chestnut	9	12	1.3	5	0
McMath	1	4	4.0	4	0
Okonkwo	3	2	0.7	6	0
Team	487	2131	4.4	56	16
Opponents	390	1307	3.4	68	9

ASON (7	7-10	REGU	LAR	SEASO	) (NC	2ND	PL	ACI
RECEIVING			No	Yds	Avg	Lg		TD
Woods			53	527	9.9	41		2
Hooper			41	444	10.8	24		2
Burks			33	444	13.5	51		1
Henry			33	398	12.1	69		0
Okonkwo			32	450	14.1	48		3
Westbrook-lk	hine		25	397	15.9	63t		3
Hilliard			21	177	8.4	31		4
Swaim			12	58	4.8	13		1
Haskins			11	57	5.2	10		0
Philips			8	78	9.8	21		0
			4	46	11.5	27		0
Conley Hollister			3	54	18.0	27		0
Chestnut			3	41	13.7	33		0
McMath			2	40	20.0	39		0
Ward			2	7	3.5	4		0
Board			1	6	6.0	6		0
Kinsey			1	3	3.0	3		0
Team			285	3227	11.3	69		16
Opponents			439	4935	11.2	75t		29
INTERCEPTI	ONS		No	Yds	Avg	Lg		TD
Byard			4	57	14.3	28		0
Long			2	4	2.0	4		0
Adams			1	76	76.0	76t		1
Gibbens			1	7	7.0	7		0
McCreary			1	4	4.0	4		0
Mitchell			1	1	1.0	1		0
Fulton			1	0	0.0	0		0
Hooker			1	0	0.0	0		0
Kalu			1	0	0.0	0		0
Tart			1	0	0.0	0		0
Team			14	149	10.6	76t		<u>_</u>
Opponents			11	179	16.3	43t		1
PUNTING	No	Yds	Avg	Net	тв	In	Lg	В
Stonehouse	90	4779	53.1		9	30	74	0
Team	90	4779	53.1		9	30	74	0
Opponents	84	3789	45.1	40.5	4	32	69	0
PUNT RETUR	RNS	No	FC	Yds	Avg	Lg		TD
Board		14	5	147	10.5	19		0
Woods		11	14	90	8.2	21		0
Philips		5	2	62	12.4	46		0
Hilliard		2	0	4	2.0	4		0
Kinsey		2	3	0	0.0	0		0
Hooker		1	0	0	0.0	0		0
Thompson		1	0	0	0.0	0		0
Team		36	24	303	8.4	46		<del></del> 0
Opponents		59	11	636	10.8	27		0
KICKOFF RE	THEN	9	No	Yds	Avg	1.0		TD
Haskins	IONN		19	414	21.8	<b>Lg</b> 37		0
Chestnut			10	215	21.5	33		0
					20.5			-
Board			4	82		22		0
Cannon			2	33	16.5	19		0

Opponents	39		030	10.0	21	U
KICKOFF RETUR	RNS	No	Yds	Avg	Lg	TD
Haskins		19	414	21.8	37	0
Chestnut		10	215	21.5	33	0
Board		4	82	20.5	22	0
Cannon		2	33	16.5	19	0
Hilliard		1	23	23.0	23	0
Ward		1	25	25.0	25	0
Team		37	792	21.4	37	0
Opponents		32	648	20.3	54	0
FIELD GOALS		1-19	20-29	30-39	40-49	50+
Bullock		0/0	5/5	5/5	6/8	1/2

Opponents	0/0	7/7	10/10	6/7
Bullock: (46G,23G,47N) (48N,29G) (44G) (35G) ()				

(51G,39G,41G) (\$16,395,416) \$Mudak: () () () () () () () () () () (33G,35N,24G,38G) () () () () () () () OPP: () (49G,37G) (21G,32G,35G) (27G,51N) (50G) (50G) (43G) (23G,47N,28G) (39G) (39G) (47G,38G) () (37G,43G,33G) (43G) (25G,22G) (36G,45G) (26G,36G)

Shudak Team

Autry 8, Simmons 7.5, Walker 7, Weaver 5.5, Dupree 4, Edwards 3, Tart 1.5, Cole 1, N. Jones 1, Okuayinonu 0.5 TM 39, OPP 49

TACKLES (Total-Assists-Solo)

Byard (106-69-37), Long Jr. (86-52-34), McCreary (85-70-15), Rice (63-36-27), Adams (60-42-18), Simmons (53-25-28), Cole (51-34-17), Fulton (48-35-13), Hooker (46-39-7), Mitchell (39-31-8), Kalu (38-20-18), Tart (34-20-14), Walker (32-23-9), Weaver (27-18-9), Autry (27-17-10), Gibbens (27-16-11), Avery (23-20-3), Cunningham (23-14-9), Strong (23-14-9), Dupree (18-14-4), Edwards Jr. (17-11-6), Schobert (16-12-4), Jones, N. (16-6-10), Mabin (13-10-3), Okuayinonu (11-3-8), Farley (10-9-1), Johnson Jr. (97-2), Reid (5-5-0), Amadi (5-4-1), Molden (5-4-1), Basham (5-1-4), Adeniyi (3-2-1), Jones, J. (2-2-0), Murchison (2-1-1), Tuszka (2-1-1), Jackson (1-1-0), Ray (1-1-0)

PASSING	Att	Cmp	Pct	Yards	Yds/Att	TD	Int	Lg	Sk/Yds	Rating
Tannehill	325	212	65.2	2536	7.80	13	6	69	33/238	94.6
Dobbs	68	40	58.8	411	6.04	2	2	39	6/26	73.8
Willis	61	31	50.8	276	4.52	0	3	48	10/49	42.8
Henry	2	2	100.0	4	2.00	1	0	3t	0/0	118.8
Team	456	285	62.5	3227	7.08	16	11	69	49/313	85.3
Opponents	671	439	65.4	4935	7.35	29	14	75t	39/264	93.0

## **USUAL STARTING LINEUP**

Treylon Burks (16) Austin Hooper (81) Dennis Daley (71) Aaron Brewer (55) WR LT LG C Ben Jones (60) Nate Davis (64) Nicholas Petit-Frere (78) RG RT TE WR Chig Okonkwo (85) Robert Woods (2)

## DEFENSE

QB **RB** 

DF DeMarcus Walker (95) Teair Tart (93) Jeffery Simmons (98) Bud Dupree (48) DT OLB ILB David Long Jr. (51) Zach Cunningham (41) Denico Autry (96) Roger McCreary (21) OLB СВ S Kevin Byard (31)

Amani Hooker (37) Kristian Fulton (26)

Ryan Tannehill (17) Derrick Henry (22)

## **SPECIALISTS**

СВ

0/0 **1/2** 2/3

Randy Bullock (14) Ryan Stonehouse (4) PR Robert Woods (2) Julius Chestnut (36)

Pro Bowl All-Pro

GM: Jon Robinson (first 12 games); Interim GM: Ryan Cowden (last 5 games): Head Coach: Mike Vrabel

games); Head Ozen: Mike Visider. Coordinator), TODD DOWNING (off. coordinator), CRAIG AUKERMAN (ST), BRIAN BELL (sports performance coordinator), CRAIG AUKERMAN (ST), BRIAN BELL (sports performance coordinator), CHASE BLACKBURN (assist. ST), SCOTT BOOKER (safeties), KYLAN BUTLER (off. assistant); KEITH CARTER (OL), RYAN (safetes), KYLAN BUTLER (off. assistant); KEITH CARTER (OL), RYAN CROW (OLB), TONY DEWS (RB), ERIK FRAZIER (off. skill assist.), JASON HOUGHTALING (OL assist.), TIM KELLY (passing game coord.), BOBBY KING (ILB), ZAK KUHR (ILB assist.), CLINTON McMILLAN (DL assist.); ANTHONY MIDGET (secondary), ROB MOORE (WR), PAT O'HARA (OB), FRANK PIRAINO (director of sports performance), TYLER ROUSE (sports performance assist.), JIM SCHWARTZ (senior def. assist.), LUKE STECKEL (TE), JOHN STREICHER (coord. of football development), MIKE SILLI (JAM (assist.)) A TREFILLI WILLIAMS (DL). SULLIVAN (assist. OL), TERRELL WILLIAMS (DL)

## AMERICAN FOOTBALL CONFERENCE STANDINGS

AFC EAST	W	L	Т	Pct
Buffalo	13	3	0	.813
* Miami	9	8	0	.529
New England	8	9	0	.471
New York Jets	7	10	0	.412
AFC NORTH	W	L	Т	Pct
Cincinnati	12	4	0	.750
* Baltimore	10	7	0	.588
Pittsburgh	9	8	0	.529
Cleveland	7	10	0	.412
AFC SOUTH	W	L	Т	Pct
Jacksonville	9	8	0	.529
Tennessee	7	10	0	.412
Indianapolis	4	12	1	.265
Houston	3	13	1	.206
AFC WEST	W	L	Т	Pct
Kansas City	14	3	0	.824
<ul> <li>Los Angeles Chargers</li> </ul>	10	7	0	.588
Las Vegas	6	11	0	.353
Denver	5	12	0	.294

## NATIONAL FOOTBALL CONFERENCE STANDINGS

NFC EAST	VV	L		PCt
Philadelphia	14	3	0	.824
* Dallas	12	5	0	.706
<ul> <li>New York Giants</li> </ul>	9	7	1	.559
Washington	8	8	1	.500
NFC NORTH	W	L	Т	Pct
Minnesota	13	4	0	.765
Detroit	9	8	0	.529
Green Bay	8	9	0	.471
Chicago	3	14	0	.176
NFC SOUTH	W	L	T	Pct
Tampa Bay	8	9	0	.471
Carolina	7	10	0	.412
New Orleans	7	10	0	.412
Atlanta	7	10	0	.412
NFC WEST	W	L	T	Pct
San Francisco	13	4	0	.765
* Seattle	9	8	0	.529
Los Angeles Rams	5	12	0	.294
Arizona	4	13	0	.235

## **2021 SEASON PLACE AFC SOUTH**

DATE	OPPONENT	SCORE	W/L	ATT
Sept. 12	ARIZONA	13-38	L	67,216
Sept. 19	at Seattle	33-30	W (OT)	68,585
Sept. 26	INDIANAPOLIS	25-16	W	67,914
Oct. 3	at N.Y. Jets	24-27	L (OT)	70,232
Oct. 10	at Jacksonville	37-19	W	58,282
Oct. 18	BUFFALO	34-31	W	69,419
Oct. 24	KANSAS CITY	27-3	W	69,484
Oct. 31	at Indianapolis	34-31	W (OT)	59,175
Nov. 7	at L.A. Rams	28-16	W	71,785
Nov. 14	NEW ORLEANS	23-21	W	69,414
Nov. 21	HOUSTON	13-22	L	67,395
Nov. 28	at New England	13-36	L	65,878
Dec. 12	JACKSONVILLE	20-0	W	67,808
Dec. 19	at Pittsburgh	13-19	L	59,521
Dec. 23	SAN FRANCISCO	20-17	W	69,361
Jan. 2	MIAMI	34-3	W	69,091
Jan. 9	at Houston	28-25	W	66,722
Jan. 22	Cincinnati	16-19	L	69,242
		TITA	NS	OPP

	TITANS	OPP
Total First Downs	362	331
Rushing	134	90
Passing	194	204
Penalty	34	37
3rd Down: Made/Att	103/236	77/210
3rd Down Pct.	43.6	36.7
4th Down: Made/Att	15/24	14/24
4th Down Pct.	62.5	58.3
Possession Avg.	32:40	27:20
Total Net Yards	5,822	5,607
Avg. Per Game	342.5	329.8
Total Plays	1133	1039
Avg. Per Play	5.1	5.4
Net Yards Rushing	2,404	1,438
Avg. Per Game	141.4	84.6
Total Rushes	551	368
Net Yards Passing	3,418	4,169
Avg. Per Game	201.1	245.2
Sacked/Yards Lost	47/327	43/316
Gross Yards	3745	4485
Att./Completions	535/359	628/395
Completion Pct.	67.1	62.9
Had Intercepted	14	16
Punts/Average	58/44.3	67/44.6
Net Punting Avg.	58/39.8	67/38.7
Penalties/Yards	103/973	118/1,070
Fumbles/Ball Lost	25/11	21/6
Touchdowns	49	38
Rushing	23	14
Passing	22	24
Returns	4	0

BY PERIODS		1	2				от	PTS
Team		61	167	6	5 12	0	6	419
Opponents		56	112	8	4 9	9	3	354
SCORING	TD	RU	PA	RT	PAT	FG	S	TP
Bullock	0	0	0	0	42/45	26/31		120
Henry	10	10	0	0			0	62
Tannehill	7	7	0	0			0	42
A.J. Brown	5	0	5	0			0	30
Westbrook-Ikhine	4	0	4	0			0	24
Pruitt	3	0	3	0			0	20
Firkser	3	0	2	1			0	18
Foreman	3	3	0	0			0	18
Swaim	3	0	3	0			0	18
Byard	2	0	0	2			0	12
Hilliard	2	2	0	0			0	12
Batson	1	0	1	0			0	6
Fitzpatrick	1	0	1	0			0	6
Ju. Jones	1	0	1	0			0	6
McNichols	1	0	1	0			0	6
Molden	1	0	0	1			0	6
Peterson	1	1	0	0			0	6
Rogers	1	0	1	0			0	6
Badgley	0	0	0	0	1/2	0/1	0	1
Team	49	23	22	4	43/47	26/32	2 0	419
Opponents	38	14	24	0	29/34	31/38	3 0	354

2-Pt Conversions: Henry, Pruitt, TM 2-2; OP 2-4 FUM/Lost: Tannehill 10/4, Rogers 4/1, Firkser 2/1, Foreman 2/1, Hilliard 2/1, Blasingame 1/1, Brewer 1/0, Henry 1/0, McMath 1/1,

535

628

Westbrook-Ikhine 1/1

Henry

Opponents

RUSHING	No	Yds	Avg	Lg	TD
Henry	219	937	4.3	76t	10
Foreman	133	566	4.3	35	3
Hilliard	56	350	6.3	68t	2
Tannehill	55	270	4.9	28	7
McNichols	41	156	3.8	14	0
Peterson	27	82	3.0	16	1
Batson	2	15	7.5	11	0

359

395

Tannehill McNichols Peterson Batson		55 41 27	270 156 82 15	4.9 3.8 3.0 7.5	28 14 16 11	7 0 1	2.5, Pe	12, Autry 9, eko 2, Robers OPP 47		
PASSING	Att	C	mp	Pct	Yards	Yd	s/Att	TD	Int	Lg
Tannehill	531		357	67.2	3,734		7.03	21	14	57t
A.J. Brown	2		0	0.0	0		0.00	0	0	
M Forloy	- 1		1	100.0	6		6.00	0	0	6

3,745

4.485

100.0

67.1

62.9

(12-5 REGUL	AR SE	ASON	[, O-l	PLAY	(OFFS)	<ul><li>IST</li></ul>
A.J. Brown		2	10	5.0	7	0
Rogers		1	9	9.0	9	0
D. Evans		2	7	3.5	5	0
Blasingame		3	6	2.0	3	0
Sargent		2	4	2.0	2	0
M. Johnson		2	-2	-1.0	5	0
Woodside		6	-6	-1.0	-1	0
Team			2,404	4.4	76t	23
Opponents		368	1,438	3.9	58	14
RECEIVING		No	Yds	Avg	Lg	TD
A.J. Brown		63	869	13.8	57t	5
Westbrook-Ikhine		38	476	12.5	46	4
Firkser		34	291	8.6	24	2
Ju. Jones		31	434	14.0	51	1
Swaim		31	210	6.8	26	3
Rogers		30	301	10.0	39	1
McNichols		28	240	8.6	27	1
Hilliard		19	87	4.6	28	0
Henry		18	154	8.6	16	0
Pruitt		14	145	10.4	22	3
Reynolds		10	90	9.0	12	0
M. Johnson		9	160	17.8	50	0
Foreman		9	123	13.7	39	0
Fitzpatrick		5	49	9.8	18t	1
Hollister		4	33	8.3	14	0
Peterson		4	8	2.0	5	0
Hudson		3	31	10.3	14	0
Batson		2	15	7.5	13	1
D. Evans		2	11	5.5	6	0
McMath		2	8	4.0	9	0
Blasingame		2	4	2.0	5	0
Hooker		1	6	6.0	6	0
Team		359	3,745	10.4	57t	22
Opponents		395	4,485	11.4	68t	24
INTERCEPTIONS		No	Yds	Avg	Lg	TD
Byard		5	66	13.2	24t	1
Fulton		2	13	6.5	13	0
Long		2	6	3.0	6	0
R. Evans		2	1	0.5	1	0
Hooker		1	21	21.0	21	0
Skrine		1	17	17.0	17	0
J. Brown		1	2	2.0	2	0
Molden		1	2	2.0	2t	1
Jenkins		1	0	0.0	0	0
Team		16	128	8.0	24t	2
Opponents		14	252	18.0	82	0
PUNTING No		Avg		ТВ	In L	
Kern 4		44.8		1	18 5	
Townsend 1		42.3		1	2 6	
Team 58	-,	44.3		2	20 6	
Opponents 67	7 2,986	44.6	38.7	5	27 6	6 0
PUNT RETURNS	No	FC	Yds	Avg	Lg	TD
Rogers	30	20	293	9.8	55	0
Kinsey	0 <b>30</b>	1 21	0 <b>292</b>	9.8	55	0
Team	30	21	292	9.8	55	0

Opponents	67	2,986	44.6	38.7	5	27	66	0
PUNT RETURN	s	No	FC	Yds	Avg	Lg		TD
Rogers		30	20	293	9.8	55		0
Kinsey		0	1	0				0
Team		30	21	292	9.8	55		0
Opponents		22	16	223	10.1	18		0
KICKOFF RETU	JRNS	3	No	Yds	Avg	Lg		TD
Rogers			14	282	20.1	37		0
M. Johnson			9	179	19.9	31		0
Hilliard			8	177	22.1	26		0
Batson			5	80	16.0	20		0
McNichols			2	31	15.5	16		0
Blasingame			1	12	12.0	12		0
D. Evans			1	17	17.0	17		0
Team			40	778	19.5	37		0
Opponents			40	812	20.3	37		0
FIELD GOALS			1-19	20-29	30-39	40-49		50+
Bullock			0/0	5/5	12/12	8/13		1/1
Badgley			0/0	0/0	0/0	0/1		0/0
Team			0/0	5/5	12/12	8/14		1/1
Opponents			0/0	12/12	9/9	7/8		3/9

Bullock: () (33G,30G,24G,44N,36G) (32G) (44G,46G,36G,49N) (34G) (43G,38G) (34G,51G) (46G,44G) () (28G,36G,36G) () (44N) (47N,44G,29G) (26G,32G) (38G,44G) (23G,44G) (42N) TM: (46N) (33G,30G,24G,44N,36G) (32G) (44G,46G,36G,49N) (34G) (43G,38G) (34G,51G) (46G,44G) () (28G,36G, 36G) () (44N) (47N,44G,29G) (26G,32G) (38G,44G) (23G, 44G) (42N) **OPP:** (34G,43N) (31G) (43G,28G,24G,51N) (27G,22G) (53N) (24G,28G,52G) (42G,57N) (34G) (34G,22G,54G) (20G) (43G,24G,37G) (22G,37G,44G,53N,28G,52G) () (36G,56N,28G,46G,48G) (48G)(39G,53N) (31G)

## SACKS

5.00

7.00

7.14

22

3, Adeniyi 2.5, N. Jones

Sk/Yds

47/327

47/327

43/316

0/0

0/0

0/0

Rating

89.6

39.6

90.0

86.4

TACKLES (Total-Assists-Solo)

Byard (88-57-31), Landry (75-52-23), Long (75-46-29), Hooker (62-38-24), Molden (60-42-18), R. Evans (57-35-22), Jenkins (55-39-16), J. Brown (55-36-19), Simmons (54-42-12), Fulton (40-30-10), Cruikshank (38-27-11), Jackson (33-28-5), Autry (32-25-7), Rice (30-15-15), N. Jones (29-18-11), Cunningham (25-18-7), Dupree (17-13-4), Skrine (17-11-6), Tart (16-10-6), Adeniyi (11-8-3), Mabin (10-9-1), Peko (10-7-3), Roberson (10-6-4), Murchison (8-4-4), C. Jones (6-5-1), Simon (6-4-2), Cole (6-2-4), M. Farley (5-4-1), C. Farley (4-4-0), Borders (4-3-1), Dzubnar (4-1-3), McDougald (3-3-0), Strong (3-1-2), Ankou (3-3-0), Weaver (2-0-2), Bledsoe (1-1-0), A.J. Brown (1-1-0), Jo. Jones (1-0-1)

## **USUAL STARTING LINEUP**

OFFENSE
WR A.J. Brown (11)
TE Geoff Swaim (87) Taylor Lewan (77) LG Rodger Saffold III (76) Ben Jones (60) C RG Nate Davis (64) David Quessenberry (72) RT WR Nick Westbrook-Ikhine (15) WR Julio Jones (2) Ryan Tannehill (17) QB

Derrick Henry (22)

**DEFENSE** 

Denico Autry (96) DE Teair Tart (93)

Jeffery Simmons (98) OLB ILB Bud Dupree (48) David Long Jr. (51) ILB Rashaan Evans (54) Harold Landry III (58) Jackrabbit Jenkins (20) Amani Hooker (36) CB FS CB Kevin Byard (31) Kristian Fulton (26)

SPECIALISTS
K Randy Bullock (14)
P Brett Kern (6) Chester Rogers (80) PR Chester Rogers (80)

Pro Bowl All-Pro

GM: Jon Robinson; Head Coach: Mike Vrabel

Asst. Coaches: Shane Bowen (def. coordinator), Todd Downing (off. coordinator), Craig Aukerman (ST), Brian Bell (strength and conditioning assist.), Scott Booker (safeties), Keith Carter (OL), Ryan Crow (OLB), Tony Dews (RB), Matt Edwards (assist. ST), Erik Frazier (off. skill assist.), Mondray Gee (strength and conditioning assist.), Jim Haslett (ILB), Jason Houghtaling (assist. CJ., Zak Kuhr (assist. ILB), Anthony Migde (secondary), Rob Moore (WR), Pat O'Hara (QB), Frank Piraino (strength and conditioning), Jim Schwartz (senior def, assist), Luke Steckel (TE), John Streicher (coordinator of football development), Mike Sullivan (assist. OL), Kenechi Udeze (assist. DL), Terrell Williams (DL)

## AMERICAN FOOTBALL CONFERENCE STANDINGS

AFC EAST	w	L	T	Pct
Buffalo	11	6	0	.647
* New England	10	7	0	.588
Miami	9	8	0	.529
New York Jets	4	13	0	.235
AFC NORTH	W	L	Т	Pct
Cincinnati	10	7	0	.588
* Pittsburgh	9	7	1	.559
Cleveland	8	9	0	.471
Baltimore	8	9	0	.471
AFC SOUTH	W	L	Т	Pct
Tennessee	12	5	0	.706
Indianapolis	9	8	0	.529
Houston	4	13	0	.235
Jacksonville	3	14	0	.176
AFC WEST	W	L	Т	Pct
Kansas City	12	5	0	.706
* Las Vegas	10	7	0	.588
Los Angeles Chargers	9	8	0	.529
Denver	7	10	0	412

## NATIONAL FOOTBALL CONFERENCE STANDINGS

NFC EAST	w	L	Т	Pct
Dallas	12	5	0	.706
* Philadelphia	9	8	0	.529
Washington	7	10	0	.412
New York Giants	4	13	0	.235
NFC NORTH	W	L	Т	Pct
Green Bay	13	4	0	.765
Minnesota	8	9	0	.471
Chicago	6	11	0	.353
Detroit	3	13	1	.206
NFC SOUTH	W	L	Т	Pct
Tampa Bay	13	4	0	.765
New Orleans	9	8	0	.529
Atlanta	7	10	0	.412
Carolina	5	12	0	.294
NFC WEST	W	L	T	Pct
Los Angeles Rams	12	5	0	.706
* Arizona	11	6	0	.647
* San Francisco	10	7	0	.588
Seattle	7	10	0	.412

\* Wild Card for Playoffs

16

57t

68t

# **2020 SEASON** (II-5 REGULAR SEASON, O-1 PLAYOFFS) • IST PLACE AFC SOUTH

DATE	OPPONENT	SCORE	W/L	ATT	
Sept. 14	at Denver	16-14	W		
Sept. 20	Jacksonville	33-30	W		
Sept. 27	at Minnesota	31-30	W		
Oct. 13	Buffalo	42-16	W	8,403	
Oct. 18	Houston	42-36	W (OT)	10,166	
Oct. 25	Pittsburgh	24-27	Ĺ	10,355	
Nov. 1	at Cincinnati	20-31	L	9,712	
Nov. 8	Chicago	24-17	W	13,871	
Nov. 12	Indianapolis	17-34	L	13,949	
Nov. 22	at Baltimore	30-24	W (OT)		
Nov. 29	at Indianapolis	45-26	W	12,464	
Dec. 6	Cleveland	35-41	L	13,986	
Dec. 13	at Jacksonville	31-10	W	15,896	
Dec. 20	Detroit	46-25	W	13,797	
Dec. 27	at Green Bay	14-40	L		
Jan. 3	at Houston	41-38	W	12,504	
Jan. 10	Baltimore	13-20	L	14,029	
		TITA	NC	ODD	

	TITANS	OPP
Total First Downs	381	391
Rushing	142	113
Passing	203	247
Penalty	36	31
3rd Down: Made/Att	84/182	111/214
3rd Down Pct.	46.2	51.9
4th Down: Made/Att	10/16	15/26
4th Down Pct.	62.5	57.7
Possession Avg.	28:28	31:32
Total Net Yards	6343	6372
Avg. Per Game	396.4	398.3
Total Plays	1031	1076
Avg. Per Play	6.2	5.9
Net Yards Rushing	2690	1933
Avg. Per Game	168.1	120.8
Total Rushes	521	427
Net Yards Passing	3653	4439
Avg. Per Game	228.3	277.4
Sacked/Yards Lost	25/173	19/154
Gross Yards	3826	4593
Att./Completions	485/316	630/423
Completion Pct.	65.2	67.1
Had Intercepted	7	15
Punts/Average	50/45.1	45/47.7
Net Punting Avg.	50/40.1	45/41.8
Penalties/Yards	86/783	103/840
Fumbles/Ball Lost	15/5	21/8
Touchdowns	62	55
Rushing	26	18
Passing	33	36
Returns	3	1
DV DEDIODS 4		OT DTC

rtoturio								
BY PERIODS		1	2		3	4 01	Г	PTS
Team		96	144	10	1 13	8 12	2	491
Opponents		77	143	9	7 12	2 (	)	439
SCORING	TD	RU	PA	RT	PAT	FG	S	TP
Henry	17	17	0	0			0	104
Gostkowski	0	0	0	0	46/48	18/26	0	100
A. Brown	12	0	11	1			0	72
J. Smith	9	1	8	0			0	54
Sloman	0	0	0	0	5/5	2/2	0	11
Tannehill	7	7	0	0			0	46
C. Davis	5	0	5	0			0	30
Pruitt	3	0	2	1			0	18
Humphries	2	0	2	0			0	12
Batson	1	0	1	0			0	6
D. Evans	1	0	1	0			0	6
Firkser	1	0	1	0			0	6
Foreman	1	0	1	0			0	6
King	1	0	0	1			0	6
McNichols	1	1	0	0			0	6
Swaim	1	0	1	0			0	6
Westbrook-lkh	ine 0	0	0	0			0	2
Team	62	26	33	3	51/53	20/28	0	491
Opponents	55	18	36	1	42/47	21/23	1	439

2-Pt Conversions: Tannehill 2, Henry, Westbrook-Ikhine, TM 4-7,

FUM/Lost: Tannehill 6/1, Henry 3/2, A. Brown 2/1, Batson 1/0, Brinkley 1/0, C. Davis 1/1, Douglas 1/0

RUSHING	No	Yds	Avg	Lg	TD
Henry	378	2027	5.4	94t	17
Tannehill	43	266	6.2	45t	7
McNichols	47	204	4.3	20	1
Foreman	22	95	4.3	15	0
D. Evans	14	54	3.9	9	0
Batson	4	20	5.0	11	0
Woodside	7	10	1.4	18	0
Perry	2	9	4.5	6	0
Hooker	1	4	4.0	4	0
J. Smith	2	4	2.0	3	1
Humphries	0	0			0

I III-2 KEI	UUL	AK 2E	H2UN	ויט, ו	PLAY	UFF	21 ·	191
Raymond			1	-3	-3.0	-3	3	0
Team			521	2690	5.2	94		26
Opponents			427	1933	4.5	59		18
• •								
RECEIVING			No	Yds	Avg	Lg	1	TD
A. Brown			70	1075	15.4	73		11
C. Davis			65	984	15.1	75		5
J. Smith			41	448	10.9	63	3	8
Firkser			39	387	9.9	45		1
Humphries			23	228	9.9	23		2
Henry			19	114	6.0	53	3	0
Batson			12	100	8.3	18	3	1
McNichols			12	55	4.6	9	9	0
Raymond			9	187	20.8	61	1	0
Swaim			9	83	9.2	16	3	1
Pruitt			5	49	9.8	22	t	2
Blasingame			4	39	9.8	16	3	0
Westbrook-Ik	hine		3	33	11.0	19	9	0
D. Evans			2	27	13.5	24	1	1
Hollister			1	12	12.0	12	)	0
Foreman			1	5	5.0	5		1
Tannehill			1	0	0.0	(		0
Team			316	3826	12.1	75		33
Opponents			423	4593	10.9	75		36
INTERCEPTI	ONG		N.	Yds	A			TD
Butler	ONS		No 4	111	Avg 27.8	<b>Lg</b>		<u>TD</u>
			4	11		6		0
Hooker			1		2.8		-	-
Fulton				44	44.0	44		0
Cruikshank			1	13	13.0	13		0
Joseph				5	5.0			0
Borders			1	0	0.0	(		0
J. Brown			1	0	0.0	(		0
Byard			1	0	0.0	(		0
Landry			1	0	0.0	(		0
T. Smith			0	5				0
Team			15	189	12.6	68		0
Opponents			7	81	11.6	25	•	0
PUNTING	No	Yds	Avg	Net	тв	In	Lg	В
Kern	37	1695	45.8	41.5	3	22	66	0
Allen	8	404	50.5	40.0	1	0	65	0
Daniel	4	157	39.3		0	0	52	1
Team	50	2256	45.1	40.1	4	22	66	1
Opponents	45	2147	47.7	41.8	3	19	71	0
DUNT DET	. NO	N.	F0	V-I-	A			TD
PUNT RETUR	KNS	No	FC	Yds	Avg	Lç		TD
Raymond		23	11	208	9.0	40	J	0
Batson		0	1	0				0
Team		23	12	208	9.0	40		0
Opponents		20	13	171	8.6	57	7	0

Raymond	23	11	208	9.0	40	0
Batson	0	1	0			0
Team	23	12	208	9.0	40	0
Opponents	20	13	171	8.6	57	0
KICKOFF RETU	DNC	No	Yds	Avg	Lg	TD
	KNO					
Raymond		15	275	18.3	30	0
Batson		11	231	21.0	35	0
D. Evans		9	206	22.9	31	0
Blasingame		1	11	11.0	11	0
A. Brown		1	42	42.0	42t	1
Kalu		1	2	2.0	2	0
Team		38	767	20.2	42t	1
Opponents		37	823	22.2	49	0
FIELD GOALS		1-19	20-29	30-39	40-49	50+
Gostkowski		0/0	2/3	4/5	5/10	7/8
Sloman		0/0	0/0	1/1	1/1	0/0
Team		0/0	2/3	5/6	6/11	7/8

Gostkowski: (47N,44B,42N,25G)(51G,49G)(39G,31G, 30G,51G,54G,55G)()(27B,37N)(51G,45N)(53N)(40G) (50G,44N) (40G,40G,22G)(49G)()(53G)(38G)()()

7/7

3/4

Sloman, Ten.: ()()()()()()()()()()()()()()()(47G,37G)

**TM**: (47N,44B,42N,25G)(51G,49G)(39G,31G,30G,51G, 54G,55G)() (27B,37N)(51G,45N)(53N)(40G)(50G,44N) (40G,40G,22G)(49G)() (53G)(38G)()(47G,37G)

**OPP:** ()(35G)(41G,49N)(43G)(38G)(38G,30G)(33G) (22G)(24G,43G) (30G,27G,29G)()(27G,43G)(53B,53G) (53G)()(24G,43G,28G,51G)

Opponents

Landry 5.5, Simmons 3, Crawford 2, D. Jones 2, King 1, J. Brown 1, Fulton 1, Ray 1, Reed 1, Vaccaro 1, R. Evans 0.5

TM 19, OPP 25

TACKLES (Solo-Assists-Total)
Byard (111-79-32), Butler (100-86-14), R. Evans (96-59-37), Vaccaro (83-62-21), Brown (76-45-31), Landry III (69-46-23), Long Jr. (50-28-22), Jones (49-29-20), Simmons (49-24-25), Hooker (44-30-14), King II (31-21-10), Joseph (29-25-4), Crawford (28-20-8), Borders (27-22-5), C. Jackson (21-12-9), Clowney (19-14-5), Fulton (16-14-2), T. Smith (14-10-4), Compton (14-8-6), A. Jackson (12-9-3), Dickerson (10-4-6), (Natu (8-7-1), Roberson (6-4-2), Orr (5-5-0), Skipper (5-4-1), Tart (5-2-3), Murchison (5-1-4), Beasley Jr. (3-2-1), Reed (3-2-1), Correa (2-1-1), Mack (2-1-1), Dzubnar (1-1-0), Ray (1-1-0), Raymond (1-1-0)

PASSING	Att	Cmp	Pct	Yards	Yds/Att	TD	Int	Lg	Sk/Yds	Rating
Tannehill	481	315	65.5	3,819	7.94	33	7	75t	24/173	106.5
Woodside	3	1	33.3	7	2.33	0	0	7	0/0	42.4
Kern	1	0	0.0	0	0.0	0	0	0	0/0	39.6
Humphries	0	0		0		0	0		1/0	
Team	485	316	65.2	3,826	7.89	33	7	75t	25/173	105.9
Opponents	630	423	67.1	4,593	7.29	36	15	75t	19/154	97.5

## **USUAL STARTING LINEUP**

**OFFENSE** WR Corey Davis (84)

TF Jonnu Smith (81)

Taylor Lewan (77)/Ty Sambrailo (70)/David Quessenberry (72)

Rodger Saffold III (76)

C RG Ben Jones (60) Nate Davis (64)

Dennis Kelly (70) TF Geoff Swaim (87) WR A.J. Brown (11)

Ryan Tannehill (17) RB Derrick Henry (22)

DE Jack Crawford (94) NT DaQuan Jones (90) Jeffery Simmons (98) DT

OLB Jadeveon Clowney (99) ILB Rashaan Evans (54)

Jayon Brown (55) ILB OLB Harold Landry III (58)

CB Malcolm Butler (21) Kenny Vaccaro (24)

SS Kevin Byard (31)

Desmond King II (33)/Adoree' Jackson (25)

## **SPECIALISTS**

Stephen Gostkowski (3) Brett Kern (6) Kalif Raymond (14) Kalif Raymond (14)

Pro Bowl All-Pro

**GM:** Jon Robinson; **Head Coach:** Mike Vrabel **Asst. Coaches:** Arthur Smith (off. coordinator), Craig Aukerman (ST), Brian Bell (strength and conditioning assist.), Scott Booker (safeties), Shane Bowen (OLB), Keith Carter (OL), Ryan Crow (assist. ST), Tony Dews (RB), Todd Downing (TE), Matt Edwards (def. assist.), Mondray Gee (strength and conditioning assist.), Jim Haslett (ILB), Chandler Henley (quality control), Zak Kuhr (def. quality control), Anthony Midget (secondary), Rob Moore (WR), Pat O'Hara (QB), Frank Piraino (strength and conditioning), Luke Steckel (off. assist.), John Streicher (coordinator of football development), Mike Sullivan (assist. OL), Terrell Williams (DL)

# AMERICAN FOOTBALL CONFERENCE STANDINGS

AFC EAST	w	L	т	Pct
Buffalo	13	3	0	.813
Miami	10	6	0	.625
New England	7	9	0	.438
New York Jets	2	14	0	.125
AFC NORTH	W	L	Т	Pct
Pittsburgh	12	4	0	.750
* Baltimore	11	5	0	.688
<ul><li>* Cleveland</li></ul>	11	5	0	.688
Cincinnati	4	11	1	.281
AFC SOUTH	W	L	Т	Pct
Tennessee	11	5	0	.688
<ul><li>* Indianapolis</li></ul>	11	5	0	.688
Houston	4	12	0	.250
Jacksonville	1	15	0	.063
AFC WEST	W	L	Т	Pct
Kansas City	14	2	0	.875
Las Vegas	8	8	0	.500
Los Angeles Char	gers 7	9	0	.438

## NATIONAL FOOTBALL CONFERENCE STANDINGS

11

0

313

NFC EAST	W	L	т	Pct
Washington	7	9	0	.438
New York Giants	6	10	0	.375
Dallas	6	10	0	.375
Philadelphia	4	11	1	.281
NFC NORTH	W	L	Т	Pct
Green Bay	13	3	0	.813
* Chicago	8	8	0	.500
Minnesota	7	9	0	.438
Detroit	5	11	0	.313
NFC SOUTH	W	L	Т	Pct
New Orleans	12	4	0	.750
* Tampa Bay	11	5	0	.688
Carolina	5	11	0	.313
Atlanta	4	12	0	.250
NFC WEST	W	L	Т	Pct
Seattle	12	4	0	.750
* Los Angeles Rams	10	6	0	.625
Arizona	8	8	0	.500
San Francisco	6	10	0	.375

\* Wild Card for Playoffs

Denver

# 2019 SEASON (9-7 REGULAR SEASON, 2-1 PLAYOFFS) · 2ND PLACE AFC SOUTH

3ep. 19	at Jackson ville	7-20			30,013
Sep. 29	at Atlanta	24-10	W		72,108
Oct. 6	BUFFALO	7-14	L		66,910
Oct. 13	at Denver	0-16	L		75,815
Oct. 20	L.A. CHARGERS	23-20	W		62,431
Oct. 27	TAMPA BAY	27-23	W		62,073
Nov. 3	at Carolina	20-30	L		72,540
Nov. 10	KANSAS CITY	35-32	W		68,864
Nov. 24	JACKSONVILLE	42-20	W		60,926
Dec. 1	at Indianapolis	31-17	W		60,361
Dec. 8	at Oakland	42-21	W		52,760
Dec. 15	HOUSTON	21-24	L		65,265
Dec. 22	NEW ORLEANS	28-38	Ĺ		66,756
Dec. 29	at Houston	35-14	w		71,794
Jan. 4	at New England	20-13	w		65,878
Jan. 11	at Baltimore	28-12	w		71,254
Jan. 19	at Kansas City	24-35	Ľ		73,656
Jan. 15	at Kalisas City	24-33	_		73,030
		TITAN			OPP
Total First	Downs	31	7		335
Rushir	ng	10	4		95
Passin	g	17	7		213
Penalt	y	3	6		27
3rd Do	wn: Made/Att	70/18	5		74/204
3rd Do	wn Pct.	37.	8		36.3
4th Do	wn: Made/Att	4/1	4		10/25
4th Do	wn Pct.	28.	6		40.0
Possessio	n Avg.	28:3	1		31:29
Total Net Y		5,80			5,752
	er Game	362.			359.5
Total F		94			1056
	er Play	6.			5.4
Net Yards			2,223		
	er Game		138.9		
Total F					
Net Yards			445 <b>3,582</b>		
	er Game	223.			<b>4,080</b> 255.0
	d/Yards Lost	56/37			43/276
Gross		395			43/2/6
	mpletions	448/29		-	98/386
		446/29			64.5
	etion Pct.				14
	tercepted	78/47.	8		
Punts/Ave					71/46.5
	inting Avg.	78/43.			71/42.7
Penalties/\		99/93		12	5/1025
Fumbles/B		21/			16/9
Touchdow			4		39
Rushir			1		14
Passin			9		25
Return	S		4		0
BY PERIO	OS 1 2	2 3	4	от	PTS

OPPONENT

at Cleveland

INDIANAPOLIS

at Jacksonville

SCORE

43-13

17-19

7-20

W

67,431

62.849

58,613

DATE

Sep. 8

Sep. 15

Sep. 19

BT PERIODS		1				4 U		P15
Team		69	77	11	0 14	6	0	402
Opponents		74	99	8	7	1	0	331
SCORING	TD	RU	PA	RT	PAT	FG	S	TP
Henry	18	16	2	0			0	108
A. Brown	9	1	8	0			0	54
Succop	0	0	0	0	24/25	1/6	0	27
Tannehill	4	4	0	0			0	26
Santos	0	0	0	0	12/12	4/9	0	24
Sharpe	4	0	4	0			0	24
Jon. Smith	3	0	3	0			0	18
Parkey	0	0	0	0	5/6	3/3	0	14
C. Davis	2	0	2	0			0	12
Humphries	2	0	2	0			0	12
De. Walker	2	0	2	0			0	12
Joseph	0	0	0	0	9/9	0/0	0	9
J. Brown	1	0	0	1			0	6
Butler	1	0	0	1			0	6
Evans	1	0	0	1			0	6
Firkser	1	0	1	0			0	6
Kelly	1	0	1	0			0	6
D. Lewis	1	0	1	0			0	6
Pruitt	1	0	1	0			0	6
Quessenberry	1	0	1	0			0	6
Raymond	1	0	1	0			0	6
T. Smith	1	0	0	1			0	6
Wake	0	0	0	0			1	2
Team	54	21	29	4	50/52	8/18	1	402
Opponents	39	14	25	0	30/35	21/27	0	331

## 2-Pt Conversions: Tannehill, TM 1-2, OPP 2-4

FUM/Lost: Tannehill 6/3, Henry 5/3, Mariota 3/0, A. Brown 1/0, C. Davis 1/0, Humphries 1/0, Jackson 1/1, D. Lewis 1/1, Raymond 1/1, De. Walker 1/0

RUSHING	No	Yds	Avg	Lg	TD
Henry	303	1,540	5.1	74t	16
D. Lewis	54	209	3.9	17	0
Tannehill	43	185	4.3	25	4
Mariota	24	129	5.4	15	0

PASSING	Att	Cmp	Pct	Yards	Yds/Att	TD	Int	Lg	Sk/Yds	Rating
Tannehill	286	201	2,742	70.3	9.59	22	6	91t	31/212	117.5
Mariota	160	95	1,203	59.4	7.52	7	2	75t	25/162	92.3
Kern	2	1	11	50.0	5.50	0	0	11	0/0	66.7
Team	448	297	3,956	66.3	8.83	29	8	91t	56/374	108.3
Opponents	598	386	4,356	64.5	7.28	25	14	63t	43/276	90.4

(9-7 KEG	JLAR	SE	SUN,	2-1	PLAYL	IFFS	• 2N	
Jon. Smith			4	78	19.5	57	0	
A. Brown			3	60	20.0	49t	1	
A. Brown Dawkins			ა 11	26	20.0	14	0	
			1	26 1	1.0	14	0	
Humphries Kern			1	0	0.0	0	0	
			1	-5	-5.0	-5	0	
Raymond Team				2,223	5.0	74t	21	
Opponents				1,672	4.0	69	14	
Орропена			713	1,072	4.0	03	1-7	
RECEIVING			No	Yds	Avg	Lg	TD	,
A. Brown			52	1,051	20.2	91t	8	
C. Davis			43	601	14.0	38	2	
Humphries			37	374	10.1	30	2	
Jon. Smith			35	439	12.5	57	3	
Sharpe			25	329	13.2	47	4	
D. Lewis			25	164	6.6	24	1	
De. Walker			21	215	10.2	29	2	
Henry			18	206	11.4	75t	2	
Firkser			14	204	14.6	39	1	
Raymond			9	170	18.9	52	1	
Pruitt			6	90	15.0	42	1	
Blasingame			4	54	13.5	24	0	
Jennings			2	17	8.5	11	0	
Hollister			2	13	6.5	11	0	
R. Davis			1	16	16.0	16	0	
Byard			1	11	11.0	11	0	
Kelly			1	1	1.0	1t	1	
Quessenberry			1	1	1.0	1t	1	
Team				3,956	13.3	91t	29	ī
Opponents			386	4,356	11.3	63t	25	
INTER OFFICE				V I.				
INTERCEPTIO	INS		<b>No</b> 5	<b>Yds</b> 79	Avg 15.8	28		
Byard			5 4	79 16	4.0	28 16	0	
Ryan Butler			2	61	30.5	38t	1	
Vaccaro			1	2	2.0	2	0	
J. Brown			1	0	0.0	0	0	
Landry			1	0	0.0	0	0	
Team			14	158	11.3	38t	1	
Opponents			8	204	25.5	86		
Орроненка			•	204	20.0	- 00	•	
PUNTING	No	Yds	Avg			In	Lg B	
Kern	78	3,672	47.1	43.1		37	70 0	
Team	78	3,672	47.1	43.1		37	70 0	
Opponents	71	3,300	46.5	42.7	7 5	32	64 0	
		No	FC	Yds	Avg	Lg	TD	
	NO I			rus	Avg			-
PUNT RETUR	NS I			78	6.5	21		
Humphries	NS I	12	19	78 45	6.5	21	0	
Humphries Raymond	NS I	12 4	19 7	45	11.3	14	0	
Humphries Raymond Jackson	NS I	12 4 3	19 7 1	45 26	11.3 8.7	14 17	0	
Humphries Raymond Jackson R. Davis	NS I	12 4 3 2	19 7 1 3	45 26 9	11.3 8.7 4.5	14 17 10	0	
Humphries Raymond Jackson R. Davis Sims		12 4 3 2 1	19 7 1 3 0	45 26 9 11	11.3 8.7 4.5 11.0	14 17 10 11	0 0 0 0	)
Humphries Raymond Jackson R. Davis		12 4 3 2	19 7 1 3	45 26 9	11.3 8.7 4.5	14 17 10	0	1

Орронента	30	13	203	3.0	72	U
KICKOFF RETURN	S	No	Yds	Avg	Lg	TD
Raymond		18	403	22.4	45	0
Jennings		9	196	21.8	26	0
Jackson		2	23	11.5	23	0
Jon. Smith		1	16	16.0	16	0
Team		30	638	21.3	45	0
Opponents		37	877	23.7	47	0
FIELD GOALS		1-19	20-29	30-39	40-49	50+
Santos		0/0	0/0	1/3	2/3	1/3
Succop		0/0	0/0	1/1	0/4	0/1
Parkey		0/0	0/0	0/0	2/2	1/1
Team		0/0	0/0	2/4	4/9	2/5

TEAM/Santos: (37G,53G) (49G,45N) () (45G) (50N,36N, 33B, 53N)

OPP: () () (40G,48G) (32N,42G) () (31G,53G,48G) (29G, 50G) (22G,48G,24G) (35G,49N) (30G,41G,43G,39G,52B) (49G,50G) (55N,53B,28G,46B) () (29G) (47G) ()

Landry 9, Casey 5, Correa 5, Ryan 4.5, Roberson 3, Evans 2.5, Wake 2.5, Finch 2, Simmons 2, Mack 1.5, J. Brown 1, Gilbert 1, D. Jones 1, Vaccaro 1, Woodyard 1, (group) 1, Titans 43, Opponents 56

TACKLES (Solo-Assists-Total)

Evans (139-84-55), Ryan (120-76-44), Brown (117-89-28), Vaccaro (104-62-42), Byard (91-57-34), Landry III (81-56-25), Casey (61-41-20), Jones (50-34-16), Woodyard (46-32-14), Jackson (40-36-4), Simmons (40-25-15), Correa (37-23-14), Sims (31-23-8), Butler (30-23-7), Johnson (29-16-13), Smith (24-19-5), Gilbert (24-15-9), Long Jr. (15-8-7), Brock Sr. (13-10-3), Finch (13-10-3), Hooker (13-8-5), Mack (11-6-5), Orr (9-7-2), Wake (5-3-2), Roberson (4-4-0), Urban (4-2-2), Dickerson (2-2-0), Kalu (2-2-0), Bates (1-1-0), Ivie (1-0-1)

	USUAL STARTING LINEUP
FENS	SE
3	Corey Davis (84)

WR ΤE Jonnu Smith (81) LT Taylor Lewan (77) Rodger Saffold III (76) LG Ben Jones (60) Nate Davis (64) Jack Conklin (78) RG RT MyCole Pruitt (85) ΤE WR A.J. Brown (11) QB Rvan Tannehill (17) RB Derrick Henry (22)

## **DEFENSE**

OF

DE Jeffery Simmons (98) NT DaQuan Jones (90) Jurrell Casey (99) DT Kamalei Correa (44)/Reggie Gilbert (93) OLB ILB Rashaan Evans (54) Jayon Brown (55) Harold Landry III (58) II B OLB Malcolm Butler (21)/Adoree' Jackson (25) Kenny Vaccaro (24)

SS FS Kevin Byard (31) СВ Logan Ryan (26)

## **SPECIALISTS**

Cairo Santos (7)/Cody Parkey (3)/Ryan Succop (4)/ Greg Joseph (7)

Brett Kern (6)
Adam Humphries (10) KR Kalif Raymond (14)

Pro Bowl All-Pro

**GM:** Jon Robinson; **Head Coach:** Mike Vrabel **Asst. Coaches:** Dean Pees (def. coordinator), Arthur Smith (off. coordinator), Craig Aukerman (ST), Brian Bell (strength and conditioning assist.), Scott Booker (def. assist.), Shane Bowen (OLB), Keith Carter (OL), Kerry Coombs (secondary), Ryan Crow (def. assist.), Tony Dews (RB), Todd Downing (TE), Matt Edwards (assist. ST), Mondray Gee (strength and conditioning assist.), Chandler Henley (quality control), Tyrone McKenzie (ILB), Rob Moore (WR), Pat O'Hara (QB), Matt Pees (quality control), Frank Piraino (strength and conditioning), Luke Steckel (off. assist.), John Streicher (Assistant to Head Coach), Mike Sullivan (off. assist.), Terrell Williams (DL)

# AMERICAN FOOTBALL CONFERENCE STANDINGS

AFC EAST	w	L	T	Pct
New England	12	4	0	.750
* Buffalo	10	6	0	.625
New York Jets	7	9	0	.438
Miami	5	11	0	.313
AFC NORTH	W	L	Т	Pct
Baltimore	14	2	0	.875
Pittsburgh	8	8	0	.500
Cleveland	6	10	0	.375
Cincinnati	2	14	0	.125
AFC SOUTH	W	L	Т	Pct
Houston	10	6	0	.625
* Tennessee	9	7	0	.563
Indianapolis	7	9	0	.438
Jacksonville	6	10	0	.375
AFC WEST	W	L	Т	Pct
Kansas City	12	4	0	.750
Denver	7	9	0	.438
Oakland	7	9	0	.438
Los Angeles Chargers	5	11	0	.313

## NATIONAL FOOTBALL CONFERENCE STANDINGS

NFC EAST	W	L	Т	Pct
Philadelphia	9	7	0	.563
Dallas	8	8	0	.500
New York Giants	4	12	0	.250
Washington	3	13	0	.188
NFC NORTH	W	L	Т	Pct
Green Bay	13	3	0	.813
* Minnesota	10	6	0	.625
Chicago	8	8	0	.500
Detroit	3	12	1	.219
NFC SOUTH	W	L	Т	Pct
New Orleans	13	3	0	.813
Atlanta	7	9	0	.438
Tampa Bay	7	9	0	.438
Carolina	5	11	0	.313
NFC WEST	W	L	Т	Pct
San Francisco	13	3	0	.813
* Seattle	11	5	0	.688
Los Angeles Rams	9	7	0	.563
Arizona	5	10	1	.344
* Wild Card for Playof	fs			

# **2018 SEASON** (9-7 REGULAR SEASON, O-O PLAYOFFS) · 3RD PLACE AFC SOUTH

DATE	OPPONENT	SCORE	W/L	ATT
Sep. 9	at Miami	20-27	L	65,184
Sep. 16	HOUSTON	20-17	W	62,372
Sep. 23	at Jacksonville	9-6	W	64,015
Sep. 30	PHILADELPHIA	26-23*	W	69,013
Oct. 7	at Buffalo	12-13	L	68,202
Oct. 14	BALTIMORE	0-21	L	64,441
Oct. 21	at L.A. Chargers	19-20	L	84,301
Nov. 5	at Dallas	28-14	W	90,466
Nov. 11	NEW ENGLAND	34-10	W	69,363
Nov. 18	at Indianapolis	10-38	L	57,401
Nov. 26	at Houston	17-34	L	71,826
Dec. 2	N.Y. JETS	26-22	W	60,904
Dec. 6	<b>JACKSONVILLE</b>	30-9	W	60,344
Dec. 16	at N.Y. Giants	17-0	W	74,538
Dec. 22	WASHINGTON	25-16	W	60,746
Dec. 30	INDIANAPOLIS	17-33	L	68,978

*	O١	/er	tin	ne

		TITA	NS		OPP
Total First Downs		_	289		298
Rushing			106		98
Passing		1	156		182
Penalty			27		18
3rd Down: Made/Att		82/2			75/205
3rd Down Pct.			0.0		36.6
4th Down: Made/Att			/12		11/20
4th Down Pct.		5	8.3		55.0
Possession Avg.			:28		30:02
Total Net Yards			998		5,334
Avg. Per Game		31	2.4		333.4
Total Plays			938		1001
Avg. Per Play			5.3		5.3
Net Yards Rushing			)23		1,863
Avg. Per Game		. –	6.4		116.4
Total Rushes		4	154		429
Net Yards Passing		2,9	975		3,471
Avg. Per Game		18	5.9		216.9
Sacked/Yards Lost		47/2	280		39/248
Gross Yards		32	255		3719
Att./Completions		437/2	293	5	33/337
Completion Pct.		6	7.0		63.2
Had Intercepted			12		11
Punts/Average		75/4	6.4		71/46.1
Net Punting Avg.		75/4	1.7		71/39.4
Penalties/Yards		82/7	727	1	20/984
Fumbles/Ball Lost		1	8/6		14/6
Touchdowns			34		32
Rushing			15		9
Passing			16		21
Returns			3		2
BY PERIODS 1	2	3	4	ОТ	PTS

<b>BY PERIODS</b>		1	2		3	4 0	Т	PTS
Team		76	58	6	9 10	1	6	310
Opponents		70	105	6	3 6	2	3	303
COOPING		ъ.,		ВТ	DAT		_	
SCORING	TD	RU	PA	RT	PAT	FG	S	TP
Succop	0	0	0	0	28/31	26/30	0	106
Henry	12	12	0	0			0	72
C. Davis	4	0	4	0			0	24
J. Smith	3	0	3	0			0	18
D. Lewis	2	1	1	0			0	12
Mariota	2	2	0	0			0	12
Sharpe	2	0	2	0			0	12
Stocker	2	0	2	0			0	12
Brown	1	0	0	1			0	6
Butler	1	0	0	1			0	6
Cruikshank	1	0	1	0			0	6
Firkser	1	0	1	0			0	6
Jennings	1	0	0	1			0	6
Pruitt LG	1	0	1	0			0	6
Pruitt TM	1	0	1	0			0	6
Taylor	1	0	1	0			0	6
Team	34	15	16	3	28/31	26/30	0	310
Opponents	32	9	21	2	31/32	26/29	1	303

2-Pt Conversions: TM 0-1, OPP 0-0

FUM/Lost: Mariota 9/2, Jackson 3/1, Batson 1/0, C. Davis 1/0, Henry 1/1, D. Lewis 1/1, J. Smith 1/0, Taylor 1/1

ius	Avg	Lg	TD
1,059	4.9	99t	12
517	3.3	36	1
357	5.6	27	2
55	9.2	39	0
	1,059 517 357	517 3.3 357 5.6	1,059 4.9 99t 517 3.3 36 357 5.6 27

_									
	Fluellen			4	16	4.0	1;	3	0
	Sharpe			1	16	16.0	10		0
	Jennings			1	2	2.0	:	2	0
	Batson			1	1	1.0		1	0
	Gabbert			6	0	0.0		1	0
	Stocker			1	0	0.0	(	)	0
	Team			454	2,023	4.5	99	t	15
	Opponents				1.863	4.3	97		9
	-  -  -				.,		-		-
	RECEIVING			No	Yds	Avg	Lg	9	TD
	C. Davis			65	891	13.7	5		4
	D. Lewis			59	400	6.8	3	7	1
	Taylor			37	466	12.6	5	5	1
	Sharpe			26	316	12.2	28	3	2
	J. Smith			20	258	12.9	61	t	3
	Firkser			19	225	11.8	28	3	1
	Stocker			15	165	11.0	3	1	2
	Henry			15	99	6.6	2	1	0
	Jennings			11	101	9.2	36	3	0
	Pruitt			9	102	11.3	2	7	1
	Batson			8	82	10.3	26	3	0
	Walker			4	52	13.0	16	3	0
	Matthews			3	11	3.7	4	4	0
	Cruikshank			1	66	66.0	66	it	1
	Mariota			1	21	21.0	2	1	0
	Team			293	3,255	11.1	66	t	16
	Opponents			337	3,719	11.0	75	t	21
	INTERCEPTI	ONS		No	Yds	Avg	Lg	7	TD
	Byard			4	1	0.3		1	0
	Butler			3	90	30.0	56		1
	Jackson			2	7	3.5		7	0
	Brown			1	22	22.0	22	t t	1
	Vaccaro			1	0	0.0		)	0
	Team			11	120	10.9	56	t	2
	Opponents			12	219	18.3	54	4	1
	PUNTING	No	Yds	Avg		TB	In	Lg	В
	Kern	74	3483	47.1		3	39	62	1_
	Team	75	3483	46.4		3	39	62	1
	Opponents	71	3275	46.1	39.4	12	27	68	0
	DUNT DETU	ONIC	No	FC	Vdo	Ave			TD
	PUNT RETUR	CNZ	No		<b>Yds</b> 148	Avg	Lg		
	Jackson		16	9		9.3	20		0
	Matthews		4	0	38	9.5	18	5	0

					-		
Opponents	71	3275	46.1	39.4	12	27 6	8 0
PUNT RETUR	RNS	No	FC	Yds	Avg	Lg	TD
Jackson		16	9	148	9.3	26	0
Matthews		4	0	38	9.5	18	0
Williams		4	1	47	11.8	38	0
Batson		3	1	4	1.3	5	0
Team		27	11	237	8.8	38	0
Opponents		33	16	296	9.0	51	0
KICKOFF RE	TUR	NS	No	Yds	Avg	Lg	TD
Jennings			22	698	31.7	94t	1
Cruikshank			1	39	39.0	39	0
Team			23	737	32.0	94t	1
Opponents			25	696	27.8	102t	1

Opponents	23	090	21.0	1021	'
FIELD GOALS	1-19	20-29	30-39	40-49	50+
Succop	0/0	5/6	13/13	5/7	3/4
Team Opponents	0/0 0/0	5/6 6/6	13/13 8/9	5/7 8/8	3/4 4/6

TEAM/Succop: (47G,53G)(42G,31G)(39G,48N,36G,28G)(42G, 33G)(25G,54G,39G,50G)()(28G,33G,51N)(28N)(33G, 31G) (42G)(31G)(24G,33G)(33G)(48N,22G)(42G,33G) (38G) **OPP:** (27G,30G)(54N,34G)(46G,38G)(27G,30G,37G) (40G,46G)()(29G,28G)(38N)(52G,52N)(22G)(43G,47G) (54G,34G,43G,39G,39G)()()(50G,40G,46G)(53G,25G)

Casey 7, Brown 6, Landry 4.5, Woodyard 4.5, Ryan 4, Correa 3.5, Byard 2, Vaccaro 2, Finch 1.5, Orakpo 1.5, Butler 1, Johnson 1, D. Morgan 0.5 Titans 39, Opponents 47

TACKLES (Solo-Assists-Total)
Woodyard (124-85-39), Brown (107-76-31), Byard (96-64-32), Ryan (85-54-31), Casey (72-46-26), Vaccaro (70-45-25), Jackson (69-62-7), Evans (63-42-21), Butler (56-49-7), Landry (46-26-20), Orakpo (40-24-16), Jones (39-19-20), Morgan (37-25-12), Lewis (28-19-9), Correa (27-17-10), Johnson (25-16-9), Finch (22-16-6), Sims (21-15-6), Logan (16-8-8), Compton (11-7-4), Bates (6-3-3), Kilgo (5-3-2), Dickerson (3-2-1), Cruikshank (2-2-0), Wallace (1-0-1)

PASSING	Att	Cmp	Pct	Yards	Yds/Att	TD	Int	Lg	Sk/Yds	Rating
Mariota	331	228	68.9	2,528	7.64	11	8	61t	42/243	92.3
Gabbert	101	61	60.4	626	6.20	4	4	35	5/37	74.9
Henry	3	2	66.7	14	4.67	0	0	8	0/0	77.1
Byard	1	1	100.0	66	66.00	1	0	66t	0/0	158.3
Jennings	1	1	100.0	21	21.00	0	0	21	0/0	118.8
Team	437	293	67.0	3,255	7.45	16	12	66t	47/280	89.8
Opponents	533	337	63.2	3,719	6.98	21	11	75t	39/248	88.4

## **USUAL STARTING LINEUP**

WR	Corey Davis (84)
TE	Jonnu Smith (81)
LT	Taylor Lewan (77)
LG	Quinton Spain (67)
С	Ben Jones (60)
RG	Josh Kline (64)
RT	Jack Conklin (78)
TE	Luke Stocker (88)
WR	Tajaé Sharpe (19)
QB	Marcus Mariota (8)

Derrick Henry (22)

## **DEFENSE**

RB

**OFFENSE** 

DaQuan Jones (90) Austin Johnson (94) Jurrell Casey (99) NT DT Derrick Morgan (91) OLB ILB ILB Wesley Woodyard (59)
Jayon Brown (55)/Rashaan Evans (54) OLB Brian Orakpo (98) CB Logan Ryan (26)/Adoree' Jackson (25) SS Kenny Vaccaro (24) FS Kevin Byard (31) СВ Malcolm Butler (21)

## **SPECIALISTS**

Ryan Succop (4) Brett Kern (6) PR Adoree' Jackson (25) Darius Jennings (15)

Pro Bowl All-Pro

GM: Jon Robinson; Head Coach: Mike Vrabel Asst. Coaches: Matt LaFleur (off. coordinator), Dean Pees (def. coordinator), Craig Aukerman (ST), Brian Bell (strength det. cooldinator, Clarg Auternant (37), Brian bein (sterigui and conditioning assist.), Scott Booker (def. assist.), Shane Bowen (OLB), Keith Carter (OL), Kerry Coombs (secondary), Ryan Crow (def. assist.), Tony Dews (RB), Matt Edwards (assist. ST), Chandler Henley (quality control), Tom Kanavy (strength and conditioning), Tyrone McKenzie (ILB), Rob Moore (WR), Pat O'Hara (QB), Matt Pees (quality control). trol), Taylor Porter (strength and conditioning assist.), Arthur Smith (TE), Luke Steckel (off. assist.), Mike Sullivan (off. assist.), Terrell Williams (DL)

# AMERICAN FOOTBALL CONFERENCE STANDINGS

AFC EAST	w	L	т	Pct
New England	11	5	0	.688
Miami	7	9	0	.438
Buffalo	6	10	0	.375
New York Jets	4	12	0	.250
AFC NORTH	W	L	Т	Pct
Baltimore	10	6	0	.625
Pittsburgh	9	6	1	.594
Cleveland	7	8	1	.469
Cincinnati	6	10	0	.375
AFC SOUTH	W	L	Т	Pct
Houston	11	5	0	.688
* Indianapolis	10	6	0	.625
Tennessee	9	7	0	.563
Jacksonville	5	11	0	.313
AFC WEST	W	L	Т	Pct
Kansas City	12	4	0	.750
* Los Angeles Charg	ers 12	4	0	.750
Denver	6	10	0	.375
Oakland	4	12	0	.250

## NATIONAL FOOTBALL CONFERENCE STANDINGS

# **2017 SEASON** (9-7 REGULAR SEASON, 1-1 PLAYOFFS) · 2ND PLACE AFC SOUTH

DATE	OPPONENT	SCORE	W/L	ATT
Sep. 10	OAKLAND	16-26	L	69,089
Sep. 17	at Jacksonville	37-16	W	61,709
Sep. 24	SEATTLE	33-27	W	69,127
Oct. 1	at Houston	14-57	L	71,804
Oct. 8	at Miami	10-16	L	65,135
Oct. 16	INDIANAPOLIS	36-22	W	63,888
Oct. 22	at Cleveland	12-9*	W	59,061
Nov. 5	BALTIMORE	23-20	W	67,322
Nov. 12	CINCINNATI	24-20	W	67,432
Nov. 16	at Pittsburgh	17-40	L	60,703
Nov. 26	at Indianapolis	20-16	W	62,207
Dec. 3	HOUSTON	24-13	W	62,758
Dec. 10	at Arizona	7-12	L	64,153
Dec. 17	at San Francisco	23-25	L	70,133
Dec. 24	L.A. RAMS	23-27	L	60,097
Dec. 31	JACKSONVILLE	15-10	W	65,501
Jan. 6	at Kansas City	22-21	W	73,319
Jan. 13	at New England	14-35	L	65,878

## \* Overtime

			TIT	TANS		OPP
Total First Down	s			290		323
Rushing				97		68
Passing				157		231
Penalty				36		24
3rd Down: M	ade/Att		7	1/202		78/214
3rd Down Pc	t.			35.1		36.4
4th Down: M	ade/Att			5/10		10/16
4th Down Pc	t.			50.0		62.5
Possession Avg			- 2	29:51		30:09
<b>Total Net Yards</b>				5024		5248
Avg. Per Gar	ne		;	314.0		328.0
Total Plays				974		1046
Avg. Per Play	/			5.2		5.0
Net Yards Rushi	ng			1833		1420
Avg. Per Gar	ne			114.6		88.8
Total Rushes				443		398
Net Yards Passii	ng			3191		3828
Avg. Per Gar	ne			199.4		239.3
Sacked/Yard	s Lost		3	5/203		43/272
Gross Yards	s Yards			3394		4100
Att./Completi	ons		490	6/306	6	605/369
Completion F	Pct.			61.7		61.0
Had Intercep	ted			17		12
Punts/Average			75	/49.7		75/48.2
Net Punting A	Avg.		75	/44.6		75/42.8
Penalties/Yards	-		8	5/785	1	119/942
Fumbles/Ball Lo	st			10/8		23/9
Touchdowns				33		36
Rushing				18		5
Passing			14			27
Returns				1		4
BY PERIODS	1	2	3	4	ОТ	PTS
Team	52	103	91	85	3	334

Opponents		71	98	43	9 13	В	U	356
SCORING	TD	RU	PA	RT	PAT	FG	s	TP
Succop	0	0	0	0	31/33	35/42	0	136
Murray	7	6	1	0			0	42
Henry	6	5	1	0			0	36
Mariota	5	5	0	0			0	30
Matthews	4	0	4	0			0	24
Walker	4	1	3	0			0	24
J. Smith	2	0	2	0			0	12
Decker	1	0	1	0			0	6
Fowler	1	1	0	0			0	6
Supernaw	1	0	1	0			0	6
Taylor	1	0	1	0			0	6
Woodyard	1	0	0	1			0	6
Team	33	18	14	1	31/33	35/42	0	334
Opponents	36	5	27	4	29/34	37/41	0	356

## 2-Pt Conversions: TM 0-0, OPP 0-2

FUM/Lost: Cassel 2/2, Walker 2/2, Mariota 2/1, Davis 1/1, Jackson 1/1, Murray 1/1, Henry 1/0

RUSHING	No	Yds	Avg	Lg	TD
Henry	176	744	4.2	75t	5
Murray	184	659	3.6	75t	6
Mariota	60	312	5.2	34t	5
Jackson	5	55	11.0	20	0
Taylor	8	43	5.4	17	0

Fluellen	2	21	5.3	10	0
Fowler	2	2 4	2.0	3t	1
Weems	1	0	0.0	0	0
Walker	2	-2	-1.0	1t	1
Matthews	1	-3	-3.0	-3	0
Team	443	1833	4.1	75t	18
Opponents	398	1420	3.6	34	5
RECEIVING	No		Avg	Lg	TD
Walker	74		10.9	42	3
Decker	54		10.4	29	1
Matthews	53		15.0	75t	4
Murray	39		6.8	18	1
Davis	34		11.0	37	0
J. Smith	18		8.7	32t	2
Taylor	16		14.4	53t	1
Henry	11		12.4	66t	1
Supernaw	2		9.8	20	1
Stocker	1		12.0	12	0
Douglas	1		8.0	8	0
Weems	1		5.0	5	0
Team	306		11.1	75t	14
Opponents	369	4100	11.1	80t	27
INTERCEPTIONS	No	Yds	Avg	Lg	TD
Byard	110		16.3	33	0
T. Smith	1		14.0	14	0
Searcy			8.0	8	0
Riley		-	2.0	2	0
Sims			0.0	0	0
Team	12		12.8	33	0
Opponents	17		15.4	41	2
Opponenta		202	13.4	71	
PUNTING No	Yds /	Avg N	et TB	In	Lg B

Kern	75	3728	49.7	44.0	65	28	74	0
Team	75	3728	49.7	44.0	6 5	28	74	0
Opponents	75	3617	48.2	42.	8 5	21	64	0
PUNT RETUR	RNS	No	FC	Yds	Avg	Lg	1	TD
Jackson		34	9	290	8.5	46	3	0
Weems		2	0	15	7.5	13	3	0
Team		36	9	305	8.5	46	6	0
Opponents		41	9	286	7.0	23	3	0
KICKOFF RE	TUR	NS	No	Yds	Avg	Lg	1	TD
Jackson			25	578	23.1	57	7	0
Weems			2	18	9.0	18	3	0
Decker			1	22	22.0	22	2	0
Team			28	618	22.1	57	7	0
Opponents			32	750	23.4	60	)	0
FIFI D GOAL	s		1-19	20-29	30-39	40-49	,	50+

Opponents	0/0	3/10	110	14/10	"
<b>TEAM/Succop:</b> (23G,26G (24G,37G,47G,35G) () (45					
(43G,23G,46G,53N,47G) (					6,45G)
(40N,43G) (58N) (40G,310	3,50G)	(25G,37	G,45N,	27G)	

10/10

10/10

16/20

2/5

7/7 16/20

(25G,39G,38G) **OPP:** (20G,52G,52G,43G) (43G) () (50G,40G,33G) (41G) (36G,25G,52G)(31G,47G,54G) (30G,49G) () (41G,28G,50G,26G) (26G,28G,42G)(23G,48N,27N,42G) (47G,23G,40N,32G,35G) (38G,48G,28G,50G,48G,45G) (36N)

# SACKS

Succop

Team

Morgan 7.5, Orakpo 7, Casey 6, Woodyard 5, Walden 4, D. Jones 3.5, Williamson 3, Brown 1.5, Klug 1.5, Cyprien 1, A. Johnson 1, King 1, (group) 1 Titans 43, Opponents 35

TACKLES (Solo-Assists-Total)
Woodyard (104-68-172), Williamson (70-55-125), Byard (64-23-87), Ryan (54-19-73), Casey (60-12-72), Jackson (58-9-67), Brown (42-25-67), Cyprien (46-19-65), Orakpo (39-21-60), Walden (29-15-44), Morgan (23-17-40), Jones (24-12-36), Sims (28-5-33), Johnson (20-12-32), Searcy (22-5-27), Williams (16-10-26), Klug (15-11-26), Riley (8-5-13), Smith (10-1-11), Dodd (7-4-11), McCain (7-4-11), King (3-1-4), Palmer (1-2-3)
Team Totals: 750-355-1,105

PASSING	Att	Cmp	Pct	Yards	Yds/Att	TD	Int	Lg	Sk/Yds	Rating
Mariota	453	281	62.0	3232	7.13	13	15	75t	27/173	79.3
Cassel	42	25	59.5	162	3.86	1	2	17	8/30	55.9
Decker	1	0	0.0	0	0.00	0	0		0/0	39.6
Team	496	306	61.7	3394	6.84	14	17	75t	35/203	77.1
Opponents	605	369	61.0	4100	6.78	27	12	80t	43/272	87.8

## **USUAL STARTING LINEUP**

OFFENSE									
WR	Rishard Matthews (18)								
TE	Delanie Walker (82)								
LT	Taylor Lewan (77)								
LG	Quinton Spain (67)								
С	Ben Jones (60)								
RG	Josh Kline (64)								
RT	Jack Conklin (78)								
TE	Jonnu Smith (81)								

WR Corey Davis (84)/Eric Decker (87) QB Marcus Mariota (8)

DeMarco Murray (29)

## **DEFENSE**

DE DaQuan Jones (90) Sylvester Williams (96)

Jurrell Casey (99)

Derrick Morgan (91) NT DT OLB ILB Wesley Woodyard (59) II B Avery Williamson (54) OLB Brian Orakpo (98) Logan Ryan (26) SS Johnathan Cyprien (37)/Da'Norris Searcy (21)

FS CB Kevin Byard (31) Adoree' Jackson (25)

## **SPECIALISTS**

Ryan Succop (4) Brett Kern (6) KR/PR Adoree' Jackson (25) Brynden Trawick (41)

Pro Bowl All-Pro

GM: Jon Robinson; Head Coach: Mike Mularkey

Asst. Coaches: Dick LeBeau (asst. HC/def. coord.), Terry Robiskie (off. coord.), Craig Aukerman (asst. ST), Brandon Blaney (def. asst.), Sylvester Croom (RB), Nick Eason (DL), Russ Grimm (OL), Steve Hoffman (ST), Frisman Jackson (WR), Steve Jackson (asst. secondary), Tom Kanavy (asst. strength and cond.), Jason Michael (QB), Taylor Porter (strength and cond. asst.), Arthur Smith (TE), Lou Spanos (LB), Luke Steckel (asst. WR), Mike Sullivan (asst. OL), Deshea Townsend (secondary), Steve Watterson (asst. HC/ strength and cond.), Keith Willis (asst. DL)

# AMERICAN FOOTBALL CONFERENCE STANDINGS

AFC EAST	w	L	Т	Pct
New England	13	3	0	.813
* Buffalo	9	7	0	.563
Miami	6	10	0	.375
New York Jets	5	11	0	.313
AFC NORTH	W	L	Т	Pct
Pittsburgh	13	3	0	.813
Baltimore	9	7	0	.563
Cincinnati	7	9	0	.438
Cleveland	0	16	0	.000
AFC SOUTH	W	L	Т	Pct
Jacksonville	10	6	0	.625
* Tennessee	9	7	0	.563
Indianapolis	4	12	0	.250
Houston	4	12	0	.250
AFC WEST	W	L	Т	Pct
Kansas City	10	6	0	.625
Los Angeles Chargers	9	7	0	.563
Oakland	6	10	0	.375
Denver	5	11		313

## NATIONAL FOOTBALL CONFERENCE STANDINGS

NFC EAST Philadelphia Dallas	<b>W</b> 13 9	<b>L</b> 3 7	<b>T</b> 0	Pct .813 .563
Washington	7	9	0	.438
New York Giants	3	13	0	.188
NFC NORTH	w	Ī	Ť	Pct
Minnesota	13	3	0	.813
Detroit	9	7	0	.563
Green Bay	7	9	0	.438
Chicago	5	11	0	.313
NFC SOUTH	W	L	Т	Pct
New Orleans	11	5	0	.688
* Carolina	11	5	0	.688
* Atlanta	10	6	0	.625
Tampa Bay	5	11	0	.313
NFC WEST	W	L	Т	Pct
Los Angeles Rams	11	5	0	.688
Seattle	9	7	0	.563
Arizona	8	8	0	.500
San Francisco	6	10	0	.375
* Wild Card for Playof	fs			

# 2016 SEASON (9-7 REGULAR SEASON, O-O PLAYOFFS) · 2ND PLACE AFC SOUTH

DATE	OPPONENT	SCORE	W/L	ATT
Sep. 11	MINNESOTA	16-25	L	63,816
Sep. 18	at Detroit	16-15	W	58,466
Sep. 25	OAKLAND	10-17	L	62,370
Oct. 2	at Houston	20-27	L	71,815
Oct. 9	at Miami	30-17	W	64,425
Oct. 16	CLEVELAND	28-26	W	60,897
Oct. 23	INDIANAPOLIS	26-34	L	65,470
Oct. 27	JACKSONVILLE	36-22	W	61,619
Nov. 6	at San Diego	35-43	L	52,281
Nov. 13	GREEN BAY	47-25	W	69,116
Nov. 20	at Indianapolis	17-24	L	65,048
Nov. 27	at Chicago	27-21	W	59,494
Dec. 11	DENVER	13-10	W	68,780
Dec. 18	at Kansas City	19-17	W	68,084
Dec. 24	at Jacksonville	17-38	L	59,621
Jan. 1	HOUSTON	24-17	W	65,205

		TIT	ANS		OPP
Total First Downs			322		324
Rushing			115		70
Passing			175		227
Penalty			32		27
3rd Down: Made/Att			/217		77/210
3rd Down Pct.			46.1		36.7
4th Down: Made/Att			4/11		12/22
4th Down Pct.			36.4		54.5
Possession Avg.			0:32		29:28
Total Net Yards		5	728		5720
Avg. Per Game			58.0		357.5
Total Plays		1	8001		1031
Avg. Per Play			5.7		5.5
Net Yards Rushing		2	2187		1413
Avg. Per Game		1	36.7		88.3
Total Rushes			476		356
Net Yards Passing		3	3541		4307
Avg. Per Game		2	21.3		269.2
Sacked/Yards Lost		28	/179		40/278
Gross Yards		3	3720		4585
Att./Completions		504	/307	6	35/388
Completion Pct.			60.9		61.1
Had Intercepted			11		12
Punts/Average		77/	44.2		72/46.7
Net Punting Avg.		77/	38.6		72/40.9
Penalties/Yards		110/1	012	13	37/1191
Fumbles/Ball Lost			17/7		12/6
Touchdowns			46		43
Rushing			16		10
Passing			29		25
Returns			1		8
BY PERIODS 1	2	3	4	ОТ	PTS

Team		77	149	5	9 9	6	0	381
Opponents		97	95	7	5 11	1	0	378
SCORING	TD	RU	PA	RT	PAT	FG	s	TP
Succop	0	0	0	0	39/41	22/24	0	105
Murray	12	9	3	0			0	72
Matthews	9	0	9	0			0	54
Walker	7	0	7	0			0	42
Henry	5	5	0	0			0	30
Wright	3	0	3	0			0	18
Fasano	2	0	2	0			0	12
An. Johnson	2	0	2	0			0	12
Mariota	2	2	0	0			0	12
Sharpe	2	0	2	0			0	12
D. Jones	1	0	0	1			0	6
Lewan	1	0	1	0			0	6
Team	46	16	29	1	39/41	22/24	0	381
Opponents	43	10	25	8	35/40	27/32	1	378

2-Pt Conversions: TM 0-5, OPP 1-3

FUM/Lost: Mariota 9/5, Murray 3/1, Mariani 2/0, Cassel 1/0, Matthews 1/1, Walker 1/0

RUSHING	No	Yds	Avg	Lg	TD
Murray	293	1287	4.4	75t	9
Henry	110	490	4.5	22	5
Mariota	60	349	5.8	41	2
Andrews	2	15	7.5	9	0
Mariani	1	15	15.0	15	0
Wright	1	15	15.0	15	0
Walker	2	11	5.5	8	0
Cassel	4	3	8.0	3	0
Fowler	1	3	3.0	3	0
Sharpe	1	1	1.0	1	0
Blake	1	-2	-2.0	-2	0
Team	476	2187	4.6	75t	16
Opponents	356	1413	4.0	68t	10

RECEIVING	No	Yds	Avg	Lg	TD
Matthews	65	945	14.5	60	9
Walker	65	800	12.3	47	7
Murray	53	377	7.1	35	3
Sharpe	41	522	12.7	34t	2
Wright	29	416	14.3	48t	3
Douglas	15	210	14.0	35	0
Henry	13	137	10.5	29	0
An. Johnson	9	85	9.4	20	2
Fasano	8	83	10.4	17	2
Supernaw	4	62	15.5	30	0
Amaro	3	59	19.7	26	0
Fowler	1	14	14.0	14	0
Lewan	1	10	10.0	10t	1
Team	307	3720	12.1	60	29
Opponents	388	4585	11.8	58	25
• •					
INTERCEPTIONS	No	Yds	Avg	Lg	TD
_					

INTERCEPTIONS	No	Yds	Avg	Lg	TD
Cox	3	3	1.0	3	0
McCain	2	33	16.5	33	0
McCourty	2	7	3.5	6	0
Woodyard	1	21	21.0	21	0
Stafford	1	4	4.0	4	0
Searcy	1	0	0.0	0	0
Sims	1	0	0.0	0	0
Williamson	1	0	0.0	0	0
Team	12	68	5.7	33	0
Opponents	11	203	18.5	77t	3

PUNTING	No	Yds	Avg	Net	TB	In	Lg	В
Kern	77	3402	44.2	38.6	4	32	71	0
Team	77	3402	44.2	38.6	4	32	71	0
Opponents	72	3360	46.7	40.9	9	22	72	0

PUNT RETURNS	No	FC	Yds	Avg	Lg	TD
Mariani	29	22	235	8.1	18	0
Blake	1	0	1	1.0	1	0
Team	30	22	236	7.9	18	0
Opponents	36	27	347	9.6	74t	2
KICKOFF RETUI	RNS	No	Yds	Avg	Lg	TD
Mariani		26	560	21.5	37	0
Andrews		4	37	9.3	17	0
Wright		3	32	10.7	15	0
Team		33	629	19.1	37	0

Opponents	21	462	22.0	61	0
FIELD GOALS	1-19	20-29	30-39	40-49	50+
Succop	1/1	4/4	6/6	8/8	3/5
Team	1/1	4/4	6/6	8/8	3/5
Opponents	0/0	7/7	9/10	6/9	5/6

TEAM/Succop: (28G) (51N,46G) (34G) (48G,26G) (40G) (58N) (48G,44G) (32G,22G,33G) () (51G,23G) (47G) (19G,31G) (53G,41G) (39G,53G) (42G) (35G)

**OPP:** (37N,56N,50G,33G,45G,30G) (42G,27G) (52G) (53G,48N,45G) (24G) (45G,37G) (28G,33G) () (32G,23G, 36G) (29G,38G) (42N,49G) () (34G) (34G) (29G,48G,56G,50G) (45N,26G)

# SACKS

Orakpo 10.5, Morgan 9, Casey 5, Spence 3, Williamson 2, Woodyard 2, D. Jones 1.5, Klug 1.5, Byard 1, Dodd 1, Stafford 1, Wallace 1, (team) 1, Au. Johnson 0.5

Titans 40, Opponents 28

**TACKLES (Solo-Assists-Total)**Williamson (76-73-149), Woodyard (52-36-88), Spence (41-36-77), McCourty (56-8-64), Byard (42-21-63), Stafford (42-16-58), Orakpo (40-15-55), Searcy (39-12-51), Casey (38-13-51), Morgan (29-21-50), R. Johnson (33-15-48), McCain (37-7-44), Blake gan (29-21-50), K. Johnson (33-15-48), McCalli (37-1-44), Blake (32-5-37), Cox (33-3-36), Jones (18-11-29), Klug (14-11-25), Sims (17-1-18), Woods (11-6-17), Bass (8-8-16), Au. Johnson (13-2-15), Wallace (9-6-15), Blackson (7-7-14), Dodd (6-3-9), Palmer (2-0-2), An. Woods (2-0-2), Abdesmad (1-0-1), Reed (1-0-17), Reed ( 0-1), Team (1-0-1) Team Totals: 700-336-1.036

## **USUAL STARTING LINEUP** OFFENSE

WR Rishard Matthews (18) ΤE Delanie Walker (82) LT Taylor Lewan (77) LG Quinton Spain (67) Ben Jones (60) RG Josh Kline (64) RT TE Jack Conklin (78) Anthony Fasano (80) WR Tajaé Sharpe (19) QB Marcus Mariota (8) RB DeMarco Murray (29)

DaQuan Jones (90)

## DEFENSE

DE

NT Al Woods (96) Jurrell Casey (99) DT Derrick Morgan (91)/David Bass (51) OLB Wesley Woodyard (59)/Sean Spence (55)

II B Avery Williamson (54) Brian Orakpo (98) OLB Jason McCourty (30) SS Da'Norris Searcy (21)

FS Rashad Johnson (25)/Kevin Byard (31)/Daimion Stafford (24)

СВ Brice McCain (23)/Perrish Cox (20)

## **SPECIALISTS**

AFC FACT

Ryan Succop (4) Brett Kern (6) KR/PR Marc Mariani (87)

Pro Bowl All-Pro

GM: Jon Robinson; Head Coach: Mike Mularkey

Asst. Coaches: Dick LeBeau (asst. HC/def. coord.), Terry Robiskie (off. coord.), Bobby April (ST coord.\*), Brandon Blaney (def. asst.), Bob Bratkowski (WR), Sylvester Croom (RB), Nick Eason (DL), Russ Grimm (OL), Steve Hoffman (ST asst.\*), Steve Jackson (asst. secondary), Jason Michael (QB), Arthur Smith (TE), Lou Spanos (LB), Luke Steckel (off. asst.), Mike Sullivan (asst. OL), Deshea Townsend (secondary), Jason Tucker (asst. WR), Steve Watterson (asst. HC/strength and cond.), Keith Willis (asst. DL)

\* April - special teams coordinator first four games; Hoffman - special teams assistant first four games, special teams coordinator final 12 games

## AMERICAN FOOTBALL CONFERENCE STANDINGS

AFC EAST	w	L	T	Pct
New England	14	2	0	.875
* Miami	10	6	0	.625
Buffalo	7	9	0	.438
New York Jets	5	11	0	.313
AFC NORTH	W	L	Т	Pct
Pittsburgh	11	5	0	.688
Baltimore	8	8	0	.500
Cincinnati	6	9	1	.406
Cleveland	1	15	0	.063
AFC SOUTH	W	L	Т	Pct
Houston	9	7	0	.563
Tennessee	9	7	0	.563
Indianapolis	8	8	0	.500
Jacksonville	3	13	0	.188
AFC WEST	W	L	Т	Pct
Kansas City	12	4	0	.750
* Oakland	12	4	0	.750
Denver	9	7	0	.563
San Diego	5	11	0	.313

## NATIONAL FOOTBALL CONFERENCE STANDINGS

PASSING	Att	Cmp	Pct	Yards	Yds/Att	TD	Int	Lg	Sk/Yds	Rating
Mariota	451	276	3426	61.2	7.60	26	9	60	23/156	95.6
Cassel	51	30	284	58.8	5.57	2	2	50	5/23	71.0
Murray	2	1	10	50.0	5.00	1	0	10t	0/0	104.2
Team	504	307	3720	60.9	7.38	29	11	60	28/179	93.7
Opponents	635	388	4585	61.1	7.22	25	12	58	40/278	88.3

## **2015 SEASON** (3 TH PLACE AFC SOUTH

DATE	OPPONENT	SCORE	W/L	ATT				
Sep. 13	at Tampa Bay	W	42-14	63,945				
Sep. 20	at Cleveland	L	14-28	67,431				
Sep. 27	INDIANAPOLIS	L	33-35	65,920				
Oct. 11	BUFFALO	L	13-14	65,670				
Oct. 18	MIAMI	L	10-38	62,342				
Oct. 25	ATLANTA	L	7-10	63,329				
Nov. 1	at Houston	L	6-20	71,630				
Nov. 8	at New Orleans	W	34-28*	73,075				
Nov. 15	CAROLINA	L	10-27	63,591				
Nov. 19	at Jacksonville	L	13-19	60,121				
Nov. 29	OAKLAND	L	21-24	58,075				
Dec. 6	JACKSONVILLE	W	42-39	57,355				
Dec. 13	at New York Jets	L	8-30	78,160				
Dec. 20	at New England	L	16-33	66,829				
Dec. 27	HOUSTON	L	6-34	62,153				
Jan. 3	at Indianapolis	L	24-30	65,733				
* Overtime								
TITANS								
Total First [	lowns	2	98	317				

	TITANS	OPP
Total First Downs	298	317
Rushing	66	101
Passing	195	192
Penalty	37	24
3rd Down: Made/Att	64/201	92/216
3rd Down Pct.	31.8	42.6
4th Down: Made/Att	7/15	4/12
4th Down Pct.	46.7	33.3
Possession Avg.	29:25	30:35
Total Net Yards	4988	5475
Avg. Per Game	311.8	342.2
Total Plays	976	1003
Avg. Per Play	5.1	5.5
Net Yards Rushing	1485	1797
Avg. Per Game	92.8	112.3
Total Rushes	371	462
Net Yards Passing	3503	3678
Avg. Per Game	218.9	229.9
Sacked/Yards Lost	54/390	39/271
Gross Yards	3893	3949
Att./Completions	551/342	502/319
Completion Pct.	62.1	63.5
Had Intercepted	17	11
Punts/Average	88/47.4	74/48.2
Net Punting Avg.	88/40.3	74/43.0
Penalties/Yards	93/779	112/982
Fumbles/Ball Lost	25/16	16/8
Touchdowns	37	51
Rushing	10	11
Passing	25	34
Returns	2	6
DV DEDICOS 4		OT DTO

<b>BY PERIODS</b>		1	2			4 01	Γ	PTS
Team		67	71	-	4 7		6	299
Opponents		96	127	7	5 12	5 (	)	423
SCORING	TD	RU	PA	RT	PAT	FG	S	TP
Succop	0	0	0	0	29/31	14/16	0	71
Walker	6	0	6	0			0	38
Green-Beckha	am 4	0	4	0			0	26
Andrews	3	3	0	0			0	18
Mariota	3	2	1	0			0	18
Wright	3	0	3	0			0	18
McCluster	2	1	1	0			0	14
Douglas	2	0	2	0			0	12
Fasano	2	0	2	0			0	12
Fowler	2	1	1	0			0	12
Sankey	2	1	1	0			0	12
Stevens	2	0	2	0			0	12
Cobb	1	1	0	0			0	6
Hunter	1	0	1	0			0	6
McBride	1	0	1	0			0	6
Mettenberger	1	1	0	0			0	6
Sensabaugh	1	0	0	1a			0	6
Woodyard	1	0	0	1b			0	6
Team	37	10	25	2	29/31	14/16	0	299
Opponents	51	11	34	6	48/50	23/27	0	423

2-Pt Conversions: Green-Beckham, McCluster, Walker, TM

FUM/Lost: Mariota 10/6, Mettenberger 4/2, Douglas 2/1, McCluster 2/2, Sankey 2/1, West(TM) 2/2, Andrews 1/1, Gallik 1/0, Supernaw 1/1

RUSHING	No	Yds	Avg	Lg	TD
Andrews	143	520	3.6	38	3
Mariota	34	252	7.4	87t	2
McCluster	55	247	4.5	44	1
Sankey	47	193	4.1	16	1
Cobb	52	146	2.8	12	1

Opponents

Cobb		52 146	6 2.8	12	1 Te	am Totals: 69
PASSING	Att	Cmp	Pct	Yards	Yds/Att	TD
Mariota	370	230	62.2	2818	7.62	19
Mettenberger	166	101	60.8	935	5.63	4
Tanney	14	10	71.4	99	7.07	1
Andrews	1	1	100.0	41	41.00	1
Toom	EEA	242	CO 4	2002	7.07	2E

63.5

3949

7.87

3-13 REGULAR	SEA	SON,	0-0	PLAY	(OFFS)	• 41
West		16	51	3.2	12	0
Walker		1	36	36.0	36	0
Wright		5	17	3.4	13	0
Fowler		7	13	1.9	3	1
McBride		1	8	8.0	8	0
Mettenberger		9	8	0.9	5t	1
Douglas		1	-6	-6.0	-6	0
Team		371	1485	4.0	87t	10
Opponents		462	1797	3.9	32	11
RECEIVING		<b>No</b> 94	<b>Yds</b> 1088	<b>Avg</b> 11.6	Lg 61t	<b>TD</b> 6
Walker Douglas		36	411	11.4	51	2
Wright		36	408	11.3	52t	3
Green-Beckham		32	549	17.2	47t	4
McCluster		31	260	8.4	35	1
Fasano		26	289	11.1	33	2
Hunter		22	264	12.0	29	1
Andrews		21	174	8.3	23	0
Sankey		14	139	9.9	30	1
Stevens		12	121	10.1	27	2
Fowler		5	44	8.8	19	1
Coffman		4	42	10.5	16	0
Supernaw		3	32	10.7	16	0
Turzilli		2	25	12.5	18	0
McBride		2	8	4.0	7	1
Mariota		1	41	41.0	41t	1
Cobb		1	-2	-2.0	-2	0
Team Opponents		342 319	3893 3949	11.4 12.4	61t 69t	25 34
INTERCEPTIONS Brown		<b>No</b> 2	Yds 45	22.5	<u>Lg</u> 45	<u>TD</u>
Sensabaugh		2	43	21.0	26t	1
Griffin		1	29	29.0	29	Ó
Cox		i	27	27.0	27	0
Bass		i	8	8.0	8	0
Mount		1	8	8.0	8	0
Searcy		1	5	5.0	5	0
Webb		1	0	0.0	0	0
Williamson		1	0	0.0	0	0
Team		11	164	14.9	45	1
Opponents		17	263	15.5	69t	3
PUNTING No	Yds	Avg	Net	ТВ	In Lg	В
Kern 88	4175	47.4		1	34 61	0
Team 88	4175	47.4		1	34 61	0
Opponents 74	3568	48.2	43.0	4	24 65	0
	No	FC	Yds	Avg	Lg	TD
McCluster	24 11	15 2	217 73	9.0 6.6	37 18	0
Douglas	3	0	73 17	5.7	18	0
Cox Team	38	17	307	8.1	37	<del>0</del>
Opponents	47	23	605	12.9	78t	1
KICKOFF RETURN	IS	No	Yds	Avg	Lg	TD
McCluster		13	285	21.9	32	0
McBride		10	190	19.0	31	0
Sankey		9	192	21.3	34	0
Andrews		33	13	13.0	13 <b>34</b>	0
Team		22	680 599	20.6	34 75	0
Opponents		22	อสล	27.2	13	U
FIELD GOALS			20-29	30-39	40-49	50+
Succop		0/0	3/3	3/3	7/7	1/3
Team		0/0	3/3	3/3	7/7	1/3
Opponents		1/1	6/6	9/9	6/9	1/2

TEAM/Succop: () () (38G,21G) (21G,41G) (37G) () (35G,44G) (51G,29G,55N) (45G) (47G,49G,53N) () () () (49G) () (49G) **OPP:** () () () () (30G) (27G,47N) (38G,24G) (46B) (48G, 19G) (31G,32G,20G,36G) (24G) ()(53N,47G,27G,42G) (43G,48N,38G,42G,32G) (22G,36G) (49G,52G,35G)

Casey 7, Orakpo 7, Woodyard 5, Morgan 4.5, Klug 4, Williamson 3.5, Blackson 2.5, Bass 1.5, Griffin 1, Stafford 1, Tavai 1, Brown 0.5, Searcy 0.5 Titans 39, Opponents 54

TACKLES (Solo-Assists-Total)
Williamson (79-58-137), Woodyard (70-40-110), Griffin (67-34-Williamson (79-58-137), Woodyard (70-40-110), Griffin (67-34-101), Brown (65-33-98), Casey (48-38-86), Jones (45-22-67), Orakpo (44-20-64), Sensabaugh (42-16-58), Searcy (41-13-54), Bass (23-19-42), Morgan (20-14-34), Cox (26-5-31), Woods (14-17-31), Klug (13-13-26), Webb (20-2-22), Stafford (16-4-20), Blackson (10-9-19), Hill (7-12-19), Wreh-Wilson (16-117), McCourty (10-6-16), Riggs (6-0-6), Huff (5-1-6), Pitoitua (2-2-4), Tavai (2-1-3), Martin (1-2-3), Johnson (1-1-2), Mount (0-1-1)

	.					
Yards	Yds/Att	TD	Int	Lg	Sk/Yds	Rating
2818	7.62	19	10	61t	38/258	91.5
935	5.63	4	7	57t	13/98	66.7
99	7.07	1	0	29	3/34	114.9
41	41.00	1	0	41t	0/0	158.3
3903	7.07	25	17	61+	54/200	95.5

## **USUAL STARTING LINEUP**

## **OFFENSE** Harry Douglas (83) WR

Delanie Walker (82) ΤE Taylor Lewan (77)
Byron Bell (76)/Quinton Spain (60) LG Brian Schwenke (62)/Andy Gallik (69) RG Chance Warmack (70)
Jeremiah Poutasi (73)/Byron Bell (76) RT Craig Stevens (88)/Anthony Fasano (80) ΤE WR Kendall Wright (13) QB Marcus Mariota (8) RB Antonio Andrews (26)

## **DEFENSE**

DE DaQuan Jones (90) Al Woods (96)/Sammie Hill (94) Jurrell Casey (99) Derrick Morgan (91)/David Bass (51) DT OLB Wesley Woodyard (59) Avery Williamson (54) Brian Orakpo (98) Perrish Cox (29) ILB

OLB SS FS Da'Norris Searcy (21) Michael Griffin (33) Coty Sensabaugh (24)

## SPECIALISTS

Ryan Succop (8) Brett Kern (6) KR/PR Dexter McCluster (22)

Pro Bowl All-Pro

GM: Ruston Webster: Head Coach: Ken Whisenhunt (first seven games), Mike Mularkey (final nine games)

Asst. Coaches: Dick LeBeau (asst. HC/def.), Ray Horton (def. coord.), Jason Michael (off. coord.), Steve Watterson (strength and cond.), Bob Bostad (OL), Steve Brown (asst. secondary), Louie Cioffi (secondary), Sylvester Croom (RB), Nick Eason (asst. DL), Steve Hoffman (ST asst.), Shawn Jefferson (WR), Nate Kaczor (ST), Cannon Matthews (qual. ctl. coord. - def.), John McNulty (QB), Mike Mularkey (TE\*), Arthur Smith (asst. TE\*), Giff Smith (DL), Lou Spanos (LB), Luke Steckel (off. asst.), Mike Sullivan (asst. OL), Jason Tucker (asst. WR)

\* Mularkey - tight ends coach first seven games, head coach final nine games; Smith - assistant tight ends coach first seven games, tight ends coach final nine games

## AMERICAN FOOTBALL CONFERENCE STANDINGS

AFC EAST	W	L	Т	Pct
New England	12	4	0	.750
New York Jets	10	6	0	.625
Buffalo	8	8	0	.500
Miami	6	10	0	.375
AFC NORTH	W	L	Т	Pct
Cincinnati	12	4	0	.750
* Pittsburgh	10	6	0	.625
Baltimore	5	11	0	.313
Cleveland	3	13	0	.188
AFC SOUTH	W	L	Т	Pct
Houston	9	7	0	.563
Indianapolis	8	8	0	.500
Jacksonville	5	11	0	.313
Tennessee	3	13	0	.188
AFC WEST	W	L	Т	Pct
Denver	12	4	0	.750
* Kansas City	11	5	0	.688
Oakland	7	9	0	.438
San Diego	1	12	Λ	2508

## NATIONAL FOOTBALL CONFERENCE STANDINGS

Pct

w

Washington	9	7	0	.563
Philadelphia	7	9	0	.438
New York Giants	6	10	0	.375
Dallas	4	12	0	.250
NFC NORTH	W	L	Т	Pct
Minnesota	11	5	0	.688
* Green Bay	10	6	0	.625
Detroit	7	9	0	.438
Chicago	6	10	0	.375
NFC SOUTH	W	L	Т	Pct
Carolina	15	1	0	.938
Atlanta	8	8	0	.500
New Orleans	7	9	0	.438
Tampa Bay	6	10	0	.375
NFC WEST	W	L	Т	Pct
Arizona	13	3	0	.813
* Seattle	10	6	0	.625
St. Louis	7	9	0	.438
San Francisco	5	11	0	.3135

\* Wild Card for Playoffs

NFC EAST

69t

39/271

101.3

# 2014 SEASON (2-14 REGULAR SEASON, O-O PLAYOFFS) · 4TH PLACE AFC SOUTH

DATE	OBB	ONEN	т.	800	ODE	VA//I		ATT	
DATE		ONEN			ORE 6-10	W/L W		<b>ATT</b> 3,569	
Sep. 7		nsas (	Jily						
Sep. 14	DALL		4:		0-26	L		9,143	
Sep. 21		ncinna			7-33	L		6,743	
Sep. 28		lianap			7-41	L		4,757	
Oct. 5		/ELAN			8-29	L		9,143	
Oct. 12		(SON)			6-14	W		9,143	
Oct. 19		shing			7-19	L		5,227	
Oct. 26		STON			6-30	L		9,143	
Nov. 9		Itimore			7-21	L		0,914	
Nov. 17		SBUR			4-27	L		9,143	
Nov. 23		iladelp	ohia		4-43	L	69	9,596	
Nov. 30	at Ho	uston		2	1-45	L	7	1,714	
Dec. 7			K GIANT	S	7-36	L	69	9,143	
Dec. 14	NEW	YORI	< JETS	1	1-16	L	69	9,143	
Dec. 18	at Ja	ckson	ville	1:	3-21	L	6	1,202	
Dec. 28	INDIA	NAP	OLIS	1	0-27	L		9,143	
					TITANS	;		OPP	
Total First D	owns				258			357	
Rushing					75			119	
Passing					159			211	
Penalty					24			27	
3rd Dow	n· Ma	da/Δtt			59/196		Q.	4/227	
3rd Dow		40// 111			30.1		0	41.4	
4th Dow		do/A++			6/17			5/11	
4th Dow		Je/All			35.3			45.5	
Possession					27:31			45.5 3 <b>2:29</b>	
							•		
Total Net Ya				4859 5968					
Avg. Per		е			303.7		,	373.0	
Total Pla					919			1099	
Avg. Per				5.3 5.4					
Net Yards R				1447 2195					
Avg. Per		е		90.4 137.2					
Total Ru					356	6		515	
Net Yards Pa	assing	9			3412	<u> </u>		3773	
Avg. Per	Gam	е			213.3	3	- :	235.8	
Sacked/	Yards	Lost			50/326	6	39	9/222	
Gross Ya	ards				3738	3		3995	
Att./Com	pletio	ns		513/299 545/347					
Complet					58.3 63.7				
Had Inte					16	3		12	
Punts/Avera					89/46.3		73	/46.0	
Net Punting					89/40.8			/41.2	
Penalties/Ya					111/961			3/731	
Fumbles/Ba					23/10		•	7/4	
Touchdown					25/10			48	
Rushing					-6			17	
Passing					20			28	
Returns					20			3	
ixetuiris						-		3	
DV DEDIOD		1	2			4 01	-	PTS	
BY PERIOD: Team		40	94	73	3 4	4 O	0	254	
		105	110	97			0	438	
Opponents		105	110	91	12	0 (	J	430	
SCOPING	TD	RU	PA	RT	PAT	FG	s	TP	
SCORING					27/27	19/22		84	
Succop	0	0	0	0	21121	19/22	0		
Wright	6 4	0	6 4	0			0	36 24	
Walker		0	3						
Hunter	3	0		0			0	18	
Greene	2	2	0	0			0	12	
Sankey	2	2	0	0			0	12	
L. Washingto	n 2	0	2	0			0	12	

Team		40	94	7	3 4	7	0	254
Opponents		105	110	9	7 12	6	0	438
SCORING	TD	RU	PA	RT	PAT	FG	s	TP
	0	0	0	0	27/27	19/22	0	84
Succop		-	-	-	21121	19/22		
Wright	6	0	6	0			0	36
Walker	4	0	4	0			0	24
Hunter	3	0	3	0			0	18
Greene	2	2	0	0			0	12
Sankey	2	2	0	0			0	12
L. Washington	2	0	2	0			0	12
N. Washington	1 2	0	2	0			0	12
Battle	1	1	0	0			0	6
Coffman	1	0	1	0			0	6
Hagan	1	0	1	0			0	6
Huff	1	0	0	1b			0	6
Locker	1	1	0	0			0	6
McCluster	1	0	1	0			0	6
McCourty	1	0	0	1a			0	6
Team	28	6	20	2	27/27	19/22	1	254
Opponents	48	17	28	3	47/47	33/39	2	438

2-Pt Conversions: TM 0-1, OPP 0-1

FUM/Lost: Mettenberger 4/2, Locker 3/1, L. Washington 3/1, Whitehurst 3/0, Sankey 2/2, Spencer 2/0, Walker 2/0, Greene 1/1, McCluster 1/1, Schwenke 1/1, Wright 1/1

RUSHING	No	Yds	Avg	Lg	TD
Sankey	152	569	3.7	22	2
Greene	94	392	4.2	52	2
Locker	22	142	6.5	29	1
McCluster	40	131	3.3	16	0
Whitehurst	20	90	4.5	23	0
L. Washington	13	57	4.4	16	0
Wright	4	54	13.5	38	0
Battle	5	9	1.8	5	1
Mettenberger	5	4	8.0	8	0

3							,			
PASSING	Att	Cmp	Pct	Yards	Yds/Att	TD	Int	Lg	Sk/Yds	Rating
Whitehurst	185	105	56.8	1,236	7.17	7	2	75t	18/103	87.4
Mettenberger	179	107	59.8	1,412	7.89	8	7	80t	18/138	83.4
Locker	146	86	58.9	993	6.80	5	7	61t	14/85	70.9
Palmer	3	1	33.3	7	2.33	0	0	7	0/0	42.4
Team	513	299	58.3	3,738	7.29	20	16	80t	50/326	81.0
Opponents	545	347	63.7	3,995	7.33	28	12	80	39/222	93.6

2-14 REGULA	R SEA	SUN,	0-0	PLA	(OFFS)	• 4T
Palmer		1	-1	-1.0	-1	0
Team		356	1447	4.1	52	<u>6</u>
Opponents		515	2195	4.1	62t	17
Орронента		313	2133	4.5	021	"
RECEIVING		No	Yds	Avg	Lg	TD
Walker		63	890	14.1	68	4
Wright		57	715	12.5	48	6
N. Washington		40	647	16.2	80t	2
Hunter		28	498	17.8	75t	3
McCluster		26	197	7.6	25	1
L. Washington		22	159	7.2	25	2
Hagan		19	254	13.4	38t	1
Sankey		18	133	7.4	18	0
Coffman		6	64	10.7	18	1
Durham		6	54	9.0	14	0
Battle		5	28	5.6	12	0
Stevens		2	26	13.0	20	0
Thompson		2	24	12.0	13	0
Andrews		2	11	5.5	6	0
Greene		1	13	13.0	13	0
Klug		1	9	9.0	9	0
Schwenke		1	6	6.0	6	0
Whitehurst		0	10		10	0
Team		299	3738	12.5	80t	20
Opponents		347	3995	11.5	80	28
INTERCEPTIONS		No	Yds	Avg	Lg	TD
McCourty		3	0	0.0	0	0
Woodyard		2	20	10.0	13	0
Griffin		2	12	6.0	12	0
Wreh-Wilson		1	34	34.0	34	0
Stafford		1	33	33.0	33	0
Huff		1	23	23.0	23t	1
Ghee		1	0	0.0	0	0
Wilson		1	Ö	0.0	0	0
Team		12	122	10.2	34	1
Opponents		16	214	13.4	67	1
PUNTING No		Avg		<b>TB</b> 7	In Lg 28 79	<u>B</u>
Kern         88           Team         89		46.8 <b>46.3</b>		7	28 79 <b>28 79</b>	1
Opponents 73		46.0		7	26 69	0
Opponents 73	3330	40.0	41.2	,	20 03	U
<b>PUNT RETURNS</b>	No	FC	Yds	Avg	Lg	TD
McCluster	22	14	155	7.0	48	0
L. Washington	7	4	47	6.7	10	0
Griffin	1	0	5	5.0	5	0
Team	30	18	207	6.9	48	0
0						
Opponents	43	25	350	8.1	30	0
• •						
KICKOFF RETUR		No	Yds	Avg	Lg	TD
KICKOFF RETUR		<b>No</b> 31	<b>Yds</b> 738	Avg 23.8	<b>Lg</b> 52	<b>TD</b> 0
KICKOFF RETUR L. Washington Sankey		No 31 7	<b>Yds</b> 738 198	Avg 23.8 28.3	<b>Lg</b> 52 42	<b>TD</b> 0 0
KICKOFF RETUR L. Washington Sankey Andrews		No 31 7 5	<b>Yds</b> 738 198 110	Avg 23.8 28.3 22.0	<b>Lg</b> 52 42 27	<b>TD</b> 0 0 0 0
KICKOFF RETUR L. Washington Sankey Andrews Battle		No 31 7 5 2	<b>Yds</b> 738 198 110 43	Avg 23.8 28.3 22.0 21.5	<b>Lg</b> 52 42 27 22	TD 0 0 0 0
KICKOFF RETUR L. Washington Sankey Andrews Battle Klug		No 31 7 5 2 2	738 198 110 43 32	23.8 28.3 22.0 21.5 16.0	52 42 27 22 20	TD 0 0 0 0
KICKOFF RETUR L. Washington Sankey Andrews Battle Klug Martin		No 31 7 5 2 2	738 198 110 43 32 0	23.8 28.3 22.0 21.5 16.0 0.0	<b>Lg</b> 52 42 27 22 20 0	TD 0 0 0 0 0
KICKOFF RETUR L. Washington Sankey Andrews Battle Klug Martin Team		No 31 7 5 2 2 1	Yds 738 198 110 43 32 0	23.8 28.3 22.0 21.5 16.0 0.0	Lg 52 42 27 22 20 0	TD 0 0 0 0 0 0
KICKOFF RETUR L. Washington Sankey Andrews Battle Klug Martin		No 31 7 5 2 2	738 198 110 43 32 0	23.8 28.3 22.0 21.5 16.0 0.0	<b>Lg</b> 52 42 27 22 20 0	TD 0 0 0 0 0
KICKOFF RETUR L. Washington Sankey Andrews Battle Klug Martin Team Opponents	INS	No 31 7 5 2 2 1 48 31	Yds 738 198 110 43 32 0 1121 855	23.8 28.3 22.0 21.5 16.0 0.0 23.4 27.6	Lg 52 42 27 22 20 0 52 107t	TD 0 0 0 0 0 0 0
KICKOFF RETUR L. Washington Sankey Andrews Battle Klug Martin Team Opponents FIELD GOALS	INS	No 31 7 5 2 2 1 48 31	Yds 738 198 110 43 32 0 1121 855	23.8 28.3 22.0 21.5 16.0 0.0 23.4 27.6	Lg 52 42 27 22 20 0 52 107t	TD 0 0 0 0 0 0 0 0
KICKOFF RETUR L. Washington Sankey Andrews Battle Klug Martin Team Opponents FIELD GOALS Succop	INS	No 31 7 5 2 2 1 48 31	7ds 738 198 110 43 32 0 1121 855	23.8 28.3 22.0 21.5 16.0 0.0 23.4 27.6 30-39	Lg 52 42 27 22 20 0 52 107t 40-49	TD 0 0 0 0 0 0 0 1 50+
KICKOFF RETUR L. Washington Sankey Andrews Battle Klug Martin Team Opponents FIELD GOALS Succop Team	INS	No 31 7 5 2 2 1 48 31 1-19 0/0 0/0	738 198 110 43 32 0 1121 855 20-29 5/5 5/5	23.8 28.3 22.0 21.5 16.0 0.0 23.4 27.6 30-39 7/7	Lg 52 42 27 22 20 0 52 107t 40-49 5/8 5/8	TD 0 0 0 0 0 0 0 1 50+ 2/2 2/2
KICKOFF RETUR L. Washington Sankey Andrews Battle Klug Martin Team Opponents FIELD GOALS Succop	INS	No 31 7 5 2 2 1 48 31	7ds 738 198 110 43 32 0 1121 855	23.8 28.3 22.0 21.5 16.0 0.0 23.4 27.6 30-39	Lg 52 42 27 22 20 0 52 107t 40-49	TD 0 0 0 0 0 0 0 1 50+

Titans/Succop: (36G,31G,46G,47G) (47G) (40N,44N) (36G) () (25G,21G,42G) (36G) (35G) () (20G) (20G) () (42N) (40G, 33G,51G) (50G,23G) (31G)

**OPP:** (35G,48N) (48G,44G,51G,48G) (29G) (31G,30G) (38G,42G) (55B)(31G,31G,27G,22G) (30G,29G,49G) () (49G,23G) (36G,26G,49N,35G,30G,50G) (37G,43B) (20G,19G,36G,52G,42G) (53N,51G) () (23G,46N,26G)

Morgan 6.5, Casey 5, Griffin 3, Hill 3, Williamson 3, Woodyard 2.5, Klug 2, Phillips TM 2, Pitoitua 2, Wimbley 2, Groves 1, Huff 1, D. Jones 1, Pollard 1, Sensabaugh 1, Stafford 1, Wilson 1, Woods 1

Titans 39, Opponents 50

TACKLES (Solo-Assists-Total)

TACKLES (Solo-Assists-Total)
Woodyard (66-68-134), Griffin (83-32-115), Williamson (55-52-107), Casey (58-28-86), McCourty (77-8-85), Morgan (52-30-82), Wilson (49-16-65), Wreh-Wilson (47-10-57), Hill (30-17-47), Pitoitua (21-24-45), Sensabaugh (37-7-44), Wimbley (18-23-41), Stafford (24-9-33), Klug (21-10-31), Woods (14-17-31), Phillips (14-14-28), Martin (10-18-28), Pollard (22-4-26), Gooden (15-9-24), Caseo (12-7-40), Hill (8-44), Inspect (3-1-40), Phillips (14-14-28), Pollard (22-4-26), Gooden (15-9-40), Caseo (12-7-40), Hill (8-44), Inspect (3-1-40), Phillips (14-14-28), Pollard (22-4-26), Gooden (15-9-40), Phillips (14-14-28), 4), Groves (12-7-19), Huff (8-6-14), Jones (7-6-13), Harris (8-1-9), Moch (3-1-4), Ghee (3-0-3), Brown (1-0-1) Team Totals: 755-417-1,172

USUAL STARTING LINEU	P
----------------------	---

OFFENS	DE
WR	Nate Washington (85)
TE	Delanie Walker (82)
LT	Taylor Lewan (77)
LG	Andy Levitre (67)
С	Brian Schwenke (62)
RG	Chance Warmack (70)

RT Michael Oher (72) Craig Stevens (88)/Brett Brackett (87) Kendall Wright (13) TF

WR Zach Mettenberger (7) RB Bishop Sankey (20)

## DEFENSE

Ropati Pitoitua (92) Sammie Hill (94) Jurrell Casey (99) NT DT OLB Derrick Morgan (91) ILB Wesley Woodyard (59) ILB Avery Williamson (54) Kamerion Wimbley (95) OLB Blidi Wreh-Wilson (25) SS George Wilson (21) Michael Griffin (33) FS Jason McCourty (30) СВ

## SPECIALISTS

Ryan Succop (8) Brett Kern (6) KR/PR Leon Washington (26)

Pro Bowl All-Pro

GM: Ruston Webster; Head Coach: Ken Whisenhunt Asst. Coaches: Ray Horton (def. coord.), Jason Michael (off. coord.), Bob Bostad (off. line), Steve Brown (asst. secondary), Louie Cioffi (secondary), Sylvester Croom (RB), Nick Eason (asst. DL), Steve Hoffman (ST asst.), Shawn Jefferson (WR), Nate Kaczor (ST), Cannon Matthews (qual. ctl. coord. - def.), John McNulty (QB), Mike Mularkey (TE), Kevin Patullo (asst. WR), Arthur Smith (asst. TE), Giff Smith (DL), Lou Spanos (LB), Luke Steckel (off. asst.), Mike Sullivan (asst. OL), Steve Watterson (strength and cond.)

## AMERICAN FOOTBALL CONFERENCE STANDINGS

ALC LAST	**			FUL
New England	12	4	0	.750
Buffalo	9	7	0	.563
Miami	8	8	0	.500
New York Jets	4	12	0	.250
AFC NORTH	W	L	Т	Pct
Pittsburgh	11	5	0	.688
<ul> <li>* Cincinnati</li> </ul>	10	5	1	.656
* Baltimore	10	6	0	.625
Cleveland	7	9	0	.438
AFC SOUTH	W	L	Т	Pct
Indianapolis	11	5	0	.688
Houston	9	7	0	.563
Jacksonville	3	13	0	.188
Tennessee	2	14	0	.125
AFC WEST	W	L	Т	Pct
Denver	12	4	0	.750
Kansas City	9	7	0	.563
San Diego	9	7	0	.563
Oakland	3	13	0	188

# NATIONAL FOOTBALL CONFERENCE STANDINGS

Dallas	12	4	0	.750
Philadelphia	10	6	0	.625
New York Giants	6	10	0	.375
Washington	4	12	0	.250
NFC NORTH	W	L	Т	Pct
Green Bay	12	4	0	.750
* Detroit	11	5	0	.688
Minnesota	7	9	0	.438
Chicago	5	11	0	.313
NFC SOUTH	W	L	Т	Pct
Carolina	7	8	1	.469
New Orleans	7	9	0	.438
Atlanta	6	10	0	.375
Tampa Bay	2	14	0	.125
NFC WEST	W	L	Т	Pct
Seattle	12	4	0	.750
* Arizona	11	5	0	.688
San Francisco	8	8	0	.500
St. Louis	6	10	0	.375

\* Wild Card for Playoffs

NFC EAST

# 2013 SEASON (7-9 REGULAR SEASON, O-O PLAYOFFS) · 2ND PLACE AFC SOUTH

DATE	OPPONENT	SCORE	W/L	ATT
Sep. 8	at Pittsburgh	16-9	W	61,585
Sep. 15	at Houston	24-30*	L	71,718
Sep. 22	SAN DIEGO	20-17	W	69,143
Sep. 29	NEW YORK JETS	38-13	W	69,143
Oct. 6	KANSAS CITY	17-26	L	69,143
Oct. 13	at Seattle	13-20	L	68,127
Oct. 20	SAN FRANCISCO	17-31	L	69,143
Nov. 3	at St. Louis	28-21	W	54,617
Nov. 10	JACKSONVILLE	27-29	L	69,143
Nov. 14	INDIANAPOLIS	27-30	L	69,143
Nov. 24	at Oakland	23-19	W	46,001
Dec. 1	at Indianapolis	14-22	L	65,502
Dec. 8	at Denver	28-51	L	76,554
Dec. 15	ARIZONA	34-37*	L	69,143
Dec. 22	at Jacksonville	20-16	W	60,559
Dec. 29	HOUSTON	16-10	W	69,143
* Overtime				

	TITANS	OPP
Total First Downs	311	329
Rushing	103	108
Passing	172	191
Penalty	36	30
3rd Down: Made/Att	94/227	69/201
3rd Down Pct.	41.4	34.3
4th Down: Made/Att	11/17	7/11
4th Down Pct.	64.7	63.6
Possession Avg.	30:00	30:00
Total Net Yards	5390	5407
Avg. Per Game	336.9	337.9
Total Plays	1032	1027
Avg. Per Play	5.2	5.3
Net Yards Rushing	1894	1795
Avg. Per Game	118.4	112.2
Total Rushes	462	446
Net Yards Passing	3496	3612
Avg. Per Game	218.5	225.8
Sacked/Yards Lost	37/214	36/227
Gross Yards	3710	3839
Att./Completions	533/328	545/344
Completion Pct.	61.5	63.1
Had Intercepted	16	13
Punts/Average	79/42.9	76/45.0
Net Punting Avg.	79/39.7	76/40.0
Penalties/Yards	101/900	95/779
Fumbles/Ball Lost	27/9	24/12
Touchdowns	41	40
Rushing	16	21
Passing	22	15
Returns	3	4
BY DEDICTE 1 2	2 /	OT DTS

BY PERIODS		1	2		3	4 O	T	PTS
Team		71	77	6	5 14	9	0	362
Opponents		76	83	8	8 12	5	9	381
SCORING	TD	RU	PA	RT	PAT	FG	S	TP
Bironas	0	0	0	0	41/41	25/29	0	116
C. Johnson	10	6	4	0			0	60
Walker	6	0	6	0			0	36
Greene	4	4	0	0			0	24
Hunter	4	0	4	0			0	24
Fitzpatrick	3	3	0	0			0	18
N. Washington	3	0	3	0			0	18
Locker	2	2	0	0			0	12
Preston	2	0	2	0			0	12
Wright	2	0	2	0			0	12
Battle	1	1	0	0			0	6
Klug	1	0	0	1b			0	6
McCourty	1	0	0	1c			0	6
Thompson	1	0	1	0			0	6
Verner	1	0	0	1a			0	6
Team	41	16	22	3	41/41	25/29	0	362
Opponents	40	21	15	4	37/38	32/39	3	381

2-Pt Conversions: TM 0-0, OPP 1-1

FUM/Lost: Fitzpatrick 9/2, C. Johnson 3/2, Locker 3/1, Kern 2/0, Williams 2/1, Wright 2/0, Wylie(TM) 2/1, Bailey 1/1, Reynaud(TM) 1/1, Walker 1/0, L. Washington(LG) 1/0, L. Washington(TM) 1/0

RUSHING	No	Yds	Avg	Lg	TD
C. Johnson	279	1077	3.9	30t	6
Greene	77	295	3.8	29	4
Fitzpatrick	43	225	5.2	26	3
Locker	24	155	6.5	39	2
Battle	36	142	3.9	37	1
Kern	2	0	0.0	0	0

PASSING	Att	Cmp	Pct	Yards	Yds/Att	TD	Int	Lg	Sk/Yds	Rating
Fitzpatrick	350	217	62.0	2454	7.01	14	12	77t	21/109	82.0
Locker	183	111	60.7	1256	6.86	8	4	66t	16/105	86.7
Team	533	328	61.5	3710	6.96	22	16	77t	37/214	83.6
Opponents	545	344	63.1	3839	7.04	15	13	55	36/227	83.3

/-9 KEGU	LAR	SEA	sun,	U-U	PLAY	OFF2	J • 2N
Reynaud			1	0	0.0	0	0
Team			462	1894	4.1	39	16
Opponents			446	1795	4.0	60	21
оррононио						•	
RECEIVING			No	Yds	Avg	Lg	TD
Wright			94	1079	11.5	45	2
Walker			60	571	9.5	33	6
N. Washington	n		58	919	15.8	77t	3
C. Johnson			42	345	8.2	66t	4
Hunter			18	354	19.7	57	4
Williams			15	178	11.9	32	0
Britt			11	96	8.7	15	0
Greene			6	39	6.5	28	0
Mooney			6	32	5.3	22	0
Preston			5	37	7.4	10t	2
Battle			4	36	9.0	24	0
Thompson			3	13	4.3	9t	1
Stevens			2	5	2.5	6	0
Shiancoe			2	2	1.0	3	0
Reynaud			1	4	4.0	4	0
Fitzpatrick			1	0	0.0	0	0
Team			328	3710	11.3	77t	22
Opponents			344	3839	11.2	55	15
INTERCEPTION	ONS		No	Yds	Avg	Lg	TD
Verner			5	68	13.6	34	1
Pollard			3	36	12.0	32	0
Ayers			1	5	5.0	5	0
Brown			1	3	3.0	3	0
McCarthy			1	1	1.0	1	0
Griffin			1	0	0.0	0	0
G. Wilson			1	0	0.0	0	0
Team			13	113	8.7	34	1
Opponents			16	132	8.3	35	1
PUNTING	No	Yds	Avg	Net	тв	In L	g B
Kern	78	3386	43.4				33 1
Team	79	3386	42.9				3 1
Opponents	76	3422	45.0			28 6	61 0
PUNT RETUR	2NS	No	FC	Yds	Avg	Lq	TD
Reynaud	0	18	8	135	7.5	35	0
I Washington	1	6	9	78	13.0	33	0

1 Cyllauu	10	0	100	1.5	33	U
L. Washington	6	9	78	13.0	33	0
Williams	4	3	12	3.0	8	0
Wylie	2	0	4	2.0	4	0
Verner	1	0	11	11.0	11	0
Team	31	20	240	7.7	35	0
Opponents	35	25	210	6.0	24	0
KICKOFF RETU	RNS	No	Yds	Avg	Lg	TD
L. Washington LO		17	500	29.4	95	0
L. Washington TN	Λ	16	481	30.1	95	0
Reynaud		15	355	23.7	40	0
Williams		5	123	24.6	37	0
Wylie		5	94	18.8	23	0
Bailey		1	0	0.0	0	0
Battle		1	26	26.0	26	0
Verner		1	17	17.0	17	0
Team		44	1096	24.9	95	0
Opponents		45	1099	24.4	46	0

Opponents	43	1099	24.4	40	U
FIELD GOALS	1-19	20-29	30-39	40-49	50+
Bironas	0/0	10/10	8/9	5/7	2/3
Team	0/0	10/10	8/9	5/7	2/3
Opponents	2/2	6/6	6/8	15/18	3/5

Bironas/Titans: (26G,44G,27G) (48N,47G) (20G,43N,37G) (26G) (22G,32N) (38G,25G) (31G) () (39G,37G) (25G,38G) (33G,22G,23G) () () (45G,50N,24G) (45G,52G) (42G,55G,37G) OPP: () (50N,50N,46N) (44G,38B) (45G,47G) (29G,24G, 33G,48G) (31G,29G) (44G) (44N) (32G,44G) (48G,30G, 50G) (52G,48G,24G,32N,48N,42G) (47G,48G,45G,37G, 49G) (25G,64G,19G) (25G,47G,41G) (36G) (19G)

## SACKS

Casey 10.5, Morgan 6, Brown 4, Pitoitua 4, A. Johnson 3, Wimbley 3, Klug 2, Ayers 1, Fokou 1, Mi. Martin 1, Pollard 0.5

Titans 36, Opponents 37

TACKLES (Solo-Assists-Total)

Pollard (93-49-142), Brown (80-37-117), Griffin (71-35-106), Fokou (67-31-98), Pitoitua (42-49-91), Casey (49-41-90), McCourty (68-9-77), Verner (61-12-73), Ayers (44-12-56), Morgan (31-23-54), McCarthy (35-16-51), Hill (26-14-40), Sensabaugh (29-8-37), A. Johnson (19-16-35), Wilson (25-8-33), Klug (14-12-26), Wimbley (12-12-24), Martin (9-13-22), Edwards (6-4-10), Wreh-Wilson (6-3-9), Gooden (4-3-7), Campbell (3-1-4), Stafford (1-0-1) Team Totals: 795-408-1,203

## **USUAL STARTING LINEUP**

OFFEN	SE
WR	Nate Washington (85)
TE	Craig Stevens (88)
LT	Michael Roos (71)
LG	Andy Levitre (67)
С	Brian Schwenke (62)
RG	Chance Warmack (70)

RT David Stewart (76) TF Delanie Walker (82) Kendall Wright (13) WR

Jake Locker (10)/Ryan Fitzpatrick (4) RB Chris Johnson (28)

## DEFENSE

Derrick Morgan (91) Sammie Hill (94) Jurrell Casey (99) DT DT RE Ropati Pitoitua (92) SLB Akeem Ayers (56) MLB Moise Fokou (53) Zach Brown (55) WLB Jason McCourty (30) RCB Alterraun Verner (20) Bernard Pollard (31) SS Michael Griffin (33) FS

## SPECIALISTS

Rob Bironas (2) Brett Kern (6) KR/PR Leon Washington (26)

Pro Bowl All-Pro

AFC FACT

NEC FAST

GM: Ruston Webster; Head Coach: Mike Munchak Asst. Coaches: Jerry Gray (def. coord.), Dowell Loggains (off. coord.), Steve Watterson (asst. head coach/strength & cond.), Gregg Williams (senior asst./defense), Steve Brown (asst. secondary), Sylvester Croom (RB), Jonathan Gannon (def. asst./qual. ctl.), George Henshaw (TE), Steve Hoffman (ST asst.), Shawn Jefferson (WR), Nate Kaczor (ST), Bruce Matthews (OL), Brett Maxie (secondary), Keith Millard (def. asst./pass rush specialist), Chet Parlavecchio (LB), Dave Ragone (QB), Tracy Rocker (DL), Arthur Smith (OL/TE asst.)

## AMERICAN FOOTBALL CONFERENCE STANDINGS

AFC EAST	VV	L	- 1	PCt
New England	12	4	0	.750
New York Jets	8	8	0	.500
Miami	8	8	0	.500
Buffalo	6	10	0	.375
AFC NORTH	W	L	Т	Pct
Cincinnati	11	5	0	.688
Pittsburgh	8	8	0	.500
Baltimore	8	8	0	.500
Cleveland	4	12	0	.250
AFC SOUTH	W	L	Т	Pct
Indianapolis	11	5	0	.688
Tennessee	7	9	0	.438
Jacksonville	4	12	0	.250
Houston	2	14	0	.125
AFC WEST	W	L	Т	Pct
Denver	13	3	0	.813
* Kansas City	11	5	0	.688
* San Diego	9	7	0	.563
Oakland	4	12	0	.250

# NATIONAL FOOTBALL CONFERENCE STANDINGS

NFC EAST	VV			PUL
Philadelphia	10	6	0	.625
Dallas	8	8	0	.500
New York Giants	7	9	0	.438
Washington	3	13	0	.188
NFC NORTH	W	L	Т	Pct
Green Bay	8	7	1	.531
Chicago	8	8	0	.500
Detroit	7	9	0	.438
Minnesota	5	10	1	.344
NFC SOUTH	W	L	Т	Pct
Carolina	12	4	0	.750
* New Orleans	11	5	0	.688
Atlanta	4	12	0	.250
Tampa Bay	4	12	0	.250
NFC WEST	W	L	Т	Pct
Seattle	13	3	0	.813
* San Francisco	12	4	0	.750
Arizona	10	6	0	.625
St. Louis Rams	7	9	0	.438

## **2012 SEASON** (6) RD PLACE AFC SOUTH

DATE	OPPONENT	SCORE	W/L	ATT
Sep. 9	NEW ENGLAND	13-34	L	69,143
Sep. 16	at San Diego	10-38	L	60,804
Sep. 23	DETROIT	44-41*	W	69,143
Sep. 30	at Houston	14-38	L	71,581
Oct. 7	at Minnesota	7-30	L	57,652
Oct. 11	PITTSBURGH	26-23	W	69,143
Oct. 21	at Buffalo	35-34	W	68,836
Oct. 28	INDIANAPOLIS	13-19*	L	69,143
Nov. 4	CHICAGO	20-51	L	69,143
Nov. 11	at Miami	37-3	W	60,165
Nov. 18	BYE			
Nov. 25	at Jacksonville	19-24	L	63,323
Dec. 2	HOUSTON	10-24	L	69,143
Dec. 9	at Indianapolis	23-27	L	64,688
Dec. 17	NEW YORK JETS	14-10	W	69,143
Dec. 23	at Green Bay	7-55	L	70,508
Dec. 30 * Overtime	JACKSONVILLE	38-20	W	69,143

	TITANS	OPP
Total First Downs	260	358
Rushing	70	122
Passing	166	210
Penalty	24	26
3rd Down: Made/Att	83/217	85/214
3rd Down Pct.	38.2	39.7
4th Down: Made/Att	5/15	6/14
4th Down Pct.	33.3	42.9
Possession Avg.	27:18	32:42
Total Net Yards	5,010	5,999
Avg. Per Game	313.1	374.9
Total Plays	957	1,086
Avg. Per Play	5.2	5.5
Net Yards Rushing	1,687	2,035
Avg. Per Game	105.4	127.2
Total Rushes	378	483
Net Yards Passing	3,323	3,964
Avg. Per Game	207.7	247.8
Sacked/Yards Lost	39/254	39/241
Gross Yards	3,577	4,205
Att./Completions	540/318	564/374
Completion Pct.	58.9	66.3
Had Intercepted	16	19
Punts/Average	83/46.4	70/44.1
Net Punting Avg.	83/40.4	70/36.1
Penalties/Yards	106/847	86/717
Fumbles/Ball Lost	21/12	15/5
Touchdowns	36	55
Rushing	10	16
Passing	17	31
Returns	9	8

<b>BY PERIODS</b>		1	2		3	4 0	T	PTS
Team		72	94	6	6 9	5	3	330
Opponents		155	58	11	6 13	6	6	471
SCORING	TD	RU	PA	RT	PAT	FG	S	TP
Bironas	0	0	0	0	35/35	25/31	0	110
C. Johnson	6	6	0	0			0	36
Britt	4	0	4	0			0	26
Cook	4	0	4	0			0	24
Washington	4	0	4	0			0	24
Wright	4	0	4	0			0	24
Harper	3	3	0	0			0	18
Reynaud	3	0	0	3b			0	18
Brown	2	0	0	2f			0	12
Campbell	1	0	0	1a			0	6
Locker	1	1	0	0			0	6
McCarthy	1	0	0	1d			0	6
Stevens	1	0	1	0			0	6
Verner	1	0	0	1c			0	6
Witherspoon	1	0	0	1e			0	6
Team Defense	0	0	0	0			1	2
Team	36	10	17	9	35/35	25/31	1	330
Opponents	55	16	31	8	52/52	29/31	0	471

2-Pt Conversions: Britt. TM 1-1, OPP 1-2

FUM/Lost: C. Johnson 5/4, Locker 4/4, Hasselbeck 3/1, Britt 2/1, Stevens 2/0, Brown 1/0, Cook 1/1, Reynaud 1/0, Washington 1/0, Wright 1/1

RUSHING	No	Yds	Avg	Lg	TD
C. Johnson	276	1,243	4.5	94t	6
Locker	41	291	7.1	32	1
Hasselbeck	13	38	2.9	16	0
Reynaud	16	33	2.1	11	0
Harper	19	30	1.6	13	3
Mooney	5	19	3.8	8	0

•										
PASSING	Att	Cmp	Pct	Yards	Yds/Att	TD	Int	Lg	Sk/Yds	Rating
Locker	314	177	2,176	56.4	6.93	10	11	71t	25/151	74.0
Hasselbeck	221	138	1,367	62.4	6.19	7	5	37	14/103	81.0
Smith	5	3	34	60.0	6.80	0	0	17	0/0	80.4
Team	540	318	3,577	58.9	6.62	17	16	71t	39/254	76.9
Opponents	564	374	4,205	66.3	7.46	31	19	82t	39/241	92.7

5-10 REGU	LA	R SEA	SON	, 0-0	PLA'	YOFFS	() • 3R
Ringer			2	14	7.0	9	0
Babineaux			1	10	10.0	10	0
Q. Johnson			4	5	1.3	3	0
Wright			1	4	4.0	4	0
Team				1,687	4.5	94t	10
Opponents			483	2,035	4.2	46	16
RECEIVING			No	Yds	Avg	Lg	TD
Wright			64	626	9.8	38	4
Washington			46	746	16.2	71t	4
Britt			45	589	13.1	46	4
Cook			44	523	11.9	61t	4
C. Johnson Williams			36 30	232 324	6.4 10.8	22 27	0
Stevens			23	324 275	12.0	27 46	1
Thompson			6	46	7.7	12	0
Hawkins			5	62	12.4	42	0
Preston			5	59	11.8	21	0
Q. Johnson			5	40	8.0	17	0
Reynaud			5	35	7.0	9	0
Ringer			3	12	4.0	6	0
Harper			1	8	8.0	8	0
Team			318	3,577	11.2	71t	17
Opponents			374	4,205	11.2	82t	31
INTERCEPTION	ONS		No	Yds	Avg	Lg	TD
Griffin			4	59	14.8	33	0
McCourty			4	29	7.3	28	0
Brown			3	156	52.0	79t	2
Verner			2	11	5.5	11	0
McCarthy			1	49	49.0	49t	1
Witherspoon			1	40	40.0	40t	1
Babineaux			1	10	10.0	10	0
Ayers			1 1	2	2.0	2	0
R. Johnson			1	0	2.0	0	0
Afalava Team			19	358	0.0 <b>18.8</b>	79t	4
Opponents			16	260	16.3	63t	4
PUNTING Kern	<b>No</b> 81	3,855	47.6		<b>TB</b> 5		.g B '1 2
Team	83	3,855	46.4		5		1 2
Opponents	70	3,084	44.1		4		7 1
PUNT RETUR	RNS	No	FC	Yds	Avg	Lg	TD
Reynaud		31	17	410	13.2	81t	2
Campbell		0	0	65		65t	1
Team		31	17	475	15.3	81t	3
Opponents		39	15	405	10.4	58	0
KICKOFF RE	TURI	NS	No	Yds	Avg	Lg	TD
Reynaud			53	1,240	23.4	105t	1
Hawkins			7	205	29.3	71	0
			4	4.4	440	4.4	_

Campbell	0	U	65		651	1_
Team	31	17	475	15.3	81t	3
Opponents	39	15	405	10.4	58	0
KICKOFF RETU	IRNS	No	Yds	Avg	Lg	TD
Reynaud		53	1,240	23.4	105t	1
Hawkins		7	205	29.3	71	0
McCourty		1	14	14.0	14	0
Stevens		1	18	18.0	18	0
Witherspoon		1	6	6.0	6	0
Williams		0	6		6	0
Team		63	1,489	23.6	105t	1
Opponents		33	860	26.1	89t	1
FIELD GOALS		1-19	20-29	30-39	40-49	50+
Bironas		0/0	6/6	13/13	5/10	1/2
Team		0/0	6/6	13/13	5/10	1/2
Opponents		0/0	11/11	5/6	9/9	4/5

Bironas/Titans: (28G,24G) (23G) (31G,38G,41N,48N,26G) () () (22G,38G,47G,40G) ()(39G,45N,30G) (39G) (37G,38G, 53G) (38G,42N,40G,39G,33G) (37G)

(386,42N,40G,39G,33G) (37G) (57N,40G,31G,25G) (46B) () (48G) **OPP:** (25G,31G) (26G) (47G,53G,33G,26G) (33G) (42G, 36G,26G) (29G,28G,52G,54N) (31G,42G) (20G,37B,44G) (40G,25G,22G) (40G) (41G) (50G) (53G,40G) (22G) (26G,48G)

## SACKS

Morgan 6.5, Ayers 6, Wimbley 6, Brown 5.5, Klug 3.5, Casey 3, Mi. Martin 3, Wynn 2, Marks 1.5, Griffin 1, Witherspoon 1
Titans 39, Opponents 39

TACKLES (Solo-Assists-Total)

Ayers (79-31-110), Griffin (72-31-103), McCourty (79-14-93), Brown (70-23-93), Babineaux (66-26-92), Casey (38-42-80), Verner (66-12-78), Morgan (35-31-66), Marks (31-32-63), Witherspoon (32-16-48), McCarthy (32-13-45), Mouton (33-9-42), Mike Martin (23-17-40), Shaw (30-8-38), Wimbley (18-20-38), Sensa-baugh (23-4-27), Afalava (13-10-23), Robert Johnson (10-3-13), Diles (8-5-13), Klug (8-4-12), Wynn (6-6-12), Solomon (3-6-9), Campbell (6-0-6), Dawson (3-2-5), DaJohn Harris (1-4-5), Egboh (2-0-2) Team Totals: 787-369-1,156

	USUAL STARTING LINEUP
OFFENSE	

WR	Nate Washington (85)
TE	Jared Cook (89)
LT	Michael Roos (71)
LG	Steve Hutchinson (73)
С	Fernando Velasco (61)
RG	Leroy Harris (64)/Deuce Lutui (72)
RT	David Stewart (76)
TE	Craig Stevens (88)
WR	Kenny Britt (18)
QB	Jake Locker (10)

Chris Johnson (28)

## DEFENSE

RB

LE	Derrick Morgan (91)
DT	Sen'Derrick Marks (94)
DT	Jurrell Casey (99)
RE	Kamerion Wimbley (95)
LLB	Akeem Ayers (56)
MLB	Colin McCarthy (52)/Will Witherspoon (92)
RLB	Zach Brown (55)
LCB	Jason McCourty (30)
RCB	Alterraun Verner (20)
SS	Jordan Babineaux (26)
FS	Michael Griffin (33)

## **SPECIALISTS**

Rob Bironas (2) Brett Kern (6) KR/PR Darius Reynaud (25)

Pro Bowl All-Pro

GM: Ruston Webster; Head Coach: Mike Munchak Asst. Coaches: Jerry Gray (def. coord.), Chris Palmer/ Dowell Loggains\* (off. coord.), Steve Watterson (asst. head coach/strength & cond.), Steve Brown (asst. secondary), Frank Bush (LB), Jonathan Gannon (def. asst./qual. ctl.), Nate Kaczor (asst. off. line), Alan Lowry (ST), Bruce Matthews (OL), Brett Maxie (secondary), Keith Millard (def. asst./pass rush specialist), Chet Parlavecchio (ST asst.), Dave Ragone (WR), Tracy Rocker (DL), Jim Skipper (RB), Arthur Smith (off. asst./qual. ctl.), John Zernhelt (TE)

\* Palmer was offensive coordinator for first 11 games; Loggains was quarterbacks coach/passing game for first 11 games and offensive coordinator for final five games.

AMERICAN FOOT	BALL C	ONFERE	NCE ST	ANDINGS
AFC EAST	W	L	Т	Pct
New England	12	4	0	.750
Miami	7	9	0	.438
New York Jets	6	10	0	.375
Buffalo	6	10	0	.375
AFC NORTH	W	L	Т	Pct
Baltimore	10	6	0	.625
* Cincinnati	10	6	0	.625
Pittsburgh	8	8	0	.500
Cleveland	5	11	0	.313
AFC SOUTH	W	L	Т	Pct
Houston	12	4	0	.750
* Indianapolis	11	5	0	.688
Tennessee	6	10	0	.375

### Jacksonville .125 AFC WEST w Т Pct 0 .813 Denver 13 San Diego .438 Oakland 12 0 250 Kansas City .125

## NATIONAL FOOTBALL CONFERENCE STANDINGS

NFC EAST	w	L	Т	Pct
Washington	10	6	0	.625
New York Giants	9	7	0	.563
Dallas	8	8	0	.500
Philadelphia	4	12	0	.250
NFC NORTH	W	L	Т	Pct
Green Bay	11	5	0	.688
* Minnesota	10	6	0	.625
Chicago	10	6	0	.625
Detroit	4	12	0	.250
NFC SOUTH	W	L	Т	Pct
Atlanta	13	3	0	.813
Carolina	7	9	0	.438
New Orleans	7	9	0	.438
Tampa Bay	7	9	0	.438
NFC WEST	W	L	Т	Pct
San Francisco	11	4	1	.719
* Seattle	11	5	0	.688
St. Louis	7	8	1	.469
Arizona	5	11	0	.313

\* Wild Card for Playoffs

# **2011 SEASON** (9-7 REGULAR SEASON, O-O PLAYOFFS) · 2ND PLACE AFC SOUTH

DATE	OPPONENT	SCORE	W/L	ATT
Sep. 11	at Jacksonville	14-16	L	61,619
Sep. 18	BALTIMORE	26-13	W	69,143
Sep. 25	DENVER	17-14	W	69,143
Oct. 2	at Cleveland	31-13	W	66,240
Oct. 9	at Pittsburgh	17-38	L	63,875
Oct. 16	BYE			
Oct. 23	HOUSTON	7-41	L	69,143
Oct. 30	INDIANAPOLIS	27-10	W	69,143
Nov. 6	CINCINNATI	17-24	L	69,143
Nov. 13	at Carolina	30-3	W	72,409
Nov. 20	at Atlanta	17-23	L	68,164
Nov. 27	TAMPA BAY	23-17	W	69,143
Dec. 4	at Buffalo	23-17	W	56,463
Dec. 11	NEW ORLEANS	17-22	L	69,143
Dec. 18	at Indianapolis	13-27	L	64,271
Dec. 24	JACKSONVILLE	23-17	W	69,143
Jan. 1	at Houston	23-22	W	71,512
* Overtime				
		TITAN	S	OPP

		TITANS	OPP
Total First Downs		281	324
Rushing		71	111
Passing		185	187
Penalty		25	26
3rd Down: Made/Att		80/218	96/236
3rd Down Pct.		36.7	40.7
4th Down: Made/Att		10/14	8/20
4th Down Pct.		71.4	40.0
Possession Avg.		27:52	32:08
Total Net Yards		5361	5682
Avg. Per Game		335.1	355.1
Total Plays		984	1080
Avg. Per Play		5.4	5.3
Net Yards Rushing		1438	2053
Avg. Per Game		89.9	128.3
Total Rushes		376	461
Net Yards Passing		3923	3629
Avg. Per Game		245.2	226.8
Sacked/Yards Lost		24/190	28/180
Gross Yards		4113	3809
Att./Completions		584/353	591/369
Completion Pct.		60.4	62.4
Had Intercepted		14	11
Punts/Average		86/43.6	83/43.7
Net Punting Avg.		86/39.4	83/36.4
Penalties/Yards		104/960	99/812
Fumbles/Ball Lost		17/8	20/12
Touchdowns		34	34
Rushing		8	10
Passing		22	21
Returns		4	3
DV DEDICOS	_	•	OT DT0

BY PERIODS		1	2			4 0		PTS
Team		57	110		7 9		0	325
Opponents		64	79	7	4 10	0	0	317
SCORING	TD	RU	PA	RT	PAT	FG	S	TP
Bironas	0	0	0	0	34/34	29/32	0	121
Washington	8	1	7	0			0	48
Williams	5	0	5	0			0	30
C. Johnson	4	4	0	0			0	24
Britt	3	0	3	0			0	18
Cook	3	0	3	0			0	18
Avery	1	0	1	0			0	6
Babineaux	1	0	0	1a			0	6
Campbell	1	0	0	1d			0	6
D. Graham	1	0	1	0			0	6
Harper	1	1	0	0			0	6
L. Hawkins	1	0	1	0			0	6
Locker	1	1	0	0			0	6
Mariani	1	0	0	1c			0	6
McCourty	1	0	0	1b			0	6
Ringer	1	1	0	0			0	6
Stevens	1	0	1	0			0	6
Team	34	8	22	4	34/34	29/32	0	325
Opponents	34	10	21	3	32/32	27/28	Õ	317

## 2-Pt Conversions: Titans 0-0, Opponents 0-2

FUM/Lost: Hasselbeck 4/1, C. Johnson 3/1, Cook 2/2, Amato 1/0, Britt 1/1, Campbell 1/0, Hall 1/1, Harper 1/1, L. Hawkins 1/0, Mariani 1/0, Ringer 1/1

RUSHING	No	Yds	Avg	Lg	TD
C. Johnson	262	1047	4.0	48t	4
Ringer	59	185	3.1	25	1
Locker	8	56	7.0	17	1
Hasselbeck	20	52	2.6	21	0
Harper	17	44	2.6	12	1

Hall			6	24	4.0	12	)	0
Kern			1	21	21.0	21		0
			2		2.5	3		1
Washington				5				
Mariani			1 270	4	4.0	40		0
Team				1438	3.8	48		8
Opponents			461	2053	4.5	80	t	10
RECEIVING			No	Yds	Ava			TD
			74	1023	13.8	<u>Lç</u>		7
Washington			74 57	418	7.3	34		
C. Johnson								0
Cook			49	759	15.5	80		3
L. Hawkins			47	470	10.0	32	_	1
Williams			45	592	13.2	54		5
Ringer			28	187	6.7	18	-	0
Britt			17	289	17.0	80		3
Stevens			9	166	18.4	58		1
Hall			9	46	5.1	10	)	0
Mariani			5	24	4.8	6	3	0
Harper			4	32	8.0	21	l	0
Avery			3	45	15.0	23	3	1
Q. Johnson			3	30	10.0	13	3	0
D. Graham			2	25	12.5	21	ı	1
Amano			1	7	7.0	7	7	0
Team			353	4113	11.7	80	t	22
Opponents			369	3809	10.3	78	t	21
INTERCEPTION	ONS		No	Yds	Avg	Lg	1	TD
McCourty			2	52	26.0	30	)	0
Griffin			2	0	0.0	(	)	0
Babineaux			1	97	97.0	97	t	1
Finnegan			1	8	8.0	8	3	0
Hope			1	7	7.0	7	7	0
Witherspoon			1	7	7.0	7		0
Ruud			1	4	4.0	_	1	0
Verner			1	4	4.0	_	1	0
McCarthy			1	0	0.0	(		0
Team			11	179	16.3	97		<u>_</u>
Opponents			14	167	11.9	38	-	3
PUNTING	No	Yds	Avg	Net	TB	In	Lg	В
Kern	86	3747	43.6	39.4	7	31	64	0
Team	86	3747	43.6	39.4	7	31	64	0
Opponents	83	3628	43.7	36.4	6	22	65	2
PUNT RETUR	RNS	No	FC	Yds	Avg	Lç		TD
Mariani		46	18	490	10.7	79		1
Campbell		1	0	0	0.0	(		0
Team		47	18	490	10.4	79 <sup>-</sup>		1
					~ .			
Opponents		36	23	221	6.1	30	)	0
Opponents KICKOFF RE	THE		23 No	221 Yds	6.1 Avg	30 Lg		0 TD

<b>PUNT RETURNS</b>	S No	FC	Yds	Avg	Lg	TD
Mariani	46	18	490	10.7	79t	1
Campbell	1	0	0	0.0	0	0
Team	47	18	490	10.4	79t	1
Opponents	36	23	221	6.1	30	0
KICKOFF RETU	RNS	No	Yds	Avg	Lg	TD
KICKOFF RETU Mariani	RNS	<b>No</b> 32	<b>Yds</b> 748	<b>Avg</b> 23.4	<b>Lg</b> 49	<b>TD</b>
	RNS					
Mariani	RNS	32	748	23.4	49	0
Mariani Campbell	RNS	32 0	748 84	23.4	49 84t	0

FIELD GOALS	1-19	20-29	30-39	40-49	50+
Bironas	0/0	5/5	9/10	9/10	6/7
Team	0/0	5/5	9/10	9/10	6/7
Opponents	2/2	11/11	5/5	7/7	2/3

Bironas/Titans: (66N) (34N,25G,43G,39G,33G) (46G) (39G) (29G) () (51G,50G) (43G) (38G,36G,49G) (46G) (42N,31G, 52G, 38G) (48G,27G,44G) (43G) (53G,21G) (51G,51G,35G)

OPP: (48G,21G,45G) (41G,29G) () (48G,51G) (19G) (32G, 29G) (22G) (36G) (50N,29G) (19G,33G,24G) (43G) (27G) (25G,29G,22G) (47G,40G) (39G) (52G,37G,22G)

Klug 7, Ball 4, Jones 3, Casey 2.5, Morgan 2.5, Ayers 2, Witherspoon 2, Hayes 1.5, Finnegan 1, McCourty 1, S. Smith

Titans 28, Opponents 24

## TACKLES (Solo-Assists-Total)

Babineaux (81-36-117), McCourty (85-22-107), Griffin (70-26-96), Finnegan (71-24-95), Ayers (66-22-88), McCarthy (61-15-76), Casey (41-33-74), Ruud (51-17-68), Witherspoon (51-11-62), Ball (29-26-55), Verner (29-21-50), Jones (24-24-48), Morgan (23-24-47), S. Smith (20-24-44), Marks (18-26-44), Hope (25-8-33), Klug (18-14-32), Hayes (14-15-29), Sheppard (7-9-16), McRath (11-3-14), Hawkins (9-2-11), A. Smith (4-0-4), Clayton (1-2-3), Shaw (2-0-2), Amato (0-0-0), Bailey (0-0-0), Campbell (0-0-0) Team Totals: 404-811-1,215

# **USUAL STARTING LINEUP**

## **OFFENSE** Nate Washington (85) WR Michael Roos (71) LT

Leroy Harris (64) C RG Eugene Amano (54) Jake Scott (73) RT David Stewart (76) ΤE Craig Stevens (88) WR Damian Williams (17) Ahmard Hall (45) FB

Matt Hasselbeck (8)

Chris Johnson (28)

## DEFENSE

RB

Derrick Morgan (90)/Dave Ball (98)

Jurrell Casey (99) Sen'Derrick Marks (94) IT RT RE Jason Jones (91) LLB Akeem Ayers (56)

MLB Colin McCarthy (52)/Barrett Ruud (55) Will Witherspoon (92) RLB

Jason McCourty (30) LCB RCB Cortland Finnegan (31) SS Jordan Babineaux (26) Michael Griffin (33) FS

## SPECIALISTS

Rob Bironas (2) Brett Kern (6) KR/PR Marc Mariani (83)

# Pro Bowl

All-Pro

GM: Mike Reinfeldt; Head Coach: Mike Munchak Asst. Coaches: Jerry Gray (def. coord.), Chris Palmer (off. coord.), Steve Watterson (asst. head coach/strength Cond.), Frank Bush (LB), Curtis Fuller (asst. secondary)
Dowell Loggains (QB/passing game), Charles London (off.
asst./qual. ctl.), Alan Lowry (ST), Bruce Matthews (OL),
Dave McGinnis (senior asst.), Chet Parlavecchio (ST asst.), Dave Ragone (WR), Marcus Robertson (secondary), Tracy Rocker (DL), Jim Skipper (RB), Arthur Smith (def. asst./qual. ctl.), Art Valero (asst. OL), John Zernhelt (TE)

## AMERICAN FOOTBALL CONFERENCE STANDINGS

AFC EAST	w	L	т	Pct
New England	13	3	0	.813
New York Jets	8	8	0	.500
Miami	6	10	0	.375
Buffalo	6	10	0	.375
AFC NORTH	W	L	Т	Pct
Baltimore	12	4	0	.750
<ul> <li>Pittsburgh</li> </ul>	12	4	0	.750
* Cincinnati	9	7	0	.563
Cleveland	4	12	0	.250
AFC SOUTH	W	L	Т	Pct
Houston	10	6	0	.625
Tennessee	9	7	0	.563
Jacksonville	5	11	0	.313
Indianapolis	2	14	0	.125
AFC WEST	W	L	Т	Pct
Denver	8	8	0	.500
San Diego	8	8	0	.500
Oakland	8	8	0	.500
Kansas City	7	9	0	.438

## NATIONAL FOOTBALL CONFERENCE STANDINGS

NFC EAST	W	L	Т	Pct
New York Giants	9	7	0	.563
Philadelphia	8	8	0	.500
Dallas	8	8	0	.500
Washington	5	11	0	.313
NFC NORTH	W	L	Т	Pct
Green Bay	15	1	0	.938
* Detroit	10	6	0	.625
Chicago	8	8	0	.500
Minnesota	3	13	0	.188
NEO COLITII	W	L	Т	D - 1
NFC SOUTH	VV	L		Pct
New Orleans	13	3	0	.813
		_	-	
New Orleans	13	3	0	.813
New Orleans * Atlanta Carolina Tampa Bay	13 10	3	0	.813 .625
New Orleans * Atlanta Carolina	13 10 6	3 6 10	0 0 0	.813 .625 .375
New Orleans * Atlanta Carolina Tampa Bay	13 10 6 4	3 6 10 12 <b>L</b> 3	0 0 0 0	.813 .625 .375 .250
New Orleans * Atlanta Carolina Tampa Bay NFC WEST	13 10 6 4 <b>W</b>	3 6 10 12 <b>L</b>	0 0 0 0 <b>T</b>	.813 .625 .375 .250 <b>Pct</b>
New Orleans * Atlanta Carolina Tampa Bay NFC WEST San Francisco	13 10 6 4 <b>W</b> 13	3 6 10 12 <b>L</b> 3	0 0 0 0 <b>T</b>	.813 .625 .375 .250 <b>Pct</b> .813

PASSING	Att	Cmp	Pct	Yards	Yds/Att	TD	Int	Lg	Sk/Yds	Rating
Hasselbeck	518	319	61.6	3571	6.89	18	14	80t	19/153	82.4
Locker	66	34	51.5	542	8.21	4	0	54	5/37	99.4
Team	584	353	60.4	4113	7.04	22	14	80t	24/190	84.4
Opponents	591	369	62.4	3809	6.45	21	11	78t	28/180	85.1

# 2010 SEASON (6-10 REGULAR SEASON, 0-0 PLAYOFFS) · 4TH PLACE AFC SOUTH

DATE	OPPONENT	SCORE	W/L	ATT
Sep. 12	OAKLAND	38-13	W	69,143
Sep. 19	PITTSBURGH	11-19	L	69,143
Sep. 26	at New York Giants	29-10	W	79,386
Oct. 3	DENVER	20-26	L	69,143
Oct. 10	at Dallas	34-27	W	90,616
Oct. 18	at Jacksonville	30-3	W	63,625
Oct. 24	PHILADELPHIA	37-19	W	69,143
Oct. 31	at San Diego	25-33	L	59,260
Nov. 7	BYE			
Nov. 14	at Miami	17-29	L	65,585
Nov. 21	WASHINGTON	16-19*	L	69,143
Nov. 28	at Houston	0-20	L	70,855
Dec. 5	JACKSONVILLE	6-17	L	69,143
Dec. 9	INDIANAPOLIS	28-30	L	69,143
Dec. 19	HOUSTON	31-17	W	69,143
Dec. 26	at Kansas City	14-34	L	65,606
Jan. 2	at Indianapolis	20-23	L	67,188
* Overtime				
		TITANI		OPP

	TITANS	OPP
Total First Downs	252	356
Rushing	73	107
Passing	155	214
Penalty	24	35
3rd Down: Made/Att	71/204	104/242
3rd Down Pct.	34.8	43.0
4th Down: Made/Att	8/14	9/22
4th Down Pct.	57.1	40.9
Possession Avg.	25:54	34:06
Total Net Yards	4834	5883
Avg. Per Game	302.1	367.7
Total Plays	907	1139
Avg. Per Play	5.3	5.2
Net Yards Rushing	1727	1851
Avg. Per Game	107.9	115.7
Total Rushes	406	474
Net Yards Passing	3107	4032
Avg. Per Game	194.2	252.0
Sacked/Yards Lost	27/171	40/272
Gross Yards	3278	4304
Att./Completions	474/273	625/410
Completion Pct.	57.6	65.6
Had Intercepted	15	17
Punts/Average	77/42.9	61/42.9
Net Punting Avg.	77/39.1	61/34.6
Penalties/Yards	128/1040	114/1039
Fumbles/Ball Lost	22/14	25/8
Touchdowns	40	32
Rushing	13	7
Passing	24	23
Returns	3	2

BY PERIODS		1			3	4 01		<u> </u>
Team		79	92	8	3 10	2 (	)	356
Opponents		65	130	6	5 7	6 3	3	339
SCORING	TD	RU	PA	RT	PAT	FG	S	TP
Bironas	0	0	0	0	38/38	24/26	0	110
C. Johnson	12	11	1	0			0	72
Britt	9	0	9	0			0	56
Washington	6	0	6	0			0	36
Moss LG	5	0	5	0			0	30
Scaife	4	0	4	0			0	24
Mariani	2	0	0	2			0	12
Ringer	2	2	0	0			0	12
Stevens	2	0	2	0			0	12
Cook	1	0	1	0			0	6
Finnegan	1	0	0	1			0	6
Gage	1	0	1	0			0	6
Schommer	0	0	0	0			1	2
Team	40	13	24	3	38/38	24/26	2	356
Opponents	32	7	23	2	30/30	39/48	0	339

# 2-Pt Conversions: Britt. Titans 1-2, Opponents 0-2

BY DEDIONS

FUM/Lost: Young 6/4, K. Collins 5/3, C. Johnson 3/2, Mariani 3/2, Scaife 2/1, Amano 1/0, Amato 1/1, Britt 1/1

RUSHING	No	Yds	Avg	Lg	TD
C. Johnson	316	1364	4.3	76t	11
Ringer	51	239	4.7	54	2
Young	25	125	5.0	20	0
Williams	1	5	5.0	5	0
K. Collins	10	1	0.1	4	0
Hall	1	1	1.0	1	0
Kern	1	0	0.0	0	0
Washington	1	-8	-8.0	-8	0
Team	406	1727	4.3	76t	13
Opponents	474	1851	3.9	37	7

DECEMBE	NI-	V-1-		1.0	TD
RECEIVING	No	Yds	Avg	Lg	TD
C. Johnson	44	245	5.6	25	1
Britt	42	775	18.5	80t	9
Washington	42	687	16.4	71t	6
Scaife	36	318	8.8	30	4
Cook	29	361	12.4	36	1
Moss LG	28	393	14.0	37t	5
Moss TM	6	80	13.3	26	0
Gage	20	266	13.3	30	1
Williams	16	219	13.7	39	0
Hall	15	100	6.7	19	0
Stevens	11	122	11.1	28	2
Ringer	7	44	6.3	9	0
L. Hawkins	5	61	12.2	24	0
Team	273	3278	12.0	80t	24
Opponents	410	4304	10.5	75t	23
INTERCEPTIONS	No	Yds	Avg	Lg	TD
Griffin	4	50	12.5	28	0
Verner	3	41	13.7	19	0

Opponents	410	4304	10.5	/5t	23
INTERCEPTIONS	No	Yds	Avg	Lg	TD
Griffin	4	50	12.5	28	0
Verner	3	41	13.7	19	0
Finnegan	2	41	20.5	41t	1
McCourty	2	11	5.5	11	0
Witherspoon	2	11	5.5	9	0
Hope	1	32	32.0	32	0
Tulloch	1	18	18.0	18	0
Fuller	1	0	0.0	0	0
Marks	1	-6	-6.0	-6	0
Team	17	198	11.6	41t	1
Opponents	15	120	8.0	54t	1

PUNTING	No	Yds	Avg	Net	TB	In	Lg	В
Kern	77	3302	42.9	39.1	4	24	68	0
Team	77	3302	42.9	39.1	4	24	68	0
Opponents	61	2618	42.9	34.6	9	15	68	1

PUNT RETURNS No FC Yds Avg

Mariani	27	17	329	12.2	87t	1
Team	27	17	329	12.2	87t	1
Opponents	35	16	214	6.1	29	0
KICKOFF RET	URNS	No	Yds	Avg	Lg	TD
Mariani		60	1530	25.5	98t	1
Hall		2	21	10.5	15	0
Cook		1	3	3.0	3	0
Gage		1	2	2.0	2	0
Team		64	1556	24.3	98t	1
Opponents		56	1389	24.8	97t	1

FIELD GOALS	1-19	20-29	30-39	40-49	50+
Bironas	0/0	6/6	8/9	8/8	2/3
Team	0/0	6/6	8/9	8/8	2/3
Opponents	1/1	10/10	15/15	11/17	2/5

Bironas/Titans: (43G) (21G) (48G,22G) (35N,55G,46G) (52G, 40G) (26G,33G,36G)(41G,38G,33G) (21G) (40G) (25G, 32G,40G) () (37G,30G) () (30G) () (26G,42G,61N) **OPP:** (34G,30G,53N) (36G,34G,25G,27G) (53N,50G,44N) (36G,36G,35G,36G)(51G,44N,26G) (33G) (25G,46G,46G,28G) (34G,36G) (23G,26G,42G)(19G,51N,40G,42G,47N,48G) (35G,33G) (26G,49B,48N) (21G,28G,47G) (37G) (35G,47N,42G) (48G,44G,43G)

Babin 12.5, Ball 7, T. Brown 3.5, Jones 3.5, Ford 3, Witherspoon 3, Hayes 1.5, McRath 1.5, Morgan 1.5, Finnegan 1, Hope 1, Tulloch 1

Titans 40, Opponents 27

TACKLES (Solo-Assists-Total)
Tulloch (121-48-169), Griffin (99-54-153), Hope (85-48-133), Verner (76-27-103), Finnegan (76-24-100), Witherspoon (65-34-99), Babin (56-37-93), Ford (38-29-67), Jones (36-25-61), McRath (45-15-60), Ball (32-27-59), Haye (30-22-52), Marks (27-23-50), Hayes (27-22-49), McCourty (36-9-45), Brown (18-17-35), Fuller (22-10-32), Douglas (14-16-30), Shaw (7-4-11), Morgan (6-4-10), Sheppard (4-5-9), Winborn (4-4-8), Gordon (2-2-4), Mouton (3-0-3), Allred (2-1-3) Team Totals: 931-507-1,438

## **USUAL STARTING LINEUP**

## **OFFENSE** Nate Washington (85) WR Michael Roos (71) LT Leroy Harris (64) C RG Eugene Amano (54) Jake Scott (73)

RT David Stewart (76) ΤE Craig Stevens (88)/Bo Scaife (80) WR Justin Gage (12)/Kenny Britt (18) Ahmard Hall (45) FΒ Vince Young (10)/Kerry Collins (5)

Chris Johnson (28)

## DEFENSE

LE	Jason Babin (93)
LT	Jason Jones (91)
RT	Tony Brown (97)
RE	Dave Ball (98)
LLB	Gerald McRath (51)
MLB	Stephen Tulloch (55)
RLB	Will Witherspoon (92)
LCB	Alterraun Verner (20)
RCB	Cortland Finnegan (31)
SS	Chris Hope (24)
FS	Michael Griffin (33)

## SPECIALISTS

Rob Bironas (2) Brett Kern (6) KR/PR Marc Mariani (83)

Pro Bowl All-Pro

TD

Lg

GM: Mike Reinfeldt; Head Coach: Jeff Fisher
Asst. Coaches: Mike Heimerdinger (off. coord.), Chuck Cecil (def. coord.), Craig Johnson (asst. head coach/RB), Dave McGinnis (asst. head coach/LB), Steve Watterson (asst. head coach/strength & conditioning), Marty Galbraith (ST asst.), Fred Graves (WR), Tim Hauck (asst. secondary), Dowell Loggains (QB/passing game), Alan Lowry (ST), Mike Munchak (OL), Marcus Robertson (secondary), Rayna Stewart (def. asst./qual ctl.), Jim Washburn (DL), Richie Wessman (qual. control/off.), John Zernhelt (TE)

## AMERICAN FOOTBALL CONFERENCE STANDINGS

AFC EAST	w	L	Т	Pct
New England	14	2	0	.875
<ul> <li>New York Jets</li> </ul>	11	5	0	.688
Miami	7	9	0	.438
Buffalo	4	12	0	.250
AFC NORTH	W	L	Т	Pct
Pittsburgh	12	4	0	.750
* Baltimore	12	4	0	.750
Cleveland	5	11	0	.313
Cincinnati	4	12	0	.250
AFC SOUTH	W	L	Т	Pct
Indianapolis	10	6	0	.625
Jacksonville	8	8	0	.500
Houston	6	10	0	.375
Tennessee	6	10	0	.375
AFC WEST	W	L	Т	Pct
Kansas City	10	6	0	.625
San Diego	9	7	0	.563
Oakland	8	8	0	.500
Denver	4	12	0	.250

## NATIONAL FOOTBALL CONFERENCE STANDINGS

NFC EAST	W	L	Т	Pct
Philadelphia	10	6	0	.625
New York Giants	10	6	0	.625
Dallas	6	10	0	.375
Washington	6	10	0	.375
NFC NORTH	W	L	Т	Pct
Chicago	11	5	0	.688
* Green Bay	10	6	0	.625
Detroit	6	10	0	.375
Minnesota	6	10	0	.375
NFC SOUTH	W	L	Т	Pct
Atlanta	13	3	0	.813
<ul> <li>New Orleans</li> </ul>	11	5	0	.688
Tampa Bay	10	6	0	.625
Carolina	2	14	0	.125
NFC WEST	W	L	Т	Pct
Seattle	7	9	0	.438
St. Louis	7	9	0	.438
San Francisco	6	10	0	.375
Arizona	5	11	0	.313

PASSING	Att	Cmp	Pct	Yards	Yds/Att	TD	Int	Lg	Sk/Yds	Rating
K. Collins	278	160	57.6	1823	6.56	14	8	80t	13/91	82.2
Young	156	93	59.6	1255	8.04	10	3	71t	13/80	98.6
Smith	40	20	50.0	200	5.00	0	4	52	1/0	25.0
Team	474	273	57.6	3278	6.92	24	15	80t	27/171	82.6
Opponents	625	410	65.6	4304	6.89	23	17	75t	40/272	86.4

## 2009 SEASON ( RD PLACE AFC SOUTH

DATE	OPPONENT	SCORE	W/L	ATT
Sep. 10	at Pittsburgh	10-13*	L	65,110
Sep. 20	HOUSTON	31-34	L	69,143
Sep. 27	at NY Jets	17-24	L	75,863
Oct. 4	at Jacksonville	17-37	L	49,014
Oct. 11	INDIANAPOLIS	9-31	L	69,143
Oct. 18	at New England	0-59	L	68,756
Oct. 25	BYE			
Nov. 1	JACKSONVILLE	30-13	W	69,143
Nov. 8	at San Francisco	34-27	W	69,732
Nov. 15	BUFFALO	41-17	W	69,143
Nov. 23	at Houston	20-17	W	71,153
Nov. 29	ARIZONA	20-17	W	69,143
Dec. 6	at Indianapolis	17-27	L	66,321
Dec. 13	ST. LOUIS	47-7	W	69,143
Dec. 20	MIAMI	27-24*	W	69,143
Dec. 25	SAN DIEGO	17-42	L	69,143
Jan. 3	at Seattle	17-13	W	67,002
* Overtime				
		TITAN	S	OPP

	TITANS	OPP
Total First Downs	288	323
Rushing	115	89
Passing	154	210
Penalty	19	24
3rd Down: Made/Att	89/214	89/218
3rd Down Pct.	41.6	40.8
4th Down: Made/Att	12/22	12/17
4th Down Pct.	54.5	70.6
Possession Avg.	28:27	31:33
Total Net Yards	5623	5850
Avg. Per Game	351.4	365.6
Total Plays	990	1038
Avg. Per Play	5.7	5.6
Net Yards Rushing	2592	1711
Avg. Per Game	162.0	106.9
Total Rushes	499	402
Net Yards Passing	3031	4139
Avg. Per Game	189.4	258.7
Sacked/Yards Lost	15/73	32/224
Gross Yards	3104	4363
Att./Completions	476/271	604/404
Completion Pct.	56.9	66.9
Had Intercepted	15	20
Punts/Average	69/43.4	76/44.3
Net Punting Avg.	69/38.7	76/39.5
Penalties/Yards	98/821	94/724
Fumbles/Ball Lost	27/16	20/7
Touchdowns	39	48
Rushing	19	16
Passing	16	31
Returns	4	1

BY PERIODS		1	2		3	4 O	Γ	PTS
Titans		77	103	6	7 10	4	3	354
Opponents		82	169	7	7 7	1	3	402
SCORING	TD	RU	PA	RT	PAT	FG	S	TP
Bironas	0	0	0	0	37/37	27/32	0	118
Johnson	16	14	2	0			0	98
Washington	6	0	6	0			0	36
Britt	3	0	3	0			0	18
Gage	3	0	3	0			0	18
Fuller	2	0	0	2			0	12
White	2	2	0	0			0	12
Young	2	2	0	0			0	12
Collins	1	1	0	0			0	6
Crumpler	1	0	1	0			0	6
Finnegan	1	0	0	1			0	6
Hood	1	0	0	1			0	6
Scaife	1	0	1	0			0	6
Titans	39	19	16	4	37/37	27/32	0	354
Орр.	48	16	31	1	46/47	22/27	0	402

2-Pt Conversions: Johnson, Titans 1-2, Opponents 1-1

FUM/Lost: Young 8/2, Mouton 4/2, Collins 3/2, Johnson 3/3, Hall 2/2, Britt 1/1, Crumpler 1/1, Finnegan 1/0, Pearman 1/1, Scaife 1/1, Washington 1/0, White 1/1

RUSHING	No	Yds	Avg	Lg	TD
Johnson	358	2006	5.6	91t	14
Young	55	281	5.1	44	2
White	64	222	3.5	11	2
Ringer	8	48	6.0	32	0
Collins	11	15	1.4	10t	1
Washington	2	15	7.5	14	0
Hall	1	5	5.0	5	0
Team	499	2592	5.2	91t	19
Opponents	402	1711	4.3	80t	16

PASSING	Att	(	Cmp	Pct	Yards	Yo
Team Opponents		499 402	2592 1711	5.2 4.3	91t 80t	19 16
Hall		1	5	5.0	5	0
Vashington		2	15	7.5	14	0
Collins		11	15	1.4	10t	1
Ringer		8	48	6.0	32	0
Vhite		64	222	3.5	11	2
			_0.	0		_

PASSING	Att	Cmp	Pct	Yards	Yds/Att	TD	Int	Lg	Sk/Yds	Rating
Young	259	152	58.7	1879	7.25	10	7	66t	9/36	82.8
Collins	216	119	55.1	1225	5.67	6	8	69t	6/37	65.5
Johnson	1	0	0.0	0	0.00	0	0		0/0	39.6
Team	476	271	56.9	3104	6.52	16	15	69t	15/73	74.8
Opponents	604	404	66.9	4363	7.22	31	20	72t	32/224	91.2

8-8 REGI	JLAR	SE!	NO21	, 0-0	PLA	YOFF	[2]	• 3
RECEIVING			No	Yds	Avg	Lg		TD
Johnson			50	503	10.1	69t		2
Washington			47	569	12.1	35		6
Scaife			45	440	9.8	27		1
Britt			42	701	16.7	57		3
Gage			28	383	13.7	49		3
Crumpler			27	222	8.2	27		1
Hall .			12	79	6.6	15		0
Cook			9	74	8.2	17		0
Hawkins			7	110	15.7	32		0
White			3	14	4.7	7		0
M. Jones			1	9	9.0	9		0
Team				3104	11.5	69t		16
Opponents			404	4363	10.8	72t		31
INTERCEPT	IONS		No	Yds	Avg	Lg		TD
Finnegan			5	194	38.8	80		1
Hood			3	91	30.3	43		1
Fuller			3	71	23.7	45t		2
Bulluck			3	45	15.0	23		0
Hope			3	24	8.0	24		0
Harper			1	4	4.0	4		0
Griffin			1	3	3.0	3		0
McRath			1	1	1.0	1		0
Team			20	433	21.7	80		4
Opponents			15	121	8.1	26		0
PUNTING	No	Yds	Avg	Net	ТВ	In	Lg	В
Kern LG	64	2910	45.5	38.5	10	27	67	0
Kern TM	37	1665	45.0	41.4	4	18	67	0
Hodges TM	22	868	39.5	31.8	2	1	50	0
Hentrich	9	422	46.9	44.1	0	3	60	0
Bironas	1	40	40.0	40.0	0	0	40	0
Team Opponents	69 76	2995 3364	43.4 44.3		6 7	22 32	67 64	0

PUNT RETURNS	No	FC	Yds	Avg	Lg	TD
Pearman	11	8	112	10.2	18	0
Kaesviharn	9	8	34	3.8	10	0
Mouton	6	3	37	6.2	15	0
Finnegan	4	1	14	3.5	11	0
M. Jones	3	2	23	7.7	15	0
Team	33	22	220	6.7	18	0
Opponents	29	17	208	7.2	37	0
KICKOEE DETIID	NC	No	Vde	Ava	La	TD

KICKOFF RETURNS	No	Yds	Avg	Lg	TD
Britt	24	523	21.8	56	0
M. Jones	13	264	20.3	27	0
Ringer	9	181	20.1	25	0
Pearman	8	174	21.8	27	0
Griffin	6	143	23.8	31	0
Crumpler	3	20	6.7	15	0
McCourty	3	72	24.0	27	0
Hall	1	12	12.0	12	0
Mouton	1	14	14.0	14	0
Stevens	1	14	14.0	14	0
Team	69	1417	20.5	56	0
Opponents	71	1714	24.1	99t	1

FIELD GOALS	1-19	20-29	30-39	40-49	50+
Bironas	0/0	8/8	4/6	10/12	5/6
Team	0/0	8/8	4/6	10/12	5/6
Opponents	0/0	9/9	8/9	4/6	1/3

Bironas/Titans: (37N,31B,45G) (40G) (38G) (29G) (49G,43G, 46G) () (48G,25G,45G) (21G,28G) (38G,60N,51G) (50G, 49N,53G) (52G,24G) (20G) (27G,34G,36G,50G) (24G,46G) (46G) (47N,47G)

(23G) (39N,33G) () (40G,25G) (25G) (49N,26G,49N) (41G) (43G,52N,36G) () (23G,28G,45G) () (35G,20G)

Ford 5.5, T. Brown 5, Hayes 4, J. Jones 4, Vanden Bosch 3, Hope 2, Tulloch 2, Fuller 1, Griffin 1, Kearse 1, Marks 1, Thornton 1, (group) 1, Haye 0.5

Titans 32, Opponents 15

## TACKLES (Solo-Assists-Total)

Tulloch (95-37-132), Bulluck (83-35-118), Griffin (62-46-108), Hope (70-25-95), Vanden Bosch (41-45-86), W. Hayes (51-31-82), Harper (69-8-77), Finnegan (57-19-76), Brown (36-25-61), Thornton (46-14-60), J. Haye (29-26-55), Vickerson (24-25-49), Ball (19-19-38), Ford (22-16-38), McRath (25-13-38), Fuller (25-Ball (19-13-04), McCourty (20-10-30), Marks (9-14-23), J. Jones (15-6-21), Hood (14-4-18), Mouton (9-8-17), Allred (6-9-15), Kaesviharn (10-3-13), Kearse (5-6-11), C. Williams (5-2-7), Amato (0-0-0), Keglar (0-0-0), Nickey (0-0-0)

Team Totals: 847-454-1,301

## **USUAL STARTING LINEUP**

OFFEN	SE
WR	Nate Washington (85)
LT	Michael Roos (71)
LG	Eugene Amano (54)
С	Kevin Mawae (68)
RG	Jake Scott (73)
RT	David Stewart (76)

Bo Scaife (80)/Alge Crumpler (83) WR Justin Gage (12) Ahmard Hall (45) FB

Vince Young (10) RB Chris Johnson (28)

## DEFENSE

William Hayes (95) IT Jovan Haye (75) Tony Brown (97) RT RE Kyle Vanden Bosch (93) LLB David Thornton (50) MLB Stephen Tulloch (55) Keith Bulluck (53) RLB LCB Nick Harper (20) Cortland Finnegan (31) RCB Chris Hope (24) Michael Griffin (33) SS FS

## **SPECIALISTS**

Rob Bironas (2) Brett Kern (6)

Pro Bowl All-Pro

GM: Mike Reinfeldt; Head Coach: Jeff Fisher

Asst. Coaches: Mike Heimerdinger (off. coord.), Chuck Cecil (def. coord.), Dave McGinnis (asst. head coach/LB), Steve Watterson (asst. head coach/strength & conditioning), Earnest Byner (RB), Marty Galbraith (ST asst.), Fred Graves (WR), Tim Hauck (asst. secondary), Craig Johnson (QB), Dowell Loggains (off. qual. ctl.), Alan Lowry (ST), Mike Munchak (OL), Marcus Robertson (secondary), Rayna Stewart (def. asst./qual ctl.), Jim Washburn (DL), Richie Wessman (off. asst.), John Zernhelt (TE)

## AMERICAN FOOTBALL CONFERENCE STANDINGS

AFC EAST	w	L	Т	Pct
New England	10	6	0	.625
* N.Y. Jets	9	7	0	.563
Miami	7	9	0	.438
Buffalo	6	10	0	.375
AFC NORTH	W	L	Т	Pct
Cincinnati	10	6	0	.625
* Baltimore	9	7	0	.563
Pittsburgh	9	7	0	.563
Cleveland	5	11	0	.313
AFC SOUTH	W	L	Т	Pct
Indianapolis	14	2	0	.875
Houston	9	7	0	.563
Tennessee	8	8	0	.500
Jacksonville	7	9	0	.438
AFC WEST	W	L	Т	Pct
San Diego	13	3	0	.813
Denver	8	8	0	.500
Oakland	5	11	0	.313
Kansas City	4	12	0	.250

## NATIONAL FOOTBALL CONFERENCE STANDINGS

NFC EAST	VV	L		PCt
Dallas	11	5	0	.688
<ul> <li>* Philadelphia</li> </ul>	11	5	0	.688
N.Y. Giants	8	8	0	.500
Washington	4	12	0	.250
NFC NORTH	W	L	Т	Pct
Minnesota	12	4	0	.813
<ul> <li>* Green Bay</li> </ul>	11	5	0	.688
Chicago	7	9	0	.438
Detroit	2	14	0	.125
NFC SOUTH	W	L	Т	Pct
New Orleans	13	3	0	.813
Atlanta	9	7	0	.563
Carolina	8	8	0	.500
Tampa Bay	3	13	0	.188
NFC WEST	W	L	Т	Pct
Arizona	10	6	0	.625
San Francisco	8	8	0	.500
Seattle	5	11	0	.313
St. Louis	1	15	0	.063

\* Wild Card for Playoffs

NEC EAST

## **2008 SEASON** ST PLACE AFC SOUTH

DATE	OPPONENT	SCORE	W/L	ATT
Sep. 7	JACKSONVILLE	17-10	W	69.143
Sep. 14	at Cincinnati	24-7	W	65,540
Sep. 21	HOUSTON	31-12	W	69,143
Sep. 28	MINNESOTA	30-17	W	69,143
Oct. 5	at Baltimore	13-10	W	71,131
Oct 12	BYE			
Oct. 19	at Kansas City	34-10	W	74,200
Oct. 27	INDIANAPOLIS	31-21	W	69,143
Nov. 2	GREEN BAY	19-16*	W	69,143
Nov. 9	at Chicago	21-14	W	62,124
Nov. 16	at Jacksonville	24-14	W	65,258
Nov. 23	NY JETS	13-34	L	69,143
Nov. 27	at Detroit	47-10	W	60,112
Dec. 7	CLEVELAND	28-9	W	69,143
Dec. 14	at Houston	12-13	L	70,831
Dec. 21	PITTSBURGH	31-14	W	69,143
Dec. 28	at Indianapolis	0-23	L	66,721
Jan. 10	BALTIMORE	10-13	L	69,143
* Overtime				

	TITANS	OPP
Total First Downs	268	276
Rushing	108	81
Passing	143	166
Penalty	17	29
3rd Down: Made/Att	78/216	79/226
3rd Down Pct.	36.1	35.0
4th Down: Made/Att	5/11	8/18
4th Down Pct.	45.5	44.4
Possession Avg.	29:09	30:51
Total Net Yards	5018	4698
Avg. Per Game	313.6	293.6
Total Plays	973	1022
Avg. Per Play	5.2	4.6
Net Yards Rushing	2199	1502
Avg. Per Game	137.4	93.9
Total Rushes	508	403
Avg. Per Play	4.3	3.7
Net Yards Passing	2819	3196
Avg. Per Game	176.2	199.8
Sacked/Yards Lost	12/83	44/262
Gross Yards	2902	3458
Att./Comp.	453/265	575/342
Completion Pct.	58.5	59.5
Had Intercepted	9	20
Punts/Average	87/42.8	87/42.3
Net Punting Avg.	36.5	36.2
Penalties/Yards	108/855	93/750
Fumbles/Ball Lost	18/8	28/11
Touchdowns	41	25
Rushing	24	12
Passing	13	12
Returns	4	1

Titans		63	119	6	7 123	3	3	375
Opponents		49	87	3	4 64	1	0	234
SCORING	TD	RU	PA	RT	PAT	FG	s	TP
Bironas	0	0	0	0	40/40	29/33	0	127
White	15	15	0	0	0/0	0/0	0	90
Johnson	10	9	1	0	0/0	0/0	0	60
Gage	6	0	6	0	0/0	0/0	0	36
Hall	2	0	2	0	0/0	0/0	0	14
Scaife	2	0	2	0	0/0	0/0	0	12
Griffin	1	0	2	1	0/0	0/0	0	6
Ball	1	0	0	1	0/0	0/0	0	6
Jones	1	0	1	0	0/0	0/0	0	6
Finnegan	1	0	0	1	0/0	0/0	0	6
Bulluck	1	0	0	1	0/0	0/0	0	6
Crumpler	1	0	1	0	0/0	0/0	0	6
Titans	41	24	13	4	40/40	29/33	0	375
Opponents	25	12	12	1	24/24	20/30	0	234

BY PERIODS

## 2-point conversions: Hall, Titans 1-1, Opponents 0-1

FUM/Lost: Collins 5/1, Carr 2/0, McCareins 2/2, Young 2/0, Crumpler 1/0, Hall 1/1, Hentrich 1/1, C. Johnson 1/1, Mawae 1/1, Scaife 1/0, White 1/1

RUSHING	No	Yds	Avg	Lg	TD
Johnson	251	1228	4.9	66t	9
White	200	773	3.9	80t	15
Ganther	9	61	6.8	22	0
Collins	25	49	2.0	17	0
Jones	2	35	17.5	28	0
Young	8	27	3.4	8	0
Hall	8	21	2.6	6	0
McCareins	2	8	4.0	4	0

			4	0					
Att	Cmp	Pct	Yards	Yds/Att	TD	Int	Lg	Sk/Yds	Rating
415	242	58.3	2676	6.4	12	7	56t	8/60	80.2
36	22	61.1	219	6.1	1	2	54	3/13	64.5
2	1	50.0	7	3.5	0	0	7	1/10	78.8
453 575	265 342	58.5 59.5	2902 3458	6.4 6.0	13 12	9 20	56t 65	12/83 44/262	78.8 69.2
	415 36 2 <b>453</b>	Att Cmp 415 242 36 22 2 1 453 265	2 8 4.0  Att Cmp Pct 415 242 58.3 36 22 61.1 2 1 50.0 453 265 58.5	2 8 4.0 4  Att Cmp Pct Yards  415 242 58.3 2676 36 22 61.1 219 2 1 50.0 7  453 265 58.5 2902	2 8 4.0 4 0  Att Cmp Pct Yards Yds/Att  415 242 58.3 2676 6.4 36 22 61.1 219 6.1 2 1 50.0 7 3.5  453 265 58.5 2902 6.4	2 8 4.0 4 0  Att Cmp Pct Yards Yds/Att TD  415 242 58.3 2676 6.4 12 36 22 61.1 219 6.1 1 2 1 50.0 7 3.5 0  453 265 58.5 2902 6.4 13	2 8 4.0 4 0  Att Cmp Pct Yards Yds/Att TD Int  415 242 58.3 2676 6.4 12 7  36 22 61.1 219 6.1 1 2  2 1 50.0 7 3.5 0 0  453 265 58.5 2902 6.4 13 9	Att         Cmp         Pct         Yards         Yds/Att         TD         Int         Lg           415         242         58.3         2676         6.4         12         7         56t           36         22         61.1         219         6.1         1         2         54           2         1         50.0         7         3.5         0         0         7           453         265         58.5         2902         6.4         13         9         56t	Att         Cmp         Pct         Yards         Yds/Att         TD         Int         Lg         Sk/Yds           415         242         58.3         2676         6.4         12         7         56t         8/60           36         22         61.1         219         6.1         1         2         54         3/13           2         1         50.0         7         3.5         0         0         7         1/10           453         265         58.5         2902         6.4         13         9         56t         12/83

(13-3 REG	UL	AR SE	ASO	N, O-1	PLA	YOFF	s) • Is'
Henry			1	3	3.0	3	0
Hentrich			2	-6	-3.0	0	0
Titans			508	2199	4.3	80t	24
Opponents			403	1502	3.7	61t	12
RECEIVING Scaife			No 58	Yds	<b>Avg</b> 9.7	<u>Lg</u> 44	
Johnson			43	561 260	6.0	25	1
Jones			43	449	11.0	40	1
Gage			34	651	19.1	56t	6
McCareins			30	412	13.7	37	0
Crumpler			24	257	10.7	28	1
Hall			13	138	10.7	54	2
Hawkins			7	68	9.7	19	0
Ganther			6	43	7.2	15	0
White			5	16	3.2	7	0
Davis			2	31	15.5	21	0
Stevens			1	9	9.0	9	0
Williams			1	7	7.0	7	0
Titans			265	2902	11.0	56t	13
Opponents			342	3458	10.1	65	12
						-	
INTERCEPTION	ONS		No	Yds	Avg	Lg	TD
Griffin			7	172	24.6	83t	1
Finnegan			5	100	20.0	99t	1
Hope			4	53	13.3	39	0
Harper			2	11	5.5	15.0	0
Ball			1	15	15.0	15t	1
Carr			11	0	0.0	0	0
Titans			20	351	17.6	99t	3
Opponents			9	88	9.8	33	0
PUNTING	No	Yds	Avg	Net	ТВ	In L	g B
Hentrich	87	3725	42.8				75 0
Titans	87	3725	42.8	36.5	13	27	75 0
Opponents	87	3676	42.3	36.2	10	28 (	66 1
PUNT RETUR	NIC	No	FC	Yds	A	1	TD
Carr	KINO	32	20	323	Avg 10.1	<u>Lg</u> 44	0
Davis		2	1	6	3.0	9	0
Titans		34	21	329	9.7	44	0
Opponents		32	20	290	9.1	34	0
KICKOFF RE	THE	NS	No	Yds	Avg	Lg	TD
Carr	TOIL	10	35	984	28.1	52	0
Hawkins			7	130	18.6	23	0
Davis			4	119	29.8	33	0
Griffin			2	32	16.0	28	0
Hall			2	21	10.5	13	0
Johnson			1	17	17.0	17	0
Stevens			1	16	16.0	16	0
Titans			52	1319	25.4	52	0
Opponents			61	1524	25.0	59	Ō
FIELD CCAL			4.40	20.20	20.20	40.40	E0.
FIELD GOAL	3		<b>1-19</b> : 0-0	20-29	<b>30-39</b> 7-7	<b>40-49</b> 15-19	50+ 1-1
Bironas Titans			0-0	6-6 <b>6-6</b>	7-7	15-19 15-19	1-1
Opponents			0-0	9-10	6-10	4-8	1-1
Obhousing			J-U	3-10	0-10	4-0	1-2

Bironas/Titans: (47G) (34G) (44G) (20G, 32G, 49G) (35G, 26G) (49G, 46G) (34G, 44G, 43N, 48G) (31G, 25G, 22G, 47N, 41G) (49N) (32G) (43G, 49G) (49G, 41G, 45G, 43G) ( ) (26G,

23G, 51G, 34G,) (42G) (48N) Opponents: (37N,27G) (37N) (44G, 24G) (42G, 48N) (38G, 45N) (39N, 50N, 26G) () (23G, 25G, 38G) (48B) () (20G, 30G) (53G) (47G, 41G, 44N, 39G) (32G, 26N, 24G) (33N) (28G, 21G,

## SACKS

OT PTS

Haynesworth 8.5, Ford 7, J. Jones 5, Ball 4.5, Vanden Bosch 4.5, Brown 4, Kearse 3.5, Vickerson 1.5, Finnegan 1, Griffin 1, Hayes 1, Hope 1, Tulloch 1, Bulluck 0.5

Titans 44, Opponents 12

TACKLES (Solo-Assists-Total)

Bulluck (83-37-120), Tulloch (62-36-98), Hope (71-22-93), Thornton (63-30-93), Griffin (49-32-81), Harper (70-10-80), Paren (44-60-75), Paren (4 Finnegan (61-18-79), Haynesworth (45-30-75), Brown (41-32-73), Ball (22-29-51), Jones (28-21-49), Kearse (35-13-48), Vanden Bosch (16-30-46), Ford (27-18-45), Fuller (35-8-43), Carr (24-9-33), Fowler (14-13-27), Vickerson (10-13-23), Hayes (13-8-21), King (9-1-10), Allred (7-1-8), Nickey (3-3-6), Keglar (3-2-5), Stamer (1-1-2), Amato (0-0-0), Gordon (0-0-0), Hill (0-0-0), Williams (0-0-0)

Team Totals: 792-417-1209

## **USUAL STARTING LINEUP OFFENSE**

Justin McCareins (19) WR LΤ Michael Roos (71) Eugene Amano (54) C RG Kevin Mawae (68) Jake Scott (73) RT David Stewart (76) ΤE Alge Crumpler (83) WR Justin Gage (12) Ahmard Hall (45) FB QB Kerry Collins (5) RB Chris Johnson (28)

## DEFENSE

Jevon Kearse (90) IT Tony Brown (97) Albert Haynesworth (92) Kyle Vanden Bosch (93) RE LLB David Thornton (50) MLB Stephen Tulloch (55) Keith Bulluck (53) RLB Nick Harper (20) Cortland Finnegan (31) Chris Hope (24) Michael Griffin (33) SS FS

## **SPECIALISTS**

Rob Bironas (2) Craig Hentrich (15)

Pro Bowl All-Pro

GM: Mike Reinfeldt; Head Coach: Jeff Fisher Asst. Coaches: Mike Heimerdinger (off. coord.), Jim Schwartz (def. coord.), Dave McGinnis (asst. head coach/ LB), Bart Andrus (off. asst.), Matt Burke (def. asst./qual. ctl.), Earnest Byner (RB), Chuck Cecil (DB), Marty Galbraith (ST asst.), Fred Graves (WR), Craig Johnson (QB), Dowell Loggains (off. qual. ctl.), Alan Lowry (ST), Mike Munchak (OL), Marcus Robertson (asst. secondary), Jim Washburn (DL), Steve Watterson (asst. head coach/strength & conditioning), John Zernhelt (TE)

## AMERICAN FOOTBALL CONFERENCE STANDINGS

AFC EAST	w	L	Т	Pct
Miami	11	5	0	.688
New England	11	5	0	.688
N.Y. Jets	9	7	0	.563
Buffalo	7	9	0	.438
AFC NORTH	W	L	Т	Pct
Pittsburgh	12	4	0	.750
* Baltimore	11	5	0	.688
Cincinnati	4	11	0	.281
Cleveland	4	12	0	.250
AFC SOUTH	W	L	Т	Pct
AFC SOUTH Tennessee	W 13	L 3	T 0	Pct .813
		_		
Tennessee	13	3	0	.813
Tennessee * Indianapolis	<b>13</b> 12	<b>3</b>	<b>0</b> 0	<b>.813</b> .750
Tennessee * Indianapolis Houston	<b>13</b> 12 8	<b>3</b> 4 8	<b>0</b> 0 0	.813 .750 .500 .313 Pct
Tennessee * Indianapolis Houston Jacksonville	<b>13</b> 12 8 5	<b>3</b> 4 8	<b>0</b> 0 0	. <b>813</b> .750 .500 .313
Tennessee * Indianapolis Houston Jacksonville AFC WEST	13 12 8 5 <b>W</b> 8 8	3 4 8 11 L	0 0 0 T	.813 .750 .500 .313 Pct
Tennessee * Indianapolis Houston Jacksonville AFC WEST San Diego	13 12 8 5 <b>W</b> 8	3 4 8 11 <b>L</b> 8	0 0 0 <b>T</b> 0	.813 .750 .500 .313 Pct .500

## NATIONAL FOOTBALL CONFERENCE STANDINGS

NFC EAST	W	L	Т	Pct
N.Y. Giants	12	4	0	.750
* Philadelphia	9	6	1	.594
Dallas	9	7	0	.563
Washington	8	8	0	.500
NFC NORTH	W	L	Т	Pct
Minnesota	10	6	0	.625
Chicago	9	7	0	.563
Green Bay	6	10	0	.375
Detroit	0	16	0	.000
NFC SOUTH	W	L	Т	Pct
Carolina	12	4	0	.750
* Atlanta	11	5	0	.688
Tampa Bay	9	7	0	.563
New Orleans	8	8	0	.500
NFC WEST	W	L	Т	Pct
Arizona	9	7	0	.563
San Francisco	7	9	0	.438
Seattle	4	12	0	.250
St. Louis	2	14	0	.125

## 2007 SEASON (10-6 REGULAR SEASON, 0-1 PLAYOFFS) . **3RD PLACE AFC SOUTH**

DATE	OPPONENT	SCORE	W/L	ATT
Sep. 9	at Jacksonville	13-10	W	65,437
Sep. 16	INDIANAPOLIS	20-22	L	69,143
Sep. 24	at New Orleans	31-14	W	70,002
Sep. 30	BYE			
Oct. 7	ATLANTA	20-13	W	69,143
Oct. 14	at Tampa Bay	10-13	L	65,347
Oct. 21	at Houston	38-36	W	70,734
Oct. 28	OAKLAND	13-9	W	69,143
Nov. 4	CAROLINA	20-7	W	69,143
Nov. 11	JACKSONVILLE	13-28	L	69,143
Nov. 19	at Denver	20-34	L	76,590
Nov. 25	at Cincinnati	6-35	L	65,489
Dec. 2	HOUSTON	28-20	W	69,143
Dec. 9	SAN DIEGO	17-23*	L	69,143
Dec. 16	at Kansas City	26-17	W	74,976
Dec. 23	N.Y. JETS	10-6	W	69,143
Dec. 30	at Indianapolis	16-10	W	57,202
Jan. 6	at San Diego	6-17	L	65,640
* Overtime				

	TITANS	OPP
Total First Downs	306	268
Rushing	118	80
Passing	171	165
Penalty	17	23
3rd Down: Made/Att	89/217	97/230
3rd Down Pct.	41.0	42.2
4th Down: Made/Att	2/11	8/16
4th Down Pct.	18.2	50.0
Possession Avg.	31:38	28:22
Total Net Yards	4987	4665
Avg. Per Game	311.7	291.6
Total Plays	1037	978
Avg. Per Play	4.8	4.8
Net Yards Rushing	2109	1478
Avg. Per Game	131.8	92.4
Total Rushes	543	369
Avg. Per Play	3.9	4.0
Net Yards Passing	2878	3187
Avg. Per Game	179.9	199.2
Sacked/Yards Lost	30/199	40/241
Gross Yards	3077	3428
Att./Comp.	464/288	569/349
Completion Pct.	62.1	61.3
Had Intercepted	17	22
Punts/Average	73/41.9	81/44.6
Net Punting Avg.	36.5	37.6
Penalties/Yards	101/773	90/745
Fumbles/Ball Lost	32/17	26/12
Touchdowns	28	35
Rushing	17	11
Passing	9	21
Returns	2	3

BY PERIODS		1	2		3 4	‡ C	T	PTS
Titans		59	64	9	8 80	)	0	301
Opponents		65	78	6	4 84	1	6	297
SCORING	TD	RU	PA	RT	PAT	FG	S	TP
Bironas	0	0	0	0	28/28	35/39	0	133
White	7	7	0	0	0/0	0/0	0	42
C.Brown	5	5	0	0	0/0	0/0	0	30
R.Williams	4	0	4	0	0/0	0/0	0	24
Young	3	3	0	0	0/0	0/0	0	18
Henry	2	2	0	0	0/0	0/0	0	12
Jones	2	0	2	0	0/0	0/0	0	12
Fuller	2	0	0	2	0/0	0/0	0	12
Gage	2	0	2	0	0/0	0/0	0	12
Scaife	1	0	1	0	0/0	0/0	0	6
Titans	28	17	9	2	28/28	35/39	0	301
Opponents	35	11	21	3	31/33	18/25	0	297

2-Pt Conversions: Titans 0-0, Opponents 1-1

FUM/Lost: Young 10/3, Davis 6/3, White 5/5, Mawae 2/1, Scaife 2/2, Bell 1/1, C. Brown 1/1, Bulluck 1/0, Collins 1/1, Gage 1/0, Griffin 1/0, B. Jones 1/0, M. Williams (LG) 1/1

RUSHING	No	Yds	Avg	Lg	TD
White	303	1110	3.7	28	7
C.Brown	102	462	4.5	42	5
Young	93	395	4.2	21	3
Henry	31	119	3.8	24t	2
Jones	2	37	18.5	19	0
Davis	2	19	9.5	14	0
Hall	1	8	8.0	8	0
Barclay	1	3	3.0	3	0
Troupe	1	-1	-1.0	-1	0
Collins	3	-3	-1.0	-1	0

					,	*		,	,	, ,
PASSING	Att	Cmp	Pct	Yards	Yds/Att	TD	Int	Lg	Sk/Yds	Rating
Young	382	238	62.3	2546	6.7	9	17	73	25/157	71.1
Collins	82	50	61.0	531	6.5	0	0	46	5/42	79.9
Titans	464	268	62.1	3077	6.6	9	17	73	30/199	72.6
Opponents	569	349	61.3	3428	6.0	21	22	69t	40/241	74.5

10-6 REG	ULA	R SE	ASUN	l, O-l	PLAY	YOFFS	• 31
I I a se tod a la			4		0.0	0	
Hentrich Bell			1 1	-8 -15	-8.0 -15.0	-8 -15	0
R.Williams			2	-15 -17	-8.5	-15 -6	0
Titans			543	2109	3.9	-o 42	17
			369	1478	4.0	62t	11
Opponents			369	14/0	4.0	021	11
RECEIVING			No	Yds	Avg	Lg	TD
Gage			55	750	13.6	73	2
R.Williams			55	719	13.1	48	4
Scaife			46	421	9.2	26	1
Moulds			32	342	10.7	46	0
Jones			21	248	11.8	35t	2
White			20	114	5.7	15	0
C.Brown			19	128	6.7	16	0
Hartstock			12	138	11.5	27	0
Hall			9	60	6.7	11	0
Henry			6	53	8.8	18	0
Troupe			5	47	9.4	13	0
Davis			5	38	7.6	13	0
Barclay			2	13	6.5	7	0
Ealy			1	6	6.0	6	0
Titans			288	3077	10.7	73	9
Opponents			349	3428	9.8	69t	21
INTERCEPTI	ONS		No	Yds	Avg	Lg	TD
Bulluck			5	63	12.6	35	0
Harper			3	62	20.7	32	0
Griffin			3	3	1.0	3	0
Fuller			2	137	68.5	76t	2
Hope			2	45	22.5	45	0
Lowry			2	18	9.0	17	0
Thornton			2	16	8.0	11	0
Finnegan			1	14	14.0	14	0
Hill			1	0	0.0	0	0
LaBoy			1	0	0.0	0	0
Titans			22	358	16.3	76t	2
Opponents			17	116	6.8	23	0
PUNTING	No	Yds	Avg	Net	ТВ	In Lg	ı В
Hentrich	70	2939	42.0	36.5	6	24 66	
Miller	3	121	40.3	37.0	0	1 52	2 0
Titans	73	3060	41.9	36.5	6	25 66	6 6
Opponents	81	3615	44.6	37.6	10	23 70	0
PUNT RETUI	PNS	No	FC	Yds	Avg	Lg	TD
Davis	MO	31	12	293	9.5	39	0
Jones		6	0	293	4.8	13	0
Barclay		3	1	34	11.3	19	0
Finnegan		2	3	11	5.5	9	0
Titans		42	16	367	8.7	39	<del></del> 0
Oppopopte		21	16	27/	0.7	80+	1

litans	42	16	367	8.7	39	U
Opponents	31	16	274	8.8	80t	1
KICKOFF RETU	JRNS	No	Yds	Avg	Lg	TD
Griffin		18	422	23.4	48	0
Barclay		14	304	21.7	37	0
Henry		13	272	20.9	46	0
Davis		2	37	18.5	19	0
Troupe		2	21	10.5	12	0
Lowry		1	15	15.0	15	0
Hartsock		1	14	14.0	14	0
Cramer		1	13	13.0	13	0
Titans		52	1098	21.1	48	0
Opponents		58	1404	24.2	76	0
FIELD GOALS		1-19	20-29	30-39	40-49	50+

Bironas/Titans: (20G, 31G), (30G, 36G), (33G, 27N), (30G, 40G, 47N), (48G), (52G, 25G, 21G, 30G, 28G, 43G, 29G, 29G), (35G, 23G), (47G, 53G), (36G, 49G), (56G, 37G), (28G, 23G), (53N), (44G, 29N), (37G, 37G, 40G, 25G), (46G) (40G, 54G, 33G)

0-0 10-12

0-0

10-12 12-12

7-8

12-12

5-6

9-10

9-10

4-5

4-5

3-6

Opponents: (226), (22G, 396, 20G, 36N), (), (32G, 53N, 28G, 48N, 50N), (23G, 43G), (), (50G, 43G, 54G), (40N), (), (21G, 39G), (26N), (45G, 50G), (20G), (36G), (51N), (37G)

Bironas Titans

Opponents

Vanden Bosch 12.0, Odom 8.0, Haynesworth 6.0, LaBoy 6.0, T.Brown 4.0, Finnegan 1.0, Fuller 1.0, Nickey 1.0, Thornton 1.0 Titans 40.0, Opponents 30.0

TACKLES (Solo-Assists-Total)

Thornton (97-43-140), Vanden Bosch (65-50-115), Bulluck (75-34-109), Finnegan (84-25-109), T.Brown (46-37-83), Harper (75-5-80), Fowler (42-31-73), Haynesworth (41-28-69), Hope (39-21-60), Lowry (41-20-61), Griffin (34-15-49), Odom (24-20-44), Starks (21-18-39), Tulloch (28-8-36), Fuller (27-8-35), LaBoy (15-5-20), Hill (13-1-14), Fisher (5-4-9), Veal (4-4-8), King (5-2-7), Conover (2-2-4), Herndon (3-0-3), Vickerson (2-1-3), Gardner (1-0-1), Nickey (1-0-1), Simon (0-1-1), Amato (0-0-0), Mahelona (0-0-0), Woods (0-0-0) Team Totals: 790-383-1173

## **USUAL STARTING LINEUP**

OFFENSE							
WR	Roydell Williams (86)						
LT	Michael Roos (71)						
LG	Jacob Bell (60)						
С	Kevin Mawae (68)						
RG	Benji Olson (75)						
RT	David Stewart (76)						
TE	Bo Scaife (80)						
WR	Justin Gage (12)						
TE	Ben Hartsock (88)						
OB	Vince Vouna (10)						

## DEFENSE

RB

LE	Antwan Odom (98)
LT	Tony Brown (97)
RT	Albert Haynesworth (92)
RE	Kyle Vanden Bosch (93)
LLB	David Thornton (50)
MLB	Ryan Fowler (52)
RLB	Keith Bulluck (53)
LCB	Nick Harper (20)
RCB	Cortland Finnegan (31)
99	Chris Hone (24)

Michael Griffin (33)

LenDale White (25)

## **SPECIALISTS**

Rob Bironas (2) Craig Hentrich (15)

Pro Bowl All-Pro

FS

GM: Mike Reinfeldt; Head Coach: Jeff Fisher Asst. Coaches: Norm Chow (off. coord.), Jim Schwartz (def. coord.), Dave McGinnis (Asst. head coach/LB), Sherman Smith (Asst. head coach/RB), Matt Burke (def. asst.), Chuck Cecil (DB), Marty Galbraith (ST asst.), Fred Graves (WR), Craig Johnson (QB), Alan Lowry (ST), Mike Munchak (OL), Marcus Robertson (Asst. Secondary), Jim Washburn (DL), Steve Watterson (strength & rehab.), John Zernhelt (TE)

## AMERICAN FOOTBALL CONFERENCE STANDINGS A FO F A OT 141

AFC EAST	w	L	T	Pct	
New England	16	0	0	1.000	
Buffalo	7	9	0	.438	
N.Y. Jets	4	12	0	.259	
Miami	1	15	0	.063	
AFC NORTH	W	L	Т	Pct	
Pittsburgh	10	6	0	.625	
Cleveland	10	6	0	.625	
Cincinnati	7	9	0	.438	
Baltimore	5	11	0	.313	
AFC SOUTH	W	L	Т	Pct	
Indianapolis	13	3	0	.813	
<ul> <li>* Jacksonville</li> </ul>	11	5	0	.688	
* Tennessee	10	6	0	.625	
Houston	8	8	0	.500	
AFC WEST	W	L	Т	Pct	
San Diego	11	5	0	.688	
Denver	7	9	0	.438	
Kansas City	4	12	0	.250	
Oakland	4	12	0	.250	

## NATIONAL FOOTBALL CONFERENCE STANDINGS

			_	_
NFC EAST	W	L	Т	Pct
Dallas	13	3	0	.667
<ul> <li>N.Y. Giants</li> </ul>	10	6	0	.625
<ul><li>* Washington</li></ul>	9	7	0	.563
Philadelphia	8	8	0	.500
NFC NORTH	W	L	Т	Pct
Green Bay	13	3	0	.813
Minnesota	8	8	0	.500
Detroit	7	9	0	.438
Chicago	7	9	0	.438
NFC SOUTH	W	L	Т	Pct
Tampa Bay	9	7	0	.563
Carolina	7	9	0	.438
New Orleans	7	9	0	.438
Atlanta	4	12	0	.250
NFC WEST	W	L	Т	Pct
Seattle	10	6	0	.625
Arizona	8	8	0	.500
San Francisco	5	11	0	.313
St. Louis	3	13	0	.188

# 2006 SEASON (8-8 REGULAR SEASON, 0-0 PLAYOFFS) · 2ND PLACE AFC SOUTH

DATE	OPPONENT	SCORE	W/L	ATT
Sep. 10	N.Y. JETS	16-23	L	69,143
Sep. 17	at San Diego	7-40	L	64,344
Sep. 24	at Miami	10-13	L	72,733
Oct. 1	DALLAS	14-45	L	69,143
Oct. 8	at Indianapolis	13-14	L	57,021
Oct. 15	at Washington	25-22	W	88,550
Oct. 22	BYE			
Oct. 29	HOUSTON	28-22	W	69,143
Nov. 5	at Jacksonville	7-37	L	66,524
Nov. 12	BALTIMORE	26-27	L	69,143
Nov. 19	at Philadelphia	31-13	W	69,232
Nov. 26	N.Y. GIANTS	24-21	W	69,143
Dec. 3	INDIANAPOLIS	20-17	W	69,143
Dec. 10	at Houston	26-20*	W	70,760
Dec. 17	JACKSONVILLE	24-17	W	69,143
Dec. 24	at Buffalo	30-29	W	54,765
Dec. 31	NEW ENGLAND	23-40	L	69,143
* Overtime				
		TITANI		ODD

	TITANS	OPP
Total First Downs	261	329
Rushing	105	121
Passing	133	181
Penalty	23	27
3rd Down: Made/Att	67/205	90/221
3rd Down Pct.	32.7	40.7
4th Down: Made/Att	7/17	10/17
4th Down Pct.	41.2	58.8
Possession Avg.	27:17	32:43
Total Net Yards	4810	5915
Avg. Per Game	300.6	369.7
Total Plays	945	1062
Avg. Per Play	5.1	5.6
Net Yards Rushing	2214	2313
Avg. Per Game	138.4	144.6
Total Rushes	469	506
Avg. Per Play	4.7	4.6
Net Yards Passing	2596	3602
Avg. Per Game	162.3	225.1
Sacked/Yards Lost	29/152	26/148
Gross Yards	2748	3750
Att./Comp.	447/226	530/335
Completion Pct.	50.6	63.2
Had Intercepted	19	17
Punts/Average	88/42.7	68/42.5
Net Punting Avg.	37.3	34.4
Penalties/Yards	94/803	102/906
Fumbles/Ball Lost	29/7	19/11
Touchdowns	36	46
Rushing	15	20
Passing	13	24
Returns	8	2

Titans		52 84	87 116	81 85	-		6	324 400
Opponents		04	110	00	) 115	,	U	400
SCORING	TD	RU	PA	RT	PAT	FG	S	TP
Bironas	0	0	0	0	32/32	22/28	0	98
Henry	7	7	0	0	0/0	0/0	0	44
Young	7	7	0	0	0/0	0/0	0	44
A.Jones	4	0	0	4	0/0	0/0	0	24
B.Jones	4	0	4	0	0/0	0/0	0	24
Bennett	3	0	3	0	0/0	0/0	0	20
Scaife	3	1	2	0	0/0	0/0	0	18
Troupe	2	0	2	0	0/0	0/0	0	12
Wade	2	0	2	0	0/0	0/0	0	12
T.Brown	1	0	0	1	0/0	0/0	0	6
Bulluck	1	0	0	1	0/0	0/0	0	6
Hope	1	0	0	1	0/0	0/0	0	6
Finnegan	1	0	0	1	0/0	0/0	0	6
Titans	36	15	13	8	32/32	22/28	3 2	324
Opponents	46	20	24	2	41/44	27/33	0	400

2-Pt Conversions: Bennett, Henry, Young, Titans 3-3, Opponents 1-2

RUSHING	No	Yds	Avg	Lg	TD
Henry	270	1211	4.5	70t	7
Young	83	552	6.7	39t	7
White	61	244	4.0	26	0
C.Brown	41	156	3.8	21	0
Hall	7	21	3.0	11	0
Scaife	1	13	13.0	13t	1
A.Jones	2	8	4.0	7	0
Roby	1	3	3.0	3	0
B.Jones	1	3	3.0	3	0

Minkow			1 1	3	3.0	3	0
Nickey							
Titans			469	2214	4.7	70t	15
Opponents			506	2313	4.6	73	20
RECEIVING			No	Yds	Avg	Lg	TD
Bennett			46	737	16.0	39	3
Wade			33	461	14.0	25	2
Scaife			29	370	12.8	34	2
B.Jones			27	384	14.2	53	4
Henry			18	78	4.3	12	0
Hall			15	138	9.2	28	0
White			14	60	4.3	13	0
							2
Troupe			13	150	11.5	32	_
R.Williams			8	121	15.1	20	0
Givens			8	104	13.0	27	0
Hartsock			6	68	11.3	23	0
A.Jones			2	31	15.5	17	0
Roby			2	28	14.0	21	0
Cramer			2	8	4.0	6	0
C.Brown			2	4	2.0	4	0
Wallace			1	6	6.0	6	0
Titans			226	2748	12.2	53	13
Opponents			335	3750	11.2	68t	24
Opponents			333	3/30	11.2	001	24
INTERCEPTION	ONS		No	Yds	Avg	Lq	TD
Hope			5	105	21.0	61t	
A.Jones			4	130	32.5	83t	1
Thompson			3	14	4.7	11	0
			2	20	10.0		
Hill			2	20	10.0	11	0
Sirmon			1	13	13.0	11 13	0
Sirmon Bulluck			1 1	13	13.0 0.0	11 13 0	0 0
Sirmon Bulluck Tulloch			1 1 1	13 0 0	13.0 0.0 0.0	11 13 0 0	0 0 0 0
Sirmon Bulluck Tulloch Titans			1 1 1	13 0 0	13.0 0.0 0.0 <b>16.6</b>	11 13 0 0	0 0 0 0
Sirmon Bulluck Tulloch			1 1 1	13 0 0	13.0 0.0 0.0	11 13 0 0	0 0 0 0
Sirmon Bulluck Tulloch Titans Opponents			1 1 1 17 19	13 0 0 282 250	13.0 0.0 0.0 16.6 13.2	11 13 0 0 83t 55t	0 0 0 0 2 2
Sirmon Bulluck Tulloch Titans Opponents PUNTING	No	Yds	1 1 1 17 19	13 0 0 282 250	13.0 0.0 0.0 16.6 13.2 TB	11 13 0 0 83t 55t	0 0 0 0 2 2 2
Sirmon Bulluck Tulloch Titans Opponents PUNTING Hentrich	88	3760	1 1 17 19 Avg	13 0 0 282 250 Net 37.3	13.0 0.0 0.0 16.6 13.2 TB	11 13 0 0 83t 55t	0 0 0 0 2 2 2 8 0
Sirmon Bulluck Tulloch Titans Opponents PUNTING Hentrich Titans	88 <b>88</b>	3760 <b>3760</b>	1 1 17 19 Avg 42.7 42.7	13 0 0 282 250 Net 37.3 37.3	13.0 0.0 0.0 16.6 13.2 TB 10	11 13 0 0 83t 55t In Lg 32 73	0 0 0 0 2 2 2 2 8 0 8
Sirmon Bulluck Tulloch Titans Opponents PUNTING Hentrich	88	3760	1 1 17 19 Avg	13 0 0 282 250 Net 37.3 37.3	13.0 0.0 0.0 16.6 13.2 TB	11 13 0 0 83t 55t	0 0 0 0 2 2 2 2 8 0 8
Sirmon Bulluck Tulloch Titans Opponents  PUNTING Hentrich Titans Opponents	88 <b>88</b> <b>68</b>	3760 3760 2888	1 1 17 19 Avg 42.7 42.7	13 0 0 282 250 Net 37.3 37.3 34.4	13.0 0.0 0.0 16.6 13.2 TB 10	11 13 0 0 83t 55t In Lg 32 73 32 73 18 6	0 0 0 0 2 2 2 1 8 0 1
Sirmon Bulluck Tulloch Titans Opponents PUNTING Hentrich Titans Opponents PUNT RETUR	88 <b>88</b> <b>68</b>	3760 3760 2888 No	1 1 17 19 Avg 42.7 42.7 42.5	13 0 0 282 250 Net 37.3 37.3 34.4	13.0 0.0 0.0 16.6 13.2 TB 10 4	11 13 0 0 83t 55t In Lg 32 73 32 73 18 64	0 0 0 0 2 2 2 3 0 1 1
Sirmon Bulluck Tulloch Titans Opponents  PUNTING Hentrich Titans Opponents  PUNT RETUR A.Jones	88 <b>88</b> <b>68</b>	3760 3760 2888 No 34	1 1 1 17 19 42.7 42.7 42.5	13 0 0 282 250 Net 37.3 37.3 34.4 Yds 440	13.0 0.0 0.0 16.6 13.2 TB 10 10 4	11 13 0 0 0 83t 55t In Lg 32 73 18 64	0 0 0 0 2 2 2 3 0 3 0 1 1
Sirmon Bulluck Tulloch Titans Opponents PUNTING Hentrich Titans Opponents PUNT RETUR A.Jones Wade	88 <b>88</b> <b>68</b>	3760 3760 2888 No 34 3	1 1 1 17 19 42.7 42.7 42.5 FC	13 0 0 282 250 Net 37.3 37.3 34.4 Yds 440 27	13.0 0.0 0.0 16.6 13.2 TB 10 10 4 Avg 12.9 9.0	11 13 0 0 83t 55t In Lg 32 73 32 73 18 66	0 0 0 2 2 2 3 8 0 1 1
Sirmon Bulluck Tulloch Titans Opponents PUNTING Hentrich Titans Opponents PUNT RETUR A.Jones Wade Titans	88 <b>88</b> <b>68</b>	3760 3760 2888 No 34 3	1 1 1 17 19 42.7 42.5 FC 3 3 6	13 0 0 282 250 Net 37.3 37.3 34.4 Yds 440 27 467	13.0 0.0 0.0 16.6 13.2 TB 10 10 4 Avg 12.9 9.0 12.6	11 13 0 0 83t 55t In L <sub>Q</sub> 32 7: 32 7: 18 6: Lg 90t 18	0 0 0 2 2 2 2 3 0 1 1 TD 3 0 3
Sirmon Bulluck Tulloch Titans Opponents PUNTING Hentrich Titans Opponents PUNT RETUR A.Jones Wade	88 <b>88</b> <b>68</b>	3760 3760 2888 No 34 3	1 1 1 17 19 42.7 42.7 42.5 FC	13 0 0 282 250 Net 37.3 37.3 34.4 Yds 440 27	13.0 0.0 0.0 16.6 13.2 TB 10 10 4 Avg 12.9 9.0	11 13 0 0 83t 55t In Lg 32 73 32 73 18 66	0 0 0 2 2 2 3 8 0 1 1
Sirmon Bulluck Tulloch Titans Opponents  PUNTING Hentrich Titans Opponents  PUNT RETUR A Jones Wade Titans Opponents	88 88 68 RNS	3760 3760 2888 No 34 3 37 33	1 1 1 17 19 42.7 42.7 42.5 FC 3 3 6 24	13 0 0 282 250 Net 37.3 37.3 34.4 Yds 440 27 467 278	13.0 0.0 0.0 16.6 13.2 TB 10 10 4 Avg 12.9 9.0 12.6 8.4	11 13 0 0 83t 55t In Lg 32 77 18 67 Lg 90t 18 90t 39	0 0 0 0 2 2 2 2 3 0 3 0 3 0 3 0 3 0 3 0
Sirmon Bulluck Tulloch Titans Opponents PUNTING Hentrich Titans Opponents PUNT RETUR A.Jones Wade Titans	88 88 68 RNS	3760 3760 2888 No 34 3 37 33	1 1 1 17 19 42.7 42.5 FC 3 3 6	13 0 0 282 250 Net 37.3 37.3 34.4 Yds 440 27 467	13.0 0.0 0.0 16.6 13.2 TB 10 10 4 Avg 12.9 9.0 12.6	11 13 0 0 83t 55t In L <sub>Q</sub> 32 7: 32 7: 18 6: Lg 90t 18	0 0 0 2 2 2 2 3 0 1 1 TD 3 0 3

A.Jones	34	3	440	12.9	90t	3
Wade	3	3	27	9.0	18	0
Titans	37	6	467	12.6	90t	3
Opponents	33	24	278	8.4	39	0
KICKOFF RETU	JRNS	No	Yds	Avg	Lg	TD
Wade		50	1194	23.9	48	0
A.Jones		20	521	26.1	70	0
Scaife		4	64	16.0	18	0
Cramer		3	37	12.3	21	0
White		1	14	14.0	14	0
Hartsock		1	5	5.0	5	0
Titans		79	1835	23.2	70	0
Opponents		58	1263	21.8	52	0
FIELD GOALS		1-19	20-29	30-39	40-49	50+
Bironas		0-0	10-11	7-7	4-8	1-2

**Bironas/Titans:** () () (51N, 22G) (33G, 39G) (22G, 47G) (32G, 26G, 30G) () () (21G, 41N, 43B) (36G) (48N, 49G) (25G, 60G) (41G, 33G) (44N, 27G) (42G, 20G, 30G) (25G, 23N, 27G, 27G) Opponents: (18G, 34N, 30N) (28G, 31G, 35G, 44G) (40G, 30N, 39G) (26N, 43G) () () (27G) (47G, 21G, 39G) (27G, 40G) (42G, 38G) () (53N,20G) (49G, 46G) (43G) (21G, 36G, 45G, 21G, 24G) (28G, 26G, 33N)

0-0 10-11

1-1

10-11

7-7

6-10 10-10

4-8

1-2

0-1

Titans

Opponents

ОТ

SACKS
Vanden Bosch 6.5, LaBoy 3.5, Starks 3.0, Bulluck 2.5, Haynesworth 2.0, Finnegan 2.0, T.Brown 1.5, Mahelona 1.0, A.Jones 1.0, Bockwoldt 1.0, Odom 0.5, Smith 0.5, Sirmon 0.5, Tulloch 0.5

Titans 26.0, Opponents 29.0

TACKLES (Solo-Assists-Total)
Bulluck (107-54-161), Hope (99-29-128), Thornton (93-29-122),
Vanden Bosch (67-51-118), Sirmon (67-38-105), Thompson (58-19-77), Smith (43-33-76), P.Jones (54-13-67), Hill (41-18-59), Haynesworth (34-25-59), Finnegan (47-10-57), LaBoy (31-26-57), Starks (36-20-56), T. Brown (33-18-51), Tulloch (23-14-37), Conover (12-9-21), Mahelona (12-9-21), Fuller (11-4-15), Odom (9-6-15), Bockwoldt (4-3-7), Scott (2-3-5), Woolfolk (4-0-4), Savage (2-2-4), Amato (2-1-3), Reynolds (2-0-2), Lowry (0-1-1)
Team Totals: 893-435-1328

PASSING	Att	Cmp	Pct	Yards	Yds/Att	TD	Int	Lg	Sk/Yds	Rating
Young	357	184	51.5	2199	6.2	12	13	53	25/129	66.7
Collins	90	42	46.7	549	6.1	1	6	36	4/23	42.3
Titans	447	226	50.6	2748	6.1	13	19	53	29/152	61.8
Onnonents	530	335	63.2	3750	71	24	17	681	26/1/18	86.0

## **USUAL STARTING LINEUP**

JEFENS	<b>5</b> E
<b>NR</b>	Brandon Jones (81)
.T	Michael Roos (71)
_G	Jacob Bell (60)
0	Kevin Mawae (68)
RG	Benji Olson (75)
RT	David Stewart (76)

ΤE Bo Scaife (80) WR Drew Bennett (83) Ahmard Hall (45) FB QB Vince Young (10) RB Travis Henry (20)

## DEFENSE

Kyle Vanden Bosch (93) IT Robaire Smith (98) Albert Haynesworth (92) RT RE Travis LaBoy (91) LLB David Thornton (50) MLB Peter Sirmon (59) Keith Bulluck (53) RLB Reynaldo Hill (21) Pacman Jones (32) RCB Chris Hope (24) Lamont Thompson (28) SS FS

## **SPECIALISTS**

Rob Bironas (2) Craig Hentrich (15)

## Pro Bowl All-Pro

GM: Floyd Reese; Head Coach: Jeff Fisher Asst. Coaches: Norm Chow (off. coord.), Jim Schwartz (def. coord.), Dave McGinnis (Asst. head coach/LB), Sherman Smith (Asst. head coach/RB), Matt Burke (def. asst.), Chuck Cecil (S/nickel), Marty Galbraith (ST asst.), Craig Johnson (QB), Alan Lowry (ST), Mike Munchak (OL), Ray Sherman (WR), Jim Washburn (DL), Steve Watterson (strength & rehab.), Everett Withers (DB), John Zernhelt

## AMERICAN FOOTBALL CONFERENCE STANDINGS

AFC EAST	w	L	Т	Pct
New England	12	4	0	.750
* N.Y. Jets	10	6	0	.625
Buffalo	7	9	0	.438
Miami	6	10	0	.375
AFC NORTH	W	L	Т	Pct
Baltimore	13	3	0	.812
Cincinnati	8	8	0	.500
Pittsburgh	8	8	0	.500
Cleveland	4	12	0	.250
AFC SOUTH	W	L	Т	Pct
Indianapolis	12	4	0	.750
Tennessee	8	8	0	.500
Jacksonville	8	8	0	.500
Houston	6	10	0	.375
AFC WEST	W	L	Т	Pct
San Diego	14	2	0	.875
<ul> <li>* Kansas City</li> </ul>	9	7	0	.562
Denver	9	7	0	.562
Oakland	2	14	0	.125

## NATIONAL FOOTBALL CONFERENCE STANDINGS

NFC EAST	VV	L	- 1	PCt
Philadelphia	10	6	0	.625
* Dallas	9	7	0	.562
* N.Y. Giants	8	8	0	.500
Washington	5	11	0	.312
NFC NORTH	W	L	Т	Pct
Chicago	13	3	0	.812
Green Bay	8	8	0	.500
Minnesota	6	10	0	.375
Detroit	3	13	0	.188
NFC SOUTH	W	L	Т	Pct
New Orleans	10	6	0	.625
Carolina	8	8	0	.500
Atlanta	7	9	0	.438
Tampa Bay	4	12	0	.250
NFC WEST	W	L	Т	Pct
Seattle	9	7	0	.562
St. Louis	8	8	0	.500
San Francisco	7	9	0	.438
Arizona	5	11	0	.312

\* Wild Card for Playoffs

NEC EAST

# 2005 SEASON (4-12 REGULAR SEASON, O-O PLAYOFFS) · 3RD PLACE AFC SOUTH

DATE	OPPONENT	SCORE	W/L	ATT
Sep. 11	at Pittsburgh	7-34	L	62,931
Sep. 18	BALTIMORE	25-10	W	69,149
Sep. 25	at St. Louis	27-31	L	65,835
Oct. 2	INDIANAPOLIS	10-31	L	69,149
Oct. 9	at Houston	34-20	W	70,430
Oct. 16	CINCINNATI	23-31	L	69,149
Oct. 23	at Arizona	10-20	L	39,482
Oct. 30	OAKLAND	25-34	L	69,149
Nov. 6	at Cleveland	14-20	L	72,594
Nov. 13	BYE			
Nov. 20	JACKSONVILLE	28-31	L	69,149
Nov. 27	SAN FRANCISCO	33-22	W	69,149
Dec. 4	at Indianapolis	3-35	L	57,228
Dec. 11	HOUSTON	13-10	W	69,149
Dec. 18	SEATTLE	24-28	L	69,149
Dec. 24	at Miami	10-24	L	72,001
Jan. 1	at Jacksonville	13-40	L	65,485
* Overtime				
		TITAN	e	OPP

	TITANS	OPP
Total First Downs	279	294
Rushing	72	89
Passing	191	180
Penalty	16	25
3rd Down: Made/Att	75/218	71/200
3rd Down Pct.	34.4	35.5
4th Down: Made/Att	9/31	7/11
4th Down Pct.	29.0	63.6
Possession Avg.	31:13	28:47
Total Net Yards	5122	5110
Avg. Per Game	320.1	319.4
Total Plays	1022	960
Avg. Per Play	5.0	5.3
Net Yards Rushing	1525	1894
Avg. Per Game	95.3	118.4
Total Rushes	397	449
Avg. Per Play	3.8	4.2
Net Yards Passing	3597	3216
Avg. Per Game	224.8	201.0
Sacked/Yards Lost	31/200	41/246
Gross Yards	3797	3462
Att./Comp.	594/358	470/296
Completion Pct.	60.3	63.0
Had Intercepted	14	9
Punts/Average	78/43.2	85/44.1
Net Punting Avg.	78/37.8	85/37.5
Penalties/Yards	125/1002	95/718
Fumbles/Ball Lost	27/12	20/11
Touchdowns	33	51
Rushing	8	12
Passing	20	33
Returns	5	6

<b>BY PERIODS</b>		1	2		3	4 O	Т	PTS
Titans		50	88	8	3 7	8	0	299
Opponents		79	132	10	8 10	2	0	421
SCORING	TD	RU	PA	RT	PAT	FG	S	TP
Bironas	0	0	0	0	30/32	23/29	0	99
Brown	7	5	2	0			0	42
Bennett	4	0	4	0			0	24
Troupe	4	0	4	0			0	24
B. Jones	2	0	2	0			0	12
Kinney	2	0	2	0			0	12
Odom	2	0	0	2			0	12
Payton	2	2	0	0			0	12
Scaife	2	0	2	0			0	12
R. Williams	2	0	2	0			0	12
Fleming	1	0	1	0			0	6
Hill	1	0	0	1			0	6
P. Jones	1	0	0	1			0	6
Kassell	1	0	0	1			0	6
McNair	1	1	0	0			0	6
Roby	1	0	1	0			0	6
Wade LG	1	0	0	1			0	6
Reynolds	0	0	0	0			1	2
Titans	33	8	20	5	30/32	23/29	1	299
Opponents	51	12	33	6	48/49	21/27	0	421

## 2-Pt Conversions: Titans 0-1, Opponents 2-2

RUSHING	No	Yds	Avg	Lg	TD
Brown	224	851	3.8	38t	5
Henry	88	335	3.8	29	0
McNair	32	139	4.3	19	1
Payton	33	105	3.2	15	2
Mauck	7	39	5.6	12	0
Nash	6	32	5.3	8	0

PASSING	Att	Cmp	Pct	Yards	Yds/Att	TD	Int	Lg	Sk/Yds	Rating
McNair	476	292	61.3	3161	6.64	16	11	57	20/134	82.4
Volek	88	50	56.8	474	5.39	4	2	55t	9/45	77.6
Mauck	27	15	55.6	136	5.04	0	1	17	1/8	53.9
Hentrich	2	1	50.0	26	13.0	0	0	26	0/0	95.8
Bennett	1	0	0.0	0	0.0	0	0	0	0/0	39.6
P. Jones	0	0		0		0	0		1/13	
Titans	594	358	60.3	3797	6.39	20	14	57	31/200	80.3
Opponents	470	296	63.0	3462	7.37	33	9	63t	41/246	100.7

		<u> </u>			
Roby	2	16	8.0	11	0
	1				0
Bennett		3	3.0	3	-
Volek	1	3	3.0	3	0
B. Jones	1	1	1.0	1	0
Wade LG	1	1	1.0	1	0
Wade TM	1	1	1.0	1	0
Hentrich	1	0	0.0	0	0
Titans	397	1525	3.8	38t	8
Opponents	449	1894	4.2	52	12
RECEIVING	No	Yds	Avg	Lg	TD
Bennett	58	738	12.7	55t	4
Kinney	55	543	9.9	27	2
Troupe	55	530	9.6	35	4
Scaife	37	273	7.4	19	2
	37 25	327	13.1	19 57	2
Brown	25 23		13.1	38t	2
B. Jones		299			
Calico	22	191	8.7	18	0
R. Williams	21	299	14.2	50t	2
Roby	21	289	13.8	32	1
Wade LG	14	120	8.6	17	0
Wade TM	4	40	10.0	15	0
Henry	13	117	9.0	42	0
Fleming	10	69	6.9	18	1
Payton	6	30	5.0	9	0
Nash	3	14	4.7	7	0
Guenther	2	13	6.5	8	0
Nickey	1	26	26.0	26	0
Small	i	6	6.0	6	0
Roos	1	-7	-7.0	-7	0
Titans	358	3797	10.6	57	20
Opponents	296	3462	11.7	63t	33
Орропента	290	3402	11.7	031	33
INTERCEPTIONS	No	Yds	Avg	Lg	TD
Hill	3	88	29.3	52t	1
Bulluck	2	16	8.0	16	0
Kassell	1	21	21.0	21t	1
Woolfolk	1	3	3.0	3	0
T. Williams	1	1	1.0	1	0
Thompson	1	0	0.0	0	0
Titans	9	129	14.3	52t	
Opponents	14	293	20.9	85t	4
			_0.0		

Titans Opponents		9 14	129 293	14.3 20.9	52 85		4	
PUNTING	No	Yds	Avg	Net	ТВ	In	Lg	В
Hentrich	78	3371	43.2	37.8	14	21	59	0
Titans Opponents	78 85	3371 3746	43.2 44.1	37.8 37.5	14 7	21 16	59 74	0 1

PUNT RETURNS	No	FC	Yds	Avg	Lg	TD
Wade LG	33	9	317	9.6	73t	1
P. Jones	29	8	272	9.4	52t	1
Thurman TM	9	5	31	3.4	11	0
B. Jones	5	0	75	15.0	32	0
Thompson	1	0	31	31.0	31	0
Ta. Williams	1	0	9	9.0	9	0
Titans	45	13	418	9.3	52t	1
Opponents	32	20	144	4.5	15	0
KICKOFF RETUR	NS	No	Yds	Avg	Lg	TD
P. Jones		43	1127	26.2	85	0
Roby		22	495	22.5	59	0
Payton		2	24	12.0	24	0
Thurman TM		2	42	21.0	25	0
Fleming		1	9	9.0	9	0
Titans		70	1697	24.2	85	0
Opponents		57	1290	22.6	50	0
FIELD GOALS		1-19	20-29	30-39	40-49	50+
Bironas		0/0	10/10	6/7	5/7	2/5
Titans		0/0	10/10	6/7	5/7	2/5
Opponents		1/1	6/6	9/14	5/5	0/1

Bironas/Titans: (47N) (39G, 29G, 47G) (41G, 39G) (34G, 38N) (52G, 58N, 49G) (24G, 29G, 47G) (53G) (39G, 24G) (50N) ( ) (35G, 41G, 21G, 22G) (51N, 24G) (46N, 23G, 21G) (38G) (24G) ()

Opponents: (44G, 27G) (30G) (46G) (20G) (32G, 38G, 43G, 47G) (52N, 21G) (33G, 24G) (22G, 32G) (37G, 19G, 39N) (31G) (34N) ( ) (30G, 37B, 31N) (36B) (25G) (46G, 38G)

Vanden Bosch 12.5, LaBoy 6.5, Bulluck 5, Long 3.5, Haynesworth 3, Starks 3, Sirmon 2.5, Odom 2, Schobel 1, Thompson 1, Clauss 0.5, Waddell 0.5

Titans 41, Opponents 31

TACKLES (Solo-Assists-Total)
Bulluck (106-44-150), Vanden Bosch (55-45-100), Sirmon (56-33-89), Kassell (56-33-89), Haynesworth (52-33-85), T. Williams

(65-18-83), Thompson (63-15-78), Starks (40-38-78), LaBoy (36-28-64), P. Jones (43-10-53), Woolfolk (42-10-52), Odom (28-22-50), Long (30-19-49), Hill (40-6-46), Clauss (13-17-30), Boiman (13-15-28), Waddell (13-4-17), Reynolds (9-5-14), Schobel (7-4-11), Beckham (9-1-10), Sandy (1-1-2), Spencer (1-0-1), Nickey (1-0-1), Gardner (0-0-0), Fuller (0-0-0) Team Totals: 779-401-1180

## **USUAL STARTING LINEUP**

OFFENSE								
WR	Drew Bennett (83)							
LT	Brad Hopkins (72)							
LG	Zach Piller (69)							

Justin Hartwig (77) Benji Olson (75) Michael Roos (71) Erron Kinney (88) RT TE WR Brandon Jones (81)

Troy Fleming (44)/Ben Troupe (84) Steve McNair (9) FB/TE QB Chris Brown (29)

## DEFENSE

С

## LE Kyle Vanden Bosch (93)

Randy Starks (90) Albert Haynesworth (92) LT RT RE Antwan Odom (98) LLB Peter Sirmon (59) MLB Brad Kassell (55) RLB Keith Bulluck (53) LCB Reynaldo Hill (21) RCB Pacman Jones (32) SS Tank Williams (25) FS Lamont Thompson (28)

## **SPECIALISTS**

Rob Bironas (2) Craig Hentrich (15)

## Pro Bowl All-Pro

GM: Floyd Reese; Head Coach: Jeff Fisher

Asst. Coaches: Norm Chow (off. coord.), Jim Schwartz (def. coord.), George Henshaw (asst. head coach/ off.), Dave McGinnis (LB), Chuck Cecil (S/nickel), Marty Galbraith (ST asst.), Ned James (off. asst.), Craig Johnson (QB), Alan Lowry (ST), Mike Munchak (OL), Ray Sherman (WR), Sherman Smith (RB), Jim Washburn (DL), Steve Watterson (strength and conditioning), Everett Withers (DB)

AMERICAN FOOT	BALL C	ONFERE	NCE ST	ANDINGS
AFC EAST	W	L	Т	Pct
New England	10	6	0	.625
Miami	9	7	0	.562
Buffalo	5	11	0	.312
N.Y. Jets	4	12	0	.250
AFC NORTH	W	L	Т	Pct
Cincinnati	11	5	0	.688
* Pittsburgh	11	5	0	.688
Baltimore	6	10	0	.375
Cleveland	6	10	0	.375
AFC SOUTH	W	L	Т	Pct
Indianapolis	14	2	0	.875
<ul> <li>Jacksonville</li> </ul>	12	4	0	.750
Tennessee	4	12	0	.250
Houston	2	14	0	.125
AFC WEST	W	L	Т	Pct
Denver	13	3	0	.812
Kansas City	10	6	0	.625
San Diego	9	7	0	.562
Oakland	4	12	0	.250
NATIONAL FOOT				
NFC EAST	W	L	Т	Pct
N.Y. Giants	11	5	0	.688
<ul><li>* Washington</li></ul>	10	6	0	.625
Dallas	9	7	0	.562
Philadelphia	6	10	0	.375
NFC NORTH	W	L	T	Pct
Chicago	11	5	0	.688
Minnesota	9	7	0	.562
Detroit	5	11	0	.312
Green Bay	4	12	0	.250
NFC SOUTH	W	L	T	Pct
Tampa Bay	11	5	0	.688
* Carolina	11	5	0	.688
Atlanta	8	8	0	.500
New Orleans	3	13	0	.188
			Т	Pct
NFC WEST	W	L		
Seattle	13	3	0	.812
Seattle St. Louis	13 6	3 10	0	.812 .375
Seattle St. Louis Arizona	13 6 5	3 10 11	0 0 0	.812 .375 .312
Seattle St. Louis	13 6	3 10	0	.812 .375

# 2004 SEASON (5-11 REGULAR SEASON, 0-0 PLAYOFFS) · 4TH PLACE AFC SOUTH

DATE	OPPONENT	SCORE	W/L	ATT
Sep. 11	at Miami	17-7	W	69,987
Sep.19	INDIANAPOLIS	17-31	L	68,932
Sep. 26	JACKSONVILLE	12-15	L	68,932
Oct. 3	at San Diego	17-38	L	54,006
Oct. 11	at Green Bay	48-27	W	70,420
Oct. 17	HOUSTON	10-20	L	68,932
Oct. 24	at Minnesota	3-20	L	64,108
Oct. 31	CINCINNATI	27-20	W	68,932
Nov. 7	BYE			
Nov. 14	CHICAGO	17-19*	L	68,932
Nov. 21	at Jacksonville	18-15	W	69,703
Nov. 28	at Houston	21-31	L	70,721
Dec. 5	at Indianapolis	24-51	L	57,278
Dec. 13	KANSAS CITY	38-49	L	68,932
Dec. 19	at Oakland	35-40	L	44,299
Dec. 25	DENVER	16-37	L	68,809
Jan. 2	DETROIT	24-19	W	68,809
* Overtime				

	TITANS	OPP
Total First Downs	308	318
Rushing	85	99
Passing	200	189
Penalty	23	30
3rd Down: Made/Att	74/217	62/186
3rd Down Pct.	34.1	33.3
4th Down: Made/Att	12/27	9/12
4th Down Pct.	44.4	75.0
Possession Avg.	31:40	28:20
Total Net Yards	5487	5724
Avg. Per Game	342.9	357.8
Total Plays	1053	977
Avg. Per Play	5.2	5.9
Net Yards Rushing	1871	1917
Avg. Per Game	116.9	119.8
Total Rushes	420	421
Avg. Per Play	4.5	4.6
Net Yards Passing	3616	3807
Avg. Per Game	226.0	237.9
Sacked/Yards Lost	44/317	32/220
Gross Yards	3933	4027
Att./Comp.	589/356	524/333
Completion Pct.	60.4	63.5
Had Intercepted	19	18
Punts/Average	79/42.9	74/43.6
Net Punting Avg.	79/38.2	74/38.8
Penalties/Yards	110/923	95/774
Fumbles/Ball Lost	33/12	22/12
Touchdowns	41	52
Rushing	12	18
Passing	27	29
Returns	2	5

DI FERIODO					J	4 0		FIS
Titans		106	111	4	9 7	8 (	)	344
Opponents		76	117	9	9 14	5 2	2	439
••								
SCORING	TD	RU	PA	RT	PAT	FG	S	TP
Anderson	0	0	0	0	37/37	17/22	0	88
Bennett	11	0	11	0			0	66
Mason	7	0	7	0			0	42
Brown	6	6	0	0			0	36
A. Smith	4	4	0	0			0	24
Kinney	3	0	3	0			0	18
Fleming	2	0	2	0			0	12
Meier	2	0	2	0			0	12
McNair	1	1	0	0			0	8
Berlin	1	0	1	0			0	6
Bulluck	1	0	0	1			0	6
Thompson	1	0	0	1			0	6
Troupe	1	0	1	0			0	6
Volek	1	1	0	0			0	6
Elling TM	0	0	0	0	2/2	1/2	0	5
Hentrich	0	0	0	0	0/0	1/3	0	3
Titans	41	12	27	2	39/39	19/27	0	344
Opponents	52	18	29	5	50/50	23/28	3	439

ОТ PTS

BY PERIODS

## 2-Pt Conversions: McNair, Titans 1-2, Opponents 1-2

RUSHING	No	Yds	Avg	Lg	TD
Brown	220	1067	4.9	52	6
A. Smith	137	509	3.7	43	4
McNair	23	128	5.6	23	1
Holcombe	17	62	3.6	20	0
Volek	11	50	4.5	14	1
Fleming	7	40	5.7	13	0
Bennett	1	12	12.0	12	0
Hentrich	1	8	8.0	8	0

Johnson			2	-2	-1.0	-1		0
Mason			1	-3	-3.0	-3		0
Titans			420	1871	4.5	52		12
Opponents			421	1917	4.6	55		18
RECEIVING			No	Yds	Avg	Lg		TD
Mason			96	1168	12.2	37t		7
Bennett			80	1247	15.6	48t		11
Troupe			33	329	10.0	33		1
Kinney			25	193	7.7	21		3
Meier			25	127	5.1	29		2
A. Smith			22	169	7.7	31		0
Berlin			20	278	13.9	31		1
Brown			20	147	7.4	21		0
Fleming			19	164	8.6	37		2
Holcombe			11	60	5.5	9		0
McAddley			2	38	19.0	36		0
Calico			2	13	6.5	9		0
Volek			1	0	0.0	0		0
Titans			356	3933	11.0	48t		27
Opponents			333	4027	12.1	62		29
INTERCEPTION	ONS		No	Yds	Avg	Lg		TD
Dyson			6	135	22.5	44		0
Thompson			4	77	19.3	37t		1
Bulluck			2	25	12.5	25		0
Woolfolk			1	25	25.0	25		0
Tank Williams			1	13	13.0	13		0
McGarrahan			1	11	11.0	11		0
Rolle			1	0	0.0	0		0
Waddell			1	0	0.0	0		0
Gardner			1	-1	-1.0	-1		0
Titans			18	285	15.8	44		1
Opponents			19	306	16.1	51t		2
DUNTING	N.	Vala	A	Net	TD	la.		В
PUNTING Hentrich	<b>No</b> 73	Yds 3117	Avg 42.7		<b>TB</b> 8	<u>In</u> 20	<b>Lg</b> 64	
Elling TM	6	272	45.3		1	1	58	0
Titans	79	3389	45.3 <b>42.9</b>		9	21	64	0
	79	3223	42.9		9	24	66	0
Opponents	74	3223	43.0	30.0	9	24	00	U
PUNT RETUR	RNS	No	FC	Yds	Avg	Lg		TD
Mason		24	12	93	3.9	13		0
Waddell		9	3	54	6.0	18		0
Berlin		7	1	26	3.7	13		0
Titans		40	16	173	4.3	20		0
Opponents		31	26	195	6.3	75t		1
KICKOFF RE	TURI	NS	No	Yds	Avg	Lg		TD

Berlin	/	1	26	3.7	13	U
Titans	40	16	173	4.3	20	0
Opponents	31	26	195	6.3	75t	1
KICKOFF RETU	JRNS	No	Yds	Avg	Lg	TD
McAddley		38	849	22.3	45	0
Fleming		18	316	17.6	30	0
Waddell		17	342	20.1	33	0
Holcombe		3	26	8.7	14	0
Bennett		1	-8	-8.0	-8	0
Kinney		1	21	21.0	21	0
Schobel		1	12	12.0	12	0
Titans		79	1558	19.7	45	0
Opponents		69	1389	20.1	35	0

FIELD GOALS	1-19	20-29	30-39	40-49	50+
Anderson	0/0	4/5	4/4	9/12	0/1
Hentrich	0/0	0/0	0/0	0/0	1/3
Elling TM	0/0	1/1	0/1	0/0	0/0
Titans	0/0	5/6	4/5	9/12	1/4
Opponents	0/0	12/12	5/7	3/6	3/3

Anderson: () (39G) (26G, 40G) (24G) (36G, 38G, 42B) (40G) (40G) (23G, 45G) (33G) (41G) () (45G, 43B) (50N, 27G) (41N) (44G, 43G) (40G, 27B)

(44G, 43G) (40G, 27B)

Hentrich: ()()()()()()()()(58N, 52B)()()()()()()(50G)()

Team: (33N, 22G) (39G) (26G, 40G) (24G) (36G, 38G, 42B) (40G) (40G) (23G, 45G) (58N, 33G, 52B) (41G)() (45G, 43B) (50N, 27G) (41N) (44G, 43G, 50G) (40G, 27B)

Opponents: (46N) (28G) () (31G) (39G, 53G) (21G, 50G) (29G, 29G) (28G, 50G) (39N, 29G) (35G, 48G, 44N) (29G, 41B) (47G, 20G, 37G) ( ) (42G) (22G, 34N, 22G, 30G) (26G, 26G)

Carter 6.0, Bulluck 5.0, Long 5.0, Starks 4.5, LaBoy 3.5, Hall 2.5, Odom 2.0, Haynesworth 1.0, Williams 1.0, Schulters 1.0, McGarrahan 0.5

Titans 32.0, Opponents 44.0

TACKLES (Solo-Assists-Total)
Bulluck (108-63-171), Kassell (83-45-128), Carter (40-42-82), Hall (42-30-72), Thompson (56-7-63), Haynesworth (39-23-62), Starks (28-25-53), Williams (42-10-52), Long (31-17-48), Odom (21-22-43), Dyson (34-6-40), Woolfolk (35-5-40), LaBoy (18-16-34), Nickey (28-6-34), Waddell (29-2-31), McGarrahan

PASSING	Att	Cmp	Pct	Yards	Yds/Att	TD	Int	Lg	Sk/Yds	Rating
Volek	357	218	61.1	2486	6.96	18	10	48t	30/216	87.1
McNair	215	129	60.0	1343	6.25	8	9	37t	13/95	73.1
Johnson	12	6	50.0	68	5.67	0	0	33	1/6	67.4
Hentrich	4	2	50.0	10	2.50	0	0	6	0/0	56.3
Bennett	1	1	100.0	26	26.00	1	0	26t	0/0	158.3
Titans	589	356	60.4	3933	6.68	27	19	48t	44/317	82.1
Opponents	524	333	63.5	4027	7.69	29	18	62	32/220	91.2

(26-3-29), Rolle (24-2-26), Ena (15-10-25), Boiman (7-17-24), Clauss (9-8-17), Schobel (10-5-15), Calmus (11-4-15), Schulters (12-0-12), Gardner (9-1-10), Thomas (5-2-7), Reynolds (4-1-5), Beckham (5-0-5), Amato (3-1-4) Team Totals: 774-373-1,147

## **USUAL STARTING LINEUP**

OFFEN	DE .
WR	Derrick Mason (85)
LT	Brad Hopkins (72)
LG	Jacob Bell (60)
С	Justin Hartwig (77)
RG	Benji Olson (75)
RT	Fred Miller (71)
TE	Erron Kinney (88)
WR	Drew Bennett (83)
FB	Robert Holcombe (35)
QB	Steve McNair (9)/Billy Volek (7)

# **DEFENSE**

RB

Antwan Odom (98) LE Kevin Carter (93) Albert Haynesworth (92) Carlos Hall (97) RT RE Rocky Boiman (50) Brad Kassell (55) Keith Bulluck (53) MLB RLB LCB Andre Dyson (22) RCB Samari Rolle (21) SS Tank Williams (25) Lamont Thompson (28) FS

Chris Brown (29)

## **SPECIALISTS**

Gary Anderson (1) Craig Hentrich (15)

Pro Bowl All-Pro

GM: Floyd Reese; Head Coach: Jeff Fisher Asst. Coaches: Mike Heimerdinger (off. coord.), Jim Schwartz (def. coord.), George Henshaw (asst. head coach/off.), Dave McGinnis (LB), Chuck Cecil (S/Nickel), Ned James (off. asst.), Craig Johnson (QB), Alan Lowry (ST), Mike Munchak (OL), Sherman Smith (RB), Steve Walters (WR), Jim Washburn (DL), Steve Watterson (strength & rehab.), Everett Withers (DB)

	AMERIC. AFC EAST
	AFC EAST
	New Er
	* N.Y. Je
	Buffalo
	Miami
	AFC NORT
	Pittsbur
	Baltimo
	Cincinn
	Clevela
	AFC SOUT
	Indiana
	Jacksoi
	Housto
	Tennes
	AFC WEST
	San Die
	* Denver
	Kansas
	Oaklan
	NFC EAST
	Philade
	N.Y. Gia
	Dallas
	Washin
	NFC NORT
	Green I
	* Minnes
	Detroit
	Chicago
	NEC COUR

AMERICAN FOOT	TBALL C	ONFERE	NCE ST	ANDINGS
AFC EAST	W	L	Т	Pct
New England	14	2	0	.875
* N.Y. Jets	10	6	0	.625
Buffalo	9	7	0	.562
Miami	4	12	0	.250
AFC NORTH	W	L	Т	Pct
Pittsburgh	15	1	0	.938
Baltimore	9	7	0	.562
Cincinnati	8	8	0	.500
Cleveland	4	12	0	.250
AFC SOUTH	W	L	Т	Pct
Indianapolis	12	4	0	.750
Jacksonville	9	7	0	.562
Houston	7	9	0	.438
Tennessee	5	11	0	.312
AFC WEST	W	L	Т	Pct
San Diego	13	3	0	.812
* Denver	10	6	0	.625
Kansas City	7	9	0	.438
Oakland	5	11	0	.312

NATIONAL FOOT	BALLC	ONEEDE	NCE ST	ANDINGS
NFC EAST	W	L	T	Pct
Philadelphia	13	3	0	.812
N.Y. Giants	6	10	0	.375
Dallas	6	10	0	.375
Washington	6	10	0	.375
NFC NORTH	W	L	Т	Pct
Green Bay	10	6	0	.625
* Minnesota	8	8	0	.500
Detroit	6	10	0	.375
Chicago	5	11	0	.312
NFC SOUTH	W	L	Т	Pct
Atlanta	11	5	0	.688
New Orleans	8	8	0	.500
Carolina	7	9	0	.438
Tampa Bay	5	11	0	.312
NFC WEST	W	L	Т	Pct
Seattle	9	7	0	.562
* St. Louis	8	8	0	.500
Arizona	6	10	0	.375
San Francisco	2	14	0	.125

<sup>\*</sup> Wild Card for Playoffs

# 2003 SEASON (12-4 REGULAR SEASON, 1-1 PLAYOFFS) · 2ND PLACE AFC SOUTH

DATE	OPPONENT	SCORE	W/L	ATT
Sep. 7	OAKLAND	25-20	W	68,809
Sep.14	at Indianapolis	7-33	L	59,999
Sep. 21	NEW ORLEANS	27-12	W	68,809
Sep. 28	at Pittsburgh	30-13	W	63,244
Oct. 5	at New England	30-38	L	68,436
Oct. 12	HOUSTON	38-17	W	68,809
Oct. 19	at Carolina	37-17	W	72,851
Oct. 26	at Jacksonville	30-17	W	55,918
Nov. 2	BYE			
Nov. 9	MIAMI	31-7	W	68.809
Nov. 16	JACKSONVILLE	10-3	W	68,809
Nov. 23	at Atlanta	38-31	W	70,891
Dec.1	at NY Jets	17-24	L	77,710
Dec. 7	INDIANAPOLIS	27-29	L	68,809
Dec. 14	BUFFALO	28-26	W	68,809
Dec. 21	at Houston	27-24	W	70,758
Dec. 28	TAMPA BAY	33-13	W	68,809
Jan. 3	at Baltimore	20-17	W	69,452
Jan. 10	at New England	14-17	L	68,436
* Overtime				

	TITANS	OPP
Total First Downs	310	275
Rushing	84	79
Passing	211	167
Penalty	15	29
3rd Down: Made/Att	86/211	51/184
3rd Down Pct.	40.8	27.7
4th Down: Made/Att	6/14	11/18
4th Down Pct.	42.9	61.1
Possession Avg.	32:52	27:08
Total Net Yards	5501	4901
Avg. Per Game	343.8	306.3
Total Plays	1013	926
Avg. Per Play	5.4	5.3
Net Yards Rushing	1623	1295
Avg. Per Game	101.4	80.9
Total Rushes	486	342
Avg. Per Play	3.3	3.8
Net Yards Passing	3878	3606
Avg. Per Game	242.4	225.4
Sacked/Yards Lost	25/153	38/223
Gross Yards	4031	3829
Att./Comp.	502/315	546/332
Completion Pct.	62.7	60.8
Had Intercepted	9	21
Punts/Average	71/43.9	78/42.2
Net Punting Avg.	71/37.8	78/35.9
Penalties/Yards	110/887	96/793
Fumbles/Ball Lost	24/12	21/13
Touchdowns	48	35
Rushing	11	10
Passing	30	20
Returns	7	5

BY PERIODS		1	2		3	4 01		PTS
Titans		103	120		2 13		)	435
Opponents		52	75	7	5 12	2 (	)	324
SCORING	TD	RU	PA	RT	PAT	FG	S	TP
Anderson	0	0	0	0	42/42	27/31	0	123
Mason	8	0	8	0			0	48
McCareins	8	0	7	1			0	48
George	5	5	0	0			0	30
Calico	4	0	4	0			0	26
McNair	4	4	0	0			0	26
Bennett	4	0	4	0			0	24
Kinney	4	0	3	1			0	24
Holcombe	2	1	1	0			0	14
Hentrich	0	0	0	0	1/1	4/5	0	13
Dyson	2	0	0	2			0	12
Wycheck	2	0	2	0			0	12
Boiman	1	0	0	1			1	8
Berlin	1	0	1	0			0	6
Bulluck	1	0	0	1			0	6
Rolle	1	0	0	1			0	6
Volek	1	1	0	0			0	6
Nedney	0	0	0	0	0/1	1/1	0	3
Titans	48	11	30	7	43/44	32/37	1	435
Opponents	35	10	20	5	34/34	26/30	0	324

2-Pt Conversions: Calico, McNair, Holcombe, Titans 3-4, Opponents 0-1

RUSHING	No	Yds	Avg	Lg	TD
George	312	1031	3.3	27	5
Brown	56	221	3.9	28	0
Holcombe	63	201	3.2	21	1
McNair	38	138	3.6	23	4

IIZ-4 KEUL	JUI	K JE	HOUI	1, 1-1	FLAI		- 41
McCareins			1	13	13.0	10	
Mason			3	11	3.7	13 7	0
Calico			1	5	5.0	5	0
			11	5 4		5 5	1
Volek				-1	0.4	-1	0
O'Donnell Titans			1 486	1623	-1.0 <b>3.3</b>	28	11
			342	1295	3.8	26 42	10
Opponents			342	1295	3.0	42	10
RECEIVING			No	Yds	Avg	Lg	TD
Mason			95	1303	13.7	50t	8
McCareins			47	813	17.3	73	7
Kinney			41	381	9.3	28	3
Bennett			32	504	15.8	48	4
George			22	163	7.4	22	0
Holcombe			19	121	6.4	11	1
Calico			18	297	16.5	45	4
Wycheck			17	165	9.7	25	2
Meier			13	159	12.2	27	0
Brown			8	61	7.6	11	0
Berlin			1	50	50.0	50t	1
McGarrahan			1	10	10.0	10	0
McNair			1	4	4.0	4	0
Titans			315	4031	12.8	73	30
Opponents			332	3829	11.5	86t	20
INTERCEPTION	ONS		No	Yds	Avg	Lg	TD
Rolle			6	141	23.5	52	0
Dyson			4	62	15.5	51t	2
Boiman			2	70	35.0	60t	1
Calmus			2	26	13.0	15	0
Bulluck			2	9	4.5	9	0
Tank Williams			2	0	0.0	0	0
Woolfolk			1	4	4.0	4	0
Beckham			1	0	0.0	0	0
Kearse			1	0	0.0	0	0
Titans			21	312	14.9	60t	3
Opponents			9	264	29.3	95t	3
PUNTING	No	Yds	Avg			In L	
Hentrich Titans	71 <b>71</b>	3117 <b>3117</b>	43.9 <b>43.9</b>	37.8 <b>37.8</b>		26 58 26 58	
	71 78	3117	43.9 42.2	37.8		26 56	
Opponents	10	3290	42.2	33.9	3	24 0	5 0
PUNT RETUR	NS	No	FC	Yds	Avg	Lg	TD
McCareins		29	17	330	11.4	58t	1
Mason		8	5	99	12.4	21	0
Titans		37	22	429	11.6	58t	1
Opponents		30	13	276	9.2	59t	1
							•
KICKOFF RE	<b>TURN</b>	NS	No	Yds	Avg	Lg	TD
Schifino			35	703	20.1	39	0
McCareins			13	256	19.7	25	0

Mason	8	5	99	12.4	21	0
Titans	37	22	429	11.6	58t	1
Opponents	30	13	276	9.2	59t	1
KICKOFF RETU	JRNS	No	Yds	Avg	Lg	TD
Schifino		35	703	20.1	39	0
McCareins		13	256	19.7	25	0
Mason		5	106	21.2	34	0
Jackson		3	77	25.7	31	0
Berlin		4	73	18.3	25	0
Holcombe		4	38	9.5	20	0
Kinney		3	37	12.3	17	0
Meier		1	9	9.0	9	0
Titans		68	1299	19.1	39	0
Opponents		81	1521	18.8	71	0
FIELD GOALS		1-19	20-29	30-39	40-49	50+

FIELD GOALS	1-19	20-29	30-39	40-49	50+
Anderson	0/0	5/5	12/12	10/14	0/0
Hentrich	0/0	0/0	2/2	2/2	0/1
Nedney	0/0	0/0	0/0	0/0	1/1
Titans	0/0	5/5	14/14	12/16	1/2
Opponents	0/0	11/11	6/9	8/9	1/1

Anderson: ( ) ( ) (22G, 43G) ( ) (43G, 46N, 33G, 37G, 41G) (33G) (40G, 32G, 34G) (43G, 43G, 33G) (35G) (33G, 48N) (44N, 22G) (35G) (40G, 40G) (29G, 39G, 41N) (41G, 26G) (37G, 33G, 43G, 23G)

Hentrich: (49G, 34G, 33G)()()()(48G)()()()()()() (52N) ( ) ( ) ( ) ( )

(40G) (27G) (21G, 35G, 36G, 23G, 26G) (27G, 32G) (49G) (27G, 33G)

Kearse 9.5, Carter 5.5, Smith 4.5, Thomas 4.0, Bulluck 3.0, Hall 3.0, Haynesworth 2.5, Boiman 1.5, Calmus 1.0, Long 1.0, McGarrahan 1.0, Schulters 1.0, Tank Williams 0.5, Titans 38.0, Opponents 25.0

TACKLES (Solo-Assists-Total)
Bulluck (110-61-171), Sirmon (76-65-141), Schulters (68-21-89),
Tank Williams (58-23-81), Carter (49-30-79), Smith (36-37-73), Kearse (40-27-67), Hall (42-24-66), Dyson (54-10-64), Calmus (34-27-61), Boiman (26-29-55), Haynesworth (25-24-49), Kassell

PASSING	Att	Cmp	Pct	Yards	Yds/Att	TD	Int	Lg	Sk/Yds	Rating
McNair	400	250	62.5	3215	8.04	24	7	73	19/108	100.4
Volek	69	44	63.8	545	7.90	4	1	50t	6/45	101.4
O'Donnell	27	18	66.7	232	8.59	2	1	34t	0/0	102.7
Hentrich	5	2	40.0	25	5.00	0	0	15	0/0	56.3
Bennett	1	1	100.0	14	14.00	0	0	14	0/0	118.8
Titans	502	315	62.7	4031	8.03	30	9	73	25/153	100.3
Opponents	546	332	60.8	3829	7.01	20	21	86t	38/223	78.2

(23-18-41), Rolle (23-6-29), McGarrahan (20-7-27), Thomas (16-11-27), Atkins (11-9-20), Woolfolk (15-4-19), Beckham (16-1-17), Thompson (5-2-7), Echols (3-1-4), Long (2-0-2), Wells (1-0-1),

Kramer (0-0-0), Nickey (0-0-0) Team Totals: 753-437-1,190

## **USUAL STARTING LINEUP**

	NOE
٧R	Derrick Mason (85)
Έ	Erron Kinney (88)
т	Brad Hopkins (72)

LG Zach Piller (69) Justin Hartwig (77) Benji Olson (75) RG RT Fred Miller (71) Frank Wycheck (89) TE WR Drew Bennett (83) WR QB Justin McCareins (86) Steve McNair (9) Eddie George (27)

## DEFENSE

С

Kevin Carter (93) LE ΙT Robaire Smith (98) Albert Haynesworth (92) RT Jevon Kearse (90) IIB Peter Sirmon (59) Rocky Calmus (54) MLB Keith Bulluck (53) RLB Andre Dyson (22) Samari Rolle (21) I CB RCB SS Tank Williams (25) FS Lance Schulters (31)

## **SPECIALISTS**

Gary Anderson (1) Craig Hentrich (15)

NFI Co-MVP: Steve McNair Pro Bowl All-Pro

GM: Floyd Reese; Head Coach: Jeff Fisher Asst. Coaches: Mike Heimerdinger (off. coord.), Jim Schwartz (def. coord.), George Henshaw (asst. head coach/ off.), Gunther Cunningham (asst. head coach defense/LB), Chuck Cecil (def. asst.), Ned James (off. asst.), Craig Johnson (QB), Alan Lowry (ST), Mike Munchak (OL), Sherman Smith (RB), Steve Walters (WR), Jim Washburn (DL), Steve Watterson (strength & rehab.), Everett Withers (DB)

### AMERICAN FOOTBALL CONFERENCE STANDINGS AFC EAST W L T Pct New England .875 Miami 10 6 0 .625 Buffalo 10 .375 6 N.Y. Jets 10 0 .375 AFC NORTH w т Pct .625 0 Baltimore 10 6 Cincinnati .500 Pittsburgh 6 5 10 0 .375 0 .312 Cleveland 11 AFC SOUTH W Pct Indianapolis 12 0 750 12 0 .750 Tennessee Jacksonville .312 Houston 11 0 **T** 312 AFC WEST w Pct Kansas City 13 .812 Denver 10 6 0 625 Oakland 12 San Diego 12 0 .250 NDINGS NATIONAL FOOTBALL CONFERE NCE ST NFC EAST Pct .750 Philadelphia 0 12 Dallas .625 10 Washington N.Y. Giants .312 11 0 0 12 NFC NORTH W Pct Green Bay 10 6 0 .625 Minnesota 9 0 .562 Chicago 9 0 .438 Detroit 11 0 **T** .312 NFC SOUTH w Pct 0 .688 New Orleans 8 8 0 .500 Tampa Bay 0 .438 Atlanta 11 0 .312 NFC WEST W т Pct .750 St. Louis 12 Seattle 10 6 0 .625 San Francisco 0 .438 Arizona

# **2002 SEASON** (II-5 REGULAR SEASON, I-I PLAYOFFS) • IST PLACE AFC SOUTH

DATE	OPPONENT	SCORE	W/L	ATT
Sep. 8	PHILADELPHIA	27-24	W	68,804
Sep. 15	at Dallas	13-21	L	62,527
Sep. 22	CLEVELAND	28-31*	L	68,804
Sep. 29	at Oakland	25-52	L	58,719
Oct. 6	WASHINGTON	14-31	L	68,804
Oct. 13	JACKSONVILLE	23-14	W	68,804
Oct. 20	BYE			
Oct. 27	at Cincinnati	30-24	W	52,822
Nov. 3	at Indianapolis	23-15	W	56,752
Nov. 10	HOUSTON	17-10	W	68,804
Nov. 17	PITTSBURGH	31-23	W	68,804
Nov. 24	at Baltimore	12-13	L	69,365
Dec. 1	at N.Y. Giants	32-29*	W	78,640
Dec. 8	INDIANAPOLIS	27-17	W	68,804
Dec. 16	NEW ENGLAND	24-7	W	68,809
Dec. 22	at Jacksonville	28-10	W	51,033
Dec. 29	at Houston	13-3	W	70,694
Jan. 11	PITTSBURGH	34-31*	W	68,809
Jan. 19	at Oakland	24-41	L	62,544
* Overtime				

	TITANS	OPP
Total First Downs	312	297
Rushing	112	75
Passing	182	197
Penalty	18	25
3rd Down: Made/Att	94/216	76/202
3rd Down Pct.	43.5	37.6
4th Down: Made/Att	9/16	9/18
4th Down Pct.	56.3	50.0
Possession Avg.	32:47	27:13
Total Net Yards	5272	4964
Avg. Per Game	329.5	310.3
Total Plays	1032	974
Avg. Per Play	5.1	5.1
Net Yards Rushing	1952	1424
Avg. Per Game	122.0	89.0
Total Rushes	511	372
Avg. Per Play	3.8	3.8
Net Yards Passing	3320	3540
Avg. Per Game	207.5	221.3
Sacked/Yards Lost	21/121	40/213
Gross Yards	3441	3753
Att./Comp.	500/306	562/339
Completion Pct.	61.2	60.3
Had Intercepted	15	18
Punts/Average	66/41.3	77/41.6
Net Punting Avg.	66/33.9	77/36.2
Penalties/Yards	112/891	99/853
Fumbles/Ball Lost	20/10	22/11
Touchdowns	42	40
Rushing	16	7
Passing	22	27
Returns	4	6

DI FERIODS					J '	+ 0		FIJ
Titans		76	127	6	7 9	4	3	367
Opponents		72	71	6	8 11	0	3	324
SCORING	TD	RU	PA	RT	PAT	FG	S	TP
Nedney	0	0	0	0	36/36	25/31	0	111
George	14	12	2	0			0	86
Mason	5	0	5	0			0	30
K. Dyson	4	0	4	0			0	24
Simon	4	1	3	0			0	24
McNair	3	3	0	0			0	20
Bennett	2	0	2	0			0	12
McCareins	2	0	2	0			0	12
Wycheck	2	0	2	0			0	12
Bulluck	1	0	0	1			0	6
Coady	1	0	0	1			0	6
A. Dyson	1	0	0	1			0	6
Green	1	0	1	0			0	6
Meier	1	0	1	0			0	6
Sirmon	1	0	0	1			0	6
Titans	42	16	22	4	36/36	25/31	0	367
Opponents	40	7	27	6	36/36	14/21	0	324

## 2-Pt Conversions: George, McNair, Titans 2-6, Opponents 3-4

RUSHING	No	Yds	Avg	Lg	TD
George	343	1165	3.4	35	12
McNair	82	440	5.4	26	3
Holcombe	47	242	5.1	39	0
Green	21	71	3.4	12	0
McCareins	2	18	9.0	16	0
Simon	9	18	2.0	13	1
Hentrich	1	5	5.0	5	0

Comella	1	0	0.0	0	0
O'Donnell	3	-3	-1.0	-1	0
K. Dyson	2	-4	-2.0	5	0
Titans	511	1952	3.8	39	16
Opponents	372	1424	3.8	42	7
RECEIVING	No	Yds	Avg	Lq	TD
Mason	79	1012	12.8	40	5
K. Dyson	41	460	11.2	40	4
Wycheck	40	346	8.7	19	2
George	36	255	7.1	14t	2
Bennett	33	478	14.5	53	2
McCareins	19	301	15.8	55	2
Simon	16	167	10.4	42t	3
Kinney	13	173	13.3	31	0
Holcombe	10	91	9.1	18	0
Comella	10	70	7.0	17	0
Green	7	57	8.1	21	1
Meier	1	17	17.0	17t	1
Berlin	1	14	14.0	14	0
Titans	306	3441	11.2	55	22
Opponents	339	3753	11.1	75	27
INTERCEPTIONS	No	Yds	Avg	Lg	TD
Schulters	6	56	9.3	28	0
Sirmon	3	88	29.3	32t	1
A. Dyson	3	27	9.0	16t	1
Rolle	2	0	0.0	0	0
Coady	1	24	24.0	24t	1
Bulluck	1	5	5.0	5	0
Williams	1	0	0.0	0	0

Titans Opponents			18 15	198 179	11.0 11.9	32 82		2
PUNTING	No	Yds	Avg	Net	ТВ	In	Lg	В
Hentrich	65	2725	41.9	33.9	5	28	56	1
Titans Opponents	66 77	2725 3202	41.3 41.6	33.9 36.2	5 10	28 22	56 61	1

<b>PUNT RETURNS</b>	No	FC	Yds	Avg	Lg	TD
Simon	13	6	113	8.7	30	0
Mason	9	12	60	6.7	21	0
McCareins	6	4	44	7.3	16	0
Titans	28	22	217	7.8	30	0
Opponents	28	19	390	13.9	83t	3
KICKOFF RETUR	NS	No	Yds	Avg	Lg	TD
Simon		20	371	18.6	29	0
		20	3/1	10.0	29	U
Berlin		13	260	20.0	32	0
Berlin McCareins						•
		13	260	20.0	32	0

Opponents	74	1482	20.0	54	U
FIELD GOALS	1-19	20-29	30-39	40-49	<b>50</b> +
Nedney	0/0	9/9	10/12	5/8	1/2
Titans	0/0	9/9	10/12	5/8	1/2
Opponents	1/2	3/3	5/7	4/6	1/3

982

19.6

Nedney: (33G, 47G) (37G, 53G) () () () (40G, 26G, 33G, 32N) (33G, 28G, 46G) (28G, 34G, 39G) (49N, 24G) (39N, 43G) (32G, 37G, 40G, 21G) (54N, 38G) (35G, 29G) (45N, 28G) (46N) (28G, 26G)

Opponents: (3OG) ( ) (52N, 33G) (28G) (31G) ( ) (44G) (46N) (51G) (31N, 37N) (26G, 43G) (38G, 36G, 19G) (44G, 44N) ( ) (24G) (50N, 19N, 42G)

## SACKS

Titans

Mitchell

Carter 10.0, C. Hall 8.0, Ford 3.5, Smith 2.5, Kearse 2.0, Schulters 2.0, Sirmon 2.0, Thornton 2.0, Williams 2.0, Bulluck 1.0, A. Dyson 1.0, Godfrey 1.0, Haynesworth 1.0, J. Thomas 1.0

Titans 40.0, Opponents 21.0

## TACKLES (Solo-Assists-Total)

Bulluck (116-64-180), Sirmon (83-47-130), Schulters (75-19-94), Smith (41-32-73), Carter (42-29-71), Hall (43-27-70), Williams (55-14-69), A. Dyson (54-7-61), Haynesworth (31-24-55), Mitchell (40-11-51), Ford (24-21-45), Rolle (37-7-44), Godfrey (27-17-44), Thornton (21-23-44), Chamberlin (14-13-27), Echols (13-6-19), Thomas (11-5-16), Calmus (9-4-13), Aldridge (8-5-13), Coady (10-2-12), Kearse (6-5-11), Morris (7-2-9), Boiman (1-5-6), Beckham (1-0-1), Kassell (0-1-1)

Team Totals: 769-390-1159

aiii 10tais. 769-390-1139

USUAL	. STARTING	LINEUF

# OFFENSE WR Derrick Mason (85)

TE/FB Erron Kinney (88)/Greg Comella (33) LT Brad Hopkins (72)

C Gennaro DiNapoli (64)
RG Benji Olson (75)
RT Fred Miller (71)
TE Frank Wycheck (89)
WR Kevin Dyson (87)

Steve McNair (9)

Eddie George (27)

## DEFENSE

RB

 LE
 Kevin Carter (93)

 LT
 John Thornton (78)

 RT
 Henry Ford (92)

 RE
 Carlos Hall (97)

 LLB
 Peter Sirmon (59)

 MLB
 Randall Godfrey (56)

 RLB
 Keith Bulluck (53)

 LCB
 Andre Dyson (22)

RLB Keith Bulluck (53) LCB Andre Dyson (22) RCB Samari Rolle (21) SS Tank Williams (25) FS Lance Schulters (31)

## **SPECIALISTS**

K Joe Nedney (6) P Craig Hentrich (15)

Pro Bowl All-Pro

0

48

GM: Floyd Reese; Head Coach: Jeff Fisher
Asst. Coaches: Mike Heimerdinger (off. coord.), Jim
Schwartz (def. coord.), George Henshaw (asst. head
coach/off.), Gunther Cunningham (asst. head coach defense/LB), Chuck Cecil (def. asst.), Ned James (off. asst.),
Craig Johnson (QB), Alan Lowry (ST), Mike Munchak (OL),
Sherman Smith (RB), Steve Walters (WR), Jim Washburn
(DL), Steve Watterson (strength & rehab.), Everett Withers
(DB)

## AMERICAN FOOTBALL CONFERENCE STANDINGS

AFC EAST	w	L	T	Pct
N.Y. Jets	9	7	0	.562
New England	9	7	0	.562
Miami	9	7	0	.562
Buffalo	8	8	0	.500
AFC NORTH	W	L	Т	Pct
Pittsburgh	10	5	1	.656
* Cleveland	9	7	0	.562
Baltimore	7	9	0	.438
Cincinnati	2	14	0	.125
AFC SOUTH	W	L	Т	Pct
AFC SOUTH Tennessee	W 11	L 5	T 0	Pct .688
Tennessee * Indianapolis		<b>L</b> <b>5</b> 6	-	
Tennessee	11		0	.688
Tennessee * Indianapolis	<b>11</b> 10	6	<b>0</b> 0	.688 .625 .375 .250
Tennessee * Indianapolis Jacksonville	<b>11</b> 10 6	6 10	<b>0</b> 0 0	. <b>688</b> .625 .375
Tennessee * Indianapolis Jacksonville Houston	<b>11</b> 10 6 4	6 10	<b>0</b> 0 0	.688 .625 .375 .250
Tennessee * Indianapolis Jacksonville Houston AFC WEST	11 10 6 4 W	6 10 12 <b>L</b>	0 0 0 0 <b>T</b>	.688 .625 .375 .250 Pct .688 .562
Tennessee * Indianapolis Jacksonville Houston AFC WEST Oakland	11 10 6 4 <b>W</b> 11	6 10 12 <b>L</b> 5	0 0 0 0 <b>T</b>	.688 .625 .375 .250 <b>Pct</b> .688

## NATIONAL FOOTBALL CONFERENCE STANDINGS

NFC EAST	w	L	т	Pct
Philadelphia	12	4	0	.750
* N.Y. Giants	10	6	0	.625
Washington	7	9	0	.438
Dallas	5	11	0	.312
NFC NORTH	W	L	Т	Pct
Green Bay	12	4	0	.750
Minnesota	6	10	0	.375
Chicago	4	12	0	.250
Detroit	3	13	0	.188
NFC SOUTH	W	L	Т	Pct
Tampa Bay	12	4	0	.750
* Atlanta	9	6	1	.594
New Orleans	9	7	0	.562
Carolina	7	9	0	.438
NFC WEST	W	L	Т	Pct
San Francisco	10	6	0	.625
St. Louis	7	9	0	.438
Seattle	7	9	0	.438
Arizona	5	11	0	.312

PASSING	Att	Cmp	Pct	Yards	Yds/Att	TD	Int	Lg	Sk/Yds	Rating
McNair	492	301	61.2	3387	6.88	22	15	55	21/121	84.0
O'Donnell	5	3	60.0	24	4.80	0	0	0	0/0	72.1
Wycheck	2	1	50.0	13	6.50	0	0	13	0/0	70.8
Hentrich	1	1	100.0	17	17.0	0	0	17	0/0	118.8
Titans	500	306	61.2	3441	6.88	22	15	55	21/121	83.9
Opponents	562	339	60.3	3753	6.68	27	18	75	40/213	82.8

# 2001 SEASON (7-9 REGULAR SEASON, 0-0 PLAYOFFS) · 3RD PLACE AFC CENTRAL (TIED)

DATE	OPPONENT	SCORE	W/L	ATT
Sep. 9	MIAMI	23-31	L	68,798
Sep. 23	at Jacksonville	6-13	L	65,994
Sep. 30	BYE			
Oct. 7	at Baltimore	7-26	L	69,494
Oct. 14	TAMPA BAY	31-28*	W	68,798
Oct. 21	at Detroit	27-24	W	76,940
Oct. 29	at Pittsburgh	7-34	L	63,763
Nov. 4	JACKSONVILLE	28-24	W	68,798
Nov. 12	BALTIMORE	10-16	L	68,798
Nov. 18	at Cincinnati	20-7	W	63,865
Nov. 25	PITTSBURGH	24-34	L	68,801
Dec. 2	at Cleveland	31-15	W	72,818
Dec. 9	at Minnesota	24-42	L	64,271
Dec.16	GREEN BAY	26-20	W	68,804
Dec. 22	at Oakland	13-10	W	61,934
Dec. 30	CLEVELAND	38-41	L	68,798
Jan. 6	CINCINNATI	21-23	L	68,798
* Overtime				
		TITANI	_	000

	TITANS	OPP
Total First Downs	288	300
Rushing	87	79
Passing	179	192
Penalty	22	29
3rd Down: Made/Att	98/233	74/212
3rd Down Pct.	42.1	34.9
4th Down: Made/Att	2/15	7/14
4th Down Pct.	13.3	50.0
Possession Avg.	31:29	28:31
Total Net Yards	5352	5515
Avg. Per Game	334.5	344.7
Total Plays	1026	996
Avg. Per Play	5.2	5.5
Net Yards Rushing	1794	1431
Avg. Per Game	112.1	89.4
Total Rushes	468	405
Avg. Per Play	3.8	3.5
Net Yards Passing	3558	4084
Avg. Per Game	222.4	255.3
Sacked/Yards Lost	43/309	32/175
Gross Yards	3867	4259
Att./Comp.	515/307	559/328
Completion Pct.	59.6	58.7
Had Intercepted	17	13
Punts/Average	85/42.0	82/41.3
Net Punting Avg.	85/37.0	82/35.7
Penalties/Yards	119/1025	88/832
Fumbles/Ball Lost	18/11	21/11
Touchdowns	39	46
Rushing	12	17
Passing	23	27
Returns	4	2

Opponents		01	121	,	4 12	0 (	,	300
SCORING	TD	RU	PA	RT	PAT	FG	s	TP
Nedney	0	0	0	0	34/35	20/28	0	94
Mason	10	0	9	1			0	62
K.Dyson	7	0	7	0			0	44
George	5	5	0	0			0	30
McNair	5	5	0	0			0	30
Wycheck	4	0	4	0			0	24
Green	2	1	1	0			0	12
Mitchell	2	0	0	2			0	12
Bennett	1	0	1	0			0	8
Hicks	1	1	0	0			0	6
Kinney	1	0	1	0			0	6
Myers	1	0	0	1			0	6
Fisk	0	0	0	0			1	2
Titans	38	12	23	4	34/35	20/28	1	336
Opponents	46	17	27	2	44/44	22/29	0	388

73

90

86

336

2-Pt Conversions: Mason, K. Dyson, Bennett, Titans 3-4, Opponents 1-2

84

**BY PERIODS** Titans

RUSHING	No	Yds	Avg	Lg	TD
George	315	939	3.0	27	5
McNair	75	414	5.5	24	5
Hicks	56	341	6.1	51	1
Green	15	71	4.7	21	1
O'Donnell	6	28	4.7	15	0
Wycheck	1	1	1.0	1	0
Titans	468	1794	3.8	51	12
Onnonents	405	1431	3.5	48t	17

RECEIVING			No	Yds	Avg	L	g	TD
Mason			73	1128	15.5	71	t	9
Wycheck			60	672	11.2	3	0	4
K.Dyson			54	825	15.3	68	3t	7
George			37	279	7.5	2	5	0
Kinney			25	263	10.5	2	4	1
Bennett			24	329	13.7	5	0	1
Green			12	64	5.3	1	0	1
Sanders			5	74	14.8	2	2	0
Hicks			5	22	4.4		9	0
McCareins			3	88	29.3	3	6	0
Meier			3	31	10.3	1	8	0
Natkin			2	42	21.0	2	7	0
Berlin			2	28	14.0	1	9	0
Coleman			1	19	19.0	1	9	0
Ours			1	3	3.0		3	0
Titans			307	3867	12.6	71	t	23
Opponents			328	4259	13.0	7	8	27
INTERCEPTION	ONS		No	Yds	Avg	L		TD
<ul><li>A. Dyson</li></ul>			3	36	12.0	3		0
Rolle			3	3	1.0		3	0
Bulluck			2	21	10.5	2		0
Robinson			2	13	6.5	1		0
Godfrey			1	5	5.0		5	0
Booker			1	0	0.0		0	0
Favors			1	0	0.0		0	0
Titans			13	78	6.0	3		0
Opponents			17	163	9.6	45	it	2
PUNTING	No	Yds	Avg		TB	In	Lg	В
Hentrich	85	3567	42.0		8	28	70	0
Titans	85	3567	42.0		8	28	70	0
Opponents	82	3388	41.3	35.7	9	25	58	1
DUNIT DET		NI-		V-I-	A			-
PUNT RETUR	KNS	No	FC	Yds	Avg	L	g	TD

No	FC	Yds	Avg	Lg	TD
20	19	128	6.4	20	0
14	4	125	8.9	36	0
2	0	29	14.5	18	0
36	23	282	7.8	36	0
36	20	264	7.3	31	0
NS	No	Yds	Avg	Lg	TD
	34	748	22.0	101t	1
	13	253	19.5	32	0
	11	251	22.8	34	0
	4	70	17.5	21	0
	3	33	11.0	19	0
	2	20	10.0	12	0
	1	11	11.0	11	0
	1	13	13.0	13	0
	1	10	10.0	10	0
	1	3	3.0	3	0
	71	1413	19.9	101t	1
	57	1418	24.9	81	0
	20 14 2 <b>36</b>	20 19 14 4 2 0 36 23 36 20 NS No 34 13 11 4 3 2 1 1 1 1	20 19 128 14 4 125 2 0 29 36 23 282 36 20 264 NS No Yds 34 748 13 253 11 251 4 70 3 33 2 20 1 11 1 13 1 10 1 3 71 1413	20 19 128 6.4 14 4 125 8.9 2 0 29 14.5 36 23 282 7.8 36 20 264 7.3  NS No Yds Avg 34 748 22.0 13 253 19.5 11 251 22.8 4 70 17.5 3 33 11.0 2 20 10.0 1 111 10.0 1 13 13.0 1 10 10.0 1 3 3.0 71 1413 19.9	20 19 128 6.4 20 14 4 125 8.9 36 2 0 29 14.5 18 36 23 282 7.8 36 36 20 264 7.3 31  NS No Yds Avg Lg 34 748 22.0 101t 13 253 19.5 32 11 251 22.8 34 4 70 17.5 21 3 333 11.0 19 2 20 10.0 12 1 11 11.0 11 1 13 13.0 13 1 10 10.0 10 1 3 3.0 3 71 1413 19.9 101t

FIELD GOALS	1-19	20-29	30-39	40-49	50+
Nedney	0/0	6/6	5/5	8/15	1/2
Titans	0/0	6/6	5/5	8/15	1/2
Opponents	0/0	4/4	15/17	2/7	1/1

Nedney: (51G) (47N, 22G,43G) (46N) (44G, 45G, 47N,49G) (38G, 4G, 30G, 46G) (48N) (51N, 46G) (48N, 27G) (41G, 37G) (49G) (29G) (37G) (44N, 24G) (22G, 21G) (31G) () **Opponents:** (37G) (35G,37N,39G) (26G,25G) () (40B, 23G) (48N,42G, 27G) (38G) (31G,33G30G) () (39G),47N37G) () () (33G,54G) (40N,35G,33N,42N) (30G,44G) (30G,33G, 34G)

## SACKS

Kearse 10.0, Evans 5.5, Fisk 2.5, Carter 2.0, Rolle 2.0, Smith 2.0, Favors 1.5, Morris 1.5, Bulluck 1..0, Chamberlin 1.0, Ford 1.0, Godfrey 1.0, Robinson 1.0

Titans 32.0, Opponents 43.0

TACKLES (Solo-Assists-Total)
Godfrey (79-32-111), Robinson (58-43-101) Phenix (63-24-87), Evans (53-24-77), Fisk (38-30-68), Kearse (39-25-64), Bulluck (35-29-64), Carter (39-22-61), Favors (34-27-61), A. Dyson (52-6-58), Rolle (52-4-56), Morris (34-12-46), Ford (24-20-44), Jenkins (12-3-15), Porter (26-5-31), Bishop (22-5-27), Mitchell (22-3-25), Salave'a (6-12-18), J. Walker (8-9-17), Smith (8-8-16). Chamberlin (12-3-15), Booker (6-2-8), Myers (2-2-4), Thomas (2-1-3), Green (1-0-1)

Team Totals: 751-352-1103

PASSING	Att	Cmp	Pct	Yards	Yds/Att	TD	Int	Lg	Sk/Yds	Rating
McNair	431	264	61.3	3350	7.77	21	12	71t	37/251	90.2
O'Donnell	76	42	55.3	496	6.53	2	2	35t	6/58	73.1
Volek	3	0	0.0	0	0.00	0	0	0	0/0	39.6
Green	2	0	0.0	0	0.00	0	2	0	0/0	0.0
Hentrich	2	0	0.0	0	0.00	0	1	0	0/0	0
Wycheck	1	1	100.0	21	21.00	0	0	21	0/0	118.8
Titans	515	307	59.6	3867	7.51	23	17	71t	43/309	84.2
Opponents	559	328	58.7	4259	7.62	27	13	78	32/175	89.1

## **USUAL STARTING LINEUP**

## **OFFENSE**

Derrick Mason (85) WR Erron Kinney (88) TE/FB Brad Hopkins (72) Zach Piller (69)
Bruce Matthews (74) LG С RG Benji Olson (75) RT Fred Miller (71) TE Frank Wycheck (89) WR Kevin Dyson (87) Steve McNair (9) RB Eddie George (27)

## DEFENSE

Kevin Carter (93) Josh Evans (91) Jason Fisk (97) IT RT RE Jevon Kearse (90) LLB Greg Favors (51) Randall Godfrey (56) Eddie Robinson (55) MLB RLB Andre Dyson (22) RCB Samari Rolle (21) SS Aric Morris (28) Perry Phenix (35) FS

## **SPECIALISTS**

Joe Nedney (6) Craig Hentrich (15)

## Pro Bowl All-Pro

GM: Floyd Reese; Head Coach: Jeff Fisher Asst. Coaches: Mike Heimerdinger (off. coord.), Jim Schwartz (def. coord.), George Henshaw (asst. head coach/off.), Gunther Cunningham (asst. head coach defense/LB), Chuck Cecil (def. asst.), Craig Johnson (off. asst.), Alan Lowry (ST), Mike Munchak (OL), Sherman Smith (RB), Steve Walters (WR), Jim Washburn (DL), Steve Watterson (strength & rehab.), Everett Withers (DB)

## AMERICAN FOOTBALL CONFERENCE STANDINGS

AFC EAST	w	L	Т	Pct
New England	11	5	0	.688
* Miami	11	5	0	.688
* N.Y. Jets	10	6	0	.625
Indianapolis	6	10	0	.375
Buffalo	3	13	0	.188
AFC CENTRAL	W	L	Т	Pct
Pittsburgh	13	3	0	.812
* Baltimore	10	6	0	.625
Cleveland	7	9	0	.438
Tennessee	7	9	0	.438
Jacksonville	6	10	0	.375
Cincinnati	6	10	0	.375
AFC WEST	W	L	Т	Pct
Oakland	10	6	0	.625
Seattle	9	7	0	.562
Denver	8	8	0	.500
Kansas City	6	10	0	.375
San Diego	5	11	0	.312

## NATIONAL FOOTBALL CONFERENCE STANDINGS

NFC EAST	W	L	Т	Pct
Philadelphia	11	5	0	.688
Washington	8	8	0	.500
N.Y. Giants	7	9	0	.438
Arizona	7	9	0	.438
Dallas	5	11	0	.312
NFC CENTRAL	W	L	Т	Pct
Chicago	13	3	0	.812
* Green Bay	12	4	0	.750
<ul> <li>* Tampa Bay</li> </ul>	9	7	0	.562
Minnesota	5	11	0	.312
Detroit	2	14	0	.125
NFC WEST	W	L	Т	Pct
St. Louis	14	2	0	.875
<ul> <li>* San Francisco</li> </ul>	12	4	0	.750
New Orleans	7	9	0	.438
Atlanta	7	9	0	.438

15

0

.062

Carolina \* Wild Card for Playoffs

# **2000 SEASON** (13-3 REGULAR SEASON, O-1 PLAYOFFS) · IST PLACE AFC CENTRAL

DATE	OPPONENT	SCORE	W/L	ATT
Sep. 3	at Buffalo	13-16	L	77,492
Sep. 10	KANSAS CITY	17-14*	W	68,203
Sep. 17	BYE			
Sep. 24	at Pittsburgh	23-20	W	51,769
Oct. 1	NY GIANTS	28-14	W	68,341
Oct. 8	at Cincinnati	23-14	W	63,406
Oct. 16	JACKSONVILLE	27-13	W	68,498
Oct. 22	at Baltimore	14-6	W	69,200
Oct. 30	at Washington	27-21	W	83,472
Nov. 5	PITTSBURGH	9-7	W	68,498
Nov. 12	BALTIMORE	23-24	L	68,490
Nov. 19	CLEVELAND	24-10	W	68,498
Nov. 26	at Jacksonville	13-16	L	65,454
Dec. 3	at Philadelphia	15-13	W	65,639
Dec. 10	CINCINNATI	35-3	W	68,498
Dec. 17	at Cleveland	24-0	W	72,318
Dec. 25	DALLAS	31-0	W	68,498
Jan. 7	BALTIMORE	10-24	L	68,527
* Overtime				

	TITANS	OPP
Total First Downs	299	215
Rushing	107	62
Passing	167	134
Penalty	25	19
3rd Down: Made/Att	97/228	68/221
3rd Down Pct.	42.5	30.8
4th Down: Made/Att	4/11	1/12
4th Down Pct.	36.4	8.3
Possession Avg.	33:48	26:12
Total Net Yards	5350	3814
Avg. Per Game	334.4	238.4
Total Plays	1036	908
Avg. Per Play	5.2	4.2
Net Yards Rushing	2085	1390
Avg. Per Game	130.3	86.9
Total Rushes	546	387
Net Yards Passing	3265	2424
Avg. Per Game	204.1	151.5
Sacked/Yards Lost	28/165	55/337
Gross Yards	3430	2761
Att./Comp.	462/286	466/242
Completion Pct.	61.9	51.9
Had Intercepted	16	17
Punts/Average	76/40.8	105/42.7
Net Punting Avg.	76/36.3	105/35.0
Penalties/Yards	107/870	97/778
Fumbles/Ball Lost	24/14	39/13
Touchdowns	38	20
Rushing	14	7
Passing	18	10
Returns	6	3

Opponents		36	50		0 7	5	n	191
Opponents		30	30	3	0 1	,	•	131
SCORING	TD	RU	PA	RT	PAT	FG	S	TP
Del Greco	0	0	0	0	37/38	27/33	0	118
George	16	14	2	0			0	96
Mason	6	0	5	1			0	36
Wycheck	4	0	4	0			0	24
Neal	2	0	2	0			0	12
Thigpen	2	0	2	0			0	12
Bulluck	1	0	0	1			0	6
K.Dyson	1	0	1	0			0	6
Ford	1	0	0	1			0	6
Godfrey	1	0	0	1			0	6
Kinney	1	0	1	0			0	6
Phenix	1	0	0	1			0	6
Rolle	1	0	0	1			0	6
Thomas	1	0	1	0			0	6
Hentrich	0	0	0	0	0/0	0/1	0	0
Titans	38	14	18	6	37/38	27/34	0	346
Opponents	20	7	10	3	20/20	17/22	0	191

111

## 2-Pt Conversions: Titans 0-0, Opponents 0-0

BY PERIODS

Titans

RUSHING	No	Yds	Avg	Lg	TD
George	403	1509	3.7	35t	14
McNair	71	404	5.7	25	0
Thomas	61	175	2.9	20	0
Mason	1	1	1.0	1	0
Neal	1	-2	-2.0	-2	0
O'Donnell	9	-2	2	4	0
Titans	546	2085	3.8	35t	14
Onnonento	207	1200	26	904	7

Opponents	,	301 1330	3.0	001	1					
PASSING	Att	Cmp	Pct	Yards	Yds/Att	TD	Int	Lg	Sk/Yds	Rating
McNair	396	248	62.6	2847	7.19	15	13	56t	24/141	83.2
O'Donnell	64	36	56.3	530	8.28	2	3	67	3/23	74.3
Wycheck	2	2	100.0	53	26.50	1	0	30t	0/0	158.3
Titans	462	286	61.9	3430	7.42	18	16	67	28/165	83.2
Opponents	466	242	51.9	2761	5.92	10	17	48	55/337	62.0

RECEIVING			No	Yds	Avg	Lo		TD
Wycheck			70	636	9.1	20		4
Mason			63	895	14.2	34	4	5
George			50	453	9.1	24	4	2
Sanders			33	536	16.2	54	4	0
Kinney			19	197	10.4	19	9	1
Thigpen			15	289	19.3	56	t	2
Pickens			10	242	24.2	6	7	0
Neal			9	31	3.4		3	2
Thomas			8	35	4.4	9	t	1
Dyson			6	104	17.3	30	t	1
Roan			3	12	4.0	(	3	0
Titans			286	3430	12.0	6	7	18
Opponents			242	2761	11.4	4	В	10
INTERCEPTI	ONS		No	Yds	Avg	Lg		TD
Rolle			7	140	20.0	81		1
Sidney			3	19	6.3	19		0
Godfrey			2	25	12.5	24	-	1
D. Walker			2	4	2.0	4	4	0
Phenix			1	87	87.0	87	't	1
Bulluck			1	8	8.0	8		1
Booker			1	2	2.0		2	0
Titans			17	285	16.8	87	-	4
Opponents			16	236	14.8	42	t	3
PUNTING	No	Yds	Avg	Net	ТВ	In	Lg	В
Hentrich	76	3101	40.8	36.3	9	33	67	0
Titans	76	3101	40.8	36.3	9	33	67	0
Opponents	105	4484	42.7	35.0	7	30	64	0

PUNT RETURNS	No	FC	Yds	Avg	Lq	TD
Mason	51	17	662	13.0	69t	1
Thigpen	1	1	9	9.0	9	0
D.Walker	1	0	0	0.0	0	0
Titans	53	18	671	12.7	69t	1
Opponents	28	21	160	5.7	20	0
KICKOFF RETUR	NS	No	Yds	Avg	Lg	TD
Mason		42	1132	27.0	66	0
Coleman		2	54	27.0	27	0
Leach		1	10	10.0	10	0
Neal		1	15	15.0	15	0
Thornton		1	16	16.0	16	0
Titans		47	1227	26.1	66	0
Opponents		76	1587	20.9	38	0
FIELD GOALS		1-19	20-29	30-39	40-49	50+
Del Greco		0/0	13/15	7/8	6/9	1/1
Hentrich		0/0	0/0	0/0	0/0	0/1
Titans		0/0	13/15	7/8	6/9	1/2

Del Greco:(38G, 27G) (36G) (24G, 40G, 40G) (46N) (22G, 41G, 33N, 34G) (26G, 44N, 28G) () (46G, 21G) (21G, 24N, 31G, 29G) (23G, 43N) (22G) (30G, 38G, 28N) (26G, 42G, 22G, 44G, 50G) () (33G) (21G)

5/5

6/8

6/7

0/2

0/0

38G) (23G, 40G) (45G) () ()

Opponents

ОТ

92

PTS

346

SACKS
Kearse 11.5, Holmes 8.0, Favors 5.5, Robinson 4.0, Salave'a 4.0, Thornton 4.0, Embray 3.5, Godfrey 3.0, Bishop 2.5, Smith 2.5, Fisk 2.0, Ford 2.0, Rolle 1.5, Killens 1.0 Titans 55.0, Opponents 28.0

TACKLES (Solo-Assists-Total)
Godfrey (97-72-169), Bishop (76-29-105), Robertson (62-30-92), Robinson (59-32-91), Kearse (53-31-84), Fisk (41-35-76), Holmes (44-29-73), Favors (37-24-61), Thornton (27-28-55), Ford (28-19-47), Salave'a (22-21-43), Walker (40-3-43), Rolle (27-15-42), Phenix (20-5-25), Sidney (15-6-21), Bulluck (13-8-21), Booker (11-9-20), Embray (7-9-16), Myers (8-3-11), McCullough (6-2-8), Smith (4-2-6), Chamberlin (0-2-2), Killens (2-0-2), Morris (0-1-1) Team Totals: 693-416-1109

## **USUAL STARTING LINEUP**

OFFE	NSE
WR	Derrick Mason (85)
LT	Brad Hopkins (72)
LG	Bruce Matthews (74)
С	Kevin Long (60)
RG	Benji Olson (75)
RT	Fred Miller (71)
TE	Frank Wycheck (89)
WR	Chris Sanders (81)
QB	Steve McNair (9)
PR	Eddie George (27)

Lorenzo Neal (41)

## DEFENSE

DELEIN	<b>)</b>
LE	Jevon Kearse (90)
LT	John Thornton (78)
RT	Jason Fisk (97)
RE	Kenny Holmes (99)
LLB	Greg Favors (51)
MLB	Randall Godfrey (56)
RLB	Eddie Robinson (55)
LCB	Denard Walker (25)
RCB	Samari Rolle (21)
SS	Blaine Bishop (23)
FS	Marcus Robertson (31)

## **SPECIALISTS**

Al Del Greco (3) Craig Hentrich (15)

Pro Bowl All-Pro

GM: Floyd Reese; Head Coach: Jeff Fisher Asst. Coaches: Mike Heimerdinger (off. coord.), Gregg Williams (def. coord.), George Henshaw (asst. head coach/off.), Jerry Gray (DB), Craig Johnson (off. asst.), Alan Lowry (ST), Mike Munchak (OL), Jim Schwartz (LB), Sherman Smith (RB), Ronnie Vinklarek (def. asst.), Steve Walters (WR), Jim Washburn (DL), Steve Watterson (strength & rehab.)

## AMERICAN FOOTBALL CONFERENCE STANDINGS AFC EAST w

Pct

Miami	11	5	0	.688
* Indianapolis	10	6	0	.625
N.Y. Jets	9	7	0	.563
Buffalo	8	8	0	.500
New England	5	11	0	.313
AFC CENTRAL	W	L	Т	Pct
Tennessee	13	3	0	.813
* Baltimore	12	4	0	.750
Pittsburgh	9	7	0	.563
Jacksonville	7	9	0	.438
Cincinnati	4	12	0	.250
Cleveland	3	13	0	.188
AFC WEST	W	L	Т	Pct
Oakland	12	4	0	.750
* Denver	11	5	0	.688
Kansas City	7	9	0	.438
Seattle	6	10	0	.375

## NATIONAL FOOTBALL CONFERENCE STANDINGS

1

15

0

.063

NFC EAST	W	L	Т	Pct
N.Y. Giants	12	4	0	.750
* Philadelphia	11	5	0	.688
Washington	8	8	0	.500
Dallas	5	11	0	.313
Arizona	3	13	0	.188
NFC CENTRAL	W	L	Т	Pct
Minnesota	11	5	0	.688
<ul> <li>* Tampa Bay</li> </ul>	10	6	0	.625
Green Bay	9	7	0	.563
Detroit	9	7	0	.563
Chicago	5	11	0	.313
NFC WEST	W	L	Т	Pct
New Orleans	10	6	0	.625
* St. Louis	10	6	0	.625
Carolina	7	9	0	.438
San Francisco	6	10	0	.375
Atlanta	4	12	0	.250

\* Wild Card for Playoffs

San Diego

# 1999 SEASON (13-3 REGULAR SEASON, 3-1 PLAYOFFS) · 2ND PLACE AFC CENTRAL

DATE	OPPONENT	SCORE	W/L	ATT
Sep. 12	CINCINNATI	36-35	W	65,272
Sep. 19	CLEVELAND	26-9	W	65,904
Sep. 26	at Jacksonville	20-19	W	61,502
Oct. 3	at San Francisco	22-24	L	67,447
Oct. 10	BALTIMORE	14-11	W	65,486
Oct. 17	at New Orleans	24-21	W	51,875
Oct. 24	BYE			
Oct. 31	ST. LOUIS	24-21	W	66,415
Nov. 7	at Miami	0-17	L	74,109
Nov. 14	at Cincinnati	24-14	W	46,017
Nov. 21	PITTSBURGH	16-10	W	66,619
Nov. 28	at Cleveland	33-21	W	72,008
Dec. 5	at Baltimore	14-41	L	67,854
Dec. 9	OAKLAND	21-14	W	66,357
Dec. 19	ATLANTA	30-17	W	66,196
Dec. 26	JACKSONVILLE	41-14	W	66,641
Jan. 2	at Pittsburgh	47-36	W	48,025
Jan. 8	BUFFALO	22-16	W	66,782
Jan. 16	at Indianapolis	19-16	W	57,097
Jan. 23	at Jacksonville	33-14	W	75,206
Jan. 30	ST. LOUIS	16-23	L	72,625
* Overtime				

	TITANS	OPP
Total First Downs	294	300
Rushing	109	81
Passing	167	193
Penalty	18	26
3rd Down: Made/Att	83/217	70/200
3rd Down Pct.	38.2	35.0
4th Down: Made/Att	7/12	4/14
4th Down Pct.	58.3	28.6
Possession Avg.	31:30	28:30
Total Net Yards	5296	5245
Avg. Per Game	331.0	327.8
Total Plays	1011	994
Avg. Per Play	5.2	5.3
Net Yards Rushing	1811	1550
Avg. Per Game	113.2	96.9
Total Rushes	459	383
Net Yards Passing	3485	3695
Avg. Per Game	217.8	230.9
Sacked/Yards Lost	25/137	54/305
Gross Yards	3622	4000
Att./Comp.	527/304	557/312
Completion Pct.	57.7	56.0
Had Intercepted	13	16
Punts/Average	90/42.5	80/42.9
Net Punting Avg.	90/38.1	80/37.2
Penalties/Yards	114/1069	128/1010
Fumbles/Ball Lost	17/9	39/24
Touchdowns	46	39
Rushing	19	8
Passing	23	26
Returns	4	5

<b>BY PERIODS</b>		1	2		3	4 O	Т	PTS
Titans		113	97	8	5 9	7	0	392
Opponents		44	93	10	3 8	4	0	324
SCORING	TD	RU	PA	RT	PAT	FG	S	TP
Del Greco	0	0	0	0	43/43	21/25	0	106
E. George	13	9	4	0			0	78
McNair	8	8	0	0			0	48
Dyson	4	0	4	0			0	24
Thigpen	4	0	4	0			0	24
Neal	3	1	2	0			0	18
Roan	3	0	3	0			0	18
Byrd	2	0	2	0			0	12
Wycheck	2	0	2	0			0	12
Harris	1	0	1	0			0	8
Kearse	1	0	0	1			0	6
Mason	1	0	0	1			0	6
Mitchell	1	0	0	1			0	6
Sanders	1	0	1	0			0	6
Thomas	1	1	0	0			0	6
Walker	1	0	0	1			0	6
Thornton	0	0	0	0			1	2
Titans	46	19	23	4	43/43	21/25	4	392
Onnonents	30	Q	26	5	33/33	15/22	2	324

## 2-Pt Conversions: Harris, Titans 1-3, Opponents 4-6

RUSHING	No	Yds	Avg	Lg	TD
E. George	320	1304	4.1	40	9
McNair	72	337	4.7	38	8
Thomas	43	164	3.8	22	1
Dyson	1	3	3.0	3	0
Hentrich	2	1	0.5	1	0

PASSING	Att	Cmp	Pct	Yards	Yds/Att	TD	Int	Lg	Sk/Yds	Rating
McNair	331	187	56.5	2179	6.58	12	8	65t	16/74	78.6
O'Donnell	195	116	59.5	1382	7.09	10	5	54t	9/63	87.6
Wycheck	1	1	100.0	61	61.00	1	0	61t	0/0	158.3
Titans	527	304	57.7	3622	6.87	23	13	65t	25/137	83.1
Opponents	557	312	56.0	4000	7.18	26	16	78t	54/305	82.3

Neal	2	1	0.5	1t	1
O'Donnell	19	1	0.1	4	0
Titans	459	1811	3.9	40	19
Opponents	383	1550	4.0	72	8
RECEIVING	No	Yds	Avg	Lg	TD
Wycheck	69	641	9.3	35	2
Dyson	54	658	12.2	47t	4
E. George	47	458	9.7	54t	4
Thigpen	38	648	17.1	35	4
Harris	26	297	11.4	62t	1
Sanders	20	336	16.8	48t	1
Byrd	14	261	18.6	65t	2
Roan	9	93	10.3	24t	3
Thomas	9	72	8.0	26	0
Mason	8	89	11.1	31	0
Neal	7	27	3.9	8	2
Kent	3	42	14.0	25	0
Titans	304	3622	11.9	65t	23
Opponents	312	4000	12.8	78t	26
INTERCEPTIONS	No	Yds	Avg	Lg	TD
Rolle	4	65	16.3	30	0
Sidney	3	12	4.0	7	0
Holmes	2	17	8.5	19	0
Dorsett	1	43	43.0	43	0

INTERCEPTIONS	No	Yds	Avg	Lg	TD
Rolle	4	65	16.3	30	0
Sidney	3	12	4.0	7	0
Holmes	2	17	8.5	19	0
Dorsett	1	43	43.0	43	0
Mitchell	1	42	42.0	42t	1
Bowden	1	29	29.0	29	0
Walker	1	27	27.0	27	0
Fisk	1	17	17.0	17	0
Robertson	1	3	3.0	3	0
Jackson	1	2	2.0	2	0
Titans	16	257	16.1	43	1
Opponents	13	227	17.5	47t	2

PUNTING	NO	ras	Avg	net	ID	ın	Lg	_
Hentrich	90	3824	42.5	38.1	3	35	78	0
Titans	90	3824	42.5	38.1	3	35	78	0
Opponents	80	3435	42.9	37.2	5	25	72	2

PUNT RETURNS	No	FC	Yds	Avg	Lg	TD
Mason	26	15	225	8.7	65t	1
Preston TM	8	2	59	7.4	12	0
Byrd	2	0	8	4.0	8	0
S. George	1	0	18	18.0	18	0
Rolle	1	0	23	23.0	23	0
Sidney	1	0	4	4.0	4	0
Thigpen	1	0	21	21.0	21	0
Titans	40	17	358	9.0	65t	1
Opponents	45	22	335	7.4	32	0

KICKOFF RETURNS	No	Yds	Avg	Lg	TD
Mason	41	805	19.6	41	0
Preston TM	5	119	23.8	29	0
S. George	4	63	15.8	22	0
Byrd	2	16	8.0	9	0
Kent	2	24	12.0	13	0
Neal	2	15	7.5	14	0
Titans	56	1042	18.6	41	0
Opponents	76	1596	21.0	99t	2

FIELD GOALS	1-19	20-29	30-39	40-49	50+
Del Greco	1/1	8/8	7/9	4/6	1/1
Titans Opponents	1/1 0/0	8/8 4/4	7/9 4/7	4/6 6/9	1/1 1/2

**Del Greco**: (50G, 33G) (35G,44N) (44G, 48G) (21G, 22G,28G) () (42N,19G) (27G) (33N) (26G) () (27G,31G, 37N) (39G,33G) () (38G,27G,43N) (30G,20G) (42G)

Opponents: (33G,38G) (41G) (42G) (39G) (44G,46G,50G) (24G,42G) (54N,38N) (43N,46G) (32N) (44N,24G) () (21G,27G) (32N,45N) (32G) () ()

Kearse 14.5, Robinson 6.0, Ford 5.5, Thornton 4.5, Fisk 4.0, Holmes 4.0, Bowden 3.5, Evans 3.5. Rolle 3.0, Bishop 2.5, Jones 1.0, Frederick 0.5, Jackson 0.5, Robertson 0.5, Wortham

0.5 Titans 54.0, Opponents 25.0

# TACKLES (Solo-Assists-Total)

Bishop (80-33-113), Robinson (84-49-113), Robertson (64-28-92), Kearse (59-26-85), Bowden (54-27-81), Wortham (50-31-81), Fisk (41-39-80), Rolle (57-13-70), Walker (47-9-56), Evans (26-28-54), Ford (26-15-41), Phenix (32-7-39), Sidney (34-5-39), Holmes (20-18-38), Thornton (23-10-33), Killens (13-12-25), Jackson (18-4-22), Colman (12-9-21), Jones (12-7-19), Dorsett (10-1-11), Frederick (2-8-10), Salave'a (4-6-10), Mitchell (6-1-7), McCullough (3-0-3)
Team Totals: 760-383-1143

## **USUAL STARTING LINEUP**

## **OFFENSE** Kevin Dyson (87) Brad Hopkins (72)

Bruce Matthews (74) C RG Kevin Long (60) Benii Olson (75) RT Jon Runyan (69) ΤE Frank Wycheck (89) WR Yancey Thigpen (82) Steve McNair (9) QB Eddie George (27)

Lorenzo Neal (41)

## DEFENSE

WR

Jevon Kearse (90) Josh Evans (91) Jason Fisk (97) RT RE Kenny Holmes (99) LLB Eddie Robinson (55) MLB Barron Wortham (52) Joe Bowden (58) RLB Denard Walker (25) RCB Samari Rolle (21) Blaine Bishop (23) Marcus Robertson (31) SS FS

## **SPECIALISTS**

Al Del Greco (3) Craig Hentrich (15)

Pro Bowl All-Pro

GM: Floyd Reese; Head Coach: Jeff Fisher Asst. Coaches: George Henshaw (asst. head coach/ run game), Les Steckel (off. coord.), Gregg Williams (def. coord.), Bart Andrus (QB), O'Neill Gilbert (LB), Jerry Gray (DB), Alan Lowry (ST), Mike Munchak (OL), Jim Schwartz (def. asst.), Sherman Smith (RB), Steve Walters (WR), Jim Washburn (DL), Steve Watterson (strength & rehab.)

# AMERICAN FOOTBALL CONFERENCE STANDINGS

AFC EAST	VV	L		PCt
Indianapolis	13	3	0	.813
* Buffalo	11	5	0	.688
* Miami	9	7	0	.563
N.Y. Jets	8	8	0	.500
New England	8	8	0	.500
AFC CENTRAL	W	L	Т	Pct
Jacksonville	14	2	0	.875
* Tennessee	13	3	0	.813
Baltimore	8	8	0	.500
Pittsburgh	6	10	0	.375
Cincinnati	4	12	0	.250
Cleveland	2	14	0	.125
AFC WEST	W	L	Т	Pct
Seattle	9	7	0	.563
Kansas City	9	7	0	.563
Oakland	8	8	0	.500
San Diego	8	8	0	.500
Denver	6	10	0	.375

## NATIONAL FOOTBALL CONFERENCE STANDINGS

Pct

NFC EAST	VV			PUL
Washington	10	6	0	.625
* Dallas	8	8	0	.500
N.Y. Giants	7	9	0	.438
Arizona	6	10	0	.375
Philadelphia	5	11	0	.313
NFC CENTRAL	W	L	Т	Pct
Tampa Bay	11	5	0	.688
<ul> <li>Minnesota</li> </ul>	10	6	0	.625
* Detroit	8	8	0	.500
Green Bay	8	8	0	.500
Chicago	6	10	0	.375
NFC WEST	W	L	Т	Pct
St. Louis	13	3	0	.813
Carolina	8	8	0	.500
Atlanta	5	11	0	.313
San Francisco	4	12	0	.250
New Orleans	3	13	0	.188

\* Wild Card for Playoffs

NEC FAST

# TITANS VS. THE NFL

All-time regular season and playoff records versus 31 current NFL opponents

	FIRST   REGULAR SEASON   POSTSEASON		ON	COMBINED								
OPPONENT	MEETING	HOME	AWAY	TOTAL	HOME	AWAY	TOTAL	HOME	AWAY	TOTAL	STREAK	LAST TIME
Arizona Cardinals	1970	2-5-0	2-3-0	4-8-0	0-0	0-0	0-0	2-5-0	2-3-0	4-8-0	L3	9/12/21 at Ten, L 13-38
Atlanta Falcons	1972	5-2-0	3-5-0	8-7-0	0-0	0-0	0-0	5-2-0	3-5-0	8-7-0	W1	9/29/19 at Atl, W 24-10
<b>Baltimore Ravens</b>	1996	6-5-0	5-5-0	11-10-0	0-3	2-0	2-3	6-8-0	7-5-0	13-13-0	L1	1/10/21 at Ten, L 13-20
Buffalo Bills	1960	15-8-0	14-10-0	29-18-0	1-0	0-2	1-2	16-8-0	14-12-0	30-20-0	L1	9/19/22 at Buf, L 7-41
Carolina Panthers	1996	1-2-0	2-1-0	3-3-0	0-0	0-0	0-0	1-2-0	2-1-0	3-3-0	L2	11/3/19 at Car, L 20-30
Chicago Bears	1973	3-4-0	4-2-0	7-6-0	0-0	0-0	0-0	3-4-0	4-2-0	7-6-0	W2	11/8/20 at Ten, W 24-17
Cincinnati Bengals	1968	23-14-1	17-21-0	40-35-1	0-1	0-1	0-2	23-15-1	17-22-0	40-37-1	L3	11/27/22 at Ten, L 16-20
Cleveland Browns	1970	14-20-0	17-17-0	31-37-0	0-0	1-0	1-0	14-20-0	18-17-0	32-37-0	L2	9/24/23 at Cle, L 3-27
Dallas Cowboys	1970	2-6-0	5-3-0	7-9-0	0-0	0-0	0-0	2-6-0	5-3-0	7-9-0	L1	12/29/22 at Ten, L 13-27
Denver Broncos	1960	16-6-0	8-10-1	24-16-1	1-0	0-2	1-2	17-6-0	8-12-1	25-18-1	W2	11/13/22 at Ten, W 17-10
<b>Detroit Lions</b>	1971	6-2-0	4-1-0	10-3-0	0-0	0-0	0-0	6-2-0	4-1-0	10-3-0	W6	12/20/20 at Ten, W 46-25
Green Bay Packers	1972	3-3-0	5-3-0	8-6-0	0-0	0-0	0-0	3-3-0	5-3-0	8-6-0	W1	11/17/22 at GB, W 27-17
<b>Houston Texans</b>	2002	12-9-0	11-10-0	23-19-0	0-0	0-0	0-0	12-9-0	11-10-0	23-19-0	L1	12/24/22 at Ten, L 14-19
Indianapolis Colts	1970	10-16-0	11-19-0	21-35-0	0-0	1-0	1-0	10-16-0	12-19-0	22-35-0	W5	10/23/22 at Ten, W 19-10
Jacksonville Jaguars	1995	18-10-0	15-13-0	33-23-0	0-0	1-0	1-0	18-10-0	16-13-0	34-23-0	L2	1/7/23 at Jax, L 16-20
Kansas City Chiefs	1960	14-10-0	10-18-0	24-28-0	0-2	1-1	1-3	14-12-0	11-19-0	25-31-0	L1	11/6/22 at KC, L 17-20 (OT)
Las Vegas Raiders	1960	15-14-0	7-12-0	22-26-0	0-0	0-4	0-4	15-14-0	7-16-0	22-30-0	W2	9/25/22 at Ten, W 24-22
Los Angeles Chargers	1960	13-9-0	3-19-1^	16-27-1	1-0	2-1	3-1	14-9-0	5-20-1	19-28-1	W1	9/17/23 at Ten, W 27-24
Los Angeles Rams	1973	3-4-0	3-3-0	6-7-0	0-0	0-0	0-1*	3-4-0	3-3-0	6-8-0*	W1	11/7/21 at LAR, W 28-16
Miami Dolphins	1966	9-8-0	8-13-0	17-21-0	0-0	1-0	1-0	9-8-0	9-13-0	18-21-0	W1	1/2/22 at Ten, W 34-3
Minnesota Vikings	1974	3-2-0	2-7-0	5-9-0	0-0	0-0	0-0	3-2-0	2-7-0	5-9-0	W1	9/27/20 at Min, W 31-30
New England Patriots	1960	11-7-0	5-17-1	16-24-1	0-0	2-2	2-2	11-7-0	7-19-1	18-26-1	L1	11/28/21 at NE, L 13-36
New Orleans Saints	1971	3-4-1	6-3-0	9-7-1	0-0	0-0	0-0	3-4-1	6-3-0	9-7-1	L1	9/10/23 at NO, L 15-16
<b>New York Giants</b>	1973	3-4-0	3-3-0	6-7-0	0-0	0-0	0-0	3-4-0	3-3-0	6-7-0	L1	9/11/22 at Ten, L 20-21
New York Jets	1960	18-6-0	6-14-1	24-20-1	1-0	0-0	1-0	19-7-0	6-13-1	25-20-1	L1	10/3/21 at NYJ, L 24-27 OT
Philadelphia Eagles	1972	3-3-0	2-5-0	5-8-0	0-0	0-0	0-0	3-3-0	2-5-0	5-8-0	L1	12/4/22 at Phi, L 10-35
Pittsburgh Steelers	1970	19-19-0	12-26-0	31-45-0	1-1	0-2	1-3	20-20-0	12-28-0	32-48-0	L4	12/19/21 at Pit, L 13-19
San Francisco 49ers	1970	3-5-0	3-4-0	6-9-0	0-0	0-0	0-0	3-5-0	3-4-0	6-9-0	W1	12/23/21 at Ten, W 20-17
Seattle Seahawks	1977	4-3-0	3-7-0	7-10-0	1-0	0-0	1-0	5-3-0	3-7-0	8-10-0	W2	9/19/21 at Sea, W 33-30
Tampa Bay Buccaneers	1976	8-0-0	2-2-0	10-2-0	0-0	0-0	0-0	8-0-0	2-2-0	10-2-0	W3	10/27/19 at Ten, W 27-23
Washington Commanders	1971	4-2-0	4-4-0	8-6-0	0-0	0-0	0-0	4-2-0	4-4-0	8-6-0	W2	10/9/22 at Was, W 21-17

<sup>\*</sup> Series vs. Los Angeles Rams includes Super Bowl XXXIV loss in Atlanta, Ga.

**Notes:** The Cardinals were previously the Phoenix Cardinals (1988-93), St. Louis Cardinals (1960-87) and Chicago Cardinals (1920-59). The Bears were previously the Decatur Staleys (1920) and Chicago Staleys (1921). The Browns did not play from 1996-98 and rejoined league as expansion team in 1999. The Colts were previously the Baltimore Colts (1953-83). The Chiefs were previously the Dallas Texans (1960-62). The Patriots were previously the Boston Patriots (1960-70). The Jets were previously the New York Titans (1960-62). The Raiders were previously the Oakland Raiders (1960-81 and 1995-2019) and the Los Angeles Raiders (1982-94). The Rams were previously the Cleveland Rams (1937-42, 1944-45) and the St. Louis Rams (1995-2015).

<sup>^</sup> Series vs. Los Angeles Chargers includes a 2018 road loss in London, U.K.

# TEAM-BY-TEAM RESULTS

## Oilers/Titans Home Stadium Dates

1960-64: Jeppesen Stadium, Houston 1965-67: Rice Stadium, Houston 1968-96: Astrodome, Houston

1997: Liberty Bowl, Memphis

1998: Vanderbilt Stadium, Nashville

1999-Present: Nissan Stadium, Nashville

Abbreviations

AFL Champ - AFL Championship game AFL Div - AFL Divisional playoff game WC - first round playoff game (Wild Card)

Div - Divisional playoff game

Champ - AFC Championship game

SB - Super Bowl XXXIV



## vs. ARIZONA CARDINALS

# Regular Season: 4-8 (Home 2-5, Away 2-3) • Playoffs: 0-0

Date	Site	VV/L	Score	
11-1-70	St.L	L	0-44	
10-20-74	Hou	L	27-31	
10-7-79	Hou	L	17-24	
10-27-85	St.L	W	20-10	
11-20-88	Hou	W	38-20	
12-4-94	Hou	L	12-30	
10-26-97	Ariz	W	41-14	
10-23-05	Ariz	L	10-20	

Date	Site	W/L	Score
11-29-09	Tenn	W	20-17
12-15-13	Tenn	L	34-37 OT
12-10-17	Ariz	L	7-12
9-12-21	Tenn	L	13-38

Points: Titans 239, Cardinals 297 Longest Win Streak: 2 (1985-88) Longest Losing Streak: 3 (Twice, last 2013-21)

At Nissan Stadium: 1-2

At Univ. of Phoenix Stadium: 0-1



## vs. ATLANTA FALCONS

## Regular Season: 8-7 (Home 5-2, Away 3-5) • Playoffs: 0-0

Site	W/L	Score
Atl	L	10-20
Hou	W	20-14
Atl	L	14-20
Hou	L	27-31
Atl	L	10-42
Hou	W	37-33
	Atl Hou Atl Hou Atl	Atl L Hou W Atl L Hou L Atl L

Date	Site	W/L	Score	
9-9-90	Atl	L	27-47	
12-5-93	Hou	W	33-17	
10-13-96	Atl	W	23-13	
12-19-99	Tenn	W	30-17	
11-23-03	Atl	W	38-31	
10-7-07	Tenn	W	20-13	

Date	Site	W/L	Score	
11-20-11	Atl	L	17-23	
10-25-15	Ten	L	7-10	
9-29-19	Atl	W	24-10	

Points: Titans 337, Falcons 341 Longest Win Streak: 5 (1993-2007) Longest Losing Streak: 3 (1978-84) At Nissan Stadium: 2-1

At Georgia Dome: 2-1

At Mercedes-Benz Stadium: 1-0



## vs. BALTIMORE RAVENS

# Regular Season: 11-10 (Home 6-5, Away 5-5) • Playoffs: 2-3 (Home 0-3, Away 2-0)

Date	Site	W/L	Score
9-15-96	Hou	W	29-13
12-22-96	Balt	W	24-21 OT
9-21-97	Tenn	L	10-36
12-14-97	Balt	L	19-21
10-11-98	Balt	W	12-8
12-6-98	Tenn	W	16-14
10-10-99	Tenn	W	14-11
12-5-99	Balt	L	14-41
10-22-00	Balt	W	14-6

Date	Site	W/L	Score
11-12-00	Tenn	L	23-24
1-7-01	Tenn	L	10-24 (Div)
10-7-01	Balt	L	7-26
11-12-01	Tenn	L	10-16
11-24-02	Balt	L	12-13
1-3-04	Balt	W	20-17 (WC)
9-18-05	Tenn	W	25-10
11-12-06	Tenn	L	26-27
10-05-08	Balt	W	13-10

Date	Site	W/L	Score
1-10-09	Tenn	L	10-13 (Div)
9-18-11	Tenn	W	26-13
11-9-14	Balt	L	7-21
11-5-17	Tenn	W	23-20
10-14-18	Tenn	L	0-21
1-11-20	Balt	W	28-12 (Div)
11-22-20	Balt	W	30-24 OT
1-10-21	Tenn	L	13-20 (WC)

Site W/L Score

Points: Titans 435, Ravens 482 Longest Win Streak: 3 (1998-99) Longest Losing Streak: 5 (2000-02) At Nissan Stadium: 4-7 At M&T Bank Stadium: 6-4 Series Sweeps: Titans (1996, 98); Ravens (1997, 2001)



## vs. BUFFALO BILLS

Date

## Regular Season: 29-18 (Home 15-8, Away 14-10) • Playoffs: 1-2 (Home 1-0, Away 0-2

Date	Site	W/L	Score
10-30-60	Buf	L	24-25
12-11-60	Hou	W	31-23
10-8-61	Hou	L	12-22
10-29-61	Buf	W	28-16
9-9-62	Buf	W	28-23
10-7-62	Hou	W	17-14
9-28-63	Buf	W	31-20
10-20-63	Hou	W	28-14
10-11-64	Hou	L	17-48
11-1-64	Buf	L	10-24
10-31-65	Buf	W	19-17
12-5-65	Hou	L	18-29
9-25-66	Buf	L	20-27
11-20-66	Hou	L	20-42
9-17-67	Buf	W	20-3
10-29-67	Hou	W	10-3

10-27-68	Buf	W	30-7
12-7-68	Hou	W	35-6
9-21-69	Buf	W	17-3
10-5-69	Hou	W	28-14
12-12-71	Buf	W	20-14
11-10-74	Buf	W	21-9
9-19-76	Buf	W	13-3
10-15-78	Hou	W	17-10
9-25-83	Buf	L	13-30
11-10-85	Buf	L	0-20
12-21-86	Hou	W	16-7
9-20-87	Buf	L	30-34
1-1-89	Buf	L	10-17 (Div)
9-24-89	Hou	L	41-47 OT
11-26-90	Hou	W	27-24
12-27-92	Hou	W	27-3

Site W/L Score

Duto	0	**/-	00010
1-3-93	Buf	L	38-41 OT (WC)
10-11-93	Buf	L	7-35
9-18-94	Hou	L	7-15
12-24-95	Buf	W	28-17
11-23-97	Tenn	W	31-14
1-8-00	Tenn	W	22-16 (WC)
9-3-00	Buf	L	13-16
12-14-03	Tenn	W	28-26
12-24-06	Buf	W	30-29
11-15-09	Tenn	W	41-17
12-4-11	Buf	W	23-17
10-21-12	Buf	W	35-34
10-11-15	Tenn	L	13-14
10-7-18	Buf	L	12-13
10-6-19	Tenn	L	7-14
10-13-20	Tenn	W	42-16

Date

Date	Site	W/L	Score	
10-18-21	Tenn	W	34-31	
9-19-22	Buf	L	7-41	

Points: Titans 1,096, Bills 1,004 Longest Win Streak: 10 (1967-78) Longest Losing Streak: 3 (last

2015-19)

At Nissan Stadium: 5-1 overall (1-0

post)

At Ralph Wilson Stadium: 6-7 over-

all (0-2 postseason) At New Era Field: 0-1 overall

At Highmark Stadium: 0-1 overall Series Sweeps: Titans (1962, 63, 67, 68, 69); Bills (1964, 66)



# vs. CAROLINA PANTHERS

## Regular Season: 3-3 (Home 1-2, Away 2-1) • Playoffs: 0-0

Date	Site	W/L	Score
11-24-96	Hou	L	6-31
10-19-03	Car	W	37-17
11-4-07	Tenn	W	20-7
11-13-11	Car	W	30-3
11-15-15	Tenn	L	10-27

Date	Site	W/L	Score	
11-3-19	Car	L	20-30	

115 Longest Win Streak: 3 (2003-11) Longest Losing Streak: 2 (2015-19)

Total Points: Titans 123, Panthers

At Nissan Stadium: 1-1 At Bank of America Stadium: 2-1



## vs. CHICAGO BEARS

# Regular Season: 7-6 (Home 3-4, Away 4-2) • Playoffs: 0-0

Date	Site	W/L	Score	
10-28-73	Chi	L	14-35	
11-6-77	Hou	W	47-0	
11-16-80	Chi	W	10-6	
10-12-86	Hou	L	7-20	
10-15-89	Chi	W	33-28	

Date	Site	W/L	Score
12-7-92	Hou	W	24-7
10-22-95	Chi	L	32-35
10-25-98	Tenn	L	20-23
11-14-04	Tenn	L	17-19 OT
11-9-08	Chi	W	21-14

Date	Site	W/L	Score
11-4-12	Tenn	L	20-51
11-27-16	Chi	W	27-21
11-8-20	Tenn	W	24-17

Total Points: Titans 296, Bears 266 Longest Win Streak: 2 (last 1989-92) Longest Losing Streak: 3 (1995-04) At Nissan Stadium: 1-2

At Nissan Stadium: 1-2 At Soldier Field: 4-2



# vs. CINCINNATI BENGALS Regular Season: 40-35-1 (Home 23-14-1, Away 17-21) • Playoffs: 0-2 (Home 0-1, Away 0-1)

Date	Site	W/L	Score	Date	Site	W/L	Score	Date	Site	W/L	Score	Date	Site	W/L	Score
11-3-68	Cin	W	27-17	10-26-80	Hou	W	23-3	10-27-91	Hou	W	35-3	10-16-05	Tenn	L	23-31
11-9-69	Hou	Τ	31-31	10-4-81	Hou	W	17-10	10-11-92	Cin	W	38-24	11-25-07	Cin	L	6-35
10-4-70	Cin	W	20-13	11-1-81	Cin	L	21-34	10-25-92	Hou	W	26-10	9-14-08	Cin	W	24-7
12-13-70	Hou	L	20-30	9-12-82	Cin	L	6-27	10-24-93	Hou	W	28-12	11-6-11	Tenn	L	17-24
10-31-71	Hou	W	10-6	1-2-83	Hou	L	27-35	11-14-93	Cin	W	38-3	9-21-14	Cin	L	7-33
11-21-71	Cin	L	13-28	11-6-83	Hou	L	14-55	9-25-94	Hou	W	20-13	11-12-17	Tenn	W	24-20
10-29-72	Cin	L	7-30	11-20-83	Cin	L	10-38	11-13-94	Cin	L	31-34	11-1-20	Cin	L	20-31
12-17-72	Hou	L	17-61	10-7-84	Cin	L	3-13	9-24-95	Cin	W	38-28	1-22-22	Tenn	L	16-19 (Div)
9-23-73	Cin	L	10-24	10-28-84	Hou	L	13-31	11-12-95	Hou	L	25-32	11-27-22	Ten	L	16-20
12-16-73	Hou	L	24-27	10-20-85	Hou	W	27-44	10-6-96	Cin	W	30-27 OT				
10-27-74	Cin	W	21-34	12-1-85	Cin	L	27-45	12-15-96	Hou	L	13-21	<b>Total Poi</b>	nts: Ti	tans 1	I,777, Bengals
11-17-74	Hou	W	20-3	10-19-86	Cin	L	28-31	10-12-97	Tenn	W	30-7	1,824			-
10-5-75	Hou	L	19-21	11-9-86	Hou	W	32-28	12-4-97	Cin	L	14-41	Longest	Win St	treak:	7 (last 1998-01)
11-30-75	Cin	L	19-23	11-1-87	Cin	W	31-29	9-6-98	Cin	W	23-14	Longest	Losing	g Stre	ak: 7 (1981-84)
10-24-76	Hou	L	7-27	12-27-87	Hou	W	21-17	10-18-98	Tenn	W	44-14	At Nissa	n Stad	ium:	4-5
11-14-76	Cin	L	27-31	10-23-88	Cin	L	21-44	9-12-99	Tenn	W	36-35	At Paul E	Brown	Stadi	um: 4-3
10-30-77	Cin	L	10-13 OT	12-11-88	Hou	W	41-6	11-14-99	Cin	W	24-14	Series Sv	veeps	: Titar	ns (1974, 79, 80,
12-18-77	Hou	W	21-16	11-13-89	Hou	W	26-24	10-8-00	Cin	W	23-14	87, 91, 92	2, 93, 9	8, 99	, 00); Bengals
10-29-78	Cin	L	13-28	12-17-89	Cin	L	7-61	12-10-00	Tenn	W	35-3	(1972, 73	, 75, 7	6, 82,	83, 84)
11-26-78	Hou	W	17-10	10-14-90	Hou	W	48-17	11-18-01	Cin	W	20-7				,
9-23-79	Cin	W	30-27 OT	12-23-90	Cin	L	20-40	1-6-02	Tenn	L	21-23				
11-18-79	Hou	W	42-21	1-6-91	Cin	L	14-41 (WC)	10-27-02	Cin	W	30-24				
9-28-80	Cin	W	13-10	9-8-91	Cin	W	30-7	10-31-04	Tenn	W	27-20				



# vs. CLEVELAND BROWNS

# Regular Season: 31-36 (Home 14-20, Away 17-16) • Playoffs: 1-0 (Home 0-0, Away 1-0)

Date	Site	W/L	Score	Date	Site	W/L	Score	Date	Site	W/L	Score	Date	Site	W/L	Score
11-22-70	Clev	L	14-28	9-15-80	Clev	W	7-16	11-18-90	Clev	W	35-23	12-7-08	Tenn	W	28-9
12-7-70	Hou	L	10-21	11-30-80	Hou	L	14-17	12-9-90	Hou	W	58-14	10-2-11	Clev	W	31-13
9-19-71	Clev	L	0-31	9-13-81	Clev	W	9-3	11-17-91	Hou	W	28-24	10-5-14	Tenn	L	28-29
11-28-71	Hou	L	24-27	12-3-81	Hou	W	17-13	12-15-91	Clev	W	17-14	9-20-15	Clev	L	14-28
10-22-72	Hou	L	17-23	12-26-82	Hou	L	14-20	11-8-92	Hou	L	14-24	10-16-16	Tenn	W	28-26
11-5-72	Clev	L	0-20	10-30-83	Clev	L	19-25 OT	12-20-92	Clev	W	17-14	10-22-17	Clev	W	12-9
10-21-73	Clev	L	13-42	12-11-83	Hou	W	27-34	11-21-93	Clev	W	27-20	9-8-19	Clev	W	43-13
11-11-73	Hou	L	13-23	11-25-84	Clev	L	10-27	12-12-93	Hou	W	19-17	12-6-20	Tenn	L	35-41
9-22-74	Clev	L	7-20	12-16-84	Hou	L	20-27	10-13-94	Hou	L	8-11	9-24-23	Clev	L	3-27
12-15-74	Hou	W	24-28	10-13-85	Hou	L	6-21	11-27-94	Clev	L	10-34				
10-12-75	Clev	W	10-40	12-15-85	Clev	L	21-28	9-17-95	Hou	L	7-14	Total Poi	nts: Ti	tans 1	1,371, Browns
12-21-75	Hou	W	10-21	9-14-86	Hou	L	20-23	11-5-95	Clev	W	37-10	1,391			
11-7-76	Hou	L	7-21	11-30-86	Clev	L	10-13 OT	9-19-99	Tenn	W	26-9	Longest	Win S	treak:	: 6 (1995-01)
12-5-76	Clev	L	10-13	10-11-87	Clev	W	15-10	11-28-99	Clev	W	33-21	Longest	Losing	g Stre	eak: 9 (1970-74)
10-16-77	Hou	L	23-24	11-22-87	Hou	L	7-40	11-19-00	Tenn	W	24-10	At Nissa	n Stad	ium:	4-4
12-11-77	Clev	W	15-19	11-7-88	Hou	W	24-17	12-17-00	Clev	W	24-0	At Cleve	and B	rown	s Stadium: 6-3
10-1-78	Clev	W	13-16	12-18-88	Clev	L	23-28	12-2-01	Clev	W	31-15	Series S	veeps	: Titar	ns (1975, 78, 81,
11-5-78	Hou	W	10-14	12-24-88	Clev	W	24-23 (WC)	12-30-01	Tenn	L	38-41	90, 91, 93	3, 99, 0	00); Bi	rowns (1970, 71,
9-30-79	Hou	W	31-10	10-29-89	Clev	L	17-28	9-22-02	Tenn	L	28-31 OT	72, 73, 76	6, 84, 8	5, 86	, 89, 94)
12-2-79	Clev	L	7-14	12-23-89	Hou	L	20-24	11-6-05	Clev	L	14-20				



# vs. DALLAS COWBOYS

# Regular Season: 7-9 (Home 2-6, Away 5-3) • Playoffs: 0-0

Date	Site	W/L	Score	Date	Site	W/L	Score
12-20-70	Dal	L	10-52	11-27-97	Dal	W	27-14
11-24-74	Hou	L	0-10	12-25-00	Tenn	W	31-0
11-22-79	Dal	W	30-24	9-15-02	Dal	L	13-21
12-13-82	Hou	L	7-37	10-1-06	Tenn	L	14-45
9-29-85	Hou	L	10-17	10-10-10	Dal	W	34-27
11-24-88	Dal	W	25-17	9-14-14	Tenn	L	10-26
11-10-91	Hou	W	26-23 OT	11-5-18	Dal	W	28-14
9-11-94	Dal	L	17-20	12-29-22	Tenn	L	13-27

Total Points: Titans 295, Cowboys 374 Longest Win Streak: 2 (last 1997-00)

Longest Win Streak: 2 (last 1997-0 Longest Losing Streak: 2 (last

2002-06)

At Nissan Stadium: 1-3 At AT&T Stadium: 2-0



## vs. DENVER BRONCOS

# Regular Season: 24-16-1 (Home 16-6, Away 8-10-1) • Playoffs: 1-2 (Home 1-0, Away 0-2)

	~													
Date	Site	W/L	Score	Date	Site	W/L	Score	Date	Site	W/L	Score	Date	Site W	/L Score
11-6-60	Den	W	45-25	10-1-67	Hou	W	10-6	10-6-85	Den	L	20-31	9-14-20	Den V	/ 16-14
11-20-60	Hou	W	20-10	11-12-67	Den	W	20-18	10-4-87	Den	W	40-10	11-13-22	Ten V	/ 17-10
11-5-61	Den	W	55-13	11-17-68	Hou	W	38-17	1-10-88	Den	L	10-34 (Div)			
11-26-61	Hou	W	45-14	10-26-69	Hou	W	24-21	10-6-91	Hou	W	42-14	Total Poi	nts: Titan	s 1,073, Bronco
10-21-62	Den	L	10-20	11-16-69	Den	Τ	20-20	1-4-92	Den	L	24-26 (Div)	977		
12-2-62	Hou	W	34-17	11-29-70	Hou	W	31-21	10-18-92	Den	L	21-27	Longest	Win Stream	ak: 5 (1962-65)
9-14-63	Hou	W	14-20	9-17-72	Den	L	17-30	11-26-95	Hou	W	42-33	Longest	Losing S	treak: 3 (1972-
10-13-63	Den	W	33-24	10-14-73	Hou	L	20-48	12-25-04	Tenn	L	16-37	2004-10)		
9-27-64	Den	W	38-17	12-8-74	Den	L	14-38	11-19-07	Den	L	20-34	At Nissa	n Stadiun	n: 3-2
12-20-64	Hou	W	34-15	10-10-76	Hou	W	17-3	10-3-10	Tenn	L	20-26	At Empo	wer Field	at Mile High:
10-17-65	Den	L	17-28	12-4-77	Hou	L	14-24	9-25-11	Tenn	W	17-14	Series S	weeps: Ti	tans (1960, 61,
11-14-65	Hou	L	21-31	12-23-79	Hou	W	13-7 (WC)	12-8-13	Den	L	28-51	64, 67, 68	3); Bronco	s (1965)
9-3-66	Hou	W	45-7	11-2-80	Den	W	20-16	12-11-16	Ten	W	13-10			
10-2-66	Den	L	38-40	10-9-83	Hou	L	14-26	10-13-19	Den	L	0-16			

			vs. D	ETROIT LIONS			
Date	Site	W/L	Score	Date	Site	W/L	Score
10-17-71	Hou	L	7-31	12-10-95	Hou	L	17-24
40 00 75	11	14/	04.0	10 01 01	D - 4	10/	07.04

27-17

13-24

35-31

24-21

| 12-10-95 | Hou | L | 17-24 | 10-21-01 | Det | W | 27-24 | 1-2-05 | Tenn | W | 24-19 | 11-27-08 | Det | W | 47-10 | 9-23-12 | Tenn | W | 44-41 | OT | 9-18-16 | Det | W | 16-15 |

 Date
 Site
 W/L
 Score

 12-20-20
 Ten
 W
 46-25

Total Points: Titans 351, Lions 290 Longest Win Streak: 6 (2001-20) Longest Losing Streak: 1 (last 1995) At Nissan Stadium: 3-0 At Ford Field: 2-0

11-13-83 Hou

11-26-92 Det

Det

Hou

1

W

W

10-5-86

11-5-89

## vs. GREEN BAY PACKERS

# Regular Season: 8-6 (Home 3-3, Away 5-3) • Playoffs: 0-0

Regular Season: 10-3 (Home 6-2, Away 4-1) • Playoffs: 0-0

Site W/L Score Date 11-19-72 Hou 1 10 - 239-25-77 GB W 16-10 12-14-80 GB W 22-3 9-4-83 Hou - 1 38-41 OT 9-7-86 GB W 31-3 12-13-92 Hou 14-16 1

Site W/L Score Date 12-20-98 GB 1 22-30 12-16-01 Tenn W 26-20 10-11-04 GB W 48-27 11-02-08 Tenn W 19-16 OT 12-23-12 GB L 7-55 11-13-16 Tenn W 47-25

 Date
 Site
 W/L
 Score

 12-27-20
 GB
 L
 14-40

 11-17-22
 GB
 W
 27-17

Total Points: Titans 341, Packers

326

Longest Win Streak: 3 (last 2001-08) Longest Losing Streak: 2 (1992-98)

At Nissan Stadium: 3-0 At Lambeau Field: 5-3



# vs. HOUSTON TEXANS

# Regular Season: 23-19 (Home 12-9, Away 11-10) • Playoffs: 0-0

Date	Site	W/L	Score	Date	Site	W/L	Score	Date	Site	W/L	Score	Date	Site V	V/L	Score
11-10-02	Tenn	W	17-10	12-14-08	Hou	L	12-13	11-1-15	Hou	L	6-20	1-9-22	Hou \	W	28-25
12-29-02	Hou	W	13-3	9-20-09	Tenn	L	31-34	12-27-15	Tenn	L	6-34	10-30-22	Hou \	W	17-10
10-12-03	Tenn	W	38-17	11-23-09	Hou	W	20-17	10-2-16	Hou	L	20-27	12-24-22	Tenn	L	14-19
12-21-03	Hou	W	27-24	11-28-10	Hou	L	0-20	1-1-17	Tenn	W	24-17				
10-17-04	Tenn	L	10-20	12-19-10	Tenn	W	31-17	10-1-17	Hou	L	14-57	Total Poi	nts: Tita	ns 8	91, Texans 993
11-28-04	Hou	L	21-31	10-23-11	Tenn	L	7-41	12-3-17	Tenn	W	24-13	Longest	Win Stre	eak:	7 (2005-08)
10-9-05	Hou	W	34-20	1-1-12	Hou	W	23-22	9-16-18	Tenn	W	20-17	Longest	Losing S	Stre	<b>ak:</b> 5 (2014-16)
12-11-05	Tenn	W	13-10	9-30-12	Hou	L	14-38	11-26-18	Hou	L	17-34	At Nissa	ո Stadiu	m: 1	12-9
10-29-06	Tenn	W	28-22	12-2-12	Tenn	L	10-24	12-15-19	Tenn	L	21-24	At NRG S	Stadium:	: 11-	10
12-10-06	Hou	W	26-20 OT	9-15-13	Hou	L	24-30 OT	12-29-19	Hou	W	35-14	Series S	veeps: 7	Γitan	s (2002, 03, 05,
10-21-07	Hou	W	38-36	12-29-13	Tenn	W	16-10	10-18-20	Tenn	W	42-36 OT	06, 07, 20	)); Texan	s (2)	004, 12, 14, 15)
12-2-07	Tenn	W	28-20	10-26-14	Tenn	L	16-30	1-3-21	Hou	W	41-38			`	,
9-21-08	Tenn	W	31-12	11-30-14	Hou	L	21-45	11-21-21	Tenn	L	13-22				



# vs. INDIANAPOLIS COLTS Regular Season: 21-35 (Home 10-16, Away 11-19) • Playoffs: 1-0 (Home 0-0, Away 1-0)

Date	Site	W/L	Score	Date	Site	W/L	Score	Date	Site	W/L	Score	Date	Site	W/L	Score
10-11-70	Hou	L	20-24	12-7-03	Tenn	L	27-29	12-9-12	Ind	L	23-27	10-31-21	Ind	W	34-31 OT
11-4-73	Balt	W	31-27	9-19-04	Tenn	L	17-31	11-14-13	Tenn	L	27-30	10-2-22	Ind	W	24-17
11-1-76	Balt	L	14-38	12-5-04	Ind	L	24-51	12-1-13	Ind	L	14-22	10-23-22	Tenn	W	19-10
10-14-79	Balt	W	28-16	10-2-05	Tenn	L	10-31	9-28-14	Ind	L	17-41				
9-21-80	Hou	W	21-16	12-4-05	Ind	L	3-35	12-28-14	Tenn	L	10-27	Total Poi	nts: Tit	ans 1	,171, Colts
12-18-83	Balt	L	10-20	10-8-06	Ind	L	13-14	9-27-15	Tenn	L	33-35	1,538			
9-9-84	Hou	L	21-35	12-3-06	Tenn	W	20-17	1-3-16	Ind	L	24-30	Longest	Win St	reak:	5 (current;
12-22-85	Ind	L	16-34	9-16-07	Tenn	L	20-22	10-23-16	Tenn	L	26-34	2020-22)			
11-23-86	Hou	W	31-17	12-30-07	Ind	W	16-10	11-20-16	Ind	L	17-24	Longest	Losing	Stre	ak: 11 (2011-
11-29-87	Ind	L	27-51	10-27-08	Tenn	W	31-21	10-16-17	Tenn	W	36-22	16)			
9-4-88	Ind	W	17-14 OT	12-28-08	Ind	L	0-23	11-26-17	Ind	W	20-16	At Nissa	n Stadi	um:	7-14
9-23-90	Hou	W	24-10	10-11-09	Tenn	L	9-31	11-18-18	Ind	L	10-38	At RCA	ome:	5-8	
9-13-92	Ind	W	20-10	12-06-09	Ind	L	17-27	12-30-18	Tenn	L	17-33	At Lucas	Oil Sta	adiun	<b>n:</b> 5-10
9-4-94	Ind	L	21-45	12-9-10	Tenn	L	28-30	9-15-19	Tenn	L	17-19	Series S	weeps:	Titar	ıs (2002, 17, 21,
1-16-00	Ind	W	19-16 (Div)	1-2-11	Ind	L	20-23	12-1-19	Ind	W	31-17	22); Colts	(2003,	04, 0	05, 09, 10, 12,
11-3-02	Ind	W	23-15	10-30-11	Tenn	W	27-10	11-12-20	Tenn	L	17-34	13, 14, 15	5, 16, 1	8)	
12-8-02	Tenn	W	27-17	12-18-11	Ind	L	13-27	11-29-20	Ind	W	45-26				
9-14-03	Ind	L	7-33	10-28-12	Tenn	L	13-19 OT	9-26-21	Tenn	W	25-16				



# vs. JACKSONVILLE JAGUARS Regular Season: 33-23 (Home 18-10, Away 15-13) • Playoffs: 1-0 (Home 0-0, Away 1-0)

Date	Site	W/L	Score	Date	Site	W/L	Score	Date	Site	W/L	Score	Date	Site	W/L	Score
9-3-95	Jax	W	10-3	10-28-03	Jax	W	30-17	12-24-11	Tenn	W	23-17	9-20-20	Tenn	W	33-30
10-1-95	Hou	L	17-16	11-16-03	Tenn	W	10-3	11-25-12	Jax	L	19-24	12-13-20	Jax	W	31-10
9-8-96	Jax	W	34-27	9-26-04	Tenn	L	15-12	12-30-12	Tenn	W	38-20	10-10-21	Jax	W	37-19
12-8-96	Hou	L	17-23	11-21-04	Jax	W	18-15	11-10-13	Tenn	L	27-29	12-12-21	Tenn	W	20-0
11-2-97	Tenn	L	24-30	11-20-05	Tenn	L	28-31	12-22-13	Jax	W	20-16	12-11-22	Tenn	L	22-36
11-16-97	Jax	L	9-17	1-1-06	Jax	L	13-40	10-12-14	Tenn	W	16-14	1-7-23	Jax	L	16-20
9-27-98	Tenn	L	22-27	11-5-06	Jax	L	7-37	12-18-14	Jax	L	13-21				
12-13-98	Jax	W	16-13	12-17-06	Tenn	W	24-17	11-19-15	Jax	L	13-19	Total Poi	nts: Ti	tans 1	,236, Jaguars
9-26-99	Jax	W	20-19	9-9-07	Jax	W	13-10	12-6-15	Tenn	W	42-39	1,072			
12-26-99	Tenn	W	41-14	11-11-07	Tenn	L	13-28	10-27-16	Tenn	W	36-22	Longest	Win St	reak:	5 (2019-21;
1-23-00	Jax	W	33-14 (Champ)	9-7-08	Tenn	W	17-10	12-24-16	Jax	L	17-38	2001-03)			
10-16-00	Tenn	W	27-13	11-16-08	Jax	W	24-14	9-17-17	Jax	W	37-16	Longest	Losing	g Stre	ak: 4 (1996-98)
11-26-00	Jax	L	13-16	10-4-09	Jax	L	17-37	12-31-17	Tenn	W	15-10	At Nissaı	n Stad	ium:	18-6
9-23-01	Jax	L	6-13	11-1-09	Tenn	W	30-13	9-23-18	Jax	W	9-6	At TIAA E	Bank F	ield:	16-13
11-4-01	Tenn	W	28-24	10-18-10	Jax	W	30-3	12-6-18	Tenn	W	30-9	Series Sv	veeps	: Titar	ns (1999, 02,
10-13-02	Tenn	W	23-14	12-5-10	Tenn	L	6-17	9-19-19	Jax	L	7-20	08, 17, 18	3, 20, 2	21); Ja	iguars (1997,
12-22-02	Jax	W	28-10	9-11-11	Jax	L	14-16	11-24-19	Tenn	W	42-20	05, 22)			



# vs. KANSAS CITY CHIEFS

# Regular Season: 24-28 (Home 14-10, Away 10-18) • Playoffs: 1-3 (Home 0-2, Away 1-1)

Date	Site	W/L	Score	Date	Site	W/L	Score	Date	Site	W/L	Score	Date	Site	W/L	Score
10-16-60	Hou	W	20-10	10-22-67	KC	W	24-19	11-03-85	Hou	W	23-20	12-26-10	KC	L	14-34
12-04-60	Dal	L	0-24	9-09-68	Hou	L	21-26	9-21-86	KC	L	13-27	10-6-13	Tenn	L	17-26
10-01-61	Dal	L	21-26	11-28-68	KC	L	10-24	10-09-88	Hou	W	7-6	9-7-14	KC	W	26-10
10-22-61	Hou	W	38-7	10-12-69	KC	L	0-24	11-26-89	KC	L	0-34	12-18-16	KC	W	19-17
10-28-62	Hou	L	7-31	11-08-70	KC	L	9-24	12-16-90	KC	W	27-10	1-6-18	KC	W	22-21 (W
11-04-62	Dal	W	14-6	9-26-71	Hou	L	16-20	9-16-91	Hou	W	17-7	11-10-19	Tenn	W	35-32
12-23-62	Hou	L	17-20 (AFL	11-18-73	KC	L	14-38	9-20-92	Hou	W	23-20	1-19-20	KC	L	24-35 (Ch
			Champ)	9-29-74	Hou	L	7-17	9-12-93	Hou	W	30-0	10-24-21	Tenn	W	27-3
10-06-63	KC	L	7-28	11-02-75	KC	W	17-13	1-16-94	Hou	L	20-28 (Div)	11-6-22	KC	L	17-20 (OT
10-27-63	Hou	W	28-7	11-27-77	Hou	W	34-20	12-18-94	KC	L	9-31				
10-04-64	KC	L	7-28	9-10-78	KC	W	20-17	11-19-95	KC	L	13-20	Total Poi	nts: Ti	tans 1	,046, Chief
11-22-64	Hou	L	19-28	9-16-79	Hou	W	20-6	9-01-96	Hou	L	19-20	1,208			
10-24-65	Hou	W	38-36	10-12-80	KC	L	20-21	9-10-00	Ten	W	17-14	Longest	Win S	treak:	4 (last 201
11-28-65	KC	L	21-52	11-15-81	KC	L	10-23	12-13-04	Ten	L	38-49	Longest	Losin	g Stre	ak: 7 (196
10-30-66	KC	L	23-48	10-23-83	Hou	L	10-13	12-16-07	KC	W	26-17	At Nissa	n Stad	lium:	3-2
9-09-67	Hou	L	20-25	11-11-84	KC	W	17-16	10-19-08	KC	W	34-10	At Arrow	head	Stadio	<b>um:</b> 9-10



# vs. LAS VEGAS RAIDERS

# Regular Season: 22-26 (Home 15-14, Away 7-12) • Playoffs: 0-4 (Home 0-0, Away 0-4)

	·												
Date	Site	W/L	Score	Date	Site	W/L	Score	Date	Site	W/L	Score	Date	Site W/L Score
9-11-60	Oak	W	37-22	9-29-68	Hou	L	15-24	11-19-89	Hou	W	23-7	12-8-19	Oak W 42-21
9-25-60	Hou	L	13-14	9-14-69	Oak	L	17-21	9-1-91	Hou	W	47-17	9-25-22	Tenn W 24-22
9-9-61	Hou	W	55-0	12-21-69	Oak	L	7-56 (AFL Div)	10-30-94	LA	L	14-17		
12-17-61	Oak	W	47-16	11-14-71	Oak	L	21-41	8-31-97	Tenn	W	24-21 OT	Total Po	ints: Titans 1,177, Raiders
11-11-62	Oak	W	28-20	10-9-72	Hou	L	0-34	12-9-99	Tenn	W	21-14	1,243	
12-9-62	Hou	W	32-17	12-2-73	Hou	L	6-17	12-22-01	Oak	W	13-10	Longest	Win Streak: 4 (1961-62)
9-7-63	Hou	L	13-24	12-14-75	Oak	W	27-26	9-29-02	Oak	L	25-52	Longest	Losing Streak: 9 (1966-73
12-22-63	Oak	L	49-52	9-26-76	Hou	L	13-14	1-19-03	Oak	L	24-41 (Champ)	At Nissa	n Stadium: 5-4
9-19-64	Hou	W	42-28	11-13-77	Oak	L	29-34	9-7-03	Tenn	W	25-20	At Oakla	and Alameda Coliseum:
11-15-64	Oak	L	10-20	10-8-78	Oak	L	17-21	12-19-04	Oak	L	35-40	3-11	
9-26-65	Oak	L	17-21	11-11-79	Hou	W	31-17	10-30-05	Tenn	L	25-34	At Allegi	iant Stadium: 0-0
11-7-65	Hou	L	21-33	12-28-80	Oak	L	7-27 (WC)	10-28-07	Tenn	W	13-9	Series S	weeps: Titans (1961,62);
9-10-66	Hou	W	31-0	11-8-81	Hou	W	17-16	9-12-10	Tenn	W	38-13	Raiders (	(1963, 65)
11-6-66	Oak	L	23-38	9-11-83	LA	L	6-20	11-24-13	Oak	W	23-19		
12-10-67	Hou	L	7-19	9-2-84	Hou	L	14-24	11-29-15	Tenn	L	21-24		
12-31-67	Oak	L	7-40 (AFL	10-26-86	Hou	L	17-28	9-25-16	Tenn	L	10-17		
			Champ)	9-11-88	Hou	W	38-35	9-10-17	Tenn	L	16-26		



# vs. LOS ANGELES CHARGERS Regular Season: 15-28-1 (Home 12-9, Away 3-19-1) • Playoffs: 3-1 (Home 1-0, Away 2-1)

Date	Site	W/L	Score	Date	Site	W/L	Score	Date	Site	W/L	Score	Total Points: Titans 1,042, Chargers
9-18-60	Hou	W	38-28	9-24-67	SD	L	3-13	9-30-90	SD	W	17-7	1,199
11-13-60	LA	L	21-24	12-16-67	Hou	W	17-24	9-27-92	Hou	W	27-0	Longest Win Streak: 4 (1961-62,
1-1-61	Hou	W	24-16 (AFL	9-21-68	SD	L	14-30	9-19-93	SD	L	17-18	1987-92)
			Champ)	11-27-69	Hou	L	17-21	9-13-98	Tenn	L	7-13	Longest Losing Streak: 9 (1993-
9-24-61	SD	L	24-34	10-25-70	SD	Τ	31-31	10-3-04	SD	L	17-38	2012)
12-3-61	Hou	W	33-13	12-19-71	Hou	W	49-33	9-17-06	SD	L	7-40	At Nissan Stadium: 3-2
12-24-61	SD	W	10-3 (AFL	11-26-72	SD	L	20-34	12-9-07	Tenn	L	17-23 OT	At Qualcomm Stadium: 3-13-1
			Champ)	9-15-74	Hou	W	21-14	1-6-08	SD	L	6-17 (WC)	At StubHub Center: 0-0
9-23-62	SD	W	42-17	9-28-75	Hou	W	33-17	12-25-09	Tenn	L	17-42	At SoFi Stadium: 0-1
11-25-62	Hou	W	33-27	10-17-76	SD	L	27-30	10-31-10	SD	L	25-33	*At Wembley Stadium: 0-1
12-1-63	SD	L	0-27	12-17-78	Hou	L	24-45	9-16-12	SD	L	10-38	Series Sweeps: Titans (1962); Char-
12-15-63	Hou	L	14-20	12-29-79	SD	W	17-14 (Div)	9-22-13	Tenn	W	20-17	gers (1963, 64, 65)
9-12-64	SD	L	21-27	9-16-84	SD	L	14-31	11-6-16	SD	L	35-43	
10-25-64	Hou	L	17-20	11-24-85	Hou	W	37-35	10-21-18	LA*	L	19-20	
10-3-65	SD	L	14-31	12-7-86	SD	L	0-27	10-20-19	Tenn	W	23-20	
12-12-65	Hou	L	26-37	12-6-87	Hou	W	33-18	12-18-22	LA	L	14-17	
12-4-66	Hou	L	22-28	9-17-89	SD	W	34-27	9-17-23	Tenn	W	27-24	



# vs. LOS ANGELES RAMS

# Regular Season: 6-7 (Home 3-4, Away 3-3) • Playoffs: 0-1 (Neutral Site 0-1)

Date	Site	W/L	Score	Date	Site	W/L	Score	Total Points: Titans 314, Rams 285
10-7-73	Hou	L	26-31	10-31-99	Tenn	W	24-21	Longest Win Streak: 2 (2009-13)
9-24-78	Hou	L	6-10	1-30-00	Atl	L	16-23 (SB 34)	Longest Losing Streak: 2 (last
9-6-81	LA	W	27-20	9-25-05	St.L	L	27-31	2000-05)
12-9-84	LA	L	16-27	12-13-09	Tenn	W	47-7	At Nissan Stadium: 2-1
9-13-87	Hou	W	20-16	11-3-13	StL	W	28-21	At Edward Jones Dome: 1-1
11-4-90	LA	L	13-17	12-24-17	Tenn	L	27-23	At L.A. Memorial Coliseum: 0-0
9-26-93	Hou	L	28-13	11-7-21	LAR	W	28-16	At SoFi Stadium: 1-0



# vs. MIAMI DOLPHINS Regular Season: 17-21 (Home 9-8, Away 8-13) • Playoffs: 1-0 (Home 0-0, Away 1-0)

Date	Site	W/L	Score	Date	Site	W/L	Score	Date	Site	W/L	Score	Total Points: Titans 746, Dolphins
10-23-66	Hou	L	13-20	12-24-78	Mia	W	17-9 (WC)	9-9-01	Tenn	L	23-31	722
12-18-66	Mia	L	28-29	11-5-79	Mia	W	9-6	11-9-03	Tenn	W	31-7	Longest Win Streak: 3 (1967-68,
12-3-67	Hou	W	17-14	9-20-81	Hou	L	10-16	9-11-04	Mia	W	17-7	78-79)
12-23-67	Mia	W	41-10	12-4-83	Hou	L	17-24	12-24-05	Mia	L	10-24	Longest Losing Streak: 5 (1992-01)
9-14-68	Mia	W	24-10	10-14-84	Mia	L	10-28	9-24-06	Mia	L	10-13	At Nissan Stadium: 3-2
10-6-68	Hou	L	7-24	9-8-85	Hou	W	26-23	12-20-09	Tenn	W	27-24 OT	At Hard Rock Stadium: 4-8
9-28-69	Hou	W	22-10	11-2-86	Mia	L	7-28	11-14-10	Mia	L	17-29	Series Sweeps: Titans (1967, 69);
11-23-69	Mia	W	32-7	10-1-89	Hou	W	39-7	11-11-12	Mia	W	37-3	Dolphins (1966)
9-27-70	Hou	L	10-20	10-20-91	Mia	W	17-13	10-18-15	Tenn	L	10-38	, ,
9-24-72	Mia	L	13-34	11-22-92	Mia	L	16-19	10-9-16	Mia	W	30-17	
11-16-75	Hou	W	20-19	11-17-96	Hou	L	20-23	10-8-17	Mia	L	10-16	
10-2-77	Mia	L	7-27	9-7-97	Mia	L	13-16 OT	9-9-18	Mia	L	20-27	
11-20-78	Hou	W	35-30	11-7-99	Mia	L	0-17	1-2-22	Tenn	W	34-3	



# vs. MINNESOTA VIKINGS

# Regular Season: 5-9 (Home 3-2, Away 2-7) • Playoffs: 0-0

I VIII	5											
Date	Site	W/L	Score	Date	Site	W/L	Score	Date	Site	W/L	Score	Total Points: Titans 219, Vikings 350
10-13-74	Min	L	10-51	10-8-95	Min	L	17-23	9-11-16	Ten	L	16-25	Longest Win Streak: 1 (last 2020)
12-21-80	Hou	W	20-16	12-26-98	Tenn	L	16-26	9-27-20	Min	W	31-30	Longest Losing Streak: 4 (1995-04)
10-16-83	Min	L	14-34	12-9-01	Min	L	24-42					At Nissan Stadium: 1-1
12-14-86	Hou	W	23-10	10-24-04	Min	L	3-20					At Metrodome: 1-6
9-10-89	Min	L	7-38	9-28-08	Tenn	W	30-17					At U.S. Bank Stadium: 1-0
11-15-92	Min	W	17-13	10-7-12	Min	L	7-30					



# vs. NEW ENGLAND PATRIOTS Regular Season: 16-24-1 (Home 11-7, Away 5-17-1) • Playoffs: 2-2 (Home 0-0, Away 2-2)

Date	Site	W/L	Score	Date	Site	W/L	Score	Date	Site	VV/L	Score	Date	Site v	//L	Score
11-25-60	NE	W	24-10	11-5-67	NE	L	7-18	10-18-87	Hou	L	7-21	11-11-18	Tenn \	N	34-10
12-18-60	Hou	W	37-21	11-26-67	Hou	W	27-6	9-25-88	Hou	W	31-6	1-4-20	NE '	W	20-13 (WC)
10-13-61	NE	Τ	31-31	10-13-68	NE	W	16-0	10-8-89	NE	L	13-23	11-28-21	NE	L	13-36
11-12-61	Hou	W	27-15	12-15-68	Hou	W	45-17	9-22-91	NE	L	20-24				
9-16-62	NE	L	21-34	11-2-69	NE	L	0-24	10-17-93	NE	W	28-14	Total Poi	nts: Tita	ns 90	04, Patriots
11-18-62	Hou	W	21-17	12-14-69	Hou	W	23-27	9-20-98	NE	L	16-27	1,118			
11-1-63	NE	L	3-45	11-7-71	NE	L	20-28	12-16-02	Tenn	W	24-7	Longest	Win Stre	ak:	4 (1975-80)
12-8-63	Hou	L	28-46	11-25-73	Hou	L	0-32	10-5-03	NE	L	30-38	Longest	Losing S	Strea	ak: 6 (2003-15)
11-6-64	NE	L	24-25	9-21-75	NE	W	7-0	1-10-04	NE	L	14-17 (Div)	At Nissai	n Stadiu	m: 2	2-2
11-29-64	Hou	L	17-34	11-12-78	NE	W	26-23	12-31-06	Tenn	L	23-40	At Gillett	e Stadiu	m: 1	1-6
9-19-65	Hou	W	10-31	12-31-78	NE	W	31-14 (Div)	10-18-09	NE	L	0-59	Series Sv	weeps: 7	itan	s (1960, 68);
12-18-65	NE	L	14-42	11-10-80	Hou	W	38-34	9-9-12	Tenn	L	13-34	Patriots (	1963, 64	, 66)	1
9-25-66	NE	L	21-27	10-18-81	NE	L	10-38	12-20-15	NE	L	16-33				
11-13-66	Hou	L	14-38	11-28-82	NE	L	21-29	1-13-18	NE	L	14-35 (Div)				
			l l								1				



## vs. NEW ORLEANS SAINTS

## Regular Season: 9-7-1 (Home 3-4-1, Away 6-3) • Playoffs: 0-0

Site	VV/L	Score
Hou	Т	13-13
NO	W	31-26
NO	W	17-12
Hou	L	24-27
Hou	L	10-27
NO	L	10-24
	Hou NO NO Hou Hou	Hou T NO W NO W Hou L Hou L

C:4- \A//

Date	Site	VV/L	Score
10-21-90	Hou	W	23-10
9-5-93	NO	L	21-33
11-10-96	NO	W	31-14
10-17-99	NO	W	24-21
9-21-03	Tenn	W	27-12
9-24-07	NO	W	31-14

C:4- \A//I

Date	Site	W/L	Score
12-11-11	Tenn	L	17-22
11-8-15	NO	W	34-28 OT
12-22-19	Tenn	L	28-38
11-14-21	Tenn	W	23-21
9-10-23	NO	L	15-16

Total Points: Titans 379, Saints 358 Longest Win Streak: 4 (1996-07) Longest Losing Streak: 3 (1981-87) At Nissan Stadium: 2-2

At Superdome: 6-3



## vs. NEW YORK GIANTS

## Regular Season: 6-7 (Home 3-4, Away 3-3) • Playoffs: 0-0

Date	Site	W/L	Score
9-16-73	NY	L	14-34
12-5-82	NY	L	14-17
12-8-85	Hou	L	14-35
12-21-91	NY	L	20-24
11-21-94	Hou	L	10-13

Sita W/I

Date	Site	W/L	Score
11-9-97	Tenn	W	10-6
10-1-00	Tenn	W	28-14
12-1-02	NY	W	32-29 OT
11-26-06	Tenn	W	24-21
9-26-10	NY	W	29-10

Date	Site	W/L	Score	
12-7-14	Tenn	L	7-36	
12-16-18	NY	W	17-0	
9-11-22	Ten	L	20-21	

Total Points: Titans 239, Giants 260 Longest Win Streak: 5 (1997-10) Longest Losing Streak: 5 (1973-94) At Nissan Stadium: 2-2

At Giants Stadium: 1-2 At MetLife Stadium: 2-0



## vs. NEW YORK JETS

Date

# Regular Season: 24-20-1 (Home 18-7, Away 6-13-1) • Playoffs: 1-0 (Home 1-0, Away 0-0)

Date	Site	VV/L	Score	Date	Site	VV/L
10-9-60	Hou	W	27-21	10-15-67	NY	Т
10-23-60	NY	W	42-28	10-20-68	Hou	L
11-19-61	Hou	W	49-13	11-10-68	NY	L
12-10-61	NY	W	48-21	10-20-69	NY	L
10-14-62	Hou	W	56-17	12-6-69	Hou	L
12-15-62	NY	W	44-10	10-1-72	Hou	W
9-22-63	NY	L	17-24	11-3-74	NY	W
11-10-63	Hou	W	31-27	9-18-77	Hou	W
10-17-64	NY	L	21-24	10-28-79	Hou	W
12-13-64	Hou	W	33-17	11-23-80	NY	L
9-12-65	Hou	W	27-21	9-27-81	NY	L
11-21-65	NY	L	14-41	11-18-84	Hou	W
9-18-66	NY	L	13-52	9-18-88	NY	L
10 16 66	Ноп	۱۸/	24.0	10 28 00	Ноп	- 1

Score

ate	Site	W/L	Score	Date	Site	W/L	Score
-15-67	NY	Т	28-28	10-13-91	NY	W	23-20
-20-68	Hou	L	14-20	12-29-91	Hou	W	17-10 (WC)
-10-68	NY	L	7-26	1-2-94	Hou	W	24-0
-20-69	NY	L	17-26	12-24-94	Hou	W	24-10
2-6-69	Hou	L	26-34	12-17-95	Hou	W	23-6
-1-72	Hou	W	26-20	12-1-96	NY	W	35-10
-3-74	NY	W	27-22	11-22-98	Tenn	L	3-24
18-77	Hou	W	20-0	12-1-03	NY	L	17-24
-28-79	Hou	W	27-24	9-10-06	Tenn	L	16-23
-23-80	NY	L	28-31 OT	12-23-07	Tenn	W	10-6
27-81	NY	L	17-33	11-23-08	Tenn	L	13-34
-18-84	Hou	W	31-20	9-27-09	NY	L	17-24
18-88	NY	L	3-45	12-17-12	Tenn	W	14-10
-28-90	Hou	L	12-17	10-6-13	Tenn	W	38-13

Date	Site	W/L	Score
12-14-14	Tenn	L	11-16
12-13-15	NYJ	L	8-30
12-2-18	Tenn	W	26-22
10-3-21	NYJ	L	24-27 OT

Total Points: Titans 1,072, Jets 971 Longest Win Streak: 6 (last 1991-Longest Losing Streak: 4 (1968-69)

At Nissan Stadium: 4-3 At Giants Stadium: 2-3 At MetLife Stadium: 0-2 Series Sweeps: Titans (1960, 61, 62); Jets (1968, 69)



## vs. PHILADELPHIA EAGLES

## Regular Season: 5-8 (Home 3-3, Away 2-5) • Playoffs: 0-0

Date	Site	W/L	Score	
11-12-72	Hou	L	17-18	
12-16-79	Hou	L	20-26	
12-19-82	Phi	L	14-35	
10-2-88	Phi	L	23-32	
12-2-91	Hou	L	6-13	

Site	W/L	Score
Phi	L	6-21
Phi	W	15-13
Tenn	W	27-24
Phi	W	31-13
Tenn	W	37-19
	Phi Phi Tenn Phi	Phi L Phi W Tenn W Phi W

Date	Site	W/L	Score
11-23-14	Phi	L	24-43
9-30-18	Ten	W	26-23
12-4-22	Phi	L	10-35

Total Points: Titans 256, Eagles 315 Longest Win Streak: 4 (2000-10) Longest Losing Streak: 6 (1972-94) At Nissan Stadium: 3-0 At Lincoln Financial Field: 1-2



Date

# vs. PITTSBURGH STEELERS

# Regular Season: 31-45 (Home 19-19, Away 12-26) • Playoffs: 1-3 (Home 1-1, Away 0-2)

Date	Oite	44/L	00016
9-20-70	Pitt	W	19-7
10-18-70	Hou	L	3-7
10-24-71	Pitt	L	16-23
12-5-71	Hou	W	29-3
10-15-72	Pitt	L	7-24
12-10-72	Hou	L	3-9
9-30-73	Hou	L	7-36
12-9-73	Pitt	L	7-33
10-6-74	Hou	L	7-13
12-1-74	Pitt	W	13-10
11-9-75	Pitt	L	17-24
11-24-75	Hou	L	9-32
11-21-76	Pitt	L	16-32
12-11-76	Hou	L	0-21
10-9-77	Hou	W	27-10
10-23-77	Pitt	L	10-27
10-23-78	Pitt	W	24-17
12-3-78	Hou	L	3-13
1-7-79	Pitt	L	5-34 (Champ)
9-9-79	Pitt	L	7-38
12-10-79	Hou	W	20-17
1-6-80	Pitt	L	13-27 (Champ)
9-7-80	Pitt	L	17-31

Site W/L Score

Date	Site	W/L	Score
12-4-80	Hou	W	6-0
10-26-81	Pitt	L	13-26
12-20-81	Hou	W	21-20
11-21-82	Hou	L	10-24
9-18-83	Hou	L	28-40
10-2-83	Pitt	L	10-17
11-4-84	Pitt	L	7-35
12-2-84	Hou	W	23-20 OT
9-22-85	Pitt	L	0-20
11-17-85	Hou	L	7-30
9-28-86	Hou	L	16-22 OT
11-16-86	Pitt	L	10-21
11-15-87	Pitt	W	23-3
12-20-87	Hou	W	24-16
10-16-88	Pitt	W	34-14
12-4-88	Hou	L	34-37
10-22-89	Hou	W	27-0
12-3-89	Pitt	W	23-16
12-31-89	Hou	L	26-23 OT (WC)
9-16-90	Pitt	L	9-20
12-30-90	Hou	W	34-14
11-24-91	Pitt	L	14-26
12-8-91	Hou	W	31-6
			'

Date	Site	W/L	Score
9-6-92	Hou	L	24-29
11-1-92	Pitt	L	20-21
11-28-93	Hou	W	23-3
12-19-93	Pitt	W	26-17
10-3-94	Pitt	L	14-30
11-6-94	Hou	L	9-12 OT
9-10-95	Hou	L	17-34
12-3-95	Pitt	L	7-21
9-29-96	Pitt	L	16-30
10-20-96	Hou	W	23-13
9-28-97	Pitt	L	24-37
12-21-97	Tenn	W	16-6
11-1-98	Pitt	W	41-31
11-15-98	Tenn	W	23-14
11-21-99	Tenn	W	16-10
1-2-00	Pitt	W	47-36
9-24-00	Pitt	W	23-20
11-5-00	Tenn	W	9-7
10-29-01	Pitt	L	7-34
11-25-01	Tenn	L	24-34
11-17-02	Tenn	W	31-23
1-11-03	Tenn	W	34-31 OT (Div)
9-28-03	Pitt	W	30-13

Date	Site	W/L	Score
9-11-05	Pitt	L	7-34
12-21-08	Tenn	W	31-14
9-10-09	Pitt	L	10-13 OT
9-19-10	Tenn	L	11-19
10-9-11	Pitt	L	17-38
10-11-12	Tenn	W	26-23
9-8-13	Pit	W	16-9
11-17-14	Tenn	L	24-27
11-16-17	Pit	L	17-40
10-25-20	Tenn	L	24-27
12-19-21	Pit	L	13-19

Total Points: Titans 1,406, Steelers 1,710 Longest Win Streak: 7 (1997-00)

Longest Losing Streak: 5 (last 1994-96)

At Nissan Stadium: 6-4 At Heinz Field: 2-6

Series Sweeps: Titans (1987, 89, 93, 98, 99, 00); Steelers (1972, 73, 75, 76, 83, 85, 86, 92, 94, 95, 01)

History Tennessee Titans 2023 Media Guide



# vs. SAN FRANCISCO 49ERS

# Regular Season: 6-9 (Home 3-5, Away 3-4) • Playoffs: 0-0

Date	Site	W/L	Score	Date	Site	W/L	Score	
11-15-70	Hou	L	20-30	10-7-90	Hou	L	21-24	
12-7-75	SF	W	27-13	12-25-93	SF	W	10-7	
9-17-78	Hou	W	20-19	10-27-96	Hou	L	9-10	
12-13-81	SF	L	6-28	10-3-99	SF	L	22-24	
10-21-84	Hou	L	21-34	11-27-05	Tenn	W	33-22	
11-8-87	SF	L	20-27	11-8-09	SF	W	34-27	

Date	Site	W/L	Score
10-20-13	Tenn	L	17-31
12-17-17	SF	L	23-25
12-23-21	Tenn	W	20-17

Total Points: Titans 303, 49ers 338 Longest Win Streak: 2 (1975-78, 2005-09)

Longest Losing Streak: 4 (1981-90) At Nissan Stadium: 2-1 At Candlestick Park: 3-3 At Levi's Stadium: 0-1



## vs. SEATTLE SEAHAWKS

# Regular Season: 7-10 (Home 4-3, Away 3-7) • Playoffs: 1-0 (Home 1-0, Away 0-0)

Date	Site	W/L	Score	Date	Site	W/L	Score	Date	Site	W/L	Score
11-20-77	Sea	W	22-10	11-13-88	Sea	L	24-27	11-29-98	Sea	L	18-20
10-21-79	Sea	L	14-34	12-2-90	Sea	L	10-13 OT	12-18-05	Tenn	L	24-28
10-5-80	Hou	L	7-26	11-7-93	Hou	W	24-14	1-3-10	Sea	W	17-13
10-11-81	Hou	W	35-17	12-11-94	Hou	L	14-16	10-13-13	Sea	L	13-20
9-19-82	Hou	W	23-21	11-3-96	Sea	L	16-23	9-24-17	Tenn	W	33-27
1-3-88	Hou	W	23-20 OT (WC)	10-5-97	Sea	L	13-16	9-19-21	Sea	W	33-30 OT

Total Points: Titans 363, Seahawks Longest Win Streak: 3 (1981-87)

Longest Losing Streak: 5 (1994-05) At Nissan Stadium: 1-1 At CenturyLink Field: 1-1 At Lumen Field: 1-0



## **vs. TAMPA BAY BUCCANEERS**

## Regular Season: 10-2 (Home 8-0, Away 2-2) • Playoffs: 0-0

Date	Site	W/L	Score	Date	Site	W/L	Score
9-12-76	Hou	W	20-0	10-14-01	Tenn	W	31-28 OT
10-19-80	Hou	W	20-14	12-28-03	Tenn	W	33-13
11-27-83	TB	L	24-33	10-14-07	TB	L	10-13
12-10-89	Hou	W	20-17	11-27-11	Tenn	W	23-17
10-29-95	Hou	W	19-7	9-13-15	TB	W	42-14
11-8-98	TB	W	31-22	10-27-19	Tenn	W	27-23

Total Points: Titans 300, Buccaneers 201 Longest Win Streak: 5 (1989-03) Longest Losing Streak: 1 (1983,

2007)

At Nissan Stadium: 4-0

At Raymond James Stadium: 2-1



# vs. WASHINGTON COMMANDERS

# Regular Season: 8-6 (Home 4-2, Away 4-4) • Playoffs: 0-0

Date	Site	W/L	Score
10-10-71	Wash	L	13-22
10-19-75	Hou	W	13-10
9-2-79	Wash	W	29-27
9-15-85	Wash	L	16-13
10-30-88	Hou	W	41-17
11-3-91	Wash	L	13-16 OT

Date	Site	W/L	Score
10-19-97	Tenn	W	28-14
10-30-00	Wash	W	27-21
10-6-02	Tenn	L	14-31
10-15-06	Wash	W	25-22
11-21-10	Tenn	L	16-19 OT
10-20-14	Wash	1	17-19

Site W/L Score 12-22-18 Tenn W 25-16 10-9-22 Was W 21-17

Total Points: Titans 295, Commanders 267 Longest Win Streak: 2 (current, last

Longest Losing Streak: 2 (2010-14)

At Nissan Stadium: 1-2 At Fedex Field: 3-1



# TITANS ALL-TIME FIRST-ROUND DRAFT PICKS

Year	Pick	Player	Pos.	College	Year	Pick	Player	Pos.	College
2023	11	Peter Skoronski	OL	Northwestern	1987	3	Alonzo Highsmith	RB	Miami (Fla.)
2022	18	Treylon Burks	WR	Arkansas		20	Haywood Jeffires	WR	North Carolina State
2021	22	Caleb Farley	CB	Virginia Tech	1986	3	Jim Everett	QB	Purdue
2020	29	Isaiah Wilson	Т	Georgia	1985	3	Ray Childress	DE	Texas A&M
2019	19	Jeffery Simmons	DT	Mississippi State		11	Richard Johnson	DB	Wisconsin
2018	22	Rashaan Evans	LB	Alabama	1984	2	Dean Steinkuhler	Т	Nebraska
2017	5	Corey Davis	WR	Western Michigan	1983	9	Bruce Matthews	G	Southern California
	18	Adoree' Jackson	CB	Southern California	1982	8	Mike Munchak	G	Penn State
2016	8	Jack Conklin	Т	Michigan State	1981		(none)		
2015	2	Marcus Mariota	QB	Oregon	1980		(none)		
2014	11	Taylor Lewan	Т	Michigan	1979		(none)		
2013	10	Chance Warmack	G	Alabama	1978	1	Earl Campbell	RB	Texas
2012	20	Kendall Wright	WR	Baylor	1977	11	Morris Towns	Т	Missouri
2011	8	Jake Locker	QB	Washington	1976		(none)		
2010	16	Derrick Morgan	DE	Georgia Tech	1975	6	Robert Brazile	LB	Jackson State
2009	30	Kenny Britt	WR	Rutgers		15	Don Hardeman	RB	Texas A&M-Kingsville
2008	24	Chris Johnson	RB	East Carolina	1974		(none)		
2007	19	Michael Griffin	DB	Texas	1973	1	John Matuszak	DE	Tampa
2006	3	Vince Young	QB	Texas		14	George Amundson	RB	Iowa State
2005	6	Pacman Jones	CB	West Virginia	1972	6	Greg Sampson	DE	Stanford
2004		(none)		_	1971	3	Dan Pastorini	QB	Santa Clara
2003	28	Andre Woolfolk	CB	Oklahoma	1970	14	Doug Wilkerson	G	North Carolina Central
2002	15	Albert Haynesworth	DT	Tennessee	1969	15	Ron Pritchard	LB	Arizona State
2001		(none)			1968		(none)		
2000	30	Keith Bulluck	LB	Syracuse	1967	5	George Webster	LB	Michigan State
1999	16	Jevon Kearse	DE	Florida		23	Tom Regner	G	Notre Dame
1998	16	Kevin Dyson	WR	Utah	1966		Tommy Nobis	LB	Texas
1997	18	Kenny Holmes	DE	Miami (Fla.)	1965		Lawrence Elkins	TE	Baylor
1996	14	Eddie George	RB	Ohio State	1964		Scott Appleton	DT	Texas
1995	3	Steve McNair	QB	Alcorn State	1963		Danny Brabham	LB	Arkansas
1994	26	Henry Ford	DE	Arkansas	1962		Ray Jacobs	DT	Howard Payne
1993	13	Brad Hopkins	Т	Illinois	1961		Mlke Ditka	TE	Pittsburgh
1992		(none)			1960		Billy Cannon	HB	Loiusiana State
1991		(none)					-		
1990	15	Lamar Lathon	LB	Houston					
1989	23	David Williams	Т	Florida					
1988	22	Lorenzo White	RB	Michigan State					



The Titans drafted Jeffery Simmons in the first round of the 2019 NFL Draft.

## **ALL-TIME DRAFT SELECTIONS**

#### 2023

Rd.	Pick	Player	Pos.	College
1	11	Peter Skoronski	OL	Northwestern
2a	33	Will Levis	QB	Kentucky
2b	41	(Traded to Arizona)		
3a	72	(Traded to Arizona)		
3b	81	Tyjae Spears	RB	Tulane
4	110	(Traded to Atlanta)		
5	147	Josh Whyle	TE	Cincinnati
6a	186	Jaelyn Duncan	OL	Maryland
6b	189	(Traded to L.A. Rams)		
7	228	Colton Dowell	WR	Tennessee-Martin

#### **Draft Notes**

General Manager: Ran Carthon

- $\bullet$  2a, 3b Picks acquired from Arizona for 2b, 3a and a third-round pick in 2024
- 4 Pick traded to Atlanta in 2021 (see 2022, 2b)
- 6a Pick acquired from Atlanta in 2021 (see 2022, 2b)
- 6b Pick traded to L.A. Rams in 2022 for WR Robert Woods

## 2022

Rd.	Pick	Player	Pos.	College
1a	18	Treylon Burks	WR	Arkansas
1b	26	(Traded to N.Y. Jets)		
2a	35	Roger McCreary	CB	Auburn
2b	58	(Traded to Atlanta)		
3a	69	Nicholas Petit-Frere	OL	Ohio State
3b	86	Malik Willis	QB	Liberty
3c	90	(Traded to Las Vegas)		
3d	101	(Traded to N.Y. Jets)		
4a	131	Hassan Haskins	RB	Michigan
4b	143	Chig Okonkwo	TE	Maryland
5a	163	Kyle Philips	WR	UCLA
5b	169	(Traded to Las Vegas)		
6a	204	Theo Jackson	S	Tennessee
6b	219	Chance Campbell	LB	Mississippi
7	247	(Traded to Miami)		

#### Draft Notes

General Manager: Jon Robinson

- 4b, 6b Awarded as a compensatory selections
- 1a, 3d Picks acquired from Philadelphia for WR A.J. Brown
- 2b Pick traded in 2021 with a fourth-round pick in 2023 to Atlanta for WR Julio Jones and a sixth-round pick in 2023
- 2a, 3a, 5a Picks acquired from N.Y. Jets for 1b, 3d
- 3b Pick acquired from Las Vegas for 3c and 5b
- 7 Pick traded with T Isaiah Wilson to Miami in 2021 (see 2021 7a)

#### 2021

Rd.	Pick	Player	Pos.	College
1	22	Caleb Farley	CB	Virginia Tech
2	53	Dillon Radunz	T	North Dakota State
3a	85	(Traded to Green Bay)		
3b	92	Monty Rice	ILB	Georgia
3c	100	Elijah Molden	CB	Washington
4a	109	Dez Fitzpatrick	WR	Louisville
4b	126	(Traded to Carolina)		
4c	135	Rashad Weaver	OLB	Pittsburgh
5	166	(Traded to Carolina)		
6a	185	(Traded to L.A. Chargers)		
6b	205	Racey McMath	WR	Louisiana State
6c	215	Brady Breeze	S	Oregon
7a	232	(Traded to Carolina)		
7b	249	(Traded to L.A. Rams)		

#### Draft Notes

General Manager: Jon Robinson

- 3b, 4c Picks acquired from Green Bay for 3a
- 3c Awarded as a compensatory selection
- 4a Pick acquired from Carolina for 4b, 5 and 7a
- 6a Pick acquired from Jacksonville in 2020 for OLB Kamalei Correa

and 7b; traded to L.A. Chargers in 2020 for CB Desmond King II

- 6c Pick acquired from Kansas City in 2020 (see 2020, 7b)
- 7a Pick acquired from Miami for T Isaiah Wilson and a seventh-round choice in 2022; traded with 4b and 5 to Carolina for 4a
- 7b Pick and OLB Kamalei Correa traded to Jacksonville in 2020 for 6a

#### 2020

Rd.	Pick	Player	Pos.	College
1	29	Isaiah Wilson	Т	Georgia
2	61	Kristian Fulton	CB	Louisiana State
3	93	Darrynton Evans	RB	Appalachian State
4	135	(Traded to Miami)		
5	174	Larrell Murchison	DL	North Carolina State
6	208	(Traded to Green Bay)		
7a	224	Cole McDonald	QB	Hawaii
7b	237	(Traded to Kansas City)		
7c	243	Chris Jackson	DB	Marshall

#### **Draft Notes**

General Manager: Jon Robinson

- 4 Pick traded to Miami in 2019 (see 2019, 6a)
- 6 Pick traded to Green Bay in 2019 for OLB Reggie Gilbert
- 7a Pick acquired in a 2019 trade with Cleveland for WR Taywan Taylor
- 7b Pick acquired in a trade with Denver for DT Jurrell Casey and then traded to Kansas City for a sixth-round choice in 2021

#### 2019

Rd.	Pick	Player	Pos.	College
1	19	Jeffery Simmons	DT	Mississippi State
2	51	A.J. Brown	WR	Mississippi
3	82	Nate Davis	OL	Charlotte
4a	116	Amani Hooker	DB	lowa
4b	121	(Traded to N.Y. Jets)		
5a	157	(Traded to N.Y. Jets)		
5b	168	D'Andre Walker	OLB	Georgia
6a	188	David Long	LB	West Virginia
6b	191	(Traded to Baltimore)		
7	233	(Traded to Miami)		

#### **Draft Notes**

General Manager: Jon Robinson

- 4a, 5b Picks acquired in a trade with N.Y. Jets for 4b and 5a
- 6a Pick and QB Ryan Tannehill acquired in a trade with Miami for a seventh-round pick (233 overall) and a fourth-round pick in 2020
- 6b Pick acquired in a trade with Baltimore for LB Kamalei Correa

#### 2018

Rd.	Pick	Player	Pos.	College
1a	22	Rashaan Evans	LB	Alabama
1b	25	(traded to Baltimore)		
2a	41	Harold Landry	OLB	Boston College
2b	57	(traded to Oakland)		
3	89	(traded to Oakland)		
4	125	(traded to Baltimore)		
5a	152	Dane Cruikshank	DB	Arizona
5b	162	(traded to Baltimore)		
6a	199	Luke Falk	QB	Washington State
6b	215	(acquired from Baltimore a	and trad	ed back to Baltimore)
7	243	(traded to Kansas City)		

## **Draft Notes**

General Manager: Jon Robinson

- 1a, 6b Picks acquired in a trade with Baltimore for 1b and 4 (6b later traded back to Baltimore)
- 2a Pick acquired in a trade with Oakland for 2b and 3
- 5a Pick acquired in a trade with Baltimore for 5b and 6b (6b originally traded from Baltimore to Tennessee before being traded back to Baltimore)
- 7 Pick traded to Kansas City in 2017 for defensive lineman David King

## ALL-TIME DRAFT SELECTIONS

#### 2017

2017				
Rd.	Pick	Player	Pos.	College
1a	5	Corey Davis	WR	Western Michigan
1b	18	Adoree' Jackson	CB	Southern California
2	52	(traded to Cleveland)		
3a	72	Taywan Taylor	WR	Western Kentucky
3b	83	(traded to New England)		
3c	100	Jonnu Smith	TE	Florida International
4	124	(Traded to New England)		
5a	155	Jayon Brown	LB	UCLA
5b	164	(Traded to Philadelphia)		
6a	200	(Traded to N.Y. Giants)		
6b	203	(Traded to Denver)		
6c	207	(Traded to Cincinnati)		
6d	214	(Traded to Philadelphia)		
6e	217	Corey Levin	OL	Chattanooga
7a	227	Josh Carraway	OLB	Texas Christian
7b	236	Brad Seaton	Т	Villanova
7c	241	Khalfani Muhammad	RB	California

#### **Draft Notes**

General Manager: Jon Robinson

- 2 Pick traded to Cleveland during 2016 draft (see 2016, 1b)
- 3a, 6a Picks acquired in a trade with New England for 3b and 4
- 3c Compensatory selection; acquired in a trade with the Los Angeles Rams during the 2016 draft (see 2016, 1a)
- 5a Pick acquired in a trade with Philadelphia for 5b, 6d
- 6b Pick traded to Denver during 2016 draft (see 2016, 5b)
- 6c, 7c Picks acquired in a trade with the N.Y. Giants for 6a
- 6d Pick acquired in a trade with Atlanta in 2015 (see 2016, 6c)
- 6e, 7a Picks acquired in a trade with Cincinnati for 6c

#### 2016

Rd.	Pick	Player	Pos.	College		
1a	1	(traded to Los Angeles Ra	(traded to Los Angeles Rams)			
1b	8	Jack Conklin	Τ	Michigan State		
1c	15	(traded to Cleveland)				
2a	33	Kevin Dodd	OLB	Clemson		
2b	43	Austin Johnson	DL	Penn State		
2c	45	Derrick Henry	RB	Alabama		
3a	64	Kevin Byard	S	Middle Tennessee State		
3b	76	(traded to Cleveland)				
4a	100	(traded to Philadelphia)				
4b	113	(traded to Los Angeles Ra	ams)			
5a	140	Tajae Sharpe	WR	Massachusetts		
5b	157	LeShaun Sims	CB	Southern Utah		
6a	176	(traded to Denver)				
6b	177	(traded to Los Angeles Ra	ams)			
6c	193	Sebastian Tretola	G	Arkansas		
7a	222	Aaron Wallace	OLB	UCLA		
7b	253	Kalan Reed	CB	Southern Mississippi		

#### **Draft Notes**

General Manager: Jon Robinson

- 1b, 6a Picks acquired in a trade with Cleveland for 1c, 3b and a 2017 second-round choice
- 1c, 2b, 2c, 3b Picks and 2017 first-round and third-round choices acquired in a trade with the L.A. Rams for 1a, 4b and 6b
- 4b Pick acquired in a trade with Philadelphia for 4a and RB DeMarco Murray
- 5b, 7b Picks acquired in a trade with Denver for 6a and a 2017 sixth-round choice
- $\bullet$  6c Pick and a 2017 sixth-round choice acquired in 2015 from Atlanta for G Andy Levitre.

## 2015

Rd.	Pick	Player	Pos.	College
1	2	Marcus Mariota	QB	Oregon
2a	33	(traded to New York Gian	ts)	
2b	40	Dorial Green-Beckham	WR	Oklahoma
3	66	Jeremiah Poutasi	OL	Utah
4a	100	Angelo Blackson	DE	Auburn

4b 5	108 138	Jalston Fowler David Cobb	FB RB	Alabama Minnesota
6a	177	Deiontrez Mount	OLB	Louisville
6b	208	Andy Gallik	С	Boston College
7a	219	(traded to New England)		
7b	245	Tre McBride	WR	William & Mary

#### **Draft Notes**

General Manager: Ruston Webster

- 2b, 4b, 7 Picks acquired from New York Giants for 2a.
- 6b Pick acquired in 2014 from New England for LB Akeem Ayers and 7a.

#### 2014

Rd.	Pick	Player	Pos.	College
1	11	Taylor Lewan	T	Michigan
2a	42	(traded to Philadelphia)		-
2b	54	Bishop Sankey	RB	Washington
3	77	(traded to San Francisco)		
4a	112	DaQuan Jones	DL	Penn State
4b	122	Marqueston Huff	DB	Wyoming
5	151	Avery Williamson	LB	Kentucky
6a	178	Zach Mettenberger	QB	Louisiana State
6b	186	(traded to Washington)		
7	228	(traded to Washington)		

#### **Draft Notes**

General Manager: Ruston Webster

- 2b, 4b Picks acquired in trade with Philadelphia for 2a.
- 3 Pick traded to San Francisco during 2013 draft (see 2013, 2a).
- 6a Pick acquired in trade with Washington for 6b and 7.

#### 2013

Rd.	Pick	Player	Pos.	College
1	10	Chance Warmack	G	Alabama
2a	34	Justin Hunter	WR	Tennessee
2b	40	(traded to San Francisco)		
3a	70	Blidi Wreh-Wilson	CB	Connecticut
3b	97	Zaviar Gooden	LB	Missouri
4	107	Brian Schwenke	С	California
5	142	Lavar Edwards	DE	Louisiana State
6a	176	(traded to Minnesota)		
6b	202	Khalid Wooten	CB	Nevada
7a	216	(traded to San Francisco)		
7b	248	Daimion Stafford	S	Nebraska

### Draft Notes

General Manager: Ruston Webster

- 2a Pick acquired in trade with San Francisco for 2b, 7a and a thirdround pick in 2014.
- 6a Pick traded to Minnesota in 2012 for a seventh-round pick in 2012.
- 3b, 6b, 7b Awarded as compensatory selections

### 2012

Rd.	Pick	Player	Pos.	College
1	20	Kendall Wright	WR	Baylor
2	52	Zach Brown	LB	North Carolina
3	82	Mike Martin	DT	Michigan
4	115	Coty Sensabaugh	CB	Clemson
5a	145	Taylor Thompson	TE	Southern Methodist
5b	155	(traded to Miami)		
6	190	Markelle Martin	S	Oklahoma State
7a	211	Scott Solomon	DE	Rice
7b	227	(traded to Miami)		

#### **Draft Notes**

General Manager: Ruston Webster

- 5a Pick acquired in trade with Miami for 5b and 7b
- 7a Pick acquired in trade with Minnesota for a sixth-round choice in 2013

## **ALL-TIME DRAFT SELECTIONS**

#### 2011

Rd.	Pick	Player	Pos.	College
1	8	Jake Locker	QB	Washington
2	39	Akeem Ayers	LB	UCLA
3	77	Jurrell Casey	DT	Southern California
4a	109	Colin McCarthy	LB	Miami (Fla.)
4b	130	Jamie Harper	RB	Clemson
5	142	Karl Klug	DL	lowa
6	175	Byron Stingily	Τ	Louisville
7a	212	Zach Clayton	DT	Auburn
7b	251	Tommie Campbell	DB	California (Pa.)

#### **Draft Notes**

General Manager: Mike Reinfeldt

• 4b, 7b - Awarded as compensatory selections

#### 2010

Pick	Player	Pos.	College
16	Derrick Morgan	DE	Georgia Tech
47	(traded to New England)		
77	Damian Williams	WR	Southern California
97	Rennie Curran	LB	Georgia
104	Alterraun Verner	CB	UCLA
111	(traded to Seattle)		
148	Robert Johnson	S	Utah
176	Rusty Smith	QB	Florida Atlantic
185	(traded to Seattle)		
207	Myron Rolle	S	Florida State
222	Marc Mariani	WR	Montana
241	David Howard	DT	Brown
	16 47 77 97 104 111 148 176 185 207 222	16 Derrick Morgan 47 (traded to New England) 77 Damian Williams 97 Rennie Curran 104 Alterraun Verner 111 (traded to Seattle) 148 Robert Johnson 176 Rusty Smith 185 (traded to Seattle) 207 Myron Rolle 222 Marc Mariani	16         Derrick Morgan         DE           47         (traded to New England)           77         Damian Williams         WR           97         Rennie Curran         LB           104         Alterraun Verner         CB           111         (traded to Seattle)           148         Robert Johnson         S           176         Rusty Smith         QB           185         (traded to Seattle)           207         Myron Rolle         S           222         Marc Mariani         WR

#### **Draft Notes**

General Manager: Mike Reinfeldt

- 3b, 6c, 7b Awarded as compensatory selections
- 2 Traded to New England in 2009 (see 2009 3a)
- 4a, 6a Picks acquired in trade with Seattle for RB LenDale White, DT Kevin Vickerson, 4b and 6b

#### 2009

Rd.	Pick	Player	Pos.	College
1	30	Kenny Britt	WR	Rutgers
2	62	Sen'Derrick Marks	DT	Auburn
3a	89	Jared Cook	TE	South Carolina
3b	94	Ryan Mouton	CB	Hawaii
4a	130	Gerald McRath	LB	Southern Mississippi
4b	135	Troy Kropog	T/G	Tulane
5a	166	(Traded to Dallas)		
5b	173	Javon Ringer	RB	Michigan State
6a	203	Jason McCourty	CB	Rutgers
6b	206	Dominique Edison	WR	Stephen F. Austin
7a	239	Ryan Durand	G	Syracuse
7b	242	Nick Schommer	S	North Dakota State

### **Draft Notes**

General Manager: Mike Reinfeldt

- 4b, 5b, 6b, 7b Awarded as compensatory selections
- $\bullet$  3a Pick acquired in trade with New England for second round pick in 2010
- 5a Pick traded to Dallas (see 2008 4c)

#### 2008

Rd.	Pick	Player	Pos.	College
1	24	Chris Johnson	RB	East Carolina
2	54	Jason Jones	DL	Eastern Michigan
3	85	Craig Stevens	TE	California
4a	103	William Hayes	DE	Winston-Salem State
4b	124	(Traded to Washington)		
4c	126	Lavelle Hawkins	WR	California
4d	134	Stanford Keglar	LB	Purdue
5	157	(Traded to Washington)		
6	189	(Traded to Seattle)		
7	229	Cary Williams	CB	Washburn

#### **Draft Notes**

General Manager: Mike Reinfeldt

• 4d – Awarded as compensatory selection

- 4a Pick acquired in trade with Washington for fourth round pick (#124 overall) and fifth round pick (#157 overall).
- 4b Traded to Washington (see 4a)
- 4c Pick acquired in trade with Dallas for Pacman Jones
- 5 Pick traded to Washington (see 4a)
- 6 Pick traded to Seattle for Bryce Fisher

#### 2007

Rd.	Pick	Player	Pos.	College
1	19	Michael Griffin	S	Texas
2	50	Chris Henry	RB	Arizona
3	80	Paul Williams	WR	Fresno State
4a	115	Leroy Harris	G/C	North Carolina State
4b	128	Chris Davis	WR	Florida State
5	152	Antonio Johnson	DT	Mississippi State
6a	188	Joel Filani	WR	Texas Tech
6b	204	Jacob Ford	DE	Central Arkansas
6c	206	Ryan Smith	CB	Florida
7	223	Mike Otto	Т	Purdue

#### **Draft Notes**

General Manager: Mike Reinfeldt

- 4b Pick acquired in trade with Baltimore for Steve McNair in 2006.
- 6b Pick acquired in trade with San Diego for Billy Volek in 2006.
- 6c Pick acquired in trade with Indianapolis for seventh round pick (#238 overall) in 2006. That selection was originally obtained from Indianapolis for Rocky Calmus.

#### 2006

Rd.	Pick	Player	Pos.	College
1	3	Vince Young	QB	Texas
2a	39	(Traded to Philadelphia)		
2b	45	LenDale White	RB	Southern California
3	70	(Traded to Buffalo)		
4a	102	Calvin Lowry	S	Penn State
4b	116	Stephen Tulloch	LB	North Carolina State
5a	137	Terna Nande	LB	Miami (Ohio)
5b	169	Jesse Mahelona	DT	Tennessee
6	172	Jonathan Orr	WR	Wisconsin
7a	215	Cortland Finnegan	CB	Samford
7b	238	(Traded to Indianapolis)		
7c	245	Spencer Toone	LB	Utah
7d	246	Quinton Ganther	RB	Utah

#### **Draft Notes**

General Manager: Floyd Reese

- 5b, 7c and 7d awarded as compensatory selections
- 2a Pick traded to Philadelphia (see 2b)
- 2b Pick acquired from Philadelphia along with 2006 fourth round pick (116 overall) for the Titans second round pick (39 overall)
- 3 Pick traded to Buffalo for RB Travis Henry in 2005
- 7b Pick acquired from Indianapolis for LB Rocky Calmus in 2005 and traded back to Indianapolis for sixth round selection in 2007

## 2005

Rd.	Pick	Player	Pos.	College
1	6	Adam Jones	CB	West Virginia
2a	37	(Traded to Detroit)		
2b	41	Michael Roos	Τ	Eastern Washington
3a	68	Courtney Roby	WR	Indiana
3b	96	Brandon Jones	WR	Oklahoma
4a	108	Vincent Fuller	S	Virginia Tech
4b	113	David Stewart	Т	Mississippi State
4c	136	Roydell Williams	WR	Tulane
5a	142	Damien Nash	RB	Missouri
5b	150	Daniel Loper	Τ	Texas Tech
6	179	Bo Scaife	TE	Texas
7	218	Reynaldo Hill	CB	Florida

## ALL-TIME DRAFT SELECTIONS

#### **Draft Notes**

General Manager: Floyd Reese

- 3b and 4c awarded as compensatory selections
- 2a Pick traded to Detroit (see 2b)
- 2b Pick acquired from Detroit along with 2005 fourth round pick (113 overall) for the Titans second round pick (37 overall)
- 4b Pick acquired from Detroit (see 2b)
- 5b Pick acquired from Kansas City for DE Carlos Hall

#### 2004

Rd.	Pick	Player	Pos.	College
1	27	(Traded to Houston)		_
2a	40	Ben Troupe	TE	Florida
2b	42	Travis LaBoy	DE	Hawaii
2c	57	Antwan Odom	DE	Alabama
3a	71	Randy Starks	DT	Maryland
3b	92	Rich Gardner	CB	Penn State
4a	103	Bo Schobel	DE	Texas Christian
4b	124	Michael Waddell	CB	North Carolina
5a	138	Jacob Bell	G	Miami (Ohio)
5b	159	(Traded to Houston)		
5c	165	Robert Reynolds	LB	Ohio State
6	191	Troy Fleming	RB	Tennessee
7a	230	Jared Clauss	DT	lowa
7b	239	Eugene Amano	С	S.E. Missouri State
7c	241	Sean McHugh	TE	Penn State

#### **Draft Notes**

General Manager: Floyd Reese

- 5c, 7b, 7c awarded as compensatory selections
- 1 Pick traded to Houston (see 2a)
- 2a Pick acquired from Houston along with 2004 third round pick (71 overall), fourth round pick (103 overall) and fifth round pick (138 overall) for the Titans 2004 first round pick (27 overall) and fifth round pick (159 overall)
- 2b Pick acquired from New York Jets for WR Justin McCariens
- 3a Pick acquired in Houston trade (see 2a)
- 4a Pick acquired in Houston trade (see 2a)
- 5a Pick acquired in Houston trade (see 2a)
- 5b Pick traded to Houston (see 2a)

## 2003

Rd.	Pick	Player	Pos.	College
1	28	Andre Woolfolk	CB	Oklahoma
2	60	Tyrone Calico	WR	Middle Tennessee State
3	93	Chris Brown	RB	Colorado
4	126	Rien Long	DT	Washington State
5a	154	Donnie Nickey	S	Ohio State
5b	164	(Traded to New England)		
6	201	(Traded to New England)		
7a	225	Todd Williams	Т	Florida State
7b	243	(Traded to New England)		

#### **Draft Notes**

General Manager: Floyd Reese

- 5a Pick acquired from New England along with 2003 seventh round pick (225 overall) for the Titans 2003 fifth round pick (164 overall), sixth round pick (201 overall) and seventh round pick (243 overall)
- 5b Pick traded to New England (see 5a)
- 6 Pick traded to New England (see 5a)
- 7a Pick acquired in New England trade (see 5a)
- 7b Pick traded to New England (see 5a)

#### 2002

Rd.	Pick	Player	Pos.	College
1a	14	(Traded to N.Y. Giants)		-
1b	15	Albert Haynesworth	DT	Tennessee
2	45	Tank Williams	S	Stanford
3	77	Rocky Calmus	LB	Oklahoma
4a	110	Mike Echols	CB	Wisconsin
4b	115	Tony Beckham	CB	Wisconsin-Stout
4c	133	Rocky Boiman	LB	Notre Dame

5	151	Jake Schifino	WR	Akron
6	187	Justin Hartwig	G	Kansas
7a	225	Darrell Hill	WR	Northern Illinois
7b	240	Carlos Hall	DE	Arkansas

#### **Draft Notes**

General Manager: Floyd Reese

- 4c awarded as compensatory selection
- 1a Pick traded to N.Y. Giants (see 1b)
- 1b Pick acquired from the New York Giants along with 2002 fourth round pick (115 overall) for the Titans 2002 first round pick (14 overall)
- 4b Pick acquired in Giants trade (see 1b)
- 7b Pick acquired from Green Bay for DT Rod Walker

#### 2001

Rd.	Pick	Player	Pos.	College
1	29	(Traded to St. Louis)		-
2	60	Andre Dyson	CB	Utah
3	90	Shad Meier	TE	Kansas State
4	124	Justin McCareins	WR	Northern Illinois
5	159	Eddie Berlin	WR	Northern Iowa
6a	192	Dan Alexander	RB	Nebraska
6b	199	Adam Haayer	Т	Minnesota
7a	229	(Traded to Oakland)		
7b	232	Keith Adams	LB	Clemson

#### Draft Notes

General Manager: Floyd Reese

- 6b, 7b awarded as compensatory selections
- 1 Pick traded to St. Louis for DE Kevin Carter
- 7a Pick traded to Oakland for C Gennaro DiNapoli

#### 2000

Rd.	Pick	Player	Pos.	College
1	30	Keith Bulluck	LB	Syracuse
3a	68	Erron Kinney	TE	Florida
3b	93	Byron Frisch	DE	Brigham Young
4a	124	Bobby Myers	S	Wisconsin
4b	128	Peter Sirmon	LB	Oregon
5a	135	Aric Morris	S	Michigan State
5b	160	Frank Chamberlin	LB	Boston College
6	197	Robaire Smith	DE	Michigan State
7a	213	Mike Green	RB	Houston
7b	237	Wes Shivers	Т	Mississippi State

#### **Draft Notes**

General Manager: Floyd Reese

- 4b awarded as compensatory selection
- 7a Pick acquired from Chicago for LB Lemanski Hall

## 1999

Rd.	Pick	Player	Pos.	College
1	16	Jevon Kearse	DE	Florida
2a	46	(Traded to New England)		
2b	52	John Thornton	DT	West Virginia
3	81	Zach Piller	G	Florida
4a	114	Brad Ware	S	Auburn
4b	117	Donald Mitchell	CB	Southern Methodist
5	151	Kevin Daft	QB	California-Davis
6	186	Darran Hall	WR	Colorado State
7	222	Phil Glover	LB	Utah

#### Draft Notes

General Manager: Floyd Reese

- 2a Pick traded to New England (see 2b)
- 2b Pick acquired from New England along with 1999 fourth round pick (117 overall) for Titans 1999 second round pick (46 overall)
- 4b Pick acquired in New England trade (see 2b)

# ALL-TIME TITANS/OILERS PICKS BY UNIVERSITY (1960-PRESENT)

School	Picks	School	Picks	School	Picks	School	Picks
Texas	20	Southern Mississippi	6	Mississippi Southern	2	La Verne	1
Auburn	15	Tulane	6	Nicholls State	2	Lake Forest	1
Oklahoma	15	Utah State	6	North Carolina A&T	2	Liberty	1
Alabama	14	Fresno State	5	North Dakota State	2	Marshall	1
Baylor	14	Iowa State	5	North Texas State	2	Maryland-Eastern Shore	1
Louisiana State	14	Jackson State	5	Northern Arizona	2	Massachusetts	1
Penn State	14	Louisiana Tech	5	Southwest Missouri	2	McMurry	1
Michigan State	13	Minnesota	5	Samford	2	Minnesota State-Mankato	1
Mississippi	13	New Mexico State	5	South Carolina State	2	Minnesota-Duluth	1
Rice	13	Texas Tech	5	South Dakota State	2	Morningside	1
Georgia	12	Washington State	5	Southern	2	North Dakota	1
Houston	12	Arizona State	4	Texas A&M-Kingsville	2	Northeast Louisiana	1
Mississippi State	12	Boston College	4	Toledo	2	Northeast Missouri	1
Southern California	12	Brigham Young	4	Troy State	2	Northeast Oklahoma	1
Tennessee	12	Cincinnati	4	Texas-El Paso	2	Northern Colorado	1
Texas A&M	12	Colorado	4	Wake Forest	2	Northern Iowa	1
Miami (Fla.)	11	Colorado State	4	Wyoming	2	Northwest Missouri State	1
Northwestern	11	Lamar	4	Air Force	1	New Mexico Highlands	1
Clemson	10	Prairie View	4	Akron	1	Nevada	1
Florida State	10	Syracuse	4	Alabama-Birmingham	1	Oregon State	1
Illinois	10	Tennessee State	4	Angelo State	1	Ottawa	1
Pittsburgh	10	Texas Southern	4	Appalachian State	1	Pacific West	1
Purdue	10	Tulsa	4	Arkansas AM&N	1	Panhandle A&M	1
Stanford	10	Virginia	4	Arkansas Tech	1	Pepperdine	1
Wisconsin	10	Virginia Tech	4	Augustana	1	Portland State	1
Florida	9	Western Kentucky	4	Austin Peay	1	Richmond	1
Michigan	9	East Carolina	3	Bemidji State	1	Sam Houston State	1
Missouri	9	Florida A&M	3	Benedict	1	Santa Clara	1
Notre Dame	9	Johnson Smith	3	Bishop	1	Shepherd	1
Texas Christian	9	McNeese State	3	Boise State	1 1	Simpson	1
West Virginia	9	Montana Mannan Stata	3 3	Boston University Brown	1	Southeast Louisiana	1
Arizona California	8 8	Morgan State New Mexico	3	Cal State-Chico	1	Southeast Missouri State Southern Illinois	1
Grambling State	8	North Carolina Central	3	California, Pa.	1	Southern Utah	1
lowa	8	Northern Illinois	3	Cameron	1	St. Ambrose	1
Miami (Ohio)	8	Northwestern State (La.)	3	Central Arkansas	1	Tampa	1
Nebraska	8	Rutgers	3	Central Florida	1	Temple	1
Ohio State	8	Southwest Texas State	3	Charlotte	1	Tennessee-Martin	1
UCLA	8	Stephen F. Austin	3	Cheyney	1	Texas A&I	1
Utah	8	West Texas State	3	Concordia College (Minn.)	1	Vanderbilt	1
Kentucky	7	Abilene Christian	2	Connecticut	1	Villanova	1
North Carolina State	7	Alabama State	2	Detroit	1	Virginia State	1
Oklahoma State	7	Ball State	2	Drake	1	Washburn	1
Oregon	7	Bowling Green	2	East Texas State	1	Washington (Mo.)	1
Washington	7	California-Davis	2	Eastern Michigan	1	West Texas State	1
Alcorn State	6	Chattanooga	2	Eastern New Mexico	1	West Virginia State	1
Arkansas	6	Duke	2	Eastern Washington	1	West Virginia Tech	1
Georgia Tech	6	Humboldt State	2	Florida Atlantic	1	Western Michigan	1
Hawaii	6	Indiana	2	Florida International	1	Whittier	1
Kansas	6	Kansas State	2	George Washington	1	Widener	1
Louisville	6	Kent State	2	Hardin-Simmons	1	Wiley	1
Maryland	6	Lincoln	2	Howard Payne	1	William & Mary	1
North Carolina	6	Marquette	2	Idaho	1	Winston-Salem State	1
South Carolina	6	Memphis State	2	Jacksonville State	1	Wisconsin-Oshkosh	1
Southern Methodist	6	Middle Tennessee State	2	Kalamazoo	1	Wisconsin-Stout	1
		l		I		l	

# TITANS TRADE HISTORY

## **2023 TRADES**

Trade Date/Teams	Compensation		Overa	II Player Selected	Note
1. April 28, 2023 (Draft D	ay Trade)				
Tennessee Receives:	Draft Choice:	Round 2, 2023	#33	QB Will Levis	Pick originally from Houston
	Draft Choice:	Round 3, 2023	#81	RB Tyjae Spears	Pick originally from Detroit
Arizona Receives:	Draft Choice:	Round 2, 2023	#41	OLB B.J. Ojulari	
	Draft Choice:	Round 3, 2023	#72	DB Garrett Williams	
	Draft Choice:	Round 3, 2024			
2. August 29, 2023					
Tennessee Receives	Player:	K Nick Folk			
New England Receivers	Draft Choice:	Round 7, 2025			

## **2022 TRADES**

Trade Date/Teams	Compensation		Overal	I Player Selected	Note
1. March 23, 2022					
Tennessee Receives:	Player:	WR Robert Woo			
L.A. Rams Receive:	Draft Choice:	Round 6, 2023	#189	OLB Ochaun Mathis	
2. April 28, 2022 (Draft D	Day Trade)				
Tennessee Receives:	Draft Choice:	Round 1, 2022	#18	WR Treylon Burks	Pick originally from New Orleans
	Draft Choice:	Round 3, 2022	#101	TE Jeremy Ruckert	Pick originally a New Orleans compensatory selection; traded to NY Jets
Philadelphia Receives:	Player:	WR A.J. Brown			
3. April 28, 2022 (Draft D	Day Trade)				
Tennessee Receives:	Draft Choice:	Round 2, 2022	#35	CB Roger McCreary	
	Draft Choice:	Round 3, 2022	#69	OL Nicholas Petit-Frere	
	Draft Choice:	Round 5, 2022	#163	WR Kyle Philips	Pick originally from Pittsburgh
N.Y. Jets Receive:	Draft Choice:	Round 1, 2022	#26	OLB Jermaine Johnson	
	Draft Choice:	Round 3, 2022	#101	TE Jeremy Ruckert	Pick originally a New Orleans compensatory selection
4. April 29, 2022 (Draft D	Day Trade)				
Tennessee Receives:	Draft Choice:	Round 3, 2022	#86	QB Malik Willis	
Las Vegas Receives:	Draft Choice:	Round 3, 2022	#90	G Dylan Parham	
	Draft Choice:	Round 5, 2022	#169	RB Ty Chandler	Pick traded to Minnesota
5. Aug. 17, 2022					
Tennessee Receives:	Player:	S Tyree Gillespie	)		
Las Vegas Receives:	Draft Choice:	Round 7, 2024 C	conditiona	al draft choice	
6. Aug. 24, 2022					
Tennessee Receives:	Player:	DB Ugo Amadi			
	Draft Choice:	Round 7, 2024			
Philadelphia Receives:	Draft Choice:	Round 6, 2024			
7. Aug. 29, 2022					
Tennessee Receives:	Player:	OL Dennis Daley	,		
	Draft Choice:	Round 7, 2024			
Carolina Receives:	Draft Choice:	Round 5, 2024			

Trade Date/Teams	Compensation		Overal	I Player Selected	Note
1. March 17, 2021					
Tennessee Receives:	Draft Choice:	Round 7, 2021	#232	DT Phil Hoskins	Pick originally from Atlanta; traded to Carolina
Miami Receives:	Player:	T Isaiah Wilson			
	Draft Choice:	Round 7, 2022	#247	QB Skylar Thompson	
2. April 30, 2021 (Draft D	ay Trade)				
Tennessee Receives:	Draft Choice:	Round 3, 2021	#92	ILB Monty Rice	
	Draft Choice:	Round 4, 2021	#135	OLB Rashad Weaver	
Green Bay Receives:	Draft Choice:	Round 3, 2021	#85	WR Amari Rodgers	

## TITANS TRADE HISTORY

III AND I MADE HISTORI							
3. May 1, 2021 (Draft Da	ay Trade)						
Tennessee Receives:	Draft Choice:	Round 4, 2021	#109	WR Dez Fitzpatrick	Pick originally from Houston		
Carolina Receives:	Draft Choice:	Round 4, 2021	#126	RB Chuba Hubbard	•		
	Draft Choice:	Round 5, 2021	#166	DB Keith Taylor			
	Draft Choice:	Round 7, 2021	#232	DT Phil Hoskins	Pick originally from Atlanta through Miami		
4. June 6, 2021							
Tennessee Receives:	Player:	WR Julio Jones					
	Draft Choice:	Round 6, 2023	#186	OL Jaelyn Duncan			
Atlanta Receives:	Draft Choice:	Round 2, 2022	#58	LB Troy Andersen			
	Draft Choice:	Round 4, 2023	#110	DT Adetomiwa Adebaw	ore Pick traded to Indianapolis		

## **2020 TRADES**

Trade Date/Teams	Compensation		Overall	Player Selected	Note
1. March 19, 2020 Tennessee Receives: Denver Receives:	Draft Choice: Player:	Round 7, 2020 DT Jurrell Casey	#237	CB Thakarius Keyes	Pick originally from New England; traded to Kansas City
2. April 25, 2020 (Draft Da	ay Trade)				
Tennessee Receives:	Draft Choice:	Round 6, 2021	#215	S Brady Breeze	
Kansas City Receives:	Draft Choice:	Round 7, 2020	#237	CB Thakarius Keyes	Pick originally from New England through Denver
3. Oct. 14, 2020					
Tennessee Receives:	Draft Choice:	Round 6, 2021	#185	LB Nick Niemann	Pick traded to L.A. Chargers
Jacksonville Receives:	Draft Choice:	Round 7, 2021	#249	WR Ben Skowronek	Pick traded to L.A. Rams
	Player:	OLB Kamalei Cor	rea		
4. Nov. 2, 2020					
Tennessee Receives:	Player:	CB Desmond Kin	g II		
L.A. Chargers Receive:	Draft Choice:	Round 6, 2021	#185	LB Nick Niemann	Pick originally from Jacksonville
-					

## **2019 TRADES**

Trade Date/Teams	Compensation		Overal	I Player Selected	Note
1. March 15, 2019					
Tennessee Receives:	Player:	QB Ryan Tannel	nill		
	Draft Choice:	Round 6, 2019	#188	LB David Long	
Miami Receives:	Draft Choice:	Round 7, 2019	#233	RB Chandler Cox	
	Draft Choice:	Round 4, 2020	#135	G Kevin Dotson	Pick traded to Pittsburgh
2. April 27, 2019 (Draft D	Day Trade)				
Tennessee Receives:	Draft Choice:	Round 4, 2019	#116	DB Amani Hooker	Pick originally from Miami through New Orleans
	Draft Choice:	Round 5, 2019	#168	OLB D'Andre Walker	Pick originally from New Orleans
N.Y. Jets Receive:	Draft Choice:	Round 4, 2019	#121	TE Trevon Wesco	• •
	Draft Choice:	Round 5, 2019	#157	LB Blake Cashman	
3. August 29, 2019					
Tennessee Receives:	Player:	OLB Reggie Gilb	ert		
Green Bay Receives:	Draft Choice:	Round 6, 2020	#208	C Jake Hanson	
4. August 31, 2019					
Tennessee Receives:	Draft Choice:	Round 7, 2020	#224	QB Cole McDonald	
Cleveland Receives:	Player:	WR Taywan Tayl			

Trade Date/Teams	Compensation		Overa	II Player Selected	Note
1. April 26, 2018 (Draft I	Day Trade)			-	
Tennessee Receives:	Draft Choice:	Round 1, 2018	#22	LB Rashaan Evans	Pick originally from Kansas City through Buffalo
	Draft Choice:	Round 6, 2018	#215	C Bradley Bozeman	Pick traded back to Baltimore
Baltimore Receives:	Draft Choice:	Round 1, 2018	#25	TE Hayden Hurst	
	Draft Choice:	Round 4, 2018	#125	DB Avonte Maddox	Pick traded to Philadelphia
2. April 27, 2018 (Draft I	Day Trade)				
Tennessee Receives:	Draft Choice:	Round 2, 2018	#41	OLB Harold Landry	
Oakland Receives:	Draft Choice:	Round 2, 2018	#57	DT P.J. Hall	
	Draft Choice:	Round 3, 2018	#89	T Joseph Noteboom	Pick traded to L.A. Rams

## **TITANS TRADE HISTORY**

3. April 28, 2018 (Draft Day Trade)

Tennessee Receives: Draft Choice: Round 5, 2018 #152 DB Dane Cruikshank
Baltimore Receives: Draft Choice: Round 5, 2018 #162 WR Jordan Lasley

Draft Choice: Round 6, 2018 #215 C Bradley Bozeman Pick originally from Baltimore

4. August 28, 2018

Tennessee Receives: Player: OLB Kamalei Correa

Baltimore Receives: Draft Choice: Round 6, 2019 DB Marcus Epps Pick traded to Minnesota

## **2017 TRADES**

Trade Date/Teams	Compensation		Overal	Player Selected	Note
1. April 28, 2017 (Draft Da	ay Trade)			-	
Tennessee Receives:	Draft Choice:	Round 3, 2017	#72	WR Taywan Taylor	Pick originally from Carolina
	Draft Choice:	Round 6, 2017	#200	T Adam Bisnowaty	Pick traded to N.Y. Giants; originally from Indianapolis
New England Receives:	Draft Choice:	Round 3, 2017	#83	DE Derek Rivers	
	Draft Choice:	Round 4, 2017	#124	LB Jalen Reeves-Maybin	Pick traded to Detroit
2. April 29, 2017 (Draft Da	ay Trade)				
Tennessee Receives:	Draft Choice:	Round 5, 2017	#155	LB Jayon Brown	
Philadelphia Receives:	Draft Choice:	Round 5, 2017	#164	G Isaac Asiata	Pick traded to Miami
	Draft Choice:	Round 6, 2017	#214	DT Elijah Qualls	Pick originally from Atlanta
3. April 29, 2017 (Draft Da	ay Trade)				
Tennessee Receives:	Draft Choice:	Round 6, 2017	#207	DB Brandon Wilson	Pick traded to Cincinnati
	Draft Choice:	Round 7, 2017	#241	RB Khalfani Muhammad	
N.Y. Giants Receive:	Draft Choice:	Round 6, 2017	#200	T Adam Bisnowaty	Pick originally from Indianapolis through New England
4. April 29, 2017 (Draft Da	ay Trade)				
Tennessee Receives:	Draft Choice:	Round 6, 2017	#217	OL Corey Levin	Compensatory pick
	Draft Choice:	Round 7, 2017	#227	OLB Josh Carraway	
Cincinnati Receives:	Draft Choice:	Round 6, 2017	#207	DB Brandon Wilson	Pick originally from N.Y. Giants
5. Sept. 1, 2017					
Tennessee Receives:	Player:	DE David King			
Kansas City Receives:	Draft Choice:	Round 7, 2018	#243	DB Keion Crossen	Conditional draft choice; traded to New England

Trade Date/Teams	Compensation		Overal	I Player Selected	Note
1. March 9, 2016					
Tennessee Receives:	Player:	RB DeMarco Mu	rray		
	Draft Choice:	Round 4, 2016	#113	LB Nick Kwiatkoski	Pick traded from Tennessee to Los Angeles to
Philadelphia Receives:	Draft Choice:	Round 4, 2016	#100	QB Connor Cook	Pick traded from Philadelphia to Cleveland to Oakland Chicago
2. April 14, 2016					3
Tennessee Receives:	Draft Choice:	Round 1, 2016	#15	WR Corey Coleman	Pick traded from Tennessee to Cleveland
	Draft Choice:	Round 2, 2016	#43	DL Austin Johnson	Pick originally from Philadelphia
	Draft Choice:	Round 2, 2016	#45	RB Derrick Henry	
	Draft Choice:	Round 3, 2016	#76	T Shon Coleman	Pick traded from Tennessee to Cleveland
	Draft Choice:	Round 1, 2017	#5	WR Corey Davis	
	Draft Choice:	Round 3, 2017	#100	TE Jonnu Smith	Compensatory pick
Los Angeles Receives:	Draft Choice:	Round 1, 2016	#1	QB Jared Goff	
	Draft Choice:	Round 4, 2016	#113	LB Nick Kwiatkoski	Pick originally from Philadelphia; traded from Los Angeles to Chicago
	Draft Choice:	Round 6, 2016	#177	TE Temarrick Hemingway	
3. April 28, 2016 (Draft D	Day Trade)				
Tennessee Receives:	Draft Choice:	Round 1, 2016	#8	T Jack Conklin	Pick originally from Miami through Philadelphia
	Draft Choice:	Round 6, 2016	#176	RB Andy Janovich	Pick traded from Tennessee to Denver
Cleveland Receives:	Draft Choice:	Round 1, 2016	#15	WR Corey Coleman	Pick originally from Los Angeles
	Draft Choice:	Round 3, 2016	#76	T Shon Coleman	Pick originally from Los Angeles
	Draft Choice:	Round 2, 2017	#52	QB DeShone Kizer	-

## TITANS TRADE HISTORY

4. April 30, 2016 (Draft Day Trade)

Round 5, 2016 Round 7, 2016 Tennessee Receives: Draft Choice: #157 **CB LeShaun Sims** Pick originally from N.Y. Jets Draft Choice: #253 CB Kalan Reed Denver Receives: Draft Choice: Round 6, 2016 #176 RB Andy Janovich Pick originally from Cleveland Draft Choice: Round 6, 2017 #203 RB De'Angelo Henderson

5. Aug. 16, 2016

Tennessee Receives: Player: G/T Dennis Kelly

Philadelphia Receives: Player: WR Dorial Green-Beckham

## **2015 TRADES**

Trade Date/Teams	Compensation		Overal	Player Selected	Note
1. May 1, 2015 (Draft Day	Trade)			-	
Tennessee Receives:	Draft Choice:	Round 2, 2015	#40	WR Dorial Green-Beckha	m
	Draft Choice:	Round 4, 2015	#108	FB Jalston Fowler	
	Draft Choice:	Round 7, 2015	#245	WR Tre McBride	Pick originally from Denver
New York Giants Receive:	Draft Choice:	Round 2, 2015	#33	S Landon Collins	
2. Sept. 4, 2015					
Tennessee Receives:	Draft Choice:	Round 6, 2016	#193	G Sebastian Tretola	
	Draft Choice:	Round 6, 2017	#214	DT Elijah Qualls	Pick traded to Philadelphia
Atlanta Receives:	Player:	G Andy Levitre			
3. Sept. 6, 2015					
Tennessee Receives:	Player:	RB Terrance Wes	st		
Cleveland Receives:	Draft Choice:	Conditional 2016	Pick	(none)	Conditions not met for Cleveland to receive pick

## **2014 TRADES**

Trade Date/Teams	Compensation		Overal	I Player Selected	Note
1. May 9, 2014 (Draft Day	y Trade)				
Tennessee Receives:	Draft Choice:	Round 2, 2014	#54	RB Bishop Sankey	
	Draft Choice:	Round 4, 2014	#122	DB Marqueston Huff	
Philadelphia Receives:	Draft Choice:	Round 2, 2014	#42	WR Jordan Matthews	
2. May 10, 2014 (Draft Da	ay Trade)				
Tennessee Receives:	Draft Choice:	Round 6, 2014	#178	QB Zach Mettenberger	
Washington Receives:	Draft Choice:	Round 6, 2014	#186	RB Lache Seastrunk	
-	Draft Choice:	Round 7, 2014	#228	K Zach Hocker	
3. Aug. 30, 2014					
Tennessee Receives:	Draft Choice:	Conditional 2015	Pick	(none)	Conditions not met for Tennessee to receive pick
Dallas Receives:	Player:	DE Lavar Edward	ds		
4. Oct. 22, 2014					
Tennessee Receives:	Draft Choice:	Round 6, 2015	#208	C Andy Gallik	
New England Receives:	Player: Draft Choice:	LB Akeem Ayers Round 7, 2015	#219	ILB Hayes Pullard	Pick by Cleveland after trade from New England

## **2013 TRADES**

Trade Date/Teams	Compensation		Overa	II Player Selected	Note
1. April 26, 2013 (Draft D	ay Trade)			-	
Tennessee Receives:	Draft Choice:	Round 2, 2013	#34	WR Justin Hunter	
San Francisco Receives:	Draft Choice:	Round 2, 2013	#40	DE Cornellius Carradine	
	Draft Choice:	Round 7, 2013	#216	WR Charles Johnson	Pick by Green Bay after trade from SF
	Draft Choice:	Round 3, 2014	#77	LB Chris Borland	

Trade Date/Teams	Compensation		Overa	II Player Selected	Note
1. April 28, 2012 (Draft	Day Trade)				
Tennessee Receives	Draft Choice:	Round 5, 2012	#145	TE Taylor Thompson	
Miami Receives:	Draft Choice:	Round 5, 2012	#155	LB Josh Kaddu	
	Draft Choice:	Round 7, 2012	#227	WR Rishard Matthews	

## TITANS TRADE HISTORY

2. April 28, 2012 (Draft Day Trade)

Tennessee Receives: Draft Choice: Round 7, 2012 #211 DE Scott Solomon

Minnesota Receives: Draft Choice: Round 6, 2013 #176 T David Quessenberry Pick by Houston after trade from MIN to AZ to

OAK to HOU

## **2011 TRADES**

<u>Trade Date/Teams</u> <u>Compensation</u> <u>Overall Player Selected</u> <u>Note</u>

1. Sept. 3, 2011

Seattle Receives:

Tennessee Receives: Player: FB Quinn Johnson

Green Bay Receives: Draft Choice: Conditional 2012 Pick (none) Conditions not met for Green Bay to receive pick

## **2010 TRADES**

Trade Date/Teams Compensation Overall Player Selected Note

1. April 24, 2010 (Draft Day Trade)

Tennessee Receives: Draft Choice: Round 4, 2010 #104 CB Alterraun Verner Draft Choice: Round 6, 2010 #176 QB Rusty Smith

Draft Choice: Round 6, 2010 #176
Draft Choice: Round 4, 2010 #111

Draft Choice: Round 6, 2010 #115

Player: RB LenDale White Player: DT Kevin Vickerson

## **2009 TRADES**

**DB Walter Thurmond** 

TE Anthony McCoy

Trade Date/Teams Compensation Overall Player Selected Note

1. April 26, 2009 (Draft Day)

Tennessee Receives: Draft Choice: Round 3, 2009 #89 TE Jared Cook

New England Receives: Draft Choice: Round 2, 2010 #47 LB Daryl Washington Pick later traded to Arizona

## **2008 TRADES**

Trade Date/Teams Compensation Overall Player Selected Note

1. April 26, 2008 (Draft Day)

Tennessee Receives: Draft Choice: Round 4, 2008 #126 WR Lavelle Hawkins

Player: CB Pacman Jones

Draft Choice: Round 5, 2009 #166 DB Michael Hamlin

2. April 27, 2008 (Draft Day)

Tennessee Receives: Draft Choice: Round 4, 2008 #103 DE William Hayes Pick originally from Atlanta

Washington Receives: Draft Choices: Round 4, 2008 #124 CB Justin Tryon Draft Choice: Round 5, 2008 #157 G Roy Schuenin

raft Choice: Round 5, 2008 #157 G Roy Schuening Pick later traded to St. Louis

## **2007 TRADES**

Trade Date/Teams Compensation Overall Player Selected Note

1. Sept. 11, 2007

Dallas Receives:

Tennessee Receives: Player: DE Bryce Fisher

Seattle Receives: Draft Choice: Round 6, 2008 #189 LS Tyler Schmitt

## **2006 TRADES**

**Trade Date/Teams** Compensation **Overall Player Selected** Note 1. April 29, 2006 (Draft Day) RB LenDale White Tennessee Receives: Draft Choice: Round 2, 2006 #45 Draft Choice: Round 4, 2006 #116 LB Stephen Tulloch Philadelphia Receives: Draft Choice: Round 2, 2006 #39 T Winston Justice 2. April 30, 2006 (Draft Day) Draft Choice: Tennessee Receives: Round 6, 2007 #206 CB Ryan Smith Indianapolis Receives: Draft Choice: Round 7, 2006 #238 CB T.J. Rushing Pick originally obtained from Ind. for Rocky Calmus

## TITANS TRADE HISTORY

3. June 9, 2006

Tennessee Receives: Draft Choice: Round 4, 2007 #128 WR Chris Davis

Baltimore Receives: Player: QB Steve McNair

4. Sept. 20, 2006

Tennessee Receives: Draft Choice: Round 6, 2007 #204 DE Jacob Ford

San Diego Receives: Player: QB Billy Volek

## **2005 TRADES**

Trade Date/Teams	Compensation		Overal	I Player Selected	Note
1. April 6, 2005 Tennessee Receives: Kansas City Receives:	Draft Choice: Player:	Round 5, 2005 DE Carlos Hall	#150	T Daniel Loper	
2. April 23, 2005 (Draft D	ay)				
Tennessee Receives:	Draft Choice: Draft Choice:	Round 2, 2005 Round 4, 2005	#41 #113	T Michael Roos T David Stewart	
Detroit Receives:	Draft Choice:	Round 2, 2005	#37	DE Shaun Cody	
3. July 19, 2005					
Tennessee Receives:	Player:	RB Travis Henry			
Buffalo Receives:	Draft Choice:	Round 3, 2006	#70	CB Ashton Youboty	
4. Sept. 3, 2005					
Tennessee Receives: Indianapolis Receives:	Draft Choice: Player:	Round 7, 2006 LB Rocky Calmus	#238 s	CB T.J. Rushing	Pick traded back to Ind. on April 30, 2006

## **2004 TRADES**

Trade Date/Teams	Compensation		Overal	Player Selected	Note
1. March 8, 2004	Dest Obsis	D	1140	DE Touris La Davi	
Tennessee Receives: New York Jets Receive:	Draft Choice: Player:	Round 2, 2004 WR Justin McCa	#42 reins	DE Travis LaBoy	
THOW TOTAL DOLD RECOGNE.	r layer.	Witt dublin Mood	101110		
2. April 24, 2004 (Draft Da	ay)				
Tennessee Receives:	Draft Choice:	Round 2, 2004	#40	TE Ben Troupe	
	Draft Choice:	Round 3, 2004	#71	DT Randy Starks	
	Draft Choice:	Round 4, 2004	#103	DE Bo Schobel	
	Draft Choice:	Round 5, 2004	#138	G Jacob Bell	
Houston Receives:	Draft Choice:	Round 1, 2004	#27	DE Jason Babin	
	Draft Choice:	Round 5, 2004	#159	T Sean Bubin	Pick later traded to Jacksonville

## **2003 TRADES**

Trade Date/Teams	Compensation		Overa	II Player Selected	Note
1. April 27, 2003 (Draft D	ay)			-	
Tennessee Receives:	Draft Choice:	Round 5, 2003	#154	S Donnie Nickey	Pick originally from Houston
	Draft Choice:	Round 7, 2003	#225	T Todd Williams	Pick originally from St. Louis
New England Receives:	Draft Choice:	Round 5, 2003	#164	C Dan Koppen	
	Draft Choice:	Round 6, 2003	#201	QB Kliff Kingsbury	
	Draft Choice:	Round 7, 2003	#243	DT Ethan Kelley	
New England Receives:	Draft Choice: Draft Choice:	Round 5, 2003 Round 6, 2003	#164 #201	C Dan Koppen QB Kliff Kingsbury	Pick originally from St. Louis

Trade Date/Teams	Compensation		Overal	I Player Selected	Note
1. April 20, 2002 (Draft D	ay)				
Tennessee Receives:	Draft Choice:	Round 1, 2002	#15	DT Albert Haynesworth	
	Draft Choice:	Round 4, 2002	#115	CB Tony Beckham	
N.Y. Giants Receive:	Draft Choice:	Round 1, 2002	#14	TE Jeremy Shockey	

# TITANS TRADE HISTORY

## **2001 TRADES**

Trade Date/Teams	Compensation		Overal	Player Selected	Note
1. April 4, 2001 Tennessee Receives: St. Louis Receives:	Player: Draft Choice:	DE Kevin Carter Round 1, 2001	#29	DT Ryan Pickett	
2. Sept. 2, 2001 Tennessee Receives: Green Bay Receives:	Draft Choice: Player:	Round 7, 2002 DT Rod Walker	#240	DE Carlos Hall	
3. Sept. 2, 2001 Tennessee Receives: Carolina Receives:	Draft Choice Player:	Conditional Futur S Perry Phenix	e Pick	(none)	Conditions not met for Tennessee to receive pick

## **2000 TRADES**

Trade Date/Teams	Compensation		Overa	II Player Selected	Note
1. April 15, 2000 (Draft	Day)			-	
Tennessee Receives:	Draft Choice:	Round 3, 2000	#68	TE Erron Kinney	
	Draft Choice:	Round 5, 2000	#135	S Aric Morris	
Philadelphia Receives:	Draft Choice:	Round 2, 2000	#61	G Bobby Williams	
2. Aug. 27, 2000					
Tennessee Receives:	Player:	C Gennaro DiNa	poli		
Oakland Receives:	Draft Choice:	Round 7, 2001	#229	WR Ken-Yon Rambo	

Trade Date/Teams	Compensation		Overa	II Player Selected	Note
1. April 17, 1999 (Draft D	Day)			-	
Tennessee Receives:	Draft Choice:	Round 2, 1999	#52	DT John Thornton	
	Draft Choice:	Round 4, 1999	#117	CB Donald Mitchell	
New England Receives:	Draft Choice:	Round 2, 1999	#46	RB Kevin Faulk	



Denico Autry was signed as an unrestricted free agent in 2021.

## **VETERAN FREE AGENCY HISTORY**

## 2023

## Free Agents Signed

ILB Azeez Al-Shaair (San Francisco) OL Daniel Brunskill (San Francisco) OL Andre Dillard (Philadelphia) LB Luke Gifford (Dallas) WR DeAndre Hopkins (Arizona) DT Jaleel Johnson (Atlanta) OLB Arden Key (Jacksonville) WR Chris Moore (Houston) CB Sean Murphy-Bunting (Tampa Bay) LB Ben Niemann (Arizona) TE Trevon Wesco (Chicago)

#### Free Agents Lost

OLB Tarell Basham (Cincinnati) T Le'Raven Clark (Pittsburgh) ILB Dylan Cole (Chicago) WR Chris Conley (San Francisco) T Dennis Daley (Arizona) G Nate Davis (Chicago) QB Joshua Dobbs (Cleveland) DE Mario Edwards Jr. (Seattle) TE Austin Hooper (Las Vegas) DB Lonnie Johnson Jr. (New Orleans) ILB David Long Jr. (Miami) DT Kevin Strong (Arizona) DE DeMarcus Walker (Chicago)

#### 2022

#### Players Signed (7)

RB Trenton Cannon (San Francisco) TE Austin Hooper (Cleveland) OL Jamarco Jones (Seattle) LB Justin Lawler (L.A. Rams) WR Josh Malone (Green Bay) DB A.J. Moore (Houston) DL DeMarcus Walker (Houston)

#### Players Lost (11)

WR Cameron Batson (Atlanta) FB Khari Blasingame (Chicago) ILB Jayon Brown (Las Vegas) S Dane Cruikshank (Chicago) ILB Rashaan Evans (Atlanta) TE Anthony Firkser (Atlanta) RB D'Onta Foreman (Carolina)

WR Marcus Johnson (San Francisco) RB Jeremy McNichols (Atlanta) DT Kyle Peko (Las Vegas) OL David Quessenberry (Buffalo)

Players Signed (22) OLB Ola Adeniyi (Pittsburgh) DL Denico Autry (Indianapolis) LB B.J. Bello (L.A. Chargers) WR Fred Brown (Denver) DT Trevon Coley (N.Y. Jets) LS Morgan Cox (Baltimore) T Christian DiLauro (Pittsburgh) OLB Bud Dupree (Pittsburgh) S Matthias Farley (N.Y. Jets) DT Woodrow Hamilton IV (Carolina) DT Bruce Hector (Carolina) RB Brian Hill (Atlanta) CB Jackrabbit Jenkins (New Orleans) CB Kevin Johnson (Cleveland) DT Abry Jones (Jacksonville) CB Chris Jones (Minnesota) T Kendall Lamm (Cleveland) WR Kalija Lipscomb (Green Bay) CB Greg Mabin (Jacksonville) LB Justin March (Dallas) CB Kevin Peterson (Arizona) WR Josh Reynolds (L.A. Rams)

## Players Lost (12)

OLB Jadeveon Clowney (Cleveland) WR Corey Davis (N.Y. Jets) DE Matt Dickerson (Las Vegas) G/C Jamil Douglas (Buffalo) DT DaQuan Jones (Carolina) DB Joshua Kalu (N.Y. Giants) CB Desmond King (Houston) CB Chris Milton (N.Y. Giants) TE MyCole Pruitt (San Francisco) WR Kalif Raymond (Detroit) TE Jonnu Smith (New England) CB Tye Smith (Minnesota)

#### 2020

### Players Signed (7)

OLB Vic Beasley, Jr. (Atlanta)

DB Ibraheim Campbell (Green Bay) DL Jack Crawford (Atlanta) LB Nick Dzubnar (L.A. Chargers) CB Johnathan Joseph (Houston) RB Senorise Perry (Buffalo) T Ty Sambrailo (Atlanta)

#### Players Lost (6)

T Jack Conklin (Cleveland) WR Darius Jennings (L.A. Chargers) DL Austin Johnson (N.Y. Giants) QB Marcus Mariota (Las Vegas) WR Tajaé Sharpe (Minnesota) CB LeShaun Sims (Cincinnati)

#### 2019

### Players Signed (7)

DL Frank Herron (New England) TE Ryan Hewitt (Indianapolis) WR Cody Hollister (New England) WR Adam Humphries (Tampa Bay) G Rodger Saffold (L.A. Rams) DL Brent Urban (Baltimore) OLB Cameron Wake (Miami)

## Players Lost (2)

TE Luke Stocker (Atlanta) G Quinton Spain (Buffalo)

#### 2018

## Players Signed (10)

CB Malcolm Butler (New England) WR Michael Campanaro (Baltimore) LB Will Compton (Washington) QB Blaine Gabbert (Arizona) RB Dion Lewis (New England) S Kendrick Lewis (Baltimore) DL Bennie Logan (Kansas City) G Kevin Pamphile (Tampa Bay) OL Xavier Su'a-Filo (Houston) WR Nick Williams (Atlanta)

## Players Lost (3)

DB Curtis Riley (N.Y. Giants) QB Brandon Weeden (Houston) LB Avery Williamson (N.Y. Jets)

## **VETERAN FREE AGENCY HISTORY**

#### 2017

#### Players Signed (8)

LB Daren Bates (Oakland)
S Johnathan Cyprien (Jacksonville)
CB Demontre Hurst (Chicago)
OL Tim Lelito (New Orleans)
CB Logan Ryan (New England)
S Brynden Trawick (Oakland)
KR/WR Eric Weems (Atlanta)
NT Sylvester Williams (Denver)

## Players Lost (9)

LB David Bass (Seattle)
T/G Byron Bell (Dallas)
CB Valentino Blake (N.Y. Giants)
TE Anthony Fasano (Miami)
C/G Brian Schwenke (Indianapolis)
LB Sean Spence (Indianapolis)
S Daimion Stafford (Pittsburgh)
G Chance Warmack (Philadelphia)
WR Kendall Wright (Chicago)

### 2016

## Players Signed (7)

CB Brice McCain (Miami)
C Ben Jones (Houston)
QB Matt Cassel (Dallas)
WR Rishard Matthews (Miami)
LB Sean Spence (Pittsburgh)
CB Antwon Blake (Pittsburgh)
S Rashad Johnson (Arizona)

#### Players Lost (5)

LB Zach Brown (Buffalo)
FB Steven Johnson (Pittsburgh)
OL Joe Looney (Dallas)
DT Mike Martin (Philadelphia)
CB Coty Sensabaugh (Los Angeles)

#### 2015

## Players Signed (7)

T Byron Bell (Carolina)
CB Perrish Cox (San Francisco)
WR Harry Douglas (Atlanta)
TE Anthony Fasano (Kansas City)
WR Hakeem Nicks (Indianapolis)
OLB Brian Orakpo (Washington)
S Da'Norris Searcy (Buffalo)

#### Players Lost (3)

CB Brandon Ghee (Cincinnati) FB Collin Mooney (Atlanta) WR Nate Washington (Houston)

## 2014

#### Players Signed (8)

RB Dexter McCluster (Kansas City)
DL Al Woods (Pittsburgh)
QB Charlie Whitehurst (San Diego)
LB Wesley Woodyard (Denver)
T Michael Oher (Baltimore)
LB Shaun Phillips (Denver)
G/C Eric Olsen (Pittsburgh)
WR Brian Robiskie (Atlanta)

### Players Lost (4)

CB Alterraun Verner (Tampa Bay) WR Damian Williams (Miami) WR Kenny Britt (St. Louis) QB Rusty Smith (N.Y. Giants)

#### 2013

#### Players Signed (14)

S George Wilson (Buffalo)
LB Moise Fokou (Indianapolis)
RB Shonn Greene (N.Y. Jets)
DT Sammie Hill (Detroit)
G Andy Levitre (Buffalo)
TE Delanie Walker (San Francisco)
G/C Rob Turner (St. Louis)
QB Ryan Fitzpatrick (Buffalo)
S Bernard Pollard (Baltimore)
DE Ropati Pitoitua (Kansas City)
WR Kevin Walter (Houston)
C/G Chris Spencer (Chicago)
RB Jalen Parmele (Jacksonville)
DT Antonio Johnson (Indianapolis)

### Players Lost (5)

TE Jared Cook (St. Louis) LB Zac Diles (Kansas City) G Leroy Harris (Detroit) DT Sen'Derrick Marks (Jacksonville) DE Jarius Wynn (San Diego)

#### 2012

#### Players Signed (7)

G Steve Hutchinson (Minnesota)
DE Kamerion Wimbley (Oakland)
DE Leger Douzable (Jacksonville)
LB Zac Diles (Indianapolis)
G Kyle DeVan (Philadelphia)
C Jon Cooper (Minnesota)
S Aaron Francisco (Detroit)

#### Players Lost (6)

WR Donnie Avery (Indianapolis) CB Cortland Finnegan (St. Louis) S Chris Hope (Atlanta) DE William Hayes (St. Louis) DE Jason Jones (Seattle) LB Barrett Ruud (Seattle)

### 2011

## Players Signed (11)

QB Matt Hasselbeck (Seattle)
DT Shaun Smith (Kansas City)
TE Daniel Graham (Denver)
LB Barrett Ruud (Tampa Bay)
CB Frank Walker (Minnesota)
S Jordan Babineaux (Seattle)
T Pat McQuistan (Miami)
S Anthony Smith (Green Bay)
T Adam Terry (Jacksonville)
RB Kestahn Moore (Washington)
WR Kevin Curtis (Kansas City)

### Players Lost (4)

DE Jason Babin (Philadelphia) QB Kerry Collins (Indianapolis) LB Stephen Tulloch (Detroit) TE Bo Scaife (Cincinnati)

#### 2010

## Players Signed (6)

LB Will Witherspoon (Philadelphia)
P/K Ricky Schmitt (San Francisco)
DE Jason Babin (Philadelphia)
CB Tye Hill (Atlanta)
QB Chris Simms (Denver)
TE Sean Ryan (Washington)

#### Players Lost (2)

DE Kyle Vanden Bosch (Detroit) TE Alge Crumpler (New England)

#### 2009

#### Players Signed (5)

CB DeMarcus Faggins (Houston) DT Jovan Haye (Tampa Bay) WR Mark Jones (Carolina) QB Patrick Ramsey (Denver) WR Nate Washington (Pittsburgh)

### Players Lost (6)

CB Chris Carr (Baltimore)
DT Albert Haynesworth (Washington)
WR Brandon Jones (San Francisco)
CB Eric King (Detroit)
T Daniel Loper (Detroit)
QB Chris Simms (Denver)

#### 2008

#### Players Signed (7)

TE Dwayne Blakley (Atlanta)
CB Chris Carr (RFA-Oakland)
TE Alge Crumpler (Atlanta)
DE Jevon Kearse (Philadelphia)
WR Justin McCareins (N.Y. Jets)
OT Jake Scott (Indianapolis)
LB Josh Stamer (Buffalo)

#### Players Lost (8)

G Jacob Bell (St. Louis) RB Chris Brown (Houston) LB Gilbert Gardner (Detroit) TE Ben Hartsock (Atlanta) DE Travis LaBoy (Arizona) DE Antwan Odom (Cincinnati) DT Randy Starks (Miami) TE Ben Troupe (Tampa Bay)

#### 2007

## Players Signed (6)

LB Ryan Fowler (RFA-Dallas) WR Justin Gage (Chicago) CB Nick Harper (Indianapolis) CB Kelly Herndon (Seattle) QB Tim Rattay (Tampa Bay) S Bryan Scott (New Orleans)

#### Players Lost (3)

WR Drew Bennett (St. Louis) DT Robaire Smith (Cleveland) WR Bobby Wade (Minnesota)

#### 2006

#### Players Signed (4)

WR David Givens (New England) S Chris Hope (Pittsburgh) C Kevin Mawae (N.Y. Jets) LB David Thornton (Indianapolis)

#### Players Lost (4)

LB Rocky Boiman (Dallas) C Justin Hartwig (Carolina) LB Brad Kassell (N.Y. Jets) S Tank Williams (Minnesota)

#### 2005

## Players Signed (1)

DE Kyle Vanden Bosch (Arizona)

## **VETERAN FREE AGENCY HISTORY**

#### Players Lost (4)

RB Antowain Smith (New Orleans) WR Eddie Berlin (Chicago) CB Andre Dyson (Seattle) TE Shad Meier (New Orleans)

#### 2004

### Players Signed (0)

#### Players Lost (2)

DE Jevon Kearse (Philadelphia) DT Robaire Smith (Houston)

#### 2003

### Players Signed (0)

### Players Lost (5)

WR Kevin Dyson (Carolina) DT John Thornton (Cincinnati) CB Dainon Sidney (Buffalo) CB Donald Mitchell (Dallas) S Rich Coady (Indianapolis)

#### 2002

#### Players Signed (4)

S Lance Schulters (San Francisco) FB Greg Comella (N.Y. Giants) C Jeff Smith (Jacksonville) RB Robert Holcombe (St. Louis)

#### Players Lost (4)

DT Jason Fisk (San Diego) DT Josh Evans (N.Y. Jets) LB Greg Favors (Indianapolis) C Kevin Long (Jacksonville)

#### 2001

#### Players Signed (2)

K Joe Nedney (Carolina) CB DeRon Jenkins (San Diego)

## Players Lost (2)

DE Kenny Holmes (N.Y. Giants) CB Denard Walker (Denver)

#### 2000

## Players Signed (2)

LB Randall Godfrey (Dallas) T Fred Miller (St. Louis)

#### Players Lost (5)

LB Joe Bowden (Dallas) LB Doug Colman (Oakland) S Anthony Dorsett (Oakland) TE Jackie Harris (Dallas) T Jon Runyan (Philadelphia)

#### 1999

## Players Signed (5)

DT Jason Fisk (Minnesota) DT Mike Jones (New England) FB Lorenzo Neal (Tampa Bay) QB Neil O'Donnell (Cincinnati) DE Mike Frederick (Jets)

#### Players Lost (3)

DE Anthony Cook (Washington) C Mark Stepnoksi (Dallas) DT Gary Walker (Jacksonville)

#### 1998

### Players Signed (3)

TE Jackie Harris (Tampa Bay) P Craig Hentrich (Green Bay) WR Yancey Thigpen (Pittsburgh)

#### Players Lost (1)

G Kevin Donnalley (Miami)

#### 1997

#### Players Signed (2)

QB Dave Krieg (Chicago) LB Lonnie Marts (Tampa Bay)

#### Players Lost (2)

LB Michael Barrow (Carolina) CB Cris Dishman (Washington)

#### 1996

#### Players Signed (4)

WR Willie Davis (Kansas City) RB Ronnie Harmon (San Diego) S Rafael Robinson (Seattle) P Reggie Roby (Tampa Bay)

### Players Lost (1)

LB Eddie Robinson (Jacksonville)

#### 1995

### Players Signed (5)

QB Chris Chandler (Rams) KR Mel Gray (Detroit) C Mark Stepnoski (Dallas) T Irv Eatman (Atlanta) WR Derek Russell (Denver)

### Players Lost (5)

LB Lamar Lathon (Carolina) S Bo Orlando (San Diego) DE Tim Roberts (New England) G Bill Schultz (Denver) RB Lorenzo White (Cleveland)

#### 1994

### Players Signed (5)

TE Pat Carter (Rams)
P Rich Camarillo (Arizona)
QB Sean Salisbury (Minnesota)
DE Kenny Davidson (Pittsburgh)
RB Todd McNair (Kansas City)

## Players Lost (3)

DE William Fuller (Philadelphia) DE Sean Jones (Green Bay) P Greg Montgomery (Detroit)

#### 1993

## Players Signed (2)

WR Willie Drewrey (Tampa Bay) LB Robert Lyles (Atlanta)

#### Players Lost (3)

LB Rick Graf (Washington) CB Jerry Gray (Tampa Bay) T Don Maggs (Denver)

#### 1992

Plan R

### Players Signed (3)

CB Jerry Gray (Los Angeles) WR Jeff Query (Green Bay) RB Spencer Tillman (San Francisco)

#### Players Lost (4)

LB Eric Fairs (Buffalo)
WR Drew Hill (Atlanta)
WR Alex Johnson (New England)
WR Tony Jones (Atlanta)

#### 1991

Plan B

#### Players Signed (7)

DE Robert Banks (Cleveland) S Eric Bergeson (Atlanta) LB Rick Graf (Miami) S John Hagy (Buffalo) WR Richard Johnson (Detroit) WR Cedric Jones (New England) RB Kerry Porter (Denver)

#### Players Lost (4)

CB Steve Brown (San Francisco) RB Victor Jones (New England) S Brett Tucker (Buffalo) K Tony Zendejas (Los Angeles)

#### 1990

Plan B

#### Players Signed (8)

S David Arnold (Pittsburgh)
WR Bernard Ford (Dallas)
WR Carl Harry (Washington)
DE Ezra Johnson (Indianapolis)
S Terry Kinard (Giants)
S Leander Knight (Jets)
WR Geral McNeil (Cleveland)
G Tommy Robinson (Atlanta)

### Players Lost (7)

S Jeff Donaldson (Chiefs) S Tracey Eaton (Arizona) FB Tracy Johnson (Atlanta) TE Bob Mrosko (Giants) DE Anthony Spears (Dallas) TE Chris Verhulst (Denver) C/G George Yarno (Green Bay)

## 1989

Plan B

## Players Signed (7)

FB Carl Byrum (Buffalo)
DE Mark Garalczyk (Jets)
WR Kenny Jackson (Philadelphia)
TE Calvin Magee (Tampa Bay)
LB Matt Monger (Jets)
DE/TE Colin Scotts (Arizona)
C/G George Yarno (Atlanta)

# Players Lost (13) DE Robert Banks (Cleveland)

S Keith Bostic (Indianapolis)
LB Toby Caston (Detroit)
LB Kurt Crain (Green Bay)
T John Davis (Buffalo)
WR Willie Drewrey (Tampa Bay)
LB Mark Dusbabek (Minnesota)
QB Brent Pease (Miami)
RB Spencer Tillman (San Francisco)
T David Viaene (New England)
FB Ray Wallace (Pittsburgh)
T Doug Williams (Seattle)
TE Jamie Williams (San Francisco)

ALL-TIME HEAD COACHES SUMMARY							
COACH	YEARS	WON	LOST	TIED	PCT.	PTS.	ALLOWED
Lou Rymkus*	1960-61	12	7	1	.625	546	414
Wally Lemm	1961, 1966-70	38	40	4	.487	1,785	1,702
Frank "Pop" Ivy	1962-63	17	12	0	.586	706	662
Sammy Baugh	1964	4	10	0	.285	310	355
Hugh "Bones" Taylor	1965	4	10	0	.285	298	429
Ed Hughes	1971	4	9	1	.321	251	330
Bill Peterson**	1972-73	1	18	0	.052	241	553
Sid Gillman	1973-74	8	15	0	.347	358	556
O.A. "Bum" Phillips	1975-80	59	38	0	.608	1,857	1,741
Ed Biles***	1981-83	8	23	0	.258	526	774
Chuck Studley	1983	2	8	0	.200	179	286
Hugh Campbell****	1984-85	8	22	0	.266	487	787
Jerry Glanville	1985-89	35	35	0	.500	1,535	1,637
Jack Pardee#	1990-94	44	35	0	.556	1,771	1,418
Jeff Fisher	1994-2010	147	126	0	.538	5,872	5,719
Mike Munchak	2011-13	22	26	0	.458	1,017	1,069
Ken Whisenhunt##	2014-15	3	20	0	.130	379	597
Mike Mularkey	2015-17	21	22	0	.488	925	1,054
Mike Vrabel	2018-23	51	39	0	.567	2,066	1,952
TOTALS (includes postseason)	1960-2023	488	515	6	.487	21,109	22,053

<sup>\*</sup> Released after five games in 1961

# Released after 10 games in 1994

## Released after seven games in 2015

Quarterback	Seasons	Wins	Losses	Ties	Pct.	Quarterback	Seasons	Wins	Losses	Ties	Pct.
George Blanda	1960-66	44	38	0	.537	Chris Chandler	1995-96	11	14	0	.440
Jacky Lee	1960-67	4	5	1	.450	Steve McNair	1995-05	76	55	0	.580
Don Trull	1964-69	4	9	2	.333	Neil O'Donnell	1999-03	6	2	0	.750
<b>Buddy Humphrey</b>	1966	0	1	0	.000	Billy Volek	2000-06	3	7	0	.300
Pete Beathard	1967-69	15	11	0	.577	Matt Mauck	2005	0	1	0	.000
Bob Davis	1967-69	3	2	1	.583	Vince Young	2006-10	30	17	0	.638
Charley Johnson	1970-71	3	11	0	.214	Kerry Collins	2006-10	15	17	0	.469
Jerry Rhome	1970	0	3	1	.125	Rusty Smith	2010-11	0	1	0	.000
Dan Pastorini	1971-79	53	54	0	.495	Matt Hasselbeck	2011-12	11	10	0	.524
Lynn Dickey	1971-74	2	7	1	.250	Jake Locker	2011-14	9	14	0	.391
Kent Nix	1972	0	2	0	.000	Ryan Fitzpatrick	2013	3	6	0	.333
John Hadl	1976-77	1	5	0	.167	Charlie Whitehurst	2014	1	4	0	.200
Gifford Nielsen	1978-83	3	11	0	.214	Zach Mettenberger	2014-15	0	10	0	.000
Ken Stabler	1980-81	16	12	0	.571	Marcus Mariota	2015-19	29	32	0	.475
John Reaves	1981	1	1	0	.500	Matt Cassel	2016-17	1	1	0	.500
Archie Manning	1982-83	0	8	0	.000	Blaine Gabbert	2018	2	1	0	.667
Oliver Luck	1982-86	3	6	0	.333	Ryan Tannehill	2019-23	37	21	0	.638
Warren Moon	1984-93	70	69	0	.504	Malik Willis	2022	1	2	0	.333
Brent Pease	1987-88	2	1	0	.667	Joshua Dobbs	2022	0	2	0	.000
Cody Carlson	1987-94	11	8	0	.579						
Billy Joe Tolliver	1994	0	7	0	.000						
Bucky Richardson	1992-94	1	3	0	.250						



<sup>\*\*</sup> Released after five games in 1973

<sup>\*\*\*</sup> Resigned after six games in 1983
\*\*\*\* Released after 14 games in 1985

## YEAR-BY-YEAR STARTING QUARTERBACKS

2023 (0	)-1)		
Date	W-L	Opponent	Starter
Sept. 10	L	at New Orleans	Tannehill
Sept. 17	W	L.A. Chargers	Tannehill
Sept. 24	L	at Cleveland	Tannehill
Oct. 1		Cincinnati	
Oct.8		at Indianapolis	
Oct. 15		Baltimore	
Oct. 29		Atlanta	
Nov. 2		at Pittsburgh	
Nov. 12		at Tampa Bay	
Nov.19		at Jacksonville	
Nov.26		Carolina	
Dec. 3		Indianapolis	
Dec. 11		at Miami	
Dec. 18		Houston	
Dec. 24		Seattle	
Dec. 31		at Houston	
Jan. 6-7		Jacksonville	

Tannehill (1-2)

## 2022 (7-10)

2022 (1	2022 (7-10)					
Date	W-L	Opponent	Starter			
Sept. 11	L	N.Y. Giants	Tannehill			
Sept. 19	L	at Buffalo	Tannehill			
Sept. 25	W	Las Vegas	Tannehill			
Oct. 2	W	at Indianapolis	Tannehill			
Oct. 9	W	at Washington	Tannehill			
Oct. 23	W	Indianapolis	Tannehill			
Oct. 30	W	at Houston	Willis			
Nov. 6	L	at Kansas City	Willis			
Nov. 13	W	Denver	Tannehill			
Nov. 17	W	at Green Bay	Tannehill			
Nov. 27	L	Cincinnati	Tannehill			
Dec. 4	L	at Philadelphia	Tannehill			
Dec. 11	L	Jacksonville	Tannehill			
Dec. 18	L	at L.A. Chargers	Tannehill			
Dec. 24	L	Houston	Willis			
Dec. 29	L	Dallas	Dobbs			
<u>Jan. 7</u>	L	at Jacksonville	Dobbs			

Tannehill (6-6), Willis (1-2), Dobbs (0-2)

### 2021 (12-5)

2021 (	2021 (12-3)					
Date	W-L	Opponent	Starter			
Sept. 12	L	Arizona	Tannehill			
Sept. 19	W	at Seattle	Tannehill			
Sept. 27	W	Indianapolis	Tannehill			
Oct. 3	L	at N.Y. Jets	Tannehill			
Oct. 10	W	at Jacksonville	Tannehill			
Oct. 18	W	Buffalo	Tannehill			
Oct. 24	W	Kansas City	Tannehill			
Oct. 31	W	at Indianapolis	Tannehill			
Nov. 7	W	at L.A. Rams	Tannehill			
Nov. 14	W	New Orleans	Tannehill			
Nov. 21	L	Houston	Tannehill			
Nov. 28	L	at New England	Tannehill			
Dec. 12	W	Jacksonville	Tannehill			
Dec. 19	L	at Pittsburgh	Tannehill			
Dec. 23	W	San Francisco	Tannehill			
Jan. 2	W	Miami	Tannehill			
Jan. 9	W	at Houston	Tannehill			
Divisonal						
Jan. 22	L	Cincinnati	Tannehill			

Tannehill (12-5, 0-1)

## 2020 (11-5)

2020 (11 0)					
W-L	Opponent	Starter			
W	at Denver	Tannehill			
W	Jacksonville	Tannehill			
W	at Minnesota	Tannehill			
W	Buffalo	Tannehill			
W	Houston	Tannehill			
	W-L W W W W	W-L Opponent W at Denver W Jacksonville W at Minnesota W Buffalo			

Oct. 25	L	Pittsburgh	Tannehill
Nov. 1	L	at Cincinnati	Tannehill
Nov. 8	W	Chicago	Tannehill
Nov. 12	L	Indianapolis	Tannehill
Nov. 22	W	at Baltimore	Tannehill
Nov. 29	W	at Indianapolis	Tannehill
Dec. 6	L	Cleveland	Tannehill
Dec. 13	W	at Jacksonville	Tannehill
Dec. 20	W	Detroit	Tannehill
Dec. 27	L	at Green Bay	Tannehill
Jan. 3	W	at Houston	Tannehill
Wild Car	d		
<u>Jan. 10</u>	L	Baltimore	Tannehill

Tannehill (11-5, 0-1)

## 2019 (9-7)

2013 (3	2019 (9-1)					
Date	W-L	Opponent	Starter			
Sept. 8	W	at Cleveland	Mariota			
Sept. 15	L	Indianapolis	Mariota			
Sept. 19	L	at Jacksonville	Mariota			
Sept. 29	W	at Atlanta	Mariota			
Oct. 6	L	Buffalo	Mariota			
Oct. 13	L	at Denver	Mariota			
Oct. 20	W	L.A. Chargers	Tannehill			
Oct. 27	W	Tampa Bay	Tannehill			
Nov. 3	L	at Carolina	Tannehill			
Nov. 10	W	Kansas City	Tannehill			
Nov. 24	W	Jacksonville	Tannehill			
Dec. 1	W	at Indianapolis	Tannehill			
Dec. 8	W	at Oakland	Tannehill			
Dec. 15	L	Houston	Tannehill			
Dec. 22	L	New Orleans	Tannehill			
Dec. 30	W	at Houston	Tannehill			
Wild Cal	rd					
Jan. 4	W	at New England	Tannehill			
Divisional						
Jan. 11	W	at Baltimore	Tannehill			
AFC Championship						
<u>Jan. 19</u>	L	at Kansas City	Tannehill			

Mariota (2-4), Tannehill (7-3, 2-1)

#### 2018 (9-7)

2010 (	2010 (9-1)					
Date	W-L	Opponent	Starter			
Sept. 9	L	at Miami	Mariota			
Sept. 16	W	Houston	Gabbert			
Sept. 23	W	at Jacksonville	Gabbert			
Sept. 30	W	Philadelphia	Mariota			
Oct. 7	L	at Buffalo	Mariota			
Oct. 14	L	Baltimore	Mariota			
Oct. 21	L	at L.A. Chargers	Mariota			
Nov. 5	W	at Dallas	Mariota			
Nov. 11	W	New England	Mariota			
Nov. 18	L	at Indianapolis	Mariota			
Nov. 26	L	at Houston	Mariota			
Dec. 2	W	N.Y. Jets	Mariota			
Dec. 6	W	Jacksonville	Mariota			
Dec. 16	W	at N.Y. Giants	Mariota			
Dec. 22	W	Washington	Mariota			
Dec. 30	L	Indianapolis	Gabbert			

Mariota (7-6), Gabbert (2-1)

## 2017 (9-7)

Date	W-L	Opponent	Starter
Sept. 10	L	Oakland	Mariota
Sept. 17	W	at Jacksonville	Mariota
Sept. 24	W	Seattle	Mariota
Oct. 1	L	at Houston	Mariota
Oct. 8	L	at Miami	Cassel
Oct. 16	W	Indianapolis	Mariota
Oct. 22	W	at Cleveland	Mariota
Nov. 5	W	Baltimore	Mariota

Nov. 12	W	Cincinnati	Mariota		
Nov. 16	L	at Pittsburgh	Mariota		
Nov. 26	W	at Indianapolis	Mariota		
Dec. 3	W	Houston	Mariota		
Dec. 10	L	at Arizona	Mariota		
Dec. 17	L	at San Francisco	Mariota		
Dec. 24	L	Los Angeles Rams	Mariota		
Dec. 31	W	Jacksonville	Mariota		
Wild Card					
Jan. 6	W	at Kansas City	Mariota		
Divisional					
Jan. 13	L	at New England	Mariota		
Mariota (	9-6	1-1) Cassel (0-1)			

Mariota (9-6, 1-1), Cassel (0-1)

# 2016 (9-7)

Date	W-L	Opponent	Starter
Sept. 11	L	Minnesota	Mariota
Sept. 18	W	at Detroit	Mariota
Sept. 25	L	Oakland	Mariota
Oct. 2	L	at Houston	Mariota
Oct. 9	W	at Miami	Mariota
Oct. 16	W	Cleveland	Mariota
Oct. 23	L	Indianapolis	Mariota
Oct. 27	W	Jacksonville	Mariota
Nov. 6	L	at San Diego	Mariota
Nov. 13	W	Green Bay	Mariota
Nov. 20	L	at Indianapolis	Mariota
Nov. 27	W	at Chicago	Mariota
Dec. 11	W	Denver	Mariota
Dec. 18	W	at Kansas City	Mariota
Dec. 24	L	at Jacksonville	Mariota
Jan. 1	W	Houston	Cassel

Mariota (8-7), Cassel (1-0)

## 2015 (3-13)

Date	W-L	Opponent	Starter
Sept. 13	W	at Tampa Bay	Mariota
Sept. 20	L	at Cleveland	Mariota
Sept. 27	L	Indianapolis	Mariota
Oct. 11	L	Buffalo	Mariota
Oct. 18	L	Miami	Mariota
Oct. 25	L	Atlanta	Mettenberger
Nov. 1	L	at Houston	Mettenberger
Nov. 8	W	at New Orleans	Mariota
Nov. 15	L	Carolina	Mariota
Nov. 19	L	at Jacksonville	Mariota
Nov. 29	L	Oakland	Mariota
Dec. 6	W	Jacksonville	Mariota
Dec. 13	L	at N.Y. Jets	Mariota
Dec. 20	L	at New England	Mariota
Dec. 27	L	Houston	Mettenberger
Jan. 3	L	at Indianapolis	Mettenberger
Nov. 19 Nov. 29 Dec. 6 Dec. 13 Dec. 20 Dec. 27	L W L L	at Jacksonville Oakland Jacksonville at N.Y. Jets at New England Houston	Mariota Mariota Mariota Mariota Mariota Mettenberger

Mariota (3-9), Mettenberger (0-4)

## 2014 (2-14)

Date	W-L	Opponent	Starter
Sept. 7	W	at Kansas City	Locker
Sept. 14	L	Dallas	Locker
Sept. 21	L	at Cincinnati	Locker
Sept. 28	L	at Indianapolis	Whitehurst
Oct. 5	L	Cleveland	Locker
Oct. 12	W	Jacksonville	Whitehurst
Oct. 19	L	at Washington	Whitehurst
Oct. 26	L	Houston	Mettenberger
Nov. 9	L	at Baltimore	Mettenberger
Nov. 17	L	Pittsburgh	Mettenberger
Nov. 23	L	at Philadelphia	Mettenberger
Nov. 30	L	at Houston	Mettenberger
Dec. 7	L	N.Y. Giants	Mettenberger
Dec. 14	L	N.Y. Jets	Locker

## YEAR-BY-YEAR STARTING QUARTERBACKS

Dec. 18	L	at Jacksonville	Whitehurst			
Dec. 28	L	Indianapolis	Whitehurst			
Locker (1-4), Whitehurst (1-4), Mettenberger						
(0-6)						

## 2013 (7-9)

Date	W-L	Opponent	Starter
Sept. 8	W	at Pittsburgh	Locker
Sept. 15	L	at Houston	Locker
Sept. 22	W	San Diego	Locker
Sept. 29	W	N.Y. Jets	Locker
Oct. 6	L	Kansas City	Fitzpatrick
Oct. 13	L	at Seattle	Fitzpatrick
Oct. 20	L	San Francisco	Locker
Nov. 3	W	at St. Louis	Locker
Nov. 10	L	Jacksonville	Locker
Nov. 14	L	Indianapolis	Fitzpatrick
Nov. 24	W	at Oakland	Fitzpatrick
Dec. 1	L	at Indianapolis	Fitzpatrick
Dec. 8	L	at Denver	Fitzpatrick
Dec. 15	L	Arizona	Fitzpatrick
Dec. 22	W	at Jacksonville	Fitzpatrick
Dec. 29	W	Houston	Fitzpatrick

Locker (4-3), Fitzpatrick (3-6)

## 2012 (6-10)

/	( <u>(</u>				
Date	W-L	Opponent	Starter		
Sept. 9	L	New England	Locker		
Sept. 16	L	at San Diego	Locker		
Sept. 23	W	Detroit	Locker		
Sept. 30	L	at Houston	Locker		
Oct. 7	L	at Minnesota	Hasselbeck		
Oct. 11	W	Pittsburgh	Hasselbeck		
Oct. 21	W	at Buffalo	Hasselbeck		
Oct. 28	L	Indianapolis	Hasselbeck		
Nov. 4	L	Chicago	Hasselbeck		
Nov. 11	W	at Miami	Locker		
Nov. 25	L	at Jacksonville	Locker		
Dec. 2	L	Houston	Locker		
Dec. 9	L	at Indianapolis	Locker		
Dec. 17	W	N.Y. Jets	Locker		
Dec. 23	L	at Green Bay	Locker		
Dec. 30	W	Jacksonville	Locker		

Locker (4-7), Hasselbeck (2-3)

## 2011 (9-7)

2011 (0.1)			
W-L	Opponent	Starter	
L	at Jacksonville	Hasselbeck	
W	Baltimore	Hasselbeck	
W	Denver	Hasselbeck	
W	at Cleveland	Hasselbeck	
L	at Pittsburgh	Hasselbeck	
L	Houston	Hasselbeck	
W	Indianapolis	Hasselbeck	
L	Cincinnati	Hasselbeck	
W	at Carolina	Hasselbeck	
L	at Atlanta	Hasselbeck	
W	Tampa Bay	Hasselbeck	
W	at Buffalo	Hasselbeck	
L	New Orleans	Hasselbeck	
L	at Indianapolis	Hasselbeck	
W	Jacksonville	Hasselbeck	
W	at Houston	Hasselbeck	
	W-L  W  W  L  L  W  L  W  L  W  L  W  L  W  W	W-L Opponent  L at Jacksonville W Baltimore W Denver W at Cleveland L at Pittsburgh L Houston W Indianapolis L Cincinnati W at Carolina L at Atlanta W Tampa Bay W at Buffalo L New Orleans L at Indianapolis W Jacksonville	

Hasselbeck (9-7)

### 2010 (6-10)

Date	W-L	Opponent	Starter
Sept. 12	W	Oakland	Young
Sept. 19	L	Pittsburgh	Young
Sept. 26	W	at N.Y. Giants	Young
Oct 3	L	Denver	Young

Oct. 10	W	at Dallas	Young	
Oct. 18	W	at Jacksonville	Young	
Oct. 24	W	Philadelphia	Collins	
Oct. 31	L	at San Diego	Young	
Nov. 14	L	at Miami	Collins	
Nov. 21	L	Washington	Young	
Nov. 28	L	at Houston	Smith	
Dec. 5	L	Jacksonville	Collins	
Dec. 9	L	Indianapolis	Collins	
Dec. 19	W	Houston	Collins	
Dec. 26	L	at Kansas City	Collins	
Jan. 2	L	at Indianapolis	Collins	

Young (4-4), Collins (2-5), Smith (0-1)

#### 2009 (8-8) Date W-I

Date	W-L	Opponent	Starter
Sept. 10	L	at Pittsburgh	Collins
Sept. 20	L	Houston	Collins
Sept. 27	L	at N.Y. Jets	Collins
Oct. 4	L	at Jacksonville	Collins
Oct. 11	L	Indianapolis	Collins
Oct. 18	L	at New England	Collins
Nov. 1	W	Jacksonville	Young
Nov. 8	W	at San Francisco	Young
Nov. 15	W	Buffalo	Young
Nov. 23	W	at Houston	Young
Nov. 29	W	Arizona	Young
Dec. 6	L	at Indianapolis	Young
Dec. 13	W	St. Louis	Young
Dec. 20	W	Miami	Young
Dec. 25	L	San Diego	Young
Jan. 3	W	at Seattle	Young
V		- 11! (0, 0)	

Young (8-2), Collins (0-6)

## 2008 (13-3)

Date	W-L	Opponent	Starter
Sept. 7	W	Jacksonville	Young
Sept. 14	W	at Cincinnati	Collins
Sept. 21	W	Houston	Collins
Sept. 28	W	Minnesota	Collins
Oct. 5	W	at Baltimore	Collins
Oct. 19	W	at Kansas City	Collins
Oct. 27	W	Indianapolis	Collins
Nov. 2	W	Green Bay	Collins
Nov. 9	W	at Chicago	Collins
Nov. 16	W	at Jacksonville	Collins
Nov. 23	L	N.Y. Jets	Collins
Nov. 27	W	at Detroit	Collins
Dec. 7	W	Cleveland	Collins
Dec. 14	L	at Houston	Collins
Dec. 21	W	Pittsburgh	Collins
Dec. 28	L	at Indianapolis	Collins
Division	al		
<u>Jan. 10</u>	L (P)	Baltimore	Collins

Young (1-0), Collins (12-3, 0-1)

## 2007 (10-6)

(	,		
Date	W-L	Opponent	Starter
Sept. 9	W	at Jacksonville	Young
Sept. 16	L	Indianapolis	Young
Sept. 24	W	at New Orleans	Young
Oct. 7	W	Atlanta	Young
Oct. 14	L	at Tampa Bay	Young
Oct. 21	W	at Houston	Collins
Oct. 28	W	Oakland	Young
Nov. 4	W	Carolina	Young
Nov. 11	L	Jacksonville	Young
Nov. 19	L	at Denver	Young
Nov. 25	L	at Cincinnati	Young
Dec. 2	W	Houston	Young
Dec. 9	L	San Diego	Young
Dec. 16	W	at Kansas City	Young

Dec. 23 Dec. 30	W	N.Y. Jets at Indianapolis	Young Young		
Wild Car	rd	•	Ü		
Jan. 6	L(P)	at San Diego	Young		
Young (9-6, 0-1), Collins (1-0)					

## 2006 (8-8)

Date	W-L	Opponent	Starter
Sept. 10	L	N.Y. Jets	Collins
Sept. 17	L	at San Diego	Collins
Sept. 24	L	at Miami	Collins
Oct. 1	L	Dallas	Young
Oct. 8	L	at Indianapolis	Young
Oct. 15	W	at Washington	Young
Oct. 29	W	Houston	Young
Nov. 5	L	at Jacksonville	Young
Nov. 12	L	Baltimore	Young
Nov. 19	W	at Philadelphia	Young
Nov. 26	W	N.Y. Giants	Young
Dec. 3	W	Indianapolis	Young
Dec. 10	W	at Houston	Young
Dec. 17	W	Jacksonville	Young
Dec. 24	W	at Buffalo	Young
Dec. 31	L	New England	Young

Young (8-5), Collins (0-3)

# 2005 (4-12)

Date	W-L	Opponent	Starter
Sept. 11	L	at Pittsburgh	McNair
Sept. 18	W	Baltimore	McNair
Sept. 25	L	at St. Louis	McNair
Oct. 2	L	Indianapolis	McNair
Oct. 9	W	at Houston	McNair
Oct. 16	L	Cincinnati	McNair
Oct. 23	L	at Arizona	Volek
Oct. 30	L	Oakland	McNair
Nov. 6	L	at Cleveland	McNair
Nov. 20	L	Jacksonville	McNair
Nov. 27	W	San Francisco	McNair
Dec. 4	L	at Indianapolis	McNair
Dec. 11	W	Houston	McNair
Dec. 18	L	Seattle	McNair
Dec. 24	L	at Miami	McNair
<u>Jan. 1</u>	L	at Jacksonville	Mauck
McNair (	4-10)	Volek (0-1) Mai	ıck (0-1)

McNair (4-10), Volek (0-1), Mauck (0-1)

## 2004 (5-11)

Date	W-L	Opponent	Starter
Sept.11	W	at Miami	McNair
Sept.19	L	Indianapolis	McNair
Sept. 26	L	Jacksonville	McNair
Oct. 3	L	at San Diego	Volek
Oct. 11	W	at Green Bay	McNair
Oct. 17	L	Houston	McNair
Oct. 24	L	at Minnesota	McNair
Oct. 31	W	Cincinnati	Volek
Nov. 14	L	Chicago	Volek
Nov. 21	W	at Jacksonville	McNair
Nov. 28	L	at Houston	McNair
Dec. 5	L	at Indianapolis	Volek
Dec. 13	L	Kansas City	Volek
Dec. 19	L	at Oakland	Volek
Dec. 25	L	Denver	Volek
Jan. 2	W	Detroit	Volek
1/-1-1-70	O) B#	- NI - ! (O. E.)	

Volek (2-6), McNair (3-5)

## 2003 (12-4)

Date	W-L	Opponent	Starter
Sept. 7	W	Oakland	McNair
Sept. 14	L	at Indianapolis	McNair
Sept. 21	W	New Orleans	McNair

## YEAR-BY-YEAR STARTING QUARTERBACKS

Sept. 28	W	at Pittsburgh	McNair	
Oct. 5	L	at New England	McNair	
Oct. 12	W	Houston	McNair	
Oct. 19	W	at Carolina	McNair	
Oct. 26	W	at Jacksonville	McNair	
Nov. 9	W	Miami	McNair	
Nov. 16	W	Jacksonville	McNair	
Nov. 23	W	at Atlanta	McNair	
Dec. 1	L	at N.Y. Jets	McNair	
Dec. 7	L	at Indianapolis	McNair	
Dec. 14	W	Buffalo	Volek	
Dec. 21	W	at Houston	McNair	
Dec. 28	W	Tampa Bay	O'Donnell	
Wild Card				
Jan. 3	W (P)	at Baltimore	McNair	
Divisional				
Jan. 10	L (P)	at New England	McNair	
McNair (10-4, 1-1), Volek (1-0), O'Donnell (1-0)				

### 2002 (11-5)

11-J)		
W-L	Opponent	Starter
W	Philadelphia	McNair
L	at Dallas	McNair
L	Cleveland	McNair
L	at Oakland	McNair
L	Washington	McNair
W	Jacksonville	McNair
W	at Cincinnati	McNair
W	at Indianapolis	McNair
W	Houston	McNair
W	Pittsburgh	McNair
L	at Baltimore	McNair
W	at N.Y. Giants	McNair
W	Indianapolis	McNair
W	New England	McNair
W	at Jacksonville	McNair
W	at Houston	McNair
al		
W (P)	Pittsburgh	McNair
ampio	nship	
L(P)	at Oakland	McNair
(11-5,	1-1)	
	W-L W L L L W W W W W W W W W W W W W	W-L Opponent  W Philadelphia L at Dallas L Cleveland L at Oakland L Washington W Jacksonville W at Cincinnati W at Indianapolis W Houston W Pittsburgh L at Baltimore W at N.Y. Giants W Indianapolis W New England W at Jacksonville W at Houston

## 2001 (7-9)

2001 (1 3)			
Date	W-L	Opponent	Starter
Sept. 9	L	Miami	McNair
Sept. 23	L	at Jacksonville	O'Donnell
Oct. 7	L	at Baltimore	McNair
Oct. 14	W	Tampa Bay	McNair
Oct. 21	W	at Detroit	McNair
Oct. 29	L	at Pittsburgh	McNair
Nov. 4	W	Jacksonville	McNair
Nov. 12	L	Baltimore	McNair
Nov. 18	W	at Cincinnati	McNair
Nov. 25	L	Pittsburgh	McNair
Dec. 2	W	at Cleveland	McNair
Dec. 9	L	at Minnesota	McNair
Dec. 16	W	Green Bay	McNair
Dec. 22	W	at Oakland	McNair
Dec. 30	L	Cleveland	McNair
Jan. 6	L	Cincinnati	McNair

McNair (7-8), O'Donnell (0-1)

## 2000 (13-3)

W-L	Opponent	Starter
L	at Buffalo	McNair
W	Kansas City	McNair
W	at Pittsburgh	O'Donnell
W	N.Y. Giants	McNair
W	at Cincinnati	McNair
W	Jacksonville	McNair
	L W W W	L at Buffalo W Kansas City W at Pittsburgh W N.Y. Giants W at Cincinnati

Oct. 22	W	at Baltimore	McNair	
Oct. 30	W	at Washington	McNair	
Nov. 5	W	Pittsburgh	McNair	
Nov. 12	L	Baltimore	McNair	
Nov. 19	W	Cleveland	McNair	
Nov. 26	L	at Jacksonville	McNair	
Dec. 3	W	at Philadelphia	McNair	
Dec. 10	W	Cincinnati	McNair	
Dec. 17	W	at Cleveland	McNair	
Dec. 25	W	Dallas	McNair	
Divisional				
<u>Jan. 7</u>	L (P)	Baltimore	McNair	

McNair (12-3, 0-1), O'Donnell (1-0)

# 1999 (13-3) Date W-L Opponent

Date	W-L	Opponent	Starter
Sept. 12	W	Cincinnati	McNair
Sept. 19	W	Cleveland	O'Donnell
Sept. 26	W	at Jacksonville	O'Donnell
Oct. 3	L	at San Francisco	O'Donnell
Oct. 10	W	Baltimore	O'Donnell
Oct. 17	W	at New Orleans	O'Donnell
Oct. 31	W	St. Louis	McNair
Nov. 7	L	at Miami	McNair
Nov. 14	W	at Cincinnati	McNair
Nov. 21	W	Pittsburgh	McNair
Nov. 28	W	at Cleveland	McNair
Dec. 5	L	at Baltimore	McNair
Dec. 9	W	Oakland	McNair
Dec. 19	W	Atlanta	McNair
Dec. 26	W	Jacksonville	McNair
Jan. 2	W	at Pittsburgh	McNair
Wild Car			
Jan. 8	٠,	Buffalo	McNair
Division			
Jan. 16	W (P)	at Indianapolis	McNair
AFC Cha	•	•	
		at Jacksonville	McNair
Super B	owl XX	XXIV	
		St. Louis	McNair
McNair (	9-2. 3-	1). O'Donnell (4-	1)

## 1998 (8-8)

/			
Date	W-L	Opponent	Starter
Sept. 6	W	at Cincinnati	McNair
Sept. 13	L	San Diego	McNair
Sept. 20	L	at New England	McNair
Sept. 27	L	Jacksonville	McNair
Oct. 11	W	at Baltimore	McNair
Oct. 18	W	Cincinnati	McNair
Oct. 25	L	Chicago	McNair
Nov. 1	W	at Pittsburgh	McNair
Nov. 8	W	at Tampa Bay	McNair
Nov. 15	W	Pittsburgh	McNair
Nov. 22	L	N.Y. Jets	McNair
Nov. 29	L	at Seattle	McNair
Dec. 6	W	Baltimore	McNair
Dec. 13	W	at Jacksonville	McNair
Dec. 20	L	at Green Bay	McNair
Dec. 26	L	Minnesota	McNair
MoNoir /	0 0/		

McNair (8-8)

## 1997 (8-8)

Date	W-L	Opponent	Starter
Aug. 31	W	Oakland	McNair
Sept. 7	L	at Miami	McNair
Sept. 21	L	Baltimore	McNair
Sept. 28	L	at Pittsburgh	McNair
Oct. 5	L	at Seattle	McNair
Oct. 12	W	Cincinnati	McNair
Oct. 19	W	Washington	McNair
Oct. 26	W	at Arizona	McNair

L	Jacksonville	McNair
W	N.Y. Giants	McNair
L	at Jacksonville	McNair
W	Buffalo	McNair
W	at Dallas	McNair
L	at Cincinnati	McNair
L	at Baltimore	McNair
W	Pittsburgh	McNair
	W L W L L	W N.Y. Giants L at Jacksonville W Buffalo W at Dallas L at Cincinnati L at Baltimore

McNair (8-8)

## 1996 (8-8)

W-L	Opponent	Starter
L	Kansas City	Chandler
W	at Jacksonville	Chandler
W	Baltimore	Chandler
L	at Pittsburgh	Chandler
W	at Cincinnati	Chandler
W	at Atlanta	Chandler
W	Pittsburgh	Chandler
L	San Francisco	Chandler
L	at Seattle	McNair
W	at New Orleans	Chandler
L	Miami	Chandler
L	Carolina	Chandler
W	N.Y. Jets	McNair
L	Jacksonville	McNair
L	Cincinnati	Chandler
W	at Baltimore	McNair
	W W L W L L W L L L	L Kansas City W at Jacksonville W Baltimore L at Pittsburgh W at Cincinnati W at Atlanta W Pittsburgh L San Francisco L at Seattle W at New Orleans L Miami L Carolina W N.Y. Jets L Jacksonville L Cincinnati

Chandler (6-6), McNair (2-2)

### 1995 (7-9)

1000 (100)				
	Date	W-L	Opponent	Starter
	Sept. 3	W	at Jacksonville	Chandler
	Sept. 10	L	Pittsburgh	Chandler
	Sept. 17	L	Cleveland	Furrer
	Sept. 24	W	at Cincinnati	Chandler
	Oct. 1	L	Jacksonville	Chandler
	Oct. 8	L	at Minnesota	Chandler
	Oct. 22	L	at Chicago	Chandler
	Oct. 29	W	Tampa Bay	Chandler
	Nov. 5	W	at Cleveland	Chandler
	Nov. 12	L	Cincinnati	Chandler
	Nov. 19	L	at Kansas City	Chandler
	Nov. 26	W	Denver	Chandler
	Dec. 3	L	at Pittsburgh	Chandler
	Dec. 10	L	Detroit	Chandler
	Dec. 17	W	N.Y. Jets	McNair
	Dec. 24	W	Buffalo	McNair

Chandler (5-8), McNair (2-0), Furrer (0-1)

## 1994 (2-14)

Date	W-L	Opponent	Starter
Sept. 4	L	at Indianapolis	Carlson
Sept. 11	L	at Dallas	Richardson
Sept. 18	L	Buffalo	Richardson
Sept. 25	W	Cincinnati	Carlson
Oct. 3	L	at Pittsburgh	Carlson
Oct. 13	L	Cleveland	Richardson
Oct. 24	L	at Philadelphia	Carlson
Oct. 30	L	at L.A. Raiders	Tolliver
Nov. 6	L	Pittsburgh	Carlson
Nov. 13	L	at Cincinnati	Tolliver
Nov. 21	L	N.Y. Giants	Tolliver
Nov. 27	L	at Cleveland	Tolliver
Dec. 4	L	Arizona	Tolliver
Dec. 11	L	Seattle	Tolliver
Dec. 18	L	at Kansas City	Tolliver
Dec. 24	W	N.Y. Jets	Richardson
Tallivor	(0.7)	Carleon (4.4) Di	obordoon (1.2)

Tolliver (0-7), Carlson (1-4), Richardson (1-3)

1993 (12-4)

## YEAR-BY-YEAR STARTING QUARTERBACKS

Date	W-L	Opponent	Starter	
Sept. 5	L	at New Orleans	Moon	
Sept. 12	W	Kansas City	Moon	
Sept. 19	L	at San Diego	Moon	
Sept. 26	L	L.A. Rams	Moon	
Oct. 11	L	at Buffalo	Moon	
Oct. 17	W	at New England	Carlson	
Oct. 24	W	Cincinnati	Moon	
Nov. 7	W	Seattle	Moon	
Nov. 14	W	at Cincinnati	Moon	
Nov. 21	W	at Cleveland	Moon	
Nov. 28	W	Pittsburgh	Moon	
Dec. 5	W	Atlanta	Moon	
Dec. 12	W	Cleveland	Moon	
Dec. 19	W	at Pittsburgh	Moon	
Dec. 25	W	at San Francisco	Moon	
Jan. 2	W	N.Y. Jets	Carlson	
Divisional				
Jan. 16	L(P)	Kansas City	Moon	
Moon (10-4, 0-1), Carlson (2-0)				

Moon (10-4, 0-1), Carlson (2-0)

1992 (10-6)

1992 (10-0)			
Date	W-L	Opponent	Starter
Sept. 6	L	Pittsburgh	Moon
Sept. 13	W	at Indianapolis	Moon
Sept. 20	W	Kansas City	Moon
Sept. 27	W	San Diego	Moon
Oct. 11	W	at Cincinnati	Moon
Oct. 18	L	at Denver	Moon
Oct. 25	W	Cincinnati	Moon
Nov. 1	L	at Pittsburgh	Moon
Nov. 8	L	Cleveland	Moon
Nov. 15	W	at Minnesota	Moon
Nov. 22	L	at Miami	Carlson
Nov. 26	W	at Detroit	Carlson
Dec. 7	W	Chicago	Carlson
Dec. 13	L	Green Bay	Carlson
Dec. 20	W	at Cleveland	Carlson
Dec. 27	W	Buffalo	Carlson
Wild Card			
Jan. 3	L(P)	at Buffalo	Moon

Moon (6-4, 0-1), Carlson (4-2)

## 1991 (11-5)

Data	W-L	Onnonent	Stortor	
Date		Opponent	Starter	
Sept. 1	W	L.A. Raiders	Moon	
Sept. 8	W	at Cincinnati	Moon	
Sept. 16	W	Kansas City	Moon	
Sept. 22	L	at New England	Moon	
Oct. 6	W	Denver	Moon	
Oct. 13	W	at N.Y. Jets	Moon	
Oct. 20	W	at Miami	Moon	
Oct. 27	W	Cincinnati	Moon	
Nov. 3	L	at Washington	Moon	
Nov. 10	W	Dallas	Moon	
Nov. 17	W	Cleveland	Moon	
Nov. 24	L	at Pittsburgh	Moon	
Dec. 2	L	Philadelphia	Moon	
Dec. 8	W	Pittsburgh	Moon	
Dec. 15	W	at Cleveland	Moon	
Dec. 21	L	at N.Y. Giants	Moon	
Wild Card				
Dec. 29	W (P)	N.Y. Jets	Moon	
Divisional				
Jan. 4	L(P)	at Denver	Moon	
Moon (11-5, 1-1)				

## 1990 (9-7)

Date	W-L	Opponent	Starter
Sept. 9	L	at Atlanta	Moon
Sept. 16	L	at Pittsburgh	Moon

Sept. 23	W	Indianapolis	Moon	
Sept. 30	W	at San Diego	Moon	
Oct. 7	L	San Francisco	Moon	
Oct. 14	W	Cincinnati	Moon	
Oct. 21	W	New Orleans	Moon	
Oct. 28	L	N.Y. Jets	Moon	
Nov. 4	L	at L.A. Rams	Moon	
Nov. 18	W	at Cleveland	Moon	
Nov. 25	W	Buffalo	Moon	
Dec. 2	L	at Seattle	Moon	
Dec. 9	W	Cleveland	Moon	
Dec. 16	W	at Kansas City	Moon	
Dec. 23	L	at Cincinnati	Moon	
Dec. 30	W	Pittsburgh	Carlson	
Wild Card				
Jan. 6	L(P)	at Cincinnati	Carlson	
Moon (8-7), Carlson (1-0, 0-1)				

## 1989 (9-7)

Date	W-L	Opponent	Starter	
Sept. 10	L	at Minnesota	Moon	
Sept. 17	W	at San Diego	Moon	
Sept. 24	L	Buffalo	Moon	
Oct. 1	W	Miami	Moon	
Oct. 8	L	at New England	Moon	
Oct. 15	W	at Chicago	Moon	
Oct. 22	W	Pittsburgh	Moon	
Oct. 29	L	at Cleveland	Moon	
Nov. 5	W	Detroit	Moon	
Nov. 13	W	Cincinnati	Moon	
Nov. 19	W	L.A. Raiders	Moon	
Nov. 26	L	at Kansas City	Moon	
Dec. 3	W	at Pittsburgh	Moon	
Dec. 10	W	Tampa Bay	Moon	
Dec. 17	L	at Cincinnati	Moon	
Dec. 23	L	Cleveland	Moon	
Wild Card				
Dec. 31	L (P)	Pittsburgh	Moon	
Moon (9-7, 0-1)				

## 1988 (10-6)

1000 (10 0)				
Date	W-L	Opponent	Starter	
Sept. 4	W	at Indianapolis	Moon	
Sept. 11	W	L.A. Raiders	Carlson	
Sept. 18	L	at N.Y. Jets	Carlson	
Sept. 25	W	New England	Carlson	
Oct. 2	L	at Philadelphia	Carlson	
Oct. 9	W	Kansas City	Carlson	
Oct. 16	W	at Pittsburgh	Moon	
Oct. 23	L	at Cincinnati	Moon	
Oct. 30	W	Washington	Moon	
Nov. 7	W	Cleveland	Moon	
Nov. 13	L	at Seattle	Moon	
Nov. 20	W	Phoenix	Moon	
Nov. 24	W	at Dallas	Moon	
Dec. 4	L	Pittsburgh	Moon	
Dec. 11	W	Cincinnati	Moon	
Dec. 18	L	at Cleveland	Moon	
Wild Card				
Dec. 24	W (P)	at Cleveland	Moon	
Divisional				
<u>Jan. 1</u>	L(P)	at Buffalo	Moon	
Moon (7-4, 1-1), Carlson (3-2)				

1987 (9-6)

Date	W-L	Opponent	Starter
Sept. 13	W	L.A. Rams	Moon
Sept. 20	L	at Buffalo	Moon
Oct. 4	W	at Denver	Pease

Oct. 11	W	at Cleveland	Pease		
Oct. 18	L	New England	Pease		
Oct. 25	W	Atlanta	Moon		
Nov. 1	W	at Cincinnati	Moon		
Nov. 8	L	at San Francisco	Moon		
Nov. 15	W	at Pittsburgh	Moon		
Nov. 22	L	Cleveland	Moon		
Nov. 29	L	at Indianapolis	Moon		
Dec. 6	W	San Diego	Moon		
Dec. 13	L	at New Orleans	Moon		
Dec. 20	W	Pittsburgh	Moon		
Dec. 27	W	Cincinnati	Moon		
Wild Ca	ırd				
Jan. 3	W (P)	Seattle	Moon		
Divisional					
Jan. 10	L (P)	at Denver	Moon		
Moon (7-5, 1-1), Pease (2-1)					

## 1986 (5-11)

Date	W-L	Opponent	Starter
Sept. 7	W	at Green Bay	Moon
Sept. 14	L	Cleveland	Moon
Sept. 21	L	at Kansas City	Moon
Sept. 28	L	Pittsburgh	Moon
Oct. 5	L	at Detroit	Moon
Oct. 12	L	Chicago	Moon
Oct. 19	L	at Cincinnati	Moon
Oct. 26	L	L.A. Raiders	Moon
Nov. 2	L	at Miami	Moon
Nov. 9	W	Cincinnati	Moon
Nov. 16	L	at Pittsburgh	Moon
Nov. 23	W	Indianapolis	Moon
Nov. 30	L	at Cleveland	Moon
Dec. 7	L	at San Diego	Luck
Dec. 14	W	Minnesota	Moon
Dec. 21	W	Buffalo	Moon

Moon (5-10), Luck (0-1)

# 1985 (5-11)

Date	W-L	Opponent	Starter	
Sept. 8	W	Miami	Moon	
Sept. 15	L	at Washington	Moon	
Sept. 22	L	at Pittsburgh	Moon	
Sept. 29	L	Dallas	Moon	
Oct. 6	L	at Denver	Moon	
Oct. 13	L	Cleveland	Moon	
Oct. 20	W	Cincinnati	Moon	
Oct. 27	W	at St. Louis	Moon	
Nov. 3	W	Kansas City	Moon	
Nov. 10	L	at Buffalo	Moon	
Nov. 17	L	Pittsburgh	Moon	
Nov. 24	W	San Diego	Luck	
Dec. 1	L	at Cincinnati	Luck	
Dec. 8	L	N.Y. Giants	Moon	
Dec. 15	L	at Cleveland	Moon	
Dec. 22	L	at Indianapolis	Moon	
Moon (4	40\ I	uok (4.4)		

Moon (4-10), Luck (1-1)

## 1984 (3-13)

.00 : (0 :0)					
Date	W-L	Opponent	Starter		
Sept. 2	L	L.A. Raiders	Moon		
Sept. 9	L	Indianapolis	Moon		
Sept. 16	L	at San Diego	Moon		
Sept. 23	L	at Atlanta	Moon		
Sept. 30	L	New Orleans	Moon		
Oct. 7	L	at Cincinnati	Moon		
Oct. 14	L	at Miami	Moon		
Oct. 21	L	San Francisco	Moon		
Oct. 28	L	Cincinnati	Moon		

## YEAR-BY-YEAR STARTING QUARTERBACKS

Nov. 4	L	at Pittsburgh	Moon
Nov. 11	W	at Kansas City	Moon
Nov. 18	W	N.Y. Jets	Moon
Nov. 25	L	at Cleveland	Moon
Dec. 2	W	Pittsburgh	Moon
Dec. 9	L	at L.A. Rams	Moon
Dec. 16	L	Cleveland	Moon

Moon (3-13)

## 1983 (2-14)

Date	W-L	Opponent	Starter
Sept. 4	L	Green Bay	Manning
Sept. 11	L	at L.A. Raiders	Manning
Sept. 18	L	Pittsburgh	Manning
Sept. 25	L	at Buffalo	Nielsen
Oct. 2	L	at Pittsburgh	Nielsen
Oct. 9	L	Denver	Nielsen
Oct. 16	L	at Minnesota	Nielsen
Oct. 23	L	Kansas City	Nielsen
Oct. 30	L	at Cleveland	Nielsen
Nov. 6	L	Cincinnati	Nielsen
Nov. 13	W	Detroit	Luck
Nov. 20	L	at Cincinnati	Luck
Nov. 27	L	at Tampa Bay	Luck
Dec. 4	L	Miami	Luck
Dec. 11	W	Cleveland	Luck
Dec. 18	L	at Baltimore	Luck

Nielsen (0-7), Luck (2-4), Manning (0-3)

### 1982 (1-8)

	,		
Date	W-L	Opponent	Starter
Sept. 12	L	at Cincinnati	Nielsen
Sept. 19	W	Seattle	Nielsen
Nov. 21	L	Pittsburgh	Nielsen
Nov. 28	L	at New England	Manning
Dec. 5	L	at N.Y. Giants	Manning
Dec. 13	L	Dallas	Manning
Dec. 19	L	at Philadelphia	Manning
Dec. 26	L	Cleveland	Manning
Jan. 2	L	Cincinnati	Nielsen

Nielsen (1-3), Manning (0-5)

### 1981 (7-9)

1901 (1	-9)		
Date	W-L	Opponent	Starter
Sept. 6	W	at L.A. Rams	Stabler
Sept. 13	W	at Cleveland	Stabler
Sept. 20	L	Miami	Stabler
Sept. 27	L	at N.Y. Jets	Stabler
Oct. 4	W	Cincinnati	Stabler
Oct. 11	W	Seattle	Stabler
Oct. 18	L	at New England	Stabler
Oct. 26	L	at Pittsburgh	Stabler
Nov. 1	L	at Cincinnati	Stabler
Nov. 8	W	Oakland	Reaves
Nov. 15	L	at Kansas City	Reaves
Nov. 22	L	New Orleans	Stabler
Nov. 29	L	Atlanta	Stabler
Dec. 3	W	Cleveland	Stabler
Dec. 13	L	at San Francisco	Nielsen
Dec. 20	W	Pittsburgh	Nielsen

1980 (11-5)

Date	W-L	Opponent	Starter
Sept. 7	L	at Pittsburgh	Stabler
Sept.15	W	at Cleveland	Stabler
Sept. 21	W	Baltimore	Stabler
Sept. 28	W	at Cincinnati	Stabler
Oct. 5	L	Seattle	Stabler
Oct. 12	L	at Kansas City	Stabler
Oct 19	\//	Tamna Bay	Stabler

Stabler (5-7), Reaves (1-1), Nielsen (1-1)

Oct. 26	W	Cincinnati	Stabler
Nov. 2	W	at Denver	Stabler
Nov. 10	W	New England	Stabler
Nov. 16	W	at Chicago	Stabler
Nov. 23	L	at N.Y. Jets	Stabler
Nov. 30	L	Cleveland	Stabler
Dec. 4	W	Pittsburgh	Stabler
Dec. 14	W	at Green Bay	Stabler
Dec. 21	W	Minnesota	Stabler
Wild Ca	rd		
Dec. 28	L (P)	at Oakland	Stabler
		- 41	

Stabler (11-5, 0-1)

# 1979 (11-5) Date W-I Opponent

Date	W-L	Opponent	Starter	
Sept. 2	W	at Washington	Pastorini	
Sept. 9	L	at Pittsburgh	Pastorini	
Sept. 16	W	Kansas City	Nielsen	
Sept. 23	W	at Cincinnati	Pastorini	
Sept. 30	W	Cleveland	Pastorini	
Oct. 7	L	St. Louis	Pastorini	
Oct. 14	W	at Baltimore	Pastorini	
Oct. 21	L	at Seattle	Pastorini	
Oct. 28	W	N.Y. Jets	Pastorini	
Nov. 5	W	at Miami	Pastorini	
Nov. 11	W	Oakland	Pastorini	
Nov. 18	W	Cincinnati	Pastorini	
Nov. 22	W	at Dallas	Pastorini	
Dec. 2	L	at Cleveland	Pastorini	
Dec. 10	W	Pittsburgh	Pastorini	
Dec. 16	L	Philadelphia	Pastorini	
Wild Car	rd			
Dec. 23	W (P)	Denver	Pastorini	
Division	al			
Dec. 29	W (P)	at San Diego	Nielsen	
AFC Championship				
Jan. 6		at Pittsburgh	Pastorini	
Pastorini (10-5, 1-1), Nielsen (1-0, 1-0)				

1978 (10-6)

10-0 <i>)</i>		
W-L	Opponent	Starter
L	at Atlanta	Pastorini
W	at Kansas City	Pastorini
W	San Francisco	Pastorini
L	L.A. Rams	Pastorini
W	at Cleveland	Pastorini
L	at Oakland	Pastorini
W	Buffalo	Pastorini
W	at Pittsburgh	Pastorini
L	at Cincinnati	Pastorini
W	Cleveland	Pastorini
W	at New England	Pastorini
W	Miami	Pastorini
W	Cincinnati	Pastorini
L	Pittsburgh	Pastorini
W	at New Orleans	Pastorini
L	San Diego	Pastorini
rd		
W (P)	at Miami	Pastorini
al		
W (P)	at New England	Pastorini
ampio	nship	
L(P)	at Pittsburgh	Pastorini
	W-L W W L W W W W W W L W C W W (P) ampio	W-L Opponent  L at Atlanta W at Kansas City W San Francisco L L.A. Rams W at Cleveland L at Oakland W Buffalo W at Pittsburgh L at Cincinnati W Cleveland W Miami W Cincinnati L Pittsburgh W Cincinnati L Pittsburgh W at New England W Miami W Cincinnati L Pittsburgh W at New Orleans L San Diego rd W (P) at Miami

1977 (8-6)

Pastorini (10-6, 2-1)

Date	W-L	Opponent	Starter	
Sept. 18	W	N.Y. Jets	Pastorini	
Sept. 25	W	at Green Bay	Pastorini	
Oct. 2	L	at Miami	Pastorini	
Oct. 9	W	Pittsburgh	Pastorini	
Oct 16	- 1	Cleveland	Hadl	

Oct. 23	L	at Pittsburgh	Pastorini
Oct. 30	L	at Cincinnati	Hadl
Nov. 6	W	Chicago	Pastorini
Nov. 13	L	at Oakland	Pastorini
Nov. 20	W	at Seattle	Pastorini
Nov. 27	W	Kansas City	Pastorini
Dec. 4	L	Denver	Pastorini
Dec. 11	W	at Cleveland	Pastorini
Dec. 18	W	Cincinnati	Pastorini

Pastorini (8-4), Hadl (0-2)

## 1976 (5-9)

Date	W-L	Opponent	Starter
Sept. 12	W	Tampa Bay	Pastorini
Sept. 19	W	at Buffalo	Pastorini
Sept. 26	L	Oakland	Pastorini
Oct. 3	W	at New Orleans	Pastorini
Oct. 10	W	Denver	Pastorini
Oct. 17	L	at San Diego	Pastorini
Oct. 24	L	Cincinnati	Pastorini
Nov. 1	L	at Baltimore	Pastorini
Nov. 7	L	Cleveland	Pastorini
Nov. 14	L	at Cincinnati	Hadl
Nov. 21	L	at Pittsburgh	Hadl
Nov. 28	W	Atlanta	Hadl
Dec. 5	L	at Cleveland	Hadl
Dec. 11	L	Pittsburgh	Pastorini
Destanta	: /4 0	11-11/4 0	·

Pastorini (4-6), Hadl (1-3)

# 1975 (10-4)

Date	W-L	Opponent	Starter
Sept. 21	W	at New England	Pastorini
Sept. 28	W	San Diego	Pastorini
Oct. 5	L	Cincinnati	Pastorini
Oct. 12	W	at Cleveland	Pastorini
Oct. 19	W	Washington	Pastorini
Oct. 26	W	Detroit	Pastorini
Nov. 2	W	at Kansas City	Pastorini
Nov. 9	L	at Pittsburgh	Pastorini
Nov. 16	W	Miami	Pastorini
Nov. 24	L	Pittsburgh	Pastorini
Nov. 30	L	at Cincinnati	Pastorini
Dec. 7	W	at San Francisco	Pastorini
Dec. 14	W	at Oakland	Pastorini
Dec. 21	W	Cleveland	Pastorini
		• `	

Pastorini (10-4)

## 1974 (7-7)

(-/)					
W-L	Opponent	Starter			
W	San Diego	Dickey			
L	at Cleveland	Dickey			
L	Kansas City	Dickey			
L	Pittsburgh	Dickey			
L	at Minnesota	Pastorini			
L	St. Louis	Pastorini			
W	at Cincinnati	Pastorini			
W	at N.Y. Jets	Pastorini			
W	at Buffalo	Pastorini			
W	Cincinnati	Pastorini			
L	Dallas	Pastorini			
W	at Pittsburgh	Pastorini			
L	at Denver	Pastorini			
W	Cleveland	Pastorini			
Pastorini (6-4), Dickey (1-3)					
	W-L	W-L Opponent  W San Diego L at Cleveland L Kansas City L Pittsburgh L at Minnesota L St. Louis W at Cincinnati W at N.Y. Jets W at Buffalo W Cincinnati L Dallas W at Pittsburgh L at Denver W Cleveland			

1973 (1-13)

(	v,			
Date	W-L	Opponent	Starter	
Sept. 16	L	at N.Y. Giants	Pastorini	
Sept. 23	L	at Cincinnati	Pastorini	
Sept. 30	L	Pittsburgh	Pastorini	
Oct. 7	L	L.A. Rams	Pastorini	

## YEAR-BY-YEAR STARTING QUARTERBACKS

Oct. 14	L	Denver	Pastorini
Oct. 21	L	at Cleveland	Pastorini
Oct. 28	L	at Chicago	Pastorini
Nov. 4	W	at Baltimore	Dickey
Nov. 11	L	Cleveland	Dickey
Nov. 18	L	at Kansas City	Dickey
Nov. 25	L	New England	Dickey
Dec. 2	L	Oakland	Pastorini
Dec. 9	L	at Pittsburgh	Pastorini
Dec. 16	L	Cincinnati	Pastorini

Pastorini (0-10), Dickey (1-3)

## 1972 (1-13)

Date	W-L	Opponent	Starter		
Sept. 17	L	at Denver	Pastorini		
Sept. 24	L	at Miami	Pastorini		
Oct. 1	W	N.Y. Jets	Pastorini		
Oct. 9	L	Oakland	Pastorini		
Oct. 15	L	at Pittsburgh	Pastorini		
Oct. 22	L	Cleveland	Pastorini		
Oct. 29	L	at Cincinnati	Pastorini		
Nov. 5	L	at Cleveland	Pastorini		
Nov. 12	L	Philadelphia	Pastorini		
Nov. 19	L	Green Bay	Pastorini		
Nov. 26	L	at San Diego	Pastorini		
Dec. 3	L	at Atlanta	Nix		
Dec. 10	L	Pittsburgh	Pastorini		
Dec. 17	L	Cincinnati	Nix		
Pastorini (1-11), Nix (0-2)					

## 1971 (4-9-1)

Date	W-L	Opponent	Starter
Sept. 19	L	at Cleveland	Johnson
Sept. 26	L	Kansas City	Johnson
Oct. 3	Т	New Orleans	Dickey
Oct. 10	L	at Washington	Johnson
Oct. 17	L	Detroit	Pastorini
Oct. 24	L	at Pittsburgh	Pastorini
Oct. 31	W	Cincinnati	Pastorini
Nov. 7	L	at New England	Pastorini
Nov. 14	L	at Oakland	Dickey
Nov. 21	L	at Cincinnati	Pastorini
Nov. 28	L	Cleveland	Johnson
Dec. 5	W	Pittsburgh	Pastorini
Dec. 12	W	at Buffalo	Pastorini
Dec. 19	W	San Diego	Pastorini
labnaar	(0.4)	Doctorini (4.4)	Dieles (0 4 4)

Johnson (0-4), Pastorini (4-4), Dickey (0-1-1)

## 1970 (3-10-1)

Date	W-L	Opponent	Starter
Sept. 20	W	at Pittsburgh	Johnson
Sept. 27	L	Miami	Johnson
Oct. 4	W	at Cincinnati	Johnson
Oct. 11	L	Baltimore	Johnson
Oct. 18	L	Pittsburgh	Johnson
Oct. 25	Т	at San Diego	Rhome
Nov. 1	L	at St. Louis	Rhome
Nov. 8	L	at Kansas City	Johnson
Nov. 15	L	San Francisco	Johnson
Nov. 22	L	at Cleveland	Johnson
Nov. 29	W	Denver	Johnson
Dec. 7	L	Cleveland	Johnson
Dec. 13	L	Cincinnati	Rhome
Dec. 20	L	at Dallas	Rhome
	(0 =)	DI (0.0.4)	

Johnson (3-7), Rhome (0-3-1)

## 1969 (6-6-2)

Date	W-L	Opponent	Starter
Sept.14	L	at Oakland	Beathard
Sept. 21	W	at Buffalo	Beathard
Sept. 28	W	Miami	Beathard

Oct. 5	VV	Buffalo	Beathard	
Oct. 12	L	at Kansas City	Beathard	
Oct. 20	L	at N.Y. Jets	Beathard	
Oct. 26	W	Denver	Beathard	
Nov. 2	L	at Boston	Beathard	
Nov. 9	Т	Cincinnati	Trull	
Nov. 16	Т	at Denver	Trull	
Nov. 23	W	at Miami	Beathard	
Nov. 27	L	San Diego	Beathard	
Dec. 6	L	N.Y. Jets	Trull	
Dec. 14	W	Boston	Beathard	
Playoff				
Dec. 21	L (P)	at Oakland	Beathard	
Doothor	4 /C E	0.4) Trull (0.4.2	٥١	

Beathard (6-5, 0-1), Trull (0-1-2)

## 1968 (7-7)

Date	W-L	Opponent	Starter
Sept. 9	L	Kansas City	Beathard
Sept. 14	W	at Miami	Beathard
Sept. 21	L	at San Diego	Beathard
Sept. 29	L	Oakland	Beathard
Oct. 6	L	Miami	Davis
Oct. 13	W	at Boston	Davis
Oct. 20	L	N.Y. Jets	Davis
Oct. 27	W	at Buffalo	Trull
Nov. 3	W	at Cincinnati	Trull
Nov. 10	L	at N.Y. Jets	Trull
Nov. 17	W	Denver	Beathard
Nov. 28	L	at Kansas City	Beathard
Dec. 7	W	Buffalo	Beathard
Dec. 15	W	Boston	Trull

Beathard (3-4), Trull (3-1), Davis (1-2)

## 1967 (9-4-1)

1001 (0 1 1)							
Date	W-L	Opponent	Starter				
Sept. 9	L	Kansas City	Lee				
Sept. 17	W	at Buffalo	Lee				
Sept. 24	L	at San Diego	Lee				
Oct. 1	W	Denver	Davis				
Oct. 15	Т	at N.Y. Jets	Davis				
Oct. 22	W	at Kansas City	Beathard				
Oct.29	W	Buffalo	Beathard				
Nov. 5	L	at Boston	Beathard				
Nov. 12	W	at Denver	Beathard				
Nov. 26	W	Boston	Beathard				
Dec. 3	W	Miami	Beathard				
Dec. 10	L	Oakland	Beathard				
Dec. 16	W	San Diego	Beathard				
Dec. 23	W	at Miami	Beathard				
AFL Cha	ampio	nship					
Dec. 31	L (P)	at Oakland	Beathard				

Beathard (7-2, 0-1), Lee (1-2), Davis (1-0-1)

## 1966 (3-11)

	1000 (0.11)						
Date	W-L	Opponent	Starter				
Sept. 3	W	Denver	Blanda				
Sept. 10	W	Oakland	Blanda				
Sept. 18	L	at N.Y. Jets	Blanda				
Sept. 25	L	at Buffalo	Blanda				
Oct. 2	L	at Denver	Blanda				
Oct. 16	W	N.Y. Jets	Blanda				
Oct. 23	L	Miami	Blanda				
Oct. 30	L	at Kansas City	Blanda				
Nov. 6	L	at Oakland	Trull				
Nov. 13	L	at Boston	Trull				
Nov. 20	L	Buffalo	Trull				
Dec. 4	L	San Diego	Trull				
Dec. 11	L	Boston	Humphrey				
Dec. 18	L	at Miami	Trull				
Blanda (3-5), Trull (0-5), Humphrey (0-1)							

1965 (4-10)

Date	W-L	Opponent	Starter				
Sept. 12	W	N.Y. Jets	Blanda				
Sept. 19	W	Boston	Blanda				
Sept. 26	L	at Oakland	Blanda				
Oct. 3	L	at San Diego	Blanda				
Oct. 17	L	at Denver	Blanda				
Oct. 24	W	Kansas City	Trull				
Oct. 31	W	at Buffalo	Trull				
Nov. 7	L	Oakland	Blanda				
Nov. 14	L	Denver	Blanda				
Nov. 21	L	at N.Y. Jets	Blanda				
Nov. 28	L	at Kansas City	Blanda				
Dec. 5	L	Buffalo	Blanda				
Dec. 12	L	San Diego	Trull				
Dec. 18	L	at Boston	Blanda				
Blanda (2-9), Trull (2-1)							

## 1964 (4-10)

Date	W-L	Opponent	Starter
Sept. 12	L	at San Diego	Blanda
Sept. 19	W	Oakland	Blanda
Sept. 27	W	at Denver	Blanda
Oct. 4	L	at Kansas City	Blanda
Oct. 11	L	Buffalo	Blanda
Oct. 17	L	at N.Y. Jets	Blanda
Oct. 25	L	San Diego	Blanda
Nov. 1	L	at Buffalo	Blanda
Nov. 6	L	at Boston	Blanda
Nov. 15	L	at Oakland	Blanda
Nov. 22	L	Kansas City	Trull
Nov. 29	L	Boston	Blanda
Dec. 13	W	N.Y. Jets	Blanda
Dec. 20	W	Denver	Blanda
Blanda (	4-9), 7	Γrull (0-1)	

1963 (6-8)

1300 (	, ,,		
Date	W-L	Opponent	Starter
Sept. 7	L	Oakland	Blanda
Sept. 14	W	Denver	Blanda
Sept. 22	L	at N.Y. Jets	Blanda
Sept. 28	W	Buffalo	Blanda
Oct. 6	L	Kansas City	Blanda
Oct. 13	W	Denver	Blanda
Oct. 20	W	Buffalo	Blanda
Oct. 27	W	Kansas City	Blanda
Nov. 1	L	at Boston	Blanda
Nov. 10	W	N.Y. Jets	Blanda
Dec. 1	L	at San Diego	Blanda
Dec. 8	L	Boston	Blanda
Dec. 15	L	San Diego	Lee
Dec. 22	L	at Oakland	Blanda
Rlanda (	6-7) I	00 (0-1)	

Blanda (6-7), Lee (0-1)

## 1962 (11-3)

Date	W-L	Opponent	Starter		
Sept. 9	W	at Buffalo	Blanda		
Sept. 16	L	at Boston	Blanda		
Sept. 23	W	at San Diego	Blanda		
Oct. 7	W	Buffalo	Blanda		
Oct. 14	W	N.Y. Titans	Blanda		
Oct. 21	L	at Denver	Blanda		
Oct. 28	L	Dallas	Blanda		
Nov. 4	W	at Dallas	Blanda		
Nov. 11	W	at Oakland	Blanda		
Nov. 18	W	Boston	Blanda		
Nov. 25	W	San Diego	Blanda		
Dec. 2	W	Denver	Blanda		
Dec. 9	W	Oakland	Blanda		

## YEAR-BY-YEAR STARTING QUARTERBACKS

Dec. 15	W	at N.Y. Titans	Blanda			
AFL Cha	mpio	nship				
Dec. 23	L (P)	Dallas	Blanda			
Blanda (11-3, 0-1)						

## 1961 (10-3-1)

1961 (10-3-1)						
W-L	Opponent	Starter				
W	Oakland	Blanda				
L	at San Diego	Blanda				
L	at Dallas	Blanda				
L	Buffalo	Lee				
Τ	at Boston	Lee				
W	Dallas	Lee				
W	at Buffalo	Blanda				
W	at Denver	Blanda				
W	Boston	Blanda				
W	N.Y. Titans	Blanda				
W	Denver	Blanda				
W	San Diego	Blanda				
W	at N.Y. Titans	Blanda				
W	at Oakland	Blanda				
AFL Championship						
W (P)	at San Diego	Blanda				
Blanda (9-2, 1-0), Lee (1-1-1)						
	W-L W L L T W W W W W W W W W W	W-L Ópponent  W Oakland L at San Diego L at Dallas L Buffalo T at Boston W Dallas W at Buffalo W at Denver W Boston W Denver W San Diego W at N.Y. Titans W at N.Y. Titans W at Oakland Ampionship W (P) at San Diego				

## 1960 (10-4)

Date	W-L	Opponent	Starter				
Sept. 11	W	at Oakland	Blanda				
Sept. 18	W	L.A. Chargers	Blanda				
Sept. 25	L	Oakland	Blanda				
Oct. 9	W	N.Y. Titans	Blanda				
Oct. 16	W	Dallas	Blanda				
Oct. 23	W	at N.Y. Titans	Blanda				
Oct. 30	L	at Buffalo	Blanda				
Nov. 6	W	at Denver	Blanda				
Nov. 13	L	at L.A. Chargers	Blanda				
Nov. 20	W	Denver	Lee				
Nov. 25	W	at Boston	Lee				
Dec. 4	L	at Dallas	Lee				
Dec. 11	W	Buffalo	Blanda				
Dec. 18	W	Boston	Blanda				
AFL Championship							
Jan. 1	Jan. 1 W (P) L.A. Chargers Blanda						
Blanda (8-3, 1-0), Lee (2-1)							

## **ALL-TIME ALL-PRO SELECTIONS**

### **AFL ALL-PRO**

1960 George Blanda, QB (Honorable Mention, UPI)
Billy Cannon, RB (Second Team, UPI, OF)
Mike Dukes, LB (First Team, UPI)
Don Floyd, DE (Honorable Mention, UPI)
Bill Groman, E (First Team, UPI, OF)
Charlie Hennigan, RB (Honorable Mention, UPI)
Al Jamison, T (First Team, AP, Second Team OF)
Mark Johnston, S (First Team, AP, Second Team, UPI, OF)
Rich Michael, T (First Team, UPI, OF)
Dennit Morris, LB (Second Team OF, Honorable Mention, UPI)
Jim Norton, S (Honorable Mention, UPI)
Hugh Pitts, LB (Honorable Mention, UPI)
Dave Smith, (First Team, AP, UPI, OF)
Julian Spence, CB (First Team, UPI)
Orville Trask, DT (Second Team, UPI, OF)

1961 Tony Banfield, CB (First Team, AP, UPI, OF, SN, Second Team, NY) George Blanda, QB (First Team, AP, UPI, OF, SN, NY) Billy Cannon, HB (First Team, AP, UPI, OF, SN, NY) Don Floyd, DE (First Team, OF) Bill Groman, E (First Team, AP, SN, Second Team, UPI, NY) Charlie Hennigan, E (First Team, AP, UPI, OF, SN, NY) Ed Husmann, DT (Second Team, UPI, NY)

Ed Husmann, DT (Second Team, UPI, NY)
Al Jamison, T (First Team, AP, UPI, OF, SN, NY)

Mark Johnston, S (First Team, NY)
Jim Norton, S (Second Team, UPI, NY)
Bob Schmidt, C (Second Team, OF)
Reb Telemini C (Second Team, OF)

Fred Wallner, T (Honorable Mention, UPI)

Bob Talamini, G (Second Team, OF, UPI) Charley Tolar, FB (Second Team, UPI, OF)

1962 Tony Banfield, CB, (First Team, AP, UPI, OF)

George Blanda, QB (Second Team, AP, UPI)
Doug Cline, OLB (Second Team, AP UPI)

Doug Cline, OLB (Second Team, AP UPI)

Don Floyd, DE (First Team, AP, UPI, OF)

Charlie Hennigan, E (First Team, AP, UPI, OF)

Ed Husmann, DT (First Team AP, UPI) Al Jamison, T (First Team, AP, UPI)

Jim Norton, S (First Team, UPI, Second Team, AP)

Bob Schmidt, C (Second Team, AP, UPI) Bob Talamini, G (First Team UPI, OF)

Charley Tolar, FB (Second Team, AP, UPI)

1963 Tony Banfield, CB (First Team, AP, UPI, OF, PF)

George Blanda, QB (Second Team, AP, NY)

Doug Cline, OLB (Second Team, AP, NY, UPI)

Don Floyd, DE (Second Team, NY)

Fred Glick, S (First Team, AP, UPI, OF, NEA, NY)

Charlie Hennigan, E (Second Team, NEA, NY, Honorable Mention, AP)

Ed Husmann, DT (Second Team, UPI)

Bobby Jancik, S (Second Team, NY, Honorable Mention, AP, UPI)

Rich Michael, T (Honorable Mention, UPI) Bob Schmidt, C (Second Team, UPI, NEA)

Bob Talamini, G (First Team, AP, OF, NEA, NY, Second Team, UPI)

Hogan Wharton, G (Honorable Mention, AP)

1964 Sonny Bishop, T (Second Team, UPI) Sid Blanks, T (Second Team, UPI)

Don Floyd, DE (Second Team, UPI)

Fred Glick, S (First Team, OF, Second Team, NEA)

Charlie Hennigan, E (First Team, AP, UPI, NEA, OF, NY)

Pete Jaquess, CB (Second Team, AP)

Bob Talamini, G (First Team, NEA, OF, Second Team, AP, UPI, NY)

1965 Sonny Bishop, G (Second Team, NY)
Ode Burrell, RB (Second Team, NY)

Willie Frazier, TE (First Team, AP, UPI, OF, NEA, NY)

W.K. Hicks, CB (Second Team, AP, UPI, NY)

Bob Talamini, G (First Team, AP, UPI, OF, NY)

1966 Johnny Baker, OLB (Second Team, NEA)

George Blanda, K (Second Team, NY) Walter Suggs, T (Second Team, UPI, NEA)

Bob Talamini, G (First Team, OF, Second Team, UPI, NEA, NY)

1967 Miller Farr, CB (First Team, AP, UPI, NEA, SN, FN, NY, DE) Hoyle Granger, RB (Second Team, AP, UPI, NEA)

Pat Holmes, DE (First Team, AP, UPI, NEA, FN, DE, Second Team, SN, NY)

Bobby Maples, C (Second Team, AP, UPI, NY)

Jim Norton, S (First Team, FN, DE, Second Team, AP, UPI, NY) Walter Suggs, T (First Team, SN, FN, Second Team, AP, UPI, NEA)

Bob Talamini, G (First Team, AP, UPI, NEA, SN, FN, DE) George Webster, OL (First Team, AP, UPI, NEA, SN, FN, NY, DE)

1968 Miller Farr, CB (First Team, PF, AP, UPI, NEA, SN, FN, NY, FW)

Hoyle Granger, RB (Second Team, FN) Ken Houston, S (Second Team, SN, NEA)

Alvin Reed, TE (First Team, SN, FN, NY, Second Team, AP, UPI) Walter Suggs, T (First Team, SN, Second Team, AP, UPI, NEA, FN) George Webster, OLB (First Team, PF, WA, AP, UPI, NEA, SN, FN,

NY, FW)

1969 Elvin Bethea, DE (Second Team, UPI)

Sonny Bishop, G (Second Team, SN, Honorable Mention, UPI) Garland Boyette, MLB (Honorable Mention, UPI)

Miller Farr, CB (First Team, SN, Second Team, AP, UPI, NEA, NY, SI)

Hoyle Granger, RB (Second Team, SI, Honorable Mention, UPI, PF) Ken Houston, S (First Team, NY, SI, Second Team, AP, UPI, SN, FN)

Alvin Reed, TE (First Team, SN, Second Team, AP, UPI, NEA, NY, SI, PF)

Tom Regner, G (Honorable Mention, UPI)

George Webster, OLB (First Team, WA, AP, UPI, NEA, SN, NY, SI, PF, Second Team, HF, NEA)

Walter Suggs, T (Second Team, AP, UPI, NEA, NY)

## **NFL ALL-PRO**

1970 Ken Houston, S (Second Team, NEA)

1971 Ken Houston, S (First Team, DZ, TP, FW, Second Team, WA, NEA, FN)

1972 Ken Houston, S (Second Team, WA, NEA)

1973 Elvin Bethea, DE (Second Team, NEA)

1975 Elvin Bethea, DE (First Team, FN, CP, Second Team, AP, NEA) Robert Brazile, OLB (First Team, DZ) Curley Culp, DT (First Team, AP, WA, NEA, NY, FW) Billy Johnson, KR (First Tean, FW, Second Team, FN)

1976 Robert Brazile, OLB (First Team, WA, FN, NY, Second Team, AP)

1977 Robert Brazile, OLB (First Team, NEA, Second Team, AP)
Ken Burrough, WR (Second Team, AP, NEA)
Curley Culp, DT (Second Team, NEA)
Billy Johnson, KR (First Team, AP, WA, TP, NY, FX, CP, RS, FW)

1978 Elvin Bethea, DE (Second Team, NEA)
Robert Brazile, OLB (First Team, AP, WA, NEA, CP, FW)
Earl Campbell, RB (First Team, AP, WA, NEA, CP, DZ, NY, FX, FW)
Curley Culp, DT (Second Team, AP, NEA)

1979 Elvin Bethea, DE (Second Team, AP)

Robert Brazile, OLB (First Team, AP, FW, NEA, WA) Earl Campbell, RB (First Team, AP, SN, FW, NEA, WA)

Curly Culp, DT (Second Team, AP)

Toni Fritsch, PK (First Team, AP, WA, NEA, DZ)

Leon Gray, T (First Team, AP, WA, NEA, CP, FW)

Vernon Perry, S (First Team, DZ)

Mike Reinfeldt, S (First Team, AP, WA, NEA, CP, NY, FX, FW)

1980 Gregg Bingham, ILB (First Team, FX)

Robert Brazile, OLB (First Team, WA, NEA, SN, CP, FD, FX, FW, Second Team, AP)

Earl Campbell, RB (First Team, AP, WA, NEA, SN, CP, FD, DZ, NY, FX, FW)

Leon Gray, T (First Team, AP, WA, SN, FD, FW, Second Team, NEA)

Bob Young, G (First Team, FD)

1981 Gregg Bingham, ILB (Honorable Mention, DH)

Robert Brazile, OLB (Second Team, AP, DH)

Earl Campbell, RB (First Team, CP, Second Team, DH)

Dave Casper, TE (Honorable Mention, DH)

Vernon Perry, S (First Team, CP, Honorable Mention, DH)

1982 Earl Campbell, RB (Honorable Mention, DH)
Dave Casper, TE (Honorable Mention, OA)

1983 Earl Campbell, RB (Honorable Mention, DH) Mike Munchak, G (Second Team, NEA)

1984 Mike Munchak, G (Second Team, NEA, DH)

1985 Bo Eason, S (Second Team, NEA)

Bruce Matthews, T (Honorable Mention, DH)

Mike Munchak, T (First Team, FD, Second Team, AP, NEA, DH)

1986 Bruce Matthews, T (Third Team, GN)

1987 Keith Bostic, S (First Team, NEA, FD, FI, Second Team, AP, DH)

Ray Childress, DE (Honorable Mention, DH)

Ernest Givins, WR (Honorable Mention, DH)

Warren Moon, QB (Honorable Mention, DH)

Mike Munchak, G (First Team, AP, WA, NEA, SN, FO, FD, TP, DH) Mike Rozier, RB (Honorable Mention, DH)

1988 Patrick Allen, CB (Honorable Mention, AP)

Keith Bostic, S (Honorable Mention, AP)

Ray Childress, DE (Second Team, AP, NEA, CP, FD, Honorable

### **LEGEND**

AP - Associated Press

CP - College & Pro Football Newsweekly

**DMN -** Dallas Morning News

**DB -** Dick Butkus Football Network

**DE -** Detroit News

**DH -** Don Heinrich (Pro Football Scouts)

DP - Diet Pepsi Rookie Rookie of the Year

DZ - Paul Zimmerman (N.Y. Post, 1969 -78; Sports III., 1979-present)

FD - Football Digest

FI - NFL Films

FN - Football News

FO - Gordon Forbes, USA Today

FW - Pro Football Weekly

FX - Larry Fox, N.Y. Daily News

GN - Gannett News Service

**HF** - Pro Football Hall of Fame

JT - Joe Theismann

NA - The National

NBC - NBC Sports.com

**NEA -** Newspaper Enterprise Association

NY - New York Daily News

OA - Bob Oates, L.A. Times

OF - Official AFL Team

**PF -** Pro Football Digest

PK - Peter King, Sports Illust.

RS - Pamela Robbins Scott

SI - Sports Illustrated

SN - The Sporting News

TP - Topps All-Pro Team

**UPI -** United Press International

USA - USA Today

WA - Pro Football Writers of America

Mention, DH)

Jeff Donaldson, S (Second Team, CP, Honorable Mention, AP, DH) Drew Hill, WR (First Team, DH, Honorable Mention, AP)

Bruce Matthews, G (First Team, AP, WA, SN, FD, FO, DZ, DH, FW, Second Team, NEA, CP)

Warren Moon, QB (Honorable Mention, DH)

Mike Munchak, G (First Team, WA, NEA, FO, FW, Second Team, AP)

1989 Ray Childress, DE (Second Team, AP, Honorable Mention, DH)
Bruce Matthews, G (First Team, AP, SN, DZ, FD, FI, FW, Second
Team, NEA, CP)

Greg Montgomery, P (First Team, NEA, Honorable Mention, DH) Warren Moon, QB (Honorable Mention, DH)

Mike Munchak, G (First Team, NEA, FO, Second Team, AP) Eugene Seale, ST (First Team, FW)

1990 Ray Childress, DE (First Team, WA, CP, FO, DZ, SN, DH, Second Team, AP, NEA, NA, Honorable Mention, PK)

Ernest Givins, WR (Second Team, AP, Honorable Mention, DH, PK) Drew Hill, WR (Honorable Mention, AP, DH)

Haywood Jeffires, WR (Second Team, CP, NA, Honorable Mention, DH)

Richard Johnson, CB (Second Team, CP, Honorable Mention, AP) Terry Kinard, S (Honorable Mention, AP)

Bruce Matthews, G (First Team, AP, WA, NEA, CP, FO, SN, FI, DH, FW. Second Team, PK)

Bubba McDowell, S (Honorable Mention, AP, DH)

## **ALL-TIME ALL-PRO SELECTIONS**

Greg Montgomery, P (Honorable Mention, AP, DH)

Warren Moon, QB (First Team, SN, FI, Second Team, AP, DH, Honorable Mention, FD, PK)

Mike Munchak, G (Second Team, AP, DH)

1991 Ray Childress, DT (First Team, NEA, CP, FO, FD, FI, DH, Honorable Mention, AP)

Cris Dishman, CB (First Team, AP, FO, FD, FI, DH, FW, Second Team, CP)

William Fuller, DE (Honorable Mention, AP, DH)

Haywood Jeffires, WR (First Team, AP, WA, FD, FI, Second Team,

Bruce Matthews, C (First Team, NEA, FD, FI, FW, Second Team, AP, CP)

Bubba McDowell, S (Second Team, AP, CP, DH)

Warren Moon, QB (Honorable Mention, AP, DH)

Mike Munchak, G (First Team, AP, WA, FW, CP, FD, Second

Team, NEA, Honorable Mention, DH)

Bo Orlando, S (Honorable Mention, AP)

Al Smith, MLB (First Team, WA, FW, Second Team, CP, DH, Honorable Mention, AP)

1992 Ray Childress, DT (First Team, AP, WA, NEA, CP, FO, DZ, FI, JT) Cris Dishman, S (Honorable Mention, AP)

William Fuller, DE (Honorable Mention, AP, JT)

Ernest Givins, WR (Honorable Mention, JT)

Haywood Jeffires, WR (Honorable Mention, AP, JT)

Bruce Matthews, C (First Team, AP, WA, NEA, SN, FD, JT, Second Team, CP)

Bubba McDowell, S (First Team, JT, Honorable Mention, AP)

Greg Montgomery, P (Honorable Mention, AP, JT)

Mike Munchak, G (Second Team, AP, CP, JT)

Al Smith, MLB (First Team, AP, FD, Second Team, NEA, CP, FO, Honorable Mention, JT)

Lorenzo White, RB (Honorable Mention, AP, JT)

1993 Ray Childress, DT (First Team, FO, Second Team, AP, CP, FD, Honorable Mention, JT)

Al Del Greco, K (Second Team, FD, Honorable Mention, AP)

Cris Dishman, CB (Honorable Mention, AP, JT)

Sean Jones. DE (Honorable Mention, AP, JT)

Bruce Matthews, C (First Team, WA, SN, CP, FD, FI, Second Team,

Greg Montgomery, P (First Team, AP, WA, SN, CP, FD, FI, Honorable Mention, JT)

Warren Moon, QB (Honorable Mention, AP, JT)

Mike Munchak, G (First Team, FD, FI, Second Team, AP, CP)

Bo Orlando, S (Honorable Mention, AP)

Marcus Robertson, S (First Team, AP, SN, JT, Second Team, CP) Webster Slaughter, WR (Honorable Mention, AP)

Al Smith, MLB (Honorable Mention, AP)

1994 Rich Camarillo, P (Honorable Mention, AP) Bruce Matthews, C (Honorable Mention, AP)

1995 Michael Barrow, MLB (First Team, DZ)

Blaine Bishop, S (First Team, DZ, Second Team, FD, Honorable

Darryll Lewis, CB (First Team, FD, TJ, Honorable Mention, AP) Bruce Matthews, G (Second Team, BM, Honorable Mention, AP) Mark Stepnoski, C (Honorable Mention, AP)

1996 Blaine Bishop, S (Honorable Mention, AP)

Al Del Greco, K (Honorable Mention, AP)

Cris Dishman, CB (Honorable Mention, AP)

Mel Gray, KR (Honorable Mention, AP)

Bruce Matthews, G, (First Team, DB, Second Team, AP, FD) John Henry Mills, ST (Second Team, FI)

Mark Stepnoski, C (Second Team, AP, FD)

1997 Blaine Bishop, S (Honorable Mention, AP)

Brad Hopkins, T (First Team, DZ, Honorable Mention, AP)

Bruce Matthews, G (Honorable Mention, AP)

Marcus Robertson, S (First Team, DZ, Honorable Mention, AP)

1998 Craig Hentrich, P (First Team, AP, WA, CP, SN, FD, USA) Bruce Matthews, G (First Team, AP, WA, SN, USA, Second Team,

Frank Wycheck, TE (First Team, DZ, Second Team, CP, FD)

1999 Eddie George, RB (Second Team, AP, CP, FD)

Jevon Kearse, DE (First Team, AP, DZ, CP, SN, FD, FW, WA) Bruce Matthews, G (First Team, AP, FD, FW, WA) Jon Runyan, T (Second Team, AP, FD)

2000 Blaine Bishop, S (First Team, FD, Second Team, AP)

Keith Bulluck, ST (Second Team, FD)

Eddie George, RB (First Team, AP, CP, FD, FW, WA)

Jevon Kearse, DE (First Team, FO)

Derrick Mason, KR (First Team, AP, CP, DZ, FO, FW, SN, WA, Second Team, FD)

Bruce Matthews, G (First Team, AP, FW, SN, FD, WA) Samari Rolle, CB (First Team, AP, CP, FD, FW, SN, WA)

2001 Frank Wycheck, TE (Second Team, AP)

2002 Keith Bulluck, LB (Second Team, AP)

Keith Bulluck, LB (First Team, AP, DZ, FW, WA, PK) Steve McNair, QB (Second Team, AP, FD, First Team, DZ) Craig Hentrich, P (First Team, PD)

2004 Keith Bulluck, LB (First Team, DZ)

Albert Haynesworth, DT (First Team, AP, DZ, FW, WA)

Rob Bironas, K (First Team, AP, SN, SI)

2008 Albert Haynesworth, DT (First Team, AP, SN, SI, NBC, DMN) Cortland Finnegan, CB (First Team, AP, SN, SI, NBC, DMN) Kevin Mawae, C (First Team, AP, NBC) Michael Roos, OT (First Team, AP, SN, SI, DMN)

David Stewart, OT (Second Team, AP)

2009 Tony Brown, DT (SI)

> Chris Johnson, RB (First Team, AP, SN, SI, FW/WA) Michael Roos, OT (First Team, DMN, Second Team, AP)

2010 Michael Griffin, S (Second Team, AP)

2011 Michael Roos, OT (First Team, SN)

2013 Jurrell Casey, DT (Second Team, AP)

Alterraun Verner, CB (First Team, SI, Second Team, AP)

2016 Jack Conklin, T (First Team, AP)

2017 Kevin Byard, S (First Team, AP, WA)

Brett Kern, P (First Team, SN, Second Team, AP) Taylor Lewan, T (First Team, SN)

2018 Kevin Byard, S (Second Team, WA)

Derrick Henry, RB (First Team, WA, Second Team, AP) Derrick Henry, Flex (Second Team, AP) Brett Kern, P (First Team, AP, WA, SN)

2020 Derrick Henry, RB (First Team, AP, WA, SN)

2021 Kevin Byard, S (First Team, AP, WA, SN) Jeffery Simmons, DT (Second Team, AP)

2022 Derrick Henry, RB (First Team, SN)

Jeffery Simmons, DT (First Team, SN, Second Team, AP) Ryan Stonehouse (First Team, SN, Second Team, AP)

#### **ALL-AFC**

1970 Elvin Bethea, DE (Honorable Mention, UPI)

Glen Ray Hines, T (Honorable Mention, UPI)

Ken Houston, S (First Team, FW, Second Team, UPI)

Jerry LeVias, WR (Honorable Mention, UPI)

Zeke Moore, CB (Honorable Mention, UPI)

Ron Pritchard, OLB (Second Team, UPI)

Alvin Reed, TE (First Team, UPI, FW)

Walter Suggs, T (Honorable Mention, UPI)

1971 Elvin Bethea, DE (First Team, FW, Second Team, UPI) Ken Houston, S (First Team, UPI, SN, FW) Ron Pritchard, OLB (Second Team, UPI)

1972 Elvin Bethea, DE (First Team, SN, Second Team, UPI) Ken Houston, S (Second Team, UPI)

Guy Murdock, C (All-Rookie) Mike Tilleman, DT (Honorable Mention, UPI)

1973 Gregg Bingham, LB (All-Rookie) Elvin Bethea. DE (Second Team. UPI)

John Matuszak, DT (All-Rookie)

1974 Elvin Bethea, DE (First Team, FW, TP, Second Team, UPI) Gregg Bingham, MLB (Honorable Mention, UPI) Ken Burrough, WR (Honorable Mention, UPI)

1975 Elvin Bethea, DE (First Team, NY) Robert Brazile, OLB (Second Team, UPI, All-Rookie) Curley Culp, DT (First Team, AP, UPI, SN, FW, NY, TP)

## **ALL-TIME ALL-PRO SELECTIONS**

Billy Johnson, KR (First Team, FW, TP) 1976 Elvin Bethea, DE (Honorable Mention, UPI) Robert Brazile, OLB (First Team, UPI, SN, FW, NY, TP, PB) Curley Culp, DT (First Team, SN, FW, TP, PB, Second Team, UPI) 1977 Elvin Bethea, DE (Honorable Mention, UPI) Robert Brazile, OLB (Second Team, UPI) Ken Burrough, WR (Second Team, UPI) Rob Carpenter, RB (All-Rookie) Curley Culp, DT (First Team, FW, Honorable Mention, UPI) Bill Currier, DB (All-Rookie) Billy Johnson, KR (First Team, FW, NY) George Reihner, G (All-Rookie) 1978 Elvin Bethea, DE (First Team, UPI, FW, NY, FX) Robert Brazile, OLB (First Team, UPI, SN, FW, FX, TP) Earl Campbell, RB (First Team, UPI, SN, FW, NY, FX, TP, All-Rook-Curley Culp, DT (Second Team, UPI) Greg Sampson, T (Second Team, UPI) 1979 Jesse Baker, DE (All-Rookie) Robert Brazile, OLB (First, UPI, SN, FW) Earl Campbell, RB (First Team, UPI, SN, FW, NY, FX, TP) Curley Culp, DT (Second Team, UPI) Toni Fritsch, PK (First Team, UPI, SN, FW, NY, FX, TP) Leon Gray, T (First Team, UPI, SN, FW) Carl Mauck, C (Second Team, UPI) Vernon Perry, S (All-Rookie) Mike Reinfeldt, S (First Team, UPI, SN, FW, NY, FX, TP) 1980 Gregg Bingham, ILB (First Team, FX) Robert Brazile, OLB (First Team, UPI, FW, NY, FX, TP, PB) Earl Campbell, RB (First Team, UPI, FW, NY, FX, TP, PB) Leon Grav. T (First Team. UPI, FW, TP) Carl Mauck, C (First Team, FX, Honorable Mention, UPI) Vernon Perry, S (Second Team, UPI) Mike Reinfeldt, S (Second Team, UPI) Carl Roaches, KR (All-Rookie) Greg Stemrick, CB (Second Team, UPI) 1981 Robert Brazile, OLB (First Team, TP, Second Team, UPI) Earl Campbell, RB (First Team, FX, NY, Second Team, UPI) Leon Gray, T (Second Team, UPI) Vernon Perry, S (First Team, FX) Carl Roaches, KR (First Team, FW, TP) 1982 Robert Brazile, OLB (First Team, UPI) 1983 Steve Brown, CB (All-Rookie) Bruce Matthews, T (All-Rookie) Harvey Salem, T (All-Rookie) Tim Smith, WR (First Team, FW) Brian Sochia, DT (All-Rookie) 1984 Warren Moon (All-Rookie) Mike Munchak, G (First Team, FW, Second Team, UPI) Dean Steinkuhler, T (All-Rookie) 1985 Ray Childress, DE (All-Rookie, WA) Mike Munchak, G (First Team, FN, Second Team, FN, UPI) 1986 Ray Childress, DE (First Team, FN) Ernest Givins, WR (All-Rookie, FW, WA) 1987 Keith Bostic, S (First Team, UPI, FW) Mike Munchak, G (First Team, UPI, FW, FN) Mike Rozier, RB (Second Team, UPI) 1988 Ray Childress, DE (First Team, UPI, FW) Drew Hill, WR (Second Team, UPI) Bruce Matthews, G (First Team, UPI, FW, FN) Warren Moon, QB (Second Team, UPI) Mike Munchak, G (First Team, FW, Second Team, UPI) Eugene Seale, ST (First Team, FW) 1989 Ray Childress, DE (Second Team, UPI) John Grimsley, ILB (Second Team, UPI) Bruce Matthews, G (First Team, UPI, FW, FN) Bubba McDowell, CB (All-Rookie, FW, WA) Greg Montgomery, P (First Team, UPI, FW) Warren Moon, QB (First Team, UPI, FN) Mike Munchak, G (First Team, UPI, FW)

Tony Zendejas, K (Second Team, UPI)

1990 Ray Childress, DT (First Team, FN, Second Team, UPI)

Ernest Givins, WR (First Team, UPI) Drew Hill, WR (First Team, FN, Second Team, UPI) Bruce Matthews, G (First Team, UPI, FW, FN) Warren Moon, QB (First Team, UPI, FW, FN) Mike Munchak, G (First Team, FN, Second Team, UPI) 1991 Ray Childress, DT (First Team, UPI, FW) Cris Dishman, CB (First Team, UPI, FW, FN) John Flannery, G/C (All-Rookie, FW, WA) William Fuller, DE (First Team, UPI, FW, FN) Haywood Jeffires, WR (First Team, UPI, FW, FN) Bruce Matthews. C (First Team. FW) Mike Munchak, G (First Team, UPI, FW, FN) Al Smith, (First Team, UPI, FW, FN) 1992 Ray Childress, DT (First Team, FW) Haywood Jeffires, WR (First Team, UPI, FW, FN) Bruce Matthews, C (First Team, UPI, FW, FN) Greg Montgomery, P (First Team, UPI) Mike Munchak, G (First Team, UPI, FW, FN) Eddie Robinson, LB (All-Rookie, FW, WA) Al Smith, MLB (First Team, FW, FN) 1993 Ray Childress, DT (First Team, UPI, FW, FN) Brad Hopkins, T (All-Rookie, FW, WA) Bruce Matthews, C (First Team, UPI, FW, FN) Greg Montgomery, P (First Team, UPI, FW, FN) Mike Munchak, G (First Team, UPI, FW, FN) 1995 Blaine Bishop, S (First Team, UPI, FW, FN) Darryll Lewis, CB (First Team, FN, Second Team, UPI) Bruce Matthews, G (First Team, UPI, FW, FN) Marcus Robertson, S (First Team, UPI, FW) Chris Sanders, WR (All-Rookie, FW, WA) Gary Walker, DT (All-Rookie, FW, WA) 1996 Blaine Bishop, S (Second Team, UPI) Al Del Greco, K (Second Team, UPI) Eddie George, RB (Second Team, UPI, All-Rookie, FW, WA) Bruce Matthews, G (First Team, UPI, FW, FN) John Henry Mills, ST (First Team, FW) Mark Stepnoski, C (Second Team, UPI) 1997 Kenny Holmes, DE (All-Rookie, FW, WA) Bruce Matthews, G (First Team, FW, FN) 1998 Craig Hentrich, P (First Team, FW, FN) Kevin Long, C (All-Rookie, FW, WA) Bruce Matthews, G (First Team, FW, FN) 1999 Eddie George, RB (First Team, FW) Jevon Kearse, DE (First Team, FW, FN, All-Rookie, FW, WA) Bruce Matthews, G (First Team, FW, FN) John Thornton, DT (All-Rookie, FW, WA) 2000 Blaine Bishop, S (First Team, FN) Eddie George, RB (First Team, FN, FW) Brad Hopkins, T (First Team, FW) Derrick Mason, KR (First Team, FN, FW), PR (First Team, FW) Bruce Matthews, G (First Team, FN, FW) Samari Rolle, CB (First Team, FW, FN) 2002 Jeff Fisher (Coach of the Year, FD) Steve McNair, QB (First Team, SI) (3rd in MVP voting, AP) Carlos Hall, DE (All-Rookie, FW, WA) Keith Bulluck, LB (First Team, FW, FD) (Second Team All-Pro, AP) Lance Schulters, S (First Team, FW) Kevin Carter, DE (Second Team, FD) 2003 Keith Bulluck, LB (First Team, FW) Craig Hentrich, P (First Team, FW) Jacob Bell, G (All-Rookie, FW, WA) 2005 Pacman Jones, CB/PR/KR (All-Rookie, CP, FW, WA) 2006 Vince Young, QB (All-Rookie, PF, WA) 2007 Kevin Mawae, C (First Team, PK) 2008 Cortland Finnegan, CB (First Team, WA) Chris Johnson, RB (First Team, WA, All-Rookie, FW, WA, SN) Kevin Mawae, C (First Team, WA) 2009 Chris Johnson, RB (First Team, WA) 2010 Marc Mariani, PR/KR (All-Rookie, FW, WA, SN) 2013 Jurrell Casey, DT (First Team, WA) 2016 DeMarco Murray, RB (First Team, WA)

2017 Kevin Byard, S (First Team, WA)

## **ALL-TIME ALL-PRO SELECTIONS**

Brett Kern, P (First Team, WA)

2018 Derrick Henry, RB (First Team, WA)
Brett Kern, P (First Team, WA)
Taylor Lewan, T (First Team, WA)

2019 Derrick Henry, RB (First Team, WA)
Brett Kern, P (First Team, WA)

2020 Derrick Henry, RB (First Team, WA)

2021 Kevin Byard, S (First Team, WA)

## **ALL-TIME HONORS**

(Numb	er of individual Pro Bowls selected in	1968	George Webster, LB (1) Sonny Bishop, G (1)		Leon Gray, T (2) Carl Roaches, KR (1)
parent	16313)	1300	Garland Boyette, MLB (1)	1982	Robert Brazile, OLB (7)
	AFL ALL-STARS		Miller Farr, CB (2)	1983	Earl Campbell, RB (5)
			Hoyle Granger, RB (2)	1984	Mike Munchak, G (1)
1961	Tony Banfield, CB (1)		Glen Ray Hines, T (1)	1985	Mike Munchak, G (2)
	George Blanda, QB (1)		Pat Holmes, DE (2)	1987	Keith Bostic, S (1)
	Billy Cannon, HB (1)		Bobby Maples, C (1)	1007	Mike Munchak, G (3)
	Don Floyd, DE (1)		Alvin Reed, TE (1)		Mike Rozier, RB (1)
	Charlie Hennigan, E (1)		Walter Suggs, T (2)	1988	Keith Bostic, S (2)
	Ed Husmann, DT (1)		George Webster, LB (2)	1000	Ray Childress, DE (1)
	Al Jamison, T (1)	1969	Jim Beirne, WR (1)		John Grimsley, ILB (1)
	Mark Johnston, S (1)	1000	Elvin Bethea, DE (1)		Drew Hill, WR (1)
	Bob McLeod, E (1)		Garland Boyette, MLB (2)		Bruce Matthews, G (1)
	Dennit Morris, LB (1)		Miller Farr, CB (3)		Warren Moon, QB (1)
	Bob Schmidt, C (1)		Glen Ray Hines, T (2)		Mike Munchak, G (4)
4000	Charley Tolar, FB (1)		Ken Houston, S (2)		Mike Rozier, RB (2)
1962	Tony Banfield, CB (2)		Jerry LeVias, WR (1)	1989	Bruce Matthews, G (2)
	George Blanda, QB (2)		Zeke Moore, CB (1)	1000	Warren Moon, QB (2)
	Willard Dewveall, E (1)		Alvin Reed, TE (2)		Mike Munchak, G (5)
	Don Floyd, DE (2)		George Webster, LB (3)	1990	Ray Childress, DT (2)
	Fred Glick, S (1)		000.g0 1102010., <u>12</u> (0)	1000	Ernest Givins, WR (1)
	Charlie Hennigan, E (2)	AEC I	PRO BOWL		Drew Hill, WR (2)
	Ed Husmann, DT (2)	1			Bruce Matthews, G (3)
	Al Jamison, T (2)	1970	Ken Houston, S (3)		Warren Moon, QB (3)
	Rich Michael, T (1)	1971	Zeke Moore, CB (2)		Mike Munchak, G (6)
	Jim Norton, S (1) Bob Schmidt, C (2)	1971	Elvin Bethea, DE (2) Ken Houston, S (4)	1991	Ray Childress, DT (3)
	Bob Talamini, G (1)	1972	Elvin Bethea, DE (3)	1001	Cris Dishman, CB (1)
	Charley Tolar, FB (2)	1912	Ken Houston, S (5)		William Fuller, DE (1)
1963	Tony Banfield, CB (3)	1973	Elvin Bethea, DE (4)		Haywood Jeffires, WR (1)
1303	George Blanda, QB (3)	1974	Elvin Bethea, DE (4)		Bruce Matthews, C (4)
	Fred Glick, S (2)	1975	Elvin Bethea, DE (6)		Warren Moon, QB (4)
	Charlie Hennigan, E (3)	1373	Ken Burrough, WR (1)		Mike Munchak, G (7)
	Ed Husmann, DT (3)		Curley Culp, DT (1)		Al Smith, MLB (1)
	Rich Michael, T (2)		Billy Johnson, KR (1)	1992	Ray Childress, DT (4)
	Jim Norton, S (2)		Dan Pastorini, QB (1)		Curtis Duncan, WR (1)
	Bob Schmidt, C (3)	1976	Robert Brazile, OLB (1)		Ernest Givins, WR (2)
	Bob Talamini, G (2)	10.0	Curley Culp, DT (2)		Haywood Jeffires, WR (2)
1964	Sid Blanks, RB (1)	1977	Robert Brazile, OLB (2)		Bruce Matthews, C (5)
	Don Floyd, DE (3)		Ken Burrough, WR (2)		Warren Moon, QB (5)
	Fred Glick, S (3)		Curley Culp, DT (3)		Mike Munchak, G (8)
	Charlie Hennigan, E (4)		Billy Johnson, KR (2)		Al Smith, MLB (2)
	Pete Jaquess, CB (1)	1978	Elvin Bethea, DE (7)		Lorenzo White, RB (1)
	Bob Talamini, G (3)		Robert Brazile, OLB (3)	1993	Ray Childress, DT (5)
1965	Ode Burrell, RB (2)		Earl Campbell, RB (1)		Haywood Jeffires, WR (3)
	Willie Frazier, TE (1)		Curley Culp, DT (4)		Sean Jones, DE (1)
	Charlie Hennigan, É (5)	1979	Elvin Bethea, DE (8)		Bruce Matthews, C (6)
	Bob Talamini, G (4)		Robert Brazile, OLB (4)		Greg Montgomery, P (1)
1966	Charles Frazier, E (1)		Earl Campbell, RB (2)		Warren Moon, QB (6)
	W.K. Hicks, CB (1)		Toni Fritsch, K (1)		Mike Munchak, G (9)
	Bob Talamini, G (5)		Leon Gray, T (1)		Webster Slaughter, WR (2,1)
1967	Woody Campbell, RB (1)		Mike Reinfeldt, S (1)	1994	Bruce Matthews, C (7)
	Miller Farr, CB (1)	1980	Robert Brazile, OLB (5)	1995	Blaine Bishop, S (1)
	Hoyle Granger, RB (1)		Dave Casper, TE (1)		Darryll Lewis, CB (1)
	Pat Holmes, DE (1)		Earl Campbell. RB (3)		Bruce Matthews, C (8)
	Jim Norton, S (3)		Greg Stemrick, CB (1)		Mark Stepnoski, C (4, 1)
	Walter Suggs, T (1)	1981	Robert Brazile, OLB (6)	1996	Blaine Bishop, S (2)
	Bob Talamini, G (6)		Earl Campbell, RB (4)		Bruce Matthews, G (9)
	•	1		I .	John Henry Mills, ST (1)

John Henry Mills, ST (1)

# **ALL-TIME HONORS**

	Mark Stepnoski, C (5, 2)	<b>2020</b> WR A.J. Brown (1)	NFL OFFENSIVE ROOKIE OF YEAR
1997	Blaine Bishop, S (3)	RB Derrick Henry (2)	1978 Earl Campbell, RB (FW)
	Eddie George, RB (1)	<b>2021</b> S Kevin Byard (2)	, , , ,
	Bruce Matthews, G (10)	OLB Harold Landry III (1)	
4000			2006 Vince Young, QB (AP, PF, WA)
1998	Eddie George, RB (2)	G Rodger Saffold III (1)	
	Craig Hentrich, P (1)	DT Jeffery Simmons (1)	NFL DEFENSIVE ROOKIE OF YEAR
	Bruce Matthews, G (11)	2022 RB Derrick Henry (3)	1975 Robert Brazile, LB (AP)
	Frank Wycheck, TE (1)	C Ben Jones (1)	1979 Jesse Baker, DT (FW)
1999	Eddie George, RB (3)	DT Jeffery Simmons (2)	<b>1999</b> Jevon Kearse, DE (AP, FN, FW, CP, FD)
	Jevon Kearse, DE (1)	LS Morgan Cox (4, 1)	1999 00001110ai3c, DE (Ai , 114, 1 44, 01 , 1 D)
	Frank Wycheck, TE (2)		450 0/ 4750 05 7540
	Bruce Matthews, G (12)	ASSOCIATED PRESS NFL MVP	AFC PLAYER OF YEAR
2000	Blaine Bishop, S (4)		1978 Earl Campbell, RB (SN, NY)
	Eddie George, RB (4)	1979 Earl Campbell, RB	2000 Eddie George, RB (FN)
	Brad Hopkins, T (1)	2003 Steve McNair, QB	
	Jevon Kearse, DE (2)		AFC OFFENSIVE PLAYER OF YEAR
		ASSOCIATED PRESS COMEBACK	1978 Earl Campbell, RB (UPI, KC)
	Derrick Mason, KR (1)	PLAYER OF THE YEAR	
	Bruce Matthews, G (13)	2019 Ryan Tannehill, QB	1990 Warren Moon, QB (UPI)
	Steve McNair, QB (1)	2019 Ryan familieniii, QD	
	Samari Rolle, CB (1)		AFC DEFENSIVE PLAYER OF YEAR
	Frank Wycheck, TE (3)	ASSOCIATED PRESS COACH OF	1975 Robert Brazile, LB (SN)
2001	Bruce Matthews, G (14)	THE YEAR	1979 Jesse Baker, DT (FW)
	Jevon Kearse, DE (3)	2021 Mike Vrabel	Mike Reinfeldt, S (KC)
2002	Kevin Carter, DE (2, 1)	TOTAL IVIING VIGDOI	
2003	Steve McNair, QB (2)	DDO FOOTDALL WOITEDS 40000	DIET DEDOL BOOVIE OF VEAR
	Keith Bulluck, LB (1)	PRO FOOTBALL WRITERS ASSOCI-	DIET PEPSI ROOKIE OF YEAR
	Brad Hopkins, OT (2)	ATION COACH OF THE YEAR	2006 Vince Young, QB
	Craig Hentrich, P (2)	2021 Mike Vrabel	
	Derrick Mason, WR (2)		ED BLOCK COURAGE AWARD
2005	Steve McNair, QB (3)	BERT BELL TROPHY	(nominee from each NFL team for courage in
2003	. ,		battling injuries)
2006	Kyle Vanden Bosch, DE (1)	(NFL Most Valuable Player presented by Phila-	1984 Bob Hamm
2006	Vince Young, QB (1)	delphia Maxwell Club)	1985 Pat Howell
2007	Rob Bironas, K (1)	1979 Earl Campbell, RB	1986 Dean Steinkuhler
	Albert Haynesworth, DT (1)		1987 Kent Hill
	Kyle Vanden Bosch, DE (2)	BERT BELL ROOKIE OF YEAR	1988 Alonzo Highsmith
2008	Cortland Finnegan, CB (1)	(NFL Rookie Most Valuable Player presented by	1989 Doug Smith
	Albert Haynesworth, DT (2)	Philadelphia Maxwell Club)	1990 Mike Munchak
	Kevin Mawae, C (7, 1)	1996 Eddie George, RB	1991 Bubba McDowell
	Chris Hope, S (1)	<u> </u>	
	Chris Johnson, RB (1)	AFL PLAYER OF YEAR	1992 Warren Moon
	Michael Roos, OT (1)	1961 George Blanda, QB (UPI, SN)	1993 Curtis Duncan
	Kerry Collins, QB (2, 1)	1967 George Blanda, QB (SN)	1994 Marcus Robertson
	Michael Griffin, S (1)	1967 George Blanda, QB (SN)	1995 Barron Wortham
2009	Chris Johnson, RB (2)		1996 Blaine Bishop
	Kevin Mawae, C (8, 2)	AFL DEFENSIVE ROOKIE OF YEAR	1997 Bruce Matthews
	Kyle Vanden Bosch, DE (3)	1967 George Webster, LB (SN)	1998 Steve Jackson
	Vince Young, QB (2)		1999 Steve McNair
2010	Jason Babin, DE (1)	NFL PLAYER OF THE YEAR	2000 Kenny Holmes
•	Michael Griffin, S (2)	1978 Earl Campbell, RB (NEA, WA, FD, NY)	2001 Kevin Dyson
	Chris Johnson, RB (3)	1979 Earl Campbell, RB (NEA, WA, FB, NT)	2002 Eddie George
	. ,	• • • • • • • • • • • • • • • • • • • •	2003 Kevin Carter
2042	Marc Mariani, KR/PR (1)		2004 Keith Bulluck
2013	Alterraun Verner, CB (1)	2003 Steve McNair, QB (DZ)	2005 Tank Williams
2015	Jurrell Casey, DT (1)		2006 Brandon Jones
0010	Delanie Walker, TE (1)	NFL OFFENSIVE PLAYER OF YEAR	2007 David Thornton
2016	DT Jurrell Casey (2)	1978 Earl Campbell, RB (AP)	2008 Chris Hope
	T Taylor Lewan (1)	1979 Earl Campbell, RB (AP, FW)	2009 Kevin Mawae
	RB DeMarco Murray (3, 1)	1980 Earl Campbell, RB (AP)	2010 Will Witherspoon
	OLB Brian Orakpo (4, 1)	1990 Warren Moon, QB (AP)	·
	TE Delanie Walker (2)	2009 Chris Johnson, RB (AP)	S .
2017	S Kevin Byard (1)	2020 Derrick Henry, RB (AP)	2012 Kenny Britt
	DT Jurrell Casey (3)	<b>3</b> /	2013 David Stewart
	P Brett Kern (1)	NFL DEFENSIVE PLAYER OF YEAR	2014 Michael Griffin
	T Taylor Lewan (2)		2015 Craig Stevens
	ST Brynden Trawick (1)	1975 Curley Culp, DT (NEA)	2016 Jason McCourty
	TE Delanie Walker (3)	<b>1979</b> Jesse Baker, DT (FW)	<b>2017</b> Karl Klug
2018	DT Jurrell Casey (4)		2018 Jack Conklin
	P Brett Kern (2)	NFL ROOKIE OF YEAR	2019 Jonnu Smith
	T Taylor Lewan (3)	1978 Earl Campbell, RB (AP)	2020 Jeffery Simmons
2019	DT Jurrell Casey (5)	<b>1979</b> Jesse Baker, DT (FW)	2021 Nick Westbrook-Ikhine
_0.0	RB Derrick Henry (1)	1996 Eddie George, RB (SN, FW, SI)	2022 Robert Woods
	P Brett Kern (3)	2006 Vince Young, QB (SI, DP)	
	QB Ryan Tannehill (1)	<u> </u>	
	Control in (1)	l l	

## **ALL-TIME HONORS**

			0 1 0 1 0 0 W 1 10		(450.0%
	S MAN OF THE YEAR	1992	Cody Carlson, QB, Week 13 (AFC Offensive)	2001	(AFC Offensive) Joe Nedney, K, Week 5
	e from each NFL team for Walter Payton n of the Year)		Lorenzo White, RB, Week 16	2001	(AFC Special Teams)
1996	Marcus Robertson		(AFC Offensive)		Joe Nedney, K, Week 6
1997	Al Del Greco		Ray Childress, DT, Week 17		(AFC Special Teams)
1998	Al Del Greco	4000	(AFC Defensive)		Steve McNair, QB, Week 8
1999	Chris Sanders	1993	Marcus Robertson, S, Week 2 (AFC Defensive)		(AFC Offensive)  Derrick Mason, WR, Week 10
2000 2001	Kenny Holmes Jason Fisk		Greg Montgomery, P, Week 7		(AFC Special Teams)
2002	Kevin Carter		(AFC Special Teams)		Steve McNair, QB, Week 12
2003	Kevin Carter		Warren Moon, QB, Week 8		(AFC Offensive)
2004	Kevin Carter		(AFC Offensive)	2002	Carlos Hall, DE, Week 1
2005	Steve McNair		Gary Brown, RB, Week 11		(AFC Defensive)
2006	Keith Bulluck		(AFC Offensive) Marcus Robertson, S, Week 12		Steve McNair, QB, Week 9 (AFC Offensive)
2007 2008	Keith Bulluck David Thornton		(AFC Defensive)		Frank Wycheck, TE, Divisional
2009	Kyle Vanden Bosch		William Fuller, DE, Week 13		(NFL Offensive)
2010	Cortland Finnegan		(AFC Defensive)	2003	Craig Hentrich, P, Week 1
2011	Cortland Finnegan		Steve Jackson, CB, Week 14		(AFC Special Teams)
2012	Jared Cook		(AFC Defensive)		Rocky Boiman, LB, Week 4
2013	Delanie Walker		Gary Brown, RB, Week 16 (AFC Offensive)		(AFC Defensive) Jevon Kearse, DE, Week 7
2014 2015	Jason McCourty Delanie Walker		Blaine Bishop, S, Week 17		(AFC Defensive)
2016	Jurrell Casey		(AFC Defensive)		Justin McCareins, WR, Week 12
2017	Wesley Woodyard		Ray Childress, DT, Week 18		(AFC Special Teams)
2018	Jurrell Casey		(AFC Defensive)		Craig Hentrich, P, Week 16
2019	Ben Jones	1995	Chris Chandler, QB, Week 4		(AFC Special Teams)
2020	Kevin Byard		(AFC Offensive)  John Henry Mills, LB, Week 4		Gary Anderson, K, Week 17 (AFC Special Teams)
2021 2022	Derrick Henry Derrick Henry		(AFC Special Teams)		Gary Anderson, K, Wild Card
2022	Defrick Herity		Cris Dishman, CB, Week 9		(AFC Special Teams)
NFL P	LAYER OF WEEK		(AFC Defensive)	2004	Chris Brown, RB, Week 5
1984	Larry Moriarty, RB, Week 11	1996	Eddie George, RB, Week 2		(AFC Offensive)
	(AFC Offensive)		(AFC Offensive)	2005	Pacman Jones, CB, Week 14
1985	Steve Brown, CB, Week 1		Mel Gray, KR, Week 6 (AFC Defensive)	2006	(AFC Special Teams) Vince Young, QB, Week 16
	(AFC Defensive)	1997	Eddie George, RB, Week 1	2000	(AFC Offensive)
	Bo Eason, S, Week 12 (AFC Defensive)		(AFC Offensive)		Casey Cramer, TE, Week 6
1987	Eugene Seale, LB, Week 4		M. Robertson, FS, Week 14		(AFC Special Teams)
	(AFC Defensive)	4000	(AFC Defensive)		Rob Bironas, K, Week 13
1988	Ray Childress, DT, Week 1	1998	Blaine Bishop, SS, Week 6	2007	(AFC Special Teams)
	(AFC Defensive)		(AFC Defensive) Mike Archie, RB, Week 7	2007	Chris Brown, RB, Week 1 (AFC Offensive)
	Allen Pinkett, RB, Week 4		(AFC Special Teams)		Keith Bulluck, LB, Week 3
	(AFC Offensive)  Drew Hill, WR, Week 9		Eddie George, RB, Week 10		(AFC Defensive)
	(AFC Offensive)		(AFC Offensive)		Kyle Vanden Bosch, DE, Week 16
1989	Warren Moon, QB, Week 6		Craig Hentrich, P, Week 10		(AFC Defensive)
	(AFC Offensive)	1999	(AFC Special Teams)  Al Del Greco, K, Divisional		Rob Bironas, K, Week 7 (AFC Special Teams)
1990	Warren Moon, QB, Week 6	1999	(AFC Special Teams)		Rob Bironas, K, Week 17
	(AFC Offensive)		Steve McNair, QB, Week 8, 16,		(AFC Special Teams)
	Johnny Meads, LB, Week 7 (AFC Defensive)		AFC Champ.	2008	Cortland Finnegan, Week 1
	Warren Moon, QB, Week 11		(AFC Offensive)		(AFC Defensive)
	(AFC Offensive)		Derrick Mason, WR/KR,		Keith Bulluck, LB, Week 2
	Lorenzo White, RB, Week 12		Week 12, AFC Champ. (AFC Special Teams)		(AFC Special Teams)  Craig Hentrich, P, Week 10
	(AFC Offensive)		Eddie Robinson, LB, Week 14		(AFC Special Teams)
	Warren Moon, QB, Week 15		(AFC Defensive)		Chris Hope, S, Week 8
	(AFC Offensive) Cody Carlson, QB, Week 17		Kevin Dyson, Frank Wycheck,		(AFC Defensive)
	(AFC Offensive)		Wild Card	2009	Chris Johnson, RB, Week 8
1991	Lamar Lathon, LB, Week 2	2000	(AFC Special Teams)		(AFC Offensive)
	(AFC Defensive)	2000	Derrick Mason, KR/PR, Week 4 (AFC Special Teams)		Vince Young, QB, Week 12 (AFC Offensive)
	Ernest Givins, WR, Week 6		Randall Godfrey, LB, Week 8, 17		Keith Bulluck, LB, Week 14
	(AFC Ofensive) Haywood Jeffires, WR, Week 7		(AFC Defensive)		(AFC Defensive)
	(AFC Offensive)		Samari Rolle, CB, Week 9	2010	Chris Johnson, RB, Week 5
	Warren Moon, QB, Week 12		(AFC Defensive)		(AFC Offensive)
	(AFC Offensive)		Al Del Greco, K, Week 14		Marc Mariani, KR/PR, Week 11
	Ray Childress, DT, Week 15		(AFC Special Teams) Eddie Robinson, LB, Week 14	2011	(AFC Special Teams)  Marc Mariani, KR/PR, Week 10
	(AFC Defensive)		(AFC Defensive)	2011	(AFC Special Teams)
	William Fuller, DE, Week 16 (AFC Defensive)		Eddie George, RB, Week 16		Chris Johnson, RB, Week 12
	(A. O Dololisive)	•		•	

# **ALL-TIME HONORS**

			REE TITLE HOROKS		
	(AFC Offensive)	I	(AFC Offensive)	ı	Derrick Henry, RB, Week 11
	Colin McCarthy, LB, Week 13	1993	Gary Brown, RB, November		Derrick Henry, RB, Week 12
	(AFC Defensive)		(AFC Offensive)		Derrick Henry, RB, Week 14
2012	Darius Reynaud, KR/PR, Week 3		Al Del Greco, K, November		Derrick Henry, RB, Week 15
	(AFC Special Teams)		(AFC Special Teams)	2021	Derrick Henry, RB, Week 2
	Chris Johnson, RB, Week 7		Cris Dishman, CB, December		Derrick Henry, RB, Week 3
	(AFC Offensive)		(AFC Defensive)		Derrick Henry, RB, Week 5
	Darius Reynaud, KR/PR, Week 17	1996	Al Del Greco, K, October		
	(AFC Special Teams)		(AFC Special Teams)	FEDE	X GROUND PLAYER OF YEAR
2013	Alterraun Verner, CB, Week 4	1998	Craig Hentrich, P, November	2009	Chris Johnson, RB
	(AFC Defensive)		(AFC Special Teams)	2019	Derrick Henry, RB
2014	Jurrell Casey, DT, Week 6	1999	Jevon Kearse, DE, December	2020	Derrick Henry, RB
0045	(AFC Defensive)		(AFC Defensive)		
2015	Marcus Mariota, QB, Week 1, 9	2000	Derrick Mason, KR/PR, October	NFI R	ROOKIE OF MONTH
2016	(AFC Offensive) Marcus Mariota, QB, Week 10	2002	(AFC Special Teams)	1996	Eddie George, RB, Sept.
2010	(AFC Offensive)	2002	Steve McNair, QB, December (AFC Offensive)	1999	Jevon Kearse, DE, Sept., Nov., Dec.
	Ryan Succop, K, Week 15	2003	Steve McNair, QB, October	2008	Chris Johnson, RB, Sept.
	(AFC Special Teams)	2003	(AFC Offensive)	2015	Marcus Mariota, QB, Sept.
2017	Ryan Succop, K, Week 6	2007	Rob Bironas, K, October	2019	A.J. Brown, WR, Dec.
	(AFC Special Teams)		(AFC Special Teams)		
	Kevin Byard, S, Week 7, 17	2008	Albert Haynesworth, DT, September	PFPS	NFL ROOKIE OF THE WEEK
	(AFC Defensive)		(AFC Defensive)	2006	Vince Young, QB, Week 12
2018	Dane Cruikshank, S, Week 2	2009	Chris Johnson, RB, November		Vince Young, QB, Week 13
	(AFC Special Teams)		(AFC Offensive)		Vince Young, QB, Week 14
	Marcus Mariota, QB, Week 4	2010	Michael Griffin, S, October		Vince Young, QB, Week 16
	(AFC Offensive)		(AFC Defensive)	2008	Chris Johnson, RB, Week 7
	Wesley Woodyard, LB, Week 10	2012	Darius Reynaud, KR/PR, September		Chris Johnson, RB, Week 9
	(AFC Defensive)		(AFC Special Teams)	2011	Colin McCarthy, LB, Week 13
	Derrick Henry, RB, Week 14	2016	Marcus Mariota, QB, November	2015	Marcus Mariota, QB, Week 1
0040	(AFC Offensive)	0047	(AFC Offensive)	2019	A.J. Brown, WR, Week 12
2019	Cameron Wake, OLB, Week 1	2017	Ryan Succop, K, September		
	(AFC Defensive)	2018	(AFC Special Teams)	AFC C	OFFENSIVE ROOKIE OF YEAR
	Ryan Tannehill, QB, Week 14 (AFC Offensive)	2010	Derrick Henry, RB, December (AFC Offensive)	1996	Eddie George, RB (PF, FD, CP)
	Derrick Henry, RB, Week 17	2019	Ryan Tannehill, QB, December	2006	Vince Young, QB (AP, PF, WA)
	(AFC Offensive)	20.0	(AFC Offensive)		
2020	Stephen Gostkowski, K, Week 3	2020	Stephen Gostkowski, K, September	AFC L	DEFENSIVE ROOKIE OF YEAR
	(AFC Special Teams)		(AFC Special Teams)	1999	Jevon Kearse, DE (AP, PFW, FN,
	Derrick Henry, RB, Week 6, 17		Derrick Henry, RB, October		CPFW)
	(AFC Offensive)		(AFC Offensive)		
	Jeffery Simmons, DT, Week 9	2021	Kevin Byard, S, October	AFL A	LL-ROOKIE
	(AFC Defensive)		(AFC Defensive)	1967	George Webster, LB
2021	Derrick Henry, RB, Week 2	2022	Derrick Henry, RB, October		
	(AFC Offensive)		(AFC Offensive)		LL-ROOKIE
	Derrick Henry, RB, Week 6		Ryan Stonehouse, P, October	1972	Guy Murdock, C
	(AFC Offensive)		(AFC Special Teams)	1973	Gregg Bingham, LB
	Randy Bullock, K, Week 8		. A.D. D. AVED OF WEEK		John Matuszak, DT
	(AFC Special Teams)  Ryan Tannehill, QB, Week 18	I	AIR PLAYER OF WEEK	1975	Robert Brazile, LB
	(AFC Offensive)	2003	Steve McNair, QB, Week 6	1977	Rob Carpenter, RB
2022	Randy Bullock, K, Week 7	2004	Billy Volek, QB, Week 14		Bill Currier, DB
	(AFC Special Teams)	2015 2016	Marcus Mariota, QB, Week 9 Marcus Mariota, QB, Week 10	1978	George Reihner, G Earl Campbell, RB
	Derrick Henry, RB, Week 8	2019	Ryan Tannehill, QB, Week 14	1979	Jesse Baker, DT
	(AFC Offense)	2020	Ryan Tannehill, QB, Week 6	1070	Vernon Perry, S
	Ryan Stonehouse, P, Week 10		rtyan ramonin, QD, rrook o	1980	Carl Roaches, KR
	(AFC Special Teams)	FEDEX	GROUND PLAYER OF WEEK	1983	Steve Brown, CB
		2004	Chris Brown, RB, Week 5		Bruce Matthews, T
NFL.C	OM ALL-HEART	2007	Chris Brown, RB, Week 1		Harvey Salem, T
	ER OF WEEK	2009	Chris Johnson, RB, Week 8		Brian Sochia, DT
2000	Eddie George, RB, Week 6		Chris Johnson, RB, Week 12	1984	Warren Moon, QB
_500	Bruce Matthews, G, Week 7	2012	Chris Johnson, RB, Week 7		Dean Steinkuhler, T
	2.230 Maillono, 0, 1100K 1	2013	Chris Johnson, RB, Week 9	1985	Ray Childress, DT
NFI P	LAYER OF MONTH	2016	DeMarco Murray, RB, Week 10	1986	Ernest Givins, WR
1988	Drew Hill, WR, September	2018	Derrick Henry, RB, Week 14	1989	Bubba McDowell, S
1300	(AFC Offensive)		Derrick Henry, RB, Week 15	1991	John Flannery, C
1990	Warren Moon, QB, November	2019	Derrick Henry, RB, Week 10	1992 1993	Eddie Robinson, LB
	(AFC Offensive)		Derrick Henry, RB, Week 12	1993	Brad Hopkins, T Chris Sanders, WR
1991	Cris Dishman, CB, October		Derrick Henry, RB, Week 13	1333	Gary Walker, DT
	(AFC Defensive)		Derrick Henry, RB, Week 14	1996	Eddie George, RB
1992	Lorenzo White, RB, December	2020	Derrick Henry, RB, Week 6	1997	Kenny Holmes, DE
		1 2020	Derrick Henry, RB, Week 6	1	., · · · · · · · · · · · · · · ·

## **ALL-TIME HONORS**

1998	Kevin Long, C
1999	Jevon Kearse, DE
	John Thornton, DT
2002	Carlos Hall, DE
2004	Jacob Bell, G
2005	Pacman Jones, CB/PR/KR
2006	Vince Young, QB
2008	Chris Johnson, RB
2010	Marc Mariani, PR/KR
2014	Taylor Lewan, T
2016	Jack Conklin, T
2019	A.J. Brown, WR
2022	Chig Okonkwo, TE
	Ryan Stonehouse, P
	-

## PRO BOWL PLAYER OF GAME

1976 Billy Johnson, PR

2017 Delanie Walker, TE (Offensive MVP)

### NFL 75th ANNIVERSARY TEAM

Ken Houston, S Billy Johnson, PR

#### AFL ALL-TIME TEAM

George Blanda, K (First Team) Miller Farr, CB (Second Team) Charlie Hennigan, WR (Second Team) Bob Talamini, G (Second Team) George Webster, LB (First Team)

#### NFL ALL-DECADE TEAM

1970s Robert Brazile, LB (Second Team)
Earl Campbell, RB (Second Team)
Ken Houston, S (First Team)
Billy Johnson, KR (Second Team)
1980s Billy Johnson, PR (First Team)
Mike Munchak, G (Second Team)
1990s Mel Gray, PR & KR (Second Team)
Bruce Matthews, G (First Team)
Mark Stepnoski, C (Second Team)
2000s Kevin Mawae, C (First Team)

## PRO FOOTBALL HALL OF FAME ALL-TIME TEAM

Bruce Matthews, G George Blanda, K

#### **NFL ALUMNI**

1999 Jevon Kearse, DE
(Pass Rusher of the Year)
2000 Bruce Matthews, G
(Offensive Lineman of the Year)

### **TEAM CAPTAINS (SINCE 2007)**

Vince Young, QB (offense) 2007 Kevin Mawae, C (offense) Keith Bulluck, LB (defense) Kyle Vanden Bosch, DE (defense) Craig Hentrich, P (special teams) 2008 Vince Young, QB (offense) Kevin Mawae, C (offense) Keith Bulluck, LB (defense) Kyle Vanden Bosch, DE (defense) Craig Hentrich, P (special teams) 2009 Kerry Collins, QB (offense) Kyle Vanden Bosch, DE (defense) Craig Hentrich, P (special teams) Donnie Nickey, S (special teams) 2010 Vince Young, QB (offense) Ahmard Hall, FB (offense) Stephen Tulloch, LB (defense)

Stephen Tulloch, LB (defense)
Donnie Nickey, S (special teams)

Matt Hasselbeck, QB (offense)
Cortland Finnegan, CB (defense)
Tim Shaw, LB (special teams)

Jake Locker, QB (offense)

Steve Hutchinson, G (offense)
Jason McCourty, CB (defense)
Colin McCarthy, LB (defense)
Tim Shaw, LB (special teams)
Jake Locker, QB (offense)
Michael Roos, T (offense)

Nate Washington, WR (offense)
Jason McCourty, CB (defense)
Bernard Pollard, S (defense)
Patrick Bailey, LB (special teams)
Jake Locker, QB (offense)

Nate Washington, WR (offense)
Jurrell Casey, DT (defense)
Wesley Woodyard, LB (defense)
George Wilson, S (special teams)

2015 Taylor Lewan, T (offense)
Delanie Walker, TE (offense)
Jurrell Casey, DT (defense)
Marcus Mariota, QB (offense)

Dexter McCluster, RB (offense) Jason McCourty, CB (defense) Brian Orakpo, OLB (defense) Wesley Woodyard, LB (special teams)

2016 Marcus Mariota, QB (offense)
Delanie Walker, TE (offense)
Jurrell Casey, DT (defense)
Brian Orakpo, OLB (defense)
Daimion Stafford, S (special teams)
Wesley Woodyard, LB (special teams)

2017 Marcus Mariota, QB (offense)
Delanie Walker, TE (offense)
Jurrell Casey, DT (defense)
Brian Orakpo, OLB (defense)
Tim Shaw, Alumni (special teams)
Wesley Woodyard, LB (special teams)

2018 Ben Jones, C (offense)
Marcus Mariota, QB (offense)
Delanie Walker, TE (offense)
Jurrell Casey, DT (defense)
Wesley Woodyard, LB (defense)
Daren Bates, LB (special teams)

2019 Ben Jones, C (offense)

Marcus Mariota, QB (offense)

Kevin Byard, S (defense)

Jurrell Casey, DT (defense)

Wesley Woodyard, LB (special teams)

Derrick Henry, RB (offense)

Ryan Tannehill, QB (offense)
Kevin Byard, S (defense)
DaQuan Jones, NT (defense)
Brett Kern, P (special teams)

2021 Derrick Henry, RB (offense)
Ryan Tannehill, QB (offense)
Kevin Byard, S (defense)
Jeffery Simmons, DT (defense)
Brett Kern, P (special teams)

2022

Derrick Henry, RB (offense) Ryan Tannehill, QB (offense) Ben Jones, C (offense) Kevin Byard, S (defense) Jeffery Simmons, DT (defense)

## TITANS/OILERS HALL OF FAME & RING OF HONOR

In recognition of the 40th season of the Houston Oilers/Tennessee Titans organization in 1999, the team's late owner K.S. "Bud" Adams, Jr. created an official team Hall of Fame, featuring players and staff from the past, while creating a special place for Titans stars of the future to be recognized.

On Sept. 7, 2008, the same day Titans owner K.S. "Bud" Adams, Jr. was added to the Titans/Oilers Hall of Fame, he unveiled the Ring of Honor at Nissan Stadium during the team's season opener. The Ring of Honor would feature the same players inducted into the team Hall of Fame. The initial members of the Ring of Honor included Adams, Elvin Bethea, George Blanda, Earl Campbell, Mike Holovak, Ken Houston, Mike Munchak, Jim Norton, Warren Moon and Bruce Matthews.

Through 2022, 17 individuals were named to the franchise's Hall of Fame and Ring of Honor. Most recently, the franchise added former head coaches Bum Phillips and Jeff Fisher and former general manager Floyd Reese to the Hall of Fame in 2021.

NAME	POSITION	YEARS WITH FRANCHISE	INDUCTED
K.S. "Bud" Adams, Jr.	Team Owner/Founder	1959-2013	Sept. 7, 2008
Elvin Bethea	Defensive End	1968-83	Dec. 9, 1999
George Blanda	Quarterback/Kicker	1960-66	Dec. 9, 1999
Robert Brazile	Linebacker	1975-84	Oct. 14, 2018
Earl Campbell	Running Back	1978-84	Dec. 9, 1999
Jeff Fisher	Head Coach	1994-2010	Nov. 21, 2021
Eddie George	Running Back	1996-2003	Oct. 27, 2008
Mike Holovak	General Manager	1981-99	Dec. 9, 1999
Ken Houston	Safety	1967-72	Dec. 9, 1999
Bruce Matthews	Offensive Lineman	1983-2002	Dec. 8, 2002
Steve McNair	Quarterback	1995-2005	Oct. 27, 2008
Warren Moon	Quarterback	1984-93	Oct. 1, 2006
Mike Munchak	Guard	1982-93	Dec. 9, 1999
Jim Norton	Safety/Punter	1960-68	Dec. 9, 1999
O.A. "Bum" Phillips	Head Coach	1975-80	Sept. 26, 2021
Floyd Reese	General Manager	1986-2006	Nov. 21, 2021
Frank Wycheck	Tight End	1995-2003	Oct. 27, 2008



Eddie George, Steve McNair and Frank Wycheck were inducted into the team's Hall of Fame and Ring of Honor during the 2008 season.

## FRANCHISE PRO FOOTBALL HALL OF FAMERS

#### **GEORGE BLANDA**

QUARTERBACK/KICKER • 6'2" • 215 lbs • COLLEGE: KENTUCKY NFL SEASONS: 26 • YEARS WITH OILERS: 7 (1960-66) HOMETOWN: YOUNGWOOD, PA. • BORN: SEPT. 27, 1927 GAMES PLAYED: 340 • HALL OF FAME INDUCTION: 1981

George Blanda, who came out of retirement with the emergence of the American Football League in 1960, was the offensive catalyst for the explosive Oiler squads of the early 1960s. He played quarterback and handled the placekicking chores in Columbia blue for seven of his NFLrecord 26 seasons in the league. Blanda was the team's leading passer and scorer in each of those seven seasons and still owns franchise records for most extra points (299), most touchdown passes in a season (36) and most touchdown passes in a game (7). He is also third in points scored with 596. The 36 scoring tosses stood as an NFL record for an astounding 23 years. Blanda's NFL career records included most games (340), most points (2,002) and most extra points (943). He also passed for 236 touchdowns. Blanda captained the Oilers to two consecutive AFL titles in 1960 and 1961, earning AFL Player of the Year honors in 1961. Blanda's career was divided into three distinct parts, 10 years with the Chicago Bears, seven seasons with the Houston Oilers and nine years with the Oakland Raiders. In 1970, he became the oldest quarterback to play in a title game. He was just a month shy of his 49th birthday when he retired before the 1976 season. Blanda passed away at age 83 on Sept. 27, 2010.

#### **KEN HOUSTON**

SAFETY • 6'3" • 197 lbs • COLLEGE: PRAIRIE VIEW A&M NFL SEASONS: 14 • YEARS WITH OILERS: 6 (1967-72) HOMETOWN: LUFKIN, TEXAS • BORN: NOV. 12, 1944 GAMES PLAYED: 196 • HALL OF FAME INDUCTION: 1986

Considered one of the best safeties in football history, Ken Houston picked off 49 passes (898 yards), recovered 21 fumbles and scored 12 touchdowns over his 14-season NFL career, earning Pro Bowl honors 12 consecutive times (1968-69 AFL, 1970-79 NFL). Houston returned an NFLrecord nine interceptions for a touchdown in his six seasons as an Oiler. Four of those scores came in 1971, tying an NFL record. He returned two in one game against San Diego in the 1971 season finale, which also ties an NFL mark. His other three touchdowns came on a punt return, a fumble return and a blocked field goal return. Houston also holds the Oilers record for most career interception return yards with 650. With a long, fluid stride, Houston had excellent speed and quickness. His 6-3, 197-pound frame made him an ideal pass defender. Yet his lean, muscular body helped him to become a punishing tackler. Originally a ninth-round draft choice out of Prairie View A&M, Houston earned a starter's role by the third game of his rookie season. Two weeks later in a game against the New York Jets, he scored two touchdowns, one on a 71-yard blocked field goal attempt, and the other on a 43-yard interception return. After excelling for six years with the Oilers, Ken was traded to the Redskins for five veteran players in 1973. The Redskins once referred to Houston as "pro football's most underrated superstar," but his capabilities were widely recognized. He won all-league acclaim with the Oilers in 1969 and 1971, and then was either All-Pro or All-NFC with the Redskins every year from 1973 to 1979. He was selected for either the AFL All-Star game or the AFC-NFC Pro Bowl 12 straight seasons from 1968 through 1979. He played in 183 consecutive games before suffering a broken arm against the New York Giants Nov. 25, 1979.

### EARL CAMPBELL

RUNNING BACK • 5'11" • 232 lbs • COLLEGE: TEXAS NFL SEASONS: 8 • YEARS WITH OILERS: 7 (1978-84) HOMETOWN: TYLER, TEXAS • BORN: MARCH 29, 1955 GAMES PLAYED: 115 • HALL OF FAME INDUCTION: 1991

Earl Campbell, a 5-11, 232-pound ball-carrying dynamo from the University of Texas, joined the Houston Oilers as the first player taken in the 1978 National Football League Draft. The first player to earn All-Southwest Conference honors four years, Campbell was a consensus All-America

and the Heisman Trophy winner in 1977. Campbell took the NFL by storm from the outset. In 1978, he was named the NFL's Most Valuable Player, All-Pro, and Rookie of the Year. He won the league rushing championship with a club-record 1,450 yards and was named to the AFC Pro Bowl squad. It was more of the same the next two years with NFL rushing titles, MVP honors, and consensus All-Pro acclaim each season. He followed his rookie campaign with 1,697 yards in 1979, but his finest year came in 1980 when he rushed for 1,934 yards, which at the time was second only to 0. J. Simpson's 2,003 yards gained in 1973. That year, Campbell gained over 200 yards in four games. In 1981, he won his fourth straight AFC rushing title with 1,376 yards. A sensational runner, Campbell was picked for the Pro Bowl five of his first six NFL seasons (1978-81, 1983). In his eight-year career, which finished in New Orleans, Campbell rushed 2,187 times for 9,407 yards, and 74 touchdowns, retiring as the NFL's seventh all-time leading rusher. He also gained 806 yards on 121 receptions to bring his career combined net yards total to 10,213. He set Oilers records for most career yards (8,574), most career attempts (1,979), most touchdown runs (73) and most consecutive games with a rushing touchdown (5). His most famous performance came in a Monday night game against Miami in his rookie season. That night, he rushed for 199 yards and four touchdowns to lead the Oilers to a spectacular 35-30 victory. In spite of the constant pounding he took from opposing defenders, Earl missed only six games out of 115 because of injuries. Midway into his seventh season, he was traded by the Oilers to the New Orleans Saints for a first-round draft pick. He played a season and a half with the Saints before retiring after the 1985 campaign. Campbell is one of just four people officially designated a Texas Legend by the Texas State Legislature. The others are Davy Crockett, Sam Houston and Stephen F. Austin. Campbell was the only designee of the 20th century.

#### **CHARLIE JOINER**

WIDE RECEIVER • 5'11" • 188 lbs • COLLEGE: GRAMBLING NFL SEASONS: 18 • YEARS WITH OILERS: 4 (1969-72) HOMETOWN: MANY, LA. • BORN: OCT. 14, 1947 GAMES PLAYED: 239 • HALL OF FAME INDUCTION: 1996

Charlie Joiner played 18 seasons in the NFL, including his first four with the Houston Oilers. One of the league's most prolific receivers, he amassed 750 career receptions for 12,146 yards and 65 touchdowns, ranking as the league's leading receiver of all-time when he retired at the age of 39 in 1986. His 18 seasons played were longer than any other wide receiver in history at the time of his retirement. The Oilers originally targeted Joiner for the defensive backfield when they picked the 5-11, 180-pounder from Grambling in the fourth round of the 1969 AFL-NFL Draft. Joiner played briefly on defense and the kickoff return team but soon became established as a premier pass catcher. Joiner caught 82 of his 750 career passes as an Oiler, totaling 1,480 yards and 12 touchdowns. He paced the squad with 681 yards and seven touchdown grabs in 1971. In his fourth season in 1972, Houston sent him to the Cincinnati Bengals in a four-player swap. Four years later in 1976, he was traded to San Diego. With the Chargers, Joiner blossomed into super-stardom. He and quarterback Dan Fouts formed a lethal pass-catch team that accounted for the preponderance of his 586 receptions as a Charger. During his 11 years in San Diego, Joiner caught 50 or more passes seven times and had 70 or more receptions three seasons. Injuries cut into his playing time at the beginning, but in a 193-game span over his final 13 seasons, Joiner missed only one game. He was an All-NFL pick in 1980 and a Pro Bowl choice three times. In the 1980 AFC title game, he led the Chargers with six receptions for 130 yards and two touchdowns. Blessed with excellent speed and tantalizing moves. Joiner averaged 16.2 yards per catch and accounted for 12,146 yards and 65 touchdowns. When he was inducted into the Pro Football Hall of Fame in 1996, Joiner ranked fifth in receptions and sixth in receiving yardage on the NFL's all-time list. Joiner was once described by San Francisco 49ers coaching great Bill Walsh as "the most intelligent, the smartest, the most calculating receiver the game has ever known."

## FRANCHISE PRO FOOTBALL HALL OF FAMERS

#### **MIKE MUNCHAK**

GUARD • 6'3" • 281 lbs • COLLEGE: PENN STATE
NFL SEASONS: 12 • YEARS WITH OILERS: 12 (1982-93)
HOMETOWN: SCRANTON, PA. • BORN: MARCH 5, 1960
GAMES PLAYED: 159 • HALL OF FAME INDUCTION: 2001

Mike Munchak was the eighth player overall and the first offensive lineman chosen in the 1982 National Football League draft. Selected by the Oilers, the former Penn State standout was an immediate success with the Houston club, earning the starting left guard spot in his first training camp. The 6-3, 281-pound lineman wasted little time establishing himself as one of the premier guards in the NFL. In 1984, in just his third year in the league, he was named to the first of seven All-AFC teams. That same year he received the first of nine Pro Bowl invitations. Not coincidentally, the Oilers' on-the-field successes increased as Munchak's development and experience increased. From their dismal 1-8 record in the strike-shortened 1982 season, the Oilers improved nearly every year that Munchak played. Along the way, the team advanced to the playoffs seven consecutive years (1987-1993) and captured the 1991 and 1993 AFC Central Divisional crowns. Munchak was a devastating blocker and considered the key to an offensive line that kept the Oilers at or near the top of the NFL's offensive statistical categories. In 1988 he led the Oilers' offensive line that gave up just 24 quarterback sacks which was third in the NFL. It was also the fewest sacks allowed by the team in 10 seasons. The following season the offensive line held opponents to no sacks in six games. In 1991, the Oilers offensive line finished second in the AFC and fourth in the NFL in the fewest quarterback sacks allowed. Behind the Munchak-led line, Houston led the NFL in total offense in 1990 and passing offense in 1990 and 1991. The Oilers finished second in points scored in 1990 and second in total offense in 1991. Equally effective as a run blocker, Munchak led the Oilers offensive charge in 1993 as the team finished fourth in the NFL in both average gain per rushing play (4.4) and average gain per offensive play (5.3). Although he suffered from chronic knee problems, Munchak played in 159 regular season games. His 12 seasons with the Oilers tied him for second longest in the franchise's history at the time of his retirement. He became the first player inducted into the Hall of Fame who played his entire career with the Oilers. Long-time teammate Bruce Matthews presented Munchak for induction.

#### **ELVIN BETHEA**

DEFENSIVE END • 6'2" • 260 lbs • COLLEGE: NORTH CAROLINA A&T NFL SEASONS: 16 • YEARS WITH OILERS: 16 (1968-83) HOMETOWN: TRENTON, N.J. • BORN: MARCH 1, 1946 GAMES PLAYED: 210 • HALL OF FAME INDUCTION: 2003

Defensive end Elvin Bethea, an eight-time Pro Bowl selection during his outstanding career with the Houston Oilers, was named to the five-man class of the 2003 Pro Football Hall of Fame that included running back Marcus Allen, guard Joe DeLamielleure, wide receiver James Lofton, and coach Hank Stram. A third-round draft pick in 1968 (77th player overall) Bethea played in 210 games over 16 seasons, never missing a game until breaking his arm on Nov. 13, 1977. He was considered a "steal" in a draft class that produced three future Hall of Fame players in Larry Csonka, Art Shell, and Ron Yary. When he retired, he held three team records relating to career service: most seasons (16), most career regular season games played (210), and most consecutive regular season games played (135). Having led the team in sacks in six seasons, Bethea's unofficial 105-career sack total still ranks first in franchise history, including his team-best 17 sacks in 1973. He recorded four sacks and a fumble recovery in his best single game performance against San Diego in 1976. He played in eight playoff games and posted 691 career tackles. Bethea also played in eight Pro Bowls (1970, 1972-1976, 1979, 1980) and earned All-Pro secondteam honors in 1973, 1975, 1978, and 1979. More than just a pass rusher, Bethea was also effective against the run. Eventhough 1974 was the first year such statistics were compiled by the Oilers, his 691 career tackles, are still among the best in franchise history, even excluding the first six years of his career. "When people ask me who the best guy I ever played against was I always tell them Elvin Bethea and Lyle Alzado because both of them were complete ballplayers," said Art Shell, Hall of Fame member of the Oakland Raiders. "Elvin was one of the quickest guys I've ever been around. We always had to double-team him. There were times when I was supposed to block him when he would get by me so quick. And then Gene Upshaw was supposed to pick him up and he also got by him so quick that we would get back to the huddle and Upshaw would say, 'Did you see that?' and I'd say, 'Yeah, I saw that. He just beat the heck out of me too!' Elvin was just a great player."

#### **WARREN MOON**

QUARTERBACK • 6'3" • 212 lbs • COLLEGE: WASHINGTON NFL SEASONS: 17 • YEARS WITH OILERS: 10 (1984-93) HOMETOWN: LOS ANGELES, CALIF. • BORN: NOVEMBER 18, 1956 GAMES PLAYED: 208 • HALL OF FAME INDUCTION: 2006

Warren Moon, the fourth leading passer in NFL history, was inducted into the 2006 class of the Pro Football Hall of Fame. Moon played 10 years (1984-93) with the Oilers/Titans organization and holds the franchise records for passing yards (33,685) and touchdowns (196), while leading the Oilers to seven consecutive playoff appearances from 1987-93. During a 17-year NFL career, Moon played for the Houston Oilers, Minnesota Vikings, Seattle Seahawks and Kansas City Chiefs and amassed 49,325 passing yards, 291 touchdowns and 102 wins. He earned nine Pro Bowl invitations (tied for the most by a quarterback with John Elway and Dan Marino), posted nine 3,000 yard seasons, 49 300-yard games and led his team to nine playoff appearances. His eight consecutive playoff berths matched a feat accomplished by Terry Bradshaw and Joe Montana. At the time of his retirement, he held the single-season passing yardage record for three different franchises: Oilers (4,367 in 1991), Vikings (4,364 in 1994) and Seahawks (3,678 in 1997). Moon tallied many accomplishments during his Oiler career. His finest season came in 1990, throwing for 4,689 yards (363 for 584) and 33 touchdowns in only 15 games. He earned AP NFL Offensive Player of the Year for his efforts and his third of nine Pro Bowl invitations. Against Kansas City in 1990, Moon threw for 527 yards, which ranks as the second highest single-game total in NFL history (Norm Van Brocklin, 554 yards in 1951). In 1991, he surpassed the previous season's yardage total with 4,690 yards and became just the third player (Marino, Fouts) in NFL history to produce consecutive 4,000 yard passing seasons. Moon joined the Oilers and the NFL in 1984, after six seasons in the Canadian Football League, where he led his team to five Grey Cups (League Champions). In the CFL, Moon threw for 21,228 yards and 144 touchdowns. Moon was driven to play in the CFL after drawing little interest from the NFL as a starting quarterback following his senior season at the University of Washington. Moon became the first African-American quarterback to be inducted into the Pro Football Hall of Fame and his legacy as a minority quarterback cannot be underestimated. At the time of his arrival in the NFL only two black quarterbacks had been significant starters for their NFL teams (Shack Harris, Rams; Doug Williams, Tampa

#### **BRUCE MATTHEWS**

GUARD/TACKLE/CENTER • 6'5" • 305 lbs • COLLEGE: USC NFL SEASONS: 19 • YEARS WITH OILERS: 19 (1983-2001) HOMETOWN: ARCADIA, CALIF. • BORN: AUGUST 8, 1961 GAMES PLAYED: 296 • HALL OF FAME INDUCTION: 2007

Arguably one of the best offensive linemen to ever play the game, Bruce Matthews became the first Tennessee Titan to be inducted into the Pro Football Hall of Fame. At the time of his retirement, Matthews played in more NFL games (296) than any non-kicker in the league's history. Longevity and durability were his hallmarks, but that coupled with his unparalleled play, earning a league record 14 consecutive Pro Bowl (9 at guard and 6 at center) selections (tied with Merlin Olsen) and seven times named AP All-Pro, made him one of the all-time greats. He rose to the challenges presented to him in starting at every position on the offensive line during his NFL career (87 C, 99 LG, 67 RG, 22 RT, 17 LT). He becomes the first Hall of Fame offensive lineman to play significant time

## FRANCHISE PRO FOOTBALL HALL OF FAMERS

at all five offensive line positions. A constant for the Oilers/Titans franchise, Matthews started in a team record 229 consecutive games (streak started at Indianapolis, Nov. 29, 1987) and never missed a game because of injury. His 19 seasons also are a team record and he ranks second in NFL history for years with one team behind Jackie Slater, who spent 20 seasons with the Rams. Matthews and G Randall McDaniel (Vikings) were the only two NFL players to play in every game during the decade of the 90's. Matthews was a part of nearly one-half of the franchise's first 42-years of history and helped the team win 146 games, make the playoffs nine times, earn the only three AFC Central titles in team history, earn an AFC Championship and the franchise's only Super Bowl appearance. He blocked for 15 quarterbacks and 27 running backs, including five different 1,000-yard rushers (Earl Campbell, Mike Rozier, Lorenzo White, Gary Brown and Eddie George). During his career, he played in offenses that produced nine 1,000-yard rushing seasons and eight 3,000-yard passers. Additionally, he played in 42 different stadiums during his NFL career. During his career, Matthews blocked on a line that helped produce 65 100-yard rushing performances and 48 300-yard passing performances. Originally drafted by the Houston Oilers in the first round (ninth overall) of the 1983 NFL Draft, Matthews earned All-America honors at the University of Southern California. Matthews and his brother, Clay, each played 19 NFL seasons and the duo set an NFL record for games played by a pair of brothers with 574 games. Clay Matthews played in 278 games during his NFL career. Matthews had his number 74 jersey retired by the team and was inducted into the organization's Hall of Fame during a December, 2002 ceremony. Matthews joined a 2007 Hall of Fame class that included Dallas Cowboys WR Michael Irvin, Buffalo Bills RB Thurman Thomas, Detroit Lions TE Charlie Sanders, Cleveland Browns G Gene Hickerson, and St. Louis CB Roger Wehrli.

#### **CURLEY CULP**

DEFENSIVE TACKLE • 6'2" • 265 lbs • COLLEGE: ARIZONA STATE NFL SEASONS: 14 • YEARS WITH OILERS: 7 (1974-1980) HOMETOWN: YUMA, ARIZ. • BORN: MARCH 10, 1946 GAMES PLAYED: 179 • HALL OF FAME INDUCTION: 2013

Curley Culp was voted into the Pro Football Hall of Fame in 2013. A sixtime Pro Bowl selection, Culp played in 179 games during his NFL career with the Kansas City Chiefs (1968-1974), Houston Oilers (1974-1980) and Detroit Lions (1980-81). He was considered the prototypical nose tackle and helped pioneer the 3-4 defense. Hailing from Arizona State, where he was an All-American in both football and wrestling, Culp was selected in the second round of the 1968 NFL Draft by the Denver Broncos, who intended to use him as an offensive guard. However, his brief stint in Denver ended when he was traded to the Chiefs, who inserted him permanently on the defensive side. In 1969, the Chiefs won Super Bowl IV, and Culp was an instrumental member of one of the league's top defenses. He helped the Chiefs defeat the Oakland Raiders in the AFL Championship Game and the Minnesota Vikings in the Super Bowl. In 1974, during his seventh campaign in Kansas City, Culp was traded to the Oilers along with a first-round draft pick (used to select Robert Brazile) in exchange for John Matuszak. The move paid almost immediate dividends for the Oilers, who previously suffered through 1-13 records in both 1972 and 1973. In 1975. Culp's first full season in Houston, he helped the Oilers to a record of 10-4, the first winning mark for the club in eight years. With Culp anchoring the defense, the Oilers finished with the AFC's top-ranked run defense (third in the NFL). Individually, Culp produced arguably the finest season of his career, recording 11.5 sacks and earning NFL Defensive Player honors by the Newspaper Enterprise Association. Culp continued as a leader of the Oilers defense that culminated in back-to-back appearances in the AFC championship games in 1978 and 1979. He was named to one AFL All-Star Game and five Pro Bowls during his career. Culp also was picked as a first-team All-Pro in 1975 and a second-team selection in 1971, 1977, 1978, and 1979. He was selected first- or second-team All-AFC five times. "Curley Culp was perhaps the strongest man I ever lined up against," said Raiders Hall of Fame center Jim Otto. Culp used his strong wrestling background to create havoc for opposing guards and centers. He was the 1968 NCAA heavyweight wrestling champion and was named to the U.S.

Olympic wrestling team that year. Culp joined a 2013 Hall of Fame class that included offensive linemen Larry Allen and Jonathan Ogden, wide receiver Cris Carter, coach Bill Parcells, linebacker Dave Robinson and defensive lineman Warren Sapp.

#### **ROBERT BRAZILE**

LINEBACKER • 6'4" • 241 lbs • COLLEGE: JACKSON STATE NFL SEASONS: 10 • YEARS WITH OILERS: 10 (1975-84) HOMETOWN: MOBILE, ALA. • BORN: FEB. 7, 1953 GAMES PLAYED: 147 • HALL OF FAME INDUCTION: 2018

Robert Brazile was voted into the Pro Football Hall of Fame in 2018. As a rookie in 1975, he made an instant impact as he helped Houston notch the franchise's first winning season in eight years with a 10-4 record. He went on to win Defensive Rookie of the Year in 1975. With his speed, strength, tackling and coverage ability, Brazile helped revolutionize the outside linebacker position in a 3-4 defense. Nicknamed 'Dr. Doom,' Brazile started all 147 regular season games during his career and made seven postseason starts, including back-to-back AFC Championship Games (1978-79). He recorded nine tackles and one fumble recovery in the 1978 AFC Championship game. He was elected to seven career Pro Bowls and named All-Pro for five consecutive seasons (1976-80). Brazile registered a career-best 185 tackles in 1978 on his way to helping the Oilers secure three consecutive 10-win seasons and three consecutive playoff berths (1987-80). His career statistics include 13 interceptions, 14 fumble recoveries and 6.5 sacks in both 1976 and 1980. Brazile was named to the NFL's All-Decade Team of the 1970s.

#### **KEVIN MAWAE**

CENTER • 6'4" • 289 lbs • COLLEGE: LOUISIANA STATE NFL SEASONS: 16 • YEARS WITH TITANS: 4 (2005-09) HOMETOWN: LEEVILLE, LA. • BORN: JAN. 23, 1971 GAMES PLAYED: 241 • HALL OF FAME INDUCTION: 2019

Kevin Mawae was elected to the Pro Football Hall of Fame Class of 2019 and became the first established Titan without connections to the Houston Oilers to receive the honor. He played four seasons (2006-09) in Tennessee. Mawae entered the NFL as a second-round pick of the Seattle Seahawks in the 1994 NFL Draft. He began his career at right guard before being moved to center at the start of the 1996 season and remained at that position for the rest of his NFL career. After four seasons (1994-97) in the Northwest, the Louisiana State product signed a free agent deal with the New York Jets in 1998. In his first season in New York, Mawae helped running back Curtis Martin rush for a Jets franchise record eight 100-yard rushing games en route to 1,287-yard season. In 1999, he was named to his first of eight Pro Bowls and paved the way for Martin's then franchise-record 1,464 rushing yards. The 6-foot-4-inch, 289-pounder played in an astounding 177 consecutive games before a serious triceps injury ended his 2005 campaign after six games. Mawae signed a free agent deal with the Titans in 2006. In his first season with Tennessee, he made an immediate impact and was a part of an offense that ranked third in the AFC and fifth in the NFL in rushing with 2,214 yards. Three seasons later, he helped Chris Johnson amass a franchise-best 2,006 rushing yards, becoming just the sixth player all-time to accomplish the feat. In 241 career games over 16 seasons, Mawae was extremely durable and known for his toughness in the trenches. He was a first-team, all-decade center for the 2000s and blocked for a 1,000-yard rusher in 13 of his 16 seasons. Running backs Chris Warren (1,545 yards in 1994), Martin (1,697 in 2004), LenDale White (1,110 in 2007) and Johnson (2,006 in 2009) had the highest season rushing totals of their careers with Mawae on the line. He played 90 games in which there was a 100-yard rusher, the most by any offensive lineman in NFL history.

## RETIRED JERSEY NUMBERS

In the history of the Oilers/Titans franchise, only eight players have had the distinction of having their jersey number retired — Jim Norton (No. 43), Elvin Bethea (No. 65), Earl Campbell (No. 34), Mike Munchak (No. 63), Bruce Matthews (No. 74), Warren Moon (No. 1), Eddie George (No. 27) and Steve McNair (No. 9).



Jim Norton played nine seasons for the Oilers (1960-68) as a safety and as a punter, establishing team records at both positions. As a rookie from the University of Idaho, Norton was a member of the Oilers' 1960 AFL Championship team. A four-time league all-star, he holds the club record for most interceptions in a career with 45. Also an accomplished punter, Norton was tops in club history with 519 career punts for a 42.3-yard career average and a long kick of 79 yards (11/22/64 vs. Kansas City).



Elvin Bethea joined the Oilers in 1968 after an outstanding career at North Carolina A&T. He started at defensive end in the 1968 season opener and didn't miss a game until breaking his arm in November 1977. That streak of 135 consecutive games played stands third in team history. An eight-time Pro Bowler (1970, 1972-76, 1978-80), Bethea ranks second for most seasons played (16, 1968-83), while his 210 games played (1968-83) also stands second behind Bruce Matthews. Bethea led the team

in sacks six times, including a career-best mark of 17 in 1973. The Oilers honored him with an "Elvin Bethea Appreciation Night" on Aug. 4, 1983. He became the sixth player in franchise history to be inducted into the Pro Football Hall of Fame on Aug. 3, 2003.



Earl Campbell, the franchise's second leading rusher and a member of the Pro Football Hall of Fame, was honored by having his number retired at ceremonies on Aug. 13, 1987. He set a single-season club record with a league-leading 1,450 yards his rookie season. Campbell followed that performance with 1,697 yards in 1979 and an astounding 1,934 yards in 1980. Both those totals led the NFL and the latter was second only to O.J. Simpson's 2,003 yards in 1973. Campbell was selected to five

Pro Bowls (1978-81, 1983) and retired as the NFL's seventh all-time leading rusher (9,407). He ranks second in franchise history in career rushing yards (8,574) and attempts (1,979), first in touchdown runs (73) and first in most consecutive games with a rushing touchdown (5).



Mike Munchak joined the Oilers as a first-round draft pick in 1982 out of Penn State. He was the first offensive lineman selected in the draft and the eighth overall selection. Munchak won the starting left guard position as a rookie and went on to play in 12 campaigns (1982-93) and 159 games (156 starts) for the Oilers. He is tied for third on the team's all-time list for seasons played and ranks fifth in games played. Munchak became a fixture on an offensive line that helped the Oilers to seven consecutive

playoff appearances (1987-93). One of the premier guards in the National Football League, Munchak was selected to NFL's "Team of the Decade" for the 1980s and was chosen in 1989 to Oilers' 30th Anniversary "Dream Team." He ranks second in club annals with nine Pro Bowl selections, seven as a starter. Munchak announced his retirement on July 21, 1994, and on the same day, K.S. "Bud" Adams, Jr,. announced that jersey No. 63 would be retired on "Mike Munchak Appreciation Day" on Nov. 6, 1994.



Bruce Matthews played in more games (296) than any non-kicker in NFL history. Longevity and durability were his hallmark. And that, coupled with his unparalleled play, in which he tied a league record with 14 Pro Bowl selections (tied with Merlin Olsen) and earned All-Pro honors six times, made him one of the all-time greats. He rose to the challenges presented to him in playing every position on the offensive line during his NFL career (87 at center, 99 at left guard, 67 at right guard, 22 at right tackle,

and 17 at left tackle). His number was retired during a halftime ceremony in Nashville on Dec. 8, 2002.



Warren Moon, the fourth leading passer in NFL history at the time his number was retired, played 10 years (1984-93) with the organization and holds the franchise records for passing yards (33,685) and touchdowns (196), while leading the Oilers to seven consecutive playoff appearances from 1987-93. Moon's finest season came in 1990, throwing for 4,689 yards (363-for-584) and 33 touchdowns in only 15 games and becoming the third player in NFL history to produce consecutive 4,000-yard

passing seasons. He earned AP NFL Offensive Player of the Year for his efforts and his third Pro Bowl berth. His jersey was retired in a halftime ceremony in Nashville on Oct. 1, 2006.



Eddie George became the organization's all-time leading rusher as well as its all-time scrimmage yards leader in eight seasons with the team. His 10,009 rushing yards from 1996–2003 ranked second in the NFL (Curtis Martin), while his 12,153 scrimmage yards in the same time frame were third (Marshall Faulk, Martin). His accolades included four Pro Bowl selections (1997–2000), AP All-Pro honors (2000) and the AP Rookie of the Year Award (1996). George also set franchise standards for career rushing

attempts (2,733), career touchdowns (74), 1,000-yard rushing seasons (seven), seasons as the team's leading rusher (eight) and career playoff rushing yards (776). During his time with the Titans he amassed 36 100-yard rushing performances (second to Earl Campbell's 39), resulting in a 30-6 record in those contests. He established an NFL mark with 130 consecutive starts by a running back to begin a career—a total which ranked second in NFL history for consecutive starts by a running back at any point. His jersey was retired in a halftime ceremony in Nashville on Sept. 15, 2019.



Steve McNair played 11 seasons with the organization (1995–2005), becoming its second all-time leading passer (27,141 yards) and recording the most wins as a starting quarterback (76). At the time his jersey was retired, he trailed only Warren Moon on the franchise's all-time passing yards list and also ranked second for the organization in completions (2,305), completion percentage (59.5) and passer rating (83.3). He ranked third in touchdown passes (156). His 3,439 rushing yards and 36 touchdown runs

were the most in team history by a quarterback. McNair earned three of his four career Pro Bowl berths with the Titans (2000, 2003 and 2005), and in 2003, he shared Associated Press NFL Most Valuable Player honors with Peyton Manning after leading the league with a 100.4 rating. He became the first African-American quarterback to win MVP honors. McNair was the third player in the history of the NFL to pass for 30,000 yards and rushed for 3,500 yards, along with Fran Tarkenton and Steve Young. Only Brett Favre and Manning started more combined NFL regular season and postseason games than McNair (134) from the time he became a full-time starter in 1997 through 2005. He was selected with the third overall draft pick in 1995. His jersey was retired in a halftime ceremony in Nashville on Sept. 15, 2019.

# **OILERS LOGO HISTORY**

The original Oilers helmet, circa 1960, was blue with a white stripe down the middle. The oil derrick logo was also white. Although the derrick itself remained, many subtle changes were made to the helmets over the years. In 1964, two red stripes were added to the white striping on top of the helmet. Two years later, the helmet color was changed to silver with red and blue striping. The derrick, meanwhile, was changed to blue with a red outline and white background. In 1972, the helmet color was switched back to blue with red and white striping, while the derrick was changed to white with a red outline. Three years later, the helmet color was changed to its familiar white with red and blue striping. The derrick was then switched to blue with a red outline. The helmets boasted a gray facemask. In 1981, the facemask was switched to red. In 1997, the Oilers added the Tennessee logo to the back of their helmet upon their relocation to Nashville. In 1999, the franchise unveiled a new logo as the team was renamed the Tennessee Titans.













The original Houston Oilers helmet from 1960-65 was blue with a white stripe down the middle.















# **HELMET HISTORY**



1960-1965, 1994 Throwback Games (Red stripe added in 1964)



1975-1980



1966-1970



1981-1998



1971 (Additional silver stripe was used for some games; gap between the blue and red stripe pictured)



1999-2017



1972-1974



2018-present

# **STADIUM HISTORY**

# JEPPESEN STADIUM — Houston



**Years Played** . . . . 1960-64 **Record** . . . . . . . 26-11

First Game. . . . . . 9/18/60 — Oilers 38, Los Angeles Chargers 28 (20,156)

**Last Game**..... 12/20/64 — Oilers 34, Denver 15 (15,839)

**Highlights:** Oilers capture inaugural AFL Championship with a 24-16 win over the San Diego Chargers at Jeppesen Stadium (1/1/61)...Oilers defend that title the following year with a 10-3 win at San Diego...Jeppesen record crowd of 37,981 watches Dallas nip Oilers 20-17 in overtime in the 1962 AFL Championship Game (12/23/62).

#### RICE STADIUM — Houston



**Years Played** . . . . 1965-67 **Record** . . . . . . . . 11-10

First Game. . . . . 9/12/65 — Oilers 27, New York Jets 21 (52,680) Last Game . . . . . 12/16/67 — Oilers 24, San Diego 17 (19,870)

**Highlights:** Oilers wallop Denver 45-7 (9/3/66), setting an AFL record by not allowing a Broncos first down...after four straight losing seasons, Oilers clinch Eastern Division title with 24-17 win over Chargers (12/17/67)...in 1967, Oilers become first team to go from last in the division to first in one season.

## **ASTRODOME** — Houston



**Years Played** . . . . 1968-96

 Record
 ...
 ...
 ...
 113-103-2 (regular season), 3-2 (playoffs)

 First Game
 ...
 ...
 ...
 ...
 ...
 ...
 ...
 ...
 ...
 ...
 ...
 ...
 ...
 ...
 ...
 ...
 ...
 ...
 ...
 ...
 ...
 ...
 ...
 ...
 ...
 ...
 ...
 ...
 ...
 ...
 ...
 ...
 ...
 ...
 ...
 ...
 ...
 ...
 ...
 ...
 ...
 ...
 ...
 ...
 ...
 ...
 ...
 ...
 ...
 ...
 ...
 ...
 ...
 ...
 ...
 ...
 ...
 ...
 ...
 ...
 ...
 ...
 ...
 ...
 ...
 ...
 ...
 ...
 ...
 ...
 ...
 ...
 ...
 ...
 ...
 ...
 ...
 ...
 ...
 ...
 ...
 ...
 ...
 ...
 ...
 ...
 ...
 ...
 ...
 ...
 ...
 ...
 ...
 ...
 ...
 ...
 ...

Highlights: Astrodome was the first domed stadium in the NFL...Oilers 3-2 in playoff games at Astrodome...Oilers appeared in 16 "Monday Night Football" telecasts, going 10-6...in 1980 season finale against Minnesota (12/21/80), Earl Campbell sets NFL record with his fourth 200-yard rushing game of the season... Campbell finishes with 1,934 yards, then the second-highest total in league history...Oilers set team record for points in a game with 58-14 drubbing of Cleveland (12/9/90)...Oilers beat Steelers 31-6 to win first-ever undisputed AFC Central Division title (12/8/91)...Oilers win club-record 11th consecutive game with 24-0 win over the New York Jets (1/2/94)...three former Oilers — Elvin Bethea (No. 65), Campbell (No. 34) and Mike Munchak (No. 63) — have their numbers retired.

# **LIBERTY BOWL — Memphis**



**Year Played** . . . . 1997 **Record** . . . . . 6-2

**First Game**...... 8/31/97 — Oilers 24, Oakland 21, OT (30,171) **Last Game**...... 12/21/97 — Oilers 16, Pittsburgh 6 (50,677)

**Highlights:** The Oilers played their first season in Tennessee at the Liberty Bowl in Memphis...Eddie George ties a franchise record with 216 yards rushing as the Tennessee Oilers win their inaugural game in Tennessee, a 24-21 overtime win over Oakland in Memphis...Oilers close out season with 16-6 win over division-winner Pittsburgh.

# **DUDLEY FIELD (VANDERBILT STADIUM) — Nashville**



**Year Played**.....1998 **Record**......3-5

First Game.......9/13/98 — San Diego 13, Oilers 7 (41,089) Last Game......12/26/98 — Minnesota 26, Oilers 16 (41,121)

**Highlights:** Frank Wycheck catches pass from Steve McNair to score club's first touchdown in Nashville (9/13)...Oilers pummel Cincinnati 44-14 for first win in Nashville (10/18)...Al Del Greco kicks game-winning field goal to secure season sweep of Pittsburgh (11/15).

# NISSAN STADIUM — Nashville



Years Played . . . . 1999-Present

Highlights: At Nissan Stadium, the Tennessee Titans have recorded a 112-87 home record (combined regular season and playoffs through 2022), including an undefeated 9-0 home mark in 1999. Adelphia Coliseum, as the stadium was first named, opened its doors in the national spotlight with a preseason victory over the Atlanta Falcons on Aug. 27, 1999. Tennessee opened the regular season with a come-from-behind 36-35 victory over Cincinnati. But the most memorable victory of the season came in a 22-16 Wild Card victory over Buffalo on Jan. 8, 2000. In that game, Kevin Dyson fielded a lateral pass from Frank Wycheck with 16 seconds left and raced 75 yards down the sideline for the winning score. That play, which propelled Tennessee into an AFC Divisional showdown at Indianapolis the following week, was immediately dubbed "The Music City Miracle" and will go down as one of the most memorable moments in NFL history. The Titans won 12 consecutive games to open their new stadium, breaking the NFL record. The Coliseum's name was changed to LP Field in 2006. On June 25. 2015. Nissan

and the Titans announced a 20-year stadium naming rights agreement.

# HISTORICAL HIGHLIGHTS

#### 1997

**January 1** – The team promotes linebackers coach Gregg Williams to defensive coordinator.

**January 3** – After relieving Jerry Rhome of his duties, the Oilers make wide receivers coach Les Steckel the team's offensive coordinator/quarterbacks coach

**February 24** – Oilers trade QB Chris Chandler to the Atlanta Falcons for two 1997 draft choices (4th and 6th).

**May 3** – City of Nashville holds ground-breaking ceremonies for the team's downtown stadium.

May 8 – After formulating an agreement earlier with Harris County (Houston), K.S. "Bud" Adams, Jr. and Astrodome USA owner Drayton McLane, Jr. reach a settlement for the final year of Oilers' lease at the Astrodome. Under appointed mediator Alice Oliver Parrott, the two sides clear the biggest step in the team's ability to play games in Tennessee for the 1997 season.

**June 5** – Oilers reach agreement with Memphis Sports Authority, clearing the way for the team to play its games in the Liberty Bowl.

June 12 – Oilers hold press conference in Nashville to formally announce the club's intention to play the 1997 season in Tennessee, and introduce an inaugural patch and logo which merges the Oilers traditional "Oil derrick" with the Tennessee state flag.

July 18 - Oilers players report to Tennessee State University for their first training camp in the state of Tennessee. Also, Oilers sign DE Kenny Holmes, 1997 first-round selection, to a four-year contract.

**July 19** – Oilers sign GM Floyd Reese to a four-year extension running through 2001 season.

August 2 – Oilers play first preseason game of 1997 season at Liberty Bowl in Memphis, falling to the New Orleans Saints 21-12.

**August 9** – Oilers play their first ever game at Vanderbilt Stadium, an 18-12 preseason loss to Washington.

August 15 - Oilers move into their temporary training facility in Bellevue.

**August 23** – Oilers promote Don MacLachlan to Executive Vice President of Marketing, Broadcasting, and Ticketing.

August 27 - Oilers sign free agent SS Blaine Bishop.

August 31 – Oilers open their inaugural season in the state of Tennessee with a 24-21 overtime win over the Oakland Raiders at Liberty Bowl. RB Eddie George ties Billy Cannon's franchise record for rushing yards in a game with 216 yards on 35 carries. With the game-winning field goal in overtime, K Al Del Greco becomes the Oilers all-time points leader, surpassing George Blanda's total of 596 points.

October 27 - In their first-ever trip to Arizona, the Oilers defeat the Cardinals 41-14.

**November 27** – Oilers defeat Dallas 27-14 on Thanksgiving Day in front of a national-television audience. It marked the first regular season game in Texas for the Oilers since their move to Tennessee.

**December 11** – G Bruce Matthews, RB Eddie George, and SS Blaine Bishop are selected to the Pro Bowl. Matthews extends the mark for consecutive selections (10) and surpasses G Mike Munchak for most overall selections (9).

**December 14** – Oilers fall to the Baltimore Ravens 21-19 in the final game at Baltimore's Memorial Stadium. It marked the second time the Oilers closed the stadium, because on Dec. 18, 1983, the Oilers played at the Baltimore Colts in what would be their final game in Baltimore.

**December 21** – Oilers close their inaugural season in Tennessee with an 8-8 record after a 16-6 win over Pittsburgh in Memphis.

#### 1998

**February 14** – Oilers agree to terms with free agent WR Yancey Thigpen from Pittsburgh.

**February 19** – Oilers agree to terms with free agent P/K Craig Hentrich from Green Bay.

**February 24** – Oilers reach agreement with Shelby County Sports Authority and Memphis Park Commission to be released from the final year of their lease at the Liberty Bowl.

March 4 – Oilers and Vanderbilt University reach tentative agreement for the Oilers to play at Vanderbilt Stadium for the 1998 season.

March 11 - Oilers agree to terms with free agent TE Jackie Harris from Tampa Bay.

## **HOUSTON OILERS TO TENNESSEE TITANS**

After trying unsuccessfully for many years to construct a deal with the city of Houston for a new football or multi-use stadium, Oilers owner K.S. "Bud" Adams, Jr. decided that moving his franchise to another city might be the only solution left to keep the team financially competitive. In the spring of 1995, research was completed and several cities were identified as desirable for relocation and at the top of the list was Nashville, Tenn.

In the summer of 1995, Adams contacted Nashville's mayor, Phil Bredesen, to see if the city would be interested in having the team relocate to the region. A 70-day exclusive negotiating period was agreed to and in November the two had signed a relocation agreement that would bring the Oilers to Nashville. In April of 1996, the NFL approved the team's relocation and on May 7th, the voters of Davidson County approved a referendum on using public funding for the new downtown stadium.

Dec. 15, 1996 would mark the Oilers final home game at the Astrodome in Houston - a 21-13 loss to Cincinnati in front of 15,131 fans. In May of 1997, the team reached a settlement with the Astrodome that let them escape the final year of the contract and allowing the team to play the 1997 season in Tennessee.

With the new stadium in Nashville still two years from completion, the team decided to play at Memphis' Liberty Bowl until the stadium was complete. The Tennessee Oilers opened their inaugural season in the state of Tennessee with a 24-21 overtime win over the Oakland Raiders at the Liberty Bowl in front only 30,000 fans.

The Oilers struggled with low attendance throughout the 1997 season and by March of 1998, the Oilers reached an agreement to play the 1998 season at Vanderbilt Stadium in Nashville. Crowds at Vanderbilt Stadium were an improvement from the previous year, but the team could only muster a 3-5 home mark. During the 1998 season, Adams announced the Oilers name would be retired and the team would be renamed the Titans as they entered their new stadium for the 1999 season.

In April of 1999, the team unveiled their new Titans uniforms and in August the team played its first game at Nissan Stadium (named Adelphia Coliseum at the time. The 1999 season ended with the franchise's first Super Bowl berth in the team's 40-year history. A total of 20 players endured the entire odyssey of playing in Houston in 1996, Memphis in 1997, Vanderbilt in 1998 and LP Field in 1999.



Bud Adams presents Nashville Mayor Phil Bredesen with an official team jersey.

# HISTORICAL HIGHLIGHTS

**April 16** – A tornado rips through Nashville, damaging three cranes and 10 portable trailers at the Oilers East Bank Stadium construction site.

**April 18** – In the franchise's first draft as the Tennessee Oilers, the club selects WR Kevin Dyson from Utah with its first-round selection (16th overall) in the NFL Draft.

**April 23** – Oilers finalize deal to play at Vanderbilt Stadium for the 1998 season.

**May 15** – Oilers finalize deal to acquire land in MetroCenter for a permanent practice facility to be finished in the summer of 1999.

May 28 – Oilers reach agreement with Tennessee State University to hold the Oilers 1998 Training Camp on TSU's campus. It marks the first time in club history that the Oilers have had consecutive training camps outside the state of Texas.

**July 29** – Owner K.S. "Bud" Adams, Jr., listens to the Tennesssee fans and announces that he will change the name of the team. An advisory council is later formed to research names and a "Guess the Name" contest is introduced to fans to gain additional feedback.

Oct. 18 - Oilers win first home game in Nashville, a 44-14 victory over Cincinnati.

Oct. 29 – Former Oiler and nine-time Pro Bowl Guard Mike Munchak is announced among 76 nominees for the Pro Football Hall of Fame.

**Sept. 12** – Oilers play first regular season home game in Nashville vs. San Diego Chargers.

Nov. 4 - First Oilers coach, Lou Rymkus, passes away at 78.

**Nov. 14** – Oilers owner K.S. "Bud" Adams, Jr., announces that the Oilers will become the "Tennessee Titans" beginning in 1999. "We wanted a new nickname to reflect strength, leadership and other heroic qualities," Adams said.

**Dec. 22** – Oilers owner K.S. "Bud" Adams, Jr., unveils new Tennessee Titans logo and colors, featuring the fire of the Titans and exemplifying power, strength, knowledge and excellence. "I feel we have developed a logo that fans throughout the state of Tennessee and around the country will embrace for years to come," Adams said.

Dec. 26 - Oilers era comes to end against Minnesota Vikings.

#### 1999

**January 1** – G Bruce Matthews and P Craig Hentrich earn All-Pro honors. **February 8** – G Bruce Matthews, P Craig Hentrich, RB Eddie George & TE Frank Wycheck represent AFC in Pro Bowl.

February 26 - Steve Walters (WR's) and Jim Washburn (DL) added to coaching staff.

**April 13** – Titans unveil new uniforms and helmets before packed crowd at the new stadium.

**April 17** – Titans make Florida DE Jevon Kearse their first selection in the 1999 NFL Draft.

**May 3** – Veteran players tour stadium and practice facilty. Mr. Adams presents pair of tickets to each stadium worker in appreciation of their hard work

May 3 – George Henshaw promoted to Assistant Head Coach/Running game. Jim Schwartz added to staff as Defensive Assistant/Quality Control Coach.

May 8 – Final auditions determine first ever Titans cheerleading squad.

May 13 - 11-time Pro Bowl offensive lineman Bruce Matthews re-signs with team.

May 14 - Stadium lights turned on for 100-hour test.

**May 17** – Titans announce that 1999 training camp will be held at Baptist Sports Park in Bellevue.

May 18 - Stadium sod is laid down.

July 8 - Adelphia Coliseum name and logo are unveiled at a downtown ceremony.

**July 23** – Titans name former Minnesota Senior Vice President Jeff Diamond President and Chief Operating Officer, and agree to terms with former Pittsburgh Pro Bowl quarterback Neil O'Donnell.

**July 27** – The Titans sign their first-round draft selection, Florida DE Jevon Kearse, to a multi-year contract.

**August 15** – The Tennessee franchise plays its first preseason game under the name Titans, a 22-20 loss at Kansas City. The game is the first in franchise history played in a uniform other than the Oilers.



Eddie George, Frank Wycheck, Craig Hentrich and Blaine Bishop model the Titans' new uniforms in 1999.

#### **HOME SWEET HOME**

The newly-named Tennessee Titans opened their new stadium, Adelphia Coliseum (eventually to be named Nissan Stadium) with the regular season opener on Sept. 12, 1999 against the Cincinnati Bengals. The back and forth game would end with the Titans hanging on for a 36-35 win. The win would start a historic streak of 12 consecutive wins to open the new stadium. The 12 consecutive wins were the most in the modern era for a new stadium (Texas Stadium, 9 wins in 1971) and one short of the all-time record by the Buffalo Americans in 1920. The Titans first loss in their new home would come against the Baltimore Ravens on Nov. 12, 2000. The winning streak actually began in the spring of 1998, when a devastating tornado ripped through Nashville, but only gave a glancing blow to the under construction stadium and sparing it from destruction.

**August 27** – Titans defeat Atlanta, 17-3, in the first preseason game at Adelphia Coliseum.

**September 2** – Owner K.S. "Bud" Adams, Jr. and his wife, Nancy, announce the creation of the Tennessee Titans Foundation, an organization established to serve the charitable interests of the state of Tennessee by providing financial support and other resources to non-profit organizations, enriching and strengthening communities throughout the state. Adams donates \$500,000 to start the foundation.

**September 5** – Cornerback Darryll Lewis, the team leader in interceptions in each of the past five seasons, is released.

**September 12** – Al Del Greco kicks a 33-yard field goal to lift the Titans to a 36-35 win over Cincinnati in the first regular season game and victory at Adelphia Coliseum. The win, in front of 65,272 fans, is the team's first as the Titans, and quarterback Steve McNair passes for a career-high 341 yards in the victory.

**September 26** – The team wins its first road contest as the Titans, a 20-19 victory at Jacksonville sealed by a Samari Rolle interception in the end zone with under a minute remaining.

**October 31** – Steve McNair returns after missing five games because of a back injury to lead the Titans to defeat the previously-unbeaten St. Louis Rams, 24-21 at Adelphia Coliseum. McNair is named Miller Lite NFL Player of the Week for his performance in the victory.

**December 19 -** Tennessee clinches the franchise's first playoff berth since 1993 with a 30-17 win over Atlanta at Adelphia Coliseum.

**December 22** – G Bruce Matthews, RB Eddie George, DE Jevon Kearse and TE Frank Wycheck are named to the AFC team for the Pro Bowl. Matthews extends his franchise records for consecutive and overall selections (12), and Kearse becomes the first rookie defensive end selected to the Pro Bowl in AFC history and the first in the NFL since 1978. **December 26** – Tennessee defeats Jacksonville for the fourth consecutive time, a 41-14 victory in which Steve McNair throws five touchdown passes. McNair earns his first AFC Offensive Player of the Week and his second

# HISTORICAL HIGHLIGHTS

Miller Lite NFL Player of the Week honor this season for his efforts. The win completes the first unbeaten home regular season in club history.

#### 2000

January 8 – In a play known as the "Music City Miracle," Kevin Dyson returns a Frank Wycheck lateral on a kickoff return 75 yards for a touchdown, lifting the Titans to a 22-16 victory in the AFC Wild Card playoff game over the Buffalo Bills. The improbable play, which occurred with just 16 seconds remaining in the game, gives the franchise its first playoff win in Tennessee in addition to its first since 1993.

**January 16** – Eddie George rushes for 162 yards, including a 68-yard touchdown run, as the Titans defeat the Indianapolis



Kevin Dyson races down the

Colts, 19-16, in an AFC Divisional Playoff sideline in the Music City Miracle. game at the RCA Dome.

January 23 – The Titans beat Jacksonville for the third time of the season and fifth consecutive time, using 23 second-half points en route to a 33-14 win at Alltel Stadium in Jacksonville. Steve McNair runs for two touchdowns and Derrick Mason returns a kickoff 80 yards in the win. The win sends Tennessee to its first Super Bowl in franchise history and its first AFC/AFL Championship since 1961.

**January 30** – The Titans fall short in their quest to win Super Bowl XXXIV, as Kevin Dyson is stopped one yard short of the end zone on the final play of the game in a 23-16 St. Louis Rams victory.



**February 16** – The Titans sign unrestricted free agents LB Randall Godfrey (Dallas) and T Fred Miller (St. Louis).

March 7 – Mike Heimerdinger is named offensive coordinator, replacing Les Steckel.

**March 13** – Craig Johnson (quality control/offense) and Ronnie Vinklarek (quality control/defense) are added to the coaching staff, while Jim Schwartz is promoted to linebackers coach.

**June 15** – The Titans extend the contract of Head Coach Jeff Fisher and expand his title to Executive Vice President.

July 19 – The Titans extend the contract of RB Eddie George.

**August 14** – The Titans host Monday Night Football for the first time since moving to Tennessee. A sell-out crowd of 68,072 at Adelphia Coliseum watch the Titans defeat St. Louis, 30-3, in a preseason Super Bowl XXXIV rematch

October 16 – The Titans host their first regular season Monday Night Football game at Adelphia Coliseum, a 27-13 victory over the Jacksonville Jaguars.

**November 12** – Tennessee's NFL record of 12 consecutive victories to open a new stadium ends in a 24-23 loss to the Baltimore Ravens.

**December 14** – S Blaine Bishop, RB Eddie George, T Brad Hopkins, DE Jevon Kearse, KR Derrick Mason, G Bruce Matthews, CB Samari Rolle and TE Frank Wycheck are named to the AFC team for the Pro Bowl. QB

Steve McNair is added as an alternate, giving the Titans nine players on the Pro Bowl roster, the most for the franchise since nine players were selected in 1992.

**December 17** – At Cleveland, Bruce Matthews passes brother Clay on NFL games played list at 279 games. Both are honored in pre-game ceremony. **December 25** – The Titans clinch the AFC Central Division Championship with a 31-0 victory against the Dallas Cowboys, earning a 13-3 record for the second-consecutive season and home-field advantage throughout the playoffs. The defensive unit finishes the season ranked first overall in the NFL.

#### 2001

**January 7** – Baltimore defeats the Titans, 24-10, in an AFC Divisional Playoff game at Adelphia Coliseum.

**February 1** – Defensive coordinator Gregg Williams is hired as head coach of the Buffalo Bills.

February 2 - Jim Schwartz is promoted to defensive coordinator.

**February 6** – Gunther Cunningham, former Kansas City Chiefs head coach, is named assistant head coach defense/linebackers.

March 2 - The Titans re-sign unrestricted free agent WR/KR Derrick Mason, who set an NFL record in 2000 with 2,690 all-purpose yards.

**March 7** – The Titans agree to terms with unrestricted free agent K Joe Nedney from the Carolina Panthers.

**March 28** – The Titans agree to trade their first pick (29th overall) in the 2001 NFL Draft to the St. Louis Rams for defensive end Kevin Carter.

**May 22** – The NFL announces its plans to realign divisions beginning in 2002, placing the Titans in the new AFC South with the Jacksonville Jaguars, Indianapolis Colts and expansion Houston Texans.

**August 4** – Mike Munchak, Titans offensive line coach and former Houston Oilers guard, is inducted in the Pro Football Hall of Fame after being selected for enshrinement on Jan. 27.

September 25 – Former Nashville Kats (Arena Football League) Head Coach Pat Sperduto is hired as director of arena football league operations. October 7 – Starting at center in Baltimore, Bruce Matthews plays in his 283rd NFL game and surpasses Jim Marshall for first place on league's all-time list for games played among non-kickers.

**December 30** – Eddie George records a season-high 130 yards rushing against Cleveland, marking the 30th 100-yard game of his career. Additionally, George becomes the first RB in franchise history to post 200 career pass receptions.

## 2002

January 2 – Bruce Matthews is named to his 14th consecutive Pro Bowl, tying him with Merlin Olsen for the most Pro Bowl selections in league history. Jevon Kearse also is selected for the third consecutive year.

April 5 – The team begins its fifth annual Tennessee Titans Caravan. With 16 players plus staff participating, Titans Caravan V goes on to make 64 stops, including 27 schools, in Tennessee, Kentucky and Alabama over a two-week period.

**April 20** – The Titans select DT Albert Haynesworth with their first pick (15th overall) in the 2002 NFL Draft.

**April 30** – Titans owner K.S. "Bud" Adams announces that he has purchased an expansion Arena Football League team that will begin play in Nashville in 2004. The team will keep the name of the previous AFL team that played in Nashville, the Nashville Kats.

**May 15** – The Titans reach an agreement with Citadel Communications to move the Titans' flagship radio station to Nashville's 103 WKDF (103.3 FM).

June 4 – The Titans reach a tentative agreement with Adelphia Business Solutions to have Adelphia's name removed from the coliseum, pending court approval.

**July 15** – Offensive lineman Bruce Matthews officially announces his NFL retirement from the offices of Titans owner K.S. "Bud" Adams, Jr., in Houston, Texas

**December 1** – RB Eddie George becomes franchise's all-time leading rusher, passing Earl Campbell, in victory at New York Giants.

**December 8** – Former Titans/Oilers offensive lineman Bruce Matthews is inducted into Titans' Hall of Fame and has his jersey retired during special

# HISTORICAL HIGHLIGHTS

halftime ceremony during Colts game.

**December 22** – Titans clinch inaugural AFC South Division with 28-10 victory at Jacksonville.

**December 29** – Titans go undefeated in inaugural AFC South division with 13-3 victory at Houston, securing a first-round bye in playoffs. The Titans become NFL's third team to advance to playoffs after starting their season 1-4

#### 2003

**January 1** – QB Steve McNair finishes third in league MVP voting behind Rich Gannon and Brett Favre.

**January 11** – Titans defeat Steelers 34-31 in bruising AFC Divisional Playoff Game.

**January 19** – Titans play in franchise's fourth AFC Championship Game, but fall short at Oakland, 41-24.

**January 25** – Former Houston Oilers DE Elvin Bethea named to the Pro Football Hall of Fame's 2003 class.

**February 3** – Head coach Jeff Fisher coaches the AFC to a 45-20 victory in Pro

**February 7** – Titans president Jeff Diamond signs a new one-year contract.

June 25 – Head coach Jeff Fisher agrees to terms on a long-term contract extension.

**December 7** – Frank Wycheck becomes the fourth tight end in NFL history to record



Joe Nedney's field goal beats Steelers.

500 career receptions in Tennessee's 29-27 loss at home to Indianapolis. **December 7** – WR Derrick Mason catches six passes for 64 yards at home vs. Indianapolis to record his third consecutive 1,000-yard receiving

**December 18** – The NFL announces that four Titans are going to the 2004 Pro Bowl – QB Steve McNair (named the starter), along with LB Keith Bulluck, WR Derrick Mason, and P Craig Hentrich. OT Brad Hopkins would later be named to the Pro Bowl as a reserve.

**December 21** – QB Steve McNair leads a miraculous comeback at Houston, throwing the game-winning touchdown to Drew Bennett with 17 seconds left in Tennessee's 27-24 victory on the road. In the process, McNair surpasses 3,000 passing yards for the season, joining Warren Moon as only the second QB in franchise history to do so four times.

**December 28** – Recently re-signed QB Neil O'Donnell starts following injuries to Steve McNair and Billy Volek. He threw for 232 yards and a pair of touchdowns in Tennessee's season-ending 33-13 victory over the defending Super Bowl Champion Tampa Bay Buccaneers. It marked O'Donnell's last NFL game as he would announce his retirement following the season. Eddie George becomes the 17th running back in NFL history to record 10,000 rushing yards in the team's victory over the Bucs. George

rushes for 87 yards to push him over the 1,000-yard rushing mark for the seventh time in his eight NFL seasons. It marked the final regular season game and the final home game for George as a Titan.

#### 2004

**January 2** – QB Steve McNair named NFL's co-MVP along with Colts QB Peyton Manning. Each player receives 16 votes from a national panel of 50 journalists.

January 3 – Titans defeat Ravens 20-17 in AFC Wild Card Playoff Game in Baltimore. January 10 – Titans fall at New England in AFC Divisional Playoff Game, the coldest playoff game in franchise history (four degrees, minus 10 wind chill).



Steve McNair is named NFL co-MVP at the conclusion of the 2003 season.

January 11 - K Gary Anderson, the NFL's

all-time leading scorer (2,346 points), announces his retirement after 22 seasons.

January 20 – Titans owner K.S. "Bud" Adams re-assumes team president role after Jeff Diamond's contract expires.

**January 23** – TE Frank Wycheck announces his retirement from the NFL after 11 seasons in the league.

**April 24** – Titans select a league-high 13 players in the 2004 NFL Draft, including three players in the second round (the team traded its first-round pick) – TE Ben Troupe, DE Travis LaBoy and DE Antwan Odom.

July 22 - Titans release RB Eddie George.

**September 11** – The Titans season opener at Miami is played on Saturday instead of Sunday due to impending Hurricane Ivan. Titans running back Chris Brown rushes for 100 yards in his first NFL start en route to the team's 17-7 victory.

October 11 – On Monday Night Football, Steve McNair quarterbacks the Titans to a 48-27 victory over Green Bay to give him 71 career wins as a starter, surpassing Warren Moon's previous franchise record of 70 victories. The 48 points set a Lambeau Field record for a visiting team. Also in the game, running back Chris Brown carries 27 times for 148 yards and two touchdowns, joining Stump Mitchell (St. Louis Cardinals) and Don Calhoun (New England Patriots) to become the third player in NFL history to gain 100 or more rushing yards in four of his first five NFL starts.

**December 13** – Running back Chris Brown totals 91 yards against Kansas City to become the franchise's eighth player to eclipse 1,000 season rushing yards. He finishes the season with 1,067 yards on 220 carries.

**December 19** – Titans quarterback Billy Volek becomes fourth quarterback in NFL history to pass for 400 or more yards in two consecutive games after passing for 426 yards against Kansas City (12/13) and 492 yards at Oakland (12/19). The 918-yard total is the second-best two-game total in NFL history behind Phil Simms' record of 945 yards (1985).

# 2005

**January 28** – The Arena Football League's Nashville Kats begin play under owner K.S. "Bud" Adams, Jr., winning 47-38 at the Columbus Destroyers.

**February 9** – University of Southern California assistant Norm Chow is hired as Titans offensive coordinator after a 32-year career in college football.

**February 21** – Titans part ways with six veterans – K Joe Nedney, DE Kevin Carter, CB Samari Rolle, RB/FB Robert Holcombe, T Fred Miller and WR Derrick Mason – due to salary cap concerns.

**April 23** – Titans select West Virginia cornerback Adam "Pacman" Jones with the sixth overall pick in the 2005 NFL Draft.

May 6 – Titans owner K.S. "Bud" Adams, Jr. pledges \$600,000 over three years for scholarship program that provides money for college for one student-athlete from every high school in Tennessee.

**September 6** – Through his foundation, quarterback Steve McNair organizes a relief drive for victims of Hurricane Katrina. Titans fans respond in droves, arriving at LP Field to fill over 20 tractor trailers worth of goods to be sent to the Gulf Coast region.

**September 18** – Titans General Manager Floyd Reese becomes the first GM in team history to record 100 wins as the Titans defeat the Ravens by a score of 25-10.

**October 9** – Head Coach Jeff Fisher becomes the 34th coach in NFL history and the first in franchise history to notch 100 wins as the Titans win at Houston by a score of 34-20. Also in the game, quarterback Steve McNair became the 49th player in NFL history and second player in franchise history to reach 25,000 career passing yards.



Eddie George salutes the fans following his final home game as a Titan.

# HISTORICAL HIGHLIGHTS

#### 2006

**February 12** – Titans defensive end Kyle Vanden Bosch plays in his first career Pro Bowl. In his first season with the Titans, Vanden Bosch finished fourth in the NFL with 12.5 sacks, the most by a team member since 1999. **February 24** – K.S. "Bud" Adams, Jr. is inducted into the Tennessee Sports Hall of Fame.

March 13-15 – After a delay to the start of the NFL year due to collective bargaining talks between the league and the NFL Players Association, the Titans strike quickly in the initial days of free agency. They agree to terms with four veteran unrestricted free agents – linebacker David Thornton (Indianapolis), wide receiver David Givens (New England), center Kevin Mawae (N.Y. Jets) and safety Chris Hope (Pittsburgh) – within a three day span.

**April 29** – Titans select quarterback Vince Young out of the University of Texas with the third overall pick in the 2006 NFL Draft.

**June 6** – Titans and Louisiana Pacific Corporation reach an agreement on a new naming rights sponsorship that calls for the team's home stadium to be named LP Field. LP obtains the naming rights for 10 years.

**June 9** – Titans trade quarterback Steve McNair to the Baltimore Ravens in exchange for a fourth-round draft choice in 2007.

**June 14** – Offensive tackle Brad Hopkins announces his retirement from the NFL. Hopkins retires after playing in 194 games, the third-most in franchise history at the time (Matthews, Bethea). His 188 starts were the second-most in team history for an offensive lineman (Matthews).

July 29 - Titans sign first-round pick, QB Vince Young.

**August 26** – Steve Underwood promoted to Senior Executive Vice President/Chief Operating Officer.

**August 5** – Former Houston Oilers QB Warren Moon is inducted into the Pro Football Hall of Fame.

**November 26** – Trailing 21-0 entering the fourth quarter, Vince Young leads the Titans to 24 unanswered points, posting the largest comeback by a rookie QB in NFL history. Rob Bironas' 49-yard field goal caps the stunning victory over the Giants at LP Field.

**December 3** – Rob Bironas kicks franchise-long 60-yard field goal to beat the Colts, 20-17, at LP Field. The 60-yarder tied Steve Cox and Morten Andersen for the fourth-longest field goal in NFL history.

**December 10** – Vince Young returns to his hometown and runs for a 39-yard touchdown in overtime to defeat the Texans, 26-20, at Reliant Stadium.

**December 31 –** Titans exercise 2007 option on head coach Jeff Fisher's contract.

# 2007

**January 3** – Vince Young named the Associated Press Offensive Rookie of the Year.

**January 5** – After 13 seasons at the helm, Floyd Reese resigns as general manager of the Titans.

February 1 - Vince Young named Diet Pepsi NFL Rookie of the Year.

**February 3** – Former offensive lineman Bruce Matthews becomes the first franchise player that wore the Titans uniform to be voted into the Pro Football Hall of Fame.

**February 10** – Vince Young becomes the first rookie quarterback in NFL history to play in the Pro Bowl.

**February 12** – Titans name former Oilers safety Mike Reinfeldt the team's new General Manager.

**February 28** – Vincent Marino hired from NFL office as Senior Director of Football Administration.

April 10 - NFL suspends Adam "Pacman" Jones for 2007 season.

**April 28** – Titans select Texas DB Michael Griffin with the 19th overall pick in the NFL Draft.

August 4 - Bruce Matthews inducted into Pro Football Hall of Fame.

August 4 – NFL Commissioner Roger Goodell visits Titans training camp.

September 24 – Keith Bulluck intercepts a career-high three passes as the Titans cruise to a 31-14 victory at New Orleans on Monday Night Football.

October 21 – Rob Bironas kicks an NFL-record eight field goals, including a game-winning 29-yarder, as the Titans defeat the Houston Texans 38-36 at Reliant Stadium.

**December 30** – Titans win last three regular season games, including a 16-10 victory at Indianapolis in the season finale to clinch the AFC's final playoff spot and the team's first postseason berth since 2003.

#### 2008

**January 6** – Vince Young becomes the youngest quarterback in franchise history to start in playoffs as the Titans fall 17-6 at San Diego in an AFC Wild Card game.

January 15 - Titans release offensive coordinator Norm Chow of his duties.

**January 17** – Titans hire Mike Heimerdinger as offensive coordinator.

**February 10** – Albert Haynesworth, Kyle Vanden Bosch and Rob Bironas play in Pro Bowl.

February 20 - Titans use franchise tag on DT Albert Haynesworth.

March 6 - Titans sign former Eagles DE Jevon Kearse as unrestricted free agent.

March 27 – Veteran guard Benji Olson announces retirement after 10 NFL seasons.

April 5 - Titans unveil new logo to celebrate team's 10th anniversary.

**April 17** – Titans hold press conference honoring retirement of former franchise QB Steve McNair.

April 26 – Titans select East Carolina RB Chris Johnson with first pick (24th overall) in NFL Draft.

**April 26** – Titans trade CB Pacman Jones to Dallas Cowboys for fourthround draft pick and additional considerations (resulted in 4th-round pick in 2009 from Titans to Cowboys).

**July 25** – The Titans reach a one-year contract agreement with franchised free agent defensive tackle Albert Haynesworth.

**September 7** – On the same day Titans owner K.S. "Bud" Adams, Jr. is added to the Titans/Oilers Hall of Fame, he unveils a Titans/Oilers Ring of Honor at LP Field during the season opener against Jacksonville. The initial members of the Ring of Honor include Adams, Elvin Bethea, George Blanda, Earl Campbell, Mike Holovak, Ken Houston, Mike Munchak, Jim Norton, Warren Moon and Bruce Matthews.

**September 21** – Cornerback Cortland Finnegan sets a club record with a 99-yard INT return for a TD in a win against the Houston Texans.

**September 28** – A 30-17 victory over the Minnesota Vikings at LP Field gives the Titans four consecutive wins to open the season for the first time in franchise history.

**October 19** – In a 34-10 victory at Kansas City, the Titans set a franchise rushing record with 332 rushing yards, including 168 yards by Chris Johnson and 149 yards by LenDale White.

**October 27** – At halftime of a Monday night game against the Colts at LP Field, the Titans induct Steve McNair, Eddie George and Frank Wycheck to the Titans/Oilers Hall of Fame and the Ring of Honor.

**November 2** – On a day in which the Titans win in overtime against the Green Bay Packers, the club celebrates its 100th consecutive sellout at LP Field, including every preseason, regular season and playoff game from the time the stadium opened in 1999.

**November 16** – With a 24-14 win at Jacksonville, the Titans win their 10th consecutive game to open the 2008 season and their 13th consecutive regular season game dating back to the last three regular season games of 2007.

November 27 – At Detroit on Thanksgiving, the Titans defeat the Lions 47-10, the team's seventh-highest margin of victory of all-time and Detroit's highest margin of defeat on Thanksgiving.

**December 7** – The Titans clinch the AFC South title with a 28-9 victory over the Cleveland Browns at LP Field. It is the ninth division crown in club history.

**December 16** – Six Titans are selected to the Pro Bowl – center Kevin Mawae, left tackle Michael Roos, running back Chris



Jevon Kearse celebrates the Titans' 10-0 start in 2008.

Johnson, defensive tackle Albert Haynesworth, safety Chris Hope and

# HISTORICAL HIGHLIGHTS

cornerback Cortland Finnegan. Additionally, quarterback Kerry Collins and safety Michael Griffin are named to the roster at a later date as alternates. **December 31** – The Titans defeat the Pittsburgh Steelers 31-14 to secure home-field advantage throughout the AFC Playoffs and tie the franchise record for most regular season wins (13).

#### 2009

**February 1** – Nancy Adams, co-owner, vice chairman of the board and wife of K.S. "Bud" Adams, Jr., passes away in Houston at the age of 84.

**February 12** – Chuck Cecil is elevated from secondary coach to defensive coordinator, replacing Jim Schwartz, who was hired as head coach by the Detroit Lions.

**April 1** – The Titans unveil a new logo to celebrate the club's 50th season, incorporating the Oilers' oil derrick logo with the fireball logo and the number 50.

March 2 – The Titans sign unrestricted free agent wide receiver Nate Washington from the Pittsburgh Steelers.

**April 25** – The Titans select Rutgers WR Kenny Britt with the 24th overall selection in the 2009 NFL Draft, the first of 11 Titans draft choices.

July 4 - Former Titans quarterback Steve McNair is shot and killed in Nashville

**July 8-9** – The Titans open LP Field to the public for fans to pay their respects to Steve McNair. On July 9, a memorial service is held at Mt. Zion Baptist Church in Whites Creek, Tenn.

**July 11** – After a funeral service at Reed Green Coliseum in Hattiesburg, Miss., Steve McNair's body is laid to rest at Griffith Cemetery, approximately 20 miles from his home in Mt. Olive, Miss.

**August 3** – The Titans celebrate the 50th anniversary (Aug. 3, 1959) of K.S. "Bud" Adams, Jr.'s announcement of Houston's entry in the American Football League.

**August 6** – The Titans announce that they will wear a "9" helmet sticker during the season to honor the late Steve McNair. The sticker appears on the back of the helmet and remains in place throughout the entire 2009 season.

**August 9** – In a 21-18 Hall of Fame Game victory over the Buffalo Bills in Canton, Ohio, the Titans debut their 50th anniversary "legacy" uniforms. They wear the uniforms a total of four times in 2009.

October 18 – The Titans suffer the worst loss in franchise history at New England, losing 59-0 in their sixth consecutive loss to open the season. After a bye the next week, they win five consecutive games and finish at 8-8, becoming the only team in NFL history to win more than six games after starting the season at 0-6.

**November 1** – At LP Field, Chris Johnson rushes for 228 yards in a victory over the Jacksonville Jaguars to set a new franchise single-game rushing record.

**November 29** – Quarterback Vince Young leads a 99-yard drive in the final minutes of a game against the Arizona Cardinals to give the Titans a 20-17 win at LP Field. Young connects with rookie wide receiver Kenny Britt on a 10-yard touchdown pass as time expires.

# 2010

January 3 – With a 134-yard rushing performance in the season finale at Seattle, running back Chris Johnson becomes the sixth player in NFL history to reach 2,000 rushing yards in a season. Totaling 2,006 yards on 358 carries, he joined Eric Dickerson, Jamal Lewis, Barry Sanders, Terrell Davis and O.J. Simpson as the only players to accomplish the feat. He also set a new team single-season rushing record (Earl Campbell), and he became the NFL's new single-season leader in total yards from scrimmage (2,509), surpassing Marshall Faulk's former record. The Titans defeat the Seahawks 17-13.

**January 13** – Running back Chris Johnson is named Associated Press NFL Offensive Player of the Year.

**February 18** – The Titans' all-time leading punter, Craig Hentrich, announces his NFL retirement.

**April 22** – The Titans select Georgia Tech defensive end Derrick Morgan with the 16th overall pick in the NFL Draft.

October 24 – The Titans open the season with a 5-2 start after defeating the Philadelphia Eagles 37-19. Wide receiver Kenny Britt amasses the fifth-

most receiving yards in franchise history with 225 yards on a career-high seven receptions with three touchdowns.

**November 21** – Marc Mariani returns a punt 87 yards for a touchdown against Washington becoming just the second Titans/Oilers player to record a punt return and a kickoff return for touchdowns in the same regular season.



Johnson poses with offensive players and coaches after becoming just the sixth player in NFL history to reach 2,000 yards rushing in a season.

#### 2011

**January 21** – The Titans release defensive coordinator Chuck Cecil of his duties.

**January 28** – The Titans and head coach Jeff Fisher agree to part ways. **February 7** – The Titans name Mike Munchak the 16th head coach in

Franchise history.

**February 8** – The Titans release offensive coordinator Mike Heimerdinger of his duties.

**February 12 –** The Titans hire Jerry Gray as defensive coordinator.

**February 15** – The Titans hire Chris Palmer as offensive coordinator.

**March 4** – The Collective Bargaining Agreement between the NFL and the Players Association expires.

March 11 – NFL players are locked out of team facilities due to the collective bargaining stalemate between the clubs and NFL Players Association.

**April 28** – The Titans select Washington quarterback Jake Locker with the eighth overall pick in the NFL Draft.

July 25 - The lockout ends after a new CBA is reached.

July 28 - The Titans terminate quarterback Vince Young's contract.

**July 29** – On the day players report to training camp, the Titans sign unrestricted free agent quarterback Matt Hasselbeck. In total, within a week of the lockout ending, the Titans sign contracts with nine draft choices, 14 rookie free agents, three restricted free agents and eight unrestricted free agents.

**September 1** – The Titans and Chris Johnson agree to terms on a new, multi-year contract, ending the running back's holdout.

**September 18** – Mike Munchak notches his first victory as a head coach as the Titans defeat the Baltimore Ravens 26-13 at LP Field.

October 19 – The Titans and Nashville Mayor Karl Dean announce proposed renovation plans for LP Field, including much larger and sharper video screens, a greatly enhanced sound system, elevators to provide service for upper deck seat holders, and general improvements to LP Field infrastructure. The team announces that the improvements would not require new revenues, but instead will be covered by user fees already being collected.

**December 7** – Metro Council approves a bond issuance of up to \$28 million to finance renovations at LP Field.

#### 2012

January 1 - With a 23-22 victory in the season finale at Houston, the franchise records its 400th all-time win in the regular season and

# HISTORICAL HIGHLIGHTS

playoffs, all under the ownership of K.S. "Bud" Adams, Jr. In the victory, Matt Hasselbeck eclipses 3,500 passing yards on the season and Nate Washington reaches the 1,000-yard receiving mark. Additionally, Chris Johnson records 1,000 rushing yards for the fourth consecutive season.

**January 18** – The Titans elevate Mike Reinfeldt to senior executive vice president/chief operating officer and Ruston Webster to executive vice president/general manager. Lake Dawson is promoted to vice president of player personnel.

**February 4** – Titans Owner K.S. "Bud" Adams, Jr. is named the first winner of the NFL's Salute To Service Award. Adams is recognized at the NFL Honors event for his outstanding efforts in supporting U.S. service members and veterans.

**March 5** – The Titans use the franchise tag on safety Michael Griffin, who was scheduled to become an unrestricted free agent on March 13.

**April 26** – The Titans select Baylor wide receiver Kendall Wright with the 20th overall pick in the 2012 NFL Draft.

**June 19** – The Titans reach an agreement with franchise player Michael Griffin on a long-term contract.

**July 30** – Wide receiver O.J. Murdock is found dead in Tampa, Fla., of a self-inflicted wound.

August 3 – Former Titans linebacker Keith Bulluck announces his retirement from the NFL during a press conference at Baptist Sports Park. September 23 – In a 44-41 overtime victory over the Detroit Lions, the Titans become the first team in NFL history to score five touchdowns of 60 yards or longer in a game, reaching the end zone on a punt return by Tommie Campbell, a kickoff return by Darius Reynaud, a fumble return by Alterraun Verner and touchdown receptions by Jared Cook and Nate Washington. Locker passes for 378 yards in his first career win as a starter. November 26 – The Titans dismiss offensive coordinator Chris Palmer and name quarterbacks coach Dowell Loggains as the new offensive coordinator.

**December 17** – In a 14-10 victory over the New York Jets on *Monday Night Football*, Chris Johnson sets a franchise record with a 94-yard touchdown run.

**December 30** – The Titans defeat the Jacksonville Jaguars 38-20 and become the first team in NFL history with two punt return touchdowns (both by Darius Reynaud) and two interception return touchdowns (both by Zach Brown) in the same game. They also become only the second team in NFL history with four total return touchdowns in a game.

**December 31** – Mike Reinfeldt is dismissed as senior executive vice president/chief operating officer.

#### 2013

**February 2** – Former Oilers defensive tackle Curley Culp is selected for enshrinement in the Pro Football Hall of Fame.

March 14 – The Titans sign tight end Delanie Walker as an unrestricted free agent from the San Francisco 49ers.

April 1 - Former Oilers head coach Jack Pardee passes away.

**July 11** – Titans team headquarters is renamed Saint Thomas Sports Park after Saint Thomas Hospital announces it is renaming its Baptist Hospital properties.

October 18 - Former Oilers head coach Bum Phillips passes away.

October 21 – At his home in Houston, Titans Founder, Owner, Chariman of the Board, President and CEO K.S. "Bud" Adams, Jr. passes away from natural causes at the age of 90. Called a "pioneer and innovator" by NFL Commissioner Roger Goodell upon his death, Adams was in his 54th year leading the organization.

October 28 - K.S. "Bud" Adams, Jr. is entombed at Forest Park Westheimer Cemetery in Houston.

**October 29** – The Titans announce Tommy Smith will be team president and chief executive officer; Susie Adams Smith and Amy Adams Hunt will serve as co-chairpersons; and Kenneth Adams IV will join the Titans board as a director.

# 2014

January 4 – The Titans and head coach Mike Munchak agree to part ways.

January 13 – San Diego Chargers offensive coordinator and former

Arizona Cardinals head coach Ken Whisenhunt is hired as the 17th head coach in Titans/Oilers history.

April 4 - The Titans release running back Chris Johnson.

May 8 - The Titans select Michigan tackle Taylor Lewan with the 11th overall pick in the 2014 NFL Draft.

#### 2015

**March 20** – President and CEO Tommy Smith announces he is retiring from that role. The Titans begin the search process for a new team CEO/president and install Steve Underwood as interim president.

**April 30** – The Titans select Oregon quarterback Marcus Mariota with the second overall pick in the 2015 NFL Draft.

June 25 – The Titans and Nissan announce a 20-year agreement to rename the team's home venue Nissan Stadium.

**September 1** – Following a bout with cancer, 85-year-old Titans scout C.O. Brocato dies. Brocato spent 40 years with the organization after joining the club in 1975.

**September 13** – Quarterback Marcus Mariota makes his regular season debut, completing 13 of 15 passes for 209 yards with four touchdowns and no interceptions (158.3 passer rating). He becomes the second rookie in NFL history to throw four touchdown passes in a season opener, joining Fran Tarkenton (1961).

**November 3** – The Titans relieve head coach Ken Whisenhunt of his duties and name assistant head coach/tight ends Mike Mularkey as interim head coach for the remainder of the season.

#### 2016

**January 4** – The Titans relieve general manager Ruston Webster of his duties. Steve Underwood is named as the team's president and chief executive officer on a permanent basis, with the interim tag removed from his title.

**January 14** – The Titans hire Tampa Bay Buccaneers director of player personnel Jon Robinson as general manager.

**January 16** – Mike Mularkey is named as the 18th head coach in franchise history, taking over the role after serving the final nine games of 2015 as the interim head coach.

**April 14** – Two weeks prior to the 2016 NFL Draft, the Titans trade the first overall pick to the Los Angeles Rams. The Titans also deal a fourth-round pick and a sixth-round pick in the deal. In exchange, the Titans receive a first-round pick (15th overall), a pair of second-round picks and a third-round pick in 2016, plus the Rams' 2017 first- and third-rounders.

**December 20** – Running back DeMarco Murray, tight end Delanie Walker, tackle Taylor Lewan, outside linebacker Brian Orakpo and defensive tackle Jurrell Casey are named to the Pro Bowl, giving the Titans five or more Pro Bowl selections for the first time since 2008.

#### 2017

**January 5** – Jon Robinson is promoted to executive vice president/general manager.

**April 27** – The Titans select wide receiver Corey Davis (fifth overall) and cornerback Adoree' Jackson (18th overall) in the first round of the 2017 NFL Draft, marking the first time the team makes two picks in the first round since 1987.

**December 19** – Defensive tackle Jurrell Casey, punter Brett Kern and tackle Taylor Lewan are named to the Pro Bowl. Safety Kevin Byard, special teamer Brynden Trawick and tight end Delanie Walker are later named to the squad, giving the Titans five or more Pro Bowl selections in consecutive seasons.

**December 31** – The Titans clinch their 22nd playoff berth in franchise history with a 15-10 victory over the Jacksonville Jaguars in the regular season finale at Nissan Stadium.

## 2018

**January 6** – The Titans open the NFL postseason with a 22-21 win over the Kansas City Chiefs at Arrowhead Stadium, giving the franchise its first postseason win since Jan. 3, 2004. After the Titans trailed 21-3 at the start of the second half, their victory tied for the second-largest comeback by a road team in NFL playoff history.

# HISTORICAL HIGHLIGHTS



Controlling owner Amy Adams Strunk, along with current and former Titans players, unveiled the team's new uniforms on April 4, 2018.

**January 15** – The Titans and head coach Mike Mularkey agree to part ways.

**January 20** – Houston Texans defensive coordinator Mike Vrabel is hired as the 19th head coach in Titans/Oilers history.

**February 3** – Former Oilers outside linebacker Robert Brazile is elected to the Pro Football Hall of Fame (inducted Aug. 4, 2018).

**April 4** – In downtown Nashville, the Titans unveil new uniforms in front of an estimated audience of 15,000-20,000 fans. The event marked the first significant uniform alterations for the club since 1999.

May 23 - In Atlanta at the annual Spring League Meeting, the NFL announces that the 2019 NFL Draft will take place in Nashville.

**September 9** – The Titans and Dolphins open the 2018 season with a seven-hour, 10-minute contest, the longest NFL game since the 1970 merger. The game features two separate lightning delays that totaled three hours and 59 minutes.

**October 21** – The Titans travel to London to face the Los Angeles Chargers at Wembley Stadium. The contest marks the franchise's first regular season game at an overseas location.

**December 6** – Running back Derrick Henry sets a franchise record with 238 rushing yards and ties a franchise mark with four rushing touchdowns, including an NFL-record-tying 99-yard rushing score against Jacksonville. **December 20** – Defensive tackle Jurrell Casey, punter Brett Kern and tackle Taylor Lewan are named to the Pro Bowl.

#### 2019

**February 2** – Former Titans center Kevin Mawae is elected to the Pro Football Hall of Fame (inducted Aug. 3, 2019).

April 25-27 – The 2019 NFL Draft is held in downtown Nashville. Nashville shatters a draft record with more than 600,000 fans attending during the three-day event and sets another draft record with more than 47.5 million television viewers. For the city of Nashville, the event generated a record \$133 million in direct spending, a 79 percent increase over the previous draft in Dallas (\$74 million). The economic impact was another record-breaker at \$224 million, also a 79 percent increase over the \$125 million in 2018.



The 2019 NFL Draft was held in downtown Nashville.

**April 25** – The Titans select Mississippi State defensive lineman Jeffery Simmons with the 19th overall pick in the first round of the 2019 NFL Draft. **June 12** – Titans controlling owner Amy Adams Strunk announces that the franchise will retire Steve McNair's No. 9 jersey and Eddie George's No. 27 jersey.

**July 30** – Titans controlling owner Amy Adams Strunk announces \$450,000 in grant funding to 10 local non-profit organizations in the spaces of education, African American history and culture, social justice, diversionary and re-entry programs, immigrant outreach and domestic violence and sexual assault. The National Museum of African American Music and the NAACP Freedom Fund each receive \$100,000 grants.

**September 15** – During a halftime ceremony in a game against the Indianapolis Colts, the Titans retire Steve McNair's No. 9 jersey and Eddie George's No. 27 jersey.

**November 13** – The Titans announce plans to begin a 60,000-square-foot expansion of Saint Thomas Sports Park, nearly doubling the footprint of the team's headquarters in Nashville.

**December 13** – The Titans hold a groundbreaking ceremony for the expansion of Saint Thomas Sports Park. Controlling owner Amy Adams Strunk is joined by Tennessee Governor Bill Lee and U.S. Senators Lamar Alexander and Marsha Blackburn.

**December 29** – The Titans conclude the 2019 season with a 35-14 victory at Houston. They finish the regular season 9-7 and clinch a wild card playoff berth. Derrick Henry rushes for 211 yards (fifth-most in franchise history) and three touchdowns, and in the process, he captures the 2019 NFL rushing title with 1,540 rushing yards. A.J. Brown's 124 yards in the game make him the franchise's third 1,000-yard rookie receiver (Bill Groman and Ernest Givins).

#### 2020

**January 4** – The Titans defeat the New England Patriots 20-13 in a wild card game. Derrick Henry rushes for 182 yards to set a new franchise postseason record.

**January 11** – The Titans defeat the Baltimore Ravens 28-12 in a divisional playoff game. Derrick Henry rushes for 195 yards to establish a franchise postseason record for the second consecutive week.

**January 19** – The Titans play at Kansas City in their first AFC Championship Game since Jan. 19, 2003. Their playoff run comes to an end with a 35-24 loss to the Chiefs.

**March 4** – The Titans Foundation and controlling owner Amy Adams Strunk announce a donation of \$1 million to The Community Foundation of Middle Tennessee following the devastation of an EF-3 tornado that swept through the region on the night of March 2-3. The NFL Foundation also contributes \$250,000. On March 6, Titans players and staff members volunteer with the cleanup and relief effort in Nashville.

**March 15** – A new collective bargaining between the NFL and NFL Players Association is ratified. The agreement runs through the 2030 season.

**March 15** – The Titans announce a multi-year contract extension with quarterback Ryan Tannehill.

**March 16** – The NFL announces the postponement of all in-person offseason programs in response to the coronavirus pandemic. Teams are later given the option of conducting virtual offseason programs but are prohibited from gathering at team facilities for the duration of the offseason. **March 16** – The Titans place the franchise tag on running back Derrick

Henry and later come to terms on a long-term contract agreement.

**April 23** – The 2020 NFL Draft is held in a virtual setting with all team personnel and draftees at their own homes due to the COVID-19 pandemic. **May 8** – The Titans elevate Burke Nihill to team president/CEO after Steve Underwood announces his retirement from a full-time role.

June 11 – Titans controlling owner Amy Adams Strunk adds her voice and the voice of the organization to support the peaceful protests calling for equality and denouncing racism in the wake of the death of George Floyd. "Hearts, minds and institutions need to change throughout our country," she says. "Those who face racism need to be heard, and more importantly, understood by those who haven't listened before ... Hearing our players and coaches speak over the last two weeks has been constructive to this vital discussion. I support our players using peaceful protests and their platforms to advance us as a nation. I would encourage those who

# HISTORICAL HIGHLIGHTS



haven't thought about these issues before to understand the pain, anger and frustration of the black community. Black lives matter. We should all agree on that."

**July 25 -** The NFL cancels all 2020 preseason contests and modifies all team's training camps because of safety protocols involving the COVID-19 pandemic. However, the 2020 regular season starts as scheduled.

October 13 - The Titans defeat the Buffalo Bills 42-16 at Nissan Stadium in the NFL's second Tuesday game since 1946. Positive COVID-19 test results force the Titans to close their headquarters on Tuesday, Sept. 29, and reschedule their game with the Pittsburgh Steelers. The facility does not reopen until Saturday, Oct. 10. Following just three days of in-person activities, the Titans take the field against the previously unbeaten Bills and win convincingly. At the time of the Bills game, the Titans had eight players on their reserve/COVID-19 lists, including five from their active/inactive roster. At the outbreak's peak, there were a total of 14 players on the reserve/COVID-19 lists.

**December 18 -** The Titans and the City of Nashville announce that they are engaged in formal discussions regarding the future of Nissan Stadium. The discussions aim to secure the Titans' future in Nashville and facilitate the creation of a new Nashville neighborhood surrounding the facility.

#### 2021

January 3 - The Titans clinch the AFC South division crown with a 41-38 victory over the Houston Texans after practice squad call-up kicker Sam Sloman bounces a 37-yard field goal attempt off the right upright and through as time expires in regulation. It gives the Titans their first AFC South championship since 2008. In the victory, Derrick Henry captures his second consecutive NFL rushing title after posting a franchise-record 250 rushing yards. He accumulates 2,027 rushing yards on the 2020 season, making him just the eighth player in NFL history to reach the 2,000-yard rushing mark.

**February 6** – Running back Derrick Henry is named Associated Press NFL Offensive Player of the Year.

**June 6** – The Titans acquire wide receiver Julio Jones in a trade with the Atlanta Falcons. The Titans send a 2022 second-round pick and a conditional 2023 fourth-round selection to Atlanta in exchange for Jones and a 2023 sixth-round pick.

**September 26 -** The Titans induct former Oilers coach O.A. "Bum" Phillips into the franchise's Ring of Honor. Phillips was the personification of the 'Luv Ya Blue Era' as the head coach of the Oilers for six seasons (1975-80). Upon leaving the organization, he owned a .608 winning percentage (59-38), the best at that time by any Oilers head coach with at least two full seasons.

**November 21 -** The Titans induct former head coach Jeff Fisher and former general manager Floyd Reese into the franchise's Ring of Honor. Fisher is the winningest coach in franchise history, amassing 147 wins from 1994-2010 and the team's only Super Bowl appearance following the 1999 season. Reese had a 21-year run (1986-2006) with the Oilers/Titans as a coach and executive and is the winningest general manager in franchise history.

#### 2022

**January 2 -** The Titans defeat the Miami Dolphins 34-3 at Nissan Stadium, clinching their second consecutive AFC South division title. It marks the organization's first back-to-back division titles since the Oilers won the AFL Eastern division each season from 1960 to 1962.

**January 9 -** The Titans finish the 2021 regular season with a 28-25 victory at Houston and in the process earned the No. 1 seed in the AFC playoffs for the first time since 2008. The Titans set an NFL record for a non-strike year by using 91 total players in 2021.

**February 10** - Mike Vrabel is named the Associated Press NFL Coach of the Year, becoming the franchise's first head coach to accomplish the feat. He also earned NFL Coach of the Year honors from the Pro Football Writers of America, Sporting News, 101 Awards and the NFL on FOX Awards.

**April 28** - During the first round of the 2022 NFL Draft, the Titans trade wide receiver A.J. Brown to the Philadelphia Eagles in exchange for a first-round pick (18th overall) and a third-round pick (101st overall).

**October 18** - Former Titans tight end Delanie Walker announces his retirement at Nissan Stadium. He finishes his career as a three-time Pro Bowl selection (2015-17), four-time captain and two-time Walter Payton NFL Man of the Year nominee (2013, 2015).

October 20 - At Tennessee State University, the Titans announce a new community benefits platform with 16 local and regional organizations. The



ONE Community platform includes multi-faceted programs to reach many of Nashville's most underserved communities with a focus on three areas: Opportunity, Neighborhoods and Education.

**October 30** - At Houston, running back Derrick Henry rushes for 219 yards and two touchdowns, giving him 75 total career touchdowns to break Eddie George's franchise record (74).

**December 6** - The Titans part ways with general manager Jon Robinson. Vice president of player personnel Ryan Cowden will lead the player personnel department for the remainder of the 2022 season.

# 2023

**January 18** - Former San Francisco 49ers director of player personnel Ran Carthon is hired as the 14th general manager in franchise history.

**January 31** - The Titans announce that a monofilament, synthetic turf playing surface will be installed at Nissan Stadium, citing a review of both injury data and the growth patterns of natural grass in the region leading to the decision.

**February 24** - The Titans and Nashville Mayor John Cooper submit an agreement for approval by the Nashville Metro Council to build a new, enclosed stadium on Nashville's East Bank.

April 11 - The Titans announce a multi-year contract extension with defensive tackle Jeffery Simmons.

April 26 - The Titans receive final approval from the Metropolitan Nashville Council with a 26-12 vote to move forward with plans to build a new, enclosed stadium set on Nashville's East Bank. The stadium agreement includes a new 30-year lease and non-relocation pact between the Titans and the Nashville Sports Authority. The terms remove the previous obligation of Nashville's General Fund to maintain and upgrade the

# HISTORICAL HIGHLIGHTS

stadium and return 66 acres of land to the City of Nashville previously restricted by parking lots through 2039. The team will contribute nearly \$48 million over the life of the lease to the Nashville Needs Impact Fund, a fund directed by the Metro Council to support city needs such as public education, public transit, affordable housing, and several other areas. The new stadium, estimated at 1.75 million square feet with a seating capacity of approximately 60,000, is anticipated to bring in year-round major events; will host Tennessee State University home football games, extending the long-standing partnership between TSU and the Titans; and include a 12,000 square foot community space to host classes for local schools, job trainings, and other community events. The Titans are responsible for \$840 million of stadium funding and any cost overruns. The State of Tennessee will contribute \$500 million, and the remaining \$760 million of the \$2.1 billion budget will come from revenue bonds issued by the Metro Sports Authority to be repaid through a one-percent increase in Davidson County's hotel occupancy tax, in-stadium sales tax, 50 percent of sales tax from future development of the stadium's campus, rent paid by the team, and a pre-existing ticket tax of three dollars per ticket sold that will carry over to the new building. The stadium budget includes stadium-related infrastructure required to open the building.

**June 1 -** Titans all-time leading punter Brett Kern announces his NFL retirement at Ascension Saint Thomas Sports Park. At the time of his retirement, he ranks as the franchise's all-time career leader in punts (923), gross punting average (45.9 yards), net punting average (40.8) and punts placed inside the 20 (373), and his 197 career games played with the team ranks third in club history behind Bruce Matthews (296) and Elvin Bethea (210).

# **HOME/AWAY WIN-LOSS RECORDS**

<b>Year</b> 1960		REGULA		SON			REGUL	AR SEA	SON
		HOME							
		HOME	RECO	RD			ROAD	RECOF	₹D
1960	W	L	Т	Pct.	Year	W	L	Т	F
1000	6	1	0	.857	1960	4	3	0	.5
1961	6	1	0	.857	1961	4	2	1	.6
1962	6	1	0	.857	1962	5	2	0	.7
1963	4	3	0	.571	1963	2	5	0	.2
1964	3	4	0	.429	1964	1	6	0	
1965	3	4	0	.429	1965	1	6	0	
1966	3	4	0	.429	1966	0	7	0	
1967	5	2	0	.714	1967	4	2	1	
1968	3	4	0	.429	1968	4	3	0	
1969	4	2	1	.643	1969	2	4	1	
1970	1	6	0	.143	1970	2	4	1	
1971	3	3	1	.500	1971	1	6	0	
972	1	6	0	.143	1972	0	7	0	
		7				1			
1973	0		0	.000	1973		6	0	
1974	3	4	0	.429	1974	4	3	0	
1975	5	2	0	.714	1975	5	2	0	
1976	3	4	0	.429	1976	2	5	0	
1977	5	2	0	.714	1977	3	4	0	.4
1978	5	3	0	.625	1978	5	3	0	
979	6	2	0	.750	1979	5	3	0	
980	6	2	0	.750	1980	5	3	0	
1981	5	3	0	.625	1981	2	6	0	
1982	1	4	0	.200	1982	0	4	0	
983	2	6	0	.250	1983	0	8	0	
1984	2	6	0	.250	1984	1	7	0	
1985	4	4	0	.500	1985	1	7	0	-
1986	4	4	0	.500	1986	1	7	0	-
987	5	2	0	.714	1987	4	4	0	
988	7	1	0	.875	1988	3	5	0	
989	6	2	0	.750	1989	3	5	0	
990	6	2	0	.750	1990	3	5	0	.;
991	7	1	0	.875	1991	4	4	0	
1992	5	3	0	.625	1992	5	3	0	
1993	7	1	0	.875	1993	5	3	0	
1994	2	6	0	.250	1994	0	8	0	
1995	3	5	0		1995	4	4	0	
				.375					
1996	2	6	0	.250	1996	6	2	0	-
1997	6	2	0	.750	1997	2	6	0	
1998	3	5	0	.375	1998	5	3	0	
999	8	0	0	1.000	1999	5	3	0	
2000	7	1	0	.875	2000	6	2	0	
2001	3	5	0	.375	2001	4	4	0	
2002	6	2	0	.750	2002	5	3	0	
2003	7	1	0	.875	2003	5	3	0	
2004	2	6	0	.250	2004	3	5	0	
2005	3	5	0	.375	2005	1	7	0	
2006	4	4	0	.500	2006	4	4	0	
2007	5	3	0	.625	2007	5	3	0	٠.
2008	7	1	0	.875	2008	6	2	0	-
2009	5	3	0	.625	2009	3	5	0	
2010	3	5	0	.375	2010	3	5	0	-
2011	5	3	0	.625	2011	4	4	0	
2012	4	4	0	.500	2012	2	6	0	
013	3	5	0	.375	2013	4	4	0	
014	1	7	0	.125	2014	1	7	0	
2015	1	7	0	.125	2015	2	6	0	
2016	5	3	0	.625	2016	4	4	0	
2017	6	2	0	.750	2017	3	5	0	
2018	6	2	0	.750	2018	3	5	0	-
2019	4	4	0	.500	2019	5	3	0	
2020	5	3	0	.625	2020	6	2	0	
2021	7	2	0	.778	2021	5	3	0	
2022	3	5	0	.375	2022	4	5	0	
2023	1	0	0	1.000	2023	0	2	0	.(
-	269	213	2	.558	Totals:	202	279	4	

ALL-TIME FRANCHISE TOTALS (REGULAR SEASON ONLY)

W
L
T
Pct.

# MONTH-BY-MONTH WIN-LOSS RECORDS

YEAR	AUG.	SEPT.	ост.	NOV.	DEC.	JAN.	TOTAL
1960	0-0	2-1	3-1	3-1	2-1	0-0	10-4
1961	0-0	1-1	2-2-1	4-0	3-0	0-0	10-3-1
1962	0-0	2-1	2-2	4-0	3-0	0-0	11-3
1963	0-0	2-2	3-1	1-2	0-3	0-0	6-8
1964	0-0	2-1	0-4	0-5	2-0	0-0	4-10
1965	0-0	2-1	2-2	0-4	0-3	0-0	4-10
1966	0-0	2-2	1-3	0-3	0-3	0-0	3-11
1967	0-0	1-2	3-0-1	2-1	3-1	0-0	9-4-1
1968	0-0	1-3	2-2	2-2	2-0	0-0	7-7
1969	0-0	2-1	2-2	1-2-2	1-1	0-0	6-6-2
1970	0-0	1-1	1-2-1	1-4	0-3	0-0	3-10-1
1971	0-0	0-2	1-3-1	0-4	3-0	0-0	4-9-1
1972	0-0	0-2	1-4	0-4	0-3	0-0	1-13
1973	0-0	0-3	0-4	1-3	0-3	0-0	1-13
1974	0-0	1-2	1-3	3-1 2-3	2-1	0-0	7-7
1975 1976	0-0 0-0	2-0 2-1	3-1 2-2	2-3 1-4	3-0 0-2	0-0 0-0	10-4 5-9
1970	0-0	2-1	2-2 1-4	3-1	0-2 2-1	0-0	8-6
1977	0-0	2-0	3-2	4-0	1-2	0-0	10-6
1979	0-0	4-1	2-2	4-0	1-2	0-0	11-5
1980	0-0	3-1	2-2	3-2	3-0	0-0	11-5
1981	0-0	2-2	2-2	1-4	2-1	0-0	7-9
1982	0-0	1-1	0-0	0-2	0-4	0-1	1-8
1983	0-0	0-4	0-5	1-3	1-2	0-0	2-14
1984	0-0	0-5	0-4	2-2	1-2	0-0	3-13
1985	0-0	1-3	2-2	2-2	0-4	0-0	5-11
1986	0-0	1-3	0-4	2-3	2-1	0-0	5-11
1987	0-0	1-1	3-1	2-3	3-1	0-0	9-6
1988	0-0	3-1	3-2	3-1	1-2	0-0	10-6
1989	0-0	1-2	3-2	3-1	2-2	0-0	9-7
1990	0-0	2-2	2-2	2-1	3-2	0-0	9-7
1991	0-0	3-1	4-0	2-2	2-2	0-0	11-5
1992	0-0	3-1	2-1	2-3	3-1	0-0	10-6
1993	0-0	1-3	2-1	4-0	4-0	1-0	12-4
1994	0-0	1-3	0-4	0-4	1-3	0-0	2-14
1995	0-0	2-2	1-3	2-2	2-2	0-0	7-9
1996	0-0	2-2	3-1	1-3	2-2	0-0	8-8
1997	1-0	0-3	3-1	3-2	1-2	0-0	8-8
1998	0-0 0-0	1-3 3-0	2-1 3-1	3-2 3-1	2-2 3-1	0-0 1-0	8-8
1999 2000	0-0	2-1	5-0	2-2	4-0	0-0	13-3 13-3
2000	0-0	0-2	2-2	2-2 2-2	4-0 3-2	0-0	7-9
2001	0-0	1-3	2-2 2-1	3-1	5-2 5-0	0-0	7-9 11-5
2002	0-0	3-1	3-1	3-0	3-2	0-0	12-4
2004	0-0	1-2	2-3	1-2	0-4	1-0	5-11
2005	0-0	1-2	1-4	1-2	1-3	0-1	4-12
2006	0-0	0-3	2-2	2-2	4-1	0-0	8-8
2007	0-0	2-1	3-1	1-3	4-1	0-0	10-6
2008	0-0	4-0	3-0	4-1	2-2	0-0	13-3
2009	0-0	0-3	0-3	5-0	2-2	1-0	8-8
2010	0-0	2-1	3-2	0-3	1-3	0-1	6-10
2011	0-0	2-1	2-2	2-2	2-2	1-0	9-7
2012	0-0	1-3	2-2	1-2	2-3	0-0	6-10
2013	0-0	3-1	0-3	2-2	2-3	0-0	7-9
2014	0-0	1-3	1-3	0-4	0-4	0-0	2-14
2015	0-0	1-2	0-3	1-4	1-3	0-1	3-13
2016	0-0	1-2	3-2	2-2	2-1	1-0	9-7
2017	0-0	2-1	2-2	3-1	2-3	0-0	9-7
2018	0-0	3-1	0-3	2-2	4-1	0-0	9-7
2019	0-0	2-2	2-2	2-1	3-2	0-0	9-7 44-5
2020	0-0	3-0	2-1	3-2	2-2	1-0	11-5
2021	0-0 0-0	2-1	4-1 4-0	2-2 2-2	2-1 0-5	2-0	12-5
2022 2023	0-0	1-2 1-2	4-0 0-0	2-2 0-0	0-5 0-0	0-1 0-0	7-10 1-2
TOTALS	1 <b>-0</b>	101-112	120-128-4	123-131-2	117-115	9-6	471-492-6
IOIALO	1-0	101-112	120-120-4	125-151-2	111-113	3-0	711-734-0

# SITUATIONAL REGULAR SEASON WIN-LOSS RECORD

# **VS. AFL TEAMS**

Total: 70-66-4 Home: 44-26-1 Away: 26-40-3

# **VS. AFC TEAMS (1970-PRESENT)**

Total: 297-327-1 Home: 174-138-0 Away: 123-189-1

# **VS. AFC SOUTH TEAMS**

Total: 63-63-0 Home: 34-29-0 Away 29-34-0

# **VS. AFC NORTH TEAMS (2002-PRESENT)**

Total: 19-24-0 Home: 10-11-0 Away: 9-13-0

#### VS. AFC CENTRAL TEAMS (1970-2001)

Total: 100-110-0 Home: 55-51-0 Away: 45-59-0

#### **VS. AFC EAST TEAMS**

Total: 56-62-0 Home: 34-21-0 Away: 22-41-0

#### **VS. AFC WEST TEAMS**

Total: 59-68-1 Home: 41-26-0 Away: 18-42-1

# **VS. NFC TEAMS (1970-PRESENT)**

Total: 104-99-1 Home: 52-49-1 Away: 52-50-0

# **VS. NFC SOUTH TEAMS**

Total: 14-9-0 Home: 7-4-0 Away: 7-5-0

# **VS. NFC NORTH TEAMS (2002-PRESENT)**

Total: 14-7-0 Home: 7-3-0 Away: 7-4-0

# VS. NFC CENTRAL TEAMS (1970-2001)

Total: 21-18-0 Home: 12-8-0 Away: 9-10-0

# **VS. NFC EAST TEAMS**

Total: 29-34-0 Home: 13-18-0 Away: 16-16-0

# **VS. NFC WEST TEAMS**

Total: 26-32-1 Home: 13-16-1 Away: 13-16-0

# **MONDAY NIGHT FOOTBALL**

Total: 25-19-0 Home: 15-9-0 Away: 10-10-0

#### WEEK AFTER MNF

Total: 22-22-0 Home: 16-8-0 Away: 6-14-0

#### SUNDAY NIGHT FOOTBALL

Total: 12-12-0 (ESPN 8-6; TNT 2-2; NBC 2-4)

Home: 8-5-0 Away: 4-7-0

#### TUESDAY FOOTBALL

Total: 1-0-0 (CBS 1-0) Home: 1-0-0 Away: 0-0-0

# THURSDAY NIGHT FOOTBALL

Total: 8-11-0 (ABC 2-0; ESPN 1-1; TNT 0-1; NBC 0-2\*; NFLN 4-7\*^; FOX 1-1^; Amazon Prime 2-2^)

Home: 7-4-0 Away: 1-6-0

\*11/16/17 at Pittsburgh was broadcasted on both

NBC and NFLN.

^12/6/18 vs. Jacksonville and 11/12/20 vs. Indianapolis were broadcasted on NFLN, FOX and Amazon Prime.

Total: 0-1-0 (NFLN 0-1)

FRIDAY FOOTBALL

Home: 0-1-0 Away: 0-0-0

#### SATURDAY FOOTBALL

Total: 2-3-0 (ABC 1-0, ESPN 0-3, FOX/NFLN

Home: 1-2-0 Away 1-1-0

#### **OVERTIME**

Total: 22-23-0 Home: 14-11-0 Away 8-12-0

#### **SEASON OPENERS**

Total: 31-32-0 Home: 15-14-0 Away: 16-18-0

# **LONDON GAMES SERIES**

Total: 0-1-0 Home: 0-0-0 Away: 0-1-0

## **DOMES**

Total: 144-143-2

Astrodome (Houston): 113-103-2 AT&T Stadium (Dallas): 2-0 Edward Jones Dome (St. Louis): 0-1

Ford Field (Detroit): 2-0 Georgia Dome (Atlanta): 2-1 Kingdome (Seattle): 1-6

Lucas Oil Stadium (closed) (Indianapolis): 2-9 Mercedes-Benz Stadium (closed) (Atlanta): 1-0

Metrodome (Minneapolis): 1-6 NRG Stadium (closed) (Houston): 8-6 RCA Dome (Indianapolis): 4-7 Silverdome (Detroit): 2-1 Superdome (New Orleans): 6-3

U.S. Bank Stadium (Minnesota): 1-0

# **PRIMETIME RESULTS**

# FRANCHISE RECORD IN PRIMETIME GAMES

Day	Overall	Pct.	Home	Road	
Monday Night	25-19	.568	15-9	10-10	
Tuesday Night	1-0	1.000	1-0	0-0	
Thursday Night	8-11	.421	7-5	1-6	
Friday Night	0-1	.000	0-1	0-0	
Saturday Night	1-3	.250	0-2	1-1	
Sunday Night	12-12	.500	8-5	4-7	
Totals	47-46	505	21-22	16-24	

# PRIMETIME GAMES BY DATE

PRIMETIME GAMES BY DATE									
Year	Date	Opponent	Score	W/L					
1970	Mon., Dec. 7	CLEVELAND (ABC)	10-21	L					
1972	Mon., Oct. 9	OAKLAND (ABC)	0-34	L					
1975	Mon., Nov. 24	PITTSBURGH (ABC)	9-32	L					
1976	Mon., Nov. 1	at Baltimore (ABC)	14-38	L					
1978	Mon., Oct. 23	at Pittsburgh (ABC)	24-17	W					
1978	Mon., Nov. 20	MIAMI (ABC)	35-30	W					
1979	Mon., Nov. 5	at Miami (ABC)	9-6	W					
1979	Mon., Dec. 10	PITTSBURGH (ABC)	20-17	W					
1980	Mon., Sept. 15	at Cleveland (ABC)	16-7	W					
1980	Mon., Nov. 10	NEW ENGLAND (ABC)	38-34	W					
1980	Thurs., Dec. 4	PITTSBURGH (ABC)	6-0	W					
1981	Mon., Oct. 26	at Pittsburgh (ABC)	13-26	L					
1981	Thur., Dec. 3	CLEVELAND (ABC)	17-13	W					
1982	Mon., Dec. 13	DALLAS (ABC)	7-37	L					
1988	Sun., Oct. 30	WASHINGTON (ESPN)	41-17	W					
1988	Mon., Nov. 7	CLEVELAND (ABC)	24-17	W					
1988	Sun., Dec. 4	PITTSBURGH (ESPN)	34-37	L					
1989	Mon., Nov. 13	CINCINNATI (ABC)	26-24	W					
1989	Sat., Dec. 23	CLEVELAND (ESPN)	20-24	L					
1990	Sun., Sept. 16	at Pittsburgh (TNT)	9-20	L					
1990	Mon., Nov. 26	BUFFALO (ABC)	27-24	W					
1990	Sun., Dec. 30	PITTSBURGH (ESPN)	34-14	W					
1991	Sun., Sept. 8	at Cincinnati (TNT)	30-7	W					
1991	Mon., Sept. 16	KANSAS CITY (ABC)	17-7	W					
1991	Sun., Nov. 17	CLEVELAND (ESPN)	28-24	W					
1991	Mon., Dec. 2	PHILADELPHIA (ABC)	6-13	L					
1992	Mon., Dec. 7	CHICAGO (ABC)	24-7	W					
1992	Sun., Dec. 13	GREEN BAY (ESPN)	14-16	L					
1992	Sun., Dec. 27	BUFFALO (ESPN)	27-3	W					
1993	Sun., Sept. 5	at New Orleans (TNT)	21-33	L					
1993	Mon., Oct. 11	at Buffalo (ABC)	7-35	L					
1993	Sun., Nov. 28	PITTSBURGH (ESPN)	23-3	W					
1994	Sun., Jan. 2	N.Y. JETS (ESPN)	24-0	W					
1994	Mon., Oct. 3	at Pittsburgh (ABC)	14-30	L					
1994	Thurs., Oct. 13	CLEVELAND (TNT)	8-11	L					
1994	Mon., Oct. 24	at Philadelphia (ABC)	6-21	L					
1994	Mon., Nov. 21	N.Y. GIANTS (ABC)	10-13	L					
1995	Sun., Nov. 19	at Kansas City (ESPN)	13-20	L					
1996	Sun., Oct. 6	at Cincinnati (TNT)	30-27	W*					
1997	Thurs., Dec. 4	at Cincinnati (ESPN)	14-41	L					
1998	Sun., Nov. 8	at Tampa Bay (ESPN)	31-22	W					
1999	Sun., Nov. 7	at Miami (ESPN)	0-17	L					
1999	Thurs., Dec. 9	OAKLAND (ESPN)	21-14	W					
2000	Sun., Sept. 3	at Buffalo (ESPN)	13-16	L					
2000	Mon., Oct. 16	JACKSONVILLE (ABC)	27-13	W					
2000	Mon., Oct. 30	at Washington (ABC)	27-21	W					
2000	Mon, Dec. 25	DALLAS (ABC)	31-0	W					
2001	Sun, Sept. 9	MIAMI (ESPN)	23-31	L					
2001	Mon., Oct. 29	at Pittsburgh (ABC)	7-34	L					
2001	Mon., Nov. 12	BALTIMORE (ABC)	10-16	L					
2001	Sat., Dec. 22	at Oakland (ABC)	13-10	W					
2002	Mon., Dec. 16	NEW ENGLAND (ABC)	24-7	W					
2003	Sun., Sept. 7	OAKLAND (ESPN)	25-20	W					
2003	Mon., Dec. 1	at New York Jets (ABC)	17-24	L					
2004	Mon., Oct. 11	at Green Bay (ABC)	48-27	W					
2004	Mon., Dec. 13	KANSAS CITY (ABC)	38-49	L					
2004	Sat., Dec. 25	DENVER (ESPN)	16-37	L					
2007	Mon., Sept. 24	at New Orleans (ESPN)	31-14	W					
2007	Mon., Nov. 19	at Denver (ESPN)	20-34	L					
2007	Sun., Dec. 30	at Indianapolis (NBC)	16-10	W					
2008	Mon., Oct. 27	INDIANAPOLIS (ESPN)	31-21	W					
2009	Thurs., Sept. 10	at Pittsburgh (NBC)	10-13	L*					
2009	Sun., Oct. 11	INDIANAPOLIS (NBC)	9-31	L					

2009	Mon., Nov. 23	at Houston (ESPN)	20-17	W
2009	Fri., Dec. 25	SAN DIEGO (NFLN)	17-42	L
2010	Mon., Oct. 18	at Jacksonville (ESPN)	30-3	W
2010	Thurs., Dec. 9	INDIANAPOLIS (NFLN)	28-30	L
2012	Thurs., Oct. 11	PITTSBURGH (NFLN)	26-23	W
2012	Mon., Dec. 17	N.Y. JETS (ESPN)	14-10	W
2013	Thurs., Nov. 14	INDIANAPOLIS (NFLN)	27-30	L
2014	Mon., Nov. 17	PITTSBURGH (ESPN)	24-27	L
2014	Thurs., Dec. 18	at Jacksonville (NFLN)	13-21	L
2015	Thurs., Nov. 19	at Jacksonville (NFLN)	13-19	L
2016	Thurs., Oct. 27	JACKSONVILLE (NFLN)	36-22	W
2017	Mon., Oct. 16	INDIANAPOLIS (ESPN)	36-22	W
2017	Thurs., Nov. 16	at Pittsburgh (NBC/NFLN)	17-40	L
2018	Mon., Nov. 5	at Dallas (ESPN)	28-14	W
2018	Mon., Nov. 26	at Houston (ESPN)	17-34	L
2018	Thurs., Dec.6	JACKSONVILLE (FOX/NFLN)	30-9	W
2018	Sun., Dec. 30	INDIANAPOLIS (NBC)	17-33	L
2019	Thurs., Sept. 19	at Jacksonville (NFLN)	7-20	L
2020	Mon., Sept. 14	at Denver (ESPN)	16-14	W
2020	Tues., Oct. 13	BUFFALO (CBS)	42-16	W
2020	Thurs., Nov. 12	INDIANAPOLIS (FOX/NFLN)	17-34	L
2020	Sun., Dec. 27	at Green Bay (NBC)	14-40	L
2021	Mon., Oct. 18	BUFFALO (ESPN)	34-31	W
2021	Sun., Nov. 7	at L.A. Rams (NBC)	28-16	W
2021	Thurs., Dec. 23	SAN FRANCISCO (NFLN)	20-17	W
2022	Mon., Sept. 19	at Buffalo (ESPN)	7-41	L
2022	Sun., Nov. 6	at Kansas City (NBC)	17-20	L <sup>3</sup>
2022	Thurs., Nov. 17	at Green Bay (Prime Video)	27-17	W
2022	Thurs., Dec. 29	DALLAS (Prime Video)	13-27	L
2022	Sat., Jan. 7	at Jacksonville (ESPN/ABC)		Ē
	,	. (,		_

# BY DAY OF WEEK 1-0) BUFFALO (CBS)

42-16

17-42

W

Thursda	ay Night Gam	es (7-10)		
1980	Dec. 4	PITTSBURGH (ABC)	6-0	W
1981	Dec. 3	CLEVELAND (ABC)	17-13	W
1994	Oct. 13	CLEVELAND (TNT)	8-11	L
1997	Dec. 4	at Cincinnati (ESPN)	14-41	L
1999	Dec. 9	OAKLAND (ESPN)	21-14	W
2009	Sept. 10	at Pittsburgh (NBC)	10-13	L
2010	Dec. 9	INDIANAPOLIS (NFLN)	28-30	L
2012	Oct. 11	PITTSBURGH (NFLN)	26-23	W
2013	Nov. 14	INDIANAPOLIS (NFLN)	27-30	L
2014	Dec. 18	at Jacksonville (NFLN)	13-21	L
2015	Nov. 19	at Jacksonville (NFLN)	13-19	L
2016	Oct. 27	JACKSONVILLE (NFLN)	36-22	W
2017	Nov. 16	at Pittsburgh (NBC/NFLN)	17-40	L
2018	Dec. 6	JACKSONVILLE (FOX/NFLN)	30-9	W
2019	Sept. 19	at Jacksonville (NFLN)	7-20	L
2020	Nov. 12	INDIANAPOLIS (FOX/NFLN)	17-34	L
2021	Dec. 23	SAN FRANCISCO (NFLN)	20-17	W
2022	Nov. 17	at Green Bay (Prime Video)	27-17	W
2022	Dec. 29	DALLAS (Prime Video)	13-27	L

## Friday Night Games (0-1) 2009 Dec. 25

Tuesday Night Games (1-0)

Oct. 13

2020

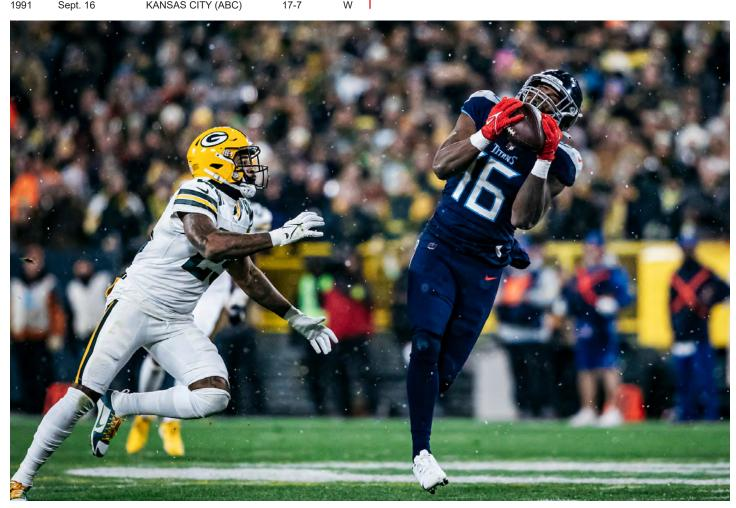
Saturda	y Night Games (1-2)			
1989	Dec. 23	CLEVELAND (ESPN)	20-24	L
2001	Dec. 22	at Oakland (ABC)	13-10	W
2004	Dec. 25	DENVER (ESPN)	16-37	L
2022	Jan. 7	at Jacksonville (ESPN/ABC)	16-20	L
		,		
l				

SAN DIEGO (NFLN)

#### Sunday Night Games (12-11)

Juliuay	i Nigrit Garries	(12-11)		
1988	Oct. 30	WASHINGTON (ESPN)	41-17	W
1988	Dec. 4	PITTSBURGH (ESPN)	34-37	L
1990	Sept. 16	at Pittsburgh (TNT)	9-20	L
1990	Dec. 30	PITTSBURGH (ESPN)	34-14	W
1991	Sept. 8	at Cincinnati (TNT)	30-7	W
1991	Nov. 17	CLEVELAND (ESPN)	28-24	W
1992	Dec. 13	GREEN BAY (ESPN)	14-16	L
1992	Dec. 27	BUFFALO (ESPN)	27-3	W
1993	Sept. 5	at New Orleans (TNT)	21-33	L

	PRIMETIME RESULTS										
4000		DITTODU DOLL (SODI)	22.2			-	D. W. ADEL D. W. (ADA)	2.42			
1993	Nov. 28	PITTSBURGH (ESPN)	23-3	W	1991	Dec. 2	PHILADELPHIA (ABC)	6-13	L		
1994	Jan. 2	N.Y. JETS (ESPN)	24-0	W	1992	Dec. 7	CHICAGO (ABC)	24-7	W		
1995	Nov. 19	at Kansas City (ESPN)	13-20	L W*	1993	Oct. 11 Oct. 3	at Buffalo (ABC)	7-35	L		
1996 1998	Oct. 6 Nov. 8	at Cincinnati (TNT)	30-27 31-22	W	1994 1994	Oct. 24	at Pittsburgh (ABC)	14-30 6-21	L		
1990	Nov. 6 Nov. 7	at Tampa Bay (ESPN) at Miami (ESPN)	0-17	VV L	1994	Nov. 21	at Philadelphia (ABC) N.Y. GIANTS (ABC)	10-13	L L		
2000	Sept. 3	at Buffalo (ESPN)	13-16	Ĺ	2000	Oct. 16	JACKSONVILLE (ABC)	27-13	W		
2000	Sept. 9	MIAMI (ESPN)	23-31	Ĺ	2000	Oct. 10	at Washington (ABC)	27-13	W		
2001	Sept. 9 Sept. 7	OAKLAND (ESPN)	25-20	W	2000	Dec. 25	DALLAS (ABC)	31-0	W		
2003	Dec. 30	at Indianapolis (NBC)	16-10	W	2000	Oct. 29	at Pittsburgh (ABC)	7-34	Ľ		
2007	Oct. 11	INDIANAPOLIS (NBC)	9-31	Ľ	2001	Nov. 12	BALTIMORE (ABC)	10-16	Ĺ		
2018	Dec. 30	INDIANAPOLIS (NBC)	17-33	Ĺ	2001	Dec. 16	NEW ENGLAND (ABC)	24-7	W		
2020	Dec. 27	at Green Bay (NBC)	14-40	Ĺ	2003	Dec. 1	at New York Jets (ABC)	17-24	Ľ		
2021	Nov. 7	at L.A. Rams (NBC)	28-16	W	2004	Oct. 11	at Green Bay (ABC)	48-27	w		
2022	Nov. 6	at Kansas City (NBC)	17-20	L*	2004	Dec. 13	KANSAS CITY (ABC)	38-49	Ĺ		
					2007	Sept. 24	at New Orleans (ESPN)	31-14	W		
Monday	Night Footba	II (25-18)			2007	Nov. 19	at Denver (ESPN)	20-34	L		
1970	Dec. 7	ČLEVELAND (ABC)	10-21	L	2008	Oct. 27	INDIANAPOLIS (ESPN)	31-21	W		
1972	Oct. 9	OAKLAND (ABC)	0-34	L	2009	Nov. 23	at Houston (ESPN)	20-17	W		
1975	Nov. 24	PITTSBURĞH (ÁBC)	9-32	L	2010	Oct. 18	at Jacksonville (ESPN)	30-3	W		
1976	Nov. 1	at Baltimore (ABC)	14-38	L	2012	Dec. 17	N.Y. JETS (ESPN)	14-10	W		
1978	Oct. 23	at Pittsburgh (ABC)	24-17	W	2014	Nov. 17	PITTSBURGH (ESPN)	24-27	L		
1978	Nov. 20	MIAMI (ABC)	35-30	W	2017	Oct. 16	INDIANAPOLIS (ESPN)	36-22	W		
1979	Nov. 5	at Miami (ABC)	9-6	W	2018	Nov. 5	at Dallas (ESPN)	28-14	W		
1979	Dec. 10	PITTSBURGH (ABC)	20-17	W	2018	Nov. 26	at Houston (ESPN)	17-34	L		
1980	Sept. 15	at Cleveland (ABC)	16-7	W	2020	Sept. 14	at Denver (ESPN)	16-14	W		
1980	Nov. 10	NEW ENGLAND (ABC)	38-34	W	2021	Oct. 18	BUFFALO (ESPN)	34-31	W		
1981	Oct. 26	at Pittsburgh (ABC)	13-26	L	2022	Sept. 19	at Buffalo (ESPN)	7-41	L		
1982	Dec. 13	DALLAS (ABC)	7-37	L							
1988	Nov. 7	CLEVELAND (ABC)	24-17	W	* Overti	me					
1989	Nov. 13	CINCINNATI (ABC)	26-24	W							
1990	Nov. 26	BUFFALO (ABC)	27-24	W							
1991	Sept. 16	KANSAS CITY (ABC)	17-7	W	I						



The Titans beat the Green Bay Packers on Thursday Night Football on Nov. 17, 2022. Treylon Burks had seven receptions for 111 yards.

# **ALL-TIME OFFENSIVE YARDS AND RANKINGS**

Year	Total Plays	First Downs	Rush Yards (Rank)	Net Pass Yards (Rank)	Total Yards (Rank)	Total Points
1960	930	262	1,565 (3)	3,371 (1)	4,936 (1)	379
1961	964	293	1,896 (2)	4,392 (1)	6,288 (1)	513
1962	943	266	1,742 (4)	3,229 (2)	4,971 (2)	387
1963	870	254	1,210 (7)	3,222 (1)	4,432 (4)	302
1964	942	284	1,347 (7)	3,527 (2)	4,874 (4)	310
1965	905	227	1,178 (7)	2,813 (2)	3,991 (5)	298
1966	926	246	1,515 (5)	2,897 (4)	4,412 (7)	335
1967	828	207	2,122 (1)	1,381 (9)	3,503 (8)	258
1968	905	240	1,804 (4)	2,548 (4)	4,352 (5)	303
1969	965	256	1,706 (5)	2,825 (2)	4,531 (4)	278
1970	922	232	1,556 (19)	2,506 (7)	4,062 (10)	217
1971	815	201	1,106 (26)	2,409 (6)	3,515 (22)	251
1972	817	183	1,518 (23)	1,673 (23)	3,191 (26)	164
1973	840	193	1,388 (26)	1,919 (16)	3,307 (24)	199
1974 1975	817 900	200 234	1,361 (26) 2,068 (12)	1,977 (20)	3,338 (24) 3,937 (19)	236 293
1975	900 878	199	1,498 (27)	1,869 (23) 2,072 (15)	3,570 (24)	293
1977	879	228	1,989 (14)	1,875 (17)	3,864 (18)	299
1978	993	276	2,476 (6)	2,338 (18)	4,814 (16)	283
1979	1.034	268	2,571 (4)	2,256 (25)	4,827 (22)	362
1980	1,063	329	2,635 (2)	3,007 (17)	5,642 (4)	295
1981	947	241	1,734 (23)	2,777 (23)	4,511 (27)	281
1982	551	138	799 (26)	1,574 (19)	2,373 (28)	136
1983	1,033	295	1,998 (18)	2,902 (23)	4,900 (24)	288
1984	969	284	1,656 (23)	3,228 (17)	4,884 (23)	240
1985	998	270	1,570 (25)	3,082 (19)	4,652 (24)	284
1986	1,089	299	1,700 (19)	3,449 (13)	5,149 (16)	274
1987	998	294	1,923 (14)	3,300 (7)	5,223 (8)	345
1988	1,010	308	2,249 (4t)	2,956 (22)	5,205 (14)	424
1989	1,028	327	1,928 (12)	3,499 (10)	5,427 (9)	365
1990	1,006	376	1,417 (24)	4,805 (1)	6,222 (1)	405
1991	1,022	353	1,366 (23)	4,621 (1)	5,987 (2)	386
1992	958	339	1,626 (18)	4,029 (1)	5,655 (3)	352
1993	1,066	330	1,792 (12)	3,866 (3)	5,658 (3)	368
1994	1,036	278	1,682 (12)	2,799 (25)	4,481 (26)	226
1995	1,046	295	1,664 (18)	3,241 (19)	4,905 (23)	348
1996	972	287	1,950 (6)	3,098 (21)	5,048 (18)	345
1997 1998	993	288	2,414 (3)	2,505 (29)	4,919 (18)	333
1996	1,016 1,011	308 294	1,970 (9) 1,811 (13)	3,291 (15) 3,479 (13t)	5,261 (9) 5,290 (13)	330 392
2000	1,011	299	2,084 (7)		5,350 (14)	346
2000	1,036	288	1,794 (12)	3,266 (16) 3,558 (8t)	5,352 (8)	336
2001	1,020	312	1,952 (11)	3,320 (20)	5,272 (17)	367
2002	1,032	310	1,623 (26)	3,878 (5)	5,501 (8)	435
2004	1,053	308	1,871 (14)	3,616 (10)	5,487 (11)	344
2005	1,022	279	1,525 (23)	3,597 (9)	5,122 (17)	299
2006	945	261	2,214 (5)	2,596 (30)	4,810 (27)	324
2007	1,037	306	2,109 (5)	2,878 (27)	4,987 (21)	301
2008	973	268	2,199 (7)	2,819 (27)	5,018 (21)	375
2009	990	288	2,592 (2)	3,031 (23)	5,623 (12)	354
2010	907	252	1,727 (17)	3,107 (25)	4,834 (27)	356
2011	984	281	1,438 (31)	3,923 (12)	5,361 (17)	325
2012	957	260	1,687 (21)	3,323 (22)	5,010 (26)	330
2013	1,032	311	1,894 (14)	3,496 (21)	5,390 (22)	362
2014	919	258	1,447 (26)	3,412 (22)	4,859 (29)	254
2015	976	298	1,485 (25)	3,503 (25t)	4,988 (30)	299
2016	1,008	322	2,187 (3)	3,541 (25)	5,728 (11)	381
2017	974	290	1,833 (15)	3,191 (23)	5,024 (23)	334
2018	938	289	2,023 (7)	2,975 (29)	4,998 (25)	310
2019	949	317	2,223 (3)	3,582 (21)	5,805 (12)	402
2020	1,031	381	2,690 (2)	3,653 (23)	6,343 (2t)	491
2021	1,133	362 277	2,404 (5)	3,418 (24)	5,822 (17) 5,045 (30)	419
2022	992	277	2,131 (13)	2,914 (30)	5,045 (30)	298

# **ALL-TIME DEFENSIVE YARDS AND RANKINGS**

Year	Total Plays	First Downs	Rush Yards (Rank)	Net Pass Yards (Rank)	Total Yards (Rank)	Total Points
1960	995	282	1,027 (2)	3,874 (8)	4,901 (6)	285
1961	899	235	1,634 (6)	2,391 (2)	4,025 (2)	242
1962	880	217	1,569 (3)	2,561 (2)	4,130 (2)	270
1963	873	256	1,710 (7)	2,606 (3)	4,316 (6)	372
1964	896	267	1,961 (7)	3,280 (6)	5,241 (8)	355
1965	946	271	2,683 (8)	2,470 (2)	5,153 (8)	429
1966	881	244	1,833 (7)	3,162 (8)	4,995 (9)	396
1967	910	233	1,637 (7)	2,418 (3)	4,055 (4)	199
1968	854	198	1,704 (4)	1,671 (1)	3,375 (1)	248
1969	833	183	1,556 (5)	2,217 (2)	3,773 (2)	279
1970	840	227	1,793 (17)	2,605 (24)	4,398 (25)	352
1971	880	237	1,723 (11)	2,072 (10)	3,795 (9)	330
1972	894	263	2,591 (25)	2,143 (11)	4,734 (23)	380
1973	929	274	2,410 (23)	2,237 (20)	4,647 (24)	447
1974	919	268	2,050 (19)	2,375 (20)	4,425 (22)	282
1975	952	264	1,680 (3)	2,457 (17)	4,137 (11)	226
1976	935	226	2,072 (16)	1,915 (8)	3,987 (10)	273
1977	933	247	1,815 (10)	2,142 (20)	3,957 (14)	230
1978	1,021	292	2,072 (9)	2,842 (24)	4,914 (17t)	298
1979	1,038	304	2,225 (17)	2,765 (14)	4,990 (13)	331
1980	932	259	1,811 (8)	2,801 (4)	4,612 (5)	251
1981	1,084	325	2,411 (24)	3,315 (17)	5,726 (24)	355
1982	613	187	1,225 (23)	2,213 (25)	3,438 (28)	245
1983	1,031	332	2,787 (28)	2,845 (4)	5,632 (22)	460
1984	1,075	345	2,789 (28)	3,179 (11)	5,968 (27)	437
1985	1,091	356	2,814 (28)	3,341 (18)	6,155 (27)	412
1986	1,054	285	2,035 (20)	2,999 (8)	5,034 (13)	329
1987	976	287	1,848 (17)	3,145 (17)	4,993 (17)	349
1988	985	304	1,592 (4)	3,266 (13)	4,858 (8)	365
1989	940	314	1,669 (9)	3,542 (17)	5,211 (13)	412
1990	890	279	1,575 (8)	3,060 (14)	4,635 (11)	307
1991	984	280	1,540 (6)	3,208 (14)	4,748 (9)	251
1992	907	254	1,634 (9)	2,577 (3)	4,211 (3)	258
1993	1,003	289	1,273 (1)	3,601 (23)	4,874 (14)	238
1994	971	275	2,120 (28)	2,795 (2)	4,915 (9)	352
1995	983	267	1,526 (8)	3,125 (3)	4,651 (5)	324
1996	956	271	1,385 (2)	3,225 (13)	4,610 (6)	319
1997	992	292	1,573 (4)	3,658 (27)	5,231 (22)	310
1998	955	279	1,610 (9t)	3,511 (20)	5,121 (16)	320
1999	994	300	1,550 (10)	3,695 (25)	5,245 (17)	324
2000	908	215	1,390 (3)	2,423 (1)	3,813 (1)	191
2001	996	300	1,431 (5)	4,084 (31)	5,515 (25)	388
2002	974	297	1,424 (2)	3,540 (25)	4,964 (10)	324
2003	926	275	1,295 (1)	3,606 (30)	4,901 (12)	324
2004	977	318	1,917 (18)	3,807 (26)	5,724 (27)	439
2005	960	294	1,894 (22)	3,216 (17)	5,110 (19)	421
2006	1,062	329	2,313 (30)	3,602 (27)	5,915 (32)	400
2007	978	268	1,478 (5)	3,187 (10)	4,665 (5)	297
2008	1,022	276	1,502 (6)	3,196 (9)	4,698 (7)	234
2009	1,038	323	1,711 (10t)	4,139 (31)	5,850 (28)	402
2010	1,139 1,080	356	1,851 (20)	4,032 (29)	5,883 (26)	339
2011	,	324	2,053 (24)	3,629 (14)	5,682 (T-18)	317
2012	1,086	358	2,035 (24)	3,964 (26)	5,999 (27)	471
2013 2014	1,027	329 357	1,795 (20)	3,612 (11)	5,407 (14) 5,968 (27)	381 438
	1,099 1,003	357 317	2,195 (31) 1 707 (18)	3,773 (15)	5,968 (27) 5,475 (12)	438 423
2015 2016	1,003	317	1,797 (18)	3,678 (7)	5,475 (12) 5,720 (20)	423 378
2016			1,413 (2)	4,307 (30)	5,720 (20)	
2017	1,046 1,001	323 298	1,420 (4)	3,828 (25)	5,248 (13) 5,334 (8)	356 303
	1,001 1,056		1,863 (18)	3,471 (6)	5,334 (8) 5,752 (21)	303 331
2019 2020	1,056 1,076	335 391	1,672 (12) 1,933 (19)	4,080 (24) 4,439 (29)	5,752 (21) 6,372 (28)	331 439
2020	1,076	331	1,933 (19) 1,438 (2)	4,439 (29) 4,169 (25)	, ,	354
2021	1,100	339	1,436 (2) 1,307 (1)	4,169 (25) 4,671 (32)	5,607 (12) 5,978 (23)	354 359
2022	1,100	553	1,507 (1)	7,011 (32)	0,010 (20)	558

# **ALL-TIME REGULAR SEASON ATTENDANCE TOTALS**

	YEARLY TOTALS			HOME TOTALS				AWAY TOTALS			
Year	Attendance	Games	Average	<u>Year</u>	Attendance	Games	Average	Year	Attendance	Games	Average
1960	272,940	14	19,496	1960	140,136	7	20,019	1960	132,804	7	18,972
1961	316,379	14	22,599	1961	195,024	7	27,861	1961	121,355	7	17,336
1962	295,108	14	21,079	1962	200,285	7	28,612	1962	94,823	7	13,546
1963	337,235	14	24,088	1963	163,372	7	23,339	1963	173,863	7	24,838
1964	327,284	14	23,377	1964	141,777	7	20,254	1964	185,507	7	26,501
1965	450,249	14	32,161	1965	240,857	7	34,408	1965	209,392	7	29,913
1966 1967	411,555	14 14	29,397	1966 1967	177,896	7	25,414	1966 1967	233,659	7 7	33,380
1967	447,385 569,255	14	31,956 40,661	1967	185,129 283,383	7 7	26,447 40,483	1967	262,256 285,872	7 7	37,465 40,839
1969	599,862	14	40,861	1969	309,420	7	44,203	1969	290,442	7	40,639
1970	659,432	14	47,102	1970	294,425	7	42,061	1970	365,007	7	52,144
1971	658,611	14	47,044	1971	289,954	7	41,422	1971	368,657	7	52,665
1972	684,790	14	48,914	1972	285,851	7	40,836	1972	398,939	7	56,991
1973	593,244	14	42,375	1973	219,386	7	31,341	1973	373,858	7	53,408
1974	614,609	14	43,901	1974	237,403	7	33,915	1974	377,206	7	53,887
1975	718,775	14	51,341	1975	336,458	7	48,065	1975	382,317	7	54,617
1976	713,217	14	50,944	1976	331,895	7	47,414	1976	381,322	7	54,475
1977	721,334	14	51,524	1977	345,820	7	49,403	1977	375,514	7	53,645
1978	872,727	16	54,545	1978	411,652	8	51,457	1978	461,075	8	57,634
1979	855,514	16	53,470	1979	396,580	8	49,573	<u>1979</u>	458,934	8	57,367
1980	898,625	16	56,164	1980	398,699	8	49,837	1980	499,926	8	62,491
1981	845,112	16	52,280	1981	355,259	8	44,407	1981	489,853	8	61,232
1982	402,513	9	44,724	1982	200,340	5	40,068	1982	202,173	4	50,543
1983 1984	707,215	16 16	44,201	1983 1984	321,440	8	40,180	1983 1984	385,775	8	48,222
1985	707,644 734,041	16	44,228 45,878	1985	323,533 329,445	8 8	40,442 41,181	1985	384,111 404,596	8 8	48,014 50,575
1986	693,294	16	43,331	1986	303,786	8	37,973	1986	389,508	8	48,689
1987	685,703	15	45,714	1987	259,875	7	37,125	1987	425,828	8	53,229
1988	845,396	16	52,838	1988	365,981	8	45,748	1988	479,415	8	59,927
1989	889,424	16	55,589	1989	451,027	8	56,378	1989	438,397	8	54,800
1990	917,819	16	57,364	1990	449,275	8	56,159	1990	468,544	8	58,568
1991	921,346	16	57,584	1991	482,726	8	60,341	1991	438,620	8	54,828
1992	965,366	16	60,335	1992	479,428	8	59,928	1992	485,938	8	60,743
1993	944,071	16	59,004	1993	452,522	8	56,565	1993	491,549	8	61,444
1994	822,738	16	51,421	1994	353,514	8	44,189	1994	469,224	8	58,653
1995	764,253	16	47,766	1995	288,860	8	36,108	1995	475,393	8	59,424
1996	604,633	16	37,790	1996	254,600	8	31,825	1996	350,033	8	43,754
1997 1998	683,765	16 16	42,735	1997 1998	224,757	8 8	28,095 37,444	1997 1998	459,008	8 8	57,376
1996	791,806 1,017,727	16	49,487 63,608	1996	299,555 528,890	8	66,111	1996	492,251 488,837	8	61,531 61,105
2000	1,097,039	16	68,565	2000	547,524	8	68,441	2000	549,515	8	68,689
2001	1,089,472	16	68,092	2001	550,393	8	68,799	2001	539,079	8	67,385
2002	1,050,989	16	65,687	2002	550,437	8	68,805	2002	500,552	8	62,569
2003	1,087,279	16	67,955	2003	550,472	8	68,809	2003	536,807	8	67,101
2004	1,051,730	16	65,733	2004	551,210	8	68,901	2004	500,520	8	62,565
2005	1,059,178	16	66,199	2005	553,192	8	69,149	2005	505,986	8	63,248
2006	1,097,073	16	68,567	2006	553,144	8	69,143	2006	543,929	8	67,991
2007	1,098,921	16	68,683	2007	553,144	8	69,143	2007	545,777	8	68,222
2008	1,088,061	16	68,004	2008	553,144	8	69,143	2008	534,917	8	66,865
2009	1,086,095	16	67,881	2009	553,144	8	69,143	2009	532,951	8	66,619
2010	1,115,265	16	69,704	2010	553,144	8	69,143	2010	562,121	8	70,265
2011	1,077,697	16	67,356	2011	553,144	8	69,143	2011	524,553	8	65,569
2012	1,070,701	16 16	66,919	2012	553,144	8	69,143	2012	517,557	8	64,695
2013 2014	1,057,807 1,096,866	16 16	66,113 68,554	2013 2014	553,144 553,144	8	69,143	2013 2014	504,663 543,722	8	63,083 67,965
2014	1,096,666	16	65,335	2014	498,435	8 8	69,143 62,304	2014	545,722 546,924	8 8	68,366
2016	1,045,559	16	63,532	2015	517,273	8	63,532	2015	499,234	8	62,404
2017	1,040,119	16	65,007	2017	525,214	8	65,652	2017	514,905	8	64,363
2018	1,092,094	16	68,256	2018	516,161	8	64,520	2018	575,933	8	71,992
2019	1,047,496	16	65,469	2019	516,074	8	64,509	<u>2019</u>	531,422	8	66,428
2020	135,103	16	8,444	2020	84,527	8	10,566	2020	50,576	8	6,322
2021	1,137,282	17	66,899	2021	617,102	9	68,567	2021	520,180	8	65,023
2022	1,166,846	17	68,638	2022	548,929	8	68,616	2022	617,917	9	68,657
Totals	50,966,975	966	52,761	Totals	24,515,454	483	50,757	Totals	26,451,521	483	54,765
				I				ı			



# TENNESSEETITANS UPDATED RECORDS

# ALL-PRO AND PRO BOWL LEADERS

## Most Associated Press First-Team All-Pro Seasons

Bruce Matthews, 7
Tony Banfield, 3
Charlie Hennigan, 3
Al Jamison, 3
Bob Talamini, 3
George Webster, 3
Robert Brazile, 2
Kevin Byard, 2
Miller Farr, 2
Don Floyd, 2
Leon Gray, 2
Albert Haynesworth, 2
Mike Munchak, 2

# **Most Pro Bowl Seasons**

Bruce Matthews, 14

(AFL All-Star Game 1962-70; AFC-NFC Pro Bowl 1971-present)

Mike Munchak, 9 Elvin Bethea, 8 Robert Brazile, 7 Warren Moon, 6 Bob Talamini, 6 Earl Campbell, 5 Jurrell Casey, 5 Ray Childress, 5 Charlie Hennigan, 5 Ken Houston. 5 Blaine Bishop, 4 Curley Culp, 4 Eddie George, 4 Tony Banfield, 3 George Blanda, 3 Miller Farr, 3 Fred Glick, 3 Derrick Henry, 3 Ed Husmann, 3 Haywood Jeffires, 3 Chris Johnson, 3 Jevon Kearse, 3 Brett Kern, 3 Taylor Lewan, 3 Steve McNair, 3 Jim Norton, 3 Bob Schmidt, 3 Delanie Walker, 3 George Webster, 3 Frank Wycheck, 3

# **Most Consecutive Pro Bowl Seasons**

(AFL All-Star Game 1962-70; AFC-NFC Pro Bowl 1971-present)

Bruce Matthews, 14 Robert Brazile, 7 Mike Munchak, 7 Warren Moon, 6 Bob Talamini, 6 Jurrell Casey, 5 Charlie Hennigan, 5 Earl Campbell, 4 Ray Childress, 4 Curley Culp, 4 Eddie George, 4 Tony Banfield, 3 Blaine Bishop, 3 George Blanda, 3 Miller Farr, 3 Fred Glick, 3 Ed Husmann, 3 Haywood Jeffires, 3 Chris Johnson, 3 Jevon Kearse, 3 Brett Kern, 3 Taylor Lewan, 3 Bob Schmidt, 3 Delanie Walker, 3 George Webster, 3 Frank Wycheck, 3

# **ALL-TIME REGULAR SEASON LEAGUE LEADERS**

# **Rushing Yards**

2020: **Derrick Henry**, 378-2,027 2019: **Derrick Henry**, 303-1,540 2009: Chris Johnson, 358-2,006 1980: Earl Campbell, 373-1,934 1979: Earl Campbell, 368-1,697 1978: Earl Campbell\*, 302-1,450 1961: Billy Cannon, 200-948

# Passing Touchdowns

1990: Warren Moon, 33 1961: George Blanda, 36

#### Passer Rating

2019: **Ryan Tannehill**, 117.5 2003: Steve McNair, 100.4

## Receptions

1991: Haywood Jeffires, 100 1964: Charlie Hennigan, 101

# **Receiving Yards**

1975: Ken Burrough, 1,063 1964: Charlie Hennigan, 1,546 1961: Charlie Hennigan, 1,746

#### **Touchdowns**

1979: Earl Campbell, 19 (19r) 1961: Bill Groman, 18 (1r, 17p)

# Interceptions

2017: **Kevin Byard**, 8 1979: Mike Reinfeldt, 12 1967: Miller Farr, 10 1965: W.K. Hicks, 9 1963: Fred Glick, 12

# Punting (Gross Avg.)

2022: **Ryan Stonehouse**, 53.1 2017: Brett Kern, 49.7 1998: Craig Hentrich, 47.2 1993: Greg Montgomery, 45.6 1992: Greg Montgomery, 46.9

# **Punt Returns**

2006: Pacman Jones, 12.9 1977: Billy Johnson, 15.4 1975: Billy Johnson, 15.3 1964: Bobby Jancik, 18.3

# **Kickoff Returns**

2018: Darius Jennings, 31.7 1967: Zeke Moore\*, 28.9 1963: Bobby Jancik, 29.3 1962: Bobby Jancik\*, 30.3 1960: Ken Hall, 31.3

\* Rookie

# **ALL-TIME TEAM LEADERS BY CATEGORY**

	EER RU							SEA		USHIN					
Player	Years	Att	Yds	Avg	Lg	TD	Player		Year	Att	Yds	Avg	Lg	TD	
<ol> <li>Eddie George</li> <li>Earl Campbell</li> </ol>	1996-03 1978-84	2,733 1,979	10,009 8,574	3.7 4.3	76 81t	64 73	<ol> <li>Derrick H</li> <li>Chris John</li> </ol>		<b>2020</b> 2009	<b>378</b> 358	<b>2,027</b> 2,006	<b>5.4</b> 5.6	<b>94t</b> 91t	<b>17</b> 14	
3. Derrick Henry	2016-23	1,801	8,498	4.7	99t	7 <b>9</b>	3. Earl Camp		1980	373	1,934	5.2	55t	13	
4. Chris Johnson	2008-13	1,742	7,965	4.6	94t	50	4. Earl Camp		1979	368	1,697	4.6	61t	19	
5. Lorenzo White	1988-94	1,000	4,079	4.1	44	29	5. Derrick H		2019	303	1,540	5.1	74t	16	
<ol><li>Hoyle Granger</li></ol>	1966-70,72	773	3,514	4.5	69t	18	6. Derrick H	enry	2022	349	1,538	4.4	56	13	
7. Steve McNair (QB)		614	3,439	5.6	71t	36	7. Eddie Geo		2000	403	1,509	3.7	35t	14	
8. Mike Rozier	1985-90	910	3,426	3.8	41	27	8. Earl Camp		1978	302	1,450	4.8	81t	13	
<ol> <li>Charles Tolar</li> <li>Ronnie Coleman</li> </ol>	1960-66 1974-81	907 700	3,277 2,769	3.6 4.0	40 46t	21 16	<ol><li>Eddie Geo</li><li>10. Earl Camp</li></ol>	0	1997 1981	357 361	1,399 1,376	3.9 3.8	30 43	6 10	
11. Chris Brown	2003-07	643	2,769	4.3	52	16	11. Eddie Ged		1996	335	1,376	3.6 4.1	76	8	
12. LenDale White	2006-09	628	2,349	3.7	80t	24	12. Chris Johr	•	2010	316	1,364	4.3	76t	11	
13. Allen Pinkett	1986-91	561	2,324	4.1	60	21	13. Eddie Geo	orge	1999	320	1,304	4.1	40	9	
14. Gary Brown	1991-95	477	2,115	4.4	39t	12	14. Earl Camp		1983	322	1,301	4.0	42	12	
15. Fred Willis	1972-76	603	2,114	3.5	44	11	15. Eddie Ged	•	1998	348	1,294	3.7	37t	5	
16. Billy Cannon	1960-63	512	2,111	4.1	64	14	16. DeMarco	,	2016	293	1,287	4.4	75t	9	
17. DeMarco Murray	2016-17	477	1,946	4.1	75t	15	17. Chris Johr 18. Chris Johr		2012	276	1,243	4.5	94t	6	
18.Rodney Thomas 19.Rob Carpenter	1995-00 1977-81	495 433	1,847 1,788	3.7 4.1	74t 77	12 12	19. Lorenzo V		<i>2008</i> 1992	251 265	1,228 1,226	<i>4.9</i> 4.6	66t 44	9 7	
20. Larry Moriarty	1983-86	415	1,700	3.9	80	13	20. Travis Her		2006	270	1,220	4.5	70t	7	
	1000 00	410	1,024	0.0		10 1	20. 114115 1161	y	2000	210	1,211	7.0			
			(	CARI	EER	PAS	SING YAF	RDS							
Player	Years	Att	Cmp		Pct	Yd		TD	Int	Lg	Sk	Lst	Rat	te	
<ol> <li>Warren Moon</li> </ol>	1984-93	4,546	2,632		7.9	33,68		196	166	87t	315	2,403	80.		
Steve McNair	1995-05	3,871	2,305		9.5	27,14		156	103	83t	229	1,398	83.		
George Blanda	1960-66	2,784	1,347		8.4	19,14		165	189	95	-	4 077	62.		
<ol> <li>Dan Pastorini</li> <li>Ryan Tannehill</li> </ol>	1971-79 <b>2019-23</b>	2,768 <b>1,706</b>	1,426		51.5 <b>6.5</b>	16,86 <b>13,37</b>		96 <b>90</b>	139 <b>36</b>	85t <b>91t</b>	222 <b>148</b>	1,977 <b>1,049</b>	61. <b>98</b> .		
6. Marcus Mariota	2019-23	1,765	<b>1,134</b> 1,110		62.9	13,20		76	36 44	75	155	992	89.		
7. Vince Young	2006-10	1,190	689		7.9	8,09		42	42	73	75	415	75.		
8. Kerry Collins	2006-10	1,081	613		6.7	6,80		33	29	80t	36	253	74.		
9. Ken Stabler	1980-81	742	458	6	31.7	5,19	0 6.99	27	46	79t	56	518	69.	.0	
10. Pete Beathard	1967-69	822	379		6.1	5,12		26	51	86t	-	-	51.		
11. Jake Locker	2011-14	709	408		7.5	4,96		27	22	71t	60	378	79.		
12. Matt Hasselbeck 13. Chris Chandler	2011-12 1995-96	739 676	457 409		31.8	4,93 4,55		25 33	19 21	80t 76t	33 46	256 326	82. 83.		
14. Cody Carlson	1988-94	659	370		60.5 66.1	4,55 4,46		33 21	28	76t 81	46 54	326 374	70.		
15. Don Trull	1964-69	556	249		4.8	3,53		29	21	-	-	-	67.		
16. Billy Volek	2001-05	517	312		30.3	3,50		26	13	55t	45	306	86.		
17. Jacky Lee	1960-67	409	210	5	51.3	3,29		25	30	98t	-	-	68.	.2	
18. Gifford Nielsen	1978-83	498	273	5	4.8	3,25	5 6.54	20	22	48	47	354	70.		
19. Neil O'Donnell	1999-03	367	215	5	8.6	2,66		16	11	67	18	144	83.	.2	
20. Oliver Luck	1983-86	413	233	5	6.4	2,54	4 6.16	13	21	66	33	261	64.	.1	
			5	SEAS	SON	PAS	SING YAF	RDS							
Player	Year	Att	Cmp		Pct	Yd		TD	Int	Lg	Sk	Lst	Rat	te	
Warren Moon	1991	655	404	6	31.7	4,69		23	21	61t	23	174	81.		
<ol><li>Warren Moon</li></ol>	1990	584	362		32.0	4,68		33	13	87t	36	252	96.		
3. Ryan Tannehill	2020	481	315		5.5	3,81		33	7	75	24	173	106.		
4. Ryan Tannehill	2021	<b>531</b>	357		7.2	3,73		21	14	57t	<b>47</b>	327	<b>89</b> .		
<ol> <li>Warren Moon</li> <li>Matt Hasselbeck</li> </ol>	1989 2011	464 518	280 319		60.3 61.6	3,63 3,57		23 18	14 14	55 80t	35 19	267 153	88. 82.		
7. Warren Moon	1986	488	256		52.5	3,48		13	26	81t	41	332	62.		
8. Warren Moon	1993	520	303		8.3	3,48		21	21	80t	34	218	75.		
9. Marcus Mariota	2016	451	276		31.2	3,42		26	9	60	23	156	95.		
10. Steve McNair	2002	492	301	6	31.2	3,38		22	15	55	21	121	84.		
11. Steve McNair	2001	431	264		31.3	3,35		21	12	71t	37	251	90.		
12. Warren Moon	1984	450	259		7.6	3,33		12	14	76	47	371	76.		
13. George Blanda	1961	362	187		51.7	3,33		36	22	-	-	-	91.		
14. George Blanda 15. Marcus Mariota	1964 2017	505 453	262 281		51.9 52.0	3,28 3,23		17 13	27 15	- 75t	- 27	- 173	61. 79.		
16. Steve McNair	1998	493 492	289		62.0 68.7	3,23 3,22		15	10	75t 47	33	173	79. 80.		
17. Steve McNair	2003	400	250		32.5	3,21		24	7	73	19	108	100.		
18. Ken Stabler	1980	457	293		34.1	3,20		13	28	79t	27	264	68.		
19. Steve McNair	2005	476	292	6	31.3	3,16	1 6.64	16	11	57	20	134	82.	.4	
20. George Blanda	1963	423	224	5	3.0	3,00	3 7.10	24	25	-	-	-	70.	.1	

# **ALL-TIME TEAM LEADERS BY CATEGORY**

CA	REER	_	_	_			SE		RECE		_		
Player	Years	No	Yds	Avg	Lg	TD	Player	Year	No	Yds	Avg	Lg	TD
<ol> <li>Ernest Givins</li> </ol>	1986-94	542	7,935	14.6	83t	46	Charlie Hennigan	1964	101	1,546	15.3	53	8
<ol><li>Haywood Jeffires</li></ol>	1987-95	515	6,119	11.9	87t	47	<ol><li>Haywood Jeffires</li></ol>	1991	100	1,181	11.8	44	7
<ol><li>Frank Wycheck (TE</li></ol>		482	4,958	10.3	42	27	Derrick Mason	2004	96	1,168	12.2	37t	7
Drew Hill	1985-91	480	7,477	15.6	81t	47	Derrick Mason	2003	95	1,303	13.7	50t	8
<ol><li>Derrick Mason</li></ol>	1997-04	453	6,114	13.5	71t	37	<ol><li>Delanie Walker</li></ol>	2015	94	1,088	11.6	61t	6
<ol><li>Charlie Hennigan</li></ol>	1960-66	410	6,823	16.6	80t	51	Kendall Wright	2013	94	1,079	11.5	45	2
<ol><li>Ken Burrough</li></ol>	1971-81	408	6,907	16.9	85t	47	7. Drew Hill	1991	90	1,109	12.3	61t	4
8. Delanie Walker (TE)		381	4,423	11.6	68	28	Haywood Jeffires	1992	90	913	10.1	47	9
<ol><li>Curtis Duncan</li></ol>	1987-93	322	3,935	12.2	72	20	Tim Smith	1983	83	1,176	14.2	47t	6
10. Nate Washington	2009-14	307	4,591	15.0	80t	28	10. Curtis Duncan	1992	82	954	11.6	72	1
11. Kendall Wright	2012-16	280	3,244	11.6	52t	18	Charlie Hennigan	1961	82	1,746	21.3	80	12
12. Drew Bennett	2001-06	273	4,033	14.8	55	25	12. Drew Bennett	2004	80	1,247	15.6	48t	11
13. Chris Johnson (RB)	2008-13	272	2,003	7.4	69t	8	Butch Woolfolk	1985	80	814	10.2	80t	4
14. Eddie George (RB)	1996-03	259	2,144	8.3	54	10	14. Derrick Mason	2002	79	1,012	12.8	40	5
15. Bo Scaife (TE)	2005-10	251	2,383	9.5	44	12	15. Webster Slaughter	1993	77	904	11.7	41	5
16. Corey Davis	2017-20	207	2,851	13.8	75t	11	16. Delanie Walker	2017	74	807	10.9	42	3
17. Tim Śmith	1980-86	206	3,107	15.1	75t	12	Drew Hill	1990	74	1,019	13.8	57	5
18. Alvin Reed (TE)	1967-72	199	2,818	14.2	60	11	Haywood Jeffires	1990	74	1,048	14.2	87t	8
19. A.J. Brown	2019-21	185	2,995	16.2	91t	24	Nate Washington	2011	74	1,023	13.8	57	7
20. Webster Slaughter	1992-94	184	2,236	12.2	57	11	20. Derrick Mason	2001	73	1,128	15.5	71t	9
Lorenzo White (RB)	1988-94	184	1,674	9.1	69t	6				,			
CARE	ER RE	CEIVI	NG YA	RDS			SEAS	ON RI	ECEIVIN	NG YA	RDS		
Player	Years	No	Yds	Avg	Lg	TD	Player	Year	No	Yds	Avg	Lg	TD
Ernest Givins	1986-94	542	7,935	14.6	83t	46	Charlie Hennigan	1961	82	1,746	21.3	80	12
2. Drew Hill	1985-91	480	7,477	15.6	81t	47	2. Charlie Hennigan	1964	101	1,546	15.3	53	8
3. Ken Burrough	1971-81	408	6,906	16.9	85t	47	3. Bill Groman	1960	72	1.473	20.5	_	12
4. Charlie Hennigan	1960-66	410	6,823	16.6	83	51	4. Derrick Mason	2003	95	1,303	13.7	50t	8
5. Haywood Jeffires	1987-95	515	6.119	11.9	87t	47	5. Drew Bennett	2004	80	1.247	15.6	48t	11
6. Derrick Mason	1997-04	453	6,114	13.5	71t	37	6. Haywood Jeffires	1991	100	1,181	11.8	44	7
7. Frank Wycheck	1995-03	482	4,958	10.3	42	27	7. Tim Smith	1983	83	1,176	14.2	47t	6
8. Nate Washington	2009-14	307	4,591	15.0	80t	28	8. Bill Groman	1961	50	1,175	23.5	80	17
9. Delanie Walker	2013-19	381	4,423	11.6	68	28	9. Drew Hill	1985	64	1,169	18.3	57t	9
10. Drew Bennett	2001-06	273	4.033	14.8	55t	25	10. Derrick Mason	2004	96	1.168	12.2	37t	7
11. Curtis Duncan	1987-93	322	3,935	12.2	72	20	11. Drew Hill	1988	72	1,141	15.8	57t	10
12. Chris Sanders	1995-01	177	3,285	18.6	83t	17	Tim Smith	1984	69	1,141	16.5	75t	4
13. Kendall Wright	2012-16	280	3.244	11.6	52t	18	13. Charley Frazier	1966	57	1.129	19.8	79	12
14. Tim Smith	1980-86	206	3,107	15.1	75t	12	14. Derrick Mason	2001	73	1,128	15.5	71t	9
15. Charley Frazier	1962-68	179	3,060	17.1	80	22	15. Drew Hill	1986	65	1,120	17.1	81t	5
16. A.J. Brown	2019-21	185	2,995	16.2	91t	24	16. Drew Hill	1991	90	1,112	12.3	61t	4
IU.A.J. DIUWII	2019-21	100	2,990	10.2	911	24	10. DIEM HIII	1991	90	1,109	12.3	OIL	4

32

11

11

19

80

75t

60

80t

17. Delanie Walker

18. Kendall Wright

20. Ken Burrough

19. A.J. Brown

2015

2013

2020

1975

94

94

70

53

1,088

1,079

1,075

1,063

11.6

11.5

15.4

20.1

6

2

11

8

61t

45

73t

77t

				CAR	EER S	CORI	NG		
Player	Years	TD	Rush	Rec	Ret	XPM	FGM	2PT	Points
1. Al Del Greco	1991-00	0	0	0	0	322	246	0	1,060
2. Rob Bironas	2005-13	0	0	0	0	315	239	0	1,032
<ol><li>George Blanda</li></ol>	1960-66	4	4	0	0	301	91	0	598
4. Tony Zendejas	1985-90	0	0	0	0	197	117	0	548
<ol><li>Ryan Succop</li></ol>	2014-19	0	0	0	0	178	117	0	529
6. Derrick Henry	2016-23	82	79	3	0	0	0	2	496
<ol><li>Eddie George</li></ol>	1996-03	74	64	10	0	0	0	3	450
8. Earl Campbell	1978-84	73	73	0	0	0	0	0	438
9. Toni Fritsch	1977-81	0	0	0	0	149	81	0	392
10. Chris Johnson	2008-13	58	50	8	0	0	0	1	350
11. Skip Butler	1972-77	0	0	0	0	122	70	0	332
12. Charlie Hennigan	1960-66	51	0	51	0	0	0	0	306
13. Ken Burrough	1971-81	48	1	47	0	0	0	0	288
Ernest Givins	1986-94	48	1	46	1	0	0	0	288
Haywood Jeffires	1987-95	47	0	47	0	0	0	3	288
16. Drew Hill	1985-91	47	0	47	0	0	0	0	282
17. Derrick Mason	1997-04	40	0	37	3	0	0	1	242
18. Steve McNair	1995-05	36	36	0	0	0	0	3	222
19. Lorenzo White	1988-94	36	29	6	1	0	0	0	216
20. Billy Cannon	1960-63	35	14	20	1	0	0	1	212

2,976

2,851

2,818

2,450

20.8

13.8

14.2

15.6

143

207

199

157

17. Bill Groman

18. Corey Davis

19. Alvin Reed

20. Kenny Britt

1960-62

2017-20

1967-72

2009-13

# **ALL-TIME TEAM LEADERS BY CATEGORY**

				SEA	SON S	SCORI	NG		
Player	Year	TD	Rush	Rec	Ret	XPM	FGM	2PT	Points
<ol> <li>Ryan Succop</li> </ol>	2017	0	0	0	0	31	35	0	136
Al Del Greco	1998	0	0	0	0	28	36	0	136
<ol><li>Rob Bironas</li></ol>	2007	0	0	0	0	28	35	0	133
<ol><li>Al Del Greco</li></ol>	1996	0	0	0	0	35	32	0	131
<ol><li>Rob Bironas</li></ol>	2008	0	0	0	0	40	29	0	127
<ol><li>Al Del Greco</li></ol>	1993	0	0	0	0	39	29	0	126
<ol><li>Gary Anderson</li></ol>	2003	0	0	0	0	42	27	0	123
<ol><li>Rob Bironas</li></ol>	2011	0	0	0	0	34	29	0	121
<ol><li>Randy Bullock</li></ol>	2021	0	0	0	0	42	26	0	120
10. Rob Bironas	2009	0	0	0	0	37	27	0	118
Al Del Greco	2000	0	0	0	0	37	27	0	118
12. Rob Bironas	2013	0	0	0	0	41	25	0	116
13. George Blanda	1960	4	4	0	0	46	15	0	115
Tony Zendejas	1989	0	0	0	0	40	25	0	115
15. Earl Campbell	1979	19	19	0	0	0	0	0	114
Al Del Greco	1995	0	0	0	0	33	27	0	114
Tony Zendejas	1988	0	0	0	0	48	22	0	114
18. Al Del Greco	1997	0	0	0	0	32	27	0	113
19. George Blanda	1961	0	0	0	0	64	16	0	112
20. Joe Nedney	2002	0	0	0	0	36	25	0	111

CAREER I	SEASON	KICK	OFF RI	ETURN	NS (A)	/G.)							
Player	Years	No	Yds	`Avg	Lģ	TD	Player	Year	No	Yds	Avg	Ĺg	TD
Bobby Jancik	1962-67	158	4,185	26.5	61	0	Darius Jennings	2018	22	698	31.7	94t	1
<ol><li>Derrick Mason</li></ol>	1997-04	156	3,496	22.4	101t	1	<ol><li>Ken Hall</li></ol>	1960	19	594	31.3	104t	1
<ol><li>Carl Roaches</li></ol>	1980-84	150	3,276	21.8	97t	2	3. Bobby Jancik	1962	24	726	30.3	61	0
<ol><li>Billy Johnson</li></ol>	1974-80	121	2,902	24.0	81t	2	Bobby Jancik	1963	45	1,317	29.3	53	0
<ol><li>Marc Mariani</li></ol>	2010-13,16	118	2,838	24.1	98t	1	<ol><li>Chris Carr</li></ol>	2008	35	984	28.1	52	0
<ol><li>Mel Gray</li></ol>	1995-97	111	2,592	23.4	88	0	<ol><li>Carl Roaches</li></ol>	1981	28	769	27.5	96t	1
<ol><li>Adam Jones</li></ol>	2005-06	63	1,648	26.2	85	0	7. Billy Johnson	1974	29	785	27.1	67	0
8. Zeke Moore	1967-77	64	1,618	25.3	92t	1	8. Derrick Mason	2000	42	1,132	27.0	66	0
9. Darius Reynaud	2012-13	68	1,595	23.5	105t	1	<ol><li>Bob Gresham</li></ol>	1973	27	723	26.8	103t	1
10. Willie Drewrey	1985-93	75	1,581	21.1	50	0	10. Adam Jones	2005	43	1,127	26.2	85	0
11. Allen Pinkett	1986-91	80	1,577	19.7	48	0	11. Linzy Cole	1971	32	834	26.1	45	0
12. Jerry LeVias	1969-70	64	1,538	24.0	87	0	12. Adam Jones	2006	20	521	26.1	70	0
13. Bobby Wade	2005-06	50	1,194	23.9	48	0	13. Bobby Jancik	1966	34	875	25.7	53	0
14. Billy Cannon	1960-63	46	1,186	25.8	88t	1	14. Steve Brown	1983	31	795	25.6	93t	1
15. Leonard Harris	1987-93	53	1,130	21.3	63	0	15. Marc Mariani	2010	60	1,530	25.5	98t	1
16. Leon Washington	2013-14	47	1,219	25.9	95	0	16. Billy Johnson	1977	25	630	25.2	76t	1
17. Chris Carr	2008	35	984	28.1	52	0	17. Alvin Haymond	1973	28	703	25.1	47	0
18. Mike Archie	1996-98	46	961	20.9	50	0	18. Jerry LeVias	1969	38	940	24.7	87	0
19. Bob Gresham	1973-74	36	903	25.1	103t	1	19. Willie Drewrey	1985	26	642	24.7	50	0
20. Willie Tullis	1981-84	38	886	23.3	95t	1	20. Zeke Moore	1968	32	787	24.6	45	0

CAREER PUNT RETURNS (YARDS)									SEASC	N PU	INT RE	TUF	RNS (	AVG.	)	
Player	Years	No	FC	Yds	Avg	Ĺg	TD	PI	layer	Year	No	FC	Yds	Avg		TD
<ol> <li>Billy Johnson</li> </ol>	1974-80	155	21	2,040	13.2	87t	5	1.	Billy Johnson	1977	35	8	539	15.4	87t	2
<ol><li>Derrick Mason</li></ol>	1997-04	182	94	1,590	8.7	69t	2	2.	Billy Johnson	1975	40	1	612	15.3	83t	3
<ol><li>Carl Roaches</li></ol>	1980-84	151	31	1,095	7.3	68	0	3.	Billy Johnson	1974	30	3	409	13.6	49	0
<ol><li>Marc Mariani</li></ol>	2010-13,16	102	57	1,054	10.3	87t	2	4.	Darius Reynaud	2012	31	17	410	13.2	81t	2
<ol><li>Willie Drewrey</li></ol>	1985-93	104	45	771	7.4	25	0	5.	Derrick Mason	2000	51	17	662	13.0	69t	1
<ol><li>Adam Jones</li></ol>	2005-06	63	11	712	11.3	90t	4	6.	Adam Jones	2006	34	3	440	12.9	90t	3
<ol><li>Mel Gray</li></ol>	1995-97	69	45	652	9.4	40	0	7.	Marc Mariani	2010	27	17	329	12.2	87t	1
<ol><li>Bobby Jancik</li></ol>	1962-67	67	-	647	9.7	82	1	8.	Justin McCareins	2003	29	17	330	11.4	58t	1
<ol><li>Darius Reynaud</li></ol>	2012-13	49	25	545	11.1	81t	2	9.	Marc Mariani	2011	46	18	490	10.7	79t	1
10. Jerry LeVias	1969-70	60	19	505	8.4	46	0	10	D. Billy Johnson	1976	38	9	403	10.6	46	0
<ol><li>Kenny Johnson</li></ol>	1986-89	73	32	488	6.7	26	0	11	I. Mel Gray	1995	30	20	303	10.1	20	0
12. Adoree' Jackson	2017-20	53	19	464	8.8	46	0	12	2. Chris Carr	2008	32	20	323	10.1	44	0
<ol><li>13. Justin McCareins</li></ol>	2001-08	37	21	403	10.9	58t	1	13	3. Chester Rogers	2021	30	20	293	9.8	55	0
14. Ernest Givins	1986-94	56	-	397	7.1	78t	1	14	4. Chris Davis	2007	31	12	293	9.5	39	0
15. Larry Carwell	1967-68	36	6	381	10.6	54	0	15	5. Adam Jones	2005	29	8	272	9.4	52t	1
<ol><li>Dexter McCluster</li></ol>	2014-15	46	29	372	8.1	48	0	16	6.Mel Gray	1996	22	15	205	9.3	40	0
17. Fred Glick	1961-66	44	-	326	7.4	-	0		Adoree' Jackson	2018	16	9	148	9.3	26	0
18. Chris Carr	2008	32	20	323	10.1	44	0	18	3. Dexter McCluster	2015	24	15	217	9.0	37	0
19. Chris Davis	2007-08	33	13	299	9.1	39	0	19	9. Fred Glick	1963	19	-	171	9.0	22	0
20. Chester Rogers	2021	30	20	293	9.8	55	0	20	0. Willie Drewrey	1985	24	10	215	9.0	23	0

# **ALL-TIME TEAM LEADERS BY CATEGORY**

			C	AREER	<b>PUNTII</b>	NG (PI	UNTS)		
Player	Years	Punt	Blk	Yds	Avg	TÈ	In20 <sup>°</sup>	Lg	NetAvg
<ol> <li>Brett Kern</li> </ol>	2009-21	923	5	42,333	45.9	48	373	79	40.8
<ol><li>Craig Hentrich</li></ol>	1998-09	861	1	36,926	42.9	95	295	78	37.2
<ol><li>Jim Norton</li></ol>	1960-68	522	7	21,961	42.1	-	-	79	-
<ol><li>Cliff Parsley</li></ol>	1977-82	431	3	17,136	39.8	33	85	62	32.3
<ol><li>Dan Pastorini</li></ol>	1971-79	316	1	12,530	39.7	-	-	74	-
<ol><li>Greg Montgomery</li></ol>	1988-93	310	6	13,529	43.6	35	74	77	36.6
<ol><li>Lee Johnson</li></ol>	1985-87	212	0	8,739	41.2	20	53	66	35.1
8. John James	1982-84	198	1	7,878	39.8	15	36	56	32.4
<ol><li>Rich Camarillo</li></ol>	1994-95	173	1	7,280	42.1	17	61	60	35.7
10. Reggie Roby	1996-97	140	1	6,022	43.0	8	50	68	36.7

**SEASON PUNTING (AVERAGE)** 

Player	Year	Punt	Blk	Yds	Avg	тв	In20	, Lg	NetAvg
1. Ryan Stonehouse	2022	90	0	4,779	53.1	9	30	74	44.0
<ol><li>Brett Kern</li></ol>	2017	75	0	3,728	49.7	5	28	74	44.6
<ol><li>Brett Kern</li></ol>	2012	81	2	3,855	47.6	5	30	71	40.4
<ol><li>Brett Kern</li></ol>	2015	88	0	4,175	47.4	1	34	61	40.3
<ol><li>Craig Hentrich</li></ol>	1998	69	0	3,258	47.2	11	18	71	39.2
<ol><li>Brett Kern</li></ol>	2019	78	0	3,672	47.1	2	37	70	43.1
Brett Kern	2018	74	1	3,483	47.1	3	39	62	41.7
<ol><li>Greg Montgomery</li></ol>	1992	53	2	2,487	46.9	9	14	66	37.3
<ol><li>Brett Kern</li></ol>	2014	88	1	4,118	46.8	7	28	79	40.8
10. Brett Kern	2020	37	0	1,695	45.8	3	22	66	41.5
<ol><li>Greg Montgomery</li></ol>	1993	54	0	2,462	45.6	5	13	77	39.1

CAR		SEA	SON	INTERC	EPTI	ONS							
Player	Years	No	Yds	Avg	Lg	TD	Player	Year	No	Yds	Avg	Lg	TD
1. Jim Norton	1960-68	45	592	13.2	56	1	Fred Glick	1963	12	180	15.0	45	1
2. Cris Dishman	1988-96	31	348	11.2	43	1	Mike Reinfeldt	1979	12	205	17.1	39	0
<ol><li>Fred Glick</li></ol>	1961-66	30	390	13.0	45	1	<ol><li>Miller Farr</li></ol>	1967	10	264	26.4	67	3
4. Kevin Byard	2016-23	27	333	12.3	33	1	4. W.K. Hicks	1965	9	156	17.3	31	0
Tony Banfield	1960-65	27	224	8.3	58	0	Ken Houston	1971	9	220	24.4	48t	4
W.K. Hicks	1964-69	27	457	16.9	62	0	Jim Norton	1961	9	150	16.7	36	0
Darryll Lewis	1991-98	27	540	20.0	98t	5	7. Kevin Byard	2017	8	130	16.3	33	0
<ol><li>Mike Reinfeldt</li></ol>	1976-83	26	375	14.4	39	0	Tony Banfield	1961	8	136	17.0	58	0
<ol><li>Michael Griffin</li></ol>	2007-15	25	328	13.1	83t	1	Pete Jaquess	1964	8	141	17.6	98t	1
Ken Houston	1967-72	25	650	26.0	78	9	Richard Johnson	1990	8	100	12.5	35	1
11. Zeke Moore	1967-77	24	444	18.5	74	2	Jim Norton	1962	8	75	9.4	36	0
12. Willie Alexander	1971-79	23	379	16.5	95t	1	12. Tony Banfield	1963	7	21	3.0	14	0
Samari Rolle	1998-04	23	349	15.2	81t	1	Michael Griffin	2008	7	172	24.6	83t	1
14. Marcus Robertson	1991-00	22	428	19.5	69	0	Jim Norton	1965	7	52	7.4	18	0
15. Gregg Bingham	1973-84	21	279	13.3	54	0	Marcus Robertson	1993	7	137	19.6	69	0
16. Keith Bulluck	2000-09	19	192	10.1	35	1	Samari Rolle	2000	7	140	20.0	81t	1
Miller Farr	1967-69	19	416	21.9	67	5	Jack Tatum	1980	7	100	14.3	35	0
18. Steve Brown	1983-90	18	264	14.7	44t	1	18.(15 tied with 6)						
19. Andre Dyson	2001-04	16	260	16.3	51t	3							
Bubba McDowell	1989-94	16	190	11.9	26t	1							
Chris Hope	2006-11	16	266	16.6	61t	1							

$\sim$ 1	חו	_	п	C /		
C.F	٩ĸ	ᆮ	К	SA	16	72

Player	Years	No
<ol> <li>Elvin Bethea</li> </ol>	1968-83	105.0
<ol><li>Ray Childress</li></ol>	1985-95	75.5
<ol><li>Jesse Baker</li></ol>	1979-87	66.0
<ol> <li>William Fuller</li> </ol>	1986-93	59.0
5. Sean Jones	1988-93	57.5
<ol><li>Jevon Kearse</li></ol>	1999-03, 08-09	52.0
<ol><li>Jurrell Casey</li></ol>	2011-19	51.0
<ol><li>Robert Brazile</li></ol>	1975-84	48.0
<ol><li>Ted Washington</li></ol>	1973-82	45.0
10. Derrick Morgan	2010-18	44.5
11. Kyle Vanden Bosch	2005-09	38.5
12. Harold Landry III	2018-23	32.0
13. Curley Culp	1974-80	31.0

	SEASON	ISACKS
Player	Year	No
Elvin Bethea	1973	17.0
<ol><li>Jesse Baker</li></ol>	1979	15.5
<ol><li>William Fuller</li></ol>	1991	15.0
<ol><li>Elvin Bethea</li></ol>	1976	14.5
Jevon Kearse	1999	14.5
<ol><li>Elvin Bethea</li></ol>	1971	13.0
Ray Childress	1992	13.0
Sean Jones	1993	13.0
9. Jason Babin	2010	12.5
Sean Jones	1990	12.5
Kyle Vanden Bosch	2005	12.5

# **ALL-TIME TEAM LEADERS BY CATEGORY**

#### CAREER TACKLES (SINCE 1974) Years No Bingham 1973-84 1,970 Player 1. Gregg Bingham 2. Robert Brazile 1975-84 1,281 3. Keith Bulluck 1,265 2000-09 4. Michael Griffin 2007-15 912 5. Ted Washington 1973-82 907 6. Al Smith 1987-96 877

1984-90

1993-01

1985-95

1974-78

836

788

784

738

7. John Grimsley

8. Blaine Bishop

9. Ray Childress

10. Steve Kiner

SEASON	TACKLES	S (SINCE 1974)
Player	Year	No No
Gregg Bingham	1978	223
Gregg Bingham	1980	212
<ol><li>Gregg Bingham</li></ol>	1974	206
Gregg Bingham	1979	203
<ol><li>John Grimsley</li></ol>	1986	199
<ol><li>Robert Abraham</li></ol>	1984	198
<ol><li>Gregg Bingham</li></ol>	1976	191
8. Gregg Bingham	1977	190
Gregg Bingham	1975	185
Robert Brazile	1978	185

	YEAR-BY-YEAR LEADERS														
		RUS	SHING				Year	Player	Αt	t	Yds	Avg	L	g	TD
Year	Player	Att	Yds	Avg	Lg	TD	2014	Bishop Sankey	15	2	569	3.7	2	2	2
1960	Billy Cannon	152	644	4.2	<b>9</b> 39	1	2015	Antonio Andrews	14	3	520	3.6	3	8	3
1961	Billy Cannon	200	948	4.7	61t	6	2016	DeMarco Murray	29	3 1,	287	4.4	75	ōt	9
1962	Charles Tolar	244	1,012	4.1	25	7	2017	Derrick Henry	17	6	744	4.2	75	it	5
1963	Charles Tolar	194	659	3.4	33	3	2018	Derrick Henry	21	51,	,059	4.9	99	)t	12
1964	Sid Blanks	145	756	5.2	91t	6	2019	Derrick Henry	30	31,	,540	5.1	74	t	16
1965	Ode Burrell	130	528	4.1	63	3	2020	Derrick Henry	37	8 2,	,027	5.4	94	t	17
1966	Ode Burrell	122	406	3.3	45	0	2021	Derrick Henry	21	9	937	4.3	76	it	10
1967	Hoyle Granger	236	1,194	5.1	67t	6	2022	Derrick Henry	34	91,	538	4.4	5	6	13
1968	Hoyle Granger	202	848	4.2	47	7									
1969	Hoyle Granger	186	740	4.0	23	3			P	ASSI	NG				
1970	Joe Dawkins	124	517	4.2	49t	2	Year	Player	Att	Cmp	Yds	Pct	TD	Int	Avg
1971	Robert Holmes	112	323	2.9	31	4	1960	George Blanda	363	169	2,413	46.6	24	22	6.7
1972	Fred Willis	134	461	3.4	43	0	1961	George Blanda	362	187	3,330	51.7	36	22	9.2
1973	Fred Willis	171	579	3.4	25	4	1962	George Blanda	418	197	2,810	47.1	27	42	6.7
1974	Willie Rodgers	122	413	3.4	20	5	1963	George Blanda	423	224	3,003	52.9	24	25	7.0
1975	Ronnie Coleman	175	790	4.5	46t	5	1964	George Blanda	505	262	3,282	51.9	17	27	6.4
1976	Ronnie Coleman	171	684	4.0	39	2	1965	George Blanda	442	186	2.542	42.1	20	30	5.8
1977	Ronnie Coleman	185	660	3.6	22	5	1966	George Blanda	271	122	1,764	45.0	17	21	6.4
1978	Earl Campbell	302	1,450	4.8	81t	13	1967	Pete Beathard	231	94	1,704	40.7	9	14	4.8
1979	Earl Campbell	368	1,697	4.6	61t	19	1968	Pete Beathard	223	105	1,559	47.1	7	16	6.9
1980	Earl Campbell	373	1,934	5.2	55t	13	1969	Pete Beathard	370	180	2,455	48.6	10	21	6.4
1981	Earl Campbell	361	1,376	3.9	43	10	1970	Charley Johnson	281	144	1,652	51.2	7	12	5.9
1982	Earl Campbell	157	538	3.4	22	2	1971	Dan Pastorini	270	127	1,702	47.0	7	21	6.3
1983	Earl Campbell	322	1,301	4.0	42	12	1972	Dan Pastorini	299	144	1,702	48.2	7	11	5.7
1984	Larry Moriarty	189	785	4.2	51	6	1973	Dan Pastorini	290	154	1,482	53.1	5	17	5.1
1985	Mike Rozier	133	462	3.5	30	8	1974	Dan Pastorini	247	140	1,571	56.7	10	10	6.4
1986	Mike Rozier	199	662	3.3	19t	4	1975	Dan Pastorini	342	163	2,053	47.7	14	16	6.0
1987	Mike Rozier	229	957	4.2	41	3	1976	Dan Pastorini	309	167	1,785	53.5	10	10	5.7
1988	Mike Rozier	251	1,002	4.0	28	10	1977	Dan Pastorini	319	169	1,987	53.0	13	18	6.2
1989	Alonzo Highsmith	128	531	4.1	25	4	1978	Dan Pastorini	368	199	2,473	54.1	16	17	6.7
1990	Lorenzo White	168	702	4.2	22	8	1979	Dan Pastorini	324	163	2,090	50.3	14	18	6.5
1991	Allen Pinkett	171	720	4.2	32	9	1980	Ken Stabler	454	293	3,202	64.5	13	28	7.0
1992	Lorenzo White	265	1,226	4.6	44	7	1981	Ken Stabler	285	165	1,988	57.9	14	18	6.9
1993	Gary Brown	195	1,002	5.1	26	6	1982	Archie Manning	125	66	877	52.8	6	6	7.0
1994	Lorenzo White	191	757	4.0	33	3	1983	Oliver Luck	217	124	1,375	57.1	8	13	6.3
1995	Rodney Thomas	251	947	3.8	74t	5	1984	Warren Moon	450	259	3,338	57.6	12	14	7.4
1996	Eddie George	335	1,368	4.1	76	8	1985	Warren Moon	377	200	2,709	53.1	15	19	7.2
1997	Eddie George	357	1,399	3.9	30	6	1986	Warren Moon	488	256	3,489	52.5	13	26	7.2
1998	Eddie George	348	1,294	3.7	37t	5	1987	Warren Moon	368	184	2,806	50.0	21	18	7.6
1999	Eddie George	320	1,304	4.1	40	9	1988	Warren Moon	294	160	2,327	54.4	17	8	7.9
2000	Eddie George	403	1,509	3.7	35t	14	1989	Warren Moon	464	280	3,631	60.3	23	14	7.8
2001	Eddie George	315	939	3.0	27	5	1990	Warren Moon	584	362	4,689	62.0	33	13	8.0
2002	Eddie George	343	1,165	3.4	35	12	1991	Warren Moon	655	404	4,690	61.7	23	21	7.2
2003	Eddie George	312	1,031	3.3	27	5	1992	Warren Moon	346	224	2,521	64.7	18	12	7.3
2004	Chris Brown	220	1,067	4.9	52	6	1993	Warren Moon	520	303	3,485	58.3	21	21	6.7
2005	Chris Brown	224	851	3.8	38t	5	1994	Billy Joe Tolliver	240	121	1,287	50.4	6	7	5.4
2006	Travis Henry	270	1,211	4.5	70t	7	1995	Chris Chandler	356	225	2,460	63.2	17	10	6.9
2007	LenDale White	303	1,110	3.7	28	7	1996	Chris Chandler	320	184	2,099	57.5	16	11	6.6
2008	Chris Johnson	251	1,228	4.9	66t	9	1997	Steve McNair	415	216	2,665	52.0	14	13	6.4
2009	Chris Johnson	358	2,006	5.6	91t	14	1998	Steve McNair	492	289	3,228	58.7	15	10	6.5
2010	Chris Johnson	316	1,364	4.3	76t	11	1999	Steve McNair	331	187	2,179	56.5	12	8	6.6
2011	Chris Johnson	262	1,047	4.0	48t	4	2000	Steve McNair	396	248	2,847	62.6	15	13	7.2
2012	Chris Johnson	276	1,243	4.5	94t	6	2001	Steve McNair	431	264	3,350	61.3	21	12	7.8
2013	Chris Johnson	279	1,077	3.9	30t	6	2002	Steve McNair	492	301	3,387	61.2	22	15	6.9
							<b></b>				-,50.				

					Y	/EA	R-B	Y-YE	AR L	EADERS					
Year	Player	Att	Cmp	Yds	Pct	TD	Int	Avg	Year	Player	No	Yds	Avg	Lg	TD
2003	Steve McNair	400	250	3,215	62.5	24	7	8.0	2004	Derrick Mason	96	1,168	12.2	37t	7
2004	Billy Volek	357	218	2,486	61.1	18	10	7.0	2005	Drew Bennett	58	738	12.7	55t	4
2005	Steve McNair	476	292	3,161	61.3	16	11	6.6	2006	Drew Bennett	46	737	16.0	39	3
2006	Vince Young	357	184	2,199	51.5	12	13	6.2	2007	Justin Gage	55	750	13.6	73	2
2007	Vince Young	382	238	2,546	62.3	9	17	6.7		Roydell Williams	55	719	13.1	48	4
2008	Kerry Collins	415	242	2,676	58.3	12	7	6.5	2008	Bo Scaife (TE)	58	561	9.7	44	2
2009	Vince Young	259	152	1,879	58.7	10	7	7.3	2009	Chris Johnson (RB)	50	503	10.1	69t	2
2010	Kerry Collins	278	160	1,823	57.6	14	8	6.6	2010	Chris Johnson (RB)	44	245	5.6	25	1
2011	Matt Hasselbeck	518	319	3,571	61.6	18	14	6.9	2011	Nate Washington	74	1,023	13.8	57	7
2012	Jake Locker	314	177	2,176	56.4	10	11	6.9	2012	Kendall Wright	64	626	9.8	38	4
2013	Ryan Fitzpatrick	350	217	2,454	62.0	14	12	7.0	2013	Kendall Wright	94	1,079	11.5	45	2
2014	Zach Mettenberger	179	107	1,412	59.8	8	7	7.9	2014	Delanie Walker	63	890	14.1	68	4
2015	Marcus Mariota	370	230	2,818	62.2	19	10	7.6	2015	Delanie Walker	94	1,088	11.6	61t	6
2016	Marcus Mariota	451	276	3,426	61.2	26	9	7.6	2016	Rishard Matthews	65	945	14.5	60	9
2017	Marcus Mariota	453	281	3,232	62.0	13	15	7.1		Delanie Walker	65	800	12.3	47	7
2018	Marcus Mariota	331	228	2,528	68.9	11	8	7.6	2017	Delanie Walker	74	807	10.9	42	3
2019	Ryan Tannehill	286	201	2,742	70.3	22	6	9.6	2018	Corey Davis	65	891	13.7	51	4
2020	Ryan Tannehill	481	315	3,819	65.5	33	7	7.9	2019	A.J. Brown	52	1,051	20.2	91t	8
2021	Ryan Tannehill	531	357	3,734	67.2	21	14	7.0	2020	A.J. Brown	70	1,075	15.4	73t	11
2022	Ryan Tannehill	325	212	2,536	65.2	13	6	7.8	2021	A.J. Brown	63	869	13.8	57t	5

2022 Robert Woods

527

9.9

41

2

53

RECEI	VING
-------	------

	RECEIVING								000				
Year	Player	No	Yds	Avg	Lg	TD			SCO	RING			
1960	Bill Groman	72	1,473	20.5	80t	12	Year	Player	TD	PAT	FG	Tot	
1961	Charlie Hennigan	82	1,746	21.3	80t	12	1960	George Blanda	4	46	15	115	
1962	Charlie Hennigan	54	867	16.1	75t	8	1961	George Blanda	0	64	16	112	
1963	Charlie Hennigan	61	1,051	17.2	83t	10	1962	George Blanda	0	48	11	81	
1964	Charlie Hennigan	101	1,546	15.3	53t	8	1963	George Blanda	0	37	9	64	
1965	Ode Burrell (RB)	55	650	11.8	52t	4	1964	George Blanda	0	38	13	76	
1966	Charles Frazier	57	1,129	19.8	79t	12	1965	George Blanda	0	28	11	61	
1967	Hoyle Granger (RB)	31	300	9.6	43	3	1966	George Blanda	0	39	16	87	
1968	Alvin Reed (TE)	46	747	16.2	60	5	1967	John Wittenborn	0	30	14	72	
1969	Alvin Reed (TE)	51	664	13.0	43	2	1968	Wayne Walker	0	26	8	50	
1970	Alvin Reed (TE)	47	604	12.9	34	2	1969	Roy Gerela	0	29	19	86	
1971	Jim Beirne	38	550	14.5	40	1	1970	Roy Gerela	0	23	18	77	
1972	Fred Willis (RB)	45	297	6.6	27	2	1971	Mark Moseley	0	25	16	73	
1973	Fred Willis (RB)	57	371	6.5	50	1	1972	Skip Butler	0	12	16	51	
1974	Ken Burrough	36	492	13.7	51	2	1973	Skip Butler	0	15	21	66	
1975	Ken Burrough	53	1,063	20.1	77t	8	1974	Skip Butler	0	29	9	56	
1976	Ken Burrough	51	932	18.2	69	7	1975	Skip Butler	0	31	18	85	
1977	Ken Burrough	43	816	19.0	85t	8	1976	Skip Butler	0	24	16	72	
1978	Ken Burrough	47	624	13.3	44	2	1977	Toni Fritsch	0	19	12	55	
1979	Ken Burrough	40	752	18.8	55t	6	1978	Earl Campbell (RB)	13	0	0	78	
1980	Mike Barber (TE)	59	712	12.1	79t	5	1979	Earl Campbell (RB)	19	0	0	114	
1981	Ken Burrough	40	668	16.7	71t	7	1980	Toni Fritsch	0	26	19	83	
1982	Dave Casper (TE)	36	573	15.9	38	6	1981	Toni Fritsch	0	32	15	77	
1983	Tim Smith	83	1,176	14.2	47t	6	1982	Dave Casper (TE)	6	0	0	36	
1984	Tim Smith	69	1,141	16.5	75t	4	1983	Florian Kempf	0	33	17	84	
1985	Butch Woolfolk (RB)	80	814	10.2	80t	4	1984	Joe Cooper	0	13	11	46	
1986	Drew Hill	65	1,112	17.1	81t	5	1985	Tony Zendejas	0	29	21	92	
1987	Ernest Givins	53	933	17.6	83t	6	1986	Tony Zendejas	0	28	22	94	
1988	Drew Hill	72	1,141	15.8	57t	10	1987	Tony Zendejas	0	32	20	92	
1989	Drew Hill	66	938	14.2	50	8	1988	Tony Zendejas	0	48	22	114	
1990	Haywood Jeffires	74	1,048	14.2	87t	8	1989	Tony Zendejas	0	40	25	115	
	Drew Hill	74	1,019	13.8	57	5	1990	Lorenzo White (RB)	12	0	0	72	
1991	Haywood Jeffires	100	1,181	11.8	44	7	1991	Ian Howfield	0	25	13	64	
1992	Haywood Jeffires	90	913	10.1	47	9	1992	Al Del Greco	0	41	21	104	
1993	Webster Slaughter	77	904	11.7	41	5	1993	Al Del Greco	0	39	29	126	
1994	Webster Slaughter	68	846	12.4	57	2	1994	Al Del Greco	0	18	16	66	
	Haywood Jeffires	68	783	11.5	50	6	1995	Al Del Greco	0	33	27	114	
1995	Haywood Jeffires	61	684	11.2	35t	8	1996	Al Del Greco	0	35	32	131	
1996	Frank Wycheck (TE)	53	511	9.6	29	6	1997	Al Del Greco	0	32	27	113	
1997	Frank Wycheck (TE)	63	748	11.9	42	4	1998	Al Del Greco	0	28	36	136	
1998	Frank Wycheck (TE)	70	768	11.0	38	2	1999	Al Del Greco	0	43	21	106	
1999	Frank Wycheck (TE)	69	641	9.3	35	2	2000	Al Del Greco	0	37	27	118	
2000	Frank Wycheck (TE)	70	636	9.1	26	4	2001	Joe Nedney	0	34	20	94	
2001	Derrick Mason	73	1,128	15.5	71t	9	2002	Joe Nedney	0	36	25	111	
2002	Derrick Mason	79	1,012	12.8	40	5	2003	Gary Anderson	0	42	27	123	
2003	Derrick Mason	95	1,303	13.7	50t	8	2004	Gary Anderson	0	37	17	88	

# **YEAR-BY-YEAR LEADERS**

Avg

23.4

28.1

21.8

25.5

23.4

23.4

30.1

23.8

21.9

21.5

23.1

31.7

22.4

18.3

20.1

21.8

TD

Lg 

98t

94t

105t

Year	Player	TD	PAT	FG	Tot	Year	Player	No	Yds	A۱
2005	Rob Bironas	0	30	23	99	2007	Michael Griffin	18	422	23
2006	Rob Bironas	0	32	22	98	2008	Chris Carr	35	984	28
2007	Rob Bironas	0	28	35	133	2009	Kenny Britt	24	523	21
2008	Rob Bironas	0	40	29	127	2010	Marc Mariani	60	1,530	25
2009	Rob Bironas	0	37	27	118	2011	Marc Mariani	32	748	23
2010	Rob Bironas	0	38	24	110	2012	Darius Reynaud	53	1,240	23
2011	Rob Bironas	0	34	29	121	2013	Leon Washington	16	481	30
2012	Rob Bironas	0	35	25	110	2014	Leon Washington	31	738	23
2013	Rob Bironas	0	41	25	116	2015	Dexter McCluster	13	285	21
2014	Ryan Succop	0	27	19	84	2016	Marc Mariani	26	560	21
2015	Ryan Succop	0	29	14	71	2017	Adoree' Jackson	25	578	23
2016	Ryan Succop	0	39	22	105	2018	Darius Jennings	22	698	31
2017	Ryan Succop	0	31	35	136	2019	Kalif Raymond	18	403	22
2018	Ryan Succop	0	28	26	106	2020	Kalif Raymond	15	275	18
2019	Derrick Henry	18	0	0	108	2021	Chester Rogers	14	282	20
2020	Derrick Henry	17	0	0	104	2022	Hassan Haskins	19	414	21
2021	Randy Bullock	0	42	26	120					
2022	Randy Bullock	0	28	17	79		PI	INT R	ETURI	NS.
							- 1 0	/141 11		10

	-							1 0			10		
	I/IO	<b>/</b> 0FF	DETIL	DNO			<u>Year</u>	Player	No	Yds	Avg	Lg	TD
			RETU				1960	Billy Cannon	4	96	24.0	51	0
Year	Player	No	Yds	Avg	Lg	TD	1961	Billy Cannon	9	70	7.8	20	0
1960	Ken Hall	19	594	31.3	104t	1	1962	Bobby Jancik	14	164	11.7	21	0
1961	Billy Cannon	18	439	24.4	47	0	1963	Bobby Jancik	13	145	11.2	56	0
1962	Bobby Jancik	24	726	30.3	61	0	1964	Bobby Jancik	14	220	15.7	82t	1
1963	Bobby Jancik	45	1,315	29.3	53	0	1965	Bobby Jancik	12	85	7.1	25	0
1964	Ode Burrell	17	449	26.4	93t	1 0	1966	Ode Burrell	8	76	9.5	29	0
1965	Bobby Jancik	18	430	23.9	43	0	1967	Larry Carwell	9	154	17.1	54	0
1966	Bobby Jancik	34	875 405	25.7	53		1968	Sid Blanks	22	179	8.1	39 46	0
1967 1968	Zeke Moore Zeke Moore	14 32	405 787	28.9 24.6	92 45	1 0	1969 1970	Jerry LeVias Jerry LeVias	35 25	292 213	8.3 8.5	46 33	0 0
1969		32 38	940	24.6	45 87	0	1970	Linzy Cole	25 14	107	6.5 7.6	33 31	0
1909	Jerry LeVias Jerry LeVias	26	598	23.0	37	0	1971	Ken Houston	25	148	7.0 5.9	33	0
1970	Linzy Cole	32	834	26.1	45	0	1972	Jeff Severson	16	126	7.9	74	0
1972	Willie Rodgers	17	335	19.7	31	0	1974	Billy Johnson	30	409	13.6	49	0
1973	Bob Gresham	27	723	26.8	103t	1	1975	Billy Johnson	40	612	15.3	83t	3
1974	Billy Johnson	29	785	27.1	67	Ö	1976	Billy Johnson	39	397	10.2	46	0
1975	Billy Johnson	33	798	24.2	81t	1	1977	Billy Johnson	35	539	15.4	87t	2
1976	Billy Johnson	26	579	22.2	53	0	1978	Ronnie Coleman	16	142	8.9	32	0
1977	Billy Johnson	25	630	25.2	76t	1	1979	Richard Ellender	31	203	6.5	36	0
1978	Johnnie Dirden	32	780	24.4	60	0	1980	Carl Roaches	47	384	8.2	68	0
1979	Richard Ellender	24	514	21.4	35	0	1981	Carl Roaches	39	296	7.6	40	0
1980	Carl Roaches	37	746	20.2	46	0	1982	Carl Roaches	19	104	5.5	25	0
1981	Carl Roaches	28	769	27.5	96t	1	1983	Carl Roaches	20	159	8.0	23	0
1982	Carl Roaches	21	441	21.0	45	0	1984	Carl Roaches	26	152	5.8	18	0
1983	Steve Brown	31	795	25.6	93t	1	1985	Willie Drewrey	24	215	9.0	23	0
1984	Carl Roaches	30	679	22.6	49	0	1986	Willie Drewrey	25	262	7.7	25	0
1985	Willie Drewrey	26	642	24.7	52	0	1987	Kenny Johnson	24	196	8.2	26	0
1986	Willie Drewrey	25	500	20.0	32	0	1988	Kenny Johnson	30	170	5.7	16	0
	Allen Pinkett	26	519	20.0	48	0	1989	Kenny Johnson	19	122	6.4	19	0
1987	Curtis Duncan	28	546	19.5	62	0	1990	Gerald McNeil	30	172	5.7	26	0
1988	Leonard Harris	34	678	19.9	56	0	1991	Pat Coleman	22	138	6.3	24	0
1989	Kenny Johnson	21	372	17.7	39	0	1992	Webster Slaughter	20	142	7.1	20	0
1990	Gerald McNeil	27	551	20.4	64	0	1993	Willie Drewrey	41	275	6.7	18	0
1991	Allen Pinkett	26	508	19.5	41	0	1994	Ernest Givins	37	210	5.7	78t	1
1992	Pat Coleman	14	290	20.7	28	0	1995	Mel Gray	30	303	10.1	20	0
1993	Willie Drewrey	15	293	19.5	34	0	1996	Mel Gray	22	205	9.3	40	0
1994	Todd McNair	23	481	20.9	44	0	1997	Mel Gray	17	144	8.5	30	0
1995	Mel Gray	53	1,183	22.3	54	0	1998	Derrick Mason	31	228	7.4	25	0
1996	Mel Gray	50	1,224	24.5	88	0	1999	Derrick Mason	26	225	8.7	65t	1
1997	Derrick Mason	26	551	21.2	54	0	2000	Derrick Mason	51	662	13.0	69t	1
1998	Mike Archie	42	913	21.7	50	0	2001	Derrick Mason	20	128	6.4	20	0
1999	Derrick Mason	41	805	19.6	41	0	2002	John Simon	13	113	8.7	30	0
2000	Derrick Mason	42	1,132	27.0	66	0	2003	Justin McCareins	29	330	11.4	58t	1
2001	Derrick Mason	34	748	22.0	101t	1	2004	Derrick Mason	24	93	3.9	13	0
2002	John Simon	20	371	18.6	29	0	2005	Pacman Jones	29	272	9.4	52t	1
2003	Jake Schifino	35	703	20.1	39	0	2006	Pacman Jones	34	440	12.9	90t	3
2004	Jason McAddley	38	849	22.3	45	0	2007	Chris Davis	31	293	9.5	39	0
2005	Pacman Jones	43	1,127	26.2	85	0	2008	Chris Carr	32	323	10.1	44	0
2006	Bobby Wade	50	1,194	23.9	48	0	2009	Alvin Pearman	11	112	10.2	18	0

	YEAR-BY-YEAR LEADERS												
Year	Player	No	Yds	Avg	Lg	TD	Year	Player	No	Yds	Avg	Lg	TD
2010	Marc Mariani	27	329	12.2	87t	1	2002	Lance Schulters (S)	6	56	9.3	28	0
2011	Marc Mariani	46	490	10.7	79t	1	2003	Samari Rolle (CB)	6	141	23.5	52	0
2012	Darius Reynaud	31	410	13.2	81t	2	2004	Andre Dyson (CB)	6	135	22.5	44	0
2013	Darius Reynaud	18	135	7.5	35	0	2005	Reynaldo Hill (CB)	3	88	29.3	52t	1
2014	Dexter McCluster	22	155	7.0	48	0	2006	Chris Hope (S)	5	105	21.0	61t	1
2015 2016	Dexter McCluster Marc Mariani	24 29	217 235	9.0 8.1	37 18	0 0	2007 2008	Keith Bulluck (LB) Michael Griffin (S)	5 7	63 172	12.6 24.6	35 83t	0 1
2010	Adoree' Jackson	29 34	233 290	8.5	46	0	2008	Cortland Finnegan (CB		194	38.8	80	1
2018	Adoree' Jackson	16	148	9.3	26	0	2010	Michael Griffin (S)	4	50	12.5	28	Ó
2019	Adam Humphries	12	78	6.5	21	0	2011	Michael Griffin (S)	2	0	0.0	0	0
2020	Kalif Raymond	23	208	9.0	40	0		Jason McCourty (CB)	2	52	26.0	30	0
2021	Chester Rogers	30	293	9.8	55	0	2012	Michael Griffin (S)	4	59	14.8	33	0
2022	C.J. Board	14	147	10.5	19	0	0040	Jason McCourty (CB)	4	29	7.3	28	0
	13.17		DTION				2013 2014	Alterraun Verner (CB) Jason McCourty (CB)	5 3	68 0	13.6 0.0	34 0	1 0
Voor			EPTION		۱a	TD	2015	Zach Brown (LB)	2	45	22.5	45	0
<u>Year</u> 1960	Player  Mark Johnston (CB)	<u>No</u> 4	<u>Yds</u> 42	Avg 10.5	<b>Lg</b> 33	<u>TD</u>		Coty Sensabaugh (CB)	2	42	21.0	26t	1
1900	Dennit Morris (LB)	4	32	8.0	26	0	2016	Perrish Cox (CB)	3	3	1.0	3	0
	Julian Spence (S)	4	5	1.3	5	0	2017	Kevin Byard (S)	8	130	16.3	33	0
1961	Jim Norton (S)	9	150	16.7	36	0	2018	Kevin Byard (S)	4	1	0.3	1	0
1962	Jim Norton (S)	8	75	9.4	36	0	<b>2019</b> 2020	Kevin Byard (S) Malcolm Butler (CB)	<b>5</b> 4	<b>79</b> 111	<b>15.8</b> 27.8	<b>28</b> 68	<b>0</b> 0
1963	Fred Glick (S)	12	180	15.0	40	1	2020	Amani Hooker (S)	4	11	27.8 <b>2.8</b>	6	0
1964	Pete Jaquess (CB)	8	141	17.6	98t	1	2021	Kevin Byard (S)	5	66	13.2	24t	1
1965	W.K. Hicks (CB)	9	156	17.3	31	0	2022	Kevin Byard (S)	4	57	14.3	28	0
1966	Jim Norton (S)	4 4	125 47	31.3 11.8	56 41	0 0		, , ,					
1967	Fred Glick (S) Miller Farr (CB)	10	264	26.4	67	3			SAC	KS			
1968	Ken Houston (S)	5	160	32.0	66t	2	Year	Player	0, 10	Total			
1969	Miller Farr (CB)	6	48	8.0	35	0	1960	Don Floyd (DE)		4			
1970	Zeke Moore (CB)	6	85	14.2	32	0	1961	Doug Cline (LB)		6			
1971	Ken Houston (S)	9	220	24.4	48t	4	1962	Ed Husmann (DT)		10			
1972	Bob Atkins (S)	2	37	18.5	34	0	1963	Ed Husmann (DT)		5			
1072	John Charles (S)	2 4	6	3.0	6	0	1064	Gary Cutsinger (DE)		5 4			
1973	Guy Roberts (LB) Jeff Severson (S)	4	55 24	13.8 6.0	27 19	0 0	1964	Ed Husmann (DT) Don Floyd (DE)		4			
1974	Bob Atkins (S)	6	85	14.2	36	0	1965	Gary Cutsinger (DE)		7			
1975	Zeke Moore (CB)	5	137	27.4	74	0	1966	Gary Cutsinger (DE)		5			
1976	C.L. Whittington (S)	5	103	20.6	50	0	1967	George Rice (DT)		6			
1977	Mike Reinfeldt (S)	5	78	15.6	30	0	1968	Pat Holmes (DE)		6			
1978	Willie Alexander (CB)	5	51	10.2	29	0	1969	Elvin Bethea (DE)		14			
1979 1980	Mike Reinfeldt (S) Jack Tatum (S)	12 7	205	17.1 14.3	39 35	0 0	1970 1971	Elvin Bethea (DE)		9.5 13			
1981	Greg Stemrick (CB)	3	100 94	31.3	38	0	1971	Elvin Bethea (DE) Mike Tilleman (DT)		12			
1001	Carter Hartwig (DB)	3	78	26.0	36	0	1973	Elvin Bethea (DE)		17			
1982	Robert Brazile (LB)	1	31	31.0	31	0	1974	Ted Washington (LB)		11			
	Gregg Bingham (LB)	1	8	8.0	8	0	1975	Curly Culp (DT)		11.5			
1000	Vernon Perry (S)	1	8	8.0	8	0	1976	Elvin Bethea (DE)		14.5			
1983	Willie Tullis (DB)	5	65 48	13.0	44	0	1977	James Young (DE)		7.5			
1984 1985	Willie Tullis (DB) Steve Brown (CB)	4 5	48 41	12.0 8.2	22 22	0 0	1978 <i>197</i> 9	Elvin Bethea (DE)  Jesse Baker (DE)		8 15.5			
1986	Allen Lyday (S)	3	24	8.0	24	0	1980	Mike Stensrud (DE)		7			
	Patrick Allen (CB)	3	20	6.7	18	0	1981	Jesse Baker (DE)		10			
1987	Keith Bostic (S)	6	-14	-2.3	7	0	1982	Jesse Baker (DE)		7.5			
1988	Jeff Donaldson (S)	4	29	7.3	23	0	1983	Jesse Baker (DE)		5.5			
1989	Steve Brown (CB)	5	54	10.8	41	0	1984	Jesse Baker (DE)		11			
1990	Richard Johnson (CB)		100	12.5	35	1	1985	Jesse Baker (DE)		5.5			
1991 1992	Cris Dishman (CB) Jerry Gray (CB)	6 6	61 24	10.2 4.0	43 22	0 0	1986 1987	Ray Childress (DE) Ray Childress (DE)		5 6			
1993	Marcus Robertson (S)		137	19.6	69	0	1988	Ray Childress (DE)		8.5			
1994	Darryll Lewis (CB)	5	57	11.4	20	0		William Fuller (DE)		8.5			
1995	Darryll Lewis (CB)	6	145	24.2	98t	1	1989	Ray Childress (DE)		8.5			
1996	Darryll Lewis (CB)	5	103	20.6	53	1	1990	Sean Jones (DE)		12.5			
1997	Darryll Lewis (CB)	5	115	23.0	47t	1	1991	William Fuller (DE)		15			
4000	Marcus Robertson (S)		127	25.4	48	0	1992	Ray Childress (DE)		13			
1998	Darryll Lewis (CB)	4	40 65	10.0	33	0	1993	Sean Jones (DE)		13 8.5			
1999 2000	Samari Rolle (CB) Samari Rolle (CB)	4 7	65 140	16.3 20.0	30 81t	0 1	1994 1995	Lamar Lathon (DE)  Anthony Cook (DE)		8.5 <i>4.5</i>			
2000	Andre Dyson (CB)	3	36	12.0	36	0	1333	Henry Ford (DE)		4.5			
	Samari Rolle (CB)	3	3	1.0	3	Ö	1996	Anthony Cook (DE)		7.5			
	( - /					-	l i	, ,					

# YEAR-BY-YEAR LEADERS

V	Discour	T-1-1
Year	Player (DE)	Total
1997	Kenny Holmes (DE)	7
4000	Gary Walker (DT)	7
1998	Lonnie Marts (LB)	4
1999	Jevon Kearse (DE)	14.5
2000	Jevon Kearse (DE)	11.5
2001	Jevon Kearse (DE)	10.0
2002	Kevin Carter (DE)	10.0
2003	Jevon Kearse (DE)	9.5
2004	Kevin Carter (DE)	6.0
2005	Kyle Vanden Bosch (DE)	12.5
2006	Kyle Vanden Bosch (DE)	6.5
2007	Kyle Vanden Bosch (DE)	12
2008	Albert Haynesworth (DT)	8.5
2009	Jacob Ford (DE)	5.5
2010	Jason Babin (DÉ)	12.5
2011	Karl Klug (DT)	7.0
2012	Derrick Morgan (DE)	6.5
2013	Jurrell Casey (DT)	10.5
2014	Derrick Morgan (OLB)	6.5
2015	Jurrell Casey (DT)	7.0
	Brian Orakpo (OLB)	7.0
2016	Brian Orakpo (OLB)	10.5
2017	Derrick Morgan (OLB)	7.5
2018	Jurrell Casey (DT)	7.0
2019	Harold Landry III (OLB)	9.0
2020	Harold Landry III (OLB)	5.5
2021	Harold Landry III (OLB)	12.0
2022	Denico Autry (OLB)	8.0
2022	Defined Add y (OLB)	0.0

# **TACKLES (SINCE 1974)**

Year	Player	Solo	Assist	Total	
1974	Gregg Bingham (LB)	128	78	206	
1975	Gregg Bingham (LB)	110	75	185	
1976	Gregg Bingham (LB)	100	91	191	
1977	Gregg Bingham (LB)	95	95	190	
1978	Gregg Bingham (LB)	109	114	223	
1979	Gregg Bingham (LB)	100	103	203	
1980	Gregg Bingham (LB)	112	100	212	
1981	Gregg Bingham (LB)	112	60	172	
1982	Daryl Hunt (LB)	61	24	85	
1983	Gregg Bingham (LB)	87	48	135	
1984	Robert Abraham (LB)	106	92	198	
1985	Avon Riley (LB)	80	67	147	

Year	Player	Solo	Assist	Total
1986	John Grimsley (LB)	112	87	199
1987	Al Smith (LB)	46	56	102
1988	John Grimsley (LB)	70	45	115
1989	John Grimsley (LB)	73	30	103
1990	Al Smith (LB)	78	26	104
1991	Al Smith (LB)	101	45	146
1992	Al Smith (LB)	70	52	122
1993	Al Smith (LB)	67	28	95
1994	Al Smith (LB)	97	45	142
1995	Blaine Bishop (S)	75	22	97
1996	Blaine Bishop (S)	73	36	100
1997	Barron Wortham (LB)	61	36	97
1998	Joe Bowden (LB)	88	57	145
1999	Blaine Bishop (S)	83	30	113
	Eddie Robinson (LB)	64	49	113
2000	Randall Godfrey (LB)	97	72	169
2001	Randall Godfrey (LB)	79	32	111
2002	Keith Bulluck (LB)	116	64	180
2003	Keith Bulluck (LB)	110	61	171
2004	Keith Bulluck (LB)	108	63	171
2005	Keith Bulluck (LB)	106	44	150
2006	Keith Bulluck (LB)	107	54	161
2007	David Thornton (LB)	97	43	140
2008	Keith Bulluck (LB)	83	37	120
2009	Stephen Tulloch (LB)	95	37	132
2010	Stephen Tulloch (LB)	121	48	169
2011	Jordan Babineaux (S)	81	36	117
2012	Akeem Ayers (LB)	79	31	110
2013	Bernard Pollard (S)	93	49	142
2014	Wesley Woodyard (LB)	66	68	134
2015	Avery Williamson (LB)	79	58	137
2016	Avery Williamson (LB)	76	73	149
2017	Wesley Woodyard (LB)	104	68	172
2018	Wesley Woodyard (LB)	85	39	124
2019	Rashaan Evans (LB)	84	55	139
2020	Kevin Byard (S)	79	32	111
2021	Kevin Byard (S)	58	30	88
2022	Kevin Byard (S)	69	37	106

# INDIVIDUAL RECORDS: SERVICE

# Number of Games Played in Regular Season 1960-1977: 14 games 1978-1981,1983-1986, 1988-2020: 16 games 1982: 9 games 1987: 15 games 2021-present: 17 games **Most Seasons** 19 Bruce Matthews, 1983-2001

16	Elvin Bethea, 1968-83
13	Brad Hopkins, 1993-2005
13	Brett Kern, 2009-21
12	Gregg Bingham, 1973-84
12	Mike Munchak, 1982-93
12	Craig Hentrich, 1998-09

#### Most Seasons, Active

8	Kevin Byard, 2016-23
8	Derrick Henry, 2016-23

## Most Games Played

iosi Gailles Flayeu	
Bruce Matthews, 1983-2001	
Elvin Bethea, 1968-83	
Brett Kern, 2009-21	
Brad Hopkins, 1993-2005	
Craig Hentrich, 1998-2009	
Gregg Bingham, 1973-84	
Ray Childress, 1985-95	

159	Mike Munchak, 1982-93
157	Keith Bulluck, 2000-09

152	Benji Olson, 1998-2007
151	Al Del Greco 1991-2000

148 Michael Roos, 2005-14

Robert Brazile, 1975-84 147

146 Ted Thompson, 1975-84 Zeke Moore, 1967-77 145

144 Ken Burrough, 1971-81 141 Michael Griffin, 2007-15

Rob Bironas, 2005-13

141 Warren Moon, 1984-93

# Most Games Played, Active

144

135

134

117	Kevin Byard, 2016-23
105	Derrick Henry, 2016-23
67	Harold Landry III, 2018-23

#### Most Consecutive Games Played

	noodan to dannoo i layou
232	Bruce Matthews, 1987-2001
177	Brett Kern, 2009-21
147	Robert Brazile, 1975-84
146	Craig Hentrich, 1998-2007
144	Rob Bironas, 2005-13
135	Beau Brinkley, 2012-20
135	Elvin Bethea, 1968-77

Eddie George, 1996-2003 128

# Most Consecutive Games Played, Active

Kevin Byard, 2016-23 117

37 Morgan Cox, 2021-23 32

Nick Westbrook-Ikhine, 2021-23

#### **Most Consecutive Games Started**

Bruce Matthews, 1987-2001 229 147 Robert Brazile, 1975-84 135 Elvin Bethea, 1968-77 134 Gregg Bingham, 1973-81 128 Eddie George, 1996-2003 127 Keith Bulluck, 2001-09

#### Most Consecutive Games Started, Active

Kevin Byard, 2016-23 108 20 Aaron Brewer, 2022-23 6 **Teair Tart**, 2022-23

# **INDIVIDUAL RECORDS: SCORING**

Keith Bulluck, 2000-09

Gregg Bingham, 1973-81

#### Most Seasons Leading Team

9	Rob Bironas, 2005-13
9	Al Del Greco, 1992-2000
7	George Blanda, 1960-66
5	Ryan Succop, 2014-18

5 Tony Zendejas, 1985-90

# **Most Consecutive Seasons Leading Team**

Rob Bironas, 2005-13 9 9 Al Del Greco, 1992-2000 7 George Blanda, 1960-66 5 Ryan Succop, 2014-18 5 Tony Zendejas, 1985-89

**POINTS** 

# Career

1,060

	246 FG)
1,032	Rob Bironas, 2005-13 (315 PAT,
	239 FG)
598	George Blanda 1960-66 (4 TD 3)

Al Del Greco, 1991-2000 (322 PAT,

PAT, 91 FG) 548 Tony Zendejas, 1985-90 (197 PAT,

529 Ryan Succop, 2014-19 (178 PAT,

496 Derrick Henry, 2016-2023 (82 TD,

2 two-point) 450 Eddie George, 1996-2003 (74 TD, 3 two-point)

Earl Campbell, 1978-84 (73 TD) 438

# Season

uson	
136	Ryan Succop, 2017 (31 PAT, 35 FG)
136	Al Del Greco, 1998 (28 PAT, 36 FG)
133	Rob Bironas, 2007 (28 PAT, 35 FG)

131 Al Del Greco, 1996 (35 PAT, 32 FG)

127 Rob Bironas, 2008 (40 PAT, 29 FG) Al Del Greco, 1993 (39 PAT, 29 FG) 126

123 Gary Anderson, 2003 (42 PAT, 27 FG)

# Most Seasons, 100 or More Points

8 Al Del Greco. 1992-93. 1995-2000

7 Rob Bironas, 2007-13

3 Ryan Succop, 2016-18

2 George Blanda, 1960-61 2

Tony Zendejas, 1988-89

2 Derrick Henry, 2019-20

# Season, Rookie

92 Tony Zendejas, 1985 (29 PAT, 21

86 Roy Gerela, 1969 (29 PAT, 19 FG) 72

Bill Groman, 1960 (12 TD)

## Game

Billy Cannon, @ N.Y. Titans, 30 12/10/61 (5 TD)

26 Rob Bironas, @ Hou., 10/21/07 (8 FG, 2 PAT)

26 George Blanda, vs. L.A. Chargers, 9/18/60 (3 TD, 5 PAT, 1 FG)

#### Game, Opponent

Art Powell, @ Oakland, 12/22/63 24

24 Corey Dillon, @ Cincinnati, 12/4/97

19 Robbie Gould, @ San Francisco, 12/17/17

19 Cody Parkey, @ Philadelphia, 11/23/14

19 Horst Muhlmann, vs. Cincinnati, 12/17/72

#### **Most Consecutive Games Scoring**

Al Del Greco, 1994-00 67 46 Rob Bironas, 2006-08

# **TOUCHDOWNS**

# Career

Derrick Henry, 2016-23 82 74 Eddie George, 1996-2003 73 Earl Campbell, 1978-84 58 Chris Johnson, 2008-13 51 Charlie Hennigan, 1960-66 48 Kenny Burrough, 1971-81 Ernest Givins, 1986-94

# Season

Earl Campbell, 1979 19 18 Derrick Henry, 2019 18 Bill Groman, 1961

# Game

Billy Cannon, @ N.Y. Titans, 5 12/10/61

# Game, Opponent

Art Powell, @ Oakland, 12/22/63 4 4

#### Bob Hayes, @ Dallas, 12/20/70 4 Corey Dillon, @ Cincinnati, 12/4/97

3 21 times, last by Antonio Brown, @

Pittsburgh, 11/16/17

#### **Most Consecutive Team Games Scoring TD**

Bill Groman, 1961 8

6 DeMarco Murray, 2016

5 Derrick Henry, 2020

5 Derrick Henry, 2019

# INDIVIDUAL RECORDS: SCORING

5 Hoyle Granger, 1967 5 Ken Burrough, 1977 5 Earl Campbell, 1979 5 Earl Campbell, 1983 5 Chris Sanders, 1995 5 Eddie George, 1998-99 5 Kenny Britt, 2010

# POINTS AFTER TOUCHDOWNS

Career	
322	Al Del Greco, 1991-2000
315	Rob Bironas, 2005-13
301	George Blanda, 1960-66
197	Tony Zendejas, 1985-90
178	Ryan Succop, 2014-19
149	Toni Fritsch, 1977-81

0000	
64	George Blanda, 1961
48	George Blanda, 1962
	Tony Zendejas, 1988

# Game

Season

8	George Blanda, vs. N.Y. Titans,
	10/14/62

- George Blanda, @ Denver, 11/5/61
- George Blanda, vs. N.Y. Titans, 7 11/19/61
- 7 George Blanda, @ Oakland, 12/22/63
- 7 Teddy Garcia, vs. Cleveland, 12/9/90

# Most Made, Opponent, Game

- Stephen Gostkowski, @ New 8 England, 10/18/09
- 7 Mason Crosby, @ Green Bay, 12/23/12
- 7 Cotton Davidson, @ Oakland, 12/22/63
- 7 Horst Muhlmann, vs. Cincinnati, 12/17/72
- 7 Jim Breech, @ Cincinnati, 12/17/89
- 7 Sebastian Janikowski, @ Oakland,
- 7 Lawrence Tynes, vs. Kansas City, 12/13/04

#### **Most Consecutive PATs**

285	Rob Bironas, 2006-13
229	Al Del Greco, 1993-2000
79	Gary Anderson, 2003-04
76	Al Del Greco, 1991-93
75	Skip Butler, 1972-76

#### **Most Two-Point Conversions, Career**

3	Eddie George, 1996-2003
3	Haywood Jeffires, 1987-95
3	Steve McNair, 1995-2005
3	Ryan Tannehill, 2019-2022

# Most Two-Point Conversions, Season

3 Haywood Jeffires, 1994

#### Most Two-Point Conversions, Game

37 times, last by Chiq Okonkwo vs. Jacksonville, 12/11/22 (pass)

#### Most Two-Point Conversions, Opponent, Game

Charles Johnson @ Pittsburgh, 2 11/1/98 (pass, pass)

# FIELD GOALS

#### Most Attempted, Career

295	Al Del Greco, 1991-2000
279	Rob Bironas, 2005-13
187	George Blanda, 1960-66
163	Tony Zendejas, 1985-90
140	Ryan Succop, 2014-19
122	Skip Butler, 1972-77

## Most Attempted, Season

42	Ryan Succop, 2017
40	Roy Gerela, 1969
39	Al Del Greco, 1998
39	Rob Bironas, 2007
38	Al Del Greco, 1996
37	Tony Zendejas, 1989
35	Al Del Greco, 1997

#### Most Attempted, Game

8	Rob Bironas, @ Houston, 10/21/07
6	George Blanda, vs. N.Y. Titans,
	10/9/60

- 6 George Blanda, vs. Denver, 9/14/63
- Skip Butler, @ Cleveland, 10/12/75 6
- 6 Al Del Greco, vs. Atlanta, 12/5/93
- 6 Stephen Gostkowski, @ Minnesota, 9/27/20

#### Most Attempted, Opponent, Game

- Tom Dempsey, Philadelphia, 11/12/72
- Roy Gerela, Pittsburgh, 12/9/73 6
- 6 Jim Breech, @ Cincinnati, 11/1/87
- John Carney, @ San Diego, 9/19/93 6
- 6 Sebastian Janikowski, @ Oakland, 11/24/13
- 6 Robbie Gould, @ San Francisco, 12/17/17
- 6 Cody Parkey, @ Philadelphia, 11/23/14
- 6 Blair Walsh, Minnesota, 9/11/16

#### Most Made, Career

246	Al Del Greco, 1991-2000
239	Rob Bironas, 2005-13
117	Ryan Succop, 2014-19
117	Tony Zendejas, 1985-90
91	George Blanda, 1960-66
81	Toni Fritsch, 1977-81

#### Most Made, Season

36	Al Del Greco, 1998
35	Ryan Succop, 2017
35	Rob Bironas, 2007
32	Al Del Greco, 1996
29	Al Del Greco, 1993
29	Rob Bironas, 2008
29	Rob Bironas, 2011

#### Most Made, Game

- \* 8 Rob Bironas, @ Houston, 10/21/07 6
  - Stephen Gostkowski, @ Minnesota,
- 5 Nick Folk, @ New Orleans, 9/10/23

- 5 Ryan Succop, vs. Indianapolis, 10/16/17
- 5 Al Del Greco, @ Philadelphia, 12/3/2000
- Roy Gerela, vs. Miami, 9/28/69 5
- \* Denotes NFL Record

#### Most Made, Opponent, Game

- Robbie Gould, @ San Francisco, 12/17/17
- 6 Tom Dempsey, vs. Philadelphia, 11/12/72
- John Carney, @ San Diego, 9/19/93 6
- 9 times, last by Nick Folk, @ New 5 England, 11/28/21

#### Most Consecutive Field Goals Made

20	Al Del Greco, 1998-99
20	Rob Bironas, 2007-08
20	Rob Bironas, 2010
20	Rob Bironas, 2011-12
19	Ryan Succop, 2016-17
19	Rob Bironas, 2007
18	Al Del Greco, 1995-96
16	Ryan Succop, 2017
15	Ryan Succon 2014-15

- ≺yan Succop, 2014-15
- 14 Al Del Greco, 1999-2000
- 14 Rob Bironas, 2011

#### **Most Consecutive Games With Field Goal** Made

20	Rob Bironas, 2009-10
19	Rob Bironas, 2006-07
40	D.I. Di

- 13 Rob Bironas, 2011-12 12 Al Del Greco, 1998
- 12 Gary Anderson, 2003
- 12 Rob Bironas, 2008
- 10 George Blanda, 1964-65
- George Blanda, 1966 10
- Ryan Succop, 2016-17 10

#### **Longest Field Goal**

- Rob Bironas, vs. Indianapolis, 60 12/3/06
- 56 Al Del Greco, vs. San Francisco, 10/27/96
- 56 Rob Bironas, @ Denver, 11/19/07
- Stephen Gostkowski, 55 @ Minnesota, 9/27/20
- 55 Rob Bironas, vs. Denver, 10/3/10
- 55 Rob Bironas, vs. Houston, 12/29/13
- 55 George Blanda, vs. San Diego, 12/3/61
- 54 Stephen Gostkowski, @ Minnesota, 9/27/20
- 54 George Blanda, @ Oakland, 11/11/62
- Skip Butler, @ Buffalo, 9/19/76 54
- 54 Al Del Greco, vs. Kansas City, 9/20/92
- 54 Ryan Succop, @ Buffalo, 10/7/18

#### Longest Field Goal, Opponent

- 64 Matt Prater, @ Denver, 12/8/13
- 56 Jason Myers, @ Jacksonville, 12/24/16
- 56 Jason Elam, Denver, 11/26/95
- Chris Bahr, @ Cincinnati, 9/23/79 55
- Matt Stover, Cleveland, 11/17/91 55
- 54 (six times, last by Jason Myers, N.Y. Jets, 12/2/18)

# INDIVIDUAL RECORDS: SCORING

#### Highest Field Goal Percentage, Career (100 made)

85.7 Rob Bironas, 2005-13, (239 of 279) 836 Ryan Succop, 2014-19 (117 of 140) 83.4 Al Del Greco, 1991-2000, (246 of

295)

## Season

Al Del Greco, 1998 (36 of 39) 92.3 92.3 Rob Bironas, 2010 (24 of 26) 91.7 Ryan Succop, 2016 (22 of 24) Rob Bironas, 2011 (29 of 32) 90.6 89.7 Rob Bironas, 2007 (35 of 39) 87.9 Rob Bironas, 2008 (29 of 33)

87.5 Ryan Succop, 2015 (14 of 16) 87.1 Gary Anderson, 2003 (27 of 31) 87.1 Al Del Greco, 1995 (27 of 31)

86.7 Ryan Succop, 2018 (26 of 30)

# **SAFETIES**

#### Most Safeties, Career

Elvin Bethea (1968-83) 2 2 James Young (1977-79)

#### Most Safeties, Game

41 times, last by Cameron Wake at Cleveland (9/8/19), sack in end zone

# INDIVIDUAL RECORDS: RUSHING

#### Most Seasons Leading Team

Eddie George, 1996-2003 8 6 Derrick Henry, 2017-22 6 Earl Campbell, 1978-84 6 Chris Johnson, 2008-13 4 Mike Rozier, 1985-90

#### **Most Consecutive Seasons Leading Team**

Eddie George, 1996-2003 8 6 Derrick Henry, 2017-22 Earl Campbell, 1978-83 6 6 Chris Johnson, 2008-13 Mike Rozier, 1985-88

# **ATTEMPTS**

Eddie George, 1996-2003

## Career

2,733

Earl Campbell, 1978-84 1.979 1,801 Derrick Henry, 2016-23 Chris Johnson, 2008-13 1,742 1.000 Lorenzo White, 1988-94 910 Mike Rozier, 1985-90 907 Charles Tolar, 1960-66 Hoyle Granger, 1966-70, 72 773

#### Season

Eddie George, 2000 403 Derrick Henry, 2020 378 373 Earl Campbell, 1980 368 Earl Campbell, 1979 361 Earl Campbell, 1981

# Game

Earl Campbell, vs. Seattle, 10/11/81 39 38 Earl Campbell, @ Kansas City, 10/12/80 Earl Campbell, vs. Cincinnati, 37 10/4/81

#### Game, Opponent

Corey Dillon, @ Cincinnati, 12/4/97 34 Rodney Hampton, N.Y. Giants, 11/21/94 33 Le'Veon Bell, Pittsburgh, 11/17/14 32 Greg Pruitt, Cleveland, 12/3/81 32 Tony Collins, @ New England, 11/28/82 32 Melvin Gordon, @ San Diego,

11/6/16

# YARDS GAINED

#### Career

10,009 Eddie George, 1996-2003 Earl Campbell, 1978-84 8,574 8,498 Derrick Henry, 2016-23 7,965 Chris Johnson, 2008-13 4,079 Lorenzo White, 1988-94 3.514 Hovle Granger, 1966-70, 72 3,439 Steve McNair, 1995-05 3,426 Mike Rozier, 1985-90

#### Season

2.027 Derrick Henry, 2020 2,006 Chris Johnson, 2009 Earl Campbell, 1980 1,934 1.697 Earl Campbell, 1979 1,540 Derrick Henry, 2019 1,538 Derrick Henry, 2022 1,509 Eddie George, 2000 1,450 Earl Campbell, 1978

# Season, Rookie

1,450 Earl Campbell, 1978 Eddie George, 1996 1,368 1,228 Chris Johnson, 2008 947 Rodney Thomas, 1995 756 Sid Blanks, 1964 652 Rob Carpenter, 1977

## Game

250 Derrick Henry @ Houston, 1/3/21 238 Derrick Henry vs. Jacksonville, 12/6/18 228 Chris Johnson vs. Jacksonville, 11/1/09

219 Derrick Henry @ Houston, 10/30/22 216 Billy Cannon, @ N.Y. Titans,

216 Eddie George, vs. Oakland, 8/31/97 215 Derrick Henry, at Jacksonville,

12/13/20 212 Derrick Henry, vs. Houston,

10/18/20 211 Derrick Henry, @ Houston,

12/29/19 206 Earl Campbell, @ Chicago, 11/16/80

## Game, Opponent

Corey Dillon, @ Cincinnati, 12/4/97 246

Eric Dickerson, @ L.A. Rams, 215 12/9/84 Le'Veon Bell. Pittsburgh. 11/17/14 204

201 James Brooks, @ Cincinnati, 12/23/90

#### Longest Run

Derrick Henry vs. Jacksonville, 99 12/6/18 (TD)

94 Derrick Henry vs. Houston, 10/18/20 (TD)

Chris Johnson vs. N.Y. Jets, 94 12/17/12 (TD)

91 Chris Johnson vs. Houston, 9/20/09

91 Sid Blanks vs. N.Y. Jets, 12/13/64 (TD)

89 Chris Johnson vs. Jacksonville, 11/1/09 (TD)

87 Marcus Mariota vs. Jacksonville, 12/6/15 (TD)

85 Chris Johnson vs. Arizona, 11/29/09 (TD)

83 Chris Johnson @ Buffalo, 10/21/12 (TD)

81 Earl Campbell vs. Miami, 11/20/78 (TD)

# Longest Run, Opponent

97 Lamar Miller, @ Houston, 11/26/18

91 Wilbert Montgomery, @ Philadelphia, 12/19/82 (TD)

80 Donald Brown, @ Indianapolis, 12/18/11 (TD)

80 Corey Dillon at Cincinnati, 10/8/2000 (TD)

80 Wray Carlton, vs. Buffalo, 12/5/65 (TD)

79 Bill Mathis, @ N.Y. Jets, 11/21/65

# Most Seasons, 1,000 or More Yards

Eddie George, 1996-2000, 2002-03

6 Chris Johnson, 2008-13

5 Earl Campbell, 1978-81, 1983 4

Derrick Henry, 2018-20, 2022 Nine players, last by DeMarco 1

Murray in 2016

#### Most Consecutive Seasons, 1,000 or More Yards

6 Chris Johnson, 2008-13

5 Eddie George, 1996-2000

# INDIVIDUAL RECORDS: RUSHING

AVERAGE GAIN

Derrick Henry (2016-23)

Chris Johnson (2008-13)

Earl Campbell (1978-84)

Lorenzo White (1988-94)

Chris Johnson, 2009

Derrick Henry, 2020

Earl Campbell, 1980

Derrick Henry, 2019

Hoyle Granger, 1967

TOUCHDOWNS

Derrick Henry, 2016-23

Earl Campbell, 1978-84

Chris Johnson, 2008-13

Lorenzo White, 1988-94

Mike Rozier, 1985-90

Steve McNair, 1995-2005

Eddie George, 1996-2003

Garv Brown, 1993

Sid Blanks, 1964

Hoyle Granger (1966-70, 1972)

Career (Minimum 750 attempts)

4.72

4.57

4.56

4.33

4.08

5.60

5.36

5.21

5 18

5.14

5.08

5.05

Career

79

73

64

50

36

29

Season

- 4 Earl Campbell, 1978-81 3 Derrick Henry, 2018-20
- 2 Eddie George, 2002-03

# Most Games, 200 or More Yards, Season

- Earl Campbell, 1980 3 Derrick Henry, 2020
- Most Games, 100 or More Yards. Career
  - Earl Campbell, 1978-84 36 Eddie George, 1996-03
  - 35 Chris Johnson, 2008-13 34 Derrick Henry, 2016-23
  - Hoyle Granger, 1966-70, 1972 11
  - Mike Rozier, 1985-90

#### Most Games, 100 or More Yards, Season

- Chris Johnson, 2009 12 Earl Campbell, 1979 11
- 10 Earl Campbell, 1980
- 10 Derrick Henry, 2020
- 9 Derrick Henry, 2022
- Chris Johnson, 2010 8
- 8 Eddie George, 1997 7 Hoyle Granger, 1967
- Earl Campbell, 1978, 1983 7

# Most Consecutive Games, 100 or More Yards

- Chris Johnson, 2009-10 12
- 7 Earl Campbell, 1979
- 6 Earl Campbell, 1980
- 5 Eddie George, 1998
- 5 Derrick Henry, 2022
- Derrick Henry, 2021
- 27 Season
  - Earl Campbell, 1979 19
  - 17 Derrick Henry, 2020
  - 16 Derrick Henry, 2019
  - LenDale White, 2008 15
  - 14 Eddie George, 2000 14 Chris Johnson, 2009

# Season, Rookie

13 Earl Campbell, 1978

#### Game

- 4 Derrick Henry, vs. Jacksonville,
  - 12/6/18
- 4 Earl Campbell, vs. Miami, 11/20/78
- Lorenzo White, vs. Cleveland, 4 12/9/90

# Game, Opponent

- Corey Dillon, @ Cincinnati, 12/4/97
- 3 12 times, last by Marshall Faulk, @
  - Ind., 9/4/94

#### Most Consecutive Games, Rushing **Touchdown**

- Earl Campbell, 9/4/83-10/16/83
- 5 Derrick Henry, 9/27/20-11/1/20
- 5 **Derrick Henry**, 11/3/19-12/8/19
- 5 Earl Campbell, 9/16/79-10/14/79 5 DeMarco Murray, 10/16/16-11/13/16
- (Nine times, last by Derrick Henry, 4
  - 9/19/22-10/9/22)

# INDIVIDUAL RECORDS: PASSING

# **Most Seasons Leading Team**

- Warren Moon, 1984-93 10 9 Dan Pastorini, 1971-79 8 Steve McNair, 1997-2003, 2005

#### Most Consecutive Seasons Leading Team 10 Warren Moon, 1984-93

- 9 Dan Pastorini, 1971-79
- 7 George Blanda, 1960-66
- 7 Steve McNair, 1997-2003

# **ATTEMPTS**

# Career

824

739

4,546 Warren Moon, 1984-93 3,871 Steve McNair, 1995-2005 2.784 George Blanda, 1960-66 Dan Pastorini, 1971-79 2,767 1,765 Marcus Mariota, 2015-19 1,706 Ryan Tannehill, 2019-23 1,190 Vince Young, 2006-10 Kerry Collins, 2006-10 1,081

Pete Beathard, 1967-69

Ken Stabler, 1980-81

# Season

- 655 Warren Moon, 1991 584 Warren Moon, 1990
- 531 Ryan Tannehill, 2021
- 520 Warren Moon, 1993
- 518 Matt Hasselbeck. 2011
- 505 George Blanda, 1964
- 492 Steve McNair, 1998
- 492 Steve McNair, 2002

#### Game

- George Blanda, @ Buffalo, 11/1/64 68 60 George Blanda, vs. Oakland,
- 11/7/65
- 60 Billy Volek, @ Oakland, 12/19/04

# Game, Opponent

- 68 Patrick Mahomes, @ Kansas City,
- 61 Colt McCoy, @ Cleveland, 10/2/11
- Peyton Manning, @ Denver, 12/8/13 59 54 Matt Barkley, @ Chicago, 11/27/16
- 54 Blake Bortles, Jacksonville, 10/27/16
- 54 Matt Schaub, Houston, 12/19/10 54
- Eric Zeier, @ Cleveland, 11/5/95

# **COMPLETIONS**

# Career

- 2.632 Warren Moon, 1984-93 2,305 Steve McNair, 1995-2005
- 1.426 Dan Pastorini, 1971-79
- 1,347 George Blanda, 1960-66
- Ryan Tannehill, 2019-23 1,134 Marcus Mariota, 2015-19 1,110
- 689 Vince Young, 2006-10 613 Kerry Collins, 2006-10
- 458 Ken Stabler, 1980-81
- Season

# 404

- Warren Moon, 1991 362 Warren Moon, 1990
- 357 Ryan Tannehill, 2021 319 Matt Hasselbeck, 2011
- 315 Ryan Tannehill, 2020
- 303 Warren Moon, 1993 301 Steve McNair, 2002
- Ken Stabler, 1980 293

#### Game

41 Warren Moon, vs. Dallas, 11/10/91 40 Billy Volek, @ Oakland, 12/19/04

# INDIVIDUAL RECORDS: PASSING

- 39 Billy Volek. @ San Diego. 10/3/04 37 George Blanda, @ Buffalo, 11/1/64 36 Ryan Fitzpatrick, vs. Arizona, 12/15/13
- 36 Warren Moon, vs. Seattle, 11/7/93

#### Game, Opponent

- Patrick Mahomes, @ Kansas City, 43 11/6/22
- 40 Colt McCoy, @ Cleveland, 10/2/11
- 39 Peyton Manning, @ Denver, 12/8/13 37 Peyton Manning, @ Indianapolis,
- 36 Tim Couch, Cleveland, 9/22/02
- 36 Peyton Manning, Indianapolis, 10/11/09
- 36 Drew Brees, New Orleans, 12/11/11
- Patrick Mahomes, Kansas City, 36 11/10/19
- 36 Nick Foles, Chicago, 11/8/20

# Consecutive Completions in a Game (Since

- 19 Marcus Mariota, @ Houston, 11/26/18
- 15 Marcus Mariota, vs. Philadelphia, 9/30/18

## Consecutive Completions to Begin a Game (Since 1997)

- Marcus Mariota, @ Houston, 19
- 10 Marcus Mariota, vs. Green Bay, 11/13/16
- 10 Steve McNair, @ New England, 9/20/98

#### COMPLETION PERCENTAGE

#### Career (Minimum 1,500 attempts)

- Ryan Tannehill, 2019-23 (1,134 of 66.5
- 62.9 Marcus Mariota, 2015-19 (1,110 of 1 765)
- 59.5 Steve McNair, 1995-2005 (2,305 of 3,871)
- 57.9 Warren Moon, 1984-93 (2,632 of
- 51.5 Dan Pastorini, 1971-79 (1,426 of
- 48.4 George Blanda, 1960-66 (1,347 of 2,784)

#### Season

- Ryan Tannehill, 2019 (201 of 286) 70.3
- Marcus Mariota, 2018 (228 of 331) 68.9
- Ryan Tannehill, 2021 (357 of 531) 67.2
- 65.6 Cody Carlson, 1992 (149 of 227)
- 65.5 Ryan Tannehill, 2020 (315 of 481)
- 65.2 Ryan Tannehill, 2022 (212 of 325)
- 64.7 Warren Moon, 1992 (224 of 346)
- 64.5 Ken Stabler, 1980 (293 of 454)
- 63 2 Chris Chandler, 1995 (225 of 356)
- 62.6 Steve McNair, 2000 (248 of 396)

# Game (Min. 20 attempts)

95.7 Marcus Mariota, @ Houston, 11/26/18 (22 of 23)

- Chris Chandler. @ Cincinnati. 88.5 9/24/95 (23 of 26)
- 85.7 Ken Stabler, vs. Baltimore, 9/21/80 (18 of 21)
- 83.3 Ryan Tannehill, vs. L.A. Chargers, 9/17/23 (20 of 24)
- 82.6 Steve McNair, vs. Indianapolis, 12/8/02 (19 of 23)
- 82.6 Warren Moon, vs. Miami, 10/1/89 (19 of 23)
- Ken Stabler, @ Cleveland, 9/15/80 82.1 (23 of 28)
- 81.8 Marcus Mariota, vs. Jacksonville, 10/27/16 (18 of 22)
- Ryan Tannehill, @ Green Bay, 81.5 10/17/22 (22 of 27)
- 81.0 Ryan Tannehill, @ Indianapolis, 10/2/22 (17 of 21)

# YARDS GAINED

#### Career

- 33,685 Warren Moon, 1984-93 27,141 Steve McNair, 1995-2005
- 19,149 George Blanda, 1960-66
- 16,846 Dan Pastorini, 1971-79
- Ryan Tannehill, 2019-23 13,379
- 13.207 Marcus Mariota, 2015-19
- 8,098 Vince Young, 2006-10
- 6,804 Kerry Collins, 2006-10
- Ken Stabler, 1980-81 5,190
- 5,128 Pete Beathard, 1967-69

#### Season

- 4,690 Warren Moon, 1991
- 4.689 Warren Moon, 1990
- 3,819 Ryan Tannehill, 2020
- Ryan Tannehill, 2021 3,734 3.631 Warren Moon, 1989
- 3,571 Matt Hasselbeck, 2011
- Warren Moon, 1986 3,489
- 3,485 Warren Moon, 1993

#### Game

- Warren Moon, @ Kansas City, 527 12/16/90
- Billy Volek, @ Oakland, 12/19/04 492
- 464 George Blanda, @ Buffalo, 10/29/61
- 457 Jacky Lee, @ Boston, 10/13/61
- 432 Warren Moon, vs. Dallas, 11/10/91

# Game, Opponent

- 446 Patrick Mahomes, @ Kansas City, 11/6/22
- 446 Patrick Mahomes, Kansas City,
- 425 Peyton Manning, @ Indianapolis,
- 407 Tom Flores, @ Oakland, 12/22/63
- 406 Tony Romo, @ Dallas, 10/10/10
- 397 Peyton Manning, @ Denver, 12/8/13
- 397
- Matt Ryan, @ Atlanta, 9/29/19
- Andrew Luck, @ Indianapolis, 393
- 389 Drew Brees, @ New Orleans, 11/8/15
- 389 Jim McMahon, @ San Diego, 9/17/89

#### Most Seasons, 3,000 or More Passing Yards

- Warren Moon, 1984-93
- 5 Steve McNair, 1998, 2001-03, 2005
- 3 George Blanda, 1961, 1963-64

# Most Games, 400 or More Passing Yards, Career

- Warren Moon, 1984-93 4
- 2 Billy Volek, 2000-06
- 2 George Blanda, 1960-66
- 1 Ryan Fitzpatrick, 2013
- Jacky Lee. 1960-63: 1966-67 1
- 1 Steve McNair, 1995-2005

#### Most Games, 400 or More Passing Yards, Season

- Billy Volek, 2004 2
- 2 George Blanda, 1961
- 2 Warren Moon, 1991

# Most Games, 300 or More Passing Yards, Career

- 38 Warren Moon, 1984-93
  - 15 George Blanda, 1960-66
  - 10 Steve McNair, 1995-2005

# Most Games, 300 or More Passing Yards, Season

- Warren Moon, 1990 9
- 6 Warren Moon, 1991

# Most Consecutive Games, 300 or More Passing Yards

- 4 Warren Moon, 1990
- 3 George Blanda, 1964
- 3 Warren Moon, 1985
- Warren Moon, 1991

# Longest Pass Completion (All TDs)

- Jacky Lee (to Willard Dewveall), vs. 98 S.D., 11/25/62
- 95 George Blanda (to Dick Compton), vs. Buffalo, 12/5/65
- 92 Jacky Lee (to Bill Groman), vs. Denver, 11/20/60

#### Longest Pass Completion, Opponent (All TDs)

- 94 Jack Kemp (to Glenn Bass), Buffalo, 10/11/64
- 90 John McCormick (to Bob Scarpitto), @ Den 10/17/65

# TOUCHDOWN PASSES

# Career

- 196 Warren Moon, 1984-93 165 George Blanda, 1960-66
- 156 Steve McNair, 1995-2005 Dan Pastorini, 1971-79 96
- 90 Ryan Tannehill, 2019-23

#### Season

27

- George Blanda, 1961 36
- 33 Warren Moon, 1990
- Ryan Tannehill, 2020 33

George Blanda, 1962

- 26 Marcus Mariota, 2016
- 24 Steve McNair, 2003

## INDIVIDUAL RECORDS: PASSING

24	George Blanda, 1963
24	George Blanda, 1960

#### Game

- 7\* George Blanda, vs. N.Y. Titans, 11/19/61
- 6 George Blanda, vs. N.Y. Titans, 10/14/62
- 5 Steve McNair, vs. Jacksonville, 12/26/99
- 5 Warren Moon, at Cincinnati, 10/11/92
- 5 Warren Moon, at Cleveland, 11/18/90
- 5 Warren Moon, vs. Cincinnati, 10/14/90
- \* Tied for NFL record

#### Game, Opponent

- Tom Flores, @ Oakland, 12/22/63 6
- 6 Tom Brady, @ New England, 10/18/09
- 6 Ryan Fitzpatrick, @ Houston, 11/30/14
- 5 Joe Namath, @ N.Y. Jets, 9/18/66
- 5 Craig Morton, @ Dallas, 12/20/70
- 5 Jim Kelly, Buffalo, 9/24/89
- 5 Kerry Collins,@ Oakland, 12/19/04
- 5 Ben Roethlisberger, @ Pittsburgh, 10/9/11
- 5 Blake Bortles, Jacksonville, 12/6/15

#### Most Consecutive Games, Touchdown Pass

- Steve McNair, 2001-2002 23
- 21 Warren Moon, 1990-91
- 17 Warren Moon, 1992-93
- George Blanda, 1963-64 15
- George Blanda, 1964-65 14
- Ryan Tannehill, 2020-21 14

#### HAD INTERCEPTED

#### Career

189	George Blanda, 1960-66
166	Warren Moon, 1984-93
139	Dan Pastorini, 1971-79

#### Season

George Blanda, 1962 42 28 Ken Stabler, 1980 26 Warren Moon, 1986

#### Game

George Blanda, @ Buffalo, 9/9/62 6 George Blanda, vs. Denver. 6 11/14/65

#### Game, Opponent

- Joe Namath, @ N.Y. Jets, 10/15/67 6
- 6 Bobby Hebert, Atlanta, 12/5/93
- 5 Rick Norton, @ Miami, 11/23/69
- 5 Keith Null, St. Louis, 12/13/09
- 4 8 times, last by Mark Sanchez, N.Y. Jets, 12/17/12

#### Most Consecutive Passes Attempted, No INT's

205 Marcus Mariota, 2018-19 161 Kerry Collins, 2008 159 Jake Locker, 2012-13 Billy Joe Tolliver, 1994 154

#### Most Attempts, No Interceptions, Game

Warren Moon, vs. Dallas, 11/10/91

### PASSER RATING

#### Career (minimum 1,500 attempts)

- 98.9 Ryan Tannehill, 2019-23
- 89.6 Marcus Mariota, 2015-19
- 83.3 Steve McNair, 1995-05
- 80.4 Warren Moon, 1984-93
- 62.5 George Blanda, 1960-66

#### 61.0 Dan Pastorini, 1971-79

### Season (minimum 14 att. per team game)

- Ryan Tannehill, 2019 117.5
  - 106.5 Ryan Tannehill, 2020
  - 100.4 Steve McNair, 2003 96.8 Warren Moon, 1990
- 95.6 Marcus Mariota, 2016
- 94.6 Rvan Tannehill, 2022
- 92.3 Marcus Mariota, 2018
- 91.5 Marcus Mariota, 2015 91.3 George Blanda, 1961
- 90.2 Steve McNair, 2001

#### Game (minimum 20 attempts)

- 158.3 Chris Chandler, @ Cincinnati, 9/24/95
- 149.8 Marcus Mariota, vs. Green Bay, 11/13/16
- 148.1 Marcus Mariota, vs. Jacksonville, 10/27/16
- Marcus Mariota, @ Houston, 147.7 11/26/18
- 146.8 Steve McNair, vs. Houston, 10/12/03
- Warren Moon, @ Cleveland, 146.1 11/18/90
- 145.8 Ryan Tannehill, vs. Detroit, 12/20/20
- Ryan Tannehill, vs. Jacksonville, 145.7 9/20/20
- 145.1 Warren Moon, vs. Buffalo, 11/26/90
- 143.1 Chris Chandler, vs. Denver, 11/26/95

## INDIVIDUAL RECORDS: PASS RECEIVING

### **RECEPTIONS**

#### **Most Seasons Leading Team**

- Ken Burrough, 1971-81 5 Haywood Jeffires, 1987-95
- 5 Frank Wycheck, 1996-2000

#### **Most Consecutive Seasons Leading Team**

- Ken Burrough, 1974-79 6
- 5 Frank Wycheck, 1996-2000
- 4 Delanie Walker, 2014-2017
- 4 Charlie Hennigan, 1961-64
- 4 Derrick Mason, 2001-04
- 3 A.J. Brown, 2019-21
- 3 Alvin Reed, 1968-70

#### Career

- 542 Ernest Givins, 1986-94
- 515 Haywood Jeffires, 1987-95
- Frank Wycheck, 1995-2002 482

- 480 Drew Hill, 1985-91
- Derrick Mason, 1997-2004 453
- 410 Charlie Hennigan, 1960-66
- 408 Ken Burrough, 1971-81

#### Season

- 101 Charlie Hennigan, 1964
- 100 Haywood Jeffires, 1991
- Derrick Mason, 2004 96
- Derrick Mason, 2003 95
- 94 Delanie Walker, 2015
- 94
- Kendall Wright, 2013
- 90 Drew Hill, 1991 90 Haywood Jeffires, 1992
- Game
  - 13 Charlie Hennigan, @ Boston, 10/13/61
  - 13 Haywood Jeffires, @ N.Y. Jets, 10/13/91

- 13 Drew Bennett, @ Oakland, 12/19/04
- 12 Sid Blanks, @ San Diego, 9/12/64 12 Charlie Hennigan, @ Buffalo,
- 11/1/64 12 Charlie Hennigan, vs. Boston,
- 11/29/64 12 Derrick Mason, vs. Baltimore,
- 11/12/01 12 Derrick Mason, @ NYG, 12/1/02
- Derrick Mason, @ San Diego, 12 10/3/04
- 12 Drew Bennett, vs. KC, 12/13/04
- 12 Kendall Wright, vs. Arizona, 12/15/13

## Game, Opponent

- 14 Courtney Hawkins, @ Pittsburgh, 11/1/98
- 13 Priest Holmes, @ Baltimore, 10/11/98

## INDIVIDUAL RECORDS: PASS RECEIVING

- 12 Cris Carter. @ Minnesota. 10/8/95
- 12 Brian Westbrook, @ Philadelphia, 11/19/06
- Chad Johnson, @ Cincinnati, 12 11/25/07
- Reggie Wayne, @ Indianapolis, 12 12/30/07
- 12 Jordy Nelson, @ Green Bay, 11/13/16
- 12 Michael Thomas, New Orleans, 12/22/19
- 12 Stefon Diggs, @ Buffalo, 9/19/22

#### Most Consecutive Games, Pass Reception

- Frank Wycheck, 1996-2002 83 Delanie Walker, 2013-19 82 Ernest Givins, 1988-93 82 Charlie Hennigan, 1960-66 Ken Burrough, 1971-78 80 Drew Hill, 1986-91 76
- 71 Nate Washington, 2009-13
- Kendall Wright, 2012-16 63 58 Bob McLeod, 1961-66 55 Charley Frazier, 1962-68

#### Most Seasons, 50 or More Pass Receptions

- 8 Ernest Givins, 1986-93
- 6 Drew Hill, 1985-86, 1988-91
- 6 Haywood Jeffires, 1990-95
- Frank Wycheck, 1996-2001 6
- 5 Delanie Walker, 2013-17
- 5 Derrick Mason, 2000-04
- 4 Charlie Hennigan, 1961-64
- 3 A.J. Brown, 2019-21
- 3 Curtis Duncan, 1990-92
- Kendall Wright, 2012-14 3

#### YARDS

#### Career

Ernest Givins, 1986-94 7,935 Drew Hill, 1985-91 7,477 Ken Burrough, 1971-81 6,907 6.823 Charlie Hennigan, 1960-66 6,119 Haywood Jeffires, 1987-95

#### Season

Charlie Hennigan, 1961 1.746 1,561 Charlie Hennigan, 1964

#### Game 272

- Charlie Hennigan, @ Boston, Haywood Jeffires, @ Kansas 245 City, 12/16/90 233 Drew Bennett, vs. Kansas City,
- 12/13/04 232 Charlie Hennigan, @ Buffa-
- lo,10/29/61 225 Kenny Britt, vs. Philadelphia,
- 210 Drew Hill, @ Indianapolis, 12/22/85

#### Game, Opponent

- 247 Art Powell, @ Oakland, 12/22/63 238 DeAndre Hopkins, @ Houston,
- 212 Don Maynard, @ N.Y. Jets, 10/20/69

210 Bake Turner, N.Y. Jets. 11/10/63

#### Longest Pass Reception (All TDs)

- Willard Dewveall, vs. San Diego, 11/25/62
- 95 Dick Compton, vs. Buffalo, 12/5/65 92 Bill Groman, vs. Denver, 11/20/60

#### Longest Pass Reception, Opponent (All TDs)

Glenn Bass, Buffalo, 10/11/64 94 90 Bob Scarpitto, @ Denver 10/17/65 86 Warrick Dunn, @ Atlanta, 11/23/03

#### Most Seasons, 1,000 or More Yards Pass Receiving, Career

- 4 Derrick Mason, 2001-04 Charlie Hennigan, 1960-66 3
- 3 Drew Hill, 1985-91

#### Most Cons. Seasons, 1,000 or More Yards Pass Rec., Career

- Derrick Mason, 2001-04 4 2 A.J. Brown, 2019-20 2 Charlie Hennigan, 1963-64
- 2 Tim Smith, 1983-84

#### Most Games, 100 or More Yards Pass Receiving, Career

Charlie Hennigan, 1960-66 26 24 Drew Hill, 1985-91 18 Ernest Givins, 1986-94

#### Most Games, 100 or More Yards Pass Receiving, Season

Charlie Hennigan, 1964

### **TOUCHDOWNS**

#### Career

51 Charlie Hennigan, 1960-66 Ken Burrough, 1971-81 47 Drew Hill, 1985-91 47 Haywood Jeffires, 1987-95 47 46 Ernest Givins, 1986-94

#### Season

Bill Groman, 1961 17 12 Bill Groman, 1960 Charlie Hennigan, 1961 12 12 Charles Frazier, 1966

#### Game 3

17 times, last by Kenny Britt, vs. Philadelphia, 10/24/10

### Game, Opponent

- Art Powell, @ Oakland, 12/22/63 4 4 Bob Hayes, @ Dallas, 12/20/70 3
- 13 times, last by Stefon Diggs, @ Buffalo, 9/19/22

#### Most Consecutive Games Catching TD Pass

- Bill Groman, 10/1/1961-11/19/1961 8
- Bill Groman. 10/16/1960-11/25/1960 6
- 5 A.J. Brown, 10/13/2020-11/8/2020
- 5 Kenny Britt, 9/26/2010-10/24/2010
- 5 Chris Sanders, 11/12/1995-
  - 12/10/1995

- 5 Ken Burrough, 11/6/1977-12/4/1977
  - Kenny Britt, 12/26/2010-9/18/2011
- Justin McCareins, 11/9/2003-4 12/1/2003

4

4

- 4 Kevin Dyson, 11/4/2001-11/25/2001
  - Willie Davis, 9/1/1996-09/29/1996
- 4 Curtis Duncan, 10/25/1987-11/15/1987
- 4 Dave Casper, 9/19/1982-12/5/1982
- Charlie Hennigan, 11/19/1961-4 12/10/1961

### RECEIVING AVERAGE

#### Career (minimum 200 receptions)

- Ken Burrough, 1971-81 16.9
- 16.6 Charlie Hennigan, 1960-66
- 15.6 Drew Hill, 1985-91
- Tim Smith. 1980-86 15.1
- Nate Washington, 2009-14 15.0
- Drew Bennett, 2001-06 14.8
- Ernest Givins, 1986-94 14.6
- 13.8 Corey Davis, 2017-20
- 13 5
- Derrick Mason, 1997-04

#### Season (minimum 32 receptions per 16 games)

- 23.5 Chris Sanders, 1995
- 23.5 Bill Groman, 1961
- 22.0 Charlie Joiner, 1971
- Charlie Hennigan, 1961 21.3
- 20.5 Bill Groman, 1960 20.2 A.J. Brown, 2019
- 20.2 Drew Hill, 1987
- 20.1 Ken Burrough, 1975
- 19.8 Charley Frazier, 1966

### Game (minimum 3 receptions)

- 60.7 Bill Groman, vs. Den, 11/20/60 (3
- 46.3 Willard Dewveall, at SD, 11/25/62 (3
- 44 7 Bill Groman, vs. Den, 11/05/61 (3 rec.)
- 42.0 Ernest Givins, at Cle, 11/22/87 (3
- 41.3 Drew Bennett, at Ind, 12/05/04 (3
- 40.7 Derrick Mason, vs. Cle, 12/02/01 (3 rec.)
- 40.0 Butch Woolfolk, vs. Mia, 09/08/85 (3 rec.)

### INDIVIDUAL RECORDS: PUNTING

### **PUNTS**

Career 923 Brett Kern, 2009-21 861 Craig Hentrich, 1998-09 522 Jim Norton, 1960-68 Cliff Parsley, 1977-82 431 316 Dan Pastorini, 1971-79 310 Greg Montgomery, 1988-93

Season

96 Rich Camarillo, 1994 93 Cliff Parsley, 1979 Cliff Parsley, 1978 91 90 Rvan Stonehouse. 2022 90 Craig Hentrich, 1999

Game

11 Rich Camarillo, vs. Pittsburgh, 11/6/94 Rich Camarillo, @ Pittsburgh, 11

12/3/95

10 10 times, last by Brett Kern, at Miami, 10/8/17

Game, Opponent

Wayne Crow, @ Oakland, 9/11/60 Bob Parsons, Chicago, 11/6/77 11 11 Mark Royals, Pittsburgh, 11/6/94 10 7 times, last by Donnie Jones,

**Longest Punt** 

79 Brett Kern, vs. Indianapolis, 12/28/14

Houston, 12/2/12

79 Jim Norton, vs. Kansas City, 11/22/64

78 Craig Hentrich, @ Pittsburgh, 1/2/2000

77 Greg Montgomery, @ San Diego, 9/19/93

Longest Punt, Opponent

Paul Maguire, @Buffalo, 9/21/69 78 78 Marv Bateman, @Buffalo, 9/19/76 74 Chris Hanson, Jacksonville, 11/20/05

#### **AVERAGE GROSS YARDS**

Career (minimum 250 attempts)

45 9 Brett Kern, 2009-21 43.6 Greg Montgomery, 1988-93 42.9 Craig Hentrich, 1998-2009

42.1 Jim Norton, 1960-68

Season

53 1\* Ryan Stonehouse, 2022

49.7 Brett Kern. 2017

47.6 Brett Kern, 2012

47.4 Brett Kern, 2015

47.2 Craig Hentrich, 1998

47.1 Brett Kern, 2019

Brett Kern, 2018 47 1

Greg Montgomery, 1992 46.9

46.8 Brett Kern, 2014

Brett Kern, 2020 45 8

\* Denotes NFL Record

Game (4 punts)

Ryan Stonehouse vs. L.A. 61.2 Chargers, 9/17/23

60.5 Brett Kern, vs. Pittsburgh, 10/25/20

Greg Montgomery vs. Buffalo, 59.2 12/27/92

57.6 Greg Montgomery @ San Diego, 9/19/93

57.5 Craig Hentrich vs. Jacksonville, 11/4/01

57.3 Ryan Stonehouse @ Philadelphia,

57.0 Ryan Stonehouse, vs. N.Y. Giants, 9/11/22

56.8 Brett Kern vs. Seattle, 9/24/17

Brett Kern vs. Cincinnati, 11/12/17 56.5

56.0 Ryan Stonehouse, @ L.A. Chargers, 12/18/22

Game, Opponent (4 punts)

Rohn Stark, @ Indianapolis, 9/13/92 58.3

55.4 Brad Maynard, vs. N.Y. Giants, 10/1/00

55.3 Dave Jennings, @ N.Y. Giants, 12/5/82

55.1 Paul Maguire, @ Buffalo, 9/21/69

55.0 Lee Johnson, vs. Cincinnati, 10/24/93

55.0 Chris Jones, vs. Dallas, 9/14/14

## AVERAGE NET YARDS (SINCE 1976)

Career (minimum 250 attempts)

40.8 Brett Kern, 2009-21

37.2 Craig Hentrich, 1998-09

36.6 Grea Montaomerv. 1988-93 32.3 Cliff Parsley, 1977-82

Season (minimum 40 attempts per 16 games)

44 6 Brett Kern, 2017

44.0 Ryan Stonehouse, 2022

43.1 Brett Kern, 2019

41.7 Brett Kern, 2018

40.8 Brett Kern, 2014

40.4 Brett Kern, 2021 40.4 Brett Kern, 2012

40.3 Brett Kern, 2015

39.7 Brett Kern, 2013

39.4 Brett Kern, 2011

39.2 Craig Hentrich, 1998

39.1 Greg Montgomery, 1993

Game (minimum 4 punts)

50.2 Brett Kern @ Miami, 10/8/17

49.8 Brett Kern vs. Kansas City, 11/10/19

49.8 Greg Montgomery vs. San Diego, 9/19/93

49.4 Greg Montgomery vs. Buffalo, 12/27/92

49.2 Brett Kern vs. Buffalo, 10/6/19

Brett Kern @ Jacksonville, 11/25/12 49.0

Brett Kern @ Baltimore, 11/9/14 48.8

48.7 Brett Kern vs. Houston, 10/26/14

48.6 Brett Kern @ San Diego, 9/16/12

48.5 Craig Hentrich vs. Jacksonville,

11/4/01

Game, Opponent (minimum 4 punts)

Rohn Stark, @ Indianapolis, 9/13/92 50.5 Logan Cooke, @ Jacksonville, 1/7/23

50.0 Pat McAfee, vs. Indianapolis, 9/27/15

49.8 Pat McAfee, @ Indianapolis, 12/9/12

49.5 Shane Lechler, vs. Oakland, 9/12/10

49.4 Matt Haack, @ Miami, 10/8/17

Josh Miller, vs. Pittsburgh, 11/21/99 49.3 49.0

Kevin Huber, @ Cincinnati, 9/21/14 48 0 Ben Graham, vs. Arizona, 11/29/09

48 0 Brian Hansen, vs. N.Y. Jets.

12/24/94

## INDIVIDUAL RECORDS: PUNT RETURNS

Derrick Mason, 1998-2001

#### **Most Seasons Leading Team**

Carl Roaches, 1980-84 5

5 Derrick Mason, 1998-2001, 2004

4 Billy Johnson, 1974-80

4 Bobby Jancik. 1962-67

### Most Consecutive Seasons Leading Team

Bobby Jancik, 1962-67

5 Carl Roaches, 1980-84

Billy Johnson, 1974-80 4 4

4

#### **PUNT RETURNS**

#### Career

Derrick Mason, 1997-2004 182 155 Billy Johnson, 1974-80

151 Carl Roaches, 1980-84 104 Willie Drewrey, 1985-88, 1993 102 Marc Mariani, 2010-11, 2016

Billy Johnson, 1976

## Season

51 Derrick Mason, 2000 47 Carl Roaches, 1980 46 Marc Mariani, 2011 41 Willie Drewrey, 1993 40 Billy Johnson, 1975 39 Carl Roaches, 1981

38

### INDIVIDUAL RECORDS: PUNT RETURNS

104

Carl Roaches, @ Cincinnati, 9/28/80

		.0.	Out i todorioo, @ Ontoninati, 0/20/00		
Game		103	Billy Johnson, vs. N.Y. Jets, 9/18/77	Season	
8	Pacman Jones, @ Miami, 12/24/05	103	Marc Mariani, @ Carolina, 11/13/11	15.4	Billy Johnson, 1977
7	Billy Johnson, vs. Tampa Bay,	101	Pacman Jones, vs. New England,		
	9/12/76		12/31/06		TOUCHDOWNS
7	Willie Drewrey, vs. Indianapolis,				TOUCHDOWNS
	11/23/86	Game, O	pponent		
		161	Pete Athas, New Orleans, 10/3/76	Career	B.W. 1.1
Game, Op	ponent	154	Travis Benjamin, @ Cleveland,	5	Billy Johnson, 1974-80
7	Mike Fuller, San Diego, 12/17/78		9/20/15	4	Pacman Jones, 2005-06
7	Ron Fellows, Dallas, 12/13/82	133	Bruce Taylor, San Francisco,	_	
7	Eric Metcalf, Cleveland, 11/8/92		11/15/70	Season	
6	6 times, last by Travis Benjamin, @	126	Billy Johnson, Boston, 11/5/67	3	Billy Johnson, 1975
Ü	Cleveland, 9/20/15	105	Britain Covey, @ Philadelphia,	3	Pacman Jones, 2006
	Oleveland, o/20/10	100	12/4/22		
	VARRO CAINER	105	Dennis Northcutt, Cleveland,	Game	
	YARDS GAINED	100	9/22/02	2	Darius Reynaud, vs. Jacksonville
		102	R.W. McQuarters, Chicago, 11/14/04		(69 and 81 yards), 12/30/12
Career		100	Jon Staggers, Green Bay, 11/19/72	1	19 times, last by Tommie Campbell
2,040	Billy Johnson, 1974-80	100	John Staggers, Green Bay, 11/19/12		(65 yds), vs. Detroit, 9/23/12
1,590	Derrick Mason, 1997-2004	Longost	Punt Return (All TDs)		
1,095	Carl Roaches, 1980-84	_	,	Game, Op	ponent
		00			
1,054	Marc Mariani, 2010-11, 2016	90	Pacman Jones, @ Philadelphia,	1	15 times, last by Jakeem Grant (74
1,054 771	,		11/19/06	1	15 times, last by Jakeem Grant (74 yds), @ Miami, 10/9/16
,	Marc Mariani, 2010-11, 2016	90 87	11/19/06 Billy Johnson, vs. Cleveland,	1	
,	Marc Mariani, 2010-11, 2016	87	11/19/06 Billy Johnson, vs. Cleveland, 10/16/77	1	
771	Marc Mariani, 2010-11, 2016		11/19/06 Billy Johnson, vs. Cleveland, 10/16/77 Marc Mariani, vs. Washington,	1	
771 Season	Marc Mariani, 2010-11, 2016 Willie Drewrey, 1985-88, 1993	87 87	11/19/06 Billy Johnson, vs. Cleveland, 10/16/77 Marc Mariani, vs. Washington, 11/21/10	1	
771 <b>Season</b> 662	Marc Mariani, 2010-11, 2016 Willie Drewrey, 1985-88, 1993 Derrick Mason, 2000 Billy Johnson, 1975	87	11/19/06 Billy Johnson, vs. Cleveland, 10/16/77 Marc Mariani, vs. Washington,	1	
771 <b>Season</b> 662 612	Marc Mariani, 2010-11, 2016 Willie Drewrey, 1985-88, 1993 Derrick Mason, 2000	87 87 83	11/19/06 Billy Johnson, vs. Cleveland, 10/16/77 Marc Mariani, vs. Washington, 11/21/10 Billy Johnson, vs. Miami, 11/16/75	1	
771 <b>Season</b> 662 612	Marc Mariani, 2010-11, 2016 Willie Drewrey, 1985-88, 1993 Derrick Mason, 2000 Billy Johnson, 1975	87 87 83 <b>Longest</b>	11/19/06 Billy Johnson, vs. Cleveland, 10/16/77 Marc Mariani, vs. Washington, 11/21/10 Billy Johnson, vs. Miami, 11/16/75  Return, Opponent (All TDs)	1	
771  Season 662 612 539	Marc Mariani, 2010-11, 2016 Willie Drewrey, 1985-88, 1993 Derrick Mason, 2000 Billy Johnson, 1975	87 87 83 <b>Longest</b> 93	11/19/06 Billy Johnson, vs. Cleveland, 10/16/77 Marc Mariani, vs. Washington, 11/21/10 Billy Johnson, vs. Miami, 11/16/75  Return, Opponent (All TDs) Bill Baird, N.Y. Jets, 11/10/63	1	
771  Season 662 612 539  Game	Marc Mariani, 2010-11, 2016 Willie Drewrey, 1985-88, 1993 Derrick Mason, 2000 Billy Johnson, 1975 Billy Johnson, 1977	87 87 83 <b>Longest</b> 93 85	11/19/06 Billy Johnson, vs. Cleveland, 10/16/77 Marc Mariani, vs. Washington, 11/21/10 Billy Johnson, vs. Miami, 11/16/75  Return, Opponent (All TDs) Bill Baird, N.Y. Jets,11/10/63 Jon Staggers, Green Bay, 11/19/72	1	
771  Season 662 612 539  Game	Marc Mariani, 2010-11, 2016 Willie Drewrey, 1985-88, 1993 Derrick Mason, 2000 Billy Johnson, 1975 Billy Johnson, 1977	87 87 83 <b>Longest</b> 93	11/19/06 Billy Johnson, vs. Cleveland, 10/16/77 Marc Mariani, vs. Washington, 11/21/10 Billy Johnson, vs. Miami, 11/16/75  Return, Opponent (All TDs) Bill Baird, N.Y. Jets,11/10/63 Jon Staggers, Green Bay, 11/19/72 Phillip Buchanan, @ Oakland,	1	
771  Season 662 612 539  Game 160	Marc Mariani, 2010-11, 2016 Willie Drewrey, 1985-88, 1993 Derrick Mason, 2000 Billy Johnson, 1975 Billy Johnson, 1977 Darius Reynaud, vs. Jacksonville, 12/30/12	87 87 83 <b>Longest</b> 93 85 83	11/19/06 Billy Johnson, vs. Cleveland, 10/16/77 Marc Mariani, vs. Washington, 11/21/10 Billy Johnson, vs. Miami, 11/16/75  Return, Opponent (All TDs) Bill Baird, N.Y. Jets,11/10/63 Jon Staggers, Green Bay, 11/19/72 Phillip Buchanan, @ Oakland, 9/29/02	1	
771  Season 662 612 539  Game 160	Marc Mariani, 2010-11, 2016 Willie Drewrey, 1985-88, 1993  Derrick Mason, 2000 Billy Johnson, 1975 Billy Johnson, 1977  Darius Reynaud, vs. Jacksonville, 12/30/12 Billy Johnson, vs. Cincinnati, 10/5/75	87 87 83 <b>Longest</b> 93 85 83	11/19/06 Billy Johnson, vs. Cleveland, 10/16/77 Marc Mariani, vs. Washington, 11/21/10 Billy Johnson, vs. Miami, 11/16/75  Return, Opponent (All TDs) Bill Baird, N.Y. Jets,11/10/63 Jon Staggers, Green Bay, 11/19/72 Phillip Buchanan, @ Oakland, 9/29/02 Keith Moody, Buffalo, 10/15/78	1	
771  Season 662 612 539  Game 160 127	Marc Mariani, 2010-11, 2016 Willie Drewrey, 1985-88, 1993  Derrick Mason, 2000 Billy Johnson, 1975 Billy Johnson, 1977  Darius Reynaud, vs. Jacksonville, 12/30/12 Billy Johnson, vs. Cincinnati,	87 87 83 <b>Longest</b> 93 85 83	11/19/06 Billy Johnson, vs. Cleveland, 10/16/77 Marc Mariani, vs. Washington, 11/21/10 Billy Johnson, vs. Miami, 11/16/75  Return, Opponent (All TDs) Bill Baird, N.Y. Jets,11/10/63 Jon Staggers, Green Bay, 11/19/72 Phillip Buchanan, @ Oakland, 9/29/02	1	

## INDIVIDUAL RECORDS: KICKOFF RETURNS

YARDAGE AVERAGE

Billy Johnson, 1974-80

### **KICKOFF RETURNS**

Billy Johnson, @ San Francisco,

Billy Johnson, @ Cleveland, 9/22/74

Billy Johnson, vs. Cleveland,

### **Most Seasons Leading Team**

12/7/75

10/16/77

- Billy Jancik, 1962-67 4 4 Billy Johnson, 1974-80
- 4 Carl Roaches, 1980-84
- **Most Consecutive Seasons Leading Team**

#### 4 Billy Johnson, 1974-77

#### Career

113

110

104

Bobby Jancik, 1962-67 158 156 Derrick Mason, 1997-2004 150 Carl Roaches, 1980-84 121 Billy Johnson, 1974-80 118 Marc Mariani, 2010-11, 2016 111 Mel Gray, 1995-97

#### Season

60 Marc Mariani, 2010 Darius Reynaud, 2012 53

- Mel Gray, 1995 53
- 50 Mel Gray, 1996
- 50 Bobby Wade, 2006
- 45 Bobby Jancik, 1963
- 43 Pacman Jones, 2005
- 42 Mike Archie, 1998
- 42
- Derrick Mason, 2000

#### Game

Career

13.2

- 8 Bobby Jancik, vs. Boston, 12/8/63 8 Bobby Jancik, @ Oakland, 12/22/63
- 8 Jason McAddley, vs. Denver, 12/25/04

#### Game, Opponent

- 8 Brian Baschnagel, Chicago, 11/6/77
- 8 Antonio Chatman, @ Green Bay, 12/12/04
- 7 Bo Roberson, @ Oakland, 12/22/63
- 7 Glyn Milburn, Denver, 11/26/95
- 7 David Dunn, @ Cincinnati, 9/24/95
- 7 Aveion Cason, @ Detroit, 11/27/08

- 7 Deji Karim, @ Jacksonville, 10/18/10
- 7 Michael Walker, vs. Jacksonville, 11/24/19

#### YARDS GAINED

#### Career

- 4,185 Bobby Jancik, 1962-67
- 3,496 Derrick Mason, 1997-2004
- 3,276 Carl Roaches, 1980-84
- Billy Johnson, 1974-80 2.902
- 2,838 Marc Mariani, 2010-11, 2016
- 2,592 Mel Gray, 1995-97

#### Season

- 1,530 Marc Mariani, 2010
- 1,317 Bobby Jancik, 1963
- 1,240 Darius Reynaud, 2012
- Mel Gray, 1996 1.224
- 1,194 Bobby Wade, 2006

### INDIVIDUAL RECORDS: KICKOFF RETURNS

1.183 Mel Gray, 1995 1,132 Derrick Mason, 2000 Pacman Jones, 2005 1,127 Game Bobby Jancik, @ Oakland, 12/22/63 240 221 Bobby Jancik, vs. Boston, 12/8/63 Leon Washington, @ Denver, 209 12/8/13 Game, Opponent 185 Brian Baschnagel, Chicago, 11/6/77

178 Glyn Milburn, Denver, 11/26/95 168 Deji Karim, @ Jacksonville, 10/18/10 167 LaRod Stephens-Howling, Arizona,

11/29/09

Longest Kickoff Return (All TDs)

Darius Reynaud, vs. Detroit, 9/23/12 105 104 Ken Hall, @ N.Y. Titans, 10/23/60 103 Bob Gresham, @ Cincinnati, 9/23/73 101 Derrick Mason, @ Cincinnati,

11/18/01

Marc Mariani (16 yards) & Tommie 100 Campbell (84 yards), vs. Tampa Bay, 11/27/11

Marc Mariani, vs. Denver, 10/3/10 98 97 Carl Roaches, vs. Pittsburgh, 9/18/83

96 Carl Roaches, vs. Cincinnati, 10/4/81

Longest Kickoff Return, Opponent (All TDs)

107 Josh Huff, @ Philadelphia, 11/23/14 Jakeem Grant, @ Miami, 9/9/18 102 Eric Metcalf, Cleveland, 12/9/90 101 100 Art Baker, @ Buffalo, 9/9/62 100 Goldie Sellers, @ Denver, 10/2/66 99 Tremain Mack, @ Cincinnati, 11/14/99 99 LaRod Stephens-Howling, Arizona, 11/29/09

98 Alvis Whitted, Jacksonville, 12/26/99 97 Marc Logan, Miami, 10/1/89

### **AVERAGE YARDAGE**

Career (75 returns)

Bobby Jancik, 1962-67 26.5 24.1 Marc Mariani, 2010-11, 2016 24.0 Billy Johnson, 1974-80

Mel Gray, 1995-97 23.4

22.4 Derrick Mason, 1997-2004

21.8 Carl Roaches, 1980-84

Season

Darius Jennings, 2018 31.7 31.3 Ken Hall, 1960 Bobby Jancik, 1962 30.3

#### **TOUCHDOWNS**

Career

Billy Johnson, 1974-80 2 2 Carl Roaches, 1980-84

#### Season

1 18 times, last by A.J. Brown, 2020

#### Game 1

18 times, last by A.J. Brown, @ Indianapolis, 11/29/20

#### Game, Opponent

13 times, last by Jakeem Grant, @ Miami, 9/9/18

### INDIVIDUAL RECORDS: COMBINED YARDS

Combined Yards = Rushing + Receiving + Interception Returns + Kickoff Returns + Punt Returns + Fumble Returns

#### Career

12,153 Eddie George, 1996-03 (10,009 rushing, 2,144 receiving) 11,202 Derrick Mason, 1997-2004 (6,114 rec., 3,496 KO returns, 1,590 PR, 2 rushing) 9,985 Chris Johnson, 2008-2013 (7,966 rushing, 2,003 receiving, 17 KO

returns) 9.813 Derrick Henry, 2016-23 (8,498 rushing, 1,315 receiving)

Earl Campbell, 1978-84 (8,574 9,292 rushing, 718 receiving)

Ernest Givins, 1986-94 (7,935 receiving, 397 PR, 345 rushing, 27 KO returns)

7,500 Drew Hill, 1985-91 (1 rushing, 7,477 receiving, 22 KO returns)

7,421 Ken Burrough, 1971-81 (6,907 receiving, 455 KO returns, 59 rushing)

#### Season

Derrick Mason, 2000 (1 rushing, 895 2,690 receiving, 1,132 kickoff returns, 662 punt returns)

2.509 Chris Johnson, 2009 (2,006 rushing, 503 receiving)

Derrick Henry, 2020 (2,027 2,141 rushing, 114 receiving)

2,043 Billy Cannon, 1961, (948 rushing, 586 receiving, 70 punt returns, 439 kickoff returns)

2,004 Derrick Mason, 2001, (1,128 receiving, 748 kick returns, 128 punt returns)

1,981 Earl Campbell, 1980, (1,934 rushing, 47 rec.)

Eddie George, 2000 (1,509 rushing, 1,962 453 rec.)

#### Game

373 Billy Cannon, @ N.Y. Titans, 12/10/61

## INDIVIDUAL RECORDS: YARDS FROM SCRIMMAGE

#### Scrimmage Yards = Rushing + Receiving

#### Career

12,153	Eddie George, 1996-2003 (10,009 rushing, 2,144 receiving)
9,968	Chris Johnson, 2008-2013 (7,966
	rushing, 2,003 receiving)
9,813	Derrick Henry, 2016-23 (8,498
	rushing, 1,315 receiving)
9,292	Earl Campbell, 1978-1984 (8,574
	rushing, 718 receiving)
8,280	Ernest Givins, 1986-1994 (345
	rushing, 7,935 receiving)
7,478	Drew Hill, 1985-1991 (1 rushing,
	7,477 receiving)

#### Season

*2,509	Chris Johnson, 2009 (2,006 rushing,
	503 receiving)
2,141	Derrick Henry, 2020 (2,027
	rushing, 114 receiving)
1 001	Earl Campball 1090 (1 034 ruching

1,981 Earl Campbell, 1980 (1,934 rushing, 47 receiving) 1,962 Eddie George, 2000 (1,509 rushing,

453 receiving) **Derrick Henry**, 2022 (1,538 1,936 rushing, 398 receiving)

\* Denotes NFL Record

Game	
330	Billy Cannon, @ N.Y. Titans, 12/10/61
284	Chris Johnson, vs. Houston, 9/20/09
272	Charlie Hennigan, @ Boston, 10/13/61
264	<b>Derrick Henry</b> , at Houston, 1/3/21
250	Derrick Henry, vs. Houston, 10/18/20
249	Eddie George, vs. Oakland, 12/9/99
245	Haywood Jeffires, @ Kansas City, 12/16/90
239	Chris Johnson, vs. Jacksonville, 11/1/09

## INDIVIDUAL RECORDS: INTERCEPTIONS

#### Most Seasons Leading Team

- 5 Darryll Lewis, 1991-98
- Kevin Byard, 2017-19, 2021-22 5
- 4 Michael Griffin, 2008, 2010-12
- 4 Samari Rolle, 1998-04
- 3 Jason McCourty, 2011-12, 2014
- 3 Jim Norton, 1960-68

#### **Most Consecutive Seasons Leading Team**

Darryll Lewis, 1994-98 5

#### Career

- 45 Jim Norton, 1960-68
- 31 Cris Dishman, 1988-96
- Freddy Glick, 1961-66 30
- 27 Kevin Byard, 2016-23
- 27 Tony Banfield, 1960-65
- 27 W.K. Hicks, 1964-69 27 Darryll Lewis, 1991-98
- 26 Mike Reinfeldt, 1976-83
- 25 Ken Houston, 1967-72 25 Michael Griffin, 2007-15
- 24 Zeke Moore, 1967-77
- 23 Willie Alexander, 1971-79
- Samari Rolle, 1998-2004 23
- Season
  - Freddy Glick, 1963 12
  - Mike Reinfeldt, 1979 12
  - 10 Miller Farr, 1967

#### Game

Nine players, last by Kevin Byard, 3 @ Cleveland, 10/22/17

### Game, Opponent

- Bobby Hunt, @ Kansas City, 10/4/64
- 3 Eight times, last by Glover Quin, @ Houston, 11/28/10

#### **Consecutive Games Intercepted By**

- 5 Pete Jaquess, 1964
- 4 Freddy Glick, 1963
- 4 Jim Norton, 1967
- 4 Miller Farr, 1967
- 4 Cris Dishman, 1991, 1993
- 4 Bo Orlando, 1991
- Michael Griffin, 2010

#### YARDS GAINED

#### Career

- Ken Houston, 1967-72 650
- 592 Jim Norton, 1960-68
- 540 Darryll Lewis, 1991-98
- 457 W.K. Hicks, 1964-69

#### Season

- 264 Miller Farr, 1967 220 Ken Houston, 1971
  - 205 Mike Reinfeldt, 1979

#### Game

- 128 Miller Farr, @ N.Y. Jets, 10/15/67 115
  - Michael Griffin, vs. Pittsburgh, 12/21/08
- Zach Brown, vs. Jacksonville, 109 12/30/12

#### Game, Opponent

- 177 Charlie McNeil, @ San Diego,
  - 9/24/61
- 108 Bobby Hunt, @ Kansas City, 10/4/64
- 100 Rod Woodson, @ Oakland, 9/29/02

#### Longest Interception Return (All TDs)

- 99 Cortland Finnegan, vs. Houston, 9/21/08
- 98 Pete Jaguess, @ Oakland, 9/19/64
- 98 Darryll Lewis, @ Chicago, 10/22/95
- 97 Jordan Babineaux, @ Cleveland,
- 10/2/11 95 Willie Alexander, @ Green Bay,
- 9/25/77

### Longest Interception Return, Opponent

- 98 Bob Suci, @ Boston, 11/1/63 (TD) 95 Marlon McCree, @ Houston, 12/21/03 (TD)
- 91 Booker Edgerson, @ Buffalo, 11/1/64 (TD)
- Glen Edwards, Pittsburgh, 9/30/73 86
- 86 Whitney Mercilus, Houston, 12/15/19

- 85 Adam Archuleta, @ St. Louis, 9/25/05 (TD)
- 82 Rod Woodson, @ Oakland, 9/29/02

Derrick Henry, vs. Jacksonville,

Derrick Henry, at Seattle, 9/19/21

82 Kamu Grugier-Hill, Houston, 11/21/21

## **TOUCHDOWNS**

### Career

238

237

12/6/18

- 9 Ken Houston, 1967-72
- 5 Miller Farr, 1967-69
- 5 Darryll Lewis, 1991-98

#### Season

4 Ken Houston, 1971

#### Game

- Zach Brown, vs. Jacksonville, 2 12/30/12
- 2 Miller Farr, vs. Buffalo, 12/7/68
- 2 Ken Houston, vs. San Diego,
  - 12/19/71

#### Game, Opponent

- Lemar Parrish, Cincinnati, 12/17/72
- 1 many times, last by Matt Milano, at Buffalo. 9/19/22

### INDIVIDUAL RECORDS: SACKS

26

13

#### Career 105.0 Elvin Bethea, 1968-83 74.5 Ray Childress, 1985-95 66.0 Jesse Baker, 1979-87 Season 17.0 Elvin Bethea, 1973 Jesse Baker, 1979 15.5 15.0 William Fuller, 1991 14.5 Jevon Kearse, 1999 Game 4.0 Ed Hussmann, vs. Dallas, 11/4/62 Ed Hussmann, vs. N.Y. Jets, 4.0 11/14/62 4.0 Elvin Bethea, @ San Diego, 10/17/76 4.0 Jesse Baker, vs. Kansas City, 9/16/79

William Fuller, vs. Pittsburgh,

lones, vs. Pittsburgh, 8
s, last by <b>Jeffery Simmons</b> , Rams, 11/7/21
es, One or More Sacks
Culp, 1974-75
(earse, 1999
ones, 1990
Baker, 1979
Baker, 1981-82
Kearse, 2003
Landry III, 2021
Landry III, 2019
rakpo, 2016
ones, 1992
Fuller, 1991

3	Ray Childress, 1985-95
2	Sean Jones, 1988-93
0	Jevon Kearse, 1999-2003

1

1

1

## **INDIVIDUAL RECORDS: FUMBLE RETURNS**

Most Games with Two or More Sacks, Career

Elvin Bethea, 1968-83

Jesse Baker, 1979-87

#### Opponents' Fumble Returned for TD's, Career

- 4 Keith Bulluck, 2000-09
- 3 Doug Cline, 1960-66

11/28/93

4.0

- 3 Marcus Robertson, 1991-2000
- 2 Johnny Peacock, 1969-70
- 2 Robert Lyles, 1984-90
- 2 Ray Childress, 1985-95
- 2 Cris Dishman, 1988-96
- 2 Antwan Odom, 2004-07
- 2 Jason McCourty, 2009-16
- 2 Wesley Woodyard, 2014-19

#### Opponents' Fumble Returned for TD's, Season

- Doug Cline, 1961 2
- 2 Marcus Robertson, 1997

2 Antwan Odom, 2005

#### Opponents' Fumble Returned for TD's, Game

60 times, last by Kevin Byard at Jacksonville, 10/10/21

#### Longest Fumble Return (All TDs)

- C.L. Whittington, @ New Orleans,
- 93 Robert Lyles, @ Cincinnati, 10/19/86
- 92 Cortland Finnegan, vs. Jacksonville, 12/17/06

## INDIVIDUAL RECORDS: BLOCKED KICKS

#### Blocked Punts Returned for Touchdowns, Career

2 Cris Dishman, 1988-96

#### **Blocked Punts Returned for Touchdowns,** Game

1 13 times, last by Jason McCourty, vs. Indianapolis. 10/30/11

#### **Blocked Field Goals Returned for** Touchdowns, Game

Mark Johnston, 62 yards (11/26/61 vs. Denver)

- 1 Tony Banfield, 50 yards (12/9/62 vs. Oak.)
- 1 Ken Houston, 71 yards (10/15/67 @ N.Y. Jets)
- Donald Mitchell, 69 yards (10/21/01 1 @ Detroit)
- Tye Smith, 63 yards (12/1/19 @ 1 Indianapolis)

#### **Blocked Field Goal, Last Time**

Denico Autry, vs. Miami, 1/2/22 1

#### **Blocked Punt, Last time**

Tim Shaw vs. Pittsburgh, 10/11/12

### TEAM RECORDS: GAMES WON & LOST

#### **GAMES WON**

#### **Most Consecutive Games Won**

13 (Dec. 16, 2007-Nov. 16, 2008) 11 (Oct. 17, 1993-Jan. 2, 1994)

#### **Most Consecutive Games Without Defeat**

13 (Dec. 16, 2007-Nov. 16, 2008) 11 (Oct. 13, 1961-Sept. 9, 1962) 11 (Oct. 17, 1993-Jan. 2, 1994)

### Most Games Won, Season

13 (1999, 2000, 2008) 12 (1993, 2003, 2021)

11 (1962, 1979, 1980, 1991, 2002, 2020)

## Most Consecutive Games Won, Season

11 (Oct. 17, 1993-Jan. 2, 1994)

## Most Consecutive Games Won, Start of Season

10 (Sept. 7-Nov. 16, 2008) 5 (Sept. 14-Oct. 18, 2020) 3 (Sept. 12-Sept. 26, 1999) 3 (Sept. 1-Sept. 16, 1991)

## Most Consecutive Games Won, End of Season

11 (Oct. 17, 1993-Jan. 2, 1994)

## Most Consecutive Games Without Defeat, Season

11 (Oct. 17, 1993-Jan. 2, 1994)

## Most Consecutive Games w/out Defeat, Start of Season

10 (Sept. 7-Nov. 16, 2008) 5 (Sept. 14-Oct. 18, 2020) 3 (Sept. 12-Sept. 26, 1999) 3 (Sept. 1-Sept. 16, 1991)

## Most Consecutive Games w/out Defeat, End of Season

11 (Oct. 17, 1993-Jan. 2, 1994)

#### Most Home Games Won, Season

8 (1999) 7 (1988, 1991, 1993, 2000, 2003, 2008, 2021)

### Most Consecutive Home Games Won

12 (Sept. 12, 1999-Nov. 5, 2000) 10 (Oct. 6, 2002-Nov. 16, 2003) 9 (Dec. 6, 1987-Nov. 20, 1988) 9 (Nov. 26, 1990-Nov. 17, 1991)

## Most Consecutive Home Games Without Defeat

12 (Sept. 12, 1999-Nov. 5, 2000) 10 (Oct. 6, 2002-Nov. 16, 2003) 9 (Dec. 6, 1987-Nov. 20, 1988) 9 (Nov. 26, 1990-Nov. 17, 1991)

#### Most Road Games Won, Season

6 (1996, 2000, 2008, 2020)

#### Most Consecutive Road Games Won

8 (Dec. 16, 2007-Nov. 27, 2008) 5 (Dec. 1, 2019-Sept. 27, 2020) 5 (Nov. 19, 2006-Sept. 24, 2007) 5 (Oct. 17-Dec. 25, 1993) 5 (Oct. 29, 1961-Sept. 9, 1962)

## Most Consecutive Road Games Without Defeat

8 (Dec. 16, 2007-Nov. 27, 2008) 6 (Oct. 13, 1961-Sept. 9, 1962)

### Most Shutout Games Won or Tied, Season

2 (1966, 1977, 1993)

#### Overtime Wins, Regular Season

(@ Cincinnati, 9/23/79) 30-27 27-24 (vs. N.Y. Jets. 10/28/79) 23-20 (vs. Pittsburgh, 12/2/84) 17-14 (@ Indianapolis, 9/4/88) 26-23 (vs. Dallas, 11/10/91) (vs. Kansas City, 9/20/92) 23-20 (@ Cincinnati, 10/6/96) 30-27 24-21 (vs. Oakland, 8/31/97) 17-14 (vs. Kansas City, 9/10/00) (vs. Tampa Bay, 10/14/01) 31-28 32-29 (@ N.Y. Giants, 12/1/02) (@ Houston, 12/10/06) 26-20 (vs. Green Bay, 11/2/08) 19-16 27-24 (vs. Miami, 12/20/09) 44-41 (vs. Detroit, 9/23/12) 34-28 (@ New Orleans, 11/8/15) (@ Cleveland, 10/22/17) 12-9 26-23 (vs. Philadelphia, 9/30/18) 42-36 (vs. Houston, 10/18/20) 30-24 (@ Baltimore, 11/22/20) 33-30 (@ Seattle, 9/19/21)

#### **GAMES LOST**

(@Indianapolis, 10/31/21)

(vs. L.A. Chargers, 9/17/23)

#### **Most Consecutive Games Lost**

34-31

27-24

18 (Oct. 9, 1972-Oct. 28, 1973)

#### **Most Consecutive Games Without a Victory**

18 (Oct. 9, 1972-Oct. 28, 1973)

#### Most Games Lost, Season

14 (1983, 1994, 2014)

#### Most Consecutive Games Lost, Season

11 (Oct. 9-Dec. 17, 1972)

## Most Consecutive Games Lost, Start of Season

10 (Sept. 4-Nov. 6, 1983)

## Most Consecutive Games Lost, End of Season

11 (Oct. 9-Dec. 17, 1972)

## Most Consecutive Games Without Victory, Season

11 (Oct. 9-Dec. 17, 1972)

## Most Consecutive Games Without Victory, Start of Season

10 (Sept. 4-Nov. 6, 1983)

#### Most Consecutive Games Without Victory, End of Season

11 (Oct. 9-Dec. 17, 1972)

## Most Consecutive Home Games Lost

13 (Oct. 9, 1972-Dec. 16, 1973)

# Most Consecutive Home Games Without Victory

13 (Oct. 9, 1972-Dec. 16, 1973)

#### **Most Consecutive Road Games Lost**

23 (Sept. 27, 1981-Nov. 4, 1984)

# Most Consecutive Road Games Without Victory

23 (Sept. 27, 1981-Nov. 4, 1984)

## Most Shutout Games Lost or Tied, Season

2 (1972, 1985)

## **TIE GAMES**

#### Ties

31-31 (@ Boston, 10/13/61) 28-28 (@ N.Y. Jets, 10/15/67) 31-31 (vs. Cincinnati, 11/9/69) 20-20 (@ Denver, 11/16/69) 31-31 (@ San Diego, 10/25/70) 13-13 (vs. New Orleans, 10/3/71)

#### Most Tie Games, Season

2 (1969)

## **TEAM RECORDS: SCORING**

#### Most Points, Season Most Points, First Quarter Most Two-Point Conversions, Opponent, (1961)513 24 (@ Indianapolis, 12/5/04) Season 491 (2020)21 (vs. Green Bay, 11/13/16) 4 (1999)435 (2003)21 (@ Tampa Bay, 9/13/15) 4 (1998)424 (1988)21 (vs. Houston, 12/19/10) 21 (@ Detroit, 11/27/08) Most Two-Point Conversions, Game **Fewest Points. Season** 21 (vs. St. Louis, 10/31/99) (vs. N.Y. Jets. 9/10/06) (1982, nine games) (35 times, last vs. Jacksonville, 136 199 (1967)Most Points, Second Quarter 12/11/22) 31 (vs. Cleveland, 12/9/90) Most Points, Game 28 (vs. Cincinnati, 11/18/79) Most Two-Point Conversions, Opponent, (vs. Cleveland, 12/9/90) 58 Game (vs. N.Y. Titans, 10/14/62) Most Points, Third Quarter (@ Pittsburgh, 11/1/98) 55 (vs. Oakland, 9/9/61) 28 (vs. Jacksonville, 11/24/19) (vs. San Diego, 12/19/71) 55 (at Denver, 11/5/61 28 Most Two-Point Conversion Attempts, (vs. San Diego, 12/19/71) (vs. Kansas City, 10/24/65) 49 28 Season (at Oakland, 12/22/63) (2020)49 7 49 (vs. N.Y. Titans, 11/19/61) Most Points, Fourth Quarter (1994)48 (vs. Cincinnati, 10/14/90) (vs. Philadelphia, 10/24/10) (vs. Denver, 11/26/61) 48 (at N.Y. Titans, 12/10/61) 24 Most Two-Point Conversion Attempts, Opp., 48 (at Green Bay, 10/11/04) 24 (vs. N.Y. Giants, 11/26/06) Season 24 (vs. Buffalo, 11/15/09) 8 (2020)Most Points, Both Teams, Game 7 (2022)(Oakland 52. Oilers 49. @ Oakland. Most Consecutive Games Scoring 6 (1999)12/22/63) 160 (Nov. 14, 1999 - Dec. 21, 2008) 88 (Buffalo 47, Oilers 41, @ Houston, 155 (Dec. 3, 1989 - Oct. 31, 1999) FIELD GOALS 9/24/89) 121 (1977-85)Most Field Goals Attempted, Season Fewest Points, Game **TOUCHDOWNS** (21 times, last at Denver, 10/13/19) 42 (2017)40 (1969)Most Touchdowns, Season (2007)Fewest Points, Both Teams, Game 39 (1961)(Oilers 6, Pittsburgh 0, @ Houston, 38 (1996)12/4/80) 37 (1989)Fewest Touchdowns, Season (1967)Most Points, Shutout Victory, Game Most Field Goals Attempted, Game (Oilers vs. Oakland, 9/9/61) (at Houston, 10/21/07) 8 Most Touchdowns, Game 6 (five times, last @ Minnesota, (Oilers vs. N.Y. Titans, 10/14/62; Fewest Points, Shutout Victory, Game 9/27/20) Oilers vs. Cle., 12/9/90) (Oilers vs. Pittsburgh, 12/4/80) Most Field Goals Attempted, Both Teams, Most Touchdowns, Both Teams, Game Largest Margin of Victory, Game Game (Oilers 7, Oakland 7, @ Oakland, (Oilers 55. Oakland 0. @ Houston. 10 (Buffalo 7. @ Oilers 3. 12/5/65) 9/9/61) 9 (Tennessee 6, @ New England 3, 10/5/03) POINTS AFTER TOUCHDOWN Largest Margin of Defeat, Game 9 (Washington 6, @ Tennessee 3, 59 (Titans 0 at New England 59, 11/21/10) Most PATs, Season 9 (Detroit 4, @ Tennessee 5, 9/23/12) 10/18/09) 54 (Oilers 7 at Cincinnati 61, 12/17/89) 65 (1961)9 (Tennessee 3, @ Oakland 6, 11/24/13) Smallest Margin of Victory, Game 9 (Tennessee 3, @ San Francisco 6, Most PATs. Game (14 times, last Titans 31, Vikings 30, (Oilers vs. N.Y. Titans, 10/14/62) 12/17/17) 8 @ Min., 9/27/20) (four times, last vs. Cleveland, 7 12/9/90) Most Field Goals, Season Smallest Margin of Defeat, Game 36 (1998)(24 times, last Titans 15 @ New Most PATs, Both Teams, Game 35 (2017)1 Orleans 16, 9/10/23) (Oilers 7, Oakland 7, @ Oakland, 35 (2007)12/22/63) 32 (1996)**Most Points Overcome to Win Game** (1993, 2008, 2011) 29 (at Cincinnati, 9/23/79) 24 TWO-POINT CONVERSIONS (at New England, 11/12/78) Fewest Field Goals, Season 23 21 (at Atlanta, 11/23/03) 8 (2019)Most Two-Point Conversions, Season 21 (vs. N.Y. Giants, 11/26/06) 8 (1968)(2020)4 (1994)Most Points, One Half Most Field Goals, Game (vs. Cleveland, 12/9/90) (@ Houston, 10/21/07) 45 6 (@ Minnesota, 9/27/20)

### **TEAM RECORDS: SCORING**

5 (vs. Miami, 9/28/69; @Philadelphia, 12/3/00)

Most Field Goals, Both Teams, Game

9 (Tennessee 3, @ San Francisco 6, 12/17/17)

8 (Tennessee 3, @ Buffalo 5, 12/24/06)

8 (Tennessee 8, @ Houston 0, 10/21/07)

8 (Indianapolis 3, @ Tennessee 5, 10/16/17

7 (19 times, last Tennessee 6, @ Minnesota 1, 9/27/20)

## TEAM RECORDS: FIRST DOWNS

Most First Downs, Season

381 (2020) 376 (1990)

Fewest First Downs, Season

138 (1982, nine games)

199 (1976)

Most First Downs, Game

34 (vs. Cleveland, 12/9/90)

**Fewest First Downs, Game** 

4 (at Cleveland, 10/21/73) 5 (vs. Jacksonville, 12/17/06)

Most First Downs, Both Teams, Game

57 (Tennessee 21, Detroit 36, @ Tennessee, 9/23/12, OT)

56 (Tennessee 31, Houston 25, @ Ten-

nessee, 10/18/20, OT)

56 (Tennessee 32, Arizona 24, @ Tennessee, 12/15/13, OT)

56 (Houston 33, Buffalo 23, @

Houston, 9/24/89, OT)
55 (Three times, last Tennessee 28,

(Three times, last Tennessee 28, Detroit 27, @ Tennessee, 12/20/20)

Most First Downs Rushing, Season

155 (1980)

Fewest First Downs Rushing, Season

52 (1982, nine games)

62 (1971)

Most First Downs Rushing, Game

7 (three times, last @ Houston, 1/3/21)

Fewest First Downs Rushing, Game

0 (seven times, last @ Cleveland,

9/24/23)

Most First Downs Passing, Season

251 (1990)

**Fewest First Downs Passing, Season** 

81 (1982, nine games)

86 (1967)

Most First Downs Passing, Game

28 (@ Oakland, 12/19/04)

**Fewest First Downs Passing, Game** 

0 (twice, last @ Buffalo, 11/10/85)

Most First Downs By Penalty, Season

37 (2015) 36 (2020)

36 (2019) 36 (2017)

36 (2017) 36 (2013) 34 (2021)

32 (2016)

Fewest First Downs By Penalty, Season

5 (1982, nine games)

10 (1967)

Most First Downs By Penalty, Game

7 (vs. Indianapolis, 11/12/20)

7 (@ Atlanta, 9/9/90)

## TEAM RECORDS: NET YARDS GAINED

Most Yards Gained, Season

6,343 (2020) 6,288 (1961) 6,222 (1990)

Fewest Yards Gained, Season

2,373 (1982, nine games)

3,191 (1972)

Most Yards Gained, Game

607 (vs. Houston, 10/18/20, overtime) 583 (vs. Dallas, 11/10/91, overtime)

**Fewest Yards Gained, Game** 

81 (vs. Dallas, 11/24/74) 83 (at Pittsburgh, 12/9/73)

89 (vs. Oakland, 10/9/72)

94 (at Cleveland, 9/24/23)

## TEAM RECORDS: RUSHING

Most Rushing Attempts, Season

616 (1979) 605 (1978)

Fewest Rushing Attempts, Season

225 (1982, nine games)

324 (1965)

Most Rushing Attempts, Game

56 (vs. San Diego, 9/28/75) 55 (vs. Oakland, 9/9/61) Fewest Rushing Attempts, Game

7 (vs. N.Y. Giants, 12/8/85) 9 (vs. Cincinnati, 10/24/76) 10 (@ San Diego, 9/16/12)

Most Yards Gained Rushing, Season

2,690 (2020) 2,635 (1980) 2,592 (2009)

(1979)

2,571

Fewest Yards Gained Rushing, Season

799 (1982, nine games)

1,106 (1971)

Most Yards Gained Rushing, Game

332 (@ Kansas City, 10/19/08)

314 (@ Houston, 10/30/22)

305 (vs. Jacksonville, 11/1/09)

296 (vs. Kansas City, 11/27/77)

292 (@ Detroit, 11/27/08)

## TEAM RECORDS: RUSHING

Fewest Yards Gained Rushing, Game

(twice, last vs. San Diego, 12/12/65)

Highest Average Gain Rushing, Season

5.2 (2009)52 (2020)5.0 (2019)

4.7 (2006)4.6 (three times, last in 2016) Most Touchdowns Rushing, Season

26 (2020)26 (1988)

Fewest Touchdowns Rushing, Season

(1982, nine games) 5

6 (2014)6

(1976)

Most Touchdowns Rushing, Game

(vs. L.A. Chargers, 9/18/60)

## TEAM RECORDS: PASSING

Most Passes Attempted, Season

(1991)667

Fewest Passes Attempted, Season

287 (1982, nine games)

333 (1967)

Most Passes Attempted, Game

(@ Buffalo, 11/1/64 - 37 completed)

61 (vs. Oakland, 11/7/65 - 27

completed)

61 (@ Oakland, 12/19/04 — 40

completed)

Fewest Passes Attempted, Game

(vs. Cincinnati, 10/4/81) 6

Most Passes Attempted, Both Teams

(Titans 61, Oakland 37, @ Oakland, 12/19/04)

97 (Oilers 44, Denver 53, @ Houston, 12/2/62)

(Titans 42, Detroit 55, @ Tennessee, 97 9/23/12)

Most Passes Completed, Season

411 (1991)

Fewest Passes Completed, Season

144 (1967)

Most Passes Completed, Game

(vs. Dallas, 11/10/91 - overtime)

Fewest Passes Completed, Game

(vs. Cincinnati, 10/4/81)

Most Yards Gained Passing, Season

4,805 (1990)

Fewest Yards Gained Passing, Season

1,381 (1967)

Most Yards Gained Passing, Game

527 (@ Kansas City, 12/16/90)

Fewest Yards Gained Passing, Game

(@ New England, 10/18/09)

Most Times Sacked, Season

(1994)

58 (1985)

Fewest Times Sacked, Season

11 (1962)12 (2008)

Most Times Sacked, Game

(vs. Dallas, 9/29/85) 12

Most Times Sacked, Both Teams, Game

(Oilers 12, Dallas 2, @ Houston, 9/29/85)

Most Touchdowns Passing, Season

48 (1961) Fewest Touchdowns Passing, Season

(2007)

5

Most Touchdowns Passing, Game

(twice, last vs. N.Y. Titans, 10/14/62)

Most Touchdowns Passing, Both Teams, Game

11 (Oilers 5, Oakland 6, @ Oakland,

12/22/63)

Most Passes Had Intercepted, Season

48  $(1962)^*$ 

Fewest Passes Had Intercepted, Season

7 (2020)8 (2019)

9 (2003, 2008)10 (1998)

Most Passes Had Intercepted, Game

(six times, last @ Cleveland, 11/30/86)

\* Denotes League Record

## **TEAM RECORDS: PUNTING**

#### Most Punts, Season

100 (1976)(1994)96 93 (1979)

Fewest Punts, Season

(1990)34

Most Punts, Game

(three times, last @ Pittsburgh, 11 12/3/95)

Fewest Punts, Game

(five times, last vs. Cincinnati, 10/27/91)

Highest Average Distance, Punting, Season

53.1 (2022)49.7 (2017)(2015)47 4 47.2 (1998)47.1 (2019)

46.8 (2014)46.4 (2018)

45.3 (1993)45 2 (1992)

Highest Average Distance, Punting, Game

(vs. L.A. Chargers, 9/17/23) 61.2 60.5 (vs. Pittsburgh, 10/25/20)

59.2 (vs. Buffalo, 12/27/92) Highest Net Average, Punting, Season

44.6 (2017)44.0 (2022)43.1 (2019)41.7 (2018)40.8 (2014)40.3 (2015)40.1 (2020)39.8 (2021)394 (2012)

(2011)

39.4

## TEAM RECORDS: PUNT RETURNS & KICKOFF RETURNS

#### **PUNT RETURNS**

Most Punt Returns, Season

53 (2000)52 (1968)

Fewest Punt Returns, Season

(1960)

Most Punt Returns, Game

(vs. Tampa Bay, 9/12/76) 10

Most Yards, Punt Returns, Season

671 (2000)(1975)620

Fewest Yards, Punt Returns, Season

(1982, 9 games) 104

118 (1961)

Highest Average, Punt Returns, Season

15.3 (2012)15.0 (1977)

Most Touchdowns, Punt Returns, Season

(1975, 2006 and 2012)

Most Touchdowns, Punt Returns, Game (vs. Jacksonville, 12/30/12) 2

1 (19 times, last vs. Detroit, 9/23/12)

#### KICKOFF RETURNS

Most Kickoff Returns, Season

83 (1983)

Fewest Kickoff Returns, Season

23 (2018)28 (2017)30 (2019)31 (1993)32 (2011)33 (2016)

33

(2015)Most Kickoff Returns, Game

> (twice, last at Cincinnati, 12/17/89) 10

Most Yards, Kickoff Returns, Season

(2006)1,835 1,721 (1981)

Fewest Yards, Kickoff Returns, Season

589 (1993) 618 (2017)629 (2016)638 (2019)680 (2015)737 (2018)767 (2020)

Highest Average, Kickoff Returns, Season

32.0  $(2018)^*$ 26.1 (2000)26.0 (2011)25.9 (1962)

Most Touchdowns, Kickoff Returns, Season

(three times, last in 1983)

Most Touchdowns, Kickoff Returns, Game

> (18 times, last @ Indianapolis, 11/29/20)

## **TEAM RECORDS: FUMBLES**

Most Fumbles, Season

42 (1994)41 (1985)

Fewest Fumbles, Season

10 (2017)

14 (1982, nine games)

15 (2020)

(1962, 1999, 2011 and 2016) 17

Most Fumbles, Game

(@ Pittsburgh, 12/9/73)

Most Fumbles Lost, Season

25 (1994) Fewest Fumbles Lost, Season

5 (2020)6 (2018)

(1967, 2006 and 2016) 7 8 (2008, 2011 and 2017)

Most Fumbles Lost, Game

(twice, last vs. Philadelphia, 12/2/91)

Most Opponents' Fumbles Recovered, Season

28 (1977) Most Opponents' Fumbles Recovered, Game

(@ Kansas City, 10/12/69)

Fewest Opponents' Fumbles Recovered, Season

4 (2014)5 (2012)

(2016, 2018, 2021, 2022) 6

7 (2009)

8 (five times, last in 2020)

## TEAM RECORDS: BLOCKED KICKS

Most Blocked Field Goals, Season

(1961)

Most Blocked Field Goals, Game

2 (at Indianapolis, 12/1/19) 2 (at Baltimore, 12/14/97)

2 (at Cleveland, 9/13/81) 2 (vs. Denver, 11/26/61)

Most Blocked Extra Points, Season

(1975)

Most Blocked Extra Points, Game

2 (at Cincinnati, 12/23/90) 2 (vs. Miami, 11/16/75)

Most Blocked Punts, Season

(1988)

Most Blocked Punts, Game

(at Pittsburgh, 10/16/88) 2

2 (at Philadelphia, 10/2/88)

### TEAM RECORDS: PENALTIES

Fewest Penalties, Season (any)

(1982, nine games)

58 (1963)

**Fewest Penalties. 16-Game Season** 

(2018)84 (1983)

Most Penalties, Season

148 (1989)

**Fewest Penalties, Game** 

(vs. Jacksonville, 12/24/11)

0 (@ Cincinnati, 10/29/72) 0 (@ Buffalo, 11/1/64)

n (vs. Kansas City, 10/27/63)

n (vs. Oakland, 12/9/62)

Most Penalties, Game

18 (@ Jacksonville, 1/1/06)

Fewest Yards Penalized, Season (any)

(1982, nine games)

Fewest Yards Penalized, 16-Game Season

727 (2018) 773 (2007)

Most Yards Penalized, Season

1,150 (twice, last in 1988)

Most Yards Penalized, Game

(vs. Baltimore, 10/10/99)

## TEAM RECORDS: DEFENSE

### **SCORING**

Fewest Points Allowed, Season

191 (2000)199 (1967)226 (1975)

Most Points Allowed, Season

471 (2012)460 (1983)447 (1973)

Fewest Points Allowed, Game

(17 times, last vs. Jacksonville, 12/12/21)

Most Points Allowed, Game

(twice, last @ Cincinnati, 12/17/89)

Fewest Touchdowns Allowed, Season

(1967)

Most Touchdowns Allowed, Season

55 (2012)55 (2020)53 (1983)

### **FIRST DOWNS**

Fewest First Downs Allowed, Season

(1969)

Most First Downs Allowed, Season

391 (2020)(2012)358 357 (2014)356 (1985)356 (2010)

Most First Downs Allowed, Game (since 1991)

39 (@ Denver, 12/8/13) (vs. Detroit, 9/23/12) 36 34 (@ Cincinnati, 12/4/97) 33 (@ Houston, 10/1/17)

Fewest First Downs Allowed, Rushing, Season

62 (2000) Most First Downs Allowed, Rushing, Season (1972)

Fewest First Downs Allowed, Passing,

Season 89 (1976)

Most First Downs Allowed, Passing, Season

247 (2020)231 (2017)227 (2016)214 (2010)215 (2022)

Fewest First Downs Allowed, Penalty, Season

(twice, last in 1969) 13

Most First Downs Allowed, Penalty, Season

48 (1985)

#### **NET YARDS**

Fewest Yards Allowed, Season

3,375 (1968)

Most Yards Allowed, Season

(2020)6 372 6,155 (1985)

Fewest Yards Allowed, Game

(vs. Denver, 9/3/66)

Most Yards Allowed, Game

619 (@ New England, 10/18/09) 584 (@ Cincinnati, 12/17/89) 583 (vs. Detroit, OT, 9/23/12)

Fewest Total Plays Allowed, Season

(1982, nine games) 610

840 (1970)

Most Total Plays Allowed, Season

1.139 (2010)1,100 (2022)1,099 (2014)1,091 (1985)

Fewest Total Plays Allowed, Game

(vs. Denver, 9/3/66)

Most Total Plays Allowed, Game

(vs. Detroit. OT. 9/23/12)

91 (@ Kansas City, OT, 11/6/22) 91 (@ Philadelphia, 11/19/06)

(@ Denver, 12/8/13)

91 87

(@ Cleveland, 10/2/11) 86 (vs. Washington, 11/21/10)

(three times, last @ Cleveland, 85

11/30/86, OT)

92

### RUSHING

Fewest Yards Allowed, Rushing, Season 1,027 (1960)

Most Yards Allowed, Rushing, Season 2.814 (1985)

Fewest Yards Allowed, Rushing, Game

(vs. Buffalo, 11/23/97) 5 (at San Francisco, 12/7/75) 8 (vs. Jacksonville, 12/12/21) 8 (at Boston, 11/25/60)

Most Yards Allowed, Rushing, Game

(@ Dallas Texans, 10/1/61) 398 302 (vs. Kansas City, 10/24/65)

Fewest Touchdowns Allowed, Rushing, Season

(1996 and 2017) 5

Most Touchdowns Allowed, Rushing, Season

27 (1984)

Fewest Attempts Allowed, Rushing, Season

298 (1982, nine games) 356 (2016)

362 (1962)

Most Attempts Allowed, Rushing, Season (1984)596

Fewest Attempts Allowed, Rushing, Game

(vs. Jacksonville, 12/12/21) 8 (vs. Denver, 12/11/16) 10 (@ Indianapolis, 12/30/07) 11 (vs. Miami, 10/1/89)

Most Attempts Allowed, Rushing, Game

(@ Dallas Texans, 10/1/61)

### **TEAM RECORDS: DEFENSE**

### **PASSING**

Fewest Net Yards Allowed, Passing, Season 1,671 (1968)

#### Most Net Yards Allowed, Passing, Season

4,671 (2022) 4,439 (2020) 4,307 (2016) 4,139 (2009) 4,169 (2021)

#### Fewest Net Yards Allowed, Passing, Game

-52 (vs. Cincinnati, 10/31/71) -16 (vs. Chicago, 11/6/77)

#### Most Net Yards Allowed, Passing, Game

442 (vs. Detroit, OT, 9/23/12) 433 (vs. Kansas City, 11/10/19) 426 (@ New England, 10/18/09) 425 (@ Indianapolis, 12/5/04) 422 (@ Kansas City, OT, 11/6/22) 407 (@ Oakland, 12/22/63) 405 (vs. Buffalo, 10/11/64)

## Fewest Touchdowns Allowed, Passing, Season

10 (1967, 2000)

#### Most Touchdowns Allowed, Passing, Season

36 (2020) 35 (1966)

#### Fewest Attempts Allowed, Passing, Season

284 (1982, nine games) 324 (1972)

### Most Attempts Allowed, Passing, Season

671 (2022) 635 (2016) 630 (2020) 628 (2021) 625 (2010) 605 (2017) 604 (2009) 598 (2019)

#### Fewest Attempts Allowed, Passing, Game

11 (@ Pittsburgh, 9/11/05)

#### Most Attempts Allowed, Passing, Game

68 (@ Kansas City, OT, 11/6/22) 61 (@ Cleveland, 10/2/11) 59 (@ Denver, 12/8/13) 57 (@ Pittsburgh, 12/19/93)

#### Fewest Completions Allowed, Season

158 (1968)

#### Most Completions Allowed, Season

439 (2022)423 (2020)410 (2010)404 (2009)395 (2021)388 (2016)386 (2019)374 (2012)

#### **Fewest Completions Allowed, Game**

2 (vs. Denver, 9/3/66)

#### Most Completions Allowed, Game

43 (@ Kansas City, OT, 11/6/22) 43 (vs. Detroit, OT, 9/23/12) 40 (@ Cleveland, 10/2/11) 39 (@ Denver, 12/8/13) 38 (@ New England, 10/18/09) 37 (@ Indianapolis, 11/3/02) 36 (six times, last vs. Chicago, 11/8/20)

#### **SACKS**

#### Most Sacks, Season

55 (2000) 54 (1999) 52 (1993) 51 (1979)

#### Fewest Sacks, Season

19 (2020) 21 (1966)

#### Most Sacks, Game

9 vs. N.Y. Titans, 10/14/62
9 vs. Cincinnati, 10/31/71
8 at Arizona, 12/10/17
8 at Indianapolis, 11/26/17
8 at San Diego, 10/17/76
8 at Buffalo, 11/10/85
8 at Cincinnati, 9/12/82

#### INTERCEPTIONS

#### Most Interceptions, Season

36 (1963)

#### **Fewest Interceptions, Season**

3 (1982, nine games)\* 6 (1972)

### Most Interceptions, Game

6 (six times, last vs. Atlanta, 12/5/93)

#### Most Interceptions, Both Teams, Game

13 (Oilers 5, Denver 8, @ Houston, 12/2/62)

#### Most Yards Returning Interceptions, Season

676 (1962)

#### Most Yards Returning Interceptions, Game

245 (@ N.Y. Jets, 10/15/67)

#### Most TDs, Returning Interceptions, Season

7 (1967)

#### Most TDs, Returning Interceptions, Game

(vs. San Diego, 12/19/71)

#### **PUNT RETURNS**

#### **Fewest Opponent Punt Returns, Season**

20 (2020) 20 (1961) 22 (2021) 23 (1990)

### Most Opponent Punt Returns, Season

64 (1979)

60 (twice, last in 1976)

#### Fewest Yards Allowed, Punt Returns, Season

144 (2005) 160 (2000) 171 (2020) 186 (1990)

#### Most Yards Allowed, Punt Returns, Season

748 (1979) 668 (1976)

## Lowest Average Allowed, Punt Returns, Season

4.5 (2005) 5.3 (1969)

## Highest Average Allowed, Punt Returns, Season

13.9 (2002) 13.6 (1961)

## Most Touchdowns Allowed, Punt Returns, Season

3 (2002) 2 (1962, 1965 and 2016)

## **KICKOFF RETURNS**

#### Fewest Opponent Kickoff Returns, Season

21 (2016) 22 (2015) 25 (2018) 26 (1982, nine games) 30 (2011) 31 (2014)

## 32 (1970, 1986, 2017, 2022)

Most Opponent Kickoff Returns, Season 81 (2003) 78 (1995, 1996)

76 (1999, 2000) 74 (2002)

71 (1990, 1997, 2009)

# Fewest Yards Allowed, Kickoff Returns, Season

462 (2016) 564 (1982, nine games) 599 (2015) 648 (2022) 680 (2011) 695 (1986)

#### Most Yards Allowed, Kickoff Returns, Season

1,714 (2009) 1,675 (1996) 1,596 (1999) 1,587 (2000) 1,528 (1997)

#### Lowest Average Allowed, Kickoff Returns, Season

15.7 (1992)

## **TEAM RECORDS: DEFENSE**

Highest Average Allowed, Kickoff Returns, Season 27.8 (2018)

27.6 (2014) 27.2 (2015) 26.1 (2012) 25.0 (2008) 24.9 (1985, 2001)

Most Touchdowns Allowed, Kickoff Returns, Season

2 (1966, 1999)

## **PUNTING**

Most Punts Forced, Season

105 (2000) 96 (1976) **Fewest Punts Forced, Season** 

38 (1982, 9 games) 45 (2020) 56 (1964, 1989)

Most Punts Forced, Game

11 (five times, last vs. Pittsburgh, 11/6/94)

**Fewest Punts Forced, Game** 

5 times (11/12/78 at New England;
 11/5/95 at Cleveland; 12/5/04 at
 Indianapolis; 9/26/10 at N.Y. Giants;
 12/27/20 at Green Bay)

Lowest Punting Average Allowed (Gross), Season

37.1 (1960)

\* Denotes League Record

## **ALL-TIME TWO-POINT CONVERSIONS**

### **TITANS**

1994 Oilers: 4-7		Run 0-0, Pass 4-7
9/4/94 vs. Ind	Bucky Richardson to Reggie Bro	
	Bucky Richardson to Haywood J	
10/13/94 vs. Cle	Billy Joe Tolliver to Haywood Jef	
12/11/94 vs. Sea	Billy Joe Tolliver to Haywood Jef	
	Billy Joe Tolliver to Todd McNair	NG
12/18/94 vs. KC	Billy Joe Tolliver to Webster Slau	ighter NG
12/24/94 vs. NYJ	Bucky Richardson to Haywood J	leffries Good
	,	
1995 Oilers: 2-5		Run 2-3, Pass 0-2
10/8/95 vs. Min	Rodney Thomas run	Good
10/22/95 vs. Chi	Chris Chandler run	Good
11/12/95 vs. Cin	Will Furrer to Haywood Jeffires	NG
11/19/95 vs. KC	Rich Camarillo to Bruce Matthew	vs NG
12/24/95 vs. Buf	Rodney Thomas run	NG
1996 Oilers: 0-0		No Attempts
None		
1997 Oilers: 2-4		Run 1-3, Pass 1-1
8/31/97 vs. Oak	Eddie George Run	Good
9/28/97 vs. Pitt	Steve McNair to Frank Wycheck	
11/16/97 vs. Jax	Rodney Thomas run	NG
12/14/97 vs. Bal	Steve McNair run	NG
1998 Oilers: 1-4		Pass 0-0, Run 1-4
9/27/98 vs. Jax	Eddie George run	NG
10/11/98 vs. Bal	Eddie George run	NG
11/29/98 vs. Sea	Eddie George run	NG
12/20/98 vs. GB	Eddie George run	Good
1999 Titans: 1-3		Pass 1-1, Run 0-2
10/3/99 vs. SF	Eddie George run	NG
11/28/99 vs. Cle	Frank Wycheck run	NG
12/5/99 vs. Bal	Steve McNair to Jackie Harris	Good
2000 Titans: 0-0		No Attempts
None		
0004 774 6 6		D 04 D 00
2001 Titans: 3-4		Pass 3-4, Run 0-0
10/14/01 vs. TB	Steve McNair to Kevin Dyson	Good

10/21/01 vs. Det 12/16/01 vs. GB	Steve McNair to Drew Bennett Steve McNair to Kevin Dyson Steve McNair to Derrick Mason	Good NG Good
2002 Titans: 2-6		Pass 0-2, Run 2-4
9/8/02 vs. Phi	Steve McNair run	NG
0,0,0=101111	Eddie George run	Good
9/29/02 vs. Oak	Steve McNair to Derrick Mason	NG
	Steve McNair to Frank Wycheck	NG
	Eddie George Run	NG
12/1/02 vs. NYG	Steve McNair run	Good
2003 Titans: 3-4		Pass 1-2, Run 2-2
10/5/03 vs. NE	Steve McNair to Tyrone Calico	Good
12/7/03 vs. Ind	Steve McNair Run	Good
	Steve McNair to Derrick Mason	NG
12/14/03 vs. Buf	Robert Holcombe run	Good
2004 Titans: 1-2		Pass 0-1, Run 1-1
9/26/04 vs. Jax	Steve McNair to Derrick Mason	NG
11/21/04 vs. Jax	Steve McNair run	Good
2005 Titans: 0-1		Pass 0-1, Run 0-0
10/30/05 vs. Oak	Steve McNair to Chris Brown	NG
2006 Titans: 3-3		Run 2-2, Pass 1-1
9/10/06 vs. NYJ	Travis Henry run	Good
	Kerry Collins pass to Drew Benn	ett Good
10/1/06 vs. Dal	Vince Young run	Good
2007 Titans: 0-0		No Attempts
None		
2008 Titans: 1-1		Run 0-0, Pass 1-1
10/27/08 vs. Ind	Kerry Collins pass to Ahmard Ha	II Good
2009 Titans: 1-2		Run 1-1, Pass 0-1
10/4/09 at Jax	Kerry Collins pass to Nate Wash	ington NG
	Chris Johnson run	Good

## **ALL-TIME TWO-POINT CONVERSIONS**

## **TITANS**

2010 Titans: 1-2	Run 0-0. F	Pass 1-2	2018 Titans: 0-1	Run 0-0.	Pass 0-1
9/19/10 vs. Pit	Kerry Collins pass to Kenny Britt	Good	10/21/18 at LAC	Marcus Mariota pass to Taywan Taylor	NG
10/31/10 at SD	Vince Young pass incomplete to Chris Johnson	on NG			
			2019 Titans: 1-2	Run 1-1,	Pass 0-1
2011 Titans: 0-0	No A	ttempts	11/3/19 at Car	Ryan Tannehill pass to Adam Humphries	NG
None			11/10/19 vs. KC	Ryan Tannehill run	Good
2012 Titans: 1-1	Run 0-0, F	Pass 1-1	2020 Titans: 4-7	Run 3-4,	Pass 1-3
11/4/12 vs. Chi	Matt Hasselbeck pass to Kenny Britt	Good	9/27/20 at Min	Ryan Tannehill pass to Jonnu Smith	NG
117-712 13. 0111	Watt Haddelbeak padd to Refin y Britt	Oood	10/18/20 vs. Hou	Ryan Tannehill pass to Nick Westbrook-Ikhir	
2013 Titans: 0-0	No A	ttempts	11/1/20 at Cin	Brett Kern pass intercepted by Josh Bynes	NG
None	-		11/22/20 at Bal	Ryan Tannehill run	Good
			12/6/20 vs. Cle	Derrick Henry run	NG
2014 Titans: 0-1	Run 0-1, F	Pass 0-0		Ryan Tannehill run	Good
10/26/14 vs.Hou	Leon Washington run	NG	12/20/20 vs. Det	Derrick Henry run	Good
2015 Titans: 3-5	Run 0-1, F		2021 Titans: 2-2	Run 1-1,	
9/27/15 vs. Ind	Jalston Fowler run	NG	9/26/21 vs. Ind	Derrick Henry run	Good
11/8/15 at NO	Marcus Mariota pass to Delanie Walker	Good	10/3/21 at NYJ	Ryan Tannehill pass to MyCole Pruitt	Good
11/29/15 vs. Oak	Marcus Mariota pass to Dorial Green-Beckha		2022 Titans: 1-1	Run 0-0.	Dags 4 4
12/13/15 at N. f. Jet 12/27/15 vs. Hou	s Marcus Mariota pass to Dexter McCluster Zach Mettenberger pass to Anthony Fasano	Good NG	12/11/22 vs. Jax	Ryan Tannehill pass to Chiq Okonkwo	Good
12/2//13 VS. HOU	Zacri Metteriberger pass to Anthony Pasario	NG	12/11/22 VS. Jax	Ryan Tanneniii pass to Chig Okonkwo	Good
2016 Titans: 0-5	Run 0-0, F	Pass 0-5	2023 Titans: 0-0	No A	ttempts
9/11/16 vs. Min	Marcus Mariota pass to DeMarco Murray	NG			
9/18/16 at Det	Marcus Mariota sacked	NG			
10/23/16 vs. Ind	Aborted play, Brett Kern pass to Ryan Succo		Titans Overall Two	o-Point Statistics: 37-73 (50.7%)	
11/13/16 vs. GB	Marcus Mariota pass to Rishard Matthews	NG			
12/18/16 at KC	Marcus Mariota pass incomplete	NG			
2017 Titans: 0-0	Run 0-0, F	Pass 0-0			
None					
			I		

## **OPPONENTS**

1994 Opponents:	2-2	Run 2-2. Pass	0-0	2000 Opponents:	0-0	No Attempts
10/13/94 vs. Cle	Tom Tupa Run	G	Good	None		•
12/4/94 vs. Ari	Ronald Moore Run	G	Good			
				2001 Opponents:	1-2	Run 1-1, Pass 0-1
1995 Opponents:	0-2	Run 0-0, Pass	0-2	10/7/01 vs. Bal	Elvis Grbac to Brandon Stokley	NG
11/26/95 vs. Den	John Elway to Shannon Sharpe		NG	12/2/01 vs. Cle	Jamel White run	Good
12/17/95 vs. NYJ	Boomer Esiason to Fred Baxter		NG			
				2002 Opponents:	3-4	Run 0-0, Pass 3-4
1996 Opponents:	1-3	Run 1-1, Pass	0-2	11/3/02 vs. Ind	Peyton Manning to Marvin Harris	on Good
9/15/96 vs. Bal	Vinny Testaverde pass		NG	11/17/02 vs. Pit	Kordell Stewart to Dan Kreider	Good
11/10/96 at NO	Michael Haynes run	-	Good		Antwaan Randle El to Hines War	
10/13/96 at Atl	Bobby Hebert pass to Roell Pres	ton	NG	12/1/02 vs. NYG	Kerry Collins to Jeremy Shockey	NG
1997 Opponents:		Run 0-0, Pass		2003 Opponents:		Run 0-0, Pass 0-1
10/5/97 vs. Sea	Rick Tuten (kicking form.) bad sn	ap, inc. pass	NG	12/14/03 vs. Buf	Drew Bledsoe to Bernard Shaw	NG
4000 0	1.5				4.0	
1998 Opponents:		Run 0-0, Pass		2004 Opponents:		Run 0-0, Pass 1-2
11/1/98 vs. Pit	Kordell Stewart to Charles Johns		Good	9/26/04 vs. Jax	Byron Leftwich to Reggie William	
	Mike Tomczak to Charles Johnson		Good	1/2/05 vs. Det	Joey Harrington to Roy Williams	NG
44/0/00 TD	Mike Tomczak to Will Blackwell	G	Bood	0005 0	0.0	D 0 0 D 0 0
11/8/98 vs. TB	Trent Dilfer to Bert Emanuel	1	NG	2005 Opponents: 10/11/05 vs. Hou		Run 0-0, Pass 2-2
12/26/98 vs. Min	Randall Cunningham to Randy M	loss G	Good	11/27/05 vs. Hou	David Carr to Corey Bradford	Good
1999 Opponents:	4-6	Run 0-1, Pass	1-5	11/2//05 VS. SF	Ken Dorsey to Terry Jackson	Good
9/12/99 vs. Cin	Jeff Blake to Willie Jackson		Good	2006 Opponents:	1_2	Run 0-0. Pass 1-2
3/12/33 VS. CIII	Ki-Jana Carter run	G	NG	10/22/06 at Was	Mark Brunell to Santana Moss	Good
	Jeff Blake to Brian Milne	G	Good	10/22/06 at was	Sage Rosenfels to Andre Johnso	
9/19/99 vs. Cle	Tim Couch Pass incomplete	O	NG	10/25/00 VS. 110u	Cage Noscilleis to Allale Jolliso	110
10/17/99 vs. NO	B.J. Tolliver to Brett Bech	G	Good	2007 Opponents:	1-1	Run 0-0, Pass 1-1
1/2/00 vs. Pit	Mike Tomczak to Hines Ward		Good	10/21/07 at Hou	Sage Rosenfels to Andre Davis	Good
	Simozak to Filinos Ward	O			Eagle : 1000111010 to / 111410 David	2004

## **ALL-TIME TWO-POINT CONVERSIONS**

## **OPPONENTS**

2008 Opponents:	0-1	Run 0-1, Pass 0-0	2019 Opponents:	2-4 R	un 0-0, Pass 2-4
9/21/08 vs. Hou	Aborted kick, Matt Turk run	NG	10/27/19 vs. TB	Jameis Winston pass incomplete	NG
				Jameis Winston pass to Chris Godw	rin Good
2009 Opponents:		Run 1-1, Pass 0-0	11/24/19 vs. Jax	Nick Foles pass to DJ Chark	Good
9/20/09 vs. Mia	Ricky Williams run	Good		Nick Foles pass incomplete	NG
2010 Opponents:		Run 0-2, Pass 0-0	2020 Opponents:		un 0-2, Pass 1-6
10/31/10 at SD	Aborted kick, Kris Brown run	NG	9/27/20 at Min	Kirk Cousins pass to Adam Thielen	NG
11/14/10 at Mia	Ronnie Brown run	NG	10/13/20 vs. Buf	Josh Allen pass to Cole Beasley	NG
			10/18/20 vs. Hou	Deshaun Watson pass to Randall C	obb NG
2011 Opponents:		Run 0-2, Pass 0-0	11/22/20 at Bal	Lamar Jackson pass to J.K. Dobbins	Good Good
12/11/11 vs. NO	Pierre Thomas run	NG	11/29/20 at Ind	Jacoby Brissett run	NG
1/1/12 at Hou	Snap over Jake Delhomme's hea	ad, rec. by Ten. NG		Philip Rivers pass to Zach Pascal	NG
			12/27/20 at GB	Aaron Jones run	NG
2012 Opponents:		Run 0-0, Pass 1-2	1/3/21 at Hou	Deshaun Watson pass to Chad Han	sen NG
9/23/12 vs. Det	Matthew Stafford pass to Nate B				
12/30/12 vs. Jax	Chad Henne pass incomplete	NG	2021 Opponents:		<u>un 0-0, Pass 2-4</u>
			10/10/21 at Jax	Trevor Lawrence pass to Jamal Agn	
2013 Opponents:		Run 1-1, Pass 0-0	10/18/21 vs Buf	Dawson Knox pass to Josh Allen	Good
9/15/13 at Hou	Arian Foster run	Good	11/14/21 vs NO	Trevor Siemian pass to Mark Ingram	
			1/9/22 at Hou	Davis Mills pass to Danny Amendola	a Good
2014 Opponents:		Run 0-0, Pass 0-0			
12/14/14 vs. NYJ	Geno Smith pass incomplete	NG	2022 Opponents:		un 1-2, Pass 2-5
			9/11/22 vs NYG	Jamie Gillan run	NG
2015 Opponents:		Run 0-0, Pass 0-1		Daniel Jones pass to Saquon Barkle	
12/6/15 vs. Jax	Blake Bortles pass incomplete	NG	9/25/22 vs LV	Derek Carr pass to Darren Waller	NG
			11/6/22 at KC	Patrick Mahomes run	Good
2016 Opponents:		Run 1-2, Pass 0-1	11/17/22 at KC	Aaron Rodgers pass to Aaron Jones	
10/16/16 vs. Cle	Cody Kessler pass incomplete	NG	12/11/22 vs. Jax	Trevor Lawrence pass to Christian k	
10/27/16 vs. Jax	Blake Bortles run	Good	12/24/22 vs. Hou	Davis Mills pass to Amari Rodgers	NG
11/13/16 vs. GB	James Starks run	NG		_	
			2023 Opponents:		un 0-0, Pass 1-1
2017 Opponents:		Run 0-0, Pass 0-2	9/17/23 vs LAC	Justin Herbert pass to Trey Pipkins	II Good
9/17/17 at Jax	Blake Bortles pass incomplete	NG			
9/24/17 vs. Sea	Russell Wilson pass incomplete	NG	Opponents Overa	II Statistics: 33-73 (45.2%)	
2018 Opponents:	0-0	No Attempts			
None					
			1		

## **ALL-TIME SHUTOUTS**

ALL-TIME DEFENS	ALL-TIME DEFENSIVE SHUTOUTS				
Date	Opponent	Score			
9/9/61	Oakland	55-0			
9/10/66	Oakland	31-0			
10/16/66	New York	24-0			
10/13/68	at Boston	16-0			
9/21/75	at New England	7-0			
9/12/76	Tampa Bay	20-0			
9/18/77	NY Jets	20-0			
11/6/77	Chicago	47-0			
12/4/80	Pittsburgh	6-0			
10/22/89	Pittsburgh	27-0			
9/27/92	San Diego	27-0			
9/12/93	Kansas City	30-0			
1/2/94	NY Jets	24-0			
12/17/00	at Cleveland	24-0			
12/25/00	Dallas	31-0			
12/16/18	at NY Giants	17-0			
12/12/21	Jacksonville	20-0			

ALL-TIME OPPONENT SHUTOUTS			
Date	Opponent	Score	
12/4/60	at Dallas	0-24	
12/1/63	at San Diego	0-27	
10/12/69	at Kansas City	0-24	
11/2/69	at Boston	0-24	
11/1/70	at St. Louis	0-44	
9/19/71	at Cleveland	0-31	
10/9/72	Oakland	0-34	
11/5/72	at Cleveland	0-20	
11/25/73	New England	0-32	
11/24/74	Dallas	0-10	
12/11/76	Pittsburgh	0-21	
9/22/85	at Pittsburgh	0-20	
11/10/85	at Buffalo	0-20	
12/7/86	at San Diego	0-27	
11/26/89	at Kansas City	0-34	
11/7/99	at Miami	0-17	
12/28/08	at Indianapolis	0-23	
10/18/09	at New England	0-59	
11/28/10	at Houston	0-20	
10/14/18	Baltimore	0-21	
10/13/19	at Denver	0-16	

### **GAME-WINNING FIELD GOALS**

The franchise has totaled 54 game-winning field goals since 1960, including three playoff game winners. **Rob Bironas** leads the franchise with 11 game-winning field goals, followed by the 10 by former Oiler/Titan **AI Del Greco** (1991-00). Bironas' 60-yard field goal vs. Indianapolis (12/3/06) ranks as the longest game-winning field goal in franchise history. A game-winning field goal is defined as one that was the final score of the game and gave the kicker's team the lead at any time in the fourth quarter or overtime.

Date	Onn	Kicker	Length	Final Score
10/24/65	Opp. Kansas City	Spikes	<u>engm</u>	38-36
10/24/65	at Buffalo	Blanda	8	19-17
10/26/69	Denver	Gerela	22	24-21
12/1/74	at Pittsburgh	Butler	34	13-10
9/17/78	San Francisco	Fritsch	19	20-19
10/1/78	at Cleveland	Fritsch	19	16-13
9/23/79	at Cincinnati	Fritsch	29	30-27*
10/28/79	N.Y. Jets	Fritsch	35	27-24*
9/28/80	at Cincinnati	Fritsch	29	13-10
12/2/84	Pittsburgh	Cooper	30	23-20*
11/3/85	Kansas City	Zendejas	38	23-20
11/24/85	San Diego	Zendejas	51	37-35
1/3/88	Seattle	Zendejas	42	23-20*
9/4/88	at Indianapolis	Zendejas	35	17-14*
11/13/89	Cincinnati	Zendejas	28	26-24
11/10/91	Dallas	Del Greco	23	26-23*
9/20/92	Kansas City	Del Greco	39	23-20*
12/12/93	Cleveland	Del Greco	25	19-17
10/6/96	at Cincinnati	Del Greco	49	30-27*
8/31/97	Oakland	Del Greco	33	24-21*
12/13/98	at Jacksonville	Del Greco	41	16-13
9/12/99	Cincinnati	Del Greco	33	36-35
9/10/00	Kansas City	Del Greco	36	17-14*
11/5/00	Pittsburgh	Del Greco	29	9-7
12/3/00	at Philadelphia	Del Greco	50	15-13
10/14/01	Tampa Bay	Nedney	49	31-28*
10/21/01	at Detroit	Nedney	46	27-24
12/22/01	at Oakland	Nedney	21	13-10
12/01/02	at N.Y. Giants	Nedney	38	32-29*
1/11/03	Pittsburgh	Nedney	26	34-31*
1/3/04	at Baltimore	Anderson	46	20-17
12/11/05	Houston	Bironas	21	13-10

Date	Орр.	Kicker	Length	Final Score
10/15/06	at Washington	Bironas	30	25-22
11/26/06	N.Y. Giants	Bironas	49	24-21
12/3/06	Indianapolis	Bironas	60	20-17
12/24/06	at Buffalo	Bironas	30	30-29
10/21/07	at Houston	Bironas	29	38-36
11/2/08	Green Bay	Bironas	41	19-16*
11/23/09	at Houston	Bironas	53	20-17
12/20/09	Miami	Bironas	46	27-24*
9/23/12	Detroit	Bironas	26	44-41*
10/11/12	Pittsburgh	Bironas	40	26-23
1218/16	at Kansas City	Succop	53	19-17
10/22/17	at Cleveland	Succop	47	12-9*
9/16/18	Houston	Succop	31	20-17
9/23/18	at Jacksonville	Succop	28	9-6
9/14/20	at Denver	Gostkowski	25	16-14
9/20/20	Jacksonville	Gostkowski	49	33-30
9/27/20	at Minnesota	Gostkowski	55	31-30
1/3/21	at Houston	Sloman	37	41-38
9/19/21	at Seattle	Bullock	36	33-30*
10/31/21	at Indianapolis	Bullock	44	34-31*
12/23/21	San Francisco	Bullock	44	20-17
9/17/23	L.A. Chargers	Folk	41	27-24*

<sup>\*</sup>Overtime games Playoff games in **bold** 

## ALL-TIME RETURN TOUCHDOWNS

Result

W, 31-12

W, 30-13

L, 38-41

W, 25-16

W, 30-7

W, 35-6

L, 25-34

Opp

Hou

@ Pit

Was

Buf

Oak

@ Cin

@ Buf \*

#### 98 Darryll Lewis 10/22/1995 @ Chi L, 32-35 97 Jordan Babineaux 10/2/2011 W, 31-13 @ Cle 95 Willie Alexander 9/25/1977 @ GB W, 16-10 95 Pete Jaquess 9/19/1964 W, 42-28 Oak 90 Mark Johnston 10/27/1963 KC W, 28-7 87 Perry Phenix L, 23-24 11/12/2000 Bal Michael Griffin 83 12/21/2008 Pit W, 31-14 83 Adam Jones 12/17/2006 Jax W, 24-17 W, 27-21 81 Samari Rolle 10/30/2000 @ Was 79 Zach Brown 12/30/2012 Jax W. 38-20 76 Andrew Adams 10/23/2022 Ind W, 19-10 76 W, 20-13 Vincent Fuller 10/7/2007 Atl 75 Vernon Perry 1/6/1980 @ Pit \* L, 13-27 W, 40-10 73 Eugene Seale 10/4/1987 @ Den @ Mia 66 Ken Houston 9/14/1968 W, 24-10 62 Blaine Bishop 11/5/1995 @ Cle W, 37-10 62 Miller Farr W, 27-6 11/26/1967 ΝE W. 24-17 61 Chris Hope 12/17/2006 Jax 61 Vincent Fuller 9/24/2007 @ NO W, 31-14

9/28/2003

1/3/1993

9/8/1991

12/7/1968

10/30/2005

12/22/2018

INTERCEPTION RETURN TOUCHDOWNS

Date

9/21/2008

Yards

99

60

58

56

52

52

52

Player

Cortland Finnegan

Rocky Boiman

Malcolm Butler

Lamar Lathon

Reynaldo Hill

Miller Farr

Bubba McDowell

Yards	Player	Date	Орр	Result
51	Andre Dyson	10/12/2003	Hou	W, 38-17
51	Ken Houston	10/5/1969	Buf	W, 28-14
51	Miller Farr	10/15/1967	@ NYJ	T, 28-28
51	Zeke Moore	10/20/1969	@ NYJ	L, 17-26
49	Eddie Robinson	11/12/1995	Cin	L, 25-32
49	Colin McCarthy	11/11/2012	@ Mia	W, 37-3
48	Ken Houston	10/31/1971	Cin	W, 10-6
47	Darryll Lewis	9/19/1993	@ SD	L, 17-18
47	Darryll Lewis	11/2/1997	Jax	L, 24-30
45	Benny Nelson	9/19/1964	Oak	W, 42-28
45	Vincent Fuller	12/13/2009	STL	W, 47-7
44	Steve Brown	9/4/1988	@ Ind	W, 17-14
43	Ken Houston	10/15/1967	@ NYJ	T, 28-28
42	Donald Mitchell	10/17/1999	@ NO	W, 24-21
41	Cortland Finnegan	10/24/2010	Phi	W, 37-19
40	Will Witherspoon	12/9/2012	@ Ind	L, 23-27
40	Larry Carwell	11/17/1968	Den	W, 38-17
40	Miller Farr	12/7/1968	Buf	W, 35-6
39	Denard Walker	10/26/1997	@ Ari	W, 41-14
39	Cortland Finnegan	11/8/2009	@ SF	W, 34-27
39	Miller Farr	10/1/1967	Den	W, 10-6
38	Malcolm Butler	9/8/2019	@ Cle	W, 43-13
38	Bo Orlando	12/19/1993	@ Pit	W, 26-17
37	Lamont Thompson	9/11/2004	@ Mia	W, 17-7
36	Cris Dishman	12/4/1994	Ari	L, 12-30
36	Darryll Lewis	9/29/1996	@ Pit	L, 16-30
36	Domingo Bryant	12/18/1988	@ Cle	L, 23-28
35	Ken Houston	12/19/1971	SD	W, 49-33

## **ALL-TIME RETURN TOUCHDOWNS**

Yards	Player	Date	Орр	Result	Yards	Player	Date	Opp	Result
34	J.C. Wilson	9/30/1979	Cle	W, 31-10	34	Gregg Bingham	11/6/1977	Chi	W, 47-0
33	Darryll Lewis	10/20/1991	@ Mia	W, 17-13	32	Keith Bulluck	10/19/2003	@ Car	W, 37-17
32	Peter Sirmon	12/22/2002	@ Jax	W, 28-10	30	Kevin Byard	10/10/2021	@ Jax	W, 37-19
31	Roderick Hood	11/15/2009	Buf	W, 41-17	30	Henry Ford	12/25/2000	Dal	W, 31-0
31	Gene Babb	11/11/1962	@ Oak	W, 28-20	27	Marcus Robertson	11/23/1997	Buf	W, 31-14
30	Zach Brown	12/30/2012	Jax	W, 38-20	27	Antwan Odom	11/20/2005	Jax	L, 28-31
30	Richard Johnson	10/14/1990	Cin	W, 48-17	27	Johnny Peacock	12/6/1969	NYJ	L, 26-34
30	Ken Houston	12/23/1967	@ Mia	W, 41-10	25	Antwan Odom	9/25/2005	@ STL	L, 27-31
29	Ken Houston	12/19/1971	SD	W, 49-33	25	Keith Bostic	11/25/1984	@ Cle	L, 10-27
28	Don Floyd	12/2/1962	Den	W, 34-17	20	Jesse Baker	10/14/1979	@ Bal	W, 28-16
27	Lonnie Marts	11/1/1998	@ Pit	W, 41-31	19	Garland Boyette	11/28/1971	Cle	L, 24-37
26	Coty Sensabaugh	9/13/2015	@ TB	W, 42-14	19	Cris Dishman	10/6/1991	Den	W, 42-14
26	Vincent Fuller	11/15/2009	Buf	W, 41-17	19	Mike Dumas	9/1/1991	Oak	W, 47-17
26	Bubba McDowell	12/7/1992	Chi	W, 24-7	16	Keith Bulluck	11/19/2006	@ Phi	W, 31-13
25	Bob Atkins	12/19/1971	SD	W, 49-33	15	Johnny Meads	9/6/1992	Pit	L, 24-29
24	Kevin Byard	11/7/2021	@LAR	W, 28-16	14	Jevon Kearse	1/2/2000	@ Pit	W, 47-36
24	Randall Godfrey	10/22/2000	@ Bal	W, 14-6	14	Bobby Myers	9/9/2001	Mia	L, 23-31
24	Rich Coady	12/16/2002	NE	W, 24-7	12	Doug Cline	11/12/1961	NE	W, 27-15
23	Jim Norton	10/22/1967	@ KC	W, 24-19	12	Joe Bowden	10/18/1998	Cin	W, 44-14
23	Marqueston Huff	12/7/2014	NYG	L, 7-36	10	William Fuller	11/26/1992	@ Det	W, 24-21
23	Alterraun Verner	9/15/2013	@ Hou	L, 24-30	8#	Mike Munchak	9/14/1986	Cle	L, 20-23
22	Ken Houston	12/15/1968	NE	W, 45-17	8	Ray Childress	11/1/1992	@ Pit	L, 20-21
22	Zeke Moore	11/3/1974	@ NYJ	W, 27-22	7	Doug Cline	9/10/1966	Oak	W, 31-0
22	Steve Jackson	10/17/1993	@ NE	W, 28-14	5	Greg Stemrick	10/9/1977	Pit	W, 27-10
22	Jayon Brown	12/30/2018	Ind	L, 17-33	4	Wesley Woodyard	12/24/2017	LAR	L, 23-27
21	Brad Kassell	9/18/2005	Bal	W, 25-10	3#	MyCole Pruitt	12/6/2020	Cle	L, 35-41
20	Chuck Cecil	10/8/1995	@ Min	L, 17-23	3	Wesley Woodyard	12/6/2015	Jax	W, 42-39
17	Ken Houston	12/12/1971	@ Buf	W, 20-14	0#	Treylon Burks	11/27/2022	Cin	L, 16-20
17	Johnny Baker	9/27/1964	@ Den	W, 38-17	0#	Anthony Firkser	11/21/2021	Hou	L, 13-22
16	Andre Dyson	9/22/2002	Cle	L, 28-31	0	DaQuan Jones	1/1/2017	Hou	W, 24-17
15	Fred Glick	9/14/1963	Den	W, 20-14	0	Karl Klug	9/29/2013	NYJ	W, 38-13
15	Dave Ball	11/27/2008	@ Det	W, 47-10	0#	Erron Kinney	12/28/2003	TB	W, 33-13
11	Andre Dyson	11/9/2003	Mia	W, 31-7	0	Michael Roan	11/15/1998	Pit	W, 23-14
9	Logan Ryan	1/4/20	@ NE*	W, 20-14	0	Ray Childress	12/5/1993	Atl	W, 33-17
8	Keith Bulluck	12/25/2000	Dal	W, 31-0	0	Jeff Donaldson	9/21/1986	@ KC	L, 13-27
2	Elijah Molden	10/31/2021	@ Ind	W, 34-31	0	Mike Reinfeldt	9/19/1982	Sea	W, 23-21
1	Joe Bowden	11/8/1998	@ TB	W, 31-22	0	Doug Cline	11/26/1961	Den	W, 45-14
					1				

<sup>\*</sup> Postseason

## **FUMBLE RETURN TOUCHDOWNS**

Yards	Player	Date	Орр	Result
96	C.L. Whittington	10/3/1976	@ NO	W, 31-26
93	Robert Lyles	10/19/1986	@ Cin	L, 28-31
92	Cortland Finnegan	12/17/2006	Jax	W, 24-17
83	Denard Walker	1/2/2000	@ Pit	W, 47-36
80	Marcus Robertson	9/5/1993	@ NO	L, 21-33
77	Jason McCourty	10/13/2013	@ Sea	L, 13-20
72	Alterraun Verner	9/23/2012	Det	W, 44-41
72	Terry Kinard	12/9/1990	Cle	W, 58-14
70	Al Smith	12/8/1991	Pit	W, 31-6
68	Ken Houston	9/26/1971	KC	L, 16-20
66	Zeke Moore	11/13/1977	@ Oak	L, 29-34
63	Desmond King II	11/8/2020	Chi	W, 24-17
62	Jason McCourty	11/30/2014	@ Hou	L, 21-45
61	Keith Bulluck	11/3/2002	@ Ind	W, 23-15
61	Samari Rolle	12/21/2003	@ Hou	W, 27-24
58	Cris Dishman	9/12/1993	KC	W, 30-0
55	Robert Lyles	12/6/1987	SD	W, 33-18
53	Rashaan Evans	11/10/2019	KC	W, 35-32
48	Willie Germany	9/21/1975	@ NE	W, 7-0
46	Jayon Brown	12/8/2019	@ Oak	W, 42-21
43	John Corker	12/14/1980	@ GB	W, 22-3
42	Marcus Robertson	11/27/1997	@ Dal	W, 27-14
41	Johnny Peacock	12/20/1970	@ Dal	L, 10-52
40	Tony Brown	10/29/2006	Hou	W, 28-22
39	Keith Bulluck	1/2/2005	Det	W, 24-19
38	Curley Culp	9/28/1975	SD	W, 33-17
38	Elvin Bethea	10/27/1974	@ Cin	W, 34-21
38	Tom Domres	11/16/1969	@ Den	T, 20-20

# Own fumble recovery (all others opponent fumble recoveries)

## **PUNT RETURN TOUCHDOWNS**

Yards	Player	Date	Орр	Result				
90	Adam Jones	11/19/2006	@ Phi	W, 31-13				
87	Billy Johnson	10/16/1977	Cle	L, 23-24				
87	Marc Mariani	11/21/2010	Was	L, 16-19				
83	Billy Johnson	11/16/1975	Mia	W, 20-19				
82	Bobby Jancik	12/20/1964	Den	W, 34-15				
81	Adam Jones	12/31/2006	NE	L, 23-40				
81	Darius Reynaud	12/30/2012	Jax	W, 38-20				
79	Marc Mariani	11/13/2011	@ Car	W, 30-3				
78	Ernest Givins	12/11/1994	Sea	L, 14-16				
72	Billy Johnson	12/11/1977	@ Cle	W, 19-15				
69	Darius Reynaud	12/30/2012	Jax	W, 38-20				
69	Ronnie Coleman	10/24/1976	Cin	L, 7-27				
69	Derrick Mason	10/30/2000	@ Was	W, 27-21				
65	Tommie Campbell	9/23/2012	Det	W, 44-41				
65	Derrick Mason	11/28/1999	@ Cle	W, 33-21				
63	Billy Johnson	10/5/1975	Cin	L, 19-21				
58	Justin McCareins	11/23/2003	@ Atl	W, 38-31				
53	Adam Jones	10/29/2006	Hou	W, 28-22				
52	Billy Johnson	10/26/1975	Det	W, 24-8				
52	Adam Jones	12/11/2005	Hou	W, 13-10				
23	Don Floyd	12/13/1964	NYJ	W, 33-17				
	_		_	_				
	KICKOFF RETURN TOUCHDOWNS							

Date

9/23/2012

10/23/1960

Opp

Det

@ NYJ

Result

W, 44-41

W, 42-28

Yards

105

104

Player

Ken Hall

Darius Reynaud

## **ALL-TIME RETURN TOUCHDOWNS**

Yards	Player	Date	Opp	Result
103	Bob Gresham	9/23/1973	@ Cin	L, 10-24
101	Derrick Mason	11/18/2001	@ Cin	W, 20-7
98	Marc Mariani	10/3/2010	Den	L, 20-26
97	Carl Roaches	9/18/1983	Pit	L, 28-40
96	Carl Roaches	10/4/1981	Cin	W, 17-10
95	Willie Tullis	9/6/1981	@ LAR	W, 27-20
94	Darius Jennings	9/9/2018	@ Mia	L, 20-27
93	Steve Brown	12/11/1983	Cle	W, 34-27
93	Ode Burrell	11/29/1964	NE	L, 17-34
92	Zeke Moore	10/22/1967	@ KC	W, 24-19
90	Lorenzo White	12/4/1988	Pit	L, 34-37
88	Billy Cannon	12/18/1960	NE	W, 37-21
84	Tommie Campbell	11/27/2011	TB	W, 23-17
81	Billy Johnson	10/12/1975	@ Cle	W, 40-10
80	Derrick Mason	1/23/2000	@ Jax *	W, 33-14
75	Billy Johnson	11/6/1977	Chi	W, 47-0
75	Kevin Dyson	1/8/2000	Buf *	W, 22-16
42	A.J. Brown	11/29/2020	@ Ind	W, 45-26
	103 101 98 97 96 95 94 93 93 92 90 88 84 81 80 75 75	103 Bob Gresham 101 Derrick Mason 98 Marc Mariani 97 Carl Roaches 96 Carl Roaches 95 Willie Tullis 94 Darius Jennings 93 Steve Brown 93 Ode Burrell 92 Zeke Moore 90 Lorenzo White 88 Billy Cannon 84 Tommie Campbell 81 Billy Johnson 80 Derrick Mason 75 Billy Johnson 75 Kevin Dyson	103         Bob Gresham         9/23/1973           101         Derrick Mason         11/18/2001           98         Marc Mariani         10/3/2010           97         Carl Roaches         9/18/1983           96         Carl Roaches         10/4/1981           95         Willie Tullis         9/6/1981           94         Darius Jennings         9/9/2018           93         Steve Brown         12/11/1983           93         Ode Burrell         11/29/1964           92         Zeke Moore         10/22/1967           90         Lorenzo White         12/4/1988           88         Billy Cannon         12/18/1960           84         Tommie Campbell         11/27/2011           81         Billy Johnson         10/12/1975           80         Derrick Mason         1/23/2000           75         Billy Johnson         11/6/1977           75         Kevin Dyson         1/8/2000	103         Bob Gresham         9/23/1973         @ Cin           101         Derrick Mason         11/18/2001         @ Cin           98         Marc Mariani         10/3/2010         Den           97         Carl Roaches         9/18/1983         Pit           96         Carl Roaches         10/4/1981         Cin           95         Willie Tullis         9/6/1981         @ LAR           94         Darius Jennings         9/9/2018         @ Mia           93         Steve Brown         12/11/1983         Cle           93         Ode Burrell         11/29/1964         NE           92         Zeke Moore         10/22/1967         @ KC           90         Lorenzo White         12/4/1988         Pit           88         Billy Cannon         12/18/1960         NE           84         Tommie Campbell         11/27/2011         TB           81         Billy Johnson         10/12/1975         @ Cle           80         Derrick Mason         1/23/2000         @ Jax *           75         Billy Johnson         11/6/1977         Chi           75         Kevin Dyson         1/8/2000         Buf *

<sup>\*</sup> Postseason

# BLOCKED PUNTS RETURNED FOR TOUCHDOWNS

Yards	Player	Date	Opp	Result
26	Donald Mitchell	10/7/2001	@ Bal	L, 7-26
20	Mike Akiu	10/27/1985	@ STL	W, 20-10
14	Larry Eaglin	10/7/1973	LAR	L, 26-31
10	Cris Dishman	10/2/1988	@ Phi	L, 23-32
7	Cris Dishman	9/24/1989	Buf	L, 41-47

Yards	Player	Date	Орр	Result
0	Norm Evans	11/28/1965	@ KC	L, 21-52
0	Larry Onesti	12/18/1965	@ NE	L, 14-42
0	Ward Walsh	10/15/1972	@ Pit	L, 7-24
0	Eugene Seale	11/13/1989	Cin	W, 26-24
0	Bubba McDowell	10/6/1991	Den	W, 42-14
0	Keith Bulluck	9/14/2008	@ Cin	W, 24-7
0	Patrick Bailey	10/30/2011	Ind	W, 27-10

# BLOCKED/MISSED FIELD GOALS RETURNED FOR TOUCHDOWNS

Yards	Player	Date	Орр	Result
71	Ken Houston	10/15/1967	@ NYJ	T, 28-28
69	Donald Mitchell	10/21/2001	@ Det	W, 27-24
63	Tye Smith	12/1/2019	@ Ind	W, 31-17
62	Mark Johnston	11/26/1961	Den	W, 45-14
58	Tony Banfield	12/9/1962	Oak	W, 32-17

## **TOP PERFORMANCES: 100-YARD RUSHING GAMES**

Yards	Player	Date	Орр	Att	Avg	TD	Yards	Player	Date	Орр	Att	Avg	TD
250	Derrick Henry	01/03/21	Hou	34	7.4	2	170	Derrick Henry	12/16/18	NYG	33	5.2	2
238	Derrick Henry	12/06/18	Jac	17	14.0	4	168	Chris Johnson	10/19/08	KC	18	9.3	1
228	Chris Johnson	11/01/09	Jac	24	9.5	2	167	Eddie George	10/16/00	Jac	29	5.8	1
219	Derrick Henry	10/30/22	Hou	32	6.8	2	166	Gary Brown	11/14/93	Cin	26	6.4	1
216	Billy Cannon	12/10/61	NYT	25	8.6	3	166	Earl Campbell	09/02/79	Was	32	5.2	2
216	Eddie George	08/31/97	Oak	35	6.2	1	160	Hoyle Granger	12/23/67	Mia	21	7.6	1
215	Derrick Henry	12/13/20	Jax	26	8.3	2	159	Derrick Henry	11/24/19	Jax	19	8.5	2
212	Derrick Henry	10/18/20	Hou	22	9.6	2	158	Earl Campbell	09/23/79	Cin	34	4.6	1
211	Derrick Henry	12/29/19	Hou	32	6.6	3	157	Earl Campbell	11/02/80	Den	36	4.4	2
206	Earl Campbell	11/16/80	Chi	31	6.6	0	157	Derrick Henry	10/03/21	NYJ	33	4.8	1
203	Earl Campbell	10/19/80	TB	33	6.2	0	156	Lorenzo White	11/21/94	NYG	27	5.8	0
203	Earl Campbell	12/21/80	Min	29	7.0	1	155	Eddie George	10/17/99	NO	28	5.5	0
202	Earl Campbell	10/26/80	Cin	27	7.5	2	154	Chris Johnson	11/29/09	Ari	18	8.6	1
199	Earl Campbell	11/20/78	Mia	28	7.1	4	153	Eddie George	11/01/98	Pit	34	4.5	1
199	Eddie George	12/09/99	Oak	28	7.1	2	153	Chris Johnson	12/04/11	Buf	23	6.7	2
197	Chris Johnson	09/20/09	Hou	16	12.3	2	152	Chris Brown	09/19/04	Ind	26	5.8	1
195	Earl Campbell	11/22/79	Dal	33	5.9	2	152	Eddie George	10/06/96	Cin	26	5.8	1
195	Chris Johnson	10/21/12	Buf	18	10.8	2	151	Chris Johnson	11/23/09	Hou	29	5.2	0
194	Gary Brown	11/21/93	Cle	34	5.7	1	150	Chris Johnson	11/03/13	StL	23	6.5	2
190	Chris Johnson	11/27/11	TB	23	8.3	0	150	Mike Rozier	09/20/87	Buf	29	5.2	1
188	Derrick Henry	11/10/19	KC	23	8.2	2	149	Derrick Henry	12/01/19	Ind	26	5.7	1
186	Earl Campbell	10/11/81	Sea	39	4.8	2	149	Earl Campbell	10/14/79	Bal	22	6.8	3
183	Hoyle Granger	12/04/66	SD	19	9.6	0	149	Rob Carpenter	11/27/77	KC	14	10.6	0
182	Earl Campbell	10/04/81	Cin	37	4.9	1	149	LenDale White	10/19/08	KC	17	8.8	3
182	Derrick Henry	09/19/21	Sea	35	5.2	3	149	Lorenzo White	10/11/92	Cin	25	6.0	0
181	Earl Campbell	12/14/80	GB	36	5.0	2	148	Chris Brown	10/11/04	GB	27	5.5	2
181	Eddie George	10/08/00	Cin	36	5.0	1	147	Chris Brown	10/31/04	Cin	32	4.6	1
179	Sid Blanks	12/13/64	NYJ	21	8.5	3	147	Derrick Henry	12/20/20	Det	24	6.1	1
178	Earl Campbell	10/12/80	KC	38	4.7	1	145	Billy Cannon	12/17/61	Oak	21	6.9	1
178	Derrick Henry	11/29/20	Ind	27	6.6	3	144	Allen Pinkett	09/01/91	LAA	26	5.5	1
178	Travis Henry	10/15/06	Was	32	5.6	1	144	Mike Rozier	10/25/87	Atl	29	5.0	1
176	Eddie George	12/17/00	Cle	34	5.2	3	143	Joe Dawkins	11/22/70	Cle	22	6.5	2
175	Chris Brown	09/09/07	Jac	19	9.2	0	143	Eddie George	09/08/96	Jac	17	8.4	1

## **TOP PERFORMANCES: 100-YARD RUSHING GAMES**

Yards	Player	Date	Орр	Att	Avg	TD	Yards		Date	Орр	Att	Avg	TD
143	Derrick Henry	10/18/21	Buf	20	7.2	3	121	Herman Hunter	10/11/87	Cle	28	4.3	0
143	Travis Henry	11/19/06	Phi	18	7.9	1	121	DeMarco Murray	10/09/16	Mia	27	4.5	0
142	Earl Campbell	09/19/82	Sea	30	4.7	1	120	Earl Campbell	11/05/79	Mia	32	3.8	0
142	Earl Campbell	09/25/83	Buf	30	4.7	1	120	Rob Carpenter	11/13/77 9/27/20	Oak	19	6.3 4.6	0 2
142 142	Ronnie Coleman	09/12/76 11/12/67	TB	25 22	5.7 6.5	0 0	119 119	Derrick Henry Fred Willis	11/12/72	Min Phi	26 21	4.0 5.7	0
142	Hoyle Granger Skip Hicks	12/16/01	Den GB	22 17	8.4	1	118	Billy Cannon	11/12/72	Den	∠ i 11	5.7 10.7	1
142	Chris Johnson	12/10/01	SD	21	6.8	1	117	Chris Johnson	11/14/10	Mia	17	6.9	1
142	Chris Johnson	09/12/10	Oak	27	5.3	2	117	Chris Johnson	12/13/09	StL	28	4.2	2
142	Charley Tolar	09/23/62	SD	18	7.9	1	117	Larry Moriarty	11/11/84	KC	29	4.0	0
141	Woody Campbell	12/03/67	Mia	18	7.8	1	116	Eddie George	10/05/97	Sea	26	4.5	0
141	Eddie George	12/01/96	NYJ	28	5.0	2	116	Derrick Henry	09/14/20	Den	31	3.7	0
141	Mike Rozier	10/09/88	KC	27	5.2	0	116	Lorenzo White	12/09/90	Cle	18	6.4	4
141	Chris Johnson	09/30/12	Hou	25	5.6	0	116	Lorenzo White	12/07/92	Chi	21	5.5	1
141	Chris Johnson	11/04/12	Chi	16	8.8	1	115	Derrick Henry	11/06/22	KC	17	6.8	2
139	Hoyle Granger	12/14/69	BPA	25	5.6	0	115	Eddie George	11/23/03	Atl	26	4.4	1
138	Earl Campbell	12/04/83	Mia	28	4.9	1	115	DeMarco Murray	09/24/17	Sea	14	8.2	1
138	Hoyle Granger	10/01/67	Den	20	6.9	0	115	Lorenzo White	12/03/89	Pit	23	5.0	1
138	Larry Moriarty	11/18/84	NYJ	23	6.0	1	114	Gary Brown	12/25/93	SF	19	6.0	0
137	Earl Campbell	09/03/78	Atl	15	9.1	1	114	Rob Carpenter	09/21/80	Bal	24	4.8	1
137	Eddie George	10/25/98	Chi	21	6.5	0	114	Ronnie Coleman	10/23/77	Pit	26	4.4	0
136	Chris Johnson	12/07/08	Cle	19	7.2	1	114	Derrick Henry	10/02/22	Ind	22	5.2	1
135	Travis Henry	12/24/06	Buf	25	5.4	0	114	DeMarco Murray	09/25/16	Oak	16	7.1	1
135	Chris Johnson	11/08/09	SF	25	5.4	2	114	Dave Smith	10/14/62	NYT	20	5.7	1
134	Earl Campbell	12/16/79	Phi	16	8.4	1	113	Eddie George	11/28/99	Cle	26	4.3	2
134 134	Eddie George	11/19/00 11/08/98	Cle TB	36 27	3.7 5.0	3 1	113 113	Eddie George	10/13/02 09/26/21	Jac	31 28	3.6 4.0	1 0
134	Eddie George Chris Johnson	01/03/10	Sea	36	3.7	2	113	Derrick Henry Chris Johnson	12/06/09	Ind Ind	26 27	4.0	0
133	Derrick Henry	11/22/20	Bal	28	3. <i>1</i> 4.8	1	113	LenDale White	12/00/09	SD	30	3.8	1
133	LenDale White	10/28/07	Oak	25	5.3	0	112	Ode Burrell	11/28/65	KC	14	8.0	2
132	D'Onta Foreman	01/02/22	Mia	26	5.1	1	112	Earl Campbell	11/18/79	Cin	19	5.9	2
132	Chris Johnson	11/15/09	Buf	26	5.1	2	112	Ronnie Coleman	09/28/75	SD	16	7.0	1
131	Derrick Henry	10/16/17	Ind	19	6.9	1	112	Derrick Henry	11/01/20	Cin	18	6.2	1
131	Dontrell Hilliard	11/28/21	NE	12	10.9	1	112	Mike Rozier	11/15/87	Pit	29	3.9	0
131	Chris Johnson	10/10/10	Dal	19	6.9	2	112	Marcus Mariota	12/6/15	Jax	9	12.4	1
131	Earl Campbell	09/16/79	KC	32	4.1	1	111	Hoyle Granger	12/03/67	Mia	25	4.4	1
130	Earl Campbell	11/10/80	NE	30	4.3	2	111	Chris Johnson	10/18/10	Jax	26	4.3	1
130	Earl Campbell	12/11/83	Cle	32	4.1	1	111	Chris Johnson	12/09/10	Hou	22	5.0	1
130	Earl Campbell	10/16/83	Min	29	4.5	1	110	Ronnie Coleman	10/12/75	Cle	14	7.9	0
130	Eddie George	12/30/01	Cle	26	5.0	2	110	Eddie George	11/27/97	Dal	34	3.2	0
130	Derrick Henry	10/10/21	Jax	29	4.5	3	110	Charley Tolar	11/04/62	DLT	24	4.6	0
130	Chris Johnson	11/13/11	Car	27	4.8	1	109	Gary Brown	12/12/93	Cle	23	4.7	0
130	Chris Johnson	12/19/10	Hou	24	5.4	1	109	Earl Campbell	12/10/79	Pit	33	3.3	0
130	Chris Johnson	11/21/10	Was	21	6.2	0	109	Earl Campbell	11/30/80	Cle	27	4.0	1 0
129 128	Eddie George  Derrick Henry	12/14/97 10/23/22	Bal	26 30	5.0 4.3	0 0	109 109	D'Onta Foreman Eddie George	11/28/21 10/13/96	NE A+L	19 23	5.7 4.7	0
128	Chris Johnson	10/23/22	Ind NE	17	4.3 7.5	0	109	Derrick Henry	01/07/23	Atl Jax	30	3.6	0
127	Sid Blanks	09/19/64	Oak	6	21.2	0	109	Derrick Henry	12/03/17	Hou	11	9.9	1
127	Chris Johnson	12/29/13	Hou	27	4.7	1	109	Chris Johnson	09/14/08	Cin	19	5.7	Ö
126	Derrick Henry	12/24/22	Hou	23	5.5	1	109	Charley Tolar	09/09/62	Buf	17	6.4	1
126	Mike Rozier	12/11/88	Cin	22	5.7	3	108	Earl Campbell	12/02/79	Cle	22	4.9	1
126	Chris Johnson	11/11/12	Mia	23	5.5	1	108	D'Onta Foreman	12/19/21	Pit	22	4.9	0
125	Chris Johnson	09/26/10	NYG	32	3.9	2	108	Rodney Thomas	11/05/95	Cle	17	6.4	0
125	Eddie George	10/01/00	NYG	35	3.6	1	107	Earl Campbell	11/11/79	Oak	32	3.3	1
125	Eddie George	10/19/97	Was	31	4.0	2	107	Earl Campbell	09/10/78	KC	22	4.9	2
125	Chris Johnson	11/27/08	Det	16	7.8	2	107	Earl Campbell	11/13/83	Det	28	3.8	0
125	Lorenzo White	11/26/90	Buf	18	6.9	1	107	Eddie George	10/18/98	Cin	25	4.3	0
124	Hoyle Granger	11/26/67	BPA	22	5.6	1	107	Hoyle Granger	12/16/67	SD	27	4.0	1
123	Earl Campbell	09/04/83	GB	27	4.6	3	107	Don Hardeman	09/28/75	SD	27	4.0	1
123	Ronnie Coleman	09/15/74	SD	21	5.9	0	107	Travis Henry	11/12/06	Bal	27	4.0	1
123	Eddie George	11/14/99	Cin	29	4.2	2	107	Roy Hopkins	10/26/69	Den	14	7.6	2
123	Travis Henry	10/08/06	Ind	19	6.5	0	107	DeMarco Murray	10/23/16	Ind	25	4.3	1
123	DeMarco Murray	10/27/16	Jax	21	5.9	1	107	Dave Smith	10/30/60	Buf	12	8.9	0
123	DeMarco Murray	11/13/16	GB	17	7.2	1	107	Charley Tolar	12/15/62	NYT	29	3.7	1
122	Earl Campbell	09/06/81	LAN	27 27	4.5	0	106	Earl Campbell	09/15/80	Cle	18 21	5.9 5.0	0
122 122	Earl Campbell Eddie George	11/26/78 11/09/97	Cin NYG	27 32	4.5 3.8	0 1	106 106	Eddie George Eddie George	10/27/02 09/07/97	Cin Mia	21 23	5.0 4.6	0 1
122	Mike Rozier	11/09/97	Ind	32 26	3.6 4.7	0	106	Eddie George	10/12/97	Cin	23 30	3.5	0
122	Chris Johnson	12/17/12	NYJ	21	5.8	1	106	LenDale White	11/27/08	Det	23	4.6	2
121	Eddie George	10/11/98	Bal	30	4.0	0	105	Earl Campbell	10/15/78	Buf	19	5.5	0
121	Derrick Henry	12/11/22	Jax	17	7.1	1	105	Billy Cannon	11/06/60	Den	16	6.6	0
				•	•		1	,			-		-

## **TOP PERFORMANCES: 100-YARD RUSHING GAMES**

Yards	Player	Date	Орр	Att	Avg	TD
105	Charley Tolar	11/11/62	Oak	28	3.8	1
104	Chris Brown	12/05/04	Ind	19	5.5	0
104	Earl Campbell	10/08/78	Oak	25	4.2	0
104	Hoyle Granger	11/09/69	Cin	15	6.9	0
104	Hoyle Granger	12/15/68	BPA	18	5.8	2
104	Derrick Henry	12/18/22	LAC	21	5.0	1
104	Chris Johnson	12/20/09	Mia	29	3.6	0
104	Dave Smith	09/11/60	Oak	19	5.5	1
104	Rodney Thomas	11/26/95	Den	13	8.0	1
104	LenDale White	10/21/07	Hou	27	3.9	1
103	Derrick Henry	11/12/20	Ind	19	5.4	0
103	Derrick Henry	12/08/19	Oak	18	5.7	2
103	Billy Cannon	12/15/62	NYT	9	11.4	1
103	Mike Rozier	12/27/87	Cin	20	5.2	0
103	LenDale White	12/23/07	NYJ	23	4.5	0
102	Derrick Henry	10/9/22	Was	28	3.6	2
102	Earl Campbell	10/29/78	Cin	18	5.7	0
102	Eddie George	12/26/99	Jac	26	3.9	0
102	Eddie George	12/29/02	Hou	25	4.1	1
102	Travis Henry	12/31/06	NE	21	4.9	0
102	Larry Moriarty	12/09/84	LAN	24	4.3	1
101	Chris Brown	09/26/04	Jac	23	4.4	1
101	Gary Brown	09/03/95	Jac	29	3.5	0
101	Earl Campbell	10/09/83	Den	19	5.3	1
101	Woody Campbell	11/12/67	Den	16	6.3	1

Yards	Player	Date	Орр	Att	Avg	TD
101	Ronnie Coleman	11/27/77	KC	15	6.7	0
101	Eddie George	12/03/00	Phi	32	3.2	0
101	Eddie George	12/16/02	NE	31	3.3	0
101	Hoyle Granger	09/09/67	KC	13	7.8	1
101	Chris Johnson	10/02/11	Cle	23	4.4	0
101	Allen Pinkett	09/08/91	Cin	21	4.8	1
101	Charley Tolar	09/09/61	Oak	18	5.6	1
101	Butch Woolfolk	11/03/85	KC	14	7.2	1
100	Chris Brown	09/11/04	Mia	16	6.3	0
100	Gary Brown	12/19/93	Pit	20	5.0	0
100	Eddie George	09/21/03	NO	29	3.4	1
100	Eddie George	09/20/98	NE	23	4.3	0
100	Derrick Henry	09/29/19	Atl	27	3.7	0
100	Paul Robinson	12/16/73	Cin	20	5.0	1
100	Mike Rozier	09/04/88	Ind	25	4.0	1
100	LenDale White	11/04/07	Car	31	3.2	1
100	Lorenzo White	09/06/92	Pit	13	7.7	0

## **TOP PERFORMANCES: 300-YARD PASSING GAMES**

Yards	Player	Date	Opp	Att	Cmp	Pct	TD	Int	Rate
527	Warren Moon	12/16/90	KC	45	27	60.0	3	0	123.1
492	Billy Volek	12/19/04	Oak	60	40	66.7	4	1	107.1
464	George Blanda	10/29/61	Buf	32	18	56.3	4	4	101.0
457	Jacky Lee	10/13/61	BPA	41	27	65.9	2	2	99.3
432	Warren Moon	11/10/91	Dal	56	41	73.2	0	0	95.2
426	Billy Volek	12/13/04	KC	43	29	67.4	4	0	130.6
423	Warren Moon	10/13/91	NYJ	50	35	70.0	2	2	92.3
421	Steve McNair	10/12/03	Hou	27	18	66.7	3	0	146.8
418	George Blanda	11/19/61	NYT	32	20	62.5	7	1	132.8
414	Warren Moon	12/23/89	Cle	51	32	62.7	2	1	93.1
413	Pete Beathard	09/09/68	KC	48	23	47.9	2	3	65.7
402	Ryan Fitzpatrick	12/15/13	Ari	58	36	62.1	4	2	91.3
399	Warren Moon	11/17/91	Cle	44	31	70.5	3	1	111.8
398	Steve McNair	09/29/02	Oak	46	32	69.6	2	4	74.4
398	Warren Moon	10/05/86	Det	38	21	55.3	1	3	67.7
397	Warren Moon	09/09/90	Atl	52	31	59.6	4	2	93.2
393	George Blanda	11/01/64	Buf	68	37	54.4	1	3	58.0
391	Ryan Tannehill	12/08/19	Oak	27	21	77.8	3	1	140.4
389	Ryan Tannehill	12/06/20	Cle	45	29	64.4	3	1	104.8
388	Ken Stabler	11/23/80	NYJ	51	33	64.7	4	4	81.2
387	Vince Young	11/29/09	Ari	43	27	62.8	1	0	99.7
386	George Blanda	09/16/62	BPA	36	20	55.6	3	4	81.3
381	Warren Moon	10/28/90	NYJ	43	30	69.8	1	0	104.9
378	Jake Locker	09/23/12	Det	42	29	69.0	2	0	113.0
377	Gifford Nielsen	12/20/81	Pit	37	24	64.9	3	2	103.1
371	Marcus Mariota	11/08/15	NO	39	28	71.8	4	0	135.7
369	Warren Moon	10/14/90	Cin	33	21	63.6	5	1	128.7
369	Warren Moon	11/07/93	Sea	55	36	65.5	2	2	81.6
367	Marcus Mariota	09/27/15	Ind	44	27	61.4	2	2	84.2
366	George Blanda	11/13/60	LAC	55	31	56.4	3	4	64.7
366	Ryan Tannehill	10/18/20	Hou	41	30	73.2	4	1	122.6
365	Warren Moon	09/09/84	Ind	43	23	53.5	0	0	82.0
364	Warren Moon	12/22/85	Ind	40	22	55.0	2	2	81.7
361	Warren Moon	09/13/92	Ind	39	29	74.4	2	0	119.7
360	Steve McNair	10/05/03	NE	45	23	51.1	0	1	8.86
358	Matt Hasselbeck	09/18/11	Bal	42	30	71.4	1	1	95.1
356	Warren Moon	10/21/84	SF	33	25	75.8	2	2	105.1
355	Warren Moon	09/30/90	SD	46	27	58.7	2	1	88.6
355	Neil O'Donnell	10/03/99	SF	40	20	50.0	2	1	87.0
354	Dan Pastorini	10/20/74	StL	40	26	65.0	1	0	101.5
352	Chris Chandler	09/24/95	Cin	26	23	88.5	4	0	158.3
351	George Blanda	12/03/61	SD	33	20	60.6	4	1	123.9
350	George Blanda	12/17/61	Oak	31	18	58.1	4	2	110.2

Matt Hasselbeck   12/24/111   Jac   40   24   60.0   1   2   76.0	Yard	sPlayer	Date	Орр	Att	Cmp	Pct	TD	Int	Rate
Ryan Tannehill	350	Matt Hasselbeck	12/24/11	Jac	40	24	60.0	1	2	76.0
345         Zach Mettenberger 11/23/14         Phi         39         20         51.3         2         1         88.1           345         Warren Moon         11/05/89         Det         38         30         78.9         2         1         111.1           344         Marcus Mariota         09/30/18         Phi         43         30         78.9         2         1         19.4           343         Steve McNair         11/27/05         SF         41         23         56.1         3         1         97.9           343         Warren Moon         11/04/90         LAN         43         26         60.5         1         2         74.1           342         Warren Moon         12/05/93         Att         42         24         57.1         1         00.91.6           341         Steve McNair         09/12/99         Cin         32         21         65.6         3         1         119.4           340         Lynn Dickey         11/04/73         Bal         32         2         68.8         3         2         108.9           338         Pete Beathard         11/16/69         Den         41         20         4	348	Archie Manning	09/04/83	GB	34	22	64.7	1	2	83.9
345         Warren Moon         11/05/89         Det         38         30         78.9         2         1         111.1           344         Marcus Mariota         09/30/18         Phi         43         30         69.8         2         1         99.4           343         Steve McNair         11/27/65         SF         41         23         56.1         3         1         97.9           343         Warren Moon         11/04/90         LAN         43         26         60.5         1         2         74.1           342         George Blanda         12/22/63         Oak         32         20         62.5         5         2         110.2           342         Warren Moon         12/05/92         Cin         40         27         67.5         2         1         100.2           342         Warren Moon         10/25/92         Cin         40         27         67.5         2         1         100.2           342         Warren Moon         12/15/85         Cle         48         22         45.8         2         2         66.2           338         Pete Beathard         11/16/69         Den         41	347	Ryan Tannehill	09/19/21	Sea	40	27	67.5	0	0	94.5
344         Marcus Mariota         09/30/18         Phi         43         30         69.8         2         1         99.4           343         Steve McNair         11/27/05         SF         41         23         56.1         3         1         97.9           343         Warren Moon         11/04/90         LAN         43         26         60.5         1         2         74.1           342         George Blanda         12/22/63         Oak         32         20         62.5         5         2         1100.2           342         Warren Moon         12/05/93         Atl         42         24         57.1         1         0         91.6           341         Steve McNair         09/12/99         Cin         32         21         65.6         3         1         119.4           340         Lynn Dickey         11/04/73         Bal         32         22         68.8         3         2         108.9           338         Pete Beathard         11/16/69         Den         41         20         48.8         1         1         75.1           338         Varren Moon         11/26/92         Det         33	345	Zach Mettenberge	er 11/23/14	Phi	39	20	51.3	2	1	88.1
343         Steve McNair         11/27/05         SF         41         23         56.1         3         1         97.9           343         Warren Moon         11/04/90         LAN         43         26         60.5         1         2         74.1           342         Warren Moon         10/25/92         Cin         40         27         67.5         2         1         100.2           342         Warren Moon         12/05/93         Atl         42         24         57.1         1         00         91.6           341         Steve McNair         09/12/99         Cin         32         21         65.6         3         1         119.4           340         Lynn Dickey         11/04/73         Bal         32         22         68.8         3         2         108.9           338         Pete Beathard         11/16/99         Det         41         20         48.8         1         75.1           338         Varren Moon         09/24/89         Buf         42         28         66.7         1         2         79.3           334         Steve McNair         12/01/02         NYG         43         30	345	Warren Moon	11/05/89	Det	38	30	78.9	2	1	111.1
343         Warren Moon         11/04/90         LAN         43         26         60.5         1         2         74.1           342         George Blanda         12/22/63         Oak         32         20         62.5         5         2         112.2           342         Warren Moon         12/05/92         Cin         40         27         67.5         2         1         100.2           342         Warren Moon         12/05/93         Atl         42         24         57.1         1         0         91.6           341         Steve McNair         09/12/99         Cin         32         21         65.6         3         1         119.4           340         Lynn Dickey         11/04/73         Bal         32         22         68.8         3         2         108.9           339         Warren Moon         12/15/85         Cle         48         22         45.8         2         2         66.2           338         Pete Beathard         11/16/69         Den         41         20         48.8         1         1         75.1           338         Warren Moon         09/24/89         Buf         22	344	Marcus Mariota	09/30/18	Phi	43	30	69.8	2	1	99.4
342         George Blanda         12/22/63         Oak         32         20         62.5         5         2         112.2           342         Warren Moon         10/25/92         Cin         40         27         67.5         2         1         100.2           342         Warren Moon         12/05/93         Atl         42         24         57.1         1         0         91.6           341         Steve McNair         09/12/99         Cin         32         21         65.6         3         1         119.4           340         Lynn Dickey         11/04/73         Bal         32         22         68.8         3         2         108.9           338         Pete Beathard         11/16/69         Den         41         20         48.8         1         1         75.1           338         Cody Carlson         11/126/92         Det         33         24         72.7         1         2         90.2           338         Warren Moon         09/24/89         Buf         42         28         66.7         1         2         79.3           334         Steve McNair         11/26/91         Pit         37	343	Steve McNair	11/27/05	SF	41	23	56.1	3	1	97.9
342         Warren Moon         10/25/92         Cin         40         27         67.5         2         1         100.2           342         Warren Moon         12/05/93         Atl         42         24         57.1         1         0         91.6           341         Steve McNair         09/12/99         Cin         32         21         65.6         3         1         119.4           340         Lynn Dickey         11/04/73         Bal         32         21         65.6         3         1         119.4           340         Lynn Dickey         11/16/69         Den         41         20         48.8         1         7         75.1           338         Pete Beathard         11/16/69         Den         41         20         48.8         1         7         75.1           338         Warren Moon         09/24/89         Buf         42         28         66.7         1         2         79.3           334         Steve McNair         11/25/01         Pit         37         23         62.2         2         87.0           334         Billy Volek         11/14/04         Chi         42         27	343	Warren Moon	11/04/90	LAN	43	26	60.5	1	2	74.1
342         Warren Moon         12/05/93         Atl         42         24         57.1         1         0         91.6           341         Steve McNair         09/12/99         Cin         32         21         65.6         3         1         119.4           340         Lynn Dickey         11/04/73         Bal         32         21         65.6         3         1         119.4           339         Warren Moon         12/15/85         Cle         48         22         45.8         2         2         66.2           338         Pete Beathard         11/16/69         Den         41         20         48.8         1         1         75.1           338         Warren Moon         09/24/89         Buf         42         28         66.7         1         2         79.3           334         Steve McNair         11/25/01         Pit         37         23         62.2         2         2         87.0           334         Steve McNair         12/01/02         NYG         43         30         69.8         3         0         115.8           334         Billy Volek         11/14/04         Chi         44	342	George Blanda	12/22/63	Oak	32	20	62.5	5	2	112.2
341         Steve McNair         09/12/99         Cin         32         21         65.6         3         1         119.4           340         Lynn Dickey         11/04/73         Bal         32         22         68.8         3         2         108.9           339         Warren Moon         12/15/85         Cle         48         22         45.8         2         2         66.2           338         Pete Beathard         11/16/69         Den         41         20         48.8         1         1         75.1           338         Cody Carlson         11/26/92         Det         33         24         72.7         1         2         90.2           338         Warren Moon         09/24/89         Buf         42         28         66.7         1         2         79.3           334         Steve McNair         11/25/01         Pit         37         23         62.2         2         87.0           334         Steve McNair         12/01/02         NYG         43         30         69.8         3         0         115.8           334         Warren Moon         10/06/91         Den         31         19	342	Warren Moon	10/25/92	Cin	40	27	67.5	2	1	100.2
340         Lynn Dickey         11/04/73         Bal         32         22         68.8         3         2         108.9           339         Warren Moon         12/15/85         Cle         48         22         45.8         2         2         66.2           338         Pete Beathard         11/16/69         Den         41         20         48.8         1         1         75.1           338         Cody Carlson         11/26/92         Det         33         24         72.7         1         2         90.2           338         Warren Moon         09/24/89         Buf         42         28         66.7         1         2         79.3           334         Steve McNair         11/25/01         Pit         37         23         62.2         2         2         87.0           334         Steve McNair         12/01/02         NYG         43         30         69.8         3         0         115.8           334         Warren Moon         10/06/91         Den         31         19         61.3         2         1         106.1           333         Ryan Tannehill         11/17/122         GB         27	342	Warren Moon	12/05/93	Atl	42	24	57.1	1	0	91.6
339         Warren Moon         12/15/85         Cle         48         22         45.8         2         2         66.2           338         Pete Beathard         11/16/69         Den         41         20         48.8         1         1         75.1           338         Cody Carlson         11/26/92         Det         33         24         72.7         1         2         90.2           338         Warren Moon         09/24/89         Buf         42         28         66.7         1         2         79.3           334         Steve McNair         11/25/01         Pit         37         23         62.2         2         2         87.0           334         Steve McNair         12/01/02         NYG         43         30         69.8         3         0         115.8           334         Warren Moon         10/06/91         Den         31         19         61.3         2         1         106.1           334         Billy Volek         11/14/04         Chi         44         27         61.4         2         1         90.5           333         Ryan Tannehill         11/17/22         GB         27	341	Steve McNair	09/12/99	Cin	32	21	65.6	3	1	119.4
338         Pete Beathard         11/16/69         Den         41         20         48.8         1         1         75.1           338         Cody Carlson         11/26/92         Det         33         24         72.7         1         2         90.2           338         Warren Moon         09/24/89         Buf         42         28         66.7         1         2         79.3           334         Steve McNair         11/25/01         Pit         37         23         62.2         2         2         87.0           334         Steve McNair         12/01/02         NYG         43         30         69.8         3         0         115.8           334         Warren Moon         10/06/91         Den         31         19         61.3         2         1         106.1           334         Warren Moon         10/06/91         Den         31         19         61.3         2         1         106.1           333         Ryan Tannehill         11/17/22         GB         27         22         81.5         2         1         127.3           331         Jacky Lee         11/26/60         BPA         38	340	Lynn Dickey	11/04/73	Bal	32	22	68.8	3	2	108.9
338         Cody Carlson         11/26/92         Det         33         24         72.7         1         2         90.2           338         Warren Moon         09/24/89         Buf         42         28         66.7         1         2         79.3           334         Steve McNair         11/25/01         Pit         37         23         62.2         2         2         87.0           334         Steve McNair         12/01/02         NYG         43         30         69.8         3         0         115.8           334         Warren Moon         10/06/91         Den         31         19         61.3         2         1         106.1           334         Billy Volek         11/14/04         Chi         44         27         61.4         2         1         90.5           333         Ryan Tannehill         11/17/22         GB         27         22         81.5         2         1         127.3           331         Jacky Lee         11/25/60         BPA         38         21         55.3         1         0         93.2           330         Warren Moon         12/08/85         NYG         47	339	Warren Moon	12/15/85	Cle	48	22	45.8	2	2	66.2
338         Warren Moon         09/24/89         Buf         42         28         66.7         1         2         79.3           334         Steve McNair         11/25/01         Pit         37         23         62.2         2         2         87.0           334         Steve McNair         12/01/02         NYG         43         30         69.8         3         0         115.8           334         Warren Moon         10/06/91         Den         31         19         61.3         2         1         106.1           334         Billy Volek         11/14/04         Chi         44         27         61.4         2         1         90.5           333         Ryan Tannehill         11/17/22         GB         27         22         81.5         2         1         127.3           331         Jacky Lee         11/25/60         BPA         38         21         55.3         1         0         93.2           330         Cody Carlson         12/13/92         GB         36         25         69.4         0         2         75.0           330         Warren Moon         12/08/85         NYG         47         <	338	Pete Beathard	11/16/69	Den	41	20	48.8	1	1	75.1
334         Steve McNair         11/25/01         Pit         37         23         62.2         2         2         87.0           334         Steve McNair         12/01/02         NYG         43         30         69.8         3         0         115.8           334         Warren Moon         10/06/91         Den         31         19         61.3         2         1         106.1           334         Billy Volek         11/14/04         Chi         44         27         61.4         2         1         90.5           333         Ryan Tannehill         11/17/22         GB         27         22         81.5         2         1         127.3           331         Jacky Lee         11/25/60         BPA         38         21         55.3         1         0         93.2           330         Cody Carlson         12/13/92         GB         36         25         69.4         0         2         75.0           330         Warren Moon         12/08/85         NYG         47         26         55.3         2         2         73.9           330         Warren Moon         10/17/76         SD         39 <t< td=""><td>338</td><td>Cody Carlson</td><td>11/26/92</td><td>Det</td><td>33</td><td>24</td><td>72.7</td><td>1</td><td>2</td><td>90.2</td></t<>	338	Cody Carlson	11/26/92	Det	33	24	72.7	1	2	90.2
334         Steve McNair         12/01/02         NYG         43         30         69.8         3         0         115.8           334         Warren Moon         10/06/91         Den         31         19         61.3         2         1         106.1           334         Billy Volek         11/14/04         Chi         44         27         61.4         2         1         90.5           333         Ryan Tannehill         11/17/122         GB         27         22         81.5         2         1         127.3           331         Jacky Lee         11/25/60         BPA         38         21         55.3         1         0         93.2           331         Ryan Tannehill         11/03/19         Car         39         27         69.2         1         2         82.3           330         Warren Moon         12/08/85         NYG         47         26         55.3         2         2         73.9           330         Warren Moon         12/08/85         NYG         47         26         55.3         2         2         73.9           330         Warren Moon         12/08/85         NYG         47	338	Warren Moon	09/24/89	Buf	42	28	66.7	1	2	79.3
334         Warren Moon         10/06/91         Den         31         19         61.3         2         1         106.1           334         Billy Volek         11/14/04         Chi         44         27         61.4         2         1         90.5           333         Ryan Tannehill         11/17/22         GB         27         22         81.5         2         1         127.3           331         Jacky Lee         11/25/60         BPA         38         21         55.3         1         0         93.2           331         Ryan Tannehill         11/03/19         Car         39         27         69.2         1         2         82.3           330         Cody Carlson         12/13/92         GB         36         25         69.4         0         2         75.0           330         Warren Moon         12/08/85         NYG         47         26         55.3         2         2         73.9           330         Warren Moon         19/06/92         Pit         45         29         64.4         2         5         61.6           329         Dan Pastorini         10/17/76         SD         39	334	Steve McNair	11/25/01	Pit	37	23	62.2	2	2	87.0
334         Billy Volek         11/14/04         Chi         44         27         61.4         2         1         90.5           333         Ryan Tannehill         11/17/22         GB         27         22         81.5         2         1         127.3           331         Jacky Lee         11/25/60         BPA         38         21         55.3         1         0         93.2           331         Ryan Tannehill         11/03/19         Car         39         27         69.2         1         2         82.3           330         Cody Carlson         12/13/92         GB         36         25         69.4         0         2         75.0           330         Warren Moon         12/08/85         NYG         47         26         55.3         2         2         73.9           330         Warren Moon         19/06/92         Pit         45         29         64.4         2         5         61.6           329         Dan Pastorini         10/17/76         SD         39         25         64.1         3         1         105.6           329         Don Trull         11/13/66         BPA         45 <t< td=""><td>334</td><td>Steve McNair</td><td>12/01/02</td><td>NYG</td><td>43</td><td>30</td><td>69.8</td><td>3</td><td>0</td><td>115.8</td></t<>	334	Steve McNair	12/01/02	NYG	43	30	69.8	3	0	115.8
333         Ryan Tannehill         11/17/22         GB         27         22         81.5         2         1         127.3           331         Jacky Lee         11/25/60         BPA         38         21         55.3         1         0         93.2           331         Ryan Tannehill         11/03/19         Car         39         27         69.2         1         2         82.3           330         Cody Carlson         12/13/92         GB         36         25         69.4         0         2         75.0           330         Warren Moon         12/08/85         NYG         47         26         55.3         2         2         73.9           330         Warren Moon         09/06/92         Pit         45         29         64.4         2         5         61.6           329         Dan Pastorini         10/17/76         SD         39         25         64.1         3         1         105.6           329         Don Trull         11/13/66         BPA         45         23         51.1         3         0         97.4           328         George Blanda         11/06/64         BPA         44	334	Warren Moon	10/06/91	Den	31	19	61.3	2	1	106.1
331         Jacky Lee         11/25/60         BPA         38         21         55.3         1         0         93.2           331         Ryan Tannehill         11/03/19         Car         39         27         69.2         1         2         82.3           330         Cody Carlson         12/13/92         GB         36         25         69.4         0         2         75.0           330         Warren Moon         09/06/92         Pit         45         29         64.4         2         5         61.6           329         Dan Pastorini         10/17/76         SD         39         25         64.1         3         1         105.6           329         Don Trull         11/13/66         BPA         45         23         51.1         3         0         97.4           328         George Blanda         11/06/64         BPA         44         20         45.5         2         1         76.7           327         Warren Moon         11/29/87         Ind         44         24         54.5         3         2         82.3           326         Jake Locker         10/20/13         SF         41	334	Billy Volek	11/14/04	Chi	44	27	61.4	2	1	90.5
331         Ryan Tannehill         11/03/19         Car         39         27         69.2         1         2         82.3           330         Cody Carlson         12/13/92         GB         36         25         69.4         0         2         75.0           330         Warren Moon         12/08/85         NYG         47         26         55.3         2         2         73.9           330         Warren Moon         09/06/92         Pit         45         29         64.4         2         5         61.6           329         Dan Pastorini         10/17/76         SD         39         25         64.1         3         1         105.6           329         Don Trull         11/13/66         BPA         45         23         51.1         3         0         97.4           328         George Blanda         11/06/64         BPA         44         20         45.5         2         1         76.7           327         Warren Moon         11/29/87         Ind         44         24         54.5         3         2         82.3           324         Warren Moon         11/24/91         Pit         48         <	333	Ryan Tannehill	11/17/22	GB	27	22	81.5	2	1	127.3
330         Cody Carlson         12/13/92         GB         36         25         69.4         0         2         75.0           330         Warren Moon         12/08/85         NYG         47         26         55.3         2         2         73.9           330         Warren Moon         09/06/92         Pit         45         29         64.4         2         5         61.6           329         Dan Pastorini         10/17/76         SD         39         25         64.1         3         1         105.6           329         Don Trull         11/13/66         BPA         45         23         51.1         3         0         97.4           328         George Blanda         11/06/64         BPA         44         20         45.5         2         1         76.7           327         Warren Moon         11/29/87         Ind         44         24         54.5         3         2         82.3           326         Jake Locker         10/20/13         SF         41         25         61.0         2         1         92.1           324         Warren Moon         11/24/91         Pit         48         2	331	Jacky Lee	11/25/60	BPA	38	21	55.3	1		93.2
330         Warren Moon         12/08/85         NYG         47         26         55.3         2         2         73.9           330         Warren Moon         09/06/92         Pit         45         29         64.4         2         5         61.6           329         Dan Pastorini         10/17/76         SD         39         25         64.1         3         1         105.6           329         Don Trull         11/13/66         BPA         45         23         51.1         3         0         97.4           328         George Blanda         11/06/64         BPA         44         20         45.5         2         1         76.7           327         Warren Moon         11/29/87         Ind         44         24         54.5         3         2         82.3           326         Jake Locker         10/20/13         SF         41         25         61.0         2         1         92.1           324         Warren Moon         11/24/91         Pit         48         24         50.0         2         5         46.2           323         Ryan Tannehill         11/21/21         Hou         52 <t< td=""><td>331</td><td>Ryan Tannehill</td><td>11/03/19</td><td>Car</td><td>39</td><td></td><td>69.2</td><td>1</td><td></td><td>82.3</td></t<>	331	Ryan Tannehill	11/03/19	Car	39		69.2	1		82.3
330         Warren Moon         09/06/92         Pit         45         29         64.4         2         5         61.6           329         Dan Pastorini         10/17/76         SD         39         25         64.1         3         1         105.6           329         Don Trull         11/13/66         BPA         45         23         51.1         3         0         97.4           328         George Blanda         11/06/64         BPA         44         20         45.5         2         1         76.7           327         Warren Moon         11/29/87         Ind         44         24         54.5         3         2         82.3           326         Jake Locker         10/20/13         SF         41         25         61.0         2         1         92.1           324         Warren Moon         11/24/91         Pit         48         24         50.0         2         5         46.2           323         Ryan Tannehill         11/21/21         Hou         52         35         67.3         1         4         58.4           321         Warren Moon         10/18/92         Den         39 <t< td=""><td>330</td><td>Cody Carlson</td><td>12/13/92</td><td>GB</td><td>36</td><td>25</td><td>69.4</td><td></td><td></td><td>75.0</td></t<>	330	Cody Carlson	12/13/92	GB	36	25	69.4			75.0
329         Dan Pastorini         10/17/76         SD         39         25         64.1         3         1         105.6           329         Don Trull         11/13/66         BPA         45         23         51.1         3         0         97.4           328         George Blanda         11/06/64         BPA         44         20         45.5         2         1         76.7           327         Warren Moon         11/29/87         Ind         44         24         54.5         3         2         82.3           326         Jake Locker         10/20/13         SF         41         25         61.0         2         1         92.1           324         Warren Moon         11/24/91         Pit         48         24         50.0         2         5         46.2           323         Ryan Tannehill         11/21/21         Hou         52         35         67.3         1         4         58.4           322         Warren Moon         10/18/92         Den         39         23         59.0         2         1         91.9           321         Ryan Tannehill         09/27/20         Min         37	330	Warren Moon	12/08/85	NYG	47		55.3			73.9
329         Don Trull         11/13/66         BPA         45         23         51.1         3         0         97.4           328         George Blanda         11/06/64         BPA         44         20         45.5         2         1         76.7           327         Warren Moon         11/29/87         Ind         44         24         54.5         3         2         82.3           326         Jake Locker         10/20/13         SF         41         25         61.0         2         1         92.1           324         Warren Moon         11/24/91         Pit         48         24         50.0         2         5         46.2           323         Ryan Tannehill         11/21/21         Hou         52         35         67.3         1         4         58.4           322         Warren Moon         10/18/90         Cle         32         24         75.0         5         0         146.1           321         Warren Moon         10/18/92         Den         39         23         59.0         2         1         91.9           321         Ryan Tannehill         09/27/20         Min         37	330	Warren Moon	09/06/92	Pit					5	
328         George Blanda         11/06/64         BPA         44         20         45.5         2         1         76.7           327         Warren Moon         11/29/87         Ind         44         24         54.5         3         2         82.3           326         Jake Locker         10/20/13         SF         41         25         61.0         2         1         92.1           324         Warren Moon         11/24/91         Pit         48         24         50.0         2         5         46.2           323         Ryan Tannehill         11/21/21         Hou         52         35         67.3         1         4         58.4           322         Warren Moon         11/18/90         Cle         32         24         75.0         5         0         146.1           321         Ryan Tannehill         09/27/20         Min         37         23         62.2         0         1         78.8           320         Ryan Fitzpatrick         11/24/13         Oak         42         30         71.4         2         0         109.2           315         Warren Moon         09/08/91         Cin         37	329	Dan Pastorini		SD	39	25	64.1		1	105.6
327         Warren Moon         11/29/87         Ind         44         24         54.5         3         2         82.3           326         Jake Locker         10/20/13         SF         41         25         61.0         2         1         92.1           324         Warren Moon         11/24/91         Pit         48         24         50.0         2         5         46.2           323         Ryan Tannehill         11/21/21         Hou         52         35         67.3         1         4         58.4           322         Warren Moon         11/18/90         Cle         32         24         75.0         5         0         146.1           321         Warren Moon         10/18/92         Den         39         23         59.0         2         1         91.9           320         Ryan Fitzpatrick         11/24/13         Oak         42         30         71.4         2         0         1         78.8           317         Warren Moon         10/15/89         Chi         26         16         61.5         2         2         97.8           315         Warren Moon         09/08/91         Cin		Don Trull								
326         Jake Locker         10/20/13         SF         41         25         61.0         2         1         92.1           324         Warren Moon         11/24/91         Pit         48         24         50.0         2         5         46.2           323         Ryan Tannehill         11/21/21         Hou         52         35         67.3         1         4         58.4           322         Warren Moon         11/18/90         Cle         32         24         75.0         5         0         146.1           321         Ryan Tannehill         09/27/20         Min         37         23         62.2         0         1         78.8           320         Ryan Fitzpatrick         11/24/13         Oak         42         30         71.4         2         0         109.2           317         Warren Moon         10/15/89         Chi         26         16         61.5         2         2         97.8           315         Jerry Rhome         12/13/70         Cin         54         27         50.0         2         2         65.0           314         Pete Beathard         10/20/69         NYJ         47		O .								
324         Warren Moon         11/24/91         Pit         48         24         50.0         2         5         46.2           323         Ryan Tannehill         11/21/21         Hou         52         35         67.3         1         4         58.4           322         Warren Moon         11/18/90         Cle         32         24         75.0         5         0         146.1           321         Warren Moon         10/18/92         Den         39         23         59.0         2         1         91.9           320         Ryan Tannehill         09/27/20         Min         37         23         62.2         0         1         78.8           317         Warren Moon         10/15/89         Chi         26         16         61.5         2         2         97.8           315         Warren Moon         09/08/91         Cin         37         22         59.5         1         1         84.9           315         Jerry Rhome         12/13/70         Cin         54         27         50.0         2         2         65.0           314         Pete Beathard         10/20/69         NYJ         47										
323         Ryan Tannehill         11/21/21         Hou         52         35         67.3         1         4         58.4           322         Warren Moon         11/18/90         Cle         32         24         75.0         5         0         146.1           321         Warren Moon         10/18/92         Den         39         23         59.0         2         1         91.9           321         Ryan Tannehill         09/27/20         Min         37         23         62.2         0         1         78.8           320         Ryan Fitzpatrick         11/24/13         Oak         42         30         71.4         2         0         109.2           317         Warren Moon         10/15/89         Chi         26         16         61.5         2         2         97.8           315         Warren Moon         09/08/91         Cin         37         22         59.5         1         1         84.9           315         Jerry Rhome         12/13/70         Cin         54         27         50.0         2         2         65.0           314         Pete Beathard         10/20/69         NYJ         47										
322         Warren Moon         11/18/90         Cle         32         24         75.0         5         0         146.1           321         Warren Moon         10/18/92         Den         39         23         59.0         2         1         91.9           321         Ryan Tannehill         09/27/20         Min         37         23         62.2         0         1         78.8           320         Ryan Fitzpatrick         11/24/13         Oak         42         30         71.4         2         0         109.2           317         Warren Moon         10/15/89         Chi         26         16         61.5         2         2         97.8           315         Warren Moon         09/08/91         Cin         37         22         59.5         1         1         84.9           315         Jerry Rhome         12/13/70         Cin         54         27         50.0         2         2         65.0           314         Pete Beathard         10/20/69         NYJ         47         23         48.9         1         3         51.2		Warren Moon								
321         Warren Moon         10/18/92         Den         39         23         59.0         2         1         91.9           321         Ryan Tannehill         09/27/20         Min         37         23         62.2         0         1         78.8           320         Ryan Fitzpatrick         11/24/13         Oak         42         30         71.4         2         0         109.2           317         Warren Moon         10/15/89         Chi         26         16         61.5         2         2         97.8           315         Warren Moon         09/08/91         Cin         37         22         59.5         1         1         84.9           315         Jerry Rhome         12/13/70         Cin         54         27         50.0         2         2         65.0           314         Pete Beathard         10/20/69         NYJ         47         23         48.9         1         3         51.2		Ryan Tannehill	11/21/21							58.4
321         Ryan Tannehill         09/27/20         Min         37         23         62.2         0         1         78.8           320         Ryan Fitzpatrick         11/24/13         Oak         42         30         71.4         2         0         109.2           317         Warren Moon         10/15/89         Chi         26         16         61.5         2         2         97.8           315         Warren Moon         09/08/91         Cin         37         22         59.5         1         1         84.9           315         Jerry Rhome         12/13/70         Cin         54         27         50.0         2         2         65.0           314         Pete Beathard         10/20/69         NYJ         47         23         48.9         1         3         51.2		Warren Moon	11/18/90	Cle						
320         Ryan Fitzpatrick         11/24/13         Oak         42         30         71.4         2         0         109.2           317         Warren Moon         10/15/89         Chi         26         16         61.5         2         2         97.8           315         Warren Moon         09/08/91         Cin         37         22         59.5         1         1         84.9           315         Jerry Rhome         12/13/70         Cin         54         27         50.0         2         2         65.0           314         Pete Beathard         10/20/69         NYJ         47         23         48.9         1         3         51.2		Warren Moon								
317     Warren Moon     10/15/89     Chi     26     16     61.5     2     2     97.8       315     Warren Moon     09/08/91     Cin     37     22     59.5     1     1     84.9       315     Jerry Rhome     12/13/70     Cin     54     27     50.0     2     2     65.0       314     Pete Beathard     10/20/69     NYJ     47     23     48.9     1     3     51.2									-	
315     Warren Moon     09/08/91     Cin     37     22     59.5     1     1     84.9       315     Jerry Rhome     12/13/70     Cin     54     27     50.0     2     2     65.0       314     Pete Beathard     10/20/69     NYJ     47     23     48.9     1     3     51.2										
315 Jerry Rhome 12/13/70 Cin 54 27 50.0 2 2 65.0 314 Pete Beathard 10/20/69 NYJ 47 23 48.9 1 3 51.2			10/15/89							
314 Pete Beathard 10/20/69 NYJ 47 23 48.9 1 3 51.2										
		,						_		
313 Marcus Mariota 11/06/16 SD 43 27 62.8 3 2 88.6										
	313	Marcus Mariota	11/06/16	SD	43	27	62.8	3	2	88.6

## **TOP PERFORMANCES: 300-YARD PASSING GAMES**

Yard	s Player	Date	Opp	Att	Cmp	Pct	TD	Int	Rate
312	George Blanda	10/25/64	SD	37	22	59.5	1	2	73.3
312	Ryan Tannehill	10/20/19	LAC	29	23	79.3	2	1	120.1
311	Matt Hasselbeck	09/25/11	Den	36	27	75.0	2	0	119.1
310	Steve McNair	12/18/05	Sea	38	23	60.5	2	0	104.1
310	Warren Moon	11/09/86	Cin	44	25	56.8	1	0	86.4
310	Warren Moon	09/26/93	LAN	42	19	45.2	1	2	58.6
310	Warren Moon	09/13/87	LAN	43	21	48.8	2	2	68.9
310	Neil O'Donnell	09/19/99	Cle	40	31	77.5	1	0	107.3
309	Jake Locker	12/02/12	Hou	45	21	46.7	1	3	49.2
308	George Blanda	09/22/63	NYJ	37	25	67.6	1	2	79.6
308	George Blanda	11/07/65	Oak	60	27	45.0	2	3	51.3
308	Steve McNair	12/08/96	Jac	37	24	64.9	1	1	88.6
308	Warren Moon	09/23/90	Ind	39	29	74.4	3	1	111.9
306	Marcus Mariota	11/16/17	Pit	33	22	66.7	1	4	66.8
306	Marcus Mariota	10/16/17	Ind	32	23	71.9	1	1	99.2
306	Warren Moon	12/16/84	Cle	31	19	61.3	0	0	94.3
305	Vince Young	11/19/07	Den	41	26	63.4	1	2	73.7
304	George Blanda	10/24/65	KC	33	19	57.6	5	0	128.0
304	Marcus Mariota	09/19/19	Jax	40	23	57.5	0	0	81.7

Yard	s Player	Date	Орр	Att	Cmp	Pct	TD	Int	Rate
304	Warren Moon	10/26/86	LAA	46	18	39.1	0	4	26.0
303	George Blanda	09/25/66	Buf	54	23	42.6	2	5	34.7
303	Marcus Mariota	11/26/18	Hou	23	22	95.7	2	0	147.7
303	Warren Moon	12/02/84	Pit	45	27	60.0	1	3	59.8
302	Steve McNair	12/09/01	Min	33	25	75.8	2	0	123.5
300	George Blanda	10/02/66	Den	37	15	40.5	5	2	86.7
300	Archie Manning	09/18/83	Pit	35	16	45.7	1	4	45.8
300	Warren Moon	11/26/90	Buf	22	16	72.7	2	0	145.1
300	Kerry Collins	01/02/11	Ind	39	28	71.8	2	0	111.1

## **TOP PERFORMANCES: 100-YARD RECEIVING GAMES**

Yards	Player	Date	Орр	Rec	Avg	TD	Yards	Player	Date	Орр	Rec	Avg	TD
272	Charlie Hennigan	10/13/61	BPA	13	20.9	1	148	Drew Bennett	11/14/04	Chi	6	24.7	1
245	Haywood Jeffires	12/16/90	KC	9	27.2	1	148	Drew Hill	10/30/88	Was	9	16.4	3
233	Drew Bennett	12/13/04	KC	12	19.4	3	147	Justin Gage	11/16/08	Jac	4	36.8	2
232	Charlie Hennigan	10/29/61	Buf	9	25.8	2	147	Chris Sanders	11/26/95	Den	5	29.4	2
225	Kenny Britt	10/24/10	Phi	7	32.1	3	147	Tim Smith	09/25/83	Buf	11	13.4	0
214	Charlie Hennigan	12/03/61	SD	10	21.4	3	145	A.J. Brown	12/23/21	SF	11	13.2	1
210	Drew Hill	12/22/85	Ind	9	23.3	2	145	Ken Burrough	11/03/74	NYJ	7	20.7	0
202	Charlie Hennigan	09/16/62	BPA	8	25.3	2	145	Charlie Hennigan	09/09/62	Buf	10	14.5	2
197	Tim Smith	09/04/83	GB	8	24.6	1	145	Charlie Hennigan	10/25/64	SD	8	18.1	2
188	Charlie Hennigan	09/27/64	Den	11	17.1	0	144	Drew Hill	11/17/91	Cle	11	13.1	2
186	Charlie Hennigan	09/22/63	NYJ	9	20.7	1	143	Kenny Britt	12/09/12	Ind	8	17.9	0
186	Haywood Jeffires	10/13/91	NYJ	13	14.3	0	143	Charley Frazier	11/06/64	BPA	9	15.9	1
186	Derrick Mason	01/06/02	Cin	9	20.7	2	143	Charlie Joiner	12/13/70	Cin	6	23.8	2
185	Drew Hill	11/09/86	Cin	10	18.5	0	143	Yancey Thigpen	10/03/99	SF	6	23.8	1
182	Corey Davis	12/06/20	Cle	11	16.5	1	142	Delanie Walker	09/14/14	Dal	10	14.2	1
182	Charley Frazier	09/19/65	BPA	6	30.3	2	141	Drew Hill	12/23/89	Cle	10	14.1	2
182	Bill Groman	11/20/60	Den	3	60.7	2	140	Bill Groman	10/16/60	DLT	10	14.0	1
181	Charlie Hennigan	11/20/60	BPA	12	15.1	0	139	Dave Casper (TE)	12/20/81	Pit	6	23.2	3
180	Ken Burrough	11/29/04	Chi	6	30.0	2	139	Willard Dewveall (TE)	11/25/62	SD	3	46.3	2
179	0		StL	9	19.9	1	139	Drew Hill	11/23/62	Sea	8	40.3 17.4	1
179	Mike Montgomery	10/20/74	KC	7	25.3	2	139		11/13/66	Pit	7	19.9	1
	Ken Burrough	11/02/75						Haywood Jeffires					
177	Derrick Mason	10/12/03	Hou	6	29.5	3	138	Charlie Hennigan	10/17/64	NYJ	8	17.3	1
171	Bill Groman	11/25/60	BPA	9	19.0	1	138	Drew Hill	10/26/86	LAA	7	19.7	0
169	Jared Cook (TE)	12/24/11	Jac	8	21.1	1	138	Billy Johnson	12/18/77	Cin	6	23.0	1
167	Tim Smith	12/16/84	Cle	7	23.9	0	137	Willard Dewveall (TE)	12/22/63	Oak	7	19.6	2
162	Kevin Dyson	09/12/99	Cin	9	18.0	2	137	Derrick Mason	12/14/03	Buf	9	15.2	0
161	Corey Davis	09/30/18	Phi	9	17.9	1	136	Kenny Britt	09/11/11	Jax	5	27.2	2
160	Drew Bennett	12/19/04	Oak	13	12.3	2	136	Ken Burrough	10/17/76	SD	5	27.2	2
160	Charlie Hennigan	11/01/64	Buf	12	13.3	0	135	A.J. Brown	11/24/19	Jax	4	33.8	1
159	Tim Smith	09/16/84	SD	5	31.8	1	135	Kenny Britt	09/18/11	Bal	9	15.0	1
158	Charley Frazier	11/13/66	BPA	6	26.3	2	135	Webster Slaughter	11/07/93	Sea	9	15.0	1
156	Ernest Givins	11/16/86	Pit	8	19.5	1	134	Bill Groman	11/05/61	Den	3	44.7	2
155	A.J. Brown	10/31/21	Ind	10	15.5	1	134	Drew Hill	11/29/87	Ind	7	19.1	2
155	Delanie Walker	11/23/14	Phi	5	31.0	0	133	A.J. Brown	10/24/21	KC	8	16.6	1
155	Ernest Givins	10/05/86	Det	5	31.0	0	133	Curtis Duncan	10/18/92	Den	5	26.6	0
155	Bill Groman	11/06/60	Den	7	22.1	2	133	Charlie Hennigan	09/14/63	Den	4	33.3	0
154	Charley Frazier	10/02/66	Den	5	30.8	3	133	Derrick Mason	12/01/03	NYJ	11	12.1	1
153	A.J. Brown	10/25/20	Pit	6	25.5	1	132	Drew Hill	10/27/85	StL	6	22.0	1
153	A.J. Brown	12/08/19	Oak	5	30.6	2	132	Alvin Reed (TE)	10/27/68	Buf	4	33.0	2
152	Bill Groman	11/19/61	NYT	5	30.4	3	132	Kendall Wright	11/30/14	Hou	7	18.9	1
151	A.J. Brown	01/03/21	Hou	10	15.1	1	131	Sid Blanks (RB)	09/12/64	SD	13	10.1	0
151	Ernest Givins	10/06/91	Den	5	30.2	0	131	Nate Washington	09/22/13	SD	8	16.4	0
150	Dave Casper (TE)	11/30/80	Cle	7	21.4	1	130	Curtis Duncan	11/18/90	Cle	7	18.6	1
150	Bill Groman	12/18/60	BPA	7	21.4	0	130	Charlie Hennigan	10/17/65	Den	7	18.6	0
150	Jerry LeVias	11/16/69	Den	7	21.4	1	130	Butch Woolfolk (RB)	12/01/85	Cin	9	14.4	1
150	Tim Smith	12/11/83	Cle	7	21.4	2	130	Nate Washington	12/11/11	NO	6	21.7	1
150	Kendall Wright	12/15/13	Ari	12	12.5	0	129	Ken Burrough	12/21/75	Cle	5	25.8	1
.00	Tonadii Wilgiit	12/10/10	/ W I	12	12.0	U	120	iton barroagii	12/2 1/10	Oic	J	20.0	

## **TOP PERFORMANCES: 100-YARD RECEIVING GAMES**

Yards	Player	Date	Орр	Rec	Avg	TD	Yards	Player	Date	Орр	Rec	Avg	TD
129	Mac Haik	12/07/68	Buf	6	21.5	1	114	Bob McLeod (TE)	12/09/62	Oak	5	22.8	1
129	Drew Hill	12/01/85	Cin	7	18.4	0	113	Drew Bennett	12/10/06	Hou	6	18.8	0
129	Drew Hill	10/27/91	Cin	6	21.5	1	113	Corey Davis	11/22/20	Bal	5	22.6	0
128	Kenny Britt	12/19/10	Hou	6	21.3	0	113	Anthony Firkser (TE)	10/18/20	Hou	8	14.1	1
128	Kenny Britt	11/29/09	Ari	7	18.3	1	113	Dorial Green-Beckham	12/20/15	NE	6	18.8	0
128	Corey Davis	11/01/20	Cin	8	16.0	1	113	Charlie Hennigan	09/09/61	Oak	4	28.3	1
128	Charley Frazier	09/25/66	Buf	6	21.3	1	113	Charlie Hennigan	11/25/60	BPA	7	16.1	0
128	Ernest Givins	10/08/89	NE	5	25.6	0	113	Drew Hill	11/24/88	Dal	9	12.6	1
128	Drew Hill	10/15/89	Chi	5	25.6	1	112	A.J. Brown	12/13/20	Jax	7	16.0	1
128	Mike Holston	12/20/81	Pit	5	25.6	0	112	Ken Burrough	12/14/75	Oak	4	28.0	2
128	Julio Jones	09/19/21	Sea	6	21.3	0	112	Pat Coleman	09/25/94	Cin	4	28.0	0
127	Billy Parks	11/04/73	Bal	5	25.4	1	112	Kevin Dyson	11/25/01	Pit	4	28.0	1
127	Chris Sanders	12/08/96	Jac	7	18.1	0	112	John White (TE)	09/24/61	SD	6	18.7	1
126	Ernest Givins	11/22/87	Cle	3	42.0	1	112	Nate Washington	09/23/12	Det	3	37.3	1
125	Corey Davis	11/11/18	NE	7	17.9	1	111	Treylon Burks	11/17/22	GB	7	15.9	0
125	Tim Smith	12/15/85	Cle	7	17.9	1	111	Ken Burrough	10/26/75	Det	3	37.0	1
124	Drew Bennett	12/05/04	Ind	3	41.3	3	111	Charlie Hennigan	11/22/64	KC	8	13.9	2
124	A.J. Brown	12/29/19	Hou	4	31.0	1	110	Corey Davis	12/20/20	Det	4	27.5	1
124	Delanie Walker	11/13/16	GB	9	13.8	1	110	Kevin Dyson	12/02/01	Cle	6	18.3	0
124	Oliver Williams	10/18/87	NE	9	13.8	1	110	Charlie Hennigan	11/13/60	LAC	8	13.8	0
124	Roydell Williams	10/21/07	Hou	5	24.8	0	110	Jerry LeVias	12/06/69	NYJ	9	12.2	1
124	Butch Woolfolk (RB)	10/06/85	Den	8	15.5	1	110	Webster Slaughter	09/18/94	Buf	4	27.5	0
123	Ken Burrough	11/18/79	Cin	6	20.5	0	109	Drew Bennett	10/03/04	SD	9	12.1	0
123	Bill Groman	10/22/61	DLT	4	30.8	2	109	Ken Burrough	11/11/79	Oak	3	36.3	2
123	Charlie Hennigan	12/17/61	Oak	5	24.6	0	109	Eddie George (RB)	11/26/00	Jac	7	15.6	0
123	Charlie Hennigan	11/19/61	NYT	8	15.4	1	109	Ernest Givins	09/09/90	Atl	4	27.3	2
123	Charlie Hennigan	09/28/63	Buf	8	15.4	3	109	Bill Groman	10/13/61	BPA	5	21.8	1
123	Drew Hill	09/23/90	Ind	10	12.3	0	109	Charlie Hennigan	09/24/61	SD	6	18.2	0
123	Webster Slaughter	12/24/94	NYJ	8	15.4	0	109	Charlie Hennigan	10/08/61	Buf	4	27.3	0
122	Ken Burrough	12/19/71	SD	4	30.5	1	109	Drew Hill	12/20/87	Pit	4	27.3	2
122	Billy Cannon (RB)	11/19/61	NYT	7	17.4	3	109	Drew Hill	12/27/87	Cin	6	18.2	0
122	Charlie Hennigan	12/08/63	BPA	9	13.6	2	109	Justin Hunter	11/24/13	Oak	6	18.2	1
122	Haywood Jeffires	11/24/91	Pit	8	15.3	1	109	Derrick Mason	09/08/02	Phi	7	15.6	0
122	Jerry LeVias	10/26/69	Den	4	30.5	1	109	Delanie Walker	11/19/15	Jac	8	13.6	0
122	Derrick Mason	12/02/01	Cle	3	40.7	2	108	Willard Dewveall (TE)	12/17/61	Oak	3	36.0	2
122	Rishard Matthews	11/20/16	Ind	9	13.6	0	108	Ernest Givins	09/11/88	LAA	9	12.0	1
122	Alvin Reed (TE)	09/29/68	Oak	8	15.3	0	108	Ernest Givins	12/14/86	Min	6	18.0	1
121	Derrick Mason	12/19/04	Oak	9	13.4	1	108	Ronnie Harmon (RB)	11/10/96	NO	7	15.4	1
120	Dave Casper (TE)	12/21/80	Min	7	17.1	1	108	Charlie Hennigan (	10/22/61	DLT	4	27.0	1
120	Tim Smith	12/08/85	NYG	7	17.1	1	108	Webster Slaughter	12/05/93	Atl	8	13.5	1
120	Butch Woolfolk (RB)	09/08/85	Mia	3	40.0	1	108	Tim Smith	12/02/84	Pit	7	15.4	0
119	Charley Frazier	11/20/66	Buf	4	29.8	1	107	Ken Burrough	10/10/76	Den	5	21.4	0
119	Ernest Givins	12/18/88	Cle	6	19.8	0	107	Billy Cannon (RB)	12/02/62	Den	5	21.4	2
119	Dorial Green-Beckham	12/06/15	Jax	5	23.8	1	107	Ernest Givins	09/26/93	LAN	3	35.7	1
119	Charlie Hennigan	09/19/64	Oak	7	17.0	1	107	Drew Hill	11/15/87	Pit	4	26.8	1
119	Alvin Reed (TE)	10/20/69	NYJ	7	17.0	0	107	Derrick Mason	12/16/01	GB	8	13.4	1
119	Nick Westbrook-Ikhine	11/13/22	Den	5	23.8	2	107	Alvin Reed (TE)	09/09/68	KC	4	26.8	0
118	Ernest Givins	11/20/88	Pho	5	23.6	2	107	Tim Smith	11/11/84	KC	8	13.4	0
118	Derrick Mason	09/15/02	Dal	7	16.9	0	107	Nick Westbrook-Ikhine	11/21/21	Hou	7	15.3	0
118	Kalif Raymond	09/27/20	Min	3	39.3	0	107	Damian Williams	11/13/11	Car	5	21.4	1
117	Ken Burrough	11/04/73	Bal	7	16.7	0	106	Drew Bennett	09/10/06	NYJ	8	13.3	0
117	Ernest Givins	09/13/87	LAN	6	19.5	1	106	Ken Burrough	12/03/72	Atl	4	26.5	0
117	Bill Groman	11/12/61	BPA	6	19.5	1	106	Charley Frazier	10/20/63	Buf	3	35.3	1
117	Haywood Jeffires	09/06/92	Pit	7	16.7	0	106	Bill Groman	10/09/60	NYT	6	17.7	0
117	Nate Washington	12/22/13	Jac	6	19.5	1	106	Gary Wellman	01/02/94	NYJ	8	13.3	0
117	Nate Washington	11/21/10	Was	5	23.4	0	106	Lorenzo White (RB)	09/13/92	Ind	4	26.5	1
117	Nate Washington	10/31/10	SD	4	29.3	1	105	Mike Barber (TÈ)	11/10/80	NE	3	35.0	1
116	Derrick Mason	12/01/02	NYG	12	9.7	1	105	Drew Bennett	09/21/03	NO	8	13.1	1
116	Ben Troupe (TE)	12/18/05	Sea	6	19.3	0	105	Kenny Britt	10/04/09	Jac	7	15.0	0
115	Drew Bennett	11/12/06	Bal	6	19.2	0	105	Chris Brown (RB)	11/27/05	SF	3	35.0	1
115	Bill Groman	09/11/60	Oak	6	19.2	1	105	Rishard Matthews	12/18/16	KC	4	26.3	0
115	Nate Washington	11/20/11	Atl	9	12.8	2	105	Carl Pickens	09/24/00	Pit	2	52.5	0
114	Jim Beirne	11/09/69	Cin	6	19.0	2	105	Bo Scaife (TE)	09/07/08	Jac	6	17.5	0
114	A.J. Brown	12/15/19	Hou	8	14.3	1	105	Nate Washington	09/29/13	NYJ	4	26.3	2
114	Billy Cannon (RB)	12/10/61	NYT	5	22.8	2	105	Lorenzo White (RB)	12/20/92	Cle	6	17.5	0
114	Drew Hill	12/10/01	Buf	5	22.8	0	103	Kevin Dyson	09/10/00	KC	6	17.3	1
114	Justin Hunter	12/21/00	Den	4	28.5	1	104	Justin Gage	12/30/07	Ind	7	14.9	0
114	Derrick Mason	11/25/01	Pit	7	16.3	0	104	Justin Gage	12/21/08	Pit	5	20.8	1
114	Rishard Matthews	01/01/17	Hou	9	12.7	1	104	Ernest Givins	10/16/88	Pit	5	20.8	1
114	Rishard Matthews	11/16/17	Pit	5	22.6	1	104	Leonard Harris	10/11/87	Cle	6	17.3	Ó
1 1 -T	. donara matticwo		1 10	0	22.0	•	107	Loonard Hairio	.0/11/01	0.0	J	17.0	•

#### TOP PERFORMANCES: IOO-YARD RECEIVING GAMES Yards Player Date Opp Rec Avg TD Yards Player Date Opp Avg TD Rec Charlie Hennigan 104 Charlie Hennigan 11/15/64 6 17.3 0 101 09/07/63 Oak Oak 7 14.4 1 104 Billy Johnson 11/28/76 Atl 5 20.8 101 Drew Hill 11/05/89 Det 9 11.2 1 1 104 Derrick Mason 09/19/04 Ind 8 13.0 0 101 Drew Hill 11/08/87 SF 4 25.3 0 104 2 2 101 Atl 8 **Chris Sanders** 09/24/95 Cin 52 0 Mike Holston 11/29/81 126 1 Taywan Taylor 12/02/18 NYJ 3 34.7 0 101 11/08/70 KC 6 16.8 104 Roy Hopkins (RB) 0 25.8 20.2 103 Jim Beirne 11/28/68 KC 4 1 101 **Brandon Jones** 12/24/06 Buf 5 1 103 Drew Hill 12/08/85 NYG 6 17 2 n 101 Jerry LeVias 11/29/70 Den 3 33.7 2 103 Haywood Jeffires 09/11/94 Dal 6 17.2 0 101 Jerry LeVias 11/23/69 Mia 4 25.3 1 3 103 Derrick Mason 10/01/00 NYG 6 17.2 101 **Chris Sanders** 10/18/98 33.7 0 1 Cin 103 Jared Cook (TE) 12/18/11 Ind 9 11.4 0 101 Tajaé Sharpe 10/21/18 LAC 7 14.4 0 103 Kendall Wright 11/24/13 Oak 6 17.2 1 101 Tim Smith 10/21/84 SF 6 16.8 1 101 TB 102 Dave Casper (TE) 12/19/82 Phi 5 20.4 1 Kendall Wright 09/13/15 4 25.3 1 Willie Frazier (TE) 2 51.0 100 Dave Casper (TE) 11/28/82 6 102 11/06/64 **BPA** 1 ΝE 16.7 1 7 6 102 **Ernest Givins** 11/23/86 Ind 14.6 0 100 Curtis Duncan 12/13/92 GB 16.7 0 20.4 100 Charley Frazier 6 102 Bill Groman 10/23/60 NYT 5 3 09/03/66 Den 167 3 102 Drew Hill 11/26/90 Buf 6 17.0 0 100 A.J. Brown 09/08/19 Cle 3 33.3 0 Drew Hill 102 12/13/87 NO 4 25.5 0 100 **Ernest Givins** 10/25/92 Cin 8 12.5 1 102 **Chris Sanders** 12/01/96 NYJ 3 34.0 1 100 **Ernest Givins** 11/26/92 Det 4 25.0 0 102 Tim Smith 09/09/84 Ind 6 17.0 0 100 Bill Groman 10/29/61 Buf 2 50.0 2 5 102 09/27/98 6 2 100 11/20/88 Pho 20.0 Yancey Thigpen Jac 17.0 Drew Hill 1 102 Nate Washington 12/14/14 NYJ 6 17.0 0 100 Chris Johnson (RB) 11/15/09 Buf 9 11.1 0 101 A.J. Brown 11/08/20 Chi 4 25.3 100 Marcus Johnson 11/14/21 NO 5 20.0 0 1 7 101 Corey Davis 09/14/20 Den 144 0 100 Charlie Joiner 10/25/70 SD 5 20.0 1 **Ernest Givins** 5 101 10/14/90 Cin 6 16.8 1 100 **Chris Sanders** 12/19/99 Atl 20.0 1 101 Bill Groman 12/10/61 NYT 5 20.2 0 100 **Chris Sanders** 12/14/97 Bal 7 14.3 0 3 100 4 Ruf **Chris Sanders** 10/13/96 Atl 25.0 101 Bill Groman 12/11/60 33.7 1 1

100

Frank Wycheck (TE)

7

14.3

1

Det

10/21/01

3

33.7

1

DLT

10/01/61

101

Charlie Hennigan

## **CAREER 100-YARD RECEIVING GAMES**

No.	Player	W-L-T
26	Charlie Hennigan	12-14-0
24	Drew Hill	15-9-0
18	Ernest Givins	7-11-0
14	Ken Burrough	12-2-0
13	Derrick Mason	7-6-0
12	A.J. Brown	10-2-0
10	Tim Smith	3-7-0
9	Drew Bennett	3-6-0
9	Nate Washington	4-5-0
8	Charles Frazier	3-5-0
8	Bill Groman	8-0-0
8	Chris Sanders	6-2-0
7	Kenny Britt	4-3-0
7	Corey Davis	5-2-0
6 5	Haywood Jeffires	3-3-0
5	Jerry LeVias Kendall Wright	3-1-1 3-2-0
4	Kevin Dyson	3-1-0
4	Rishard Matthews	2-2-0
4	Alvin Reed	1-3-0
4	Webster Slaughter	2-2-0
4	Delanie Walker	1-3-0
3	Curtis Duncan	1-2-0
3	Justin Gage	3-0-0
2	Mike Barber	2-0-0
2	Jim Bierne	0-1-1
2	Jared Cook	1-1-0
2	Willard Dewveall	1-1-0
2	Dorial Green-Beckham	1-1-0
2	Justin Hunter	1-1-0
2	Billy Johnson	2-0-0
2	Charlie Joiner	0-1-1
2	Yancey Thigpen	0-2-0
2	Nick Westbrook-Ikhine	1-1-0
2	Lorenzo White	2-0-0
2	Butch Woolfolk	1-1-0
1	Sid Blanks	0-1-0
1	Chris Brown	1-0-0
1	Treylon Burks	1-0-0
1 1	Pat Coleman	1-0-0
1	Anthony Firkser Willie Fraizer	1-0-0 1-0-0
1	Eddie George	0-1-0
1	Mac Haik	1-0-0
1	Ronnie Harmon	1-0-0
1	Leonard Harris	1-0-0
1	Mike Holston	0-1-0
1	Roy Hopkins	0-1-0
1	Chris Johnson	1-0-0
1	Marcus Johnson	1-0-0
1	Brandon Jones	1-0-0
1	Julio Jones	1-0-0
1	Mike Montgomery	0-1-0
1	Dave Parks	1-0-0
1	Carl Pickens	1-0-0
1	Kalif Raymond	1-0-0
1	Bo Scaife	1-0-0
1	Tajaé Sharpe	0-1-0
1	Taywan Taylor	1-0-0
1	Ben Troupe	0-1-0
1	Gary Wellman	1-0-0
1	John White	0-1-0
1 1	Damian Williams	1-0-0
1	Oliver Williams Roydell Williams	0-1-0 1-0-0
1	Frank Wycheck	1-0-0
1	I TAITE VYYONGOK	1-0-0

## **CAREER 100-YARD RUSHING GAMES**

No.	Player	W-L-T
39	Earl Campbell	28-11-0
36	Eddie George	30-6-0
35	Chris Johnson	26-9-0
34	Derrick Henry	26-8-0
11	Hoyle Granger	8-2-1
8	Mike Rozier	6-2-0
7	Chris Brown	4-3-0
7	LenDale White	6-1-0
7	Lorenzo White	4-3-0
6	Gary Brown	6-0-0
6	Ronnie Coleman	5-1-0
6	DeMarco Murray	4-2-0
6	Charlie Tolar	6-0-0
6	Travis Henry	3-3-0
5	Billy Cannon	5-0-0
3	Rob Carpenter	2-1-0
3	D'Onta Foreman	1-2-0
3	Larry Moriarty	2-1-0
3	Dave Smith	3-0-0
2	Sid Blanks	2-0-0
2	Woody Campbell	2-0-0
2	Allen Pinkett	2-0-0
2	Rodney Thomas	2-0-0
1	Ode Burrell	0-1-0
1	Joe Dawkins	0-1-0
1	Don Hardeman	1-0-0
1	Dontrell Hilliard	0-1-0
1	Skip Hicks	1-0-0
1	Roy Hopkins	1-0-0
1	Marcus Mariota	1-0-0
1	Paul Robinson	0-1-0
1	Fred Willis	0-1-0
1	Butch Woolfolk	1-0-0

## **CAREER 300-YARD PASSING GAMES**

No.	Player	W-L-T
38	Warren Moon	20-18-0
15	George Blanda	5-10-0
10	Steve McNair	4-6-0
9	Ryan Tannehill	7-2-0
8	Marcus Mariota	3-5-0
3	Matt Hasselbeck	3-0-0
3	Jake Locker	1-2-0
3	Billy Volek	0-3-0
3	Dan Pastorini	0-3-0
2	Cody Carlson	1-1-0
2	Ryan Fitzpatrick	1-1-0
2	Jacky Lee	1-0-1
2	Archie Manning	0-2-0
2	Neil O'Donnell	1-1-0
2	Vince Young	1-1-0
1	Pete Beathard	0-0-1
1	Chris Chandler	1-0-0
1	Kerry Collins	0-1-0
1	Lynn Dickey	1-0-0
1	Zach Mettenberger	0-1-0
1	Gifford Nielsen	1-0-0
1	Jerry Rhome	0-1-0
1	Ken Stabler	0-1-0
1	Don Trull	0-1-0

## **TOP PERFORMANCES BY TEAMMATES**

### **GAMES WITH MORE THAN ONE 100-YARD RUSHER**

Dec. 15, 1962	@ New York, Billy Cannon (9-103) and Charlie Tolar (29-107)
Nov. 12, 1967	@ Denver, Woody Campbell (16-101) and Hoyle Granger (22-142)
Dec. 3, 1967	vs. Miami, Woody Campbell (18-141) and Hoyle Granger (25-111)
Sep. 28, 1975	vs. San Diego, Ronnie Coleman (16-112) and Don Hardeman (27-107)
Nov. 27, 1977	vs. Kansas City, Rob Carpenter (14-149) and Ronnie Coleman (15-101)
Oct. 19, 2008	@ Kansas City, Chris Johnson (18-168) and LenDale White (17-149)
Nov. 27, 2008	@ Detroit, Chris Johnson (16-125) and LenDale White (23-106)
Nov. 28, 2021	@ New England, Dontrell Hilliard (12-131) and D'Onta Foreman (19-109)

### **GAMES WITH MORE THAN ONE 100-YARD RECEIVER**

Nov. 25, 1960	@ Boston, Bill Groman (9-171) and Charlie Hennigan (7-113)
Sep. 24, 1961	@ San Diego, Charlie Hennigan (6-109) and John White (6-112)
Oct. 13, 1961	@ Boston, Bill Groman (8-148) and Charlie Hennigan (13-272)
Oct. 22, 1961	vs. Dallas, Bill Groman (4-123) and Charlie Hennigan (4-108)
Sep. 12, 1964	@ San Diego, Sid Banks (12-131) and Charlie Hennigan (7-104)
Nov. 6, 1964	@ Boston, Charles Frazier (9-143) and Willie Frazier (2-102)
Nov. 4, 1973	@ Baltimore, Ken Burrough (7-117) and Dave Parks (5-127)
Nov. 20, 1978	vs. Miami, Mike Barber (4-112) and Ken Burrough (6-103)
Nov. 20, 1988	vs. Phoenix, Ernest Givens (5-118) and Drew Hill (5-100)
Nov. 25, 2001	vs. Pittsburgh, Kevin Dyson (4-112) and Derrick Mason (7-114)
Dec. 2, 2001	@ Cleveland, Kevin Dyson (6-110) and Derrick Mason (3-122)
Dec. 19, 2004	@ Oakland, Derrick Mason (9-121) and Drew Bennett (13-160)
Nov. 24, 2013	@ Oakland, Justin Hunter (6-109) and Kendall Wright (6-103)

## **GAMES WITH 300-YARD PASSER, TWO 100-YARD RECEIVERS**

Nov. 25, 1960	at Boston, Jackie Lee (331 yards passing), Bill Groman (171 receiving), Charlie Hennigan (113 receiving)
Oct. 13, 1961	at Boston, Jacky Lee (457 yards passing), Charlie Hennigan (272 receiving), Bill Groman (148 receiving)
Nov. 6, 1964	at Boston, George Blanda (328 yards passing), Charles Frazier (143 receiving), Willie Frazier (102 receiving)
Nov. 4, 1973	at Baltimore, Lynn Dickey (340 yards passing), Dave Parks (127 receiving), Ken Burrough (117 receiving)
Nov. 25, 2001	vs. Pittsburgh, Steve McNair (334 yards passing), Derrick Mason (114 receiving), Kevin Dyson (112 receiving)
Dec. 19, 2004	at Oakland, Billy Volek (492 yards passing), Drew Bennett (160 receiving), Derrick Mason (121 receiving)
Nov. 24, 2013	at Oakland, Ryan Fitzpatrick (320 yards passing), Justin Hunter (109 receiving), Kendall Wright (103 receiving)

## GAMES WITH 100-YARD RUSHER, 100-YARD RECEIVER & 300-YARD PASSER

Dec. 17, 1961	at Oakland, George Blanda (350 yards passing), Billy Cannon (145 rushing), Charlie Hennigan (123 receiving), Willard Dewveall (108 receiving)
Sep. 4, 1983	vs. Green Bay, Archie Manning (348 yards passing), Earl Campbell (123 rushing), Tim Smith (197 receiving)
Nov. 29, 1987	at Indianapolis, Warren Moon (327 yards passing), Mike Rozier (122 rushing), Drew Hill (134 receiving)
Nov. 26, 1990	vs. Buffalo, Warren Moon (300 yards passing), Lorenzo White (125 rushing), Drew Hill (102 receiving)
Sep. 6, 1992	vs. Pittsburgh, Warren Moon (330 yards passing), Lorenzo White (100 rushing) and Haywood Jeffires (117 receiving)
Nov. 29, 2009	vs. Arizona, Vince Young (387 yards passing), Chris Johnson (154 rushing) and Kenny Britt (128 receiving)
Dec. 8, 2019	at Oakland, Ryan Tannehill (391 yards passing), Derrick Henry (103 rushing) and A.J. Brown (153 receiving)
Sept. 27, 2020	at Minnesota, Ryan Tannehill (321 yards passing), Derrick Henry (119 rushing) and Kalif Raymond (118 receiving)
Oct. 18, 2020	vs. Houston, Ryan Tannehill (366 yards passing), Derrick Henry (212 rushing) and Anthony Firkser (113 receiving)
Sept. 19, 2021	at Seattle, Ryan Tannehill (347 yards passing), Derrick Henry (182 rushing) and Julio Jones (128 receiving)

## LARGEST WIN/LOSS MARGINS

LARGEST MARGIN OF VICTORY LARGEST MARGIN OF DEFEAT						Г		
MA	RGIN	SCORE	DATE	OPPONENT	MARGIN	SCORE	DATE	OPPONENT
1.	55 points	55-0	9/9/61	OAKLAND	1. 59 points	59-0	10/18/09	at New England
2.	47 points	47-0	11/6/77	CHICAGO	2. 54 points	61-7	12/17/89	at Cincinnati
3.	44 points	58-14	12/9/90	CLEVELAND	3. 48 points	55-7	12/23/12	at Green Bay
4.	42 points	55-13	11/5/61	at Denver	4. 44 points	44-0	11/1/70	at St. Louis
5.	40 points	47-7	12/13/09	ST. LOUIS	44 points	61-17	12/17/72	CINCINNATI
6.	39 points	56-17	10/14/62	N.Y. TITANS	6. 43 points	57-14	10/1/17	at Houston
7.	38 points	45-7	9/3/66	DENVER	7. 42 points	45-3	11/1/63	at Boston
3.	37 points	47-10	11/27/08	at Detroit	42 points	52-10	12/20/70	at Dallas
9.	36 points	49-13	11/19/61	N.Y. TITANS	42 points	45-3	9/18/88	at N.Y. Jets
10.	35 points	41-6	12/11/88	CINCINNATI	10. 41 points	55-14	11/6/83	CINCINNATI
	35 points	38-3	11/14/93	at Cincinnati	41 points	51-10	10/13/74	at Minnesota
12.	34 points	37-3	11/11/12	at Miami	12. 39 points	52-13	9/18/66	at N.Y. Jets
	34 points	44-10	12/15/62	at N.Y. Titans	13. 34 points	34-0	10/9/72	OAKLAND
13.	32 points	35-3	12/10/00	CINCINNATI	34 points	34-0	11/26/89	at Kansas City
	32 points	35-3	10/27/91	CINCINNATI	34 points	41-7	10/23/11	HOUSTON
	32 points	39-7	10/1/89	MIAMI	34 points	41-7	9/19/22	at Buffalo
	•				17. 33 points	40-7	11/22/87	CLEVELAND
					33 points	40-7	9/17/06	at San Diego